

 $\mathcal{O}_{1,2}$

Global Credit Portal RatingsDirect[®]

February 4, 2011

EXHIBIT U

Presale: Morgan Stanley Capital I Trust 2011-C1

Primary Credit Analyst: Brian Snow, CFA, New York (1) 212-438-3249;

Secondary Contact: Kurt C Pollem, CFA, New York (1) 212-438-1852

Table Of Contents

\$1.55 Billion Commercial Mortgage Pass-Through Certificates Series 2011-C1

Rationale

Strengths

Concerns And Mitigating Factors

Pool Characteristics

Transaction Structure

Loan Characteristics

Third-Party And Insurance Reviews

Approach

Rating methodology

Conduit/fusion methodology

Scenario Analysis

Credit Evaluation

Top 10 Loans

www.standardandpoors.com/ratingsdirect



SEC-STRS-E-0081885

Table Of Contents (cont.)

1. Christiana Mall

Property And Loan Highlights

Tenant Summary

Competitor Statistics

Historical Cash Flow And Standard & Poor's Cash Flow

2. Michigan Plaza

Property And Loan Highlights

Tenant Summary

Market And Competitor Statistics

Historical Cash Flow And Standard & Poor's Cash Flow

3. Pearlridge Center

Property And Loan Highlights

Tenant Summary

Competitor Statistics

Historical Cash Flow And Standard & Poor's Cash Flow

4. W.P. Carcy Industrial Portfolio

Property And Loan Highlights

Unique Loan Features

Property And Market Details

Historical Cash Flow And Standard & Poor's Cash Flow

5. Extra Space Portfolio

Property And Loan Highlights

Portfolio Summary

Historical Cash Flow And Standard & Poor's Cash Flow

6. Hilton Times Square

Property And Loan Highlights

Historical Cash Flow And Standard & Poor's Cash Flow

7. National Grocery Portfolio

Standard & Poor's | RatingsDirect on the Global Credit Portal | February 4, 2011

2

Table Of Contents (cont.)

Property And Loan Highlights

Tenant Summary

Competitor Statistics

Historical Cash Flow And Standard & Poor's Cash Flow

8. Murdock Plaza

Property And Loan Highlights

Tenant Summary

Market And Competitor Statistics

Historical Cash Flow And Standard & Poor's Cash Flow

9. Station Place III

Property And Loan Highlights

Unique Loan Features

Tenant Summary

Market And Competitor Statistics

Historical Cash Flow And Standard & Poor's Cash Flow

10. Princeton Forrestal Village

Property And Loan Highlights

Tenant Summary

Market And Competitor Statistics

Historical Cash Flow And Standard & Poor's Cash Flow Related Criteria And Research

3

Presale: Morgan Stanley Capital I Trust 2011-C1

\$1.55 Billion Commercial Mortgage Pass-Through Certificates Series 2011-C1

This presale report is based on information as of Feb. 4, 2011. The ratings shown are preliminary. This report does not constitute a recommendation to buy, hold, or sell securities. Subsequent information may result in the assignment of final ratings that differ from the preliminary ratings.

Class	Preliminary rating*	Preliminary amount (\$)	Recommended credit support (%)
A-1	AAA (sf)	87,863,000	22.875
A-2	AAA (sf)	597,153,000	22.875
A-3	AAA (sf)	105,120,000	22.875
A-4	AAA (sf)	404,067,000	22.875
X-A**	AAA (sf)	1,194,203,000***	N/A
Х-В**	NR -	354,197,430***	N/A
В	AA (sf)	60,001,000	19.000
C	A (sf)	89,033,000	13.250
D	BBB (sf)	85,162,000	7.375
E	888- (sf)	19,355,000	6.500
F	BB+ (sf)	13,548,000	5.625
G	BB (sf)	15,484,000	4.625
Н	88- (sf)	13,549,000	3.750
J	B+ (sf)	15,484,000	2.750
К	B (sf)	13,548,000	1.875
L	B- (sf)	9,678,000	1.250
M	NR	19,355,430	0.000
R	NR	N/A	0.000

*The rating on each class of securities is preliminary and subject to change at any time. **Interest-only class. ***Notional amount. NR--Not rated. N/A--Not applicable.

Profile	
Closing date	Feb. 28, 2011.
Collateral	Thirty-seven loans that are secured by 79 properties.
Underwriter and mortgage loan seller	Banc of America Mortgage Capital Corp. (23.8% of the portfolio) and Morgan Stanley Mortgage Capital Holdings LLC (76.2%).
Depositor	Morgan Stanley Capital I Inc.
Master servicer	Bank of America N.A.
Special servicer	Midland Loan Services, a division of PNC Bank N.A.
Trustee	Wells Fargo Bank N.A.

-

Standard & Poor's | RatingsDirect on the Global Credit Portal | February 4, 2011

4

Rationale

The preliminary ratings assigned to Morgan Stanley Capital I Trust 2011-C1's (MSC 2011-C1's) \$1.55 billion commercial mortgage pass-through certificates reflect the credit support provided by the subordinate classes of certificates, the liquidity provided by the trustee, and the underlying loans' economics, geographic diversity, and property type diversity. In our analysis, we determined that, on a weighted average basis, the pool has a debt service coverage (DSC) of 1.20x based on a weighted average Standard & Poor's Ratings Services loan constant of 8.46%, a beginning loan-to-value (LTV) ratio of 88.9%, and an ending LTV ratio of 78.5%.

To calculate the number of loans, we considered each group of cross-collateralized and cross-defaulted loans as one loan.

Strengths

This transaction exhibits the following strengths:

- As a whole, the transaction reflects economics that are comparable to the archetypical pool based on Standard & Poor's stressed beginning and ending LTV ratios of 88.9% and 78.5%, respectively, for the pooled trust. The beginning and ending LTV ratios based on appraisal values are 61.6% and 54.5%, respectively.
- The transaction has a weighted average DSC of 1.20x based on a Standard & Poor's loan constant of 8.46%, which is in line with the archetypical pool. Standard & Poor's DSCs range from 0.94x to 1.57x and are based on stressed loan constants ranging from 8.25% to 10.00%, depending on the property type.
- All of the loans in the pool except Promenade on Providence (2.0% of the pool balance) have borrowing entities that are structured as special-purpose entities (SPEs). In addition, loans representing 85.5% of the pool balance have borrowers that are structured as bankruptcy-remote SPEs with both a nonconsolidation opinion and at least one independent director, including all of the top 10 loans (71.8% of the pool balance).
- Three loans representing 18.0% of the pool balance are secured by multiple cross-collateralized and/or cross-defaulted properties. Each of these loans is collateralized by properties in more than one state. This is somewhat mitigated by one loan, W.P. Carey Portfolio (7.5% of the pool balance), that has a single tenant at multiple locations.
- The trust benefits from scheduled amortization, which reduces Standard & Poor's weighted average LTV ratio to 78.5% at maturity from 88.9% at issuance. Four loans (30.5% of the pool balance) feature partial interest-only payments through maturity and none of the loans features full-term interest-only payments. The partial-term interest-only loans have a weighted average beginning Standard & Poor's stressed LTV ratio of 80.3%.
- Lockboxes are in place for 33 loans (94.1% of the total pool balance). Twenty-three of these loans (84.1%) have a hard lockbox and 10 of these loans (15.9%) have a soft lockbox. In addition, two loans (2.0%) provide for springing lockboxes. Generally, soft and springing lockboxes are triggered by an event of default, the anticipated repayment date, the DSC conditions, or a specific tenant event.
- The transaction includes 64 properties (95.4% of the pool balance) that are located in metropolitan statistical areas (MSAs) covered by CB Richard Ellis Econometric Advisors (CBRE-EA). As opposed to secondary and tertiary markets, these markets are typically characterized by higher barriers to entry, which may constrain overbuilding during periods of economic growth.
- The average quality score for the properties securing the mortgages in the trust is 2.84, a slightly above-average

www.standardandpoors.com/ratingsdirect

score on Standard & Poor's scale of 1 (highest) to 5 (lowest).

Concerns And Mitigating Factors

This transaction exhibits the following concerns and mitigating factors:

- The pool exhibits loan concentration in that the 10 largest loans represent 71.8% of the pool balance. The largest loan represents 15.2% of the pool balance and the top three loans represent 38.1% of the pool balance. However, three of the top 10 loans (18.0%) are secured by multiple cross-collateralized properties. All of the top 10 loans except Hilton Times Square and Extra Space Storage Portfolio (11.3%) are structured with in-place hard lockboxes.
- The pool exhibits sponsor concentration in that the 10-largest sponsors represent 72.9% of the pool balance. The largest sponsor, Prime Property Fund/General Growth Properties Inc., accounts for 15.2% of the total pool balance. However, all of the top 10 loans are structured with SPE borrowers, nonconsolidation opinions, and independent directors. In addition, each is a bankruptcy-remote entity.
- One loan, Michigan Plaza (11.6% of the pool balance) has existing mezzanine debt. Six loans (14.7%) permit the borrower to incur future mezzanine debt. None of the other loans permits future additional mezzanine debt. The Baptist Medical Offices (1.9%) loan is not prohibited from incurring unsecured debt, subject to certain restrictions. The Station Place III loan (3.5%) is part of a loan combination comprised of four pari passu A-notes, two of which are not included in the trust. When accounting for all existing additional financing, Standard & Poor's beginning all-in LTV ratio is 92.7%. We also considered all existing and potential secondary debt in the subordination levels.
- The pool exhibits concentration in the retail sector, which comprises 43.6% of the pool balance. We believe that the weak housing and labor markets have taken a toll on the retail sector, as evidenced by the 7.2% delinquency rate for seasoned retail loans in commercial mortgage-backed securities (CMBS) transactions as of the end of fourth-quarter 2010. However, we expect that the retail sector will stabilize as the economy recovers due, in part, to the limited amount of new supply that is scheduled to come on line in 2010. We factored this concentration risk into our evaluation of the transaction.
- Relative to an archetypical pool that has a loan count of 100 and an effective loan count of 52, the pool exhibits high loan concentration with a loan count of only 37 and an effective loan count of 14. Standard & Poor's accounted for the loan concentration risk in its analysis.
- The pool exhibits geographic concentration in that 40.0% of the assets are located in the top three states: Delaware (15.2% of the pool balance), California (12.7%), and Illinois (12.1%). None of the remaining state concentrations exceeds 11.3% of the pool balance. We factored this concentration risk into our evaluation of the transaction.
- The transaction includes loans that are secured by 35 single-tenant properties that account for 10.7% of the trust balance by allocated loan amount. However, all of these properties have leases that will expire after the loan's maturity date. In addition, six of the properties (1.8% of the pool balance) are occupied by tenants that are rated investment-grade by Standard & Poor's. In addition, Standard & Poor's reviewed four of the nine loans containing one or more single-tenant properties (9.2% of the pool balance) and considered the market, tenant rating, lease term, loan structure, and the dark value when evaluating the loan.
- The cash management agreements for each of the top 10 loans (71.8% of the pool balance) provide for a cash flow sweep whereby the lender will retain excess cash flow if certain trigger events occur. However, the triggers

Standard & Poor's | RatingsDirect on the Global Credit Portal | February 4, 2011

for four of the top 10 loans (27.6% of the pool balance) are less robust, resulting in a cash sweep only after an event of default occurs and/or the DSC falls below 1.05x or 1.10x.

• Phase I environmental reports were completed for properties securing all loans in the pool and phase II reports were recommended for three properties (2.0% of the pool balance). A phase II report has not yet been completed for the W.P. Carey Bay City, Mich. property (0.2%), but a reserve of \$2.23 million, the most conservative remediation estimate, was funded.

Pool Characteristics

Collateral description

Table 1

The pool contains 37 conventional, fixed-rate loans that are secured by liens on 79 properties (see table 1 for the property types in the pool).

Property Type Composition				
Туре	Trust balance (\$)	% of pool	No. of loans	No. of properties
Office*	426,405,019	27.5	9	9
Retail malls	409,990,000	26.5	2	2
Retail anchored	212,014,136	13.7	7	8
Hotel	151,648,874	9.8	5	5
Industrial*	127,780,584	8.3	2	28
Self-storage	91,685,000	5.9	2	17
Mixed-use	75,710,910	4.9	2	2
Retail single tenant	37,210,113	2.4	7	7
Retail unanchored	15,955,793	1.0	1	1
Total	1,548,400,431	100.0	37	79

*Standard & Poor's balance for industrial and office varies by \$7.8 million from the issuer because we classified the entire W.P. Carey Portfolio as industrial.

Loan sellers

Banc of America Mortgage Capital Corp. (23.8% of the pool balance) and Morgan Stanley Mortgage Capital Holdings LLC (76.2%) are the loan sellers for this transaction.

Loan origination dates

Loans representing 96.1% of the pool balance were originated in the past six months.

Collateral quality

Based on our analysis, the portfolio has a DSC of 1.20x on a weighted average Standard & Poor's loan constant of 8.46%. Standard & Poor's DSC reflects the adjustments that were made to the banker's underwritten net cash flow (NCF) of the properties based on the properties' historical and projected operating statements, third-party reports, and the assets' competitive positions in their respective markets.

On a weighted average basis, we decreased the portfolio's NCF by 4.8%. This decrease typically reflects adjustments to rental rates, occupancy levels, operating expenses, capital expenditure reserves, and tenant improvement and/or leasing commission (TI/LC) assumptions.

For the pool, Standard & Poor's weighted average beginning LTV ratio is 88.9% and the ending LTV ratio is

www.standardandpoors.com/ratingsdirect

78.5%. The weighted average capitalization rate that was applied to our NCF is 9.00%. The capitalization rates are a function of each property's asset type, quality, tenancy, position in the competitive set, and current and future market conditions (see table 2 for more information on our analysis of the various property types' cash flow and valuation).

Table 2

Property type	% of pool	DSC (x)*	% NCF diff.**	Cap rate (%)	Beg. LTV ratio (%)	End. LTV ratio (%)	Value per sq. ft. (\$)
Office	27.5	1.12	(3.3)	8.94	101.1	90.9	118
Regional mall	26.5	1.28	(5.1)	8.00	75.3	71.1	343
Retail anchored	13.7	1.22	(5.6)	8.93	88.5	71.4	118
Industrial	8.3	1.28	(9.8)	9.35	85.8	71.9	43
Hotel	9.8	1.13	(5.1)	10.96	95.4	80.6	130,544/unit
Self-storage	5.9	1.30	(2.1)	9.94	90.0	76.2	8,218/unit
Mixed-use	4.9	1.18	(5.3)	9.14	102.8	91.7	68
Retail single tenant	2.4	1.12	(3.3)	8.86	97.5	83.3	340
Retail unanchored	1.0	1.15	(4.8)	9.75	103.0	87.4	138
Total	100.0	1.20	(4.8)	9.00	88.9	78.5	

*Based on a weighted average stressed Standard & Poor's loan constant of 8.46%. **The difference between Standard & Poor's estimated NCF and the underwriter's estimated NCF as a percentage of the underwriter's estimated NCF. DSC--Debt service coverage. NCF--Net cash flow. LTV--Loan-to-value.

Borrower/loan concentrations

Prime Property Fund/General Growth Properties Inc. (GGP) is the largest sponsor in the transaction in that it is the sponsor for Christiana Mall (15.2% of the pool balance) (see table 3 for the sponsor concentration).

Table 3

Borrower	Pooled trust balance (mil. \$)	No. of loans	% of pool
Largest	235.0	1	15.2
Top five	798.6	5	51.6
Top 10	1,129.4	11	72.9

For a summary of the top 10 loans in the pool, see table 4.

Table 4

Top 10 Loans								
Property name	Property type	% of pool	DSC (x)	% NCF diff.*	Cap rate (%)	Beg. LTV (%)	End. LTV (%)	Value per unit/sq. ft. (\$)
Christiana Mall	Regional mall	15.2	1.41	(3.5)	8.00	68.7	63.6	786
Michigan Plaza	Office	11.6	1.21	0.0	9.00	96.4	90.4	97
Pearlridge Center	Regional mall	11.3	1:10	(7.7)	8.00	86.5	83.8	175
W.P. Carey Industrial Portfolio	Industrial/office	7.5	1.28	(10.4)	9.22	84.7	70.3	42
Hilton Times Square	Full-service hotel	6.0	1.10	(7.0)	10.75	94.8	78.3	211,498
Extra Space Storage Portfolio	Self-storage	5.3	1.30	(2.1)	9.96 🛒	89.9	76.0	7,969

Standard & Poor's | RatingsDirect on the Global Credit Portal | February 4, 2011

.

National Grocery Portfolio	Anchored retail	5.2	1.16	(7.2)	8.75	90.9	84.1	172
Murdock Plaza	Office	3.6	1.00	(2.8)	8.75	106.9	100.7	231
Station Place III	Office	3.5	1.03	3.8	8.25	102.6	84.1	357
Princeton Forrestal Village	Mixed-use	2.7	1.14	(7.3)	9.25	98.5	91.7	76
Total		71.8	1.22	(4.5)	8.81	87.7	79.3	

*The difference between Standard & Poor's estimated NCF and the underwriter's estimated NCF as a percentage of the underwriter's estimated NCF only. DSC--Debt service coverage. NCF--Net cash flow. LTV--Loan-to-value.

Geographic diversity

The pool consists of properties located in 37 states and exhibits geographic concentration in that 40.0% of the assets are located in the top three states. The top five and top 10 state concentrations are 58.2% and 78.6%, respectively (see table 5 for the top five concentrations and table 6 for the largest concentration of properties by MSA).

Table 5

State Concentrations			
State	% of pool_		
Delaware	15.2		
California	12.7		
Illinois	· 12.1		
Hawaii	11.3		
New Jersey	6.9		
32 other states	41.8		

Table 6

Metropolitan Statistical Area Concentrations				
Metropolitan statistical area	% of pool			
Wilmington, Del.	15.2			
Chicago	12.0			
Honolulu	11.3			
Los Angeles	6.0			
New York	6.0			
Pittsburgh	4.1			
Washington, D.C.	38			
Philadelphia	3.1			
Trenton, N.J.	2.7			
Denver	2 4			

As for specific markets, the pool is most concentrated in Wilmington, Del. retail (15.2% of the pool balance) (see table 7 for the pool's top market and property type concentrations).

and -

www.standardandpoors.com/ratingsdirect

Concentrations By Market And Property Type				
Market	Property type	Exposure (% of pool)	Market vacancy*	
Wilmington, Del.	Retail	15.2	14.3	
Chicago	Office	11.6	13.7	
Honolulu	Retail	11.3	7.7	
New York	Hotel	6.0	15.9	
Pittsburgh	Retail	4.1	N/A	

*Based on third-quarter 2010 data from CB Richard Ellis Econometric Advisors. N/A--Not applicable.

Transaction Structure

Distributions and allocation of losses

The transaction structure includes two interest-only strips that reference different certificates. The class X-A certificate has a notional balance of \$1,194,203,000, which will equal the class A-1, A-2, A-3, and A-4 certificates' aggregate balance. The class X-B certificate, as it is currently contemplated, will have a notional balance of \$354,197,430, which will equal the class B, C, D, F, F, G, H, J, K, L, and M certificates' aggregate balance.

On each distribution date, assuming there are no trust adviser expenses, payments will occur in the following order of priority:

- To pay interest on the class A-1, A-2, A-3, A-4, X-A, and X-B certificates pro rata based on each class' respective entitlements; then
- Before the cross-over date, to pay principal sequentially to the class A-1, then A-2, then A-3, and then A-4 certificates until each class' certificate balance has been reduced to zero. On or after the cross-over date, to pay principal pro rata to the class A certificates until those certificates' principal balance has been reduced to zero; then
- To pay any deficits that resulted from realized losses, shortfalls, and unanticipated trust expenses that were previously allocated pro rata to the class A-1, A-2, A-3, and A-4 certificates until each class is paid in full; then
- To pay interest on the class B certificates; then
- Following the reduction of the class A certificate balances to zero, to pay principal to the class B certificates until those certificates' principal balance has been reduced to zero; then
- To pay any deficits that are allocated to the class B certificates until paid in full; then
- To pay interest on the class C certificates; then
- Following the reduction of the class A and B certificate balances to zero, to pay principal to the class C certificates until that class has been reduced to zero; then
- To pay any deficits that are allocated to the class C certificates; and then
- To pay interest, then principal, and then reimbursement for any deficits sequentially to the class D, E, F, G, H, J, K, L, M, and R certificates in the same way as noted above for the class B and C certificates.

Trust adviser expenses, which are separate from the trust adviser fee, may arise in certain circumstances and would most likely occur if there were indemnification obligations as a result of the trust adviser being sucd. In the event that there are trust adviser expenses, those expenses will first be allocated in reverse sequential order to the distributable interest on the class E, then D, then C, and then B certificates. If the interest that is distributable to those classes is insufficient to pay all of the trust adviser expenses, the class E, then D and then B

Standard & Poor's | RatingsDirect on the Global Credit Portal | February 4, 2011

SEC-STRS-E-0081894

anan isea

certificates' principal distribution amount will be used to pay those expenses and those classes' certificate balances will be reduced, in that order, until each class' balance is reduced to zero. After the class E, D, C, and B certificates' balance have been reduced to zero, any further reduction in the principal distribution amount to pay the trust adviser expenses will reduce the class A certificate principal balance, pro rata. None of the trust adviser expenses will be allocated to the control eligible certificates (see the Control Rights section below for more information).

Losses, other than those arising from trust adviser expenses, will be allocated in reverse sequential order beginning with the junior-most certificates. If the losses reach the class A certificates, the losses will be allocated pro rata among the class A-1, A-2, A-3, and A-4 certificates. The notional amount of the class X-A and X-B certificates will be reduced by the aggregate amount of the realized losses that are allocated to the certificates that are components of the class X-A and X-B certificates' notional amount, respectively. The final payment date for the preliminary rated securities will be in September 2047.

Trust adviser

+ 6

This transaction is structured with a trust adviser that will review the special servicer's resolution and disposal practices for specially serviced loans and opine as to whether those practices meet the servicing standard put forth in the transaction's pooling and servicing agreement (PSA). The trust adviser will meet annually with both the special servicer and the directing certificateholder (if no control event has occurred) and review the special servicer's operational practices, such as the policies and procedures, the operational controls, the risk management systems, the technological infrastructure, the intellectual resources, and the special servicer's reasoning for believing that they are in compliance with the PSA.

If a control event has occurred, the trust adviser will also review asset status reports and consult with the special servicer regarding possible alternative courses of action. If there is no directing certificateholder, for the reasons outlined in the Control Rights section below, the trust adviser may recommend that the special servicer be replaced if it believes that the special servicer is not performing its duties as prescribed by the PSA or is not acting in accordance with the servicing standard. After a control event, the trust adviser is also required to verify the accuracy of the special servicer's calculation of any appraisal reduction or net present value calculations that are used in the special servicer's determination of what course of action to take in connection with the workout or liquidation of a specially serviced loan. The trust adviser will not be liable to any certificateholder for any actions taken or from refraining from any actions. In addition, the trust adviser will not be required or permitted to consult on major decisions with respect to the Station Place III pari passu mortgage loan.

The trust adviser will be entitled to a monthly fee that is calculated on the outstanding principal amount of each loan in the trust and will accrue on a loan-by-loan basis at a rate equal to 0.00135% per year. The trust adviser fee has already been factored into the transaction's structure and will not be deducted from the monthly distributions to the certificates. The trust adviser expenses, to the extent that they are incurred, will be taken from the monthly distributions to certain classes (see the Distributions and allocation of losses section above for more information).

TriMont Real Estate Advisors Inc. (TriMont) will be the trust adviser for this transaction. TriMont, located in Atlanta, is a corporation whose core services include primary asset management, special serviced asset management, real estate owned (REO) asset management, asset servicing, due diligence, underwriting services, and portfolio risk analysis. TriMont has approximately 300 employees among offices located in Georgia, California, and New York. TriMont manages approximately \$53 billion of invested capital for clients with more than 2,700 assets and \$123 billion in asset value. Standard & Poor's rates TriMont as a commercial mortgage special servicer (ABOVE

www.standardandpoors.com/ratingsdirect

AVERAGE), construction loan servicer (STRONG), and construction loan special servicer (ABOVE AVERAGE).

Control rights

The directing certificateholder will be the controlling class certificateholder that is selected by more than 50% of the controlling class of certificateholders (based on certificate balance). The controlling class will be the most subordinate class of control eligible certificates that has an aggregate certificate balance (including any notional reductions that result from any appraisal reductions allocable to that class) of at least 25% of the class' initial certificate balance. On the closing date, the class M certificates will act as the controlling class. H/2 Capital Partners LLC or one of its affiliates will be the initial directing certificateholder and one or more of its managed accounts will own 100% of the control eligible certificates as of the closing date.

The control eligible certificates will be any of the class F, G, H, J, K, L, and M certificates. The directing certificateholder will have certain consent and consultation rights, including the right to replace the special servicer until a "control event" occurs, which would happen if the class F certificates have a certificate balance (including any appraisal reductions that are allocated to that class) of less than 25% of the class' initial certificate balance. If the control eligible certificate class has a balance of at least 25% of the initial balance, but that balance falls below that threshold if the appraisal reductions were included, the directing certificateholder would not be able to replace the special servicer and would no longer have certain consent rights. It would, however, retain certain consultation rights, and the trust adviser will also have certain consultation rights. In the event that no class of control eligible certificates balance of at least 25% of the class' initial balance, without regard to the application of any appraisal reductions, the directing certificateholder will also lose its rights under the PSA to consult with the servicer or special servicer. In this scenario, only the trust adviser would have certain consultation rights with the special servicer.

Servicing

Bank of America N.A. will act as the master servicer for this transaction. Standard & Poor's Servicer Evaluations ranking on Bank of America as a primary and master servicer is STRONG. The outlook for the ranking is stable.

Midland Loan Services (Midland), a division of PNC Bank N.A., will act as the special servicer for this transaction. Midland is a wholly owned subsidiary of PNC Bank N.A., which, in turn, is a wholly owned subsidiary of The PNC Financial Services Group Inc. ('A'; NYSE: PNC). Standard & Poor's Servicer Evaluations ranking on Midland as a primary, master, and special servicer is STRONG. The outlook for the ranking is stable.

Liquidity provider

Wells Fargo Bank N.A. (AA/Negative/A-1+) is the backup liquidity provider and is responsible for advancing the payments that are due under defaulted loans if the value of the collateral supports the advance. Wells Fargo Bank is obligated to advance payments if the servicer fails to perform this function. Wells Fargo Bank is also obligated to replace the servicer with a servicer on Standard & Poor's Select Servicer List in the event the servicer fails to perform any of its obligations under the transaction's documents.

Representations and warranties and exceptions

Banc of America Mortgage Capital Corp. and Morgan Stanley Mortgage Capital Holdings LLC, the sellers, have made representations and warranties to Morgan Stanley Capital I Inc., the depositor, concerning the mortgage loans. The typical representations and warranties include statements that the seller has good title to the mortgage loans being sold, there are no outstanding liens on the loans, the loan payments are no more than 30 days past due, the loans are not in default, and the mortgages securing the loans are not subject to prior liens. Other

Standard & Poor's | RatingsDirect on the Global Credit Portal | February 4, 2011

representations address typical property release provisions, the structure of ground leases, and the payment terms of the anticipated repayment date (ARD) loans. With respect to the actual properties, the representations typically reflect that the properties comply with zoning, are in physically good condition with limited deferred maintenance or reserves have been established to address deficiencies, and do not have significant environmental issues. The representations also reflect that the borrower has insured the properties for various risks and is not delinquent on real estate tax payments. On the borrower level, the representations address the borrower's previous bankruptcies and the existence of related borrowers.

We reviewed the representations and warranties and exceptions. The exceptions highlighted issues relating to property release provisions, insurer ratings, insurance deductibles, permission to obtain future debt, and certain tenants' rights of first refusal in the event the borrower wishes to sell the property. Except for deductions to Standard & Poor's derived value that were taken to account for high windstorm/flood deductibles at one property, Whole Foods Arabella Station (0.6% of the pool balance), we did not assess any value deductions or adjustments as a result of the exceptions noted in our analysis.

Ongoing surveillance and 17g-5

We rated this transaction under the SEC's Rule 17g-5 and, as a result, ongoing surveillance procedures will require additional trustee involvement. The trustee for this transaction will act as the 17g-5 provider and will be responsible for maintaining a Web site that is accessible by the rating agencies and will have loan and transaction level documents and other information relating to the mortgage pool. None of the depositor, servicer, special servicer, primary servicer, paying agent, trust adviser, certificate registrar, trustee, controlling class representative, or custodian is permitted to initiate communication with the rating agencies about issues relating to the loans or the deal. To the extent that a rating agency initiates communication or makes an inquiry of any of these parties, all responses must be in writing and the responding party must provide a summary to the trustee/paying agent of the information that was provided to the rating agency. The trustee must post this written summary on its Web site. If any of the depositor, servicer, special servicer, primary servicer, paying agent, trust emust upload any information or communication to or communicate with a rating agency, the trustee must upload any information or communication to its Web site. The trustee will also post the transaction's initial documents and monthly reports to its Web site, which is also accessible by the rating agencies.

Loan Characteristics

Borrower structure

Loans representing 98.0% of the pool balance are made to borrowers that are structured as SPEs. Loans representing 85.5% of the pool balance also have a nonconsolidation opinion and at least one independent director. One loan, Promenade on Providence (2.0% of the pool balance), is not an SPE. However, the loan has a 24.5-year amortization schedule and Standard & Poor's beginning and ending LTV ratios of and 88.7% and 47.9%, respectively.

Tenants-in-common

One loan, Walgreens Oakdale (0.3% of the pool balance), is owned by individuals or entities as tenants-in-common.

37

www.standardandpoors.com/ratingsdirect

Bankruptcy issue

One loan, Christiana Mall (15.2% of the pool balance), has a sponsor that was involved in a previous bankruptcy. The loan's sponsors are Prime Property Fund and GGP. GGP filed for Chapter 11 bankruptcy protection in April 2009 and emerged from bankruptcy in November 2010.

Interest-only loans

The loans in the pool are interest-only for all or some portion of the loan term (see table 8).

Table 8

Interest-Only Loans				
	No. of loans	% of trust pool	Weighted avg. LTV ratio (%)	
Interest-only loans	0	0.0	N/A	
Partial interest-only loans	4	30.5	80.3	

LTV--Loan-to-value. N/A--Not applicable.

Cash management and reserves

Lockboxes are in place for loans representing 96.1% of the pool balance (see table 9 for the types of lockboxes and their percentage of the pool balance, table 10 for the number of loans that require ongoing reserves, and table 11 for the loans that have collected upfront reserves). The soft lockboxes for this transaction generally require tenants and payors to pay rent to the borrower and/or the property manager, who then forward the funds to a lockbox account. After the funds are deposited into the lockbox, they are made available to the borrower or applied by the servicer of the lockbox according to the loan documents. For certain loans, if certain trigger events occur, the soft lockbox will convert to a hard lockbox. There is no lockbox account currently in-place for the transaction's springing lockboxes. If certain trigger events occur, the lockbox will be established.

Table 9

Lockbox	es
Туре	% of pool
Hard	79.1
Soft	15.0
Springing	2.0

Table 10

Monthly Reserves			
Туре	No. of loans	% of trust pool*	
Taxes	26	81.5	
Insurance	8	34.7	
TI/LC*	10	20.9	
CapEx	20	52.8	

*The number of loans and percentages do not include springing reserves. For the TI/LC reserves, the percentage of the trust pool includes office, retail, industrial, and mixed-use properties. TI/LC--Tenant improvements/leasing commissions. CapEx--Capital expenditures.

Table 11

Upfront Reserves		
Туре	No. of loans	% of trust pool*
Taxes	22	80.2

Standard & Poor's | RatingsDirect on the Global Credit Portal | February 4, 2011

14

Upfront Reserves (cont.)		
Insurance	7	23.4
TI/LC*	5	23.4
СарЕх	2	4.3

*For the TI/LC reserves, the percentage of the trust pool includes office, retail, industrial, and mixed-use properties. TI/LC-Tenant improvements/leasing commissions. CapEx-Capital expenditures.

Additional indebtedness

One loan has existing additional debt (see table 12).

Table 12

Loan With Existing Additional Debt					
Property name	Pooled trust balance (mil. \$)	% of pool	Junior participation balance (mil. \$)	Mezzanine balance (mil. \$)	Total debt (mil. \$)
Michigan Plaza	179.5	11.6	0.0	30.0	209.5

The Michigan Plaza loan (11.6% of the pool balance) has additional debt in the form of a mezzanine loan. We believe that preferred equity and mezzanine debt pose a lower risk in the event of a bankruptcy because we would not view these forms of financing as separate creditor interests. However, we view any subordinate debt as carrying additional risk because there is more pressure on the property cash flow and less equity at risk for the borrower.

In addition, the Station Place III loan (3.5% of the pool balance) is part of a loan combination comprised of four pari passu A-notes, two of which are not included in the trust. The total pari passu loan balance is \$185 million.

The Hilton Times Square (6.0% of the pool balance), Princeton Forrestal Village (2.7%), Deptford Landing (2.2%), Eastgate Shopping Center (1.6%), Citrus Marketplace (1.3%), and Marriott Resort Sand Key (1.0%) loans each permit the borrower to incur future mezzanine debt. In most cases, future debt is conditional on it meeting specific DSC and LTV ratio hurdles.

In addition, the borrower under the Baptist Medical Offices (1.9%) loan is not prohibited from incurring unsecured debt from its respective partners, members, or beneficiaries, as long as the lender receives a subordination agreement from the unsecured lender and obtains rating agency confirmation. Standard & Poor's evaluated and accounted for all existing and potential future debt in its analysis.

Properties

We inspected assets representing 77.7% of the total pool balance and evaluated cash flows and derived asset values for properties representing 90.9% of the total pool balance. For the loans we did not review, we extrapolated NCF haircuts and 'AAA' stress NCF decline estimates by property type and issuer. The weighted average quality score for the inspected properties was 2.84, a slightly above-average score on Standard & Poor's scale of 1 (highest) to 5 (lowest).

Properties with no operating history

Fourteen loans representing 24.8% of the pool balance did not report comparable historical net operating income (NOI) figures, either because they had just recently reached cash flow stabilization or because they are single tenant-occupied and pay only triple-net rent. For these 14 properties, we concluded NOI based on the current leases in place and the estimated operating expenses. In addition, we evaluated the appraiser's assumptions as well as comparables in the market to derive revenues and expenses.

www.standardandpoors.com/ratingsdirect

Leasehold interests

Seven loans representing 28.3% of the pool balance are secured by a full or a partial leasehold interest in the underlying property or properties. All of these loans' ground lease terms, including the extension options, extend more than 20 years past the stated maturity dates and have notice and cure rights.

Single-tenant properties

Thirty-five properties representing 10.7% of the pool balance by allocated loan amount are secured by properties that are leased to single tenants. All tenants at these properties have leases that will expire after the loan's maturity date. In addition, six of these properties (1.8% of the pool balance) are occupied by tenants that have an investment-grade rating from Standard & Poor's.

Third-Party And Insurance Reviews

Appraisal review

Appraisal reports, in conformance with Uniform Standards of Professional Appraisal Practice (USPAP) and the Financial Institutions Reform Recovery and Enforcement Act of 1989 (FIRREA), were prepared for all of the loans in the pool.

Environmental review

Phase I environmental site assessments were prepared for all of the loans in the pool. A phase II assessment was performed for Remount Business Park (1.5% of the pool balance) and no further action was required. A phase II report was also required for two properties within the W.P. Carey Industrial Portfolio: Bangor, Maine (0.3% of the pool balance) and Bay City, Mich. (0.2%). W.P. Carey & Co. is the borrower for this property. Professional Services Industries Inc. estimated the cost to remediate these properties at \$25,000 and \$2.23 million, respectively, which was escrowed at closing. The phase II report for Bangor, Maine required no further action, while the phase II report for Bay City, Mich. has not yet been completed.

Structural review

Licensed, independent engineers prepared engineering reports for all of the loans. These reports identified both the deferred maintenance items to be corrected immediately and the long-term capital expenditure needs. The engineers identified deferred maintenance items totaling \$1.3 million at 53 properties representing 51.6% of the pool balance and established up-front reserves of \$817,910 for eight of these properties to complete these minor structural repairs. In general, the loan sellers' requirements for up-front, deferred maintenance reserves are 100%-125% of the recommended amount indicated in the reports. For the remainder of the properties that are shown to have deferred maintenance items but no upfront reserves collected, the loan seller generally requires the borrowers to make all necessary repairs within 12 months of the loan closing. If the required repairs are not completed in the time allotted, in most cases, this will be considered a violation of the loan agreement and trigger an event of default.

Timing of third-party reports

The dates that the third-party reports for the pool were completed are provided in table 13.

Standard & Poor's | RatingsDirect on the Global Credit Portal | February 4, 2011

16

Third-Party Report Dates				
Date prepared	Appraisal review (% of pool)	Phase I environmental review (% of pool)	Structural review (% of pool)	
Less than six months before the cutoff date	84.8	84.8	84.8	
Six to 12 months before the cutoff date	15.2	15.2	15.2	

Seismic review

Twenty properties representing 16.9% of the total pool balance are located in seismic zones 3 or 4. Seismic studies were performed for all of these properties, and none of the properties was found to have a probable maximum loss greater than or equal to 20%.

Hurricane and flood review

All of the properties have wind damage insurance. Seventy-five properties representing 94.4% of the pool balance also have flood insurance. We reviewed the windstorm and flood coverage for the properties we analyzed, paying special attention to those states and areas with known hurricane or flood zones. We determined that the windstorm and flood insurance deductible was high for one property (0.6% of the pool balance) when compared with our criteria. We calculated the difference between the acceptable maximum deductible based on our criteria and the actual deductible, and we adjusted the value to account for the shortfall between these two metrics.

Terrorism insurance coverage

All of the loans have insurance coverage for acts of terrorism, contain express requirements that terrorism coverage be in place, or have coverage that does not specifically exclude acts of terrorism. The loan documents generally require the related borrower to maintain insurance against damage from terrorism and other acts of sabotage. However, the requirements may contain certain qualifications, such as the availability of insurance at commercially reasonable rates and the possibility of the expiration of the Terrorism Risk Insurance Act of 2002, which could prevent terrorism-related coverage from being obtained by the applicable borrower.

Approach

Rating methodology

Most CMBS transactions fall into three main categories: single-borrower or stand-alone transactions, large loan transactions, or conduit/fusion transactions.

Single-borrower or stand-alone transactions are generally the least diverse transactions. These transactions are normally very concentrated by borrower sponsor and property type and they may or may not be geographically diverse, which typically differs by transaction.

The conduit/fusion transactions are the most diverse. These transactions have historically consisted of 100 or more individual borrower sponsors and are much more diverse by sponsor, property type, and geographic location than the other two transaction types. On Nov. 3, 2010, we published a revised conduit/fusion criteria, "U.S. CMBS Rating Methodology And Assumptions For Conduit/Fusion Pools," that is meant to be applied to conduit/fusion transactions. We anticipated that earlier pools will likely be smaller until the issuer community becomes more

www.standardandpoors.com/ratingsdirect

comfortable warchousing or aggregating CMBS collateral. As such, the revised criteria essentially defined conduit pools as those that generally include 40 or more loans and are diverse by sponsor, property type, and geographic location.

Large loan transactions have historically consisted of 10 to 20 loans and were typically comprised of floating-rate loans that are secured by transitional properties. More recently, however, the diversity of smaller pooled transactions has generally been similar to the large loan pools but consist of fixed-rate loans that are secured by stabilized properties.

Conduit/fusion methodology

The key assumption of our CMBS conduit/fusion framework is the application of an incremental stress to the rental cash flow underlying our baseline 'BBB' NCF conclusion to produce the 'AAA' NCF. We chose the incremental declines based on the rental data published by CBRE–EA covering the period from 1980 to 2009. We applied our 'AAA' rent stresses based on the assumption that a 'AAA (sf)' rated CMBS tranche is generally expected to withstand a 40%-50% valuation decline for all collateral without defaulting, which is commensurate with our definition of an extreme stress for commercial real estate, as described in our Nov. 3, 2010, criteria update (for more information, see "U.S. CMBS Rating Methodology And Assumptions For Conduit/Fusion Pools," published Nov. 3, 2010).

The incremental rent decline amounts vary by property type and are applied uniformly across all property markets in the U.S. using the assumption that under Standard & Poor's definition of a 'AAA' stress, all markets experience a correlated drop in rents and NCF. Once the 'AAA' rental declines are applied and the resulting stressed value declines are determined, we use a relatively straightforward set of default tests to project losses and credit enhancement levels. The tests for term default are: if the loan's LTV ratio is greater than 100% and its DSC is less than 1.00x; or if the loan's LTV ratio is greater than or equal to 90% but less than or equal to 100%, and its DSC is less than or equal to the LTV ratio. The loans that pass the term default test are tested again at maturity, and the loans will default if the loans' LTV ratio under the 'AAA' stress is greater than 100% based on the amortized loan balance. These same default tests are applied to the in-place Standard & Poor's NCF and value conclusion to derive the 'BBB' credit enhancement levels and may be subject to other tests, including a floor test based on the tests' relative difference when compared with the 'AAA' credit enhancement levels. In determining a loan's DSC, Standard & Poor's will consider both the loan's actual debt constant and a stressed constant based on property type as further detailed in our conduit/fusion criteria.

We generally make adjustments in our conduit/fusion framework model for additional debt held outside the trust. One loan (11.6% of the pool balance) has existing mezzanine debt secured by equity interests in the parent of the related borrower. Additionally, six loans (14.7%) permit future mezzanine debt and one loan (1.9%) permits future unsecured debt. Standard & Poor's considers any additional debt to be a further stress on the ability of the underlying property's NCF to pay debt service, therefore increasing the risk of borrower default on not only the additional outside debt, but also the first mortgage in the trust. We may factor the additional debt into our DSC term default test, depending on its size as compared to the overall pool. If the resulting DSC is below 1.00x for the total debt after applying our 'AAA' rent decline stress and the 'AAA' stressed LTV is higher than 100% on the first mortgage debt in the trust, this can increase the expected credit enhancement levels. Standard & Poor's generally differentiates between secured subordinate debt and mezzanine debt by applying a smaller increase in credit

Standard & Poor's | RatingsDirect on the Global Credit Portal | February 4, 2011

enhancement levels if the additional debt is in the form of mezzanine debt financing.

When evaluating properties leased to highly rated investment-grade tenants subject to long-term leases or loans secured by unsubordinated ground leases, we may consider these loans as more favorable than the typical loan and adjust our default and loss assumptions to reflect this.

In cases where we believe a particular property in the pool exhibits in-place rents that are relatively high for the region but still appear to be at-market, we nevertheless may view the rent as unsustainable in a stressed economic environment and adjust our default and loss assumptions to reflect this. On the other hand, when evaluating certain properties that are operating well below a sustainable cash flow and value, we may adjust our default and loss assumptions to reflect this.

In situations where certain properties in the pool are subject to ground lease rent step-ups that occur during and after the loan term, Standard & Poor's in-place NCF generally assumes a higher ground rent than is currently in place. Similarly, for properties in the pool that may benefit from real estate tax abatements that decrease during and after the loan term, Standard & Poor's in-place NCF generally assumes a higher real estate tax payment. Our methodology is more fully described in "CMBS Property Evaluation Criteria: Ground Lease Requirements In CMBS Transactions" and "CMBS Property Evaluation Criteria: Commercial Property Cash Flow Analysis," both published Sept. 1, 2004. Oftentimes, these adjustments are made at the property level to capture the increased expense that a lender would consider at refinance. As such, when evaluating loans with operating expenses that are expected to increase based on contractual terms, we will consider what the actual credit risk profile of those loans is and may adjust our default and loss assumptions to more accurately reflect this.

As part of its rating process, Standard & Poor's evaluates select terms and conditions of various loans in considering adherence to legal criteria and general reasonable lending standards. For instance, in evaluating the borrower SPF. provisions of the loans in a pool, we may conduct a more detailed analysis of select loans that individually compose 5% or more of the pool. In situations where we determine a loan's borrower SPE provisions deviate materially from our criteria, we may consider adjusting our default and loss assumptions for those loans.

The MSC 2011-C1 transaction has significant loan and sponsor concentration and, therefore, does not closely resemble the archetypical pool described in our conduit/fusion criteria. The MSC 2011-C1 transaction has a similar LTV ratio and DSC relative to the archetypical pool. Nonetheless, the MSC 2011-C1 transaction differs measurably in loan count, loan concentration, and geographic diversity (see table 14).

Table 14

	Standard & Poor's criteria minimum	Standard & Poor's archetypica	l pool	MSC 2011-C1
No. of loans	40		100	37
Loan concentrations (%)				
Top 5	N/A		25.0	51.6
Top 10	N/A		35.0	71.8
Top 20	N/A		45.0	90.0
Effective no. of loans	N/A		52.0	14.0
Effective no. of MSAs	N/A		22.0	14.6
Property mix (%)				
Retail	N/A		32.5	43.6

www.standardandpoors.com/ratingsdirect

Pool Comparison (cont.)			
Office	· N/A	32.5	27.5
Multifamily	N/A	15.0	0.0
Industrial	N/A	10.0	8.3
Lodging and other	N/A	10.0 .	20.6
Economics			
Standard & Poor's LTV ratio	N/A	90.0	88.9
Standard & Poor's DSC	N/A	1.20	1.20
Credit enhancement levels (%)			-
AAA	10.0	19.0	22.875
BBB-	1.875	4.875	6.500
B	1.0	1.375	1.875

MSC 2011-C1--Morgan Stanley Capital | Trust 2011-C1. MSA--Metropolitan statistical area. LTV--Loan-to-value. DSC--Debt service coverage. N/A--Not applicable.

Scenario Analysis

Standard & Poor's NCF is 10.9% lower than the pool's most recently reported and/or estimated NOI, and 8.4% lower than pool's most recently reported and/or estimated NCF. The pool would generally have to experience operating performance declines approaching these amounts before we would consider taking negative rating actions.

Conversely, we would consider taking positive rating actions if we observed sustainable improvements in property performance that resulted in increases to NCF that were measurably better than 10.9%. However, if we observe that the pool has deleveraged significantly, we may consider upgrades despite smaller increases in the NCF.

We would conduct a comprehensive review of the transaction before taking rating actions. In our analysis, we would determine whether we believe the cash flow declines are temporary by reviewing new leasing activity, pending lease expirations, and general fundamentals in the relevant submarkets. We would also consider current loan leverage because any deleveraging could mitigate potential downgrades or, conversely, support potential upgrades.

To demonstrate the effects that a decline in the pool's actual in-place cash flow may have on the pool's economics, we started with the pool's most recent historical NOI. Sixteen loans backed by 43 properties representing 41.4% of the pool balance did not report comparable historical NOI figures, either because they had just recently reached cash flow stabilization or because they are single tenant-occupied and pay only triple-net rent. For these properties, we determined a NOI based on the current leases in place and the estimated operating expenses. For office, retail, industrial, and mixed-use properties, we then adjusted the NOI for the estimated normalized TI/LCs and capital expenditure reserves using the same assumptions we derived from our property analysis of the pool. The resulting NCF conclusion was 2.7% lower than the pool's weighted average estimated in-place NOI, but 3.7% higher than the issuer's underwritten pool NCF.

We then stressed each loan's NCF with the standard haircuts highlighted in table 15 below by comparing the NCF to each loan's actual in-place debt service. We applied the same capitalization rates by property type that we determined during our property analysis of the pool to arrive at stressed values. We assumed that loans with a DSC below 1.00x and an LTV ratio above 100% term default, and loans with an LTV ratio above 100% default at maturity. We calculated the principal losses for term defaults based on the difference between the outstanding

Standard & Poor's | RatingsDirect on the Global Credit Portal | February 4, 2011

beginning loan balance and the stressed value, plus two years lost interest and foreclosure expenses estimated at 5% of the stressed value. We calculated the principal losses for maturity losses based on the difference between the outstanding loan balance at maturity and the stressed value, plus foreclosure expenses estimated at 5% of the stressed value. (see table 15 for a summary of the loss severities that these stresses might produce given the assumptions outlined above).

Stressed Scenario Analysis For MSC 2011-C					
'AAA' credit enhancement level (%)	22.875				
'BBB-' credit enhancement level (%)	6.500	***	-	*	
'B' credit enhancement level (%)	1.875		-		
NCF haircut assumption (%)*	(0)	(10)	(20)	(30)	(40)
DSC (x)	1.64	1.48	1.31	1.15	0.99
Trust pool loss (%)	(0.0)	(0.4)	(1.7)	(9.8)	(22.0)

*The NCF decline is compared with Standard & Poor's estimate of the pool's most recent NOI (adjusted for estimated TI/LCs and capital expenditure reserves). MSC 2011-C1-Morgan Stanley Capital I Trust 2011-C1. NCF--Net cash flow. DSC--Debt service coverage (based on the pool's actual debt service). NOI--Net operating income. TI/LCs--Tenant improvements and leasing commissions.

Credit Evaluation

Table 15

Our analysis included the following:

- We conducted site inspections for 17 of the 79 properties, which secure 77.7% of the loan balance.
- We analyzed 23 of the 37 loans, representing 90.9% of the pool balance.
- Our loan level reviews included analyzing property level operating statements and rent rolls.
- We reviewed third-party appraisal, environmental, and engineering reports for each of the select properties.
- We reviewed legal matters that we believe are relevant to our analysis, as outlined in our criteria. We completed a legal review for eight of the loans (65.6% of the pool balance). We reviewed the current drafts of major transaction documents, including the offering circular, PSA, and other legal documents to verify compliance with Standard & Poor's criteria and to understand the mechanics of the underlying loans and the transaction.

For more information on our analysis of the cash flow and valuation of the various property types, the top 10 loan characteristics, and Standard & Poor's DSC and LTV ratio stratification ranges, see tables 16-18.

Table 16

DSC range (x)	No. of loans	Loan balance (\$)	% of pool
Greater than 1.35	3	257,159,945	16.6
1.30 to 1.34	.1	82,185,000	5.3
1.25 to 1.29	4	168,554,781	10,9
1.20 to 1.24	5	224,605,856	14.5
1.15 to 1.19	4	168,361,195	10.9
1.10 to 1.14	9	233,684,960	15.1
1.05 to 1.09	б	215,789,861	13.9
1.00 to 1.04	. 3	144,240,072	9.3
Less than 1.00	2	53,818,761	3.5

www.standardandpoors.com/ratingsdirect

Standard & P	oor's DSC Range	(cont.)	
Total	37	1,548,400,431	100
			(iii)

DSC--Debt service coverage (based on Standard & Poor's constant).

Table 17

Beginning LTV ratio range (%)	No. of loans	Loan balance (\$)	% of pool
Less than 80	3	257,159,945	16.6
81 to 85	1	116,880,584	7.5
86 to 90	4	292,903,212	18.9
91 to 95	9	321,421,545	20.8
96 to 100	8	296,705,135	19.2
Greater than 100	12	263,330,009	17.0
Total	37	1,548,400,431	100.0

LTV--Loan-to-value.

Table 18

the second s	ding LTV Ratios
Standard & Pancelan	hinn TV Batine
ូមណាមណ៍មុខ ខេមមន៍ទុះដោះ	

Ending LTV ratio range (%)	No. of loans	Loan balance (\$)	% of pool
Fully amortizing	0	00	0.0
0 to 50	1	31,274,197	2.0
51 to 60	1	14,569,945	0.9
61 to 70	4	250,723,181	16.2
71 to 75	1	116,880,584	7.5
76 to 80	10	316,998,467	20.5
81 to 85	6	370,026,056	23.9
86 to 90	2	37,455,793	2.4
91 to 95	9	301,653,446	19.5
96 to 100	0	0	0.0
Greater than 100	3	108,818,761	7.0
Total	37	1,548,400,431	100.0

LTV--Loan-to-value.

Top 10 Loans

We analyzed the top 10 loans representing 71.8% of the pool balance and noted some common elements in each write-up. First, the pool balance as indicated within each loan write-up is as of the cutoff date, Feb. 1, 2011. The calculations relating to the DSC and LTV ratios are based on the cutoff balance. Second, physical and economic occupancy rates are based on Standard & Poor's calculations, which may result in discrepancies between what is reported by Standard & Poor's and what is reported in the issuer's offering materials. We generally assume vacant tenants as those that have expired leases, month-to-month leases, are dark, are in litigation, are bankrupt, etc. We also assume that tenants with lease termination options exercise their options, thereby causing those tenants' leases to roll earlier than their lease expiration dates would suggest. Last, the square footages as shown reflect the net

Standard & Poor's | RatingsDirect on the Global Credit Portal | February 4, 2011

rentable area (NRA) as determined by Standard & Poor's. In some cases, the issuer's NRA includes common area space or other space that cannot be rented. Our square footage figures do not include nonleasable space.

1. Christiana Mall

Table 19

Loan Profile 🛼					
	Loan summary	Collateral summary			
Trust amount	\$234,990,000	% of pool	15.2%		
Loan type	Fixed rate	Originator	Morgan Stanley Mortgage Capital Holdings LLC		
Interest rate	5.10%	Property type	Regional mall		
Amortization	30 years after the initial 60-month interest-only period	Location	Newark, Del.		
Maturity date	Sept. 5, 2020	Year built/renovated	1978/2010		
Sponsors	Prime Property Fund and General Growth Properties Inc.	Total mall NRA	1,113,334 sq. ft.		
Management	An affiliate of the sponsor	Collateral NRA	435,219 sq. ft.		
Borrower SPE provisions	Bankruptcy remote with a nonconsolidation opinion and one independent director	Physical occupancy as of Nov. 1, 2010	94.0%		
		Economic occupancy as of Nov. 1, 2010	94.0%		
		Ownership	Fee/leasehold. A portion of the parking lo is subject to a ground lease		

Table 20

	Amount (mil. \$)	Amount per sq. ft. (\$)	S&P beginning LTV ratio (%)	S&P DSC*	Issuer DSC**
A	235.0	539.9	68.7	1.41x	1.85X
8	N/A	N/A	N/A	N/A	N/A
Total first mortgage	235.0	539.9	68.7	1.41x	1.85X
Mezzanine	N/A	N/A	N/A	N/A	N/A
Total	235.0	539.9	68.7	1.41x	1.85X

*Calculated based on a Standard & Poor's stressed constant of 8.25% and a 30-year amortization schedule. **Calculated based on the actual constant, a 30-year amortization schedule, and the isuer's NCF. LTV-Loan to value. DSC--Debt service coverage. NCF--Net cash flow. N/A--Not applicable.

Table 21

Lock box	Hard, in place.
Ongoing reserves	Monthly collections for real estate taxes.
Up-front reserves	\$13,822,917 to fund tenant allowances due under leases with Nordstrom, California Pizza Kitchen, JB Dawson's, and Brio's Tuscan Grill.
Other	If certain trigger events occur, including an event of default or the DSCR falling below 1.2x, the issuer will deposit collections into a replacement reserve (\$0.25 per sq. ft.), capped at \$110,604, and a rollover reserve (\$1.27 per sq. ft.), capped at \$553,021.

DSCR--Debt service coverage ratio.

www.standardandpoors.com/ratingsdirect

Property And Loan Highlights

- The property is a 1.1 million-sq.-ft. enclosed super-regional shopping mall located in Newark, Del., approximately 7 miles from Wilmington, Del., and 32 miles from Philadelphia.
- The property was originally constructed in 1978, expanded in 1990, and is currently in the final stages of a \$187.5 million renovation and expansion. The expansion included the construction of a wing that features a new food court, restaurant space, a Target, and a Nordstrom. Nordstrom is expected to open in April 2011.
- The mall has four anchor tenants, Macy's, JCPenney, Target, and Nordstrom, and one major tenant, Barnes & Noble. These five tenants represent 61% of the property's total square footage and are not part of the collateral.
- The mall has 129 retail tenants. The property's in-line sales for reporting tenants occupying less than 10,000 sq. ft. for at least one year, excluding kiosk and food court tenants and Apple, were \$549 per sq. ft. as of the trailing 12-month period ended September 2010, reflecting an occupancy cost of 17.2%. Including Apple, the in-line sales were \$837 per sq. ft., reflecting an occupancy cost of 11.3%. The weighted average base rent for the collateral is \$60.20 per sq. ft.
- The loan sponsors are Prime Property Fund and GGP. Prime Property Fund was founded in 1973 and is a \$1.7 billion diversified core real estate fund managed by Morgan Stanley Real Estate. Prime Property Fund's portfolio includes office, retail, multifamily, industrial, self storage, and hotel properties located in major U.S. real estate markets. GGP is one of the nation's largest real estate investment trusts and has been in the shopping center business for more than 50 years. GGP owns, develops, operates, and/or manages shopping malls in 43 states. The company's portfolio comprises approximately 200 million sq. ft. of retail space and includes more than 24,000 retail shops. GGP emerged from Chapter 11 bankruptcy on Nov. 9, 2010.

Tenant Summary

Tenant	S&P rating	Occupied sq. ft.		Base rent per sq. ft. (\$)		2009 sales per sg. ft. (\$
Macy's*	BB+	215,000	N/A	0.09	December 2028	251
JCPenney*	BB+	158,000	N/A	0.00	December 2028	215
Target*	A+	145,312	N/A	0.00	December 2036	N.A.
Nordstrom*	BBB+	123,000	N/A	0.00	December 2028	N.A.

*Not part of the collateral; anchor owned. NRA--Net rentable area. N/A--Not applicable. N.A.--Not available.

Table 23

Christiana Mall Junior Anchor Tenants And Major In-Line Tenants

Tenant	S&P rating	Occupied sq. ft.	% of collateral NRA	Base rent per sq. ft. (\$)	Lease expiration	2009 sales per sq. ft. (\$)
Barnes & Noble*	BB+	36,803	N/A	20.38	January 2020	N.A.
Forever 21	NR	27,300	6.3	54.95	January 2020	233
H&M	NR	20,160	4.6	36.00	January 2021	92
Express/Express Men	NR	12,330	2.8	46.80	January 2014	387
Anthropologie	NR	10,967	2.5	40.00	January 2021	81
Urban Outfitters	NR	10,000	2.3	29.50	January 2021	64

Standard & Poor's | RatingsDirect on the Global Credit Portal | February 4, 2011

.

Christiana Mall Junio	or Ancho	r Tenants And M	Aajor In-Line Ten	ants (cont.)			
Pottery Barn	NR	9,771	2.2	33.39	January 2021	307	-
Abercrombie & Fitch	NR	9,471	2.2	30.37	January 2020	344	
FYE	NR	9,373	2.2	65.00	February 2012	313	
The Cheesecake Factory	NR	8,603	2.0	30.00	January 2031	738	
Tilly's	NR	8,515	2.0	80.00	May 2020	128	

*Not part of the collateral; tenant owned. NRA--Net rentable area. NR--Not rated. N/A--Not applicable. N.A.--Not available.

Table 24

Lease Rollover Schedule*				
Year	No. of leases	NRA (sq. ft.)	% of sq. ft.	% of total base rent
2011	13	19,623	4.5	5.7
2012	11	30,928	7.3	6.6
2013	5	17,737	4.1	4.2.
2014	10	39,527	9.1	8.3
2015	8	25,695	5.9	6.5
2016	12	19,546	4.5	6.8
2017	6	17,368	4.0	4.6
2018	10	12,609	2.9	4.4
2019	15	24,828	5.7	8.2
2020	26	110,631	25.4	23.7
2021 and beyond	12	90,452	20.8	15.3
Vacant	N/A	26,275	6.0	6.0

*As calculated by Standard & Poor's. We generally assume vacant tenants as those that have expired leases, month-to-month leases, are dark, are in litigation, are bankrupt, etc. NRA--Net rentable area. N/A--Not applicable.

Competitor Statistics

Table 25

Christiana	Mall Primary C	ompetitors			e Second		
Property name	Owner	Year built/renovated	NRA (sq. ft.)	Distance from property (miles)	Occupancy (%)	Sales per sq. ft. (\$)	Anchors
Concord Mall	Allied Properties	1969/1984	863,251	12 NE	98	450	Sears, Best Buy, and Barnes & Noble
Dover Mall	Simon Property Group	1982/1997	843,886	33 S	93	315	Boscov's, Macy's, JCPenney, Sears, and Carmike Cinema
King of Prussia Mall	Kravco-Simon	1962/2002	2,513,738	32 NE	99	600	Nordstrom's Bloomingdale's, Macy's, Lord & Taylor, Sears, JCPenney, and Neiman Marcus
Franklin Mills	Simon Property Group	1989/1998	1,437,685	46 N	95	290	Boscov's, Burlington Coat Factory, Marshall's, and Sam's Club

. : .

NE--Northeast, S--South, N--North.

www.standardandpoors.com/ratingsdirect

Historical Cash Flow And Standard & Poor's Cash Flow Table 26

Cash Flows						
	2007	2008	2009	Appraiser	lssuer	S&P
Effective gross income (\$)	27,588,747	27,631,963	26,899,133	36,399,621	37,857,656	37,673,304
Total operating expenses (\$)	7,477,738	7,268,062	6,802,423	8,015,857	9,058,664	9,058,664
Total capital items (\$)	0	0	0	0	445,593	1,259,086
Net cash flow (\$)	20,111,010	20,363,901	20,096,711	28,383,764	28,353,399	27,355,553

The following points summarize Standard & Poor's analytic assumptions for this loan:

- The revenue calculations were based on in-place rents and recently executed new leases and the vacant in-line space was grossed-up at market rents.
- A 6% vacancy rate was assumed, which is in-line with the property's current vacancy rate.
- The expense reimbursements were grossed-up to 98% of operating expenses, which is in-line with the property's historical performance.
- The percentage rent was based on estimated figures for 2011, accounting for the extensive expansion and renovation.
- The "other income" was calculated based on the property's historical performance and includes temporary tenant income, other rental income, and miscellaneous revenues.
- The operating expenses were based on the property's historical performance. The real estate taxes were based on the 2010 estimate, which was higher than the appraiser's assumption.
- A management fee of 5% of effective gross income (EGI) minus recoveries was assumed and capped at \$1 million.
- The replacement reserves were estimated at \$0.30 per sq. ft. of the collateral gross leasable area.
- No TI expenses were assumed for anchor tenants because the spaces are tenant-owned.
- The TI expenses for the major tenants were assumed to be \$17.00 per sq. ft. for new leases and \$8.50 per sq. ft. for renewal leases.
- The TI expenses for the in-line tenants were assumed to be \$20.00 per sq. ft. for new leases and \$10.00 per sq. ft. for renewal leases.
- The LC expenses were estimated at 4% for new leases and 2% for renewal leases.
- The TI/LC assumptions were based on the in-place weighted average lease term of 10 years for major tenants and 10 years for in-line tenants, with LC expenses capped at 10 years.
- A renewal probability of 65% was assumed for the major and in-line tenants.
- Based on these assumptions, Standard & Poor's overall NCF variance for this property was negative 3.5%.
- Standard & Poor's applied an 8.00% capitalization rate to the NCF, resulting in a Standard & Poor's value of \$341.9 million (\$786 per sq. ft. of collateral).
- The quality score for this asset is 2.75, an above-average score.

This loan exhibits the following strengths:

- The pooled trust balance exhibits credit characteristics that are consistent with investment-grade obligations rated 'BBB' by Standard & Poor's.
- The property benefits from strong in-line sales performance of \$549 per ser ft., or \$837 per sq. ft. including

Standard & Poor's | RatingsDirect on the Global Credit Portal | February 4, 2011

may creat

Applc.

- The property is expected to benefit from a nearly complete \$187.5 million renovation and expansion program that includes a new Nordstrom, Target, food court, and restaurant space.
- Christiana Mall is the dominant mall within its trade area. The property benefits from a diverse tenant mix of national anchor tenants and department stores.
- The loan benefits from a hard, in-place lockbox. However, according to the terms of the cash management agreement, there is no DSC trigger for the NCF sweep and all excess cash flow will be remitted to the borrower unless an event of default occurs.
- The property benefits from experienced management.

This loan exhibits the following concerns and mitigating factors:

- There will be significant rollover in 2020 as 26 leases representing 25.4% of the NRA will expire during the year. However, several of these leases were executed in 2009 and 2010 and, as such, reflect current market rental rates. In addition, as of September 2010, the average sales per sq. ft. of tenants with leases expiring in 2020 were more than \$1,300 per sq. ft. (or more than \$300 per sq. ft. if the recently opened Apple store is excluded).
- The collateral property includes a ground leased parcel that is not fully compliant with Standard & Poor's criteria. However, this ground lease parcel relates only to a portion of the parking lot that is not necessary for zoning compliance.
- The loan does not benefit from a guarantee with respect to the nonrecourse carve-outs. However, the borrower is required to cause GGP, GGP L.P., or an affiliate of GGP, at the lender's approval to deliver a limited nonrecourse carve-out guarantee with respect to the voluntary or collusive bankruptcy filing or the termination of a collateral ground lease resulting from insufficient parking at the property.
- The loan does not require rating agency confirmation with respect to a replacement property manager. However, any replacement property manager will be subject to the lender's approval and must be a reputable and experienced management organization with experience managing properties similar in size, scope, and value.
- The loan has an initial 60-month interest-only period. However, Standard & Poor's DSC and loan analysis was based on the debt service assuming a 30-year amortization schedule.
- There are no upfront or ongoing reserves for capital improvements or TI/LCs. However, if the DSC falls below 1.2x, monthly collections will commence, capped at \$110,604 for capital expenditures and \$553,021 for TI/LCs.
- The loan is sponsored by GGP, which filed for Chapter 11 bankruptcy protection on April 16, 2009. GGP emerged from bankruptcy in November 2010, marking the conclusion of one of the largest and more complex bankruptcy cases in U.S. corporate history.

2. Michigan Plaza

	Loan summary	Collateral summary			
Trust amount	\$179,502,675	% of pool	11.6%		
Loan type	Fixed rate	Originator	Morgan Stanley Mortgage Capital Holdings LLC		
Interest rate	4.94%	Property type	Office, central business district, class A-/B+		
Amortization	30 years	No. of properties	One		
Maturity date	Nov. 5, 2015	Location	Chicago		
Sponsors	Sir Joseph Hotung and Loeb Partners Realty LLC	Year built/renovated	1982 and 1985/2002		
Management	MB Real Estate Services LLC	Total NRA	1,924,666 sq. ft.		
Borrower SPE provisions	Bankruptcy remote with a nonconsolidation opinion and one independent director	Physical occupancy as of Oct. 1, 2010*	78.4% leased and 71.8% occupied		
		Economic occupancy as of Oct. 1, 2010*	75.8%		
		Ownership	Fee simple		

*As calculated by Standard & Poor's. SPE--Special-purpose entity. NRA--Net rental area.

Table 28

	Amount (mil. \$)	Amount per sq. ft. (\$)	S&P beginning LTV ratio (%)	S&P DSC*	Issuer DSC**
A	179.5	93.3	96.4	1.21x	1.62x
В	N/A	N/A	N/A	N/A	N/A
Total first mortgage	179.5	93.3	96.4	1.21x	1.62x
Mezzanine	30.0	15.6	112.5	· N/A	N/A
Total	209.5	108.9	112.5	0.87x	1.24x

*Calculated based on a Standard & Poor's stressed constant of 8.25% for the mortgage and the actual 11.3% constant on the mezzanine debt. **Calculated based on the actual constant and the issuer's NCF. LTV--Loan-to-value. DSC--Debt service coverage. N/A--Not applicable. NCF--Net cash flow.

Table 29

Lock box	Hard, in-place.
Ongoing reserves	Monthly collections for debt service, real estate taxes, insurance, operating expenses, and replacement reserves (\$0.25 per sq. ft. per year). Assuming no event of default has occurred, the mezzanine debt is funded at the bottom of the waterfall. Monthly reserves for TI/LCs (\$241,011 per month) will be funded if the balance in the TI/LC reserve falls below \$4.0 million and/or the property is less than 70% leased.
Up-front reserves	\$15.0 million for tenant improvement allowance (\$27.61 per sq. ft. of space that is vacant or dark); taxes: \$6,059,068; and insurance: \$45,743.

Property And Loan Highlights

• The property is a two-building, class A-/B+ office complex located in the East Loop submarket of Chicago's Central Business District (CBD). It is part of the Illinois Center complex, an enclosed retail concourse that is interconnected to the Hyatt Regency, the Swiss Hotel, other office buildings, and a 500-space indoor parking garage. The property has direct access to the Randolph Street METRA Metro Station, the South Shore commuter

Standard & Poor's | RatingsDirect on the Global Credit Portal | February 4, 2011

rail system, and is located within three blocks of the "EL" trains. In addition, the Michigan Plaza landlord provides its tenants with private shuttle service to the three major train stations with suburban commuter rail service.

- The property's two towers include 205 and 225 North Michigan Avenue, which together comprise 1,924,666 sq. ft. The 205 tower is a 44-story building constructed in 1982, and the 225 tower is a 25-story building constructed in 1985. The two towers share a contiguous floor plan from the common lobby through the 16th floor. There is 45,000 sq. ft. of retail space with tenants that include CVS, Starbucks, Hallmark, and Sweetwater Grill. The weighted average rent for the property is \$30.82 per sq. ft. gross, as calculated by Standard & Poor's.
- The sponsor is Loeb Partners Realty LLC (Loeb), a privately held real estate services firm that has invested in and managed the asset on behalf of the Loeb family, private investment groups, pension funds, and institutional investors. As of January 2010, Loeb had 32 properties in 10 states with more than 15 million sq. ft. of space.
- The property is managed by MB Real Estate, a full-service real estate firm that provides facilities management, leasing, property development, and other related services. Based in Chicago, MB Real Estate was founded in 1982 and manages more than 16 million sq. ft. of primarily office, retail, and industrial properties.

Tenant Summary

Table 30

Tenants	S&P rating/outlook	Sq. ft.	Property NRA (%)	Base rent per sq. ft. (\$)	Base rent (% of GPR)	Lease expiration
Blue Cross & Blue Shield	NR	225,231	11.7	17.78	9.4	March 2024
Fox Television Station (News Corp.)	BBB+/Stable	84,909	4.4	20.44	4.1	December 2022
Unilever N.V.*	A+/Stable	77,383	4.0	24.60	4.5	July 2013
Omnicom Group	BBB+/Stable	77,059	4.0	14.12	2.6	May 2016
Cramer-Krasselt	NR	76,261	4.0	20.06	3.6	June 2018

*Unilever has vacated its space, but continues to pay rent. For the purposes of our analysis, we assumed a 0% renewal probability for this tenant. NRA--Net rentable area. GPR--Gross potential rent. NR--Not rated.

Table 31

No. of leases	NRA (sq. ft.)	% of sq. ft.	% of total base rent
1	1,237	0.1	0.1
12	32,287	1.7	2.6
19	95,842	5.0	8.0
19	148,615	7.7	11.5
13	66,731	3.5	5.9
12	52,338	2.7	4.1
14	259,161	13.5	18.2
1	67,562	3.5	4.0
13	178,354	9.3	10.4
7	124,980	6.5	9.4
6	69,316	3.6	4.9
12	362,299	18.8	20.9
	1 12 19 19 13 13 12 14 1 13 7 6	1 1,237 12 32,287 19 95,842 19 148,615 13 66,731 12 52,338 14 259,161 1 67,562 13 178,354 7 124,980 6 69,316	$\begin{array}{c ccccccccccccccccccccccccccccccccccc$

www.standardandpoors.com/ratingsdirect

Lease Rollover Schedule*	(cont.)				
Vacant (as of October 2010)	ø	N/A	465,944	24.2	N/A

*As calculated by Standard & Poor's. We generally assume vacant tenants as those that have expired leases, month-to-month leases, are dark, in litigation, bankrupt, etc. The exception is Unilever ('A+', lease expires July 2013), for which we assumed a 0% renewal probability. NRA--Net rentable area. N/A--Not applicable.

Market And Competitor Statistics

Table 32

Building class	Inventory (sq. ft.)	Overall vacancy (%)	Gross asking rent per sq. ft. (\$)	YTD absorption (sq. ft.)	New construction (sq. ft.)
A	15,089,390	22.5	32.29	155,248	0
В	7,661,679	12.2	23.81	(97,516)	0
Blended A and B	22,751,069	19.0	29.43	57,732	0

YTD--Year-to-date.

Table 33

Appraiser Rent C	ompara	ible Data			9				
Property name	Class	NRA (sq. ft.)	Year built	Stories	% leased	Lease date	Size (sq. ft.)	Initial rent per sq. ft. (\$)*	Term (years)
150 North Michigan Ave	В	649,361	1984	41	68.2	June 2010	4,119	15.50	3
Two Illinois Center	В	980,362	1972	32	86.6	March 2010	7,032	14.00	10
One Illinois Center	В	1,002,950	1969	32	97.4	February 2010	99,204	13.50	11
One Illinois Center	В	1,002,950	1969	32	97.4	February 2010	5,810	12.85 '	1
Two Prudential Plaza	A	993,507	1990	64 ·	86.2	January 2010	3,659	15.50	5
Two Illinois Center	В	980,362	1972	32	86.6	December 2009	184,042	15.50	10
Three Illinois Center	В	875,000	1980	30	66.9	August 2009	5,386	15.50	7.5
Two Prudential Plaza	А	993,507	1990	64	86.2	September 2009	4,119	15.50	10

*Leases are quoted net of taxes, utilities, and other operating expenses, which average \$15.27 per sq. ft. NRA--Net rentable area.

Historical Cash Flow And Standard & Poor's Cash Flow

Table 34

	2008	2009	TTM ended July 2010	Appraiser (year 1)	Issuer	S&P
Effective gross income (\$)	45,283,928	43,198,987	44,722,206	47,144,139	46,302,775	43,303,191
Total operating expenses (\$)	23,713,693	24,480,008	24,503,352	24,161,859	25,516.018	24,654,947
Total capital items (\$)	18,388,041	9,694,342	9,492,459	1,902,119	2,810.013	3,238,492
Other adjustments*		**		****		2,564,859
Net cash flow (\$)	3,182,194	9,024,637	10,726,395	21,080,151	17,976,744	17,974,859

Standard & Poor's | RatingsDirect on the Global Credit Portal | February 4, 2011

30

ara jishiyoda

Cash Flows (cont.)
*Standard & Poor's gave credit for the lesser of our assumed annual TI/LC reserves, or S3.0 million, which is the upfront S15.0 million leasing reserve normalized over the five-year loan term. TTM--Trailing 12 months. TI/LCs--Tenant improvements and leasing commissions.

The following points summarize Standard & Poor's analytic assumptions for this loan:

- The underwritten revenues were based on gross rent of \$28.50 per sq. ft., which is based on the appraiser's concluded market rents, the subject's mix of net and gross leases, and the estimated 2010 expense reimbursements of \$8.41 per sq. ft. Our assumed mark-to-market to \$28.50 per sq. ft. represents a 7.1% discount versus the in-place rents (net of concessions).
- Additional vacancy was applied to space that is dark, expired, or otherwise expected to become vacant within the next few months. Excluding the Unilever space ('A+', 77,383 sq. ft., 4.0% of NRA, 4.5% of base rents, expires July 2013), our total vacancy is 24.2% of NRA.
- The expense reimbursements were based on the tenants' contractual obligations.
- Parking income was based on the issuer's estimated income of \$790,000 per year from a lease agreement with the operator, Central Parking Systems. Although the current lease payment equals \$1 million per year, the operator has requested to terminate its lease due to a change in the garage facility's projected profitability.
- Other income was based on the property's historical performance and appraisal estimates.
- Operating expenses, other than insurance premiums, were based on the property's trailing 12-month performance as of July 2010.
- The insurance premium expense was based on the current actual premium.
- A management fee of \$1.0 million was assumed, which is equivalent to 2.3% of EGI. Standard & Poor's typically caps management fees at the greater of \$1.0 million or 1.5% of EGI for office buildings, unless a higher amount is warranted.
- Replacement reserves were assumed to be \$0.35 per sq. ft.
- TI expenses were assumed to be \$14.00 per sq. ft. for new leases and \$7.00 per sq. ft. for renewal leases.
- LCs were calculated using a rate of 4.0% and 2.0% for new and renewal tenants, respectively.
- The TI/LC assumptions were based on an assumed average lease term of ten years.
- A 65% renewal probability was assumed for all tenants except Unilever, for which we assumed a 0% renewal probability.
- The loan includes a \$15.0 million upfront leasing reserve, which equals \$3.0 million annually over the five-year loan term. In deriving its NCF, Standard & Poor's gave credit for \$2.5 million, which is the lesser of our assumed annual TI/LC reserve amount and \$3.0 million.
- Based on these assumptions, Standard & Poor's NCF variance for this property is 0.0%.
- Standard & Poor's applied a capitalization rate of 9.00% to our unadjusted NCF, and added \$15.0 million to value, which resulted in a Standard & Poor's value of \$186.2 million (\$97 per sq. ft.).
- The quality score for this asset is 2.75, an above-average score.

This loan exhibits the following strengths:

- The property is well-located in the East Loop of the Chicago CBD. Access is convenient with an "EL" station located adjacent to the property.
- The property benefits from its location within Illinois Center, a mixed-use development that includes full-service hotels, office towers, an athletic facility, below-grade parking, and an array of retail services.

www.standardandpoors.com/ratingsdirect

- The property benefits from a diverse tenant mix with more than 180 tenants, the largest of which comprises only 9.4% of base rents.
- The loan benefits from a hard lockbox with a meaningful trigger that is based on a first mortgage actual DSC of 1.44x or an all-in DSC of 1.10x, including the mezzanine loan at the actual constant. The current actual DSCs are 1.62x and 1.24x, respectively, based on Standard & Poor's NCF.
- The loan benefits from a \$15 million upfront leasing reserve, which equals \$25.22 per sq. ft. of vacant space.

• The property benefits from strong sponsorship and experienced management.

This loan exhibits the following concerns and mitigating factors:

- There is additional debt in the form of a \$30.0 million mezzanine loan, which increases Standard & Poor's LTV ratio from 96.4% to 112.5%. Standard & Poor's took the loan structure and all additional debt into consideration when evaluating the loan and the deal.
- Although the property is 78.4% leased, physical occupancy is only 71.8% due to dark tenant spaces, including Unilever. This is partially mitigated by the \$15.0 million upfront leasing reserve, which equals \$27.61 per sq. ft. of vacant space. The Unilever ('A+') lease provides for \$1.9 million in revenue per year through July 2013. Furthermore, the borrower has already invested approximately \$13.7 million (\$25.22 per sq. ft. of vacant space) in preparing vacant space for potential tenants, including a "speculative suite" program that enhances the borrower's ability to quickly accommodate new tenants. Standard & Poor's accounted for dark space in its analysis by assuming all non-investment-grade tenants were vacant, and by assigning a 0% renewal probability to the Unilever ('A+') space.
- The subject's submarket, Chicago's East Loop, has a total vacancy of 19% according to CoStar. With a significant overhang of available space, the leasing environment is highly competitive. However, the pipeline of new supply is minimal, and over the next five years, CBRE-EA is projecting modest growth in rents and declining vacancy levels. Standard & Poor's accounted for the weak market fundamentals by taking a mark-to-market adjustment to in-place rents. Furthermore, the property benefits from having low levels of annual lease expirations during the five-year loan term.

-

3. Pearlridge Center

Standard & Poor's | RatingsDirect on the Global Credit Portal | February 4, 2011

32

	Loan summary	Collateral summary			
Trust amount	\$175,000,000	% of pool	11.3%		
Loan type	Fixed rate	Originator	Morgan Stanley Mortgage Capital Holdings LLC		
Interest rate	4.60%	Property type	Regional mall		
Amortization	30 years after the initial 36-month interest-only period	Location	Honolulu		
Maturity date	Nov. 1, 2015	Year built/renovated	1972/1996		
Sponsors	Blackstone Real Estate Partners VI L.P. (parent: Blackstone Holdings ('A']) and Glimcher Realty Trust ('B+')	Total mali NBA	1,304,172 sq. ft.		
Management	An affiliate of the sponsor	Collateral NRA	1,153,541 sq. ft.		
Borrower SPE provisions	Bankruptcy remote with a nonconsolidation opinion and two independent directors	Physical occupancy as of September 2010	99.6%		
		Economic occupancy as of September 2010	99.7%		
		Ownership	Fee/leasehold; the property is subject to seven ground leases		

SPE--Special-purpose entity. NRA--Net rental area.

Table 36

	Amount (mil. \$)	Amount per sq. ft. (\$)	S&P beginning LTV ratio (%)	S&P DSC*	Issuer DSC**
A	175.0	152	86.5	1:10x	1.59x
B	N/A	N/A	N/A	N/A	N/A
Total first mortgage	175.0	152	86.5	1.10x	1.59x
Mezzanine	N/A	N/A	N/A	N/A	N/A
Total	175.0	152	86.5	1.10x	1.59x

*Calculated based on a Standard & Poor's stressed constant of 8.25% and a 30-year amortization schedule. **Calculated based on the actual constant, a 30-year amortization schedule, and the issuer's NCF. LTV--Loan to value. DSC--Debt service coverage. N/A--Not applicable. NCF--Net cash flow.

Table 37

Structural Feat	ures
Lock box	Hard, in place.
Ongoing reserves	Monthly collections for debt service, ground rent, taxes and insurance, and a TI/LC reserve (\$1.45 per sq. ft. on 475,000 sq. ft.).
Up-front reserves	Taxes (\$1,040,394) and outstanding TIs (\$840,750).

TI/LCs--Tenant improvements and leasing commissions.

Property And Loan Highlights

- The property is a 1.2 million-sq.-ft. enclosed regional shopping mall located in Honolulu, on the island of Oahu. It is located within one mile of Aloha Stadium, several country clubs, and is less than three miles from Honolulu Airport.
- The property was constructed in phases and consists of two distinct structures with separate food courts and

www.standardandpoors.com/ratingsdirect

tenant mixes. The structures are within walking distance of one another and are connected by a monorail.

- The mall has two anchor tenants and four junior anchor tenants, each of which is part of the collateral. A third anchor, JCPenney, closed in January 2004. That anchor space was converted into interior mall shop space and two major tenant spaces: Border's Books and Price Busters, which are not part of the collateral.
- The mall has 279 tenants. Based on reporting tenants, the property's in-line sales for tenants occupying less than 10,000 sq. ft. for at least one year, excluding kiosk and food court tenants, were approximately \$421 per sq. ft. as of September 2010, resulting in an occupancy cost of approximately 15%. Historical in-line sales for tenants occupying less than 10,000 sq. ft., including kiosk and food court tenants, as reported by the appraiser, were \$498 in 2007, \$504 in 2008, and \$496 in 2009. The current in-place weighted average base rent for in-line tenants is \$35.22 per sq. ft., whereas the weighted average base rent for all tenants is \$17.27 per sq. ft.
- In addition to retail space, the property has been improved with 160,909 sq. ft. of office space, 9,909 sq. ft. of storage space, and a 54,149-sq.-ft. theater.
- The \$175 million loan financed the \$250 million acquisition of the subject property by Blackstone Real Estate Partners VI L.P.'(Blackstone; parent: Blackstone Holdings ['A']) and Glimcher Realty Trust ('B+') in November 2010 (representing a 70% loan-to-cost ratio).
- Blackstone's real estate group was founded in 1992 and has raised a total of \$29 billion since inception. Blackstone is a long-term holder of a diversified international asset pool, including office, hotel, healthcare, retail, and multifamily properties. In 2007, Blackstone completed its initial public offering, which totaled \$7.6 billion and included a \$3 billion investment by China Investment Co.
- Glimcher Realty Trust is a REIT based in Columbia, Ohio. It owns and/or manages 26 properties in 13 states with a total of 20.0 million sq. ft. Regional malls constitute the core of its portfolio.

Tenant Summary

Table 38 Pearlridge Center Anchor Tenants S&P % of collateral Sales per sq. ft. for the TTM ended Occupied sq. Base rent per Lease sq. ft. (\$) September 2010 (\$) Tenant rating NRA expiration ft. Sears BB-185,000 2.67 June 2029 219 1.6 Macv's RR₄ 150,000 1.3 3.83 August 2014 279

NRA--Net rentable area.

Table 39

Pearlridge Center Junior Anchor And Major In-Line Tenants								
Tenant	S&P rating	Occupied sq. ft.	% of collateral NRA	Base rent per sq. ft. (\$)	Lease expiration	Sales per sq. ft. for the TTM ended September 2010 (\$)		
Bed Bath & Beyond	8BB	65,653	5.7	10.03	January 2021	N.A.		
Longs Drug Store	BBB+*	26,500	2.3	3.26	February 2021	679		
Toys "R" Us	NR	46,000	4.0	13.02	January 2029	368		
Ross	NR	24,063	2.1	20.78	January 2014	460		
Footlocker Triplex	NR	10,817	0.9	30.00	April 2018	301		
Gap	BB+	17,616	1.5	20.00	November 2012	152		

Standard & Poor's | RatingsDirect on the Global Credit Portal | February 4, 2011

34

× .

٠,

Pearlridge	Center Ju	nior Anchor A	nd Major In-	Line Tenants (cont.)		
Pearlridge Theater	NR	54,149	4.7	13.34	November 2012	110; \$347,706/screen (as of 2009)

*The rating on the parent company. CVS Caremark Corp. NRA--Net rentable area, NR--Not rated, N.A.--Not available.

Table 40

Lease Rollover Schedule*						
Year	No. of leases	NRA (sq. ft.)	% of	% of total base rent		
2011	32	28,153	2.4	. 7		
2012	28	126,633	11.0	12		
2013	31	38,531	3.3	5		
2014	28	256,640	22.3	12		
2015	24	39,192	3.4	_7		
2016	20	68,325	5.9	10		
2017	18	46,046	4.0	7		
2018	23	115,571	10.0	15		
2019	24	55,983	4.9	8		
2020 and beyond	34	369,660	32.1	17		
Vacant	N/A	8,807	0.8	N/A		

*As calculated by Standard & Poor's. We generally assume vacant tenants as those that have expired leases, month-to-month leases, are dark, are in litigation, are bankrupt, etc. NRA--Net rentable area. N/A--Not applicable.

Competitor Statistics

Table 41

Property name	Owner	Year built	NRA (sq. ft.)	Distance from property (miles)	Occupancy (%)	Sales per sq. ft. (\$)	Anchors
Ala Moana Center	General Growth Properties	1959/2004	2,370,000	10.5	99	1,125	Sears, Macy's, Neiman Marcus, and Nordstrom
Kahala Mall	N.A.	1967/1986	486,400	13.7	99	N.A.	Macy's, Barnes & Noble, Longs Drugs, and Whole Foods
Windward Mall	N.A.	1982/1994	508,167	14.4	100	N.A.	Macy's, Sears, Regal Cinemas, and Borders

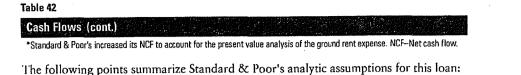
NRA--Net rentable area. N.A.--Not available.

Historical Cash Flow And Standard & Poor's Cash Flow

Table 42						
Cash Flows						
	2008	2009	In-place 2010	Appraiser	Issuer	S&P
Effective gross income (\$)	42,914,383	41,139,458	43,670,936	43,228,556	42,392,113	41,849,051
Total operating expenses (\$)	23,463,428	22,734,804	23,580,440	23,546,839	23,494,668	25,330,884
Total capital items (\$)	0	0	0	1,520,453	1,729,688	<u>_</u> 1,410,779
Net cash flow (\$)	19,450,955	18,404,654	20,090,496	18,161,264	17,167,757	15,851,703*

www.standardandpoors.com/ratingsdirect

SEC-STRS-E-0081919



• The gross potential rent was based on leases in-place as of the October 2010 rent roll, with vacant spaces grossed up by the average in-place rent by tenant type.

- A market rate vacancy of 5.0% for retail space, 7.5% for office space, and 10.0% for storage space was assumed because the property's in-place occupancy rate is greater than the market rate.
- The expense reimbursements were based on the tenants' contractual obligations and the property's historical performance.
- The percentage rent was based on the property's historical performance.
- The "other income" was calculated based on the property's historical performance and includes miscellaneous income and fares for the onsite monorail.
- The operating expenses were based on the property's historical performance, with consideration given to the appraiser's estimates.
- A management fee of 5% of the EGI minus recoveries was assumed, but capped at \$1 million.
- The replacement reserves were estimated at \$0.30 per sq. ft. of the collateral gross leasable area.
- The TI expenses for the anchor tenants were assumed to be \$2.00 per sq. ft. for new leases and \$1.00 per sq. ft. for renewal leases.
- The TI expenses for the major tenants were assumed to be \$10.00 per sq. ft. for new leases and \$5.00 per sq. ft. for renewal leases.
- The TI expenses for the in-line tenants were assumed to be \$12.00 per sq. ft. for new leases and \$5.00 per sq. ft. for renewal leases;
- The TI expenses for the office tenants were assumed to be \$23.00 per sq. ft. for new leases and \$11.50 per sq. ft. for renewal leases.
- The TI expenses for the theater tenant were assumed to be \$12.00 per sq. ft. for new leases and \$5.00 per sq. ft. for renewal leases.
- The LC expenses were estimated at 4% for new leases and 2% for renewal leases.
- The TI/LC assumptions were based on lease terms of 10 years for the anchor, major, in-line, and office tenants, as well as for the theater tenant. Leasing commissions were capped at 10 years. With respect to lease terms, we may adjust our assumptions in certain situations, including instances where a tenant has an early termination option or the lease term that the borrower indicated for a particular tenant is unrealistically long and does not reflect a typical market lease term. In the latter case, the rent roll that the borrower submits may inadvertently include the original lease terms plus extensions and overstate current lease terms.
- A renewal probability of 65% was assumed for all tenants with the exception of the theater tenant, which was assigned a 60% renewal probability.
- Based on these assumptions, Standard & Poor's overall NCF variance for this property was negative 7.7%.
- Standard & Poor's applied an 8.00% capitalization rate to the NCF, resulting in a Standard & Poor's value of \$202.2 million (\$175 per sq. ft. of the total collateral).

100

• The quality score for this asset is 3.0, an average score.

This loan exhibits the following strengths:

Standard & Poor's | RatingsDirect on the Global Credit Portal | February 4, 2011

36 Braist C.A

- The property has exhibited strong historical performance with occupancy of more than 99% since 2008 and current occupancy of 99.6%. This is generally in line with competing malls and evidence of the relatively strong Honolulu retail market.
- The property has a large mix of local and national anchor and in-line tenants, including Sears, Macy's, Bed Bath & Beyond (the first in Hawaii), Gap, Footlocker, and Toys "R" Us. The property exhibited in-line sales of \$421 per sq. ft. as of September 2010, reflecting an occupancy cost of 15%.
- In the event that either Macy's or Pearlridge West Theaters fails to renew its lease within six months of lease expiration, and the borrower has not entered into new leases for the majority of the respective spaces, the borrower is required to make monthly TI/LC reserve payments of \$333,333 per month for Macy's (up to \$2.0 million) and/or \$250,000 per month for Pearlridge West Theaters (up to \$1.5 million).
- The loan is structured with a cash flow sweep upon an event of default or the DSC dropping below 1.20x, tested quarterly, based on the 12-month projected underwritten NCF and actual debt service. The current actual DSC is 1.47x based on Standard & Poor's NCF.
- The property benefits from strong sponsorship and experienced management by Blackstone (80% ownership) and Glimcher Realty Trust (20% ownership).

This loan exhibits the following concerns and mitigating factors:

۰.,

۰.

- Due to the fact that the mall was constructed in phases, the layout is not typical of enclosed shopping centers. The mall has two separate interior mall buildings that are accessible by foot or monorail. However, each component has its own food court and mix of retail tenants.
- 22.3% of the leases representing 256,640 sq. ft. and 12% of potential gross income will expire in 2014. This is partially due to the expiration of the Macy's lease, which accounts for 150,000 sq. ft. and 13% of NRA. As a mitigant, the loan requires an additional monthly payment of \$333,333 into the TI/LC reserve up to \$2.0 million in the event that Macy's does not renew its lease or a suitable replacement tenant is not signed six months before the lease expiration. Furthermore, Macy's reported strong sales of \$279 per sq. ft. as of October 2010.
- The loan has an initial 36-month interest-only period. However, Standard & Poor's DSC and loan analysis was based on the debt service assuming a 30-year amortization schedule.
- The property is subject to seven ground leases. Six of the leases are subject to a master lease through 2058, with renewal options through 2078. The seventh ground lease, on which the Territorial Savings & Loan Building is constructed, expires in 2031 with no renewal options. Furthermore, the lessor is not required to enter into a new lease with the lender if the ground lease is terminated for any reason, including rejection in bankruptcy. However, this portion of the subject property constitutes less than 1% of total gross leasable area and rental collections and is located on the periphery of the property away from the main mall structures.
- The borrower is permitted to sell the property and transfer ownership interests to a "qualified transferce" without obtaining rating agency confirmation or lender consent. The loan documents require that the transferce is a qualified experienced operator and that it satisfy SPE requirements.

4. W.P. Carey Industrial Portfolio

www.standardandpoors.com/ratingsdirect

Loan Profile			
LUAN I IUNIC	Loan summary		Collateral summary
Trust amount	\$116,880,584	% of pool	7.5%
Loan type	Fixed rate	Originator	Morgan Stanley Mortgage Capital Holding LLC
Interest rate	5.17%	Property type	Single-tenant, industrial warehouse; and single-tenant office class B
Amortization	30 years	No. of properties	20
ARD date	Jan. 5, 2021	Location	Various
Final maturity date	Jan. 5, 2041	Year built/renovated	Various
Sponsor	W.P. Carey & Co. LLC	Total NRA	3,259,821 sq. ft.
Management	Managed by the tenant unless an event of default occurs under the master lease	Ownership	Leased fee
Borrower SPE provisions	Bankruptcy remote with one independent director and a nonconsolidation opinion		

ARD--Anticipated repayment date. SPE--Special-purpose entity. NRA--Net rental area.

Table 44

Total Debt Structure					
	Amount (mil. \$)	Amount per sq. ft. (\$)	S&P beginning LTV ratio (%)	S&P DSC*	Issuer DSC**
A	116.9	36	84.7	1.28	1.85
В	N/A	N/A	N/A	N/A	. N/A
Total first mortgage	116.9	36	84.7	1.28	. 1.85
Mezzanine	N/A	N/A		N/A	N/A
Total	116.9	36	84.7	1.28	1.85

*Calculated based on a Standard & Poor's stressed constant of 8.50%. **Calculated based on the actual constant and the issuer's NCF. LTV--Loan to value. DSC--Debt service coverage. N/A--Not applicable. NCF--Net cash flow.

Table 45

Structura	Features
Lock box	Hard, in-place.
Ongoing reserves	On-going monthly reserves for taxes, insurance, and capital expenditures are waived except upon an event of default or if the tenant is in material default, the master or replacement lease is not in full force, or evidence of tax or insurance payments is not provided. TI/LC collections will commence if a property is no longer occupied by the master tenant or an acceptable replacement tenant.
Up-front reserves	\$2,815,000 to cover potential environmental remediation.

TI/LCs--Tenant improvements and leasing commissions.

Property And Loan Highlights

- The collateral for the loan consists of the leased fee interest in 26 General Parts Internal Inc. (GPI) distribution centers and four office properties that are geographically diversified across 25 states.
- The loan funds the \$225 million purchase of the portfolio (52% loan to cost). The properties were previously owned by an affiliate of GPI, and the sale involved a leaseback to an affiliate of GPI. The properties are currently

Standard & Poor's | RatingsDirect on the Global Credit Portal | February 4, 2011

38

operated by affiliates of GPI, including CARQUEST Auto Parts Inc. (CARQUEST).

- The aggregate square footage attributable to the distribution centers is 3,176,238 sq. ft. while the office buildings comprise 83,583 sq. ft. The four office properties are located within a single office park, and the GPI affiliates use them as their headquarters.
- There is one non-cancelable, triple-net lease (tenant pays all operating expenses, including real estate taxes and capital expenditures) covering all 30 properties with an initial term of 20 years expiring in December 2030. The lease provides for six five-year extension options. The current in-place rent is \$5.21 per sq. ft. with rent escalations of 5% every five years. The lease allows the tenant to sublease up to 50% of the gross leasable area with no consent or approval of the landlord.
- The property transfer is a sale-leaseback agreement in which W.P. Carey & Co. LLC (W.P. Carey) negotiated to purchase the portfolio from GPI and lease the properties to the GPI affiliates. All of the facilities are considered to be critical to GPI's business operations, and the GPI affiliates are currently occupying all of the properties within the portfolio.
- GPI primarily operates as CARQUEST and is an international distributor of replacement products for cars, trucks, off-road equipment, buses, agricultural equipment, and recreational vehicles. CARQUEST operates primarily as a distributor to commercial customers (83% of sales) with 17% of sales to retail customers.
- The sponsor is W.P. Carey, an investment management firm that specializes in long-term sale-leaseback and build-to-suit financing for a global portfolio of companies. W.P. Carey was founded 37 years ago and has a portfolio of approximately \$10 billion.

Unique Loan Features

۰.

- The loan provides for substitution of up to 14 of the 30 properties during the course of the loan with 60 days notice. Substitution is subject to rating agency confirmation, as well as a set of preconditions with respect to the quality of the property being substituted. There are no collateral release provisions, except for the aforementioned substitutions.
- The loan is an ARD loan. If the loan is not paid by the expected maturity date, the loan hyperamortizes and the interest rate on the loan will step up by a minimum of 5%.
- The loan is structured such that there is no cap on the trade payables and the trade payables are not limited to short-term debt obligations. However, trade payables are limited to debts incurred from managing the properties, and they are expected to be limited given the single-tenant nature of the portfolio.
- A partial cash flow sweep will be triggered if the loan hyperamortizes due to an expiration of the initial term; a material event of default occurs; the tenant or subtenant fails to occupy at least 75% of the property (as calculated based on allocated tenant rent); or tenant bankruptcy occurs.

Property And Market Details

Property summary Table 46

Property Details								
Property address	City	State	Site area (acres)	Total NRA (sq. ft.)	% of portfolio NRA	Year built/renovated	Ceiling height	No. of dock doors
4001 Hawkins NE	Albuquerque	New Mexico	4.5	70,000	2.15	1985/2000	20' - 26'	13

www.standardandpoors.com/ratingsdirect

able 46				-				
Property Details (cont.)							
4602 SE Delaware Ave	Ankeny	lowa	10.7	111,125	3.41	1997	30'	19
34928 McMurtrey Ave.	Bakersfield	Calif.	10.4	148,061	4.54	2001	32'	25
155 Perry Road	Bangor	Maine	6.5	94,328	2.89	1967/1997	24'	12
2001 Oak Villa Boulevard	Baton Rouge	La.	9.1	125,371	3.85	2005	26'	23
508 McGraw St	Bay City	Mich.	8.3	162,481	4.98	1950/1974	14' - 25'	12
2635 Belknap Ave	Billings	Mon.	5.0	109,022	3.34	1956	20' - 25'	18
2830 Carquest Dr.	Brunswick	Ohio	9.6	122,814	3.77	2001	30'	19
10325 E. 49th Avenue	Denver	Colo.	10.8	126,591	3.88	2000	30'	21
1544 S. Girls School Rd.	Indianapolis	Ind.	7.6	103,648	3.18	1991	25'	20
7812 S 186th Place	Kent	Wash.	4.7	89,985	2.76	1995/2005	30'	19
21560 Grenada Ave	Lakeville	Minn.	11.9	137,614	4.22	1981/1996	30'	19
1991 Lakepointe Drive	Lewisville	Texas	9.8	149,500	4.59	2000	32'	16
1989 Georgetown Road	Lexington	Ку.	10.0	100,348	3.08	1995	25'	18
1906 N Peach Ave	Marshfield	Wisc.	13.7	134,603	4.13	1950	15' - 23'	15
3065 Selma Highway	Montgomery	Ala.	8.6	142,451	4.37	1993/2007	28'	18
417 Brick Church Park Drive	Nashville	Tenn.	6.6	81,599	2.50	1989	20'	13
1700 SW 38th Ave.	Ocala	Fla.	11.1	165,509	5.08	2001/2008	28'	25
802 S 51st Ave	Phoenix	Ariz.	8.3	95,362	2.93	1988	24'	16
14819 N Lombard St	Portland	Ore.	6.8	104,825	3.22	1996	26'	20
2635 East Millbrook Road	Raleigh	N.C.	12.7	149,115	4.57	1979/1997	26'	25
4721 Hargrove Road	Raleigh	N.C.	3.7	31,304	0.96	1997	N/A	N/A
4729 Hargrove Road	Raleigh	N.C.	5.5	36,296	1.11	1998	N/A	N/A
4709 Hargrove Road	Raleigh	N.C.	1.1	7,359	0.23	1987/2005	N/A	N/A
4705 Hargrove Road	Raleigh	N.C.	0.7	8,624	0.26	1995	N/A	N/A
795 Columbia Avenue	Riverside	Calif.	7.3	154,092	4.73	2004	30,	26
900 N Independence Blvd	Romeoville	111.	7.0	137,548	4.22	1994/2003	24'	20
7751 Nieman Road	Shawnee	Kan.	8.0	122,640	3.76	1999	24'	19
7337 Airways Blvd	Southaven	Miss.	10.5	111,143	3.41	1997	24'	19
3661 Valley Pike	Winchester	Va.	9.3	126,463	3.88	2000	30,	18
Total	N/A	N/A	239.8	3,259,821	100.00	N/A	N/A	N/A

NRA--Net rentable area. N/A--Not applicable.

Standard & Poor's reviewed market data provided by CoStar Group and CBRE-EA to develop an opinion of the markets in which the properties operate. In our market analysis, we looked at each property's submarket. Ten of the 30 properties are located outside of the MSAs that CBRE-EA tracks. The CoStar data presented in table 47 includes properties within a five-mile radius of the collateral property. The appraiser provided submarket vacancy rates, as

Standard & Poor's | RatingsDirect on the Global Credit Portal | February 4, 2011

40

well as vacancy rates for comparable properties.

Market statistics Table 47

٠,

٠,

				A REAL PROPERTY AND A REAL PROPERTY.			an a
Address	City	State	CBRE-EA submarket vacancy (%)	CoStar submarket vacancy (%)	Appraiser's submarket vacancy (%)	Appraiser's rent comparables vacancy (%)	Averagı CBRE-EA CoStar, and appraiser (%
4001 Hawkins NE	Albuquerque	New Mexico	12.40	6.70	9.00	11.10	9.80
4602 SE Delaware Ave	Ankeny	lowa	N/A	4.70	1.50	0.00	2.0
34928 McMurtrey Ave.	Bakersfield	Calif.	N/A	3.90	N/A	43.20	23.55
155 Perry Road	Bangor	Maine	N/A	28.60	8.70	N/A	18.65
2001 Oak Villa Boulevard	Baton Rouge	La.	N/A	16.40	26.20	47.00	29.87
508 McGraw St	Bay City	Mich.	N/A	57.50	33.70	64.10	51.77
2635 Belknap Ave	Billings	Mon.	N/A	9.60	5.00	N/A	7.30
2830 Carquest Dr.	Brunswick	Ohio	11.40	6.00	7.50	26.50	12.85
10325 E. 49th Avenue	Denver	Colo.	14.80	7.10	N/A	N/A	10.95
1544 S. Girls School Rd.	Indianapolis	Ind.	17.10	7.70	11.30	6.40	10.63
7812 S 186th Place	Kent	Wash.	15.50	8.90	N/A	N/A	12.20
21560 Grenada Ave	Lakeville	Minn.	14.80	8.30	9.40	6.80	9.83
1991 Lakepointe Drive	Lewisville	Texas	19.10	20.20	N/A-	10.40	16.57
1989 Georgetown Road	Lexington	Ку.	N/A	5.70	5.60	31.20	14.17
1906 N Peach Ave	Marshfield	Wisc.	N/A	N/A	15.00	0.00	7.50
3065 Selma Highway	Montgomery	Ala.	N/A	22.60	10.80	N/A	16.70
417 Brick Church Park Drive	Nashville	Tenn.	12.20	7.20	11.40	0.00	7.70
1700 SW 38th Ave.	Ocala	Fla.	N/A	7.50	10.90	36.30	18.23
802 S 51st Ave	Phoenix	Ariz.	22.10	16.80	10.80	19.20	17.23
14819 N Lombard St	Portland	Ore.	10.30	8.90	7.30	N/A	8.83
2635 East Millbrook Road	Raleigh	N.C.	12.30	12.00	34.60	2.70	15.40
1721 Hargrove Road	Raleigh	N.C.	13.60	13.70	22.60	8.50	14.60
1729 Hargrove Road	Raleigh	N.C.	13.60	13.70	22.60	8.50	14.60
1709 Hargrove Road	Raleigh	N.C.	13.60	13.70	22.60	8.50	14.60

www.standardandpoors.com/ratingsdirect

41

Market Data (cont.)						1
4705 Hargrove Road	Raleigh	N.C.	13.60	13.70	22.60	8.50	14.60
795 Columbia Avenue	Riverside	Calif.	17.30	18.70	10.00	28.50	18.63
900 N Independence Blvd	Romeoville	III.	16.80	13.80	13.80	0.00	11.10
7751 Nieman Road	Shawnee	Kan.	10.10	5.80	8.20	28.10	13.05
7337 Airways Blvd	Southaven	Miss.	26.20	10.50	16.40	10.90	16.00
3661 Valley Pike	Winchester	Va.	N/A	29.90	20.00	16.30	22.07

CBRE--C.B. Richard Ellis. CoStar--CoStar Group. N/A--Not applicable.

Historical Cash Flow And Standard & Poor's Cash Flow

	Issuer	S&P
Effective gross income	16,128,178	19,141,029
Total operating expenses	509,311	5,359,488
Total capital items	1,422,536	1,064,001
Net cash flow	14,196,331	12,717,540

The following points summarize Standard & Poor's analytic assumptions for this loan:

- The triple-net base rents were based on in-place contract rents adjusted downward by approximately \$0.30 per sq. ft. to market rent levels.
- A weighted average vacancy was assumed at 10%, which we based on the submarket conditions for the properties in the portfolio. Standard & Poor's vacancy conclusion was also based on our assessment of each property's current and future market conditions.
- The leases are triple-net of expenses. Therefore, expense reimbursements were based on the tenant being responsible for all property-related operating expenses with the exception of management fees. Expense reimbursements equal the total expenses less management fees.
- The operating expenses were based on the appraiser's and Standard & Poor's market estimates, which equal \$1.64 per sq. ft.
- A management fee of 3.0% of EGI was assumed;
- The TI expenses for the distribution centers were \$3.00 per sq. ft. for new leases and \$1.50 per sq. ft. for renewal leases.
- The TI expenses for the office buildings were assumed at \$11.00 per sq. ft. for new leases and \$5.50 per sq. ft. for renewal leases.
- The LCs were calculated using a rate of 4.0% and 2.0% for new and renewal tenants, respectively.
- The TI/LC assumptions were based on the master lease term of 20 years.
- A 65% renewal probability was assumed for each tenant lease.
- The replacement reserves were estimated at \$0.15 per sq. ft. for industrial space and \$0.30 per sq. ft. for office

Standard & Poor's | RatingsDirect on the Global Credit Portal | February 4, 2011

42

space.

- Based on these assumptions, Standard & Poor's NCF variance for this property is negative 10.4%.
- Standard & Poor's applied a weighted average capitalization rate of 9.22% to the NCF, which resulted in a Standard & Poor's value of \$137.9 million, or \$42 per sq. ft. Capitalization rates ranged from 9.00% to 9.50%, accounting for location, market, age, and other unique features.
- The weighted average quality score for these assets is 3.00, an average score.

This loan exhibits the following strengths:

- The loan is cross-collateralized and cross-defaulted by 30 properties that are geographically diversified across 15 MSAs.
- Approximately 62.2% of the portfolio by allocated loan amount (19 properties) is located within major MSAs, according to CBRE-EA data. The remainder of the portfolio (37.8% and 11 properties) is located within secondary and tertiary markets. However, the loan benefits from the geographic diversity of the assets, which are located across 23 states.
- The loan features a hard, in-place lockbox.
- The property benefits from W.P. Carey's sponsorship and experienced management.

This loan exhibits the following concerns and mitigating factors:

- The properties in the portfolio are leased to a single non-rated tenant. However, the collateral properties comprise 26 of the tenant's 29 distribution centers and are therefore deemed critical to the tenant's continued operations. The collateral also includes the tenant's office headquarters. In addition, a partial cash trap is triggered if the tenant occupies less than 75% of the portfolio by allocated tenant rent. There is limited historical operating data as the loan is acquisition financing. In addition, the property was previously owned and occupied by a GPI affiliate. However, the leases are absolute triple net, whereby the tenant pays all operating expenses, including real estate taxes, management fees, and capital expenditures.
- Based on an analysis of market rents provided by Costar and CBRE-EA, the portfolio's weighted average in-place rent appears to be slightly above the market average. As a result, Standard & Poor's decreased the in-place rents to market levels. Additionally, the master lease is a long term 20-year non-cancellable lease expiring in 2030, and the properties are identified as critical to GPI/CARQUEST's operations.
- The loan is structured such that there is no cap on the trade payables and they are not limited to short-term debt obligations. However, trade payables are limited to debts incurred from managing the properties, and these are expected to be limited given the single-tenant nature of the portfolio.
- Phase I environmental studies were completed by ATC Associates Inc. on Oct. 15, 2010, with findings and recommendations encapsulated in a post closing environmental obligations schedule (PCO). Failure to comply with the PCO will trigger an event of default according to the master lease. The cost to remediate has been estimated at \$2.815 million by Professional Services Industries Inc. and a \$2.815 million reserve was funded to account for this potential expense. Phase II environmental assessments were recommended for two properties: Bangor, Maine, and Bay City, Mich. The phase II environmental report for the Bangor property indicated that no further action was required. The phase I report for the Bay City property called for an investigation of contamination from former underground storage tanks (USTs), historical operations, and dumping of materials, to be completed within 30 days after acquisition of the property and has not yet been completed. However, \$2.23 million of the reserve was allocated to this property.

www.standardandpoors.com/ratingsdirect

5. Extra Space Portfolio

Table 49

Loan Profile					
	Loan summary	Collateral summary			
Trust amount	\$82,185,000	% of pool	5.3%		
Loan type	Fixed rate	Originator	Banc of America Mortgage Capital Holdings LLC		
Interest rate	5.85%	Property type	Self-storage		
Amortization	30 years	Location	Various		
Maturity date	Feb. 1, 2021	Year built/renovated	Various/various		
Sponsor	Extra Space Storage Inc.	Total NRA	1,198,398 sq. ft.		
Management	An affiliate of the sponsor	Total units	11,473		
Borrower SPE provisions	Bankruptcy remote with a nonconsolidation opinion and one independent director	Economic occupancy as of Jan. 1, 2011	82.0%		
<u></u>		Physical occupancy as of Jan. 1, 2011	84.4%		
<u></u>		Ownership	Fee		

SPE--Special-purpose entity. NRA--Net rental area.

Table 50

Total Debt Structure				S&P DSC*	Issuer DSC**
	Amount (mil. \$)	Amount per sq. ft. (\$)	S&P beginning LTV ratio (%)		
A	82.2	68.6	89.9	1.30x	1.60x
В	N/A	N/A	N/A	N/A	N/A
Total first mortgage	82.2	68.6	89.9	1.30x	1.60x
Mezzanine	N/A	N/A	N/A	N/A	N/A
Total	82.2	68.6	89.9	1.30x	1.60x

*Calculated based on a Standard & Poor's stressed constant of 8.5%. **Calculated based on the actual debt service amount and the issuer's NCF. LTV--Loan to value. DSC-Debt service coverage. N/A--Not applicable. NCF--Net cash flow.

Table 51

Structural Feat	ures
Lock box	Soft, in place.
Ongoing reserves	Monthly collections for real estate taxes and replacement reserves.
Up-front reserves	Taxes (\$761,495).

Property And Loan Highlights

- The loan is secured by the fee interests in 16 Extra Space self-storage properties consisting of 11,473 units totaling 1,198,398 sq. ft. The properties were constructed between 1980 and 2004, with an average age of approximately 15 years.
- The portfolio properties are spread across nine states. The top three state concentrations account for 58.3% of

Standard & Poor's | RatingsDirect on the Global Credit Portal | February 4, 2011

44

SEC-STRS-E-0081928

- 411 to 11 - 1

the units. The largest concentrations are in California (three properties, 25.9% of units), New Jersey (three properties, 21.0% of units), and Massachusetts (two properties, 11.4% of units).

- The properties range in size from 459 units to 1,636 units and total between 47,525 sq. ft. and 125,387 sq. ft. Physical occupancies range from 75.4% to 90.7%, with a weighted average portfolio occupancy of 84.4% as of Jan. 1, 2011.
- Twelve of the properties include climate-controlled storage units, with a percentage of units ranging from 12.8% to 100.0%. The portfolio's overall percentage of climate-controlled units equals 37.6%.
- The loan permits the release of individual properties based on a release price equal to 125% of the allocated loan amount, subject to a minimum DSC test for the remaining properties equal to the greater of the DSC immediately preceding release and 1.40x.
- The loan sponsor is Extra Space Storage Inc. (EXR). EXR is a REIT based in Salt Lake City and is the second-largest operator of self-storage facilities in the U.S. EXR's portfolio consists of approximately 770 self-storage properties situated across 33 states and Washington, D.C. The company's properties comprise approximately 500,000 units and more than 50 million sq. ft. of rentable space.

Portfolio Summary

Table 52

Extra Space Portiol	0						
Extra Space property location	State	Year built	Physical occupancy (%)*	Total units	Total sq. ft.	Climate-controlled units (%)	Allocated loan amount (\$)
Hayward	Calif.	1980	75.4	1,636	125,387	0.0	8,900,000
Hazlet	N.J.	1987	87.3	1,164	117,825	24.1	8,100,000
Seattle	Wash.	1999	90.7	752	67,155	100.0	7,650,000
Beaverton	Ore.	1980	87.0	770	103,130	0.0	6,435,000
Stoneham	Mass.	2003	90.0	760	62,935	40.5	6,225,000
Plainville	Mass.	1998	84.9	551	69,811	31.4	5,250,000
Toms River	N.J.	1999	88.3	668	77,845	32.7	5,175,000
Richmond	Va.	2000	76.0	550	72,763	96.7	5,125,000
Richmond	Calif.	1984	78.0	745	62,205	0.0	4,750,000
Stafford	Va.	2004	85.1	679	74,835	41.8	4,600,000
Hawthorne	Calif.	1991	88.4	584	47,525	0.0	4,000,000
Linden	N.J.	1998	89.4	577	60,763	100.0	3,925,000
Charleston	S.C.	2000	86.9	459	49,034	100.0	3,650,000
Stone Mountain	Ga.	1998	85.1	483	72,120	28.8	2,975,000
Columbia	S.C.	2000	88.3	521	59,265	100.0	2,925,000
Crest Hill	111.	2003	80.8	574	75,800	12.8	2,500,000
Total	N/A	N/A	84.4	11,473	1,198,398	37.6	82,185,000

\$°,

*Represents physical occupancy per the Jan. 1, 2011 rent roll. N/A--Not applicable.

Historical Cash Flow And Standard & Poor's Cash Flow

www.standardandpoors.com/ratingsdirect

	2008	2009	TTM ended October 2010	Appraiser	lssuer	S&P
Effective gross income (\$)	15,355,043	14,728,111	15,039,215	14,612,528	15,039,215	14,843,702
Total operating expenses (\$)	4,796,007	4,780,150	4,845,390	5,197,039	5,555,756	5,554,598
Total capital items (\$)	0	0	0	0	179,760	179,760
Net cash flow (\$)	10,559,036	9,947,961	10,193,825	9,415,489	9,303,700	9,109,345

TTT--Trailing 12 months.

Table ET

The following points summarize Standard & Poor's analytic assumptions for this loan:

- The revenue calculations were grossed-up based on borrower-provided trailing 12-month net collections.
- An 18% economic vacancy rate was assumed, which is consistent with the borrower-provided trailing 12-month net collections.
- The "other income" was calculated based on the property's historical performance and included retail rental income, late fees, and merchandise sales.
- The operating expenses were based on the property's historical performance.
- A management fee of 5.0% of EGI was assumed.
- The replacement reserves were estimated at \$0.15 per sq. ft. of the gross leasable area.
- Based on these assumptions, Standard & Poor's overall NCF variance for this property was negative 2.1%.
- Standard & Poor's applied a weighted average capitalization rate of 9.96% to the NCF, which resulted in a Standard & Poor's value of \$91.4 million, or \$76 per sq. ft. Capitalization rates ranged from 9.75% to 10.25%, accounting for location, market, age, climate control, and other unique features.
- The quality scores for these assets range from 2.75 to 3.25, resulting in a weighted average portfolio quality score of 3.00, an average score.

This loan exhibits the following strengths:

- The loan is secured by 16 cross-collateralized and cross-defaulted self-storage properties located in nine states.
- Approximately 91.5% of the portfolio's units are located within major MSAs, according to CBRE-EA data. The remainder of the portfolio is located within secondary and tertiary markets.
- The portfolio has exhibited relatively stable performance since 2008. The portfolio's weighted average occupancy level was 83.7% in 2008, 83.9% in 2009, and 84.4% as of the most recent trailing 12-month period.
- Approximately 37.6% of the units are climate-controlled, with four properties benefiting from 100% climate-controlled units.
- The loan benefits from strong release provisions requiring a release price equal to 125% of the allocated loan amount. In addition, release is subject to rating agency confirmation and the DSC after release must be at least equal to the greater of the DSC prior to release and 1.40x.
- The property benefits from EXR's sponsorship and experienced management.

This loan exhibits the following concerns and mitigating factors:

- Standard & Poor's considers self-storage facilities a relatively less-stable property type because of the limited barriers to entry. We considered the volatility of the assets by applying more conservative capitalization rates and capital structure assumptions.
- The loan is structured with only a soft lockbox whereby the borrower or manager deposits all property revenue

Standard & Poor's | RatingsDirect on the Global Credit Portal | February 4, 2011

46

into a lockbox account within five days of receipt. According to the terms of the cash management agreement, there is a cash flow sweep but it is only triggered upon a DSC of 1.10x, which we consider to be less robust. The cash trap period ends when the DSC equals or exceeds 1.20x for the immediately preceding six month period. The current actual DSC is 1.57x based on Standard & Poor's NCF.

• Self-storage performance is usually linked to the overall health of the residential market. However, the portfolio has exhibited relatively stable performance despite current weakness in the residential sector.

6. Hilton Times Square

Table 54

	Loan summary	Collateral summary		
Trust amount	\$92,188,874	% of pool	6.0%	
Loan type	Fixed rate	Originator	Banc of America Mortgage Capital Corp.	
Interest rate	4.97%	Property type	Full-service hotel	
Amortization	30 years	Location	New York	
Maturity date	Nov. 1, 2020	Year built/renovated	2000/2007	
Sponsor	Sunstone Hotel Partnership LLC	No. of guest rooms	460	
Management	Interstate Hotels & Resorts	Occupancy reforecast as of October 2010	88.4%	
Borrower SPE provisions	Bankruptcy remote with a nonconsolidation opinion and one independent director	ADR reforecast as of October 2010	\$288.58	
		RevPAR reforecast as of October 2010	\$255.01	
		Ownership	Leasehold	

SPE--Special--purpose entity. ADR--Average daily rate. RevPAR--Revenue per available room.

Table 55

Debt Structure	
Total debt outstanding	

	······································						
	Amount (mil. \$)	Amount per guest room (\$)	S&P beginning LTV ratio (%)	S&P DSC*	Issuer DSC**		
A	92.2	200,411	94.8	1.10x	1.84x		
В		N/A	N/A	N/A	N/A		
Total first mortgage	92.2	200,411	94.8	1.10x	1.84x		
Mezzanine	N/A	N/A	N/A	N/A	N/A		
Total	92.2	200,411	94.8	1.10x	1.84x		

*Calculated based on a Standard & Poor's stressed constant of 10.0%. **Calculated based on the actual constant and the issuer's NCF. LTV--Loan-to-value. DSC--Debt service coverage. N/A--Not applicable. NCF--Net cash flow.

Table 56

Structural Featu	res	
Lock box	Soft.	
Ongoing reserves	Replacement reserve equal to 4.0% of total revenue.	8

www.standardandpoors.com/ratingsdirect

Structural Featu	res (cont.)
Up-front reserves	\$3.45 million PIP reserve; \$104,500 deferred maintenance; \$499,238 tax reserve, which must be replenished if the taxes are not paid, and \$188,032 ground rent.

PIP-Property improvement plan.

Property And Loan Highlights

- The property is located in New York City on 42nd Street between 7th and 8th Avenues in the heart of Times Square.
- The property was developed in 2000 and has 460 guest rooms. The hotel has a restaurant and bar, 5,749 sq. ft. of meeting space, a fitness center, and a business center. It is part of a mixed-use development containing a 25-screen AMC theater and various retail components.
- As of the October 2010 reforecast, which includes actual performance through October 2010 and projections for the remainder of 2010, the property achieved an occupancy rate of 88.4%, ADR of \$288.58, and revenue per available room (RevPAR) of \$255.01. Net cash flow was \$10,380,787. The hotel's RevPAR penetration rate was 106.7% as of the trailing 12-month period ended October 2010.
- The property currently benefits from a PILOT program through 2019, whereby the hotel is subject to base and percentage rent in lieu of direct taxes. A second PILOT program will begin in 2020 through 2029 during which the hotel will be subject to full property tax payments as well as recapture obligations. In its analysis, Standard & Poor's accounted for the significant increase in property taxes that is expected to occur in 2020 when the initial PILOT program benefits expire.
- The property is subject to two ground leases that will expire in 2091 and 2095, respectively. The current ground rent payment is approximately \$1.6 million, or 3.4% of total revenue. Ground rent increases by approximately 3.0% per year. However, in 2020, the base rent component will adjust to the higher of the previous year's base rent or 10% of the land's fair market value.
- In addition to the trust balance, additional debt in the form of a mezzanine loan is permitted, subject to a maximum LTV of 65%, a DSC ratio of 1.35X, and rating agency confirmation.
- The sponsor is Sunstone Hotel Investors Inc., a lodging REIT that has interests in 31 hotels. The property is managed by Interstate Hotels & Resorts, which manages and/or has ownership interests in 227 hotels.

The property has received approximately \$2.6 million in capital expenditures since 2008. In addition, a \$9.0 million (\$19,565 per guest room) property improvement plan (PIP) is expected to be completed in 2012. The major components of the project will include guest bathroom upgrades; new guest room carpeting, mattresses, drapes, and lighting; some new guest room case goods; new corridor carpeting; and public area upgrades.

The hotel's demand is primarily generated by the commercial transient sector (70% of occupied room nights), with additional room nights generated by leisure travelers (20%) and meeting and group demand (10%). With the exception of the Renaissance Times Square, the Hilton has limited meeting space relative to most of its competitors and, therefore, generates the majority of its demand from corporate transient travelers (see table 57 for a summary of the hotel's primary competitive set based on the Smith Travel Research report we were provided).

and "

Standard & Poor's | RatingsDirect on the Global Credit Portal | February 4, 2011

-	Year built/last renovated	No. of guest rooms	Meeting space (sq. ft.)
Hilton Times Square	2000/2006-07	460	5,749
Renaissance Times Square	1995/2007	310	1,730
Crowne Plaza Times Square	1989/2008	770	23,000
Millennium Broadway	1995/N/A	750	110,000
Westin Times Square	2002/N/A	863	34,000

N/A--Not applicable.

Figure 57

The hotel has outperformed the competitive set in both occupancy and ADR over the past three years and achieved a RevPAR penetration rate of 117.8%, 109.5%, and 106.7% in the trailing 12-month periods ending October 2008, 2009, and 2010, respectively (see rable 58).

Figure 58			
Hilton Times Square Pe	enetration Versus Competitiv	e Set 2	
	Occupancy (%)	ADR (%)	RevPAR (%)
TTM October 2008	110.1	107.1	117.8
TTM October 2009	101.8	107.5	109.5
TTM October 2010	100.0	106.7	106.7

Source: Smith Travel Research. ADR--Average daily rate. RevPAR--Revenue per available room. TTM--Trailing 12 months.

In addition to the existing competitive set, the 547-guest room InterContinental Times Square opened in July 2010 and is fully competitive with the Hilton due to its location and full-service orientation. The hotel's general manager indicated that the Element Hotel by Starwood, which recently opened, will also be competitive due to its 418-guest room count and proximate location.

Due to the recent economic downturn, the U.S. hotel industry experienced unprecedented performance declines in 2009 as RevPAR decreased by 16.7%, the industry's largest-recorded single-year decline. RevPAR for hotels located in New York City declined by 26.4% during the same period. However, due to strengthened demand, particularly in the corporate transient sector, and limited supply growth in the U.S., the industry's overall performance improved significantly in 2010. In 2010, RevPAR for the U.S. hotel industry increased by 5.5%, while New York City RevPAR increased by 12.9%. Based on estimates from HVS, PKF, and Smith Travel Research, 2011 RevPAR growth for the U.S. is expected to range from 6% to 8%, while, according to CBRE-EA, Manhattan RevPAR growth is projected to increase by 8.2% in 2011 (see table 59 for a summary of the New York City hotel sector's performance).

Figure 59

New York City Hotel Sector Performance						
	2007	2008	2009	2010		
ADR (\$)	269.74	276.02	216.07	232.29		
Occupancy (%)	83.4	81.9	77.0	80.9		
RevPAR (\$)	224.93	\$226.02	166.44	187.93		
% change	N/A	0.5	(26.4)	12.9		

Source: Smith Travel Research. ADR--Average daily rate. RevPAR--Revenue per available room. N/A--Not applicable...

www.standardandpoors.com/ratingsdirect

Year of operations	2008	2009	October 2010 (reforecast)	Appraiser	Issuer	S&P*
ADR (\$)	346.00	265.78	288.58	308.06	288.58	315.75
Occupancy (%)	89.7	85.8	88.4	89.0	88.4	86.0
RevPAR (\$)	310.53	228.05	255.01	274.17	255.01	271.55
% change	N/A	(26.6)	11.8	7.5	0.0**	6.5
Net cash flow (\$)	18,528,433	8,495,231	10,380,787	13,356,000	10,909,972	10,149,317
% change	N/A	(54.2)	22.2	28.7	5.1**	(7.0)
NCF margin (%)	31.9	19.8	21.7	26.1	22.8	20.1

Historical Cash Flow And Standard & Poor's Cash Flow

Table 60

*Standard & Poor's NCF includes a positive adjustment for the present value of ground rent and tax expense. **The issuer's percentage change is versus the October 2010 reforecast. ADR--Average daily rate. RevPAR--Revenue per available room. N/A--Not applicable. NCF--Net cash flow.

The following points summarize Standard & Poor's analytic assumptions for this loan:

• Standard & Poor's underwritten rooms revenue was based on actual, historical, and projected occupancies and ADRs; historical penetration rates; and the subject's general market position relative to the competitive set.

- Departmental revenues were generally underwritten based on the property's historical performance, on a per-occupied-room basis.
- · Departmental expenses were generally underwritten based on the property's historical departmental performance, on a per-occupied-room and percentage of revenue basis.
- · Undistributed expenses were generally underwritten based on the property's historical expenses on a per-available-room basis.
- · Franchise fees and management fees were based on contractual fees. The contractual management fees are capped at 1.5% of total revenue. Management, marketing, and franchise fees combined were 11.4%.
- Insurance expense was based on the appraiser's estimate.
- Property taxes were underwritten at \$5.5 million, which was based on projected taxes at the conclusion of the PILOT program. However, the property currently benefits from the PILOT program, whereby actual property taxes are approximately \$2.1 million. As such, Standard & Poor's increased its NCF by averaging the present value of the PILOT benefit over the nine years remaining in the initial PILOT program's term.
- Ground rent expense was \$2.8 million, which is based on the estimated ground rent in 2030. The current ground rent expense is approximately \$1.6 million. As such, Standard & Poor's increased its NCF by averaging the present value of the ground rent benefit over the next 20 years.
- A furniture, fixture, and equipment (FF&E) expense was underwritten at 4.0% of total revenue.
- Based on these assumptions, Standard & Poor's overall NCF variance for the loan was negative 7.0%.
- Standard & Poor's applied a capitalization rate of 10.75% to the property's adjusted NCF. The resulting value was increased as a present value analysis was completed to give credit for the difference between the current lower tax and ground rent expenses in place as compared to the estimated market plus recapture tax expense and ground rent expense that were underwritten, yielding a value of \$97.3 million (\$211,498 per room).

200

• The quality score for this asset is 2.75, an above-average score.

This loan exhibits the following strengths:

Standard & Poor's | RatingsDirect on the Global Credit Portal | February 4, 2011

50 SET 151 rest

- The property is well located in the heart of Times Square in New York City. Due to the short-term nature of hotel "leases," the New York City hotel market has rebounded rapidly with the improvement in the U.S. economy. In 2010, New York City hotel market RevPAR improved by 12.9% versus 2009. In addition, based on projections from CBRE-EA, the New York City full-service hotel market is expected to achieve RevPAR growth of 8.2% in 2011.
- The property has outperformed its competitive set with a RevPAR penetration rate of 117.8%, 109.5%, and 106.7% in the trailing 12-month periods ending November 2008, 2009, and 2010, respectively.
- The property will benefit from a \$9.0 million PIP, which will be implemented in 2012. However, only \$3.45 million of the renovation amount was reserved. The loan is structured with an NCF sweep with a meaningful trigger based on an actual DSC of 1.35x for the immediately preceding 12-month period. The current actual DSC is 1.71x based on Standard & Poor's NCF.
- The property benefits from experienced management from Interstate Hotels & Resorts, as well as its brand affiliation with Hilton Hotels.

This loan exhibits the following concerns and mitigating factors:

- Hotels are volatile assets compared to other property types due to the daily nature of the pricing structure and their high operating expense ratios. However, Standard & Poor's underwriting and subordination levels reflect these concerns.
- The property's NCF declined significantly to \$8.5 million in 2009 from \$18.5 million in 2008. However, performance has improved as NCF increased to \$10.4 million in 2010 and is budgeted to increase by approximately 10% in 2011 according to management. In addition, based on projections from CBRE-EA, the New York City full-service hotel market is expected to achieve RevPAR growth of 8.2% in 2011 and the U.S. hotel industry's RevPAR growth is expected to range between 6% and 8%, based on estimates from HVS, PKF, and Smith Travel Research.
- In addition to the trust balance, additional debt in the form of a mezzanine loan is permitted, subject to a maximum LTV of 65% and DSC ratio of 1.35X. However, issuance of the additional debt is subject to rating agency confirmation.
- The property currently benefits from a PILOT program through 2019, whereby the hotel is subject to base and percentage rent in lieu of direct taxes. The current property taxes of \$2.1 million are expected to increase significantly in 2020 (upon loan maturity) according to the PILOT program's terms. In its analysis, Standard & Poor's accounted for the significant increase in property taxes that is expected to occur in 2020 when the initial PILOT program benefits expire. In addition, the property will benefit from the currently reduced PILOT payments relative to market-level property taxes through 2019.

7. National Grocery Portfolio

51

	Loan summary	Collateral summary		
Trust amount	\$79,915,984	% of pool	5.2%	
Loan type	Fixed rate	Originator	Banc of America Mortgage Capital Corp	
Interest rate	5.05%	Property type	Retail-anchored	
Amortization	30 years	Location	Pennsylvania and Connecticut	
Maturity date	Jan. 1, 2016	Year built/renovated	Milford Marketplace: 2007; Settlers Ridge: 2009	
Sponsors	J.W. O'Connor & Co. and O'Connor Associates L.P.	Total NRA	511,846 sq. ft.	
Management	The Wilder Companies Ltd.	Physical occupancy as of September 2010	Milford Marketplace: 97.6% leased; Settlers Ridge: 97.2% leased	
Borrower SPE provisions	Bankruptcy remote with a nonconsolidation opinion and one independent director	Economic occupancy as of September 2010	94.9%	
		Ownership	Settler's Ridge: fee; Milford Marketplace: ground lease	

SPE--Special-purpose entity. NRA--Net rental area.

Table 62

Debt Structure								
	Amount (mil. \$)	Amount per sq. ft. (\$)	S&P beginning LTV ratio (%)	S&P DSC*	Issuer DSC**			
A	79.9	156	90.9	1.16x	1.59x			
В	N/A	N/A	N/A	N/A	N/A			
Total first mortgage	79.9	156	90.9	1 16x	1.59x			
Mezzanine _	N/A	N/A	N/A	N/A	N/A			
Total	79.9	156	90.9	1.16x	1.59x			

*Calculated based on a Standard & Poor's stressed constant of 8.25%. **Calculated based on the actual debt service and the issuer's NCF. LTV--Loan-to-value. DSC--Debt service coverage. N/A-Not applicable. NCF--Net cash flow.

Table 63

Structural Featu	res
Lock box	Hard, in-place.
Ongoing reserves	Monthly collections for real estate taxes, replacement reserves (\$0.12 per sq. ft. per year, up to \$126,346), and TI/LCs (\$6,000 per month capped at \$225,000).
Up-front reserves	Tax: \$402,601.

TI/LCs--Tenant improvements and leasing commissions.

Property And Loan Highlights

• The portfolio consists of two supermarket anchored retail properties. Settler's Ridge, located near Pittsburgh, Pa., is a 399,599-sq.-ft. center constructed in 2009. It is anchored by Giant Eagle, Barnes & Noble, Cinemark, LA Fitness, and REI, and has an additional 27 in-line tenants. It is 97.2% leased. Milford Marketplace, located in Milford, Conn., is an 112,247-sq.-ft. shopping center constructed in 2007. It is anchored by Whole Foods and has an additional 19 in-line tenants. It is 97.6% leased.

Standard & Poor's | RatingsDirect on the Global Credit Portal | February 4, 2011

52

- The sponsor is purchasing the portfolio for a contract price of \$117.5 million (68% loan to cost), \$94.9 million of which was allocated to Settler's Ridge and \$22.6 million of which was allocated to Milford Marketplace.
- Milford Marketplace is subject to a 30-year ground lease with eight, five-year renewal options. The current ground rent payment is \$1 million, or 7.9% of effective gross revenue. The next ground rent increase is in 2012, when it steps up to \$1,052,804. The ground rent expense increases by 5.3% in 2012, 1.8% in 2013, 5.7% in 2017, 10.9% in 2022, and 10.8% in 2027.
- J.W. O'Connor & Co., the sponsor, is a privately owned real estate and development firm that has been in operation for more than 25 years. It has acquired or developed more than \$15 billion of properties during its history.
- A phase II construction project at the Settler's Ridge property is nearing completion and is expected to open in spring 2011. It will consist of 78,000 sq. ft. of retail space, anchored by Ross Dress for Less and Michaels. The sponsor has pre-negotiated terms and rights to purchase Settler's Ridge Phase II after completion by the developer.

Tenant Summary

Table 64

۰,

Tenant	Property	S&P rating	Occupied sq. ft.	% of collateral NRA	Base rent per sq. ft. (\$)	Lease expiration
Whole Foods	Milford Marketplace	BB	30,162	5.9	21.55	November 2024
Barnes & Noble	Settler's Ridge	NR	30,105	5.8	11.63	March 2020
Cinemark	Settler's Ridge	B+	53,236	10.4	23.25	October 2024
Giant Eagle	Settler's Ridge	NR	150,000	29.2	12 03	November 2034
LA Fitness	Settler's Ridge	NR	38,000	7.4	20.00	November 2024
REI	Settler's Ridge	NR	26,177	5.2	19.75	February 2020

NRA--Net rentable area. NR--Not rated.

Table 65

Tenant	Property	S&P rating	Occupied sq. ft.	% of portfolio NRA	Base rent per sq. ft. (\$)	Lease expiration	Sales per sq. ft. for the TTM ended August 2010 (\$)	Occupancy cost for the TTM ended August 2010 (%)
Cadillac Ranch	Settler's Ridge	NR	10,000	2.0	24.00	November 2024	469	7.9
Five Below	Settler's Ridge	NR	8,422	1.6	15.00	April 2020	N/A	N/A
Saga Steak House	Settler's Ridge	NR	7,000	1.4	23.45	April 2020	N/A	N/A
Peoples Bank	Milford Marketplace	NR	6,400	1.3	37.50	October 2032	N/A	N/A
Tenga Asian Bistro	Milford Marketplace	NR	6,370	12	28.00	April 2023	N/A	N/A
PF Chang's China Bistro	Settler's Ridge	NR	6,316	1.2	22.83	September 2024	560	5.7
Coldwater Creek	Milford Marketplace	NR	6,000	1.2	30.00	October 2017	356	10.0
Banana Republic	Milford Marketplace	BB+	6,000	1.2	27.00	January 2013	≈¥5 <u>8</u>	7.3

www.standardandpoors.com/ratingsdirect

Milford Marketplace And Settler's Ridge Major In-Line Tenants (cont.)

NRA--Net rentable area. TTM--Trailing 12 months. NR--Not rated. N/A--Not applicable.

Table 66

Lease Rollover Schedule*								
Year	No. of leases	NRA (sq. ft.)	% of sq. ft.	% of total base rent				
2011	0	0	0	0				
2012	0	0	0	0				
2013	3	14,000	3	4				
2014	0	0	0	0				
2015	9	16,511	3	5.				
2016	1	2,750	1	1				
2017	1	6,000	1	2				
2018	7	25,460	5	8				
2019	6	20,012	4	6				
2020	13	93,924	18	17				
Post-2020	12	319,135	62	58				
Vacant	N/A	14,054	3	N/A				

*As calculated by Standard & Poor's. We generally assume vacant tenants as those that have expired leases, month-to-month leases, are dark, are in litigation, are bankrupt, etc. NRA--Net rentable area. N/A--Not applicable.

Competitor Statistics

Table 67

Milford Marketplace Primary Competitors							
Property name	Owner	Year built/renovated	NRA (sq. ft.)	Distance from property	Occupancy (%)	Anchors	
Westfield Connecticut Post Mall	Westfield Connecticut Post	1960/2005	1,412,600	1.0	90	JCPenney, Dick's, Macy's, Sears, and Target	
Westfield Trumbull Mall	Westfield Group	1962/1999	1,196,300	12.6	96	Macy's, Lord & Taylor, JCPenney, and Target	
Milford Crossing	Starwood Ceruzzi Mdws LLC	2007/N/A	316,157	1.0	89	Wal-Mart, Petco, and Staples	

NRA--Net rental area. N/A--Not applicable.

Table 68

Settler's Ridge Primary Competitors

Property name	Owner	Year built	NRA (sq. ft.)	Distance from property (miles)	Occupancy (%)	Anchors
Mall at Robinson	Robinson Mall JCP Assoc. Ltd.	2001	860,000	3	96.3	Macy's, Sears, JCPenney, and Dick's
Plaza at Robinson Town Centre	Zamagias Properties	1989	453,990	1.5	97.7	Marshall's and TJ Maxx
Raceway Plaza	Raceway Plaza II 2006 L.P.	1979	164,793	13 _	98.6	Wal-Mart and Lowes

NRA--Net rentable area.

Standard & Poor's | RatingsDirect on the Global Credit Portal | February 4, 2011

Historical Cash Flow And Standard & Poor's Cash Flow Table 69

Cash Flows				Station of States Station of States
	September 2010-August 2011	Appraiser	Issuer	S&P
Effective gross income (\$)	12,777,278	12,449,980	12,638,534	12,600,329
Total operating expenses (\$)	3,719,611	3,605,976	4,005,283	4,660,905
Total capital items (\$)	0	D	409,829	455,146
Net cash flow (\$)	9,057,667	8,844,004	8,223,422	7,631,430*

*Standard & Poor's increased its NCF to account for the present value analysis of the ground rent expense. NCF--Net cash flow.

The following points summarize Standard & Poor's analytic assumptions for this loan:

- The GPR was based on the rents in-place and vacant in-line space was grossed up at the average in-line rent for each respective property.
- A 7.22% vacancy rate was assumed, based on a market vacancy of 5% for Milford Marketplace retail space, a market vacancy of 7% for Settler's Ridge retail space, and a vacancy of 10% on the Settlers Ridge theater and gym anchors.
- The expense reimbursements were based on the tenants' contractual obligations and the property's historical performance.
- The other income was based on the 2010 budget.
- The operating expenses, including property taxes and insurance, were based on historical performance, accounting for the appraiser's estimates.
- Ground rent expense was approximately \$1.4 million, which is based on the estimated ground rent in 2030. The current ground rent expense is \$1 million. As such, Standard & Poor's increased its NCF by averaging the present value of the ground rent benefit over the next 20 years.
- A management fee of 4% of EGI was assumed.
- The replacement reserves were estimated at \$0.20 per sq. ft. of retail gross leasable area.
- The replacement reserves were estimated at \$0.25 per sq. ft. of theater and gym gross leasable area.
- The TI expenses for anchor tenants were assumed to be \$4.50 per sq. ft. for new leases and \$2.25 per sq. ft. for renewal leases.
- The TI expenses for in-line tenants were assumed to be \$9.00 per sq. ft. for new leases and \$4.50 per sq. ft. for renewal leases.
- The TI expenses for theater and gym tenants were assumed to be \$7.50 per sq. ft. for new leases and \$3.75 per sq. ft. for renewal leases.
- The LC expenses were estimated at 4% for new leases and 2% for renewal leases.
- The TI/LC assumptions were based on an average lease term of 20 years for anchor tenants, 11 years for in-line tenants, and 15 years for theater and gym tenants, with LCs capped at 10 years. With respect to lease terms, we may adjust our assumptions in certain situations, including instances where a tenant has an early termination option or the lease term that the borrower indicated for a particular tenant is unrealistically long and does not reflect a typical market lease term. In the latter case, the rent roll that the borrower submits may inadvertently include the original lease terms plus extensions and overstate current lease terms;
- A renewal probability of 60% was assumed for LA Fitness and Cinemark, and 65% was assumed for all other tenants.

www.standardandpoors.com/ratingsdirect

55

- Based on these assumptions, Standard & Poor's overall NCF variance for this property is negative 7.2%.
- Standard & Poor's applied a capitalization rate of 8.75% to the NCF, resulting in a Standard & Poor's value of \$87.9 million (\$171 per sq. ft.).
- The quality score for this asset is 2.50, an above-average score.

This loan exhibits the following strengths:

- The two properties in the portfolio were recently constructed in 2007 and 2009 and therefore are in above-average condition.
- The properties are leased to a variety of national anchor and major tenants, including Whole Foods, Barnes & Noble, Giant Eagle, REI, LA Fitness, and Cinemark. Each of the two properties, and the portfolio as a whole, are over 97% occupied.
- The loan is cross-collateralized and cross-defaulted by two properties, which may reduce the impact of an operating decline or tenant rollover at any individual property. Furthermore, the properties are geographically diversified and located in two different states.
- The loan is structured with a hard, in-place lockbox. In addition, the loan features a cash flow sweep with a trigger based on an actual DSC of 1.20x based on trailing six-month NOI. The cash sweep ends when the DSC exceeds 1.25x for the immediately preceding six-month period. The current actual DSC is 1.53x based on Standard & Poor's NOI.
- The properties are located in relatively strong suburban locations close to major MSAs. Settler's Ridge is located near Interstate 376 outside of Pittsburgh, Pa. There are an estimated 501,830 residents within a 10-mile radius of the property and the average household income is \$81,489 within a three-mile radius. Milford Marketplace is located along Route 1, a heavily traveled commercial artery, in Milford, Conn. Milford has an estimated population of 54,040, with an average household income of \$82,348.

This loan exhibits the following concerns and mitigating factors:

- Both of the portfolio properties were constructed within the past three years. As such, there is limited historical operating information and tenant sales data. Anchor and major tenants, with the exception of Cinemark and Barnes & Noble, are not required to report sales data.
- Thirteen tenants, representing 15% of gross potential rent (GPR), have termination options based on sales thresholds built into their leases. Based on 2009 reported sales, tenants representing 3.3% of GPR currently have the option to terminate their leases.
- The Settler's Ridge property is located just outside of the Pittsburgh MSA, an area that has been affected by a declining population base. The population within the Pittsburgh MSA decreased by 2.1% between 2000 and 2009 and is expected to further decline by 0.3% per year through 2014.

1000 N

8. Murdock Plaza

Standard & Poor's | RatingsDirect on the Global Credit Portal | February 4, 2011

56

	Loan summary	Collateral summary			
Trust amount	\$55,000,000	% of pool	3.6%		
Loan type	Fixed rate	Originator	Morgan Stanley Mortgage Capital Holdings LLC		
Interest rate	5.08%	Property type	Office, class A		
Amortization	30 years after the initial 12-month interest-only period	No. of properties	One		
Maturity date	Jan. 5, 2016	Location	Los Angeles		
Sponsor	Kambiz Hekmat	Year built/renovated	1981		
Management	An affiliate of the sponsor	Total NRA	222,768 sq. ft.		
Borrower SPE provisions	Bankruptcy remote with a nonconsolidation opinion and two independent directors	Physical occupancy as of Nov. 1, 2010	84.2%		
		Economic occupancy as of Nov. 1, 2010	83.8%		
		Ownership	81% leased and 19% fee-owned		

SPE--Special-purpose entity. NRA--Net rental area.

Table 71

	Amount (mil. \$)	Amount per sq. ft. (\$)	S&P beginning LTV ratio (%)	S&P DSC*	Issuer DSC**
A	55.0	246.9	106.9	1.0x	1.31x
В	N/A	N/A	N/A	N/A	N/A
Total first mortgage	55.0	246.9	106.9	1.0x	1.31x
Mezzanine	N/A	N/A	N/A	N/A	N/A
Total	55.0	246.9	106.9	1.0x	1.31x

*Calculated based on a Standard & Poor's stressed constant of 8.25%, assuming a 30-year amortization period. **Calculated based on the actual constant, a 30-year amortization schedule, and the issuer's NCF. LTV--Loan to value. DSC--Debt service coverage. N/A--Not applicable. NCF--Net cash flow.

Table 72

Structural Feat	ures
Lock box	Hard, in-place.
Ongoing reserves	Monthly collections for real estate taxes, insurance, replacement reserves, and TI/LCs capped at \$3.5 million.
Up-front reserves	Taxes: \$817,598, Insurance: \$52,207.

TI/LCs--Tenant improvements and leasing commissions.

Property And Loan Highlights

- The property is a 17-story, class A office building located in the Westwood submarket of Los Angeles at the intersection of Westwood and Wilshire Boulevards. The property is currently 84.2% occupied.
- The property was built in 1981 by David Murdock of Dole Foods. The building contains 211,553 sq. ft. of office space, 11,171 sq. ft. of ground floor retail space, and a six level parking garage. The top floor is leased to The Regency Club, a members-only private dining club founded by Murdock in #981.

www.standardandpoors.com/ratingsdirect

- Approximately 81% of the property is situated on two ground leased parcels. Both ground leases expire in November 2076 with no extension options. The current ground lease payment is \$730,498, which is approximately 7.2% of EGI. The payments are fixed until 2018, when the combined ground rent will reset to an amount equal to 8.0% of the then established fair market value of the land.
- The loan sponsor is Kambiz Hekmat, who founded Indivest Inc. in 1973 in Los Angeles. Indivest Inc. is a real estate development, investment, and management company. Mr. Hekmat has developed, constructed, and managed numerous residential and commercial properties in the greater Los Angeles area, including multiple class A office buildings in the Westwood submarket.
- The property is managed by an affiliate of the sponsor that has managed numerous commercial properties in the greater Los Angeles area.

Tenant Summary

Table 73 **Murdock Plaza Tenants** Tenants S&P rating Sq. ft. Property NRA (%) Base rent per sq. ft. (\$) Base rent (% of GPR) Lease expiration **Richardson & Patel** NR 23,019 10.3 48.59 10.4 October 2011 NR July 2015 Castle & Cooke Inc. 22,632 10.2 39.15 9.6 5.5 June 2011 The Regency Club NB 18,282 8.2 27.68 July 2016 Family Office Financial Services NR 17,968 8.1 50.09 9.3 14,538 6.5 42.60 6.7 October 2016 Wells Fargo Advisors AA-

NRA--Net rentable area. GPR-Gross potential rent. NR--Not rated.

Table 74

Lease Rollover Schedule*			•	
Year	No. of leases	NRA (sq. ft.)	% of sq. ft.	% of total base rent
2011	15**	74,566	33.5	31.4
2012	3	7,870	3.5	4.0
2013	3	18,449	8.3	8.5
2014	2***	9,134	4.1	4.2
2015	4****	22,632	10.2	9.6
2016	4*****	37,910	17.0	18.5
2017	0	0	0.0	0.0
2018	1	14,538	6.5	7.6
2019	0	. 0	0.0	0.0
2020	0	0	0.0	0.0
2021	0	0	0.0	0.0
2022 and beyond	0	0	0.0	0.0
Vacant	N/A	37,669	16.9	N/A

*As calculated by Standard & Poor's. We generally assume vacant tenants as those that have expired leases, month-to-month leases, are dark, are in litigation, are bankrupt, etc. **Richardson & Patel has six leases and The Regency Club has two leases that expire in 2011. ***SI Inc. has two leases that expire in 2014. ****Castle & Cooke has four leases that expire in 2015. *****Family Office Financial Services has two leases that expire in 2016. NRA-. Net rentable area. N/A-. Not applicable.

Standard & Poor's | RatingsDirect on the Global Credit Portal | February 4, 2011

Market And Competitor Statistics

Table 75

۵,

CoStar Westwood Submarket Data As Of Fourth-Quarter 2010											
Building class	Inventory (sq. ft.)	Overall vacancy (%)	Asking rent per sq. ft. (\$)	New construction (sq. ft.)							
Α	5,736,353	15.7	39.27	25,500							
В	1,018,963	7.4	27.45	27,000							
Total/average	6,755,316	14.4	37.49	52,500							

Table 76

Property name	Class	NRA	Year built	Stories	Leased (%)	Lease date	Size (sq. ft.)	Effective rent per sq. ft. (\$)	Term (years)
Center West	A	357,859	1990	23	70	July 2010	3,700	51.00	5
Westwood Place	A	194,884	1987	16	87	November 2010	2,500	36.00	5
AVCO Center	A	142,000	1972/1994	12	90	July 2010	3,876	31.80	5
Oppenheimer Tower	A	587,971	1970/1994	24	86	August 2010	13,539	38.40	8
10960 Wilshire Boulevard	A	595,600	1971	24	86	December 2010	50,337	39.60	10
One Westwood	A	201,923	1987	17	96	May 2010	3,000	34.20	5

NRA--Net rentable area.

Historical Cash Flow And Standard & Poor's Cash Flow Table 77

Cash Flows						
	2008	2009	TTM ended November 2010	Appraiser	Issuer	S&P
Effective gross income (\$)	10,791,466	10,882,170	10,678,430	11,184,679	10,337,908	10,076,806
Total operating expenses (\$)	5,760,848	5,256,655	4,956,384	4,900,222	4,808,583	4,962,037
Total capital items (\$)	0	0	0	0	848,578	685,842
Net cash flow (\$)	5,030,618	5,625,515	5,722,046	6,284,457	4,680,746	4,547,764*

*Standard & Poor's increased its NCF to account for the present value analysis of the ground rent expense. TTM--Trailing 12 months. NCF--Net cash flow.

The following points summarize Standard & Poor's analytic assumptions for this loan:

- We based the underwritten revenues on the in-place leases as of November 2010, and vacant space was grossed up at market rent levels.
- A vacancy rate of 17.6% was applied to the office space based on current submarket data.
- The expense reimbursements were based on the tenants' contractual obligations.
- The other income was based on the property's historical performance.
- Our operating expenses were based on the property's historical performance and budget projections.
- The ground rent was based on the future ground rent expenses assuming no land value growth. Standard & Poor's ground rent expense was \$0.89 million, which is based on the estimated ground rent in 2018. The current ground rent expense is approximately \$0.73 million. As such, Standard & Poor's increased its NCF by averaging

www.standardandpoors.com/ratingsdirect

59

the present value of the ground rent benefit over the next seven years.

- A management fee equal to 4.0% of EGI was assumed.
- The replacement reserves were assumed to be \$0.35 per sq. ft.
- The TI expenses for the office tenants were assumed to be \$21.00 per sq. ft. for new leases and \$10.50 per sq. ft. for renewal leases.
- The LCs were calculated using a rate of 4.0% and 2.0% for new and renewal tenants, respectively.
- The TI/LC assumptions were based on the in-place weighted average lease terms of seven years.
- A 65% renewal probability was assumed for all tenants.
- Based on these assumptions, Standard & Poor's NCF variance for this property is negative 2.8%.
- Standard & Poor's applied a capitalization rate of 8.75% to the NCF. The resulting value was increased as a present value analysis was completed to give credit for the difference between the current lower ground rent expense and the future estimated ground rent expense that was underwritten, yielding a value of \$51.5 million (\$231 per sq. ft.).
- The quality score for this asset is 2.75, an above-average score.

This loan exhibits the following strengths:

- The property is well located at the intersection of Wilshire and Westwood Boulevards, two of the main arteries running through the Westwood submarket of Los Angeles. The property is also approximately 0.5 miles from Interstate 405 (San Diego Freeway) and less than three miles from Interstate 10 (Santa Monica Freeway).
- The property has a diverse tenant mix including law firms, financial institutions, private venture capital firms, film production companies, a nonprofit foundation, an executive search firm, and a private members-only dining club. The largest tenant occupies only 10.3% of the NRA.
- The loan benefits from a hard, in-place lockbox. However, according to the terms of the cash management agreement, the triggers for the NCF sweep are less robust at only 1.05x DSC or an event of default. All excess cash flow will be remitted to the borrower until a trigger event occurs.

This loan exhibits the following concerns and mitigating factors:

- The property exhibits near-term rollover risk. Leases representing 33.5% of the NRA expire in 2011 due mainly to the rollover of Richardson & Patel LLP (10.3% of NRA) and The Regency Club (8.2% of NRA). The Regency Club, a members-only private dining club, has occupied the building since inception and has received visits from every U.S. President. In addition, the property serves as Richardson & Patel's west coast headquarters, and the tenant has expanded its space within the building multiple times. There are no upfront TI/LC reserves; however, there are ongoing TI/LC reserves of \$64,973 per month capped at \$3.5 million. In addition, if the DSC falls below 1.05x, the borrower must deposit the difference between \$3.5 million and the current balance.
- The loan has an initial 12-month, interest-only period; however, Standard & Poor's DSC and loan analysis was based on the debt service assuming a 30-year amortization schedule.
- The loan has a high Standard & Poor's LTV ratio of 106.9%. Compared to the issuer's NCF, Standard & Poor's NCF was adjusted downward by 2.8%. However, the appraiser's value of \$95.0 million, or \$427 per sq. ft., reflects an implied cap rate of 4.9% based on the issuer's NCF. Standard & Poor's utilized a stabilized cap rate of 8.75%, resulting in a value of \$51.4 million, or \$231 per sq. ft., which reflects a 45.8% variance to the appraised value. After evaluating the appraiser's assumptions, we determined that the appraiser's 10% stabilized vacancy assumption differed from the historical performance of both the subject and the submarket. Furthermore, the CBRE-EA baseline forecast for the subject's Westwood submarket calls for only a modest decline in vacancy over

Standard & Poor's | RatingsDirect on the Global Credit Portal | February 4, 2011

60

the next five years.

9. Station Place III

Table 78

ر• .

	Loan summary	Collateral summary		
Trust amount	\$54,740,072	% of pool	3.5%	
Loan type	Fixed rate	Originator	Morgan Stanley Mortgage Capital Holdings LLC	
Interest rate	5.245%	Property type	Office, central business district, class A	
Amortization	30 years	No. of properties	One	
Maturity date	Oct. 5, 2020	Location	Washington, D.C.	
Sponsors	Fisher Brothers and Louis Dreyfus Property Group	Year built/renovated	2009	
Management	An affiliate of the sponsor	Total NRA	505,402 sq. ft.	
Borrower SPE provisions	Bankruptcy remote with a nonconsolidation opinion and two independent directors	Physical occupancy as of July 1, 2010	98.8%	
	·	Ownership	Fee	

SPE--Special-purpose entity. NRA--Net rental area.

Table 79

Debt Structure									
	Amount (mil. \$)	Amount per sq. ft. (\$)	S&P beginning LTV ratio (%)	S&P DSC*	Issuer DSC**				
A-1	100.0	366	102.6	1.03x	1.31x				
A-2	30.0	366	102.6	1.03x	1.31X				
A-3	30.0	366	102.6	1.03x	1.31x				
A-4	25.0	366	102.6	1.03x	1.31x				
Total first mortgage	185.0	366	102.6	1.03x	1.31x				
Mezzanine	N/A	N/A	N/A	N/A	N/A				
Total	185.0	366	102.6	1.03x	1.31x				

*Calculated based on a Standard & Poor's stressed constant of 8.25% on the full pari passu loan amount of \$185.0 million. **Calculated based on the actual constant on the full pari passu loan amount and the issuer's underwritten NCF. LTV-Loan-to-value. DSC--Debt service coverage. N/A--Not applicable. NCF--Net cash flow.

Table 80

Structural Featu	ires
Lock box	Hard, in-place.
Ongoing reserves	Monthly collections for real estate taxes and springing for insurance and TI/LC reserves. Following the seventh anniversary of the closing date, \$250,000 per month for rollover reserve funds (\$1.50 per sq. ft. not leased to the U.S. Securities and Exchange Commission).
Up-front reserves	\$22,670,782 for TI/LC reserves and \$300,000 for a service reserve fund.
TIPO T	

.**s**tr

. And the second

TI/LCs--Tenant improvements and leasing commissions.

www.standardandpoors.com/ratingsdirect

61

Property And Loan Highlights

- The property is a newly constructed, class A office building located in Washington, D.C., adjacent to Union Station. The subject is part of an office complex that consists of three interconnected buildings with 1.6 million sq. ft. on 5.5 acres.
- The subject property contains 514,211 sq. ft. of office space, with three levels of underground parking containing 307 parking spaces.
- The sponsors of the bankruptcy-remote SPE borrower are Louis Dreyfus Property Group and Fisher Brothers. Louis Dreyfus Property Group has developed, acquired, and managed office buildings in North America and Europe for more than 35 years. Within the Washington, D.C. real estate market, it developed and owns 1101 New York Avenue NW (393,000 sq. ft.), the Four Seasons in Georgetown, and 2001 K Street, and is currently developing Lafayette Tower (801 Seventeenth St.). Fisher Brothers was founded in 1915 and is a privately held partnership that manages real estate properties, investment portfolios, and other businesses. It presently owns,manages, and leases more than 6 million sq. ft. to major corporate tenants.
- The property is managed by an affiliate of the sponsor.

Unique Loan Features

• The Station Place III loan is part of the Station Place III loan combination evidenced by four pari passu notes with an aggregate original principal balance of \$185.0 million. Standard & Poor's analysis is based on the full loan amount of \$185.0 million.

Tenant Summary

Table 81

Tenants	S&P rating/outlook	Sq. ft.	Property NRA (%)	Base rent per sq. ft. (\$)	Base rent (% of GPR)	Lease expiration
Kaiser Foundation	A+	205,682	40.7	35.36	38.1	June 2024
U.S. Securities and Exchange Commission	AAA	201,998	40.0	33.00	34.9	January 2021
American Chemistry Council	NR	91,783	18.2	56.00	26.9	December 2025

300

NRA--Net rentable area. GPR--Gross potential rent. NR--Not rated.

Table 82

Year	No. of leases	NRA (sq. ft.)	% of sq. ft.	% of total base rent
2011	0	0	0.0	0.0
2012	0	0	0.0	0.0
2013	0	0	0.0	0.0
2014	0	0	0.0	0.0
2015	0	0	0.0	0.0
2016	0	0	0.0	0.0
2017	0	0	0.0	0.0

Standard & Poor's | RatingsDirect on the Global Credit Portal | February 4, 2011

62

Lease Rollover Scl	hedule (con	t.)	arta cheartha Spiriteachta	
2018	0	D	0.0	0.0
2019	0	0	0.0	0.0
2020	0	0	0.0	0.0
2021 and beyond	14	499,463	98.8	100.0
Vacant	N/A	5,939	1.2	N/A

NRA--Net rentable area. N/A--Not applicable.

Market And Competitor Statistics

Table 83

Capitol Hill Submarket Data As Of Fourth-Quarter 2010												
Building class	Inventory (sq. ft.)	Overall vacancy (%)	Asking rent per sq. ft.	YTD absorption (sq. ft.)	New construction (sq. ft.)							
A	24,204,753	19.0	51.65	2,962,260	414,029							
В	7,286,508	10.0	42.03	(274,892)	0							
С	1,546,921	5.8	36.39	(2,914)	0							
Overall submarket	33,038,182	16.4	49.79	2,684,454	414,029							

YTD--Year-to-date.

Table 84

Property name	Class	NRA	Year built	Stories	Tenant	Lease date	Size (sq. ft.)	Initial rent per sq. ft.	Term (years)
Constitution Center	A	1,400,000	1979	10	SEC	August 2010	900,000	32.00	10.0
300 New Jersey	A	255,692	2009	10	Novak Druce & Quigg	March 2010	26,317	32.00	6.1
300 New Jersey	A	255,692	2009	10	Comcast	June 2010	20,000	45.00	9.6
The McPherson Building	A	239,174	1988	12	Booz Allen Hamilton	July 2010	67,617	38.00	7.0
The McPherson Building	А	239,174	1988	12	Chicago School of Professional Psychology	February 2010	16,000	30.00	10.0
City Center	A	345,772	1992	12	Dept of Treasury	August 2010	59,309	30.50	10.0
Columbia Center	Α	385,500	2007	12	Natural Resource Defense Council	July 2010	29,000	31.00	10.0
Victor Building	A	319,257	2000	10	Board Source	May 2010	15,840	33.00	11.7

NRA--Net rentable area.

Historical Cash Flow And Standard & Poor's Cash Flow

Table 85

Cash Flows												
	2010 projection	2011 projection	Appraiser	lssuer	S&P							
Effective gross income (\$)	5,650,734	27,592,819	26,494,637	26,630,492	25,086,647							
Total operating expenses (\$)	7,340,730	9,342,621	8,663,995	9,822,471	9,976,457							

www.standardandpoors.com/ratingsdirect

ladie 85					
Cash Flows (cont.)					
Total capital items (\$)	0	0	0	1,694,680	1,449,874
Net cash flow (\$)	(1,689,996)	18,250,198	17,830,642	15,113,341	15,685,852*

*Standard & Poor's net cash flow includes normalized rents for Kaiser and the U.S. Securities and Exchange Commission.

The following points summarize Standard & Poor's analytic assumptions for this loan:

- The underwritten revenues were based on the in-place leases as of July 2010.
- The expense reimbursements were based on the renants' contractual obligations.
- We estimated vacancy at market for noncredit tenants and according to our criteria for investment-grade tenants. We calculated a Kaiser ('A+') credit vacancy of 4.0% and used 8% for the remaining space, yielding a weighted average vacancy of 6.5%. As of July 2010, actual physical occupancy was 98.8%. Standard & Poor's calculated an economic vacancy of 6.5% versus the issuer's vacancy assumption of 6.2%.
- Other income was based on the property's projected performance, the appraiser's estimates, and comparable buildings in the market.
- The operating expenses were based on the property's projected performance, the appraiser's estimates, and comparable buildings in the market.
- A management fee of 3.0% of EGI was assumed.

T-LI- OF

- The replacement reserves were assumed to be \$0.35 per sq. ft.
- The TI expenses were assumed to be \$30.00 per sq. ft. for new leases and \$15.00 per sq. ft. for renewal leases.
- The LCs were calculated using a rate of 4.0% and 2.0% for new and renewal tenants, respectively.
- The TI/LC assumptions were based on the in-place weighted average lease terms of 12.7 years, with LC expenses capped at 10.0 years.
- A 65% renewal probability was assumed for all tenants.
- Based on these assumptions, Standard & Poor's NCF variance for this property is 3.8%.
- Standard & Poor's applied a blended capitalization rate of 8.25% to the NCF and added the value of the U.S. Securities and Exchange Commission and Kaiser rent steps, which resulted in a Standard & Poor's value of \$180.3 million (\$357 per sq. ft.).
- The quality score for this asset is 2.75, an above-average score.

This loan exhibits the following strengths:

- The property is well-located in Washington, D.C. and is adjacent to Union Station, which provides Metro access, Amtrak train service, and retail outlets. In addition, the property is located five blocks from the U.S. Capitol.
- Investment-grade tenants comprise 80.7% of the building's total NRA and generate 73.1% of total GPR. Each of the three tenants has a lease term of 10 years or longer. As such, there is no rollover during the loan term.
- Since construction was completed in June 2009, the property has been 98.8% leased to three tenants: Kaiser Permanente ('A+', 40.7% of NRA through 2024), the U.S. Securities and Exchange Commission ('AAA'; 40.0% of total NRA through 2021), and The American Chemistry Council (18.2% of NRA through 2025).
- The loan benefits from a hard, in-place lockbox. However, according to the terms of the cash management agreement, the triggers for the NCF sweep are less robust at only 1.05x DSC or an event of default. All excess cash flow will be remitted to the borrower until a trigger event occurs.

This loan exhibits the following concerns and mitigating factors:

Standard & Poor's | RatingsDirect on the Global Credit Portal | February 4, 2011

- The lease with the U.S. Securities and Exchange Commission (40.0% of the NRA and 34.9% of the GPR) expires in January 2021, three months after the loan maturity. Since 2004, the U.S. Securities and Exchange Commission has leased more than 1 million sq. ft. of space in Station Place I and Station Place II, its headquarters. In the event it does not extend its lease, the loan documents require the borrower to deposit \$250,000 per month for the final 36 months of the loan term, resulting in a reserve balance of \$9 million (nearly \$45 per sq. ft. of the U.S. Securities and Exchange Commission space) at maturity to be used for TI/LC costs associated with re-tenanting the space.
- CoStar's fourth-quarter 2010 class A office vacancy rate for the Washington, D.C. Capitol Hill area is 19.0%. In addition, the appraiser cites vacancy rates at comparable buildings at an average of 19.9%. However, as of July 2010, the in-place vacancy at the property was 1.2%, which is well below the market vacancy levels and the vacancy rates at competitive properties, as identified by the appraiser. Since construction was completed, the property has been 98.8% occupied by three tenants on long lease terms. Furthermore, there is no rollover during the loan term.
- The property has no historical operating data because it was recently constructed in 2009. Standard & Poor's evaluated the appraiser's assumptions as well as comparables in the market to evaluate the property.

	Loan summary	Collateral summ ary		
Trust amount	\$41,210,910	% of pool	2.7%	
Loan type	Fixed rate	Originator	Morgan Stanley Mortgage Capital Holdings LLC	
Interest rate	5.475%	Property type	Mixed use, office, and retail	
Amortization	30 years	Location	Princeton, N.J.	
Maturity date	Jan. 5, 2016	Year built/renovated	1987-2010	
Sponsor	Investcorp	Total NRA	549,336 sq. ft.	
Management	Lincoln Equities Group LLC	Physical occupancy as of Sept. 14, 2010	89.3%	
Borrower SPE provisions	Bankruptcy remote with a nonconsolidation opinion and two independent directors	Economic occupancy as of Sept. 14, 2010	90.1%	
		Ownership	Leasehold	

10. Princeton Forrestal Village

SPE--Special-purpose entity. NRA--Net rental area.

Table 87

Table 86

	Amount (mil. \$)	Amount per sq. ft. (\$)	S&P beginning LTV ratio (%)	S&P DSC*	Issuer DSC**
A	41.2	75	98.5	1.14x	1.49x
8	N/A	N/A	N/A	N/A	N/A
Total first mortgage	41.2	75	98.5	1.14x	1.49x
Mezzanine	N/A	N/A	N/A	N/A	N/A
Total	41.2	75	98.5	1.14x	1.49x

www.standardandpoors.com/ratingsdirect

65

, Marco

 $\mathcal{L}^{\infty}(A_{1}) \cap \mathcal{L}^{\infty}(A_{1}) \to \mathcal{H}^{0}$

Debt Structure (cont.)

*Calculated based on a Standard & Poor's stressed constant of 8.25%. **Calculated based on the actual constant and the issuer's NCF. LTV-Loan-to-value. DSC-Debt service coverage. N/A-Not applicable. NCF-Net cash flow.

Table 88

Structural Featu	ires
Lock box	Hard, in-place.
Ongoing reserves	Monthly collections for real estate taxes, insurance, replacement reserves, and TI/LCs (starting January 2012).
Up-front reserves	Taxes: \$276,769; insurance: \$22,080; replacement reserves: \$859,017; TI/LCs: \$604,271; outstanding TI/LC reserves: \$1,238,528; and deferred maintenance: \$238,920.

TI/LCs--Tenant improvements and leasing commissions.

Property And Loan Highlights

- Princeton Forrestal Village is a mixed-use development comprised of five office/retail buildings and one stand-alone office building (81.0% of the NRA), a stand-alone health club (11.3% of the NRA), two restaurants (5.9% of the NRA), and a day school (1.8% of the NRA).
- The property sits on a 41.9-acre campus that also includes the separately owned Westin Hotel and Conference Center and The Eden Institute, a school for autistic children and adults. These two properties are not part of the collateral.
- The property is located southeast of Princeton University and just north of the 2,200-acre Princeton Forrestal Center, Princeton University's corporate office and research complex. The property is located just off of Route 1.
- The weighted average rent for the office space is \$23.59 per sq. ft. gross, and the weighted average rent for the retail space is \$11.50 per sq. ft. The weighted average rent for the property overall is \$19.27 per sq. ft., as calculated by Standard & Poor's.
- The loan sponsor is Investcorp US Real Estate LLC, which is wholly owned by Investcorp US Real Estate Ltd., a Cayman Islands company owned by Investcorp Bank B.S.C. It was formed to invest in and acquire commercial and residential real estate in the U.S. and serves as a guarantor for investments made by certain related Investcorp entities.
- The property is managed by Lincoln Equities Group LLC, based in Rutherford, N.J. The company currently operates a commercial real estate portfolio of more than 4 million sq. ft. of office and commercial facilities located in the metropolitan region.

Tenant Summary

Table 89

Tenants	S&P rating	Sq. ft.	Property NRA (%)	Base rent per sq. ft. (\$)	Base rent (% of GPR)	Lease expiration
CAN DO Fitness	NB	60,385	11.0	15.00	8.6	December 2026
Reed Smith	NR	47,822	8.7	25.00	11.3	January 2020
Comag Marketing Group	NR	26,200	4.8	24.00	5.9	July 2016
North American Electric	NR	23,315	4.2	25.00	<u>5</u> .5	May 2013
Delval Acquisitions Sub LLC	NR	23,254	4.2	25.00	5.5	April 2014

NRA--Net reptable area. GPR--Gross potential rept. NR--Not rated.

Standard & Poor's | RatingsDirect on the Global Credit Portal | February 4, 2011

66

Lease Rollover Schedule*				
Year	No. of leases	NRA (sq. ft.)	% of sq. ft.	% of total base rent
2011	18	48,385	8.9	8.1
2012	11	37,903	7.0	8.3
2013	6	50,325	9.3	11.0
2014	13	59,500	11.0	11.7
2015	11	37,180	6.8	7.4
2016	6	35,325	6.5	8.0
2017	3	23,580	4.3	. 3.5
2018	0	0	0.0	0.0
2019	4	21,925	4.0	4.9
2020	2	60,250	11.1	12.6
2021	. 0	0	0.0	0,0
2022 and beyond	11	105,772	19.5	13.8
Vacant	N/A	63,226	11.6	N/A

*As calculated by Standard & Poor's. We generally assume vacant tenants as those that have expired leases, month-to-month leases, are dark, are in litigation, are bankrupt, etc. NRA--Net rentable area. N/A--Not applicable.

Market And Competitor Statistics

Table 91

Year	Mercer County office estimated availability rate (%)	Mercer County office rent index (\$ per sq. ft.)	New Brunswick office estimated availability rate (%)	New Brunswick office rent index (\$ per sq. ft.)
2007	18.5	. 24.06	15.8	20.80
2008	13.7	24.38	19.1	20.07
2009	15.5	24.11	20.3	19.33
2010	14.1	24.37	20.8	18.95
2011	14.3	25.53	21.8	18.63
2012	13.9	26.67	20.8	18.77
2013	12.9	27.85	18.5	19.31
2014	12.3	28.83	16.3	20.03
2015	12.1	29.66	14.7	20.88

Note: This property falls in-between two CBRE-EA submarkets. CBRE-EACBRE Econometric Advisors.

Historical Cash Flow And Standard & Poor's Cash Flow

Table 92 Cash Flows 2008 2009 TTM ended July 2010 Appraiser S&P Issuer 11,196,873 12,152,256 11,930,863 12,291,543 11,489,109 Effective gross income (\$) 11,200,028 Total operating expenses (\$) 6,055,063 6,435,343 6,458,176 6,521,264 6,498,710 6,548,456 Total capital items (\$) 0 0 0 0 813,017 837,248 Net cash flow (\$) 5,141,810 5,716,913 5,472,687 5,770,279 4,177,381 3,874,324

www.standardandpoors.com/ratingsdirect

67

. .

Table 92

Cash Flows (cont.)

TTM--Trailing 12 months.

The following points summarize Standard & Poor's analytic assumptions for this loan:

- The underwritten revenues were based on the in-place rents as of September 2010.
- A vacancy rate of 12.0% was applied based on market trends in the submarket.
- The expense reimbursements were based on the tenants' contractual obligations.
- The other income was based on appraiser's projections.
- The operating expenses, other than the insurance premium, were based on the property's historical performance and budget projections.
- The insurance premium expenses was based the actual premium amount.
- A management fee of 4.0% of the EGI was assumed.
- The replacement reserves were assumed to be \$0.30 per sq. ft.
- The TI expenses for the office tenants were assumed to be \$11.00 per sq. ft. for new leases and \$5.50 per sq. ft. for renewal leases.
- The TI expenses for the restaurant tenants were assumed to be \$9.00 per sq. ft. for new leases and \$4.50 per sq. ft. for renewal leases.
- The TI expenses for the gym/spa were assumed to be \$7.00 per sq. ft. for new leases and \$3.50 per sq. ft. for renewal leases.
- The TI expenses for the day school were assumed to be \$5.00 per sq. ft. for new leases and \$2.50 per sq. ft. for renewal leases.
- The LCs were calculated using a rate of 4.0% and 2.0% for new and renewal tenants, respectively.
- The TI/LC assumptions were based on the in-place weighted average lease terms of eight years the office tenants, 15 years for the restaurant tenants, 19 years for the gym/spa, and 20 years for the fitness center, with LC expenses capped at 10 years.
- A 65% renewal probability was assumed for office tenants, while a 60% renewal probability was assumed for all the other tenants.
- Based on these assumptions, Standard & Poor's NCF variance for this property is negative 7.3%.
- Standard & Poor's applied a capitalization rate of 9.25% to the NCF, which resulted in a Standard & Poor's value of \$41.8 million (\$76 per sq. ft.).
- The quality score for this asset is 2.75, an above-average score.

This loan exhibits the following strengths:

- The Princeton Forrestal Village campus is well-located directly off of Route 1, a major artery that leads to I-287, I-295, the New Jersey Turnpike, and the Garden State Parkway.
- The loan features a hard, in-place lockbox. In addition, the loan is structured with a cash flow sweep with a meaningful trigger based on a debt yield falling below 10%, tested quarterly. The current debt yield is 11.3% based on Standard & Poor's NOI.
- The property benefits from strong sponsorship and experienced management.

This loan exhibits the following concerns and mitigating factors:

• The property's retail space (188,198 sq. ft. and 24% of the collateral NRA) is poorly occupied compared to the

Standard & Poor's | RatingsDirect on the Global Credit Portal | February 4, 2011

navy vo sata

office space and management noted that historically it has had difficulty trying to lease the retail space. Management has converted some of the retail space to offices and has been successful in leasing the converted space. Despite the weak retail occupancy, overall the property has had consistent occupancy of approximately 90% over the past three years and has an evenly distributed rollover schedule.

• In addition to the trust balance and only in connection with the borrower's exercise of its option to purchase the land covered by its ground lease for \$8.0 million, which expires in June 2017, additional debt in the form of a mezzanine loan is permitted subject to a maximum loan to cost (\$5.2 million) of 65%. The aggregate of the first mortgage plus the future mezzanine loan cannot exceed 80% LTV and the DSC ratio cannot be less than 1.20x.

Related Criteria And Research

- Methodology And Assumptions For Analyzing The Major Property Types In U.S. CMBS Transactions, published June 14, 2010.
- Methodology And Assumptions: Capitalization Rates For Major Property Types In U.S. CMBS Transactions, published June 14, 2010.
- U.S. CMBS Rating Methodology And Assumptions For Single-Borrower And Large Loan Transactions Remain Unchanged, published July 6, 2009.
- U.S. CMBS Rating Methodology And Assumptions For Conduit/Fusion Pools, published June 26, 2009.
- Principles-Based Rating Methodology For Global Structured Finance Securities, published May 29, 2007.
- Servicer Evaluation: Midland Loan Services Inc., published April 27, 2009.
- CMBS Property Evaluation Criteria: The Rating Process For CMBS Transactions, published Sept. 1, 2004.
- CMBS Property Evaluation Criteria: Commercial Property Cash Flow Analysis, published Sept. 1, 2004.
- CMBS Property Evaluation Criteria: Guidelines For Analysis Of Major Property Types, published Sept. 1, 2004.
- CMBS Property Evaluation Criteria: Insurance Criteria For CMBS Transactions, published Sept. 1, 2004.
- CMBS Property Evaluation Criteria: Ground Lease Requirements In CMBS Transactions, published Sept. 1, 2004.
- U.S. CMBS Legal And Structured Finance Criteria: Property-Specific And Large Loan Transactions, published May 1, 2003.
- U.S. CMBS Legal And Structured Finance Criteria: Special-Purpose Bankruptcy-Remote Entities, published May 1, 2003.
- U.S. CMBS Legal And Structured Finance Criteria: Legal Opinions, published May 1, 2003.
- U.S. CMBS Legal And Structured Finance Criteria: Appendix I: Insurance Criteria For U.S. CMBS Transactions, May 1, 2003.
- U.S. CMBS Legal And Structured Finance Criteria: Appendix II: Eligible Investment Criteria For 'AAA' Rated Structured Transactions, published May 1, 2003.
- U.S. CMBS Legal And Structured Finance Criteria: Appendix III: Revised Article 9 Of The Uniform Commercial
- Code: New Standard & Poor's Criteria, published May 1, 2003.
- U.S. CMBS Legal And Structured Finance Criteria: Appendix IV: Standard & Poor's Defeasance Criteria For U.S. CMBS Transactions, published May 1, 2003.
- U.S. CMBS Legal and Structured Finance Criteria: Appendix V: Form Of Notice Regarding Defeasance Of Mortgage Loan, published May 1, 2003.
- U.S. CMBS Legal And Structured Finance Criteria: Appendix VI: Intercreditor Agreement, published May 1, 2003.

www.standardandpoors.com/ratingsdirect

- U.S. CMBS Legal And Structured Finance Criteria: Appendix XIII: Revised Legal Criteria For Multi- And Single-Member LLCs, published May 1, 2003.
- U.S. CMBS Legal And Structured Finance Criteria: Appendix XV: Typical Factors Considered By Courts In Determining Existence Of A True Sale, published May 1, 2003.
- U.S. CMBS Legal And Structured Finance Criteria: Appendix XVI: Select Specific Opinion Criteria/Language, May 1, 2003.

Standard & Poor's | RatingsDirect on the Global Credit Portal | February 4, 2011

70 Patrin Transcena

andp. Sant

Copyright @ 2011 by Standard & Poors Financial Services LLC (S&P), a subsidiary of The McGraw-Hill Companies, Inc. All rights reserved.

No content (including ratings, credit-related analyses and data, model, software or other application or output therefrom) or any part thereof (Content) may be modified, reverse engineered, reproduced or distributed in any form by any means, or stored in a database or retrieval system, without the prior written permission of S&P. The Content shall not be used for any unlawful or unauthorized purposes. S&P, its affiliates, and any third-party providers, as well as their directors, officers, shareholders, employees or agents (collectively S&P Parties) do not guarantee the accuracy, completeness, timeliness or availability of the Content. S&P Parties are not responsible for any errors or omissions, regardless of the cause, for the results obtained from the use of the Content, or for the security or maintenance of any data input by the user. The Content is provided on an "as is" basis. S&P PARTIES DISCLAIM ANY AND ALL EXPRESS OR IMPLIED WARRANTIES. INCLUDING, BUT NOT LIMITED TO, ANY WARRANTIES OF MERCHANTABILITY OR FITNESS FOR A PARTICULAR PURPOSE OR USE, FREEDOM FROM BUGS, SOFTWARE ERRORS OR DEFECTS, THAT THE CONTENT'S FUNCTIONING WILL BE UNINTERRUPTED OR THAT THE CONTENT WILL OPERATE WITH ANY SOFTWARE OR HARDWARE CONFIGURATION. In no event shall S&P Parties be liable to any party for any direct, indirect, incidental, exemplary, compensatory, punitive, special or consequential damages, costs. expenses, legal fees, or losses (including, without limitation, lost income or lost profits and opportunity costs) in connection with any use of the Content even if advised of the possibility of such damages.

Credit-related analyses, including ratings, and statements in the Content are statements of opinion as of the date they are expressed and not statements of fact or recommendations to purchase, hold, or sell any securities or to make any investment decisions. S&P assumes no obligation to update the Content following publication in any form or format. The Content should not be relied on and is not a substitute for the skill, judgment and experience of the user. Its management, employees, advisors and/or clients when making investment and other business decisions. S&P's opinions and analyses do not address the suitability of any security. S&P does not act as a fiduciary or an investment advisor. While S&P has obtained information from sources it believes to be reliable, S&P does not perform an audit and undertakes no duty of due diligence or independent verification of any information it receives.

S&P keeps certain activities of its business units separate from each other in order to preserve the independence and objectivity of their respective activities. As a result, certain business units of S&P may have information that is not available to other S&P business units. S&P has established policies and procedures to maintain the confidentiality of certain non-public information received in connection with each analytical process.

S&P may receive compensation for its ratings and certain credit-related analyses, normally from issuers or underwriters of securities or from obligors. S&P reserves the right to disseminate its opinions and analyses. S&P's public ratings and analyses are made available on its Web sites, www.standardandpoors.com ifree of charge), and www.ratingsdirect.com and www.globalcreditportal.com (subscription), and may be distributed through other means, including via S&P publications and third-party redistributors. Additional information about our ratings fees is available at www.standardandpoors.com/usratingsfees.

The MCGraw Hill Companies

www.standardandpoors.com/ratingsdirect

71

•

STANDARD &POOR'S

î Î

Global Credit Portal[®] RatingsDirect[®]

May 17, 2011

EXHIBIT V

Presale:

J.P. Morgan Chase Commercial Mortgage Securities Trust 2011-C4

Primary Credit Analyst: Lucienne Fisher, New York (1) 212-438-4719; lucienne_fisher@standardandpoors.com

Secondary Contact: James Digney, New York (1) 212-438-1832; james_digney@standardandpoors.com

Table Of Contents

\$1.45 Billion Commercial Mortgage Pass-Through Certificates Series 2011-C4

Rationale

Strengths

Concerns And Mitigating Factors

Pool Characteristics

Transaction Structure

Loan Characteristics

Third-Party And Insurance Reviews

Approach

Scenario Analysis

Credit Evaluation

Top 10 Loans

1. Newport Centre

Property And Loan Highlights

www.standardandpoors.com/ratingsdirect



SP-CMBS 00285398

Table Of Contents (cont.)

	Tenant Summary	
	Competitor Statistics	
	Historical Cash Flow And Standard & Poor's Cash Flow	
	2. Two Allen Center	
	Property And Loan Highlights	
	Tenant Summary	
	Market And Competitor Statistics	
	Historical Cash Flow And Standard & Poor's Cash Flow	
	3. Sun Communities Portfolio	
	Property And Loan Highlights	
	Portfolio Summary	
	Historical Cash Flow And Standard & Poor's Cash Flow	
	4. Rincon Center	
	Property And Loan Highlights	
	Tenant Summary	
	Market And Competitor Statistics	
•	Historical Cash Flow And Standard & Poor's Cash Flow	-
	5. Pacific Commons	
.	5. Pacific Commons Property And Loan Highlights	-
		-
	Property And Loan Highlights	
	Property And Loan Highlights Tenant Summary	
	Property And Loan Highlights Tenant Summary Competitor Statistics	-
	Property And Loan Highlights Tenant Summary Competitor Statistics Historical Cash Flow And Standard & Poor's Cash Flow	-
	Property And Loan Highlights Tenant Summary Competitor Statistics Historical Cash Flow And Standard & Poor's Cash Flow 6. Cityview Plaza	-
	Property And Loan Highlights Tenant Summary Competitor Statistics Historical Cash Flow And Standard & Poor's Cash Flow 6. Cityview Plaza Property And Loan Highlights	
-	Property And Loan Highlights Tenant Summary Competitor Statistics Historical Cash Flow And Standard & Poor's Cash Flow 6. Cityview Plaza Property And Loan Highlights Tenant Summary	-
	Property And Loan Highlights Tenant Summary Competitor Statistics Historical Cash Flow And Standard & Poor's Cash Flow 6. Cityview Plaza Property And Loan Highlights Tenant Summary Market And Competitor Statistics	

Standard & Poor's | RatingsDirect on the Global Credit Portal | May 17, 2011

Table Of Contents (cont.)

Property And Loan Highlights Historical Cash Flow And Standard & Poor's Cash Flow 8. East Bay Bridge Shopping Center Property And Loan Highlights **Tenant Summary Competitor Statistics** Historical Cash Flow And Standard & Poor's Cash Flow 9. Cole Retail Portfolio Property And Loan Description Portfolio Summary Tenant Summary Market Summary Historical Cash Flow And Standard & Poor's Cash Flow 10. 200 Las Olas Circle Property And Loan Highlights Market And Competitor Statistics Historical Cash Flow And Standard & Poor's Cash Flow---Related Criteria And Research

300

www.standardandpoors.com/ratingsdirect

Presale: J.P. Morgan Chase Commercial Mortgage Securities Trust 2011-C4

\$1.45 Billion Commercial Mortgage Pass-Through Certificates Series 2011-C4

This presale report is based on information as of May 17, 2011. The ratings shown are preliminary. This report does not constitute a recommendation to buy, hold, or sell securities. Subsequent information may result in the assignment of final ratings that differ from the preliminary ratings.

Class	Preliminary rating(i)	Preliminary amount (\$)	Recommended credit support (%)
A-1	AAA (sf)	77,861,000	18.375
A-2	AAA (sf)	336,403,000	18.375
A-3	AAA (sf)	353,150,000	18.375
A-3FL(ii)	AAA (sf)	125,000,000	18.375
A-4	AAA (sf)	226,811,000	18.375
A-SB	AAA (sf)	61,976,000	18.375
X-A(ii)	AAA (sf)	1,181,201,000(iii)	N/A
X-B(ii)	NR	265,906,233(iii)	N/A
В	AA (sf)	48,840,000	15.000
C	A (sf)	72,356,000	10.000
D	A- (sf)	23,515,000	
E	BBB (sf)	48,840,000	5.000
F	BB+ (sf)	14,471,000	4.000
G	BB- (sf)	19,898,000	2.625
н	B (sf)	18,089,000	1.375
NR	NR	19,897,233	0.000

(i)The rating on each class of securities is preliminary and subject to change at any time. (ii)Interest-only class. (iii)Notional amount. NR--Not rated. N/A--Not applicable.

Profile		
Closing date	June 23, 2011.	
 Collateral	Forty-two loans that are secured by 84 properties.	
Underwriter and mortgage loan seller	JPMorgan Chase Bank N.A. (100% of the portfolio).	
Depositor	JPMorgan Chase Commercial Mortgage Securities Corp.	
Master servicer	Midland Loan Services Inc., a division of PNC Bank N.A.	
Special servicer	Torchlight Loan Services LLC.	
Trustee	Wells Fargo Bank N.A.	

Rationale

The preliminary ratings assigned to J.P. Morgan Chase Commercial Mortgage Securities Trust 2011-C4's (JPMCC 2011-C4's) \$1.45 billion commercial mortgage pass-through certificates reflect the credit support provided by the

Standard & Poor's | RatingsDirect on the Global Credit Portal | May 17, 2011

subordinate classes of certificates; the liquidity provided by the trustee; and the underlying loans' economics, geographic diversity, and property type diversity. In our analysis, we determined that, on a weighted average basis, the pool has a debt service coverage (DSC) of 1.26x based on a weighted average Standard & Poor's Ratings Services loan constant of 8.22%, a beginning loan-to-value (LTV) ratio of 86.6%, and an ending LTV ratio of 77.6%. (Note: Standard & Poor's excluded the Sheraton Chicago Hotel and Towers loan (\$68.0 million, 4.7% of the pool balance), which is secured by the fee interest on the land beneath the hotel, from all of our calculated DSC and LTV ratios. We analyzed this loan separately from the general pool.)

To calculate the number of loans, we considered each group of cross-collateralized and cross-defaulted loans as one loan.

Strengths

This transaction exhibits the following strengths:

- As a whole, the transaction reflects economics that are slightly better than the Standard & Poor's archetypical pool based on Standard & Poor's stressed beginning and ending LTV ratios of 86.6% and 77.6%, respectively, for the pooled trust balance. The transaction's beginning and ending LTV ratios, based on appraisal values, are 61.1% and 54.8%, respectively.
- The transaction has a weighted average DSC of 1.26x based on a Standard & Poor's loan constant of 8.22%, which is stronger than the archetypical pool (1.20x). Standard & Poor's DSCs for loans within the trust range from 0.88x to 1.80x and are based on stressed loan constants ranging from 7.75% to 10.00%, depending on the property type.

• All of the loans in the pool have borrowing entities that are structured as special-purpose entities (SPEs). In addition, loans representing 85.7% of the pool balance have borrowers that are structured with both a nonconsolidation opinion and at least one independent director, including all of the top 10 loans.

- The trust benefits from scheduled amortization, which reduces the Standard & Poor's weighted average LIV ratio to 77.6% at maturity from 86.6% at issuance. However, the amortization benefit is lessened somewhat by the 12 loans (13.8% of the pool balance) that feature full-term interest-only payments through maturity. But, the full-term interest-only loans, excluding the Sheraton Chicago Hotel & Towers loan, have a weighted average Standard & Poor's stressed LTV ratio of 77.7%, which is below the weighted average beginning Standard & Poor's stressed LTV ratio of 86.6% and consistent with the ending LTV for the pool of 77.6%.
- Lockboxes are in place for 27 loans (91.9% of the pool balance). However, only 23 loans (81.3% of the pool balance) require monthly collections for real estate taxes. Ten loans (24.3%) require monthly collections for insurance, 18 loans (74.2%) require monthly collections for tenant improvement and leasing commission (TI/LC) reserves, and 25 loans (75.4%) require monthly collections for capital expenses, not including springing reserves. Twenty-four of the loans with lockboxes (82.2%) have hard lockboxes and three loans (9.7% of the pool balance) have soft lockboxes. In addition, 15 loans (8.1% of the pool balance) provide for springing lockboxes. Generally, soft and springing lockboxes are triggered by an event of default_e the anticipated repayment date, DSC conditions, or a specific tenant event.
- The transaction includes 61 properties (91.1% of the pool balance) that are located in metropolitan statistical

www.standardandpoors.com/ratingsdirect

Presale: J.P. Morgan Chase Commercial Mortgage Securities Trust 2011-C4

Table 16

Stressed Scenario Analysis For JPMCC 2011-C4						
'AAA' credit enhancement level (%)	18.375					
'BBB-' credit enhancement level (%)	4.625					
'B' credit enhancement level (%)	1.375					
NCF haircut assumption (%)(i)		(0)	(10)	(20)	(30)	(37.9) (ii
DSC (x)		1.73	1.56	1.39	1.22	1.09
Trust pool loss (%)		(0.0)	(0.1)	(1.5)	(6.5)	(18.375

(i)The NCF decline is compared with Standard & Poor's estimate of the pool's most recent NOI (adjusted for estimated T/LCs and capital expenditure reserves). (ii)Breakeven NCF haircut assumption. JPMCC 2011-C4-J.P. Morgan Chase Commercial Morgage Trust 2011-C4. NCF--Net cash flow. DSC--Debt service coverage (based on the pool's actual debt service). NOI--Net operating income. TI/LCs--Tenant improvements/leasing commissions.

Credit Evaluation

Our analysis included the following:

- We conducted site inspections for 78.6% of the loan balance.
- We analyzed 21 of the 42 loans, representing 86.5% of the pool balance.
- Our loan-level reviews included analyzing property-level operating statements and rent rolls.
- · We reviewed third-party appraisal, environmental, and engineering reports for each of the select properties.
- We reviewed legal matters that we believe are relevant to our analysis, as outlined in our criteria. We completed a legal review for six of the loans (52.6% of the pool balance). We reviewed the current drafts of major transaction documents, including the offering circular, PSA, and other legal documents to verify compliance with Standard & Poor's criteria and to understand the mechanics of the underlying loans and the transaction.

DSCR range (x)(i)	No. of loans	Loan balance (\$)	% of pool
Greater than 1.65	. 1	3,100,000	0.2
		39,920,137	
1.50 to 1.54	2	13,730,000	1.0
1.45 to 1.49	1	7,750,000	0.6
1.40 to 1.44	5	115,626,000	8.4
1.35 to 1.39	3	194,694,644	14.1
1.30 to 1.34	4	323,610,503	23.5
1.25 to 1.29	3	52,116,758	3.8
1.20 to 1.24	4	151,018,889	11.0
1.15 to 1.19	4	51,656,650	3.7
1.10 to 1.14	. 6	172,292,449	12.5
1.05 to 1.09	· 4	171,580,270	12.4
1.00 to 1.04	1	6,977,259	0.5
0.95 to 0.99	1	64,290,458	4.7
0.90 to 0.94	· 0	0	0.0

Standard & Poor's | RatingsDirect on the Global Credit Portal | May 17, 2011

Presale: J.P. Morgan Chase Commercial Mortgage Securities Trust 2011-C4

Table 17

Standard & Poor's DSCR Range Based On A Weighted Average Stressed Constant Of 8.22% (cont.)		
1	10,743,215	0.8
41	1,379,107,233	100.0
	ed On A Weighted Average Stress 1 41	1 10,743,215

(i)We excluded Sheraton Chicago Hotel & Towers from our calculation. DSCR-Debt service coverage ratio (based on Standard & Poor's constant and NCF). NCF-Net cash flow.

Table 18

DSC range (x)(i)	No. of loans	Loan balance (\$)	% of pool
Greater than 1.65	15	252,578,113	18.3
1.55 to 1.65	3	454,603,198	33.0
1.50 to 1.54	2	49,611,184	3.6
1.45 to 1.49	. 4	54,481,362	4.0
1.40 to 1.44	5	165,235,005	12.0
1.35 to 1.39	5	154,131,211	11.2
1.30 to 1.34	. 3	118,521,935	8.6
1.25 to 1.29	2	54,911,551	4.0
1.20 to 1.24	1	64,290,458	4.7
1.15 to 1.19	0	· 0	0.0
1.10 to 1.14	0	0	0.0
1.05 to 1.09	0	0	0.0
1.00 to 1.04	0	0	0.0
0.95 to 0.99	1	10,743,215	0.8
0.90 to 0.94	0	0 ·	0.0
less than 0.90	0	0	0.0
fotal	41	1,379,107,233	100.0

(i)We excluded Sheraton Chicago Notel & Towers from our calculation. For the interest-only loans, debt service is calculated based on the actual amortizing loan constant. DSCR-Debt service coverage ratio (based on the actual constant and Standard & Poor's NCFL NCF-Net cash flow.

Table 19

150

Standard & Poor's Beginnin	ng LTV Ratios		
	i)—Noof-loans—	Loan balance (\$)	%-of-pool
Less than 50	0	0	0
51 to 60	0	0	D
61 to 70	1	3,100,000	0.2
71 to 75	5	261,219,224	18.9
76 to 80	8	310,320,644	22.5
81 to 85	2	43,378,976	3.1
86 to 90	4	57,887,274	4.2
91 to 95	10	303,781,786	22.0
96 to 100	4	228,111,564	16.5
101 to 105	2	18,388,443	1.3
106 to 11D	3	77,885,648	5.6
111 to 115	1	64,290,458	4.7
Greater than 115	1	10,743,215	0.8

www.standardandpoors.com/ratingsdirect

convert to a hard lockbox. However, because the property manager collects rents for deposit into the lockbox, cash management during an event of default is not as stringent as for a commercial property.

- 144

• The property benefits from Sun's sponsorship and experienced management. The sponsor has experience owning and managing MHC and RV properties and owns more than 47,000 sites across 18 states.

This loan exhibits the following concerns and mitigating factors:

- Three of the properties are improved with seasonal RV pads. Siesta Bay, Lake San Marino, and Groves dedicate 8%, 50%, and 47% of their pad sites to seasonal tenants, respectively. These properties are located in Florida, and occupancy levels for the seasonal sites falls to 15% to 20% during the summer months. However, as a component of the 11-property portfolio, seasonal sites account for only 10% of the physical sites and 8% of the portfolio's 2010 EGI. Furthermore, the permanent sites within Siesta Bay, Lake San Marino, and Groves have three-year average occupancy rates of approximately 99%.
- Three of the properties are located in Michigan. Michigan has seen vacancy and unemployment rates above the national average, along with a declining population. The three Michigan properties have vacancy rates above the portfolio average, with 36% for Lafayette Place and 34% for Creekwood in 2010. Richmond Place has faired better with 17% vacancy in 2010. Sun has attempted to increase occupancy at these sites through its Sun-owned home program, renting in-place manufactured homes rather than pad sites. Furthermore, Sun is based out of Michigan and has experience in this market.
- Five of the properties reported vacancy rates of 15% to 35% for permanent sites as of the March 2011 rent roll. However, in all but one case, the collateral properties are outperforming the market according to the appraisers' competitive set vacancy estimates. Occupancy at the properties improved during first-quarter 2011.
- Only 37.1% of the loan amount is allocated to properties within primary MSAs. The remaining 62.9% is allocated to properties within secondary and tertiary markets.
- The sponsor is cashing out-approximately \$8.6-million of the \$115-million in loan-proceeds. However, the sponsor has a market capitalization of \$645.4 million as of Jan. 13, 2011.
- The sponsor must refinance \$184,707,796 of debt in 2011 (including the \$115,000,000 being refinanced by JP Morgan) and \$533,402,885 in 2014. These refinancings represent a significant portion of Sun's total long-term debt of \$1,253.9 million as of Sept. 30, 2010. The debt maturing in 2014 represents maturing Fannie Mae and Bank of America portfolios that Sun plans to refinance/remargin.
- The properties are insured by Landmark American Insurance Co., which Standard & Poor's does not rate.
 However, Standard & Poor's grandfathered in Landmark American Insurance Co.'s status as an acceptable insurer so long as it maintains an 'A:XII' rating from A.M. Best and does not increase its participation or priority in the insurance coverage. In the event that the insurance providers changes, future insurers must be rated a minimum of 'A-' by Standard & Poor's. We took this into consideration when evaluating this loan.

4. Rincon Center

Table 43

	Loan Summary	C	Collateral summary	
frust amount	\$109,886,759	% of pool	7.6%	
Loan type	Fixed rate	Originator	JPMorgan Chase Bank N.A.	

Standard & Poor's | RatingsDirect on the Global Credit Portal | May 17, 2011

Presale: J.P. Morgan Chase Commercial Mortgage Securities Trust 2011-C4

Table 43

Loan Profile (c	ont.)		
Interest rate	5.13%	Property type	Office, central business district, class A
Amortization	30 years	No. of properties	One
Maturity date	May 1, 2021	Location	San Francisco
Sponsor	Hudson Pacific Properties	Year built/renovated	1940/1989
Management	An affiliate of the sponsor	Total NRA	541,026 sq. ft.
Borrower SPE Provisions	An SPE with a nonconsolidation opinion and at least one independent director	Physical occupancy as of March 16, 2011	89.1%
		Economic occupancy as of March 16, 2011(i)	88.5%
		Ownership	Fee simple

(i)As calculated by Standard & Poor's. SPE--Special-purpose entity. NRA--Net rental area.

Table 44

Debt Structure					
	Amount (mil. S)	Amount per sq. ft. (\$)	S&P beginning LTV ratio (%)	S&P actual DSCR(i)	S&P DSCR(ii)
A	109.9	203.12	96.4	1.40	1.11
8	N/A	N/A	N/A	N/A	N/A
Total first mortgage	109.9	203.12	96.4	1.40	1.11
Mezzanine	N/A	N/A	N/A	N/A	N/A
Total	109.9	203.12	96.4	1.40	1.11

(i)Calculated based on Standard & Poor's NCF and the actual debt service. (ii)Calculated based on a Standard & Poor's NCF and a stressed constant of 8.25%. LTV--Loan to value. DSCR--Debt service coverage ratio. N/A--Not applicable. NCF--Net cash flow.

Table 45

Lock box	Hard, in place.
Ongoing reserves	Monthly collections are made for real estate taxes (\$152,668 per month compared to estimated taxes of \$179,490 per month) and insurance (\$74,197 per month).
Upfront reserves	There are upfront reserves for real estate taxes (\$610,674; equal to approximately four months of real estate taxes) and insurance (\$121,664; equal to approximately two months of ongoing insurance payments). An additional \$1,409,139 collection is made for TI/LC reserves (\$2.60 per sq. ft.).
Other reserves	The lender will require rollover reserves of \$19.25 per sq. ft. and \$18.00 per sq. ft. should AT&T and Chartis give notice of

Property And Loan Highlights

- The property is a mixed-use development that features 541,026 sq. ft. of office and retail space. A residential portion of the development, which is not part of the collateral, features 320 luxury apartment units and is known as Rincon Towers. The property is situated in San Francisco's Financial District, along the waterfront.
- The collateral consists of the office and retail portions of both buildings and excludes the residential component. The former post office building, which was originally constructed in 1940 and expanded in 1989, is known as Rincon One. Developed in 1989, Rincon Two consists of the six-story office and retail portion of Rincon Towers. Rincon One is an historic building that is now listed on the National Register of Historic Places.
- The property's office component comprises approximately 454,724 sq. ft. and is approximately 94% leased to 10

www.standardandpoors.com/ratingsdirect

tenants, including three investment-grade tenants comprising 66% of total NRA. Additionally, the property offers approximately 86,302 sq. ft. of retail and food court space that is approximately 62.7% leased to 23 tenants.

- The bankruptcy-remote SPE borrower's sponsor is Hudson Pacific Properties Inc. (Hudson Pacific), a full-service, vertically integrated real estate company focused on owning, operating, and acquiring high-quality office properties and state-of-the-art media and entertainment properties in select growth markets primarily in Northern and Southern California. Hudson Pacific's current portfolio includes 12 office properties aggregating approximately 3.4 million sq. ft. in San Francisco, Beverly Hills, Calif., Los Angeles, Orange County, Calif., and San Diego, Calif. Additionally, Hudson Pacific owns two media and entertainment developments totaling 900,000 sq. ft. in Hollywood, Calif. Hudson Properties completed an initial public offering (IPO) in June 2010 and trades on the New York Stock Exchange under the HHP ticker symbol.
- The loan funds the purchase of the property for a reported acquisition price of \$185,000,000. The borrower contributed equity of \$75,500,000 to complete the acquisition.
- · An affiliate of the sponsor manages the property.

Tenant Summary

Table 46

Tenants	S&P rating/outlook	Sq. ft.	Property NRA {%}	Base rent per sq. ft. (\$}	Base rent (% of GPR)	Lease expiration
Chartis(i)	A-/Stable	166,757	30.8	41.36	38.4	July 2017
AT&T	A-/Stable	155,964	28.8	36.63	24.1	August 2013
State of California(ii)	A-/Negative	35,452(iii)	6.6	45.27	9.0	July 2012
Intrax Cultural Exchange	NR	23,683	. 4.4	30.00	4.0	May 2023
Luce Forward Hamilton & Scripps LLC	NR	22,000	4.1	11.01 .	1.4	May 2017

LipCredit ration of parent company. [ii)California's general obligation rating. (iii) Includes 571 sq. ft. of storage area also leased by the State of California. NRA--Net rentable area. GPR--Gross potential rent. NR--Net rated.

Table 47

Lease Rollover Schedule				
Year	No. of leases	NRA (sq. ft.)	% of sq. ft.	% of total base rent
2011	3	4,224	0.8	0.6
2012	13	50,580	9.4	9.3
2013		162,133	30.0	29.0
2014	5	16,644	3.1	3.4
2015	6	9,909	1.8	2.0
2016	5	13,651	2.5	2.0
2017	10	195,948	36.2	34.6
2018	2	4,405	0.8	0.7
2019	1 '	1,027	0.2	0.2
2020	0	0	0.0	0.0
2021	0	0	0.0	0.0
2022 and beyond	1	23,683	· 4.4	3.4
Vacant	N/A	58,438	10.8	N/A

Standard & Poor's | RatingsDirect on the Global Credit Portal | May 17, 2011

Presale: J.P. Morgan Chase Commercial Mortgage Securities Trust 2011-C4

Table 47

Lease Rollover Schedule(i) (cont.)

(i)As calculated by Standard & Poor's. Tenants that have expired leases, month-to-month leases, are in litigation, are bankrupt, etc. are generally assumed to be vacant. NRA-Net rentable area. N/A--Not applicable.

Market And Competitor Statistics

Table 48

Building class	Inventory (sq. ft.)	Overall vacancy (%)	Gross asking rent per sq. ft. (\$)	YTD absorption (sq. ft.)	New construction (sq. ft.)
A	19,502,951	12.0	39.63	68,775	0
в	5,449,238	24.0	24.20	(7,758)	0
Blended A and B	24,952,189	15.0	36.82	61,017	0

YTD-Year to date.

Table 49

Property name	Class	NRA (sq. ft.)	Year built	Stories	% leased	Lease date	Size (sq. ft.)	Effective rent per sq. ft. (\$)	Term (years)
303 Second Street	A	731,962	1988	10	95.4	May 2011	17,522	33.00	3
Foundry Square II	A	473,700	2002	9	100.0	March 2011	25,897	30.00	3
Hills Plaza	Α	392,545	1925, 1989	7	91.1	March 2011	63,817	44.00	5
303 Second Street	A	731,962	1988	10	95.4	February 2011	36,620	32.50	10.5
303 Second Street	A	731,962	1988	10	95.4	September 2010	30,000	32.00	5
Howard Hawthorne Center	В	88,423	1929	5	82.3	September 2010	22,514	34.00	3

NRA-Net rentable area.

Historical Cash Flow And Standard & Poor's Cash Flow Table 50

Coch	Flows
- WOOII	I LUVVO

e parte estas de la mente de la construir de la			an an anns anns an tha	fill of a start parties.	 • • • • • • • • • • • • • • • • • • •	an ta ba anti-
	2008	2009	2010	Appraisal	Issuer	S&P
Effective gross income (S)	18,559,923	20,123,327	20,204,040	21,746,418	21,152,122	20,602,365
Total operating expenses (\$)	9,165,164	9,225,070	9,115,101	10,063,579	9,783,071	10,011,318
Total capital items (\$)	25,417	5,705	0	1,252,255	898,820	1,077,486
Other adjustments(i)	0	. 0	0	0	0	524,161
Net cash flow (\$)	9,369,342	10,892,552	11,088,939	10,430,584	10,470,231	10,037,722

(i)Standard & Poor's gave credit for the credit tenant rent steps and normalized them over the 10-year loan term.

The following points summarize Standard & Poor's analytic assumptions for this loan:

• The underwritten revenues were based on gross rent of \$38.67 per sq. ft., which was based on the appraiser's estimated market rent, the subject's in-place and executed leases, and the budgeted expense reimbursements of

www.standardandpoors.com/ratingsdirect

\$3.81 per sq. ft.

- The in-place base rent for office tenants was marked-to-market based on the appraiser's estimated market rent assumption of \$34.00 per sq. ft.
- A 13.0% vacancy rate was assumed since the building is currently outperforming the market and is expected to do so going forward.
- The expense reimbursements were based on the property's historical performance.
- The parking income was based on the property's historical performance.
- The "other income" was calculated based on the property's historical performance and includes service, atrium, and seating income, as well as percentage rent.
- The operating expenses were based on the property's historical performance.
- A management fee of 4.0% of EGI was assumed.
- The replacement reserves were assumed to be \$0.35 per sq. ft.
- The TI expenses for the office tenants were assumed to be \$18.50 per sq. ft. for new leases and \$9.25 per sq. ft. for renewal leases.
- The TI expenses for the retail tenants were assumed to be \$10.25 per sq. ft. for new leases and \$5.00 per sq. ft. for renewal leases.
- The LC expenses were calculated using rates of 4.0% and 2.0% for new and renewal tenants, respectively.
- The TI/LC assumptions were based on the in-place weighted average lease terms of 10.0 years for the office tenants and 7.5 years for the retail tenants with LC expenses capped at 10.0 years. With respect to lease terms, we may adjust our assumptions in certain situations, including instances where a tenant has an early termination option or the lease term that the borrower indicated for a particular tenant is unrealistically long and does not reflect a typical market lease term. In the latter case, the rent roll that the borrower submits may inadvertently include the original lease terms plus extensions and overstate current lease terms.
- A 65% renewal probability was assumed for all tenants.
- Based on these assumptions, Standard & Poor's NCF variance for this property was negative 4.1%.
- Standard & Poor's applied an 8.75% capitalization rate to the unadjusted NCF, and added \$5.2 million to the property's value for credit tenant rent steps, resulting in a Standard & Poor's value of \$114.0 million (\$211 per sq. ft.).
- The quality score for this asset is 2.50, an above-average score.
- This loan exhibits the following strengths:
- The property is well-located in San Francisco's South Financial District. Additionally, the property is situated two
- blocks from the Bay Bridge, the Embarcadero station (BART and MUNI lines), and the Ferry Building. Additionally, the property is within three blocks of the Transbay Transit Terminal, which is about to undergo a multi-billion dollar redevelopment and is anticipated to be San Francisco's primary transportation hub upon completion.
- The property benefits from a strong tenant base, with approximately 56.8% of the property's NRA leased by investment-grade rated companies, including two of the largest tenants, which lease 50.3% of the NRA.
- The loan benefits from a hard, in-place lockbox. However, according to the terms of the cash management agreement, there is a cash flow sweep but it is only triggered upon a DSCR that is below 1.15x, which we consider to be less robust.
- The property benefits from experienced sponsorship and experienced management.

Standard & Poor's | RatingsDirect on the Global Credit Portal | May 17, 2011

This loan exhibits the following concerns and mitigating factors:

- The property's lease rollover schedule is uneven, with a significant amount of space rolling in 2013 (30.0% of NRA) and 2017 (36.2%). However, the loan is structured with rollover reserves for AT&T and Chartis should either tenant elect not to renew its lease. In addition, the tenants have leased space at the property for several years.
- The property's in-place average rent is considered above market. On a weighted average, the in-place base rent per sq. ft. of \$38.31 paid by office tenants is considered above market based on the appraiser's concluded market rent of \$34.00 per sq. ft. Standard & Poor's considered the above market rents in its analysis.
- The property was originally constructed in 1940 and is of an older vintage. However, the property was extensively renovated and expanded between 1985 and 1989 and has achieved Energy Star certification. Additionally, Rincon One is listed on the National Register of Historic Places due to the historical significance of the post office branch.
- The properties are insured by Affiliated FM Insurance Co., which has been pre-approved as an insurer so long as it maintains a rating equal to 'A-' or better from Standard & Poor's. In the event that the insurance provider changes, future insurers must be rated a minimum of 'A-' by Standard & Poor's. We took this into consideration when evaluating this loan.

5. Pacific Commons

Table 51

	Loan summary	Collateral summary		
Trust amount	S93,694,621	% of pool .	6.5%	
Loan type	Fixed rate	Originator	J.P. Morgan Chase Bank N.A.	
Interest rate	5.13%	Property type	Anchored retail	
Amortization	30 years	Location	Fremont, Calif.	
Maturity date	March 1, 2016	Year built/renovated	2004-2007	
Sponsors	TPG Fund VI	Total NRA	865,495 sq. ft.	
Management	Catellus Development Corp., an affiliate of the sponsor	Collateral NRA	865,495 sq. ft.	
Borrower SPE provisions	An SPE with a nonconsolidation opinion and at least one independent director	Physical occupancy as of Feb. 23, 2011	97.8%	
		Economic occupancy as of Feb.23,	93.8%	
		2011(i)		

(i)As calculated by Standard & Poor's. SPE--Special-purpose entity. NRA--Net rental area. N/A--Not applicable.

Table 52

	Amount (mil. S)	Amount per sq. ft. (\$)	S&P beginning LTV ratio (%)	S&P actual DSCR(i)	S&P DSCR(ii)
Α	93.7	108.79	99.5	1.34	1.07
B	N/A	N/A	N/A	N/A	N/A
Total first mortgage	93.7	108.79	99,5	1.34	. 1.07
Preferred equity	18.8	21.77	119.5	1.03	0.86
Total	112.5	130.56	119.5	1.03	0.86

www.standardandpoors.com/ratingsdirect

Presale: J.P. Morgan Chase Commercial Mortgage Securities Trust 2011-C4

Table 52

Debt Structure (cont.)	
(i)Calculated based on Standard & Poor's NCF and the actual debt service for the A note and the initial three-year rate of 7% for the preferred equity (ii)Calculated based	ina

on a Standard & Poor's NCF and a stressed constant of 8.25% for the A note and the year-four rate of 10% for the preferred equity. LTV-Loan to value. DSCR-Debt service coverage. N/A--Not applicable.

Table 53

Structural	Features
Lock box	Haid, in place.
Ongoing reserves	Monthly collections for real estate taxes (equal to nearly 1/12 of the annual tax bill), replacement reserves (\$10,323 per month, or \$0.14 per sq. ft. per year, capped at \$123,873), and Ti/LC reserves (\$41,435 per month, or \$0.57 per sq. ft. per year, capped at \$497,200).
Upfront reserves	There are upfront reserves for real estate taxes (\$558,134, which equals nearly 1/6 of the annual tax bill) and one month of collections for the replacement and TI/LC reserves. Reserves of \$134,200 were collected for required repairs. Additionally, there is a rent reserve totaling \$1,815,645, which includes a rent reserve of \$862,875 for Babies "R" Us/Toys "R" Us, a TI reserve of \$677,380 for Nordstrom, a TI reserve of \$114,329 for Any Mountain, a TI reserve of \$63,742 for Varitka, a rent reserve of \$62,278 for Nordstrom, and a TI reserve of \$35,041 for Pasha.

TI/LCs-Tenant improvements and leasing commissions.

Property And Loan Highlights

- The property is an 845,495-sq.-ft. anchored retail center in Fremont, Calif., of which 485,566 sq. ft. is subject to a ground lease. The property was constructed between 2004 and 2007, and comprises 19 single-story buildings, of which five are freestanding ground lease spaces. The property encompasses 68.81 total acres, which includes 29.29 acres of ground lease space that the owner has leased to tenants such as Costco, Lowe's, and Kohl's.
- The property is situated 15 miles north of San Jose, Calif., in the Fremont, Calif./Hayward, Calif./Union City, Calif., submarket of the Oakland, Calif., MSA. It is in close proximity to I-880, which has in excess of 200,000 commuters daily.
- Ground leases account for 56.1% of the total property NRA. The three largest ground lease spaces are Lowe's (162,730 sq. ft.), Costco (156,728 sq. ft.), and Kohl's (97,940 sq. ft.). The fourth-largest ground lease space, PC Retail Properties (51,657 sq. ft.) is subject to the ground tenant's purchase option, which the lenders anticipate the tenant will exercise in 2014.
- The property has 11 anchor and major tenants, accounting for 32.0% of the total property NRA, with 28 in-line tenants making up the remaining 11.9% of the property. The three largest anchor tenants are Toys "R" Us/Babies
 "R" Us (47,807 sq. ft., 5.5% of NRA), Ashley Furniture (45,523 sq. ft., 5.3%), and Jo-Ann Stores (35,095 sq. ft., 4.1%).
- In connection with TPG Fund VI's acquisition of the property, the seller, ProLogis, made a \$18.8 million preferred equity investment in the property. The terms of the investment dictate a return of 7.0% until the third anniversary of the acquisition, 8.0% until the fourth anniversary, and 10.0% until the fifth anniversary. After the fifth anniversary of the acquisition, the preferred equity investor's return will accrue at the 15.0% default rate until its investment is redeemed in full.
- The loan sponsor is TPG Fund VI, an \$18.9 billion global buyout fund that was launched in 2008 and has \$5.2 billion of equity placed to date. The fund is managed by TPG (formerly known as Texas Pacific Group), a major private equity firm founded in 1992. TPG has approximately \$47.0 billion of assets under management. TPG has extensive commercial real estate investment experience, having engaged in past transactions with companies such as Harrah's Entertainment, ST Residential, Neiman Marcus, Debenhams, and PETCO, as well as making other investments across a range of industries. TPG Fund investors include New York State Common Retirement Fund,

Standard & Poor's | RatingsDirect on the Global Credit Portal | May 17, 2011

California Public Employees' Retirement System, Pennsylvania State Employees' Retirement System, and China's State Administration of Foreign Exchange.

Tenant Summary

Table 54

Tenant	S&P rating	Occupied sq. ft.	% of collateral NRA	Base rent per sq. ft. (S)	Lease expiration
Lowe's	A	162,730	18.80	5.16	November 2029
Costco	A+	156,728	18.11	4.38	January 2029
Kohl's	888+	97,940	11.32	5.81	January 2025
PC Retail Properties	NR	51,657	5.97	7.86	January 2062
Market Broiler Fremont	NR	6,738	0.78	18.55	June 2012
Applebee's	В	6,613	0.76	18.90	March 2027
in-N-Out Burger	NR	3,160	0.37	48.06	September 2024

(i)Ground lease tenants are not required to report sales figures. NRA--Net rentable area. N/A--Not applicable. NR--Not rated.

Table 55

Tenant	S&P rating	Occupied sq. ft.	% of collateral NRA	Base rent per sq. ft. (S)	Lease expiration	2010 sales per sq. ft. (S)
Toys "R" Us/Babies "R" Us	8	47,807	5.52	19.00	June 2021	N/A
Ashley Furniture	NR	45,523	5.26	11.22	September 2012	35
Jo-Ann Stores	8	35,095	4.05	18.45	April 2017	
Nordstrom Rack	A-	33,869	3.91	17.00	March 2021	N/A
DSW	NR	24,601	2.84	18.43	January 2015	151
Staples	BBB	20,411	2.36	22.50	December 2016	N/A
Bassett Furniture Direct	NR	17,205	1.99	16.72	January 2015	226
Old Navy	BB+	16,800	1.94	18.00	January 2015	308
Claim Jumper	NR	13,254	1.53	24.45	April 2026	476
Any Mountain	NR	12,167	1.41	12.75	October 2020	N/A
Party America	NR	10,120	1.17	24.20	October 2014	139

NRA-Net rentable area. N/A-Not applicable. NR-Not rated.

Table 56

Lease Rollover Schedule(i)				
Year	No. of leases	NRA (sq. fL)	% of sq. ft.	% of total base rent
2011	1	2046	0.24	0.77
2012	5	63,213	7.30	8.51
2013	1	2,500	0.29	0.77
2014	6	26,600	3.07	7.49
2015	12	81,140	9.37	16.35

www.standardandpoors.com/ratingsdirect

.et.y

Table 56

Lease Rollover Schedule(i) (cont.)			
2016	4	34,537	3.99	8.34
2017	3	39,141	4.52	7.10
2018	3	8,284	0.96	2.98
2019	0	0	0.00	0.00
2020	2 ·	15,383	1.78	2.37
2021	2	81,676	9.44	12.67
2022 and beyond	7	492,082	56.86	26.48
Vacant	N/A	18,893	2.18	N/A

(i)As calculated by Standard & Poor's. Tenants that have expired leases, month-to-month leases, are dark, are in litigation, are bankrupt, etc. are generally assumed to be vacant. NRA--Net rentable area. N/A--Not applicable.

Competitor Statistics

Table 57

Property name	Owner	Year built/renovated	NRA (sq. ft.)	Distance from property (miles)	Occupancy (%)	Sales per sq. ft. (\$)	Anchors
Gateway 101 Shopping Center	HD Development of Maryland Inc.	1997	303,947	17.1	. 100.0	N/A	Home Depot, Office Depot, and Sports Authority
Creekside Landing	Regency Centers Corp.	2012 (est.)	468,104	5.6	N/A	N/A	N/A(i)
Sunnyvale Town Center	RREEF America LLC	1972	183,683	15.8	100.0	N/A	Target and Macy's
McGarthy-Ranch-	Sebrate Development Cos.			7-3		N/A	Wal-Mart, Best Buy, and Ross Dress for Less
Union Landing	Century Theatres Inc.	1993	802;212	9.8	98:9	N/A	Wal-Mart, Lowe's, Office Max, and Lucky Stores

-filUnder construction. Source: CoStar Realty Information Inc. N.A.-Not-available.---

Historical Cash Flow And Standard & Poor's Cash Flow

Table 58

C

Cash Hoves		en de la desta		n na star star star star star star star sta		
	2008	2009	2010	Appraiser	lssuer	S&P
Effective gross income (S)	15,106,865	13,706,357	12,694,688	14,175,399	15,144,983	14,914,650
Total operating expenses (\$)	5,578,045	6,034,660	5,033,438	4,739,687	5,967,583	6,194,085
Total capital items (\$)	0	0	0	0	548,696	482,081
Net cash flow (\$)	9,528,820	7,671,697	7,661,250	9,435,712	8,628,704	8,238,484

The following points summarize Standard & Poor's analytic assumptions for this loan:

• The underwritten revenues were based on a base rent of \$13.24 per sq. ft., which was based on the appraisers estimated market rent, the subject's in-place rent, and the executed leases.

Standard & Poor's | RatingsDirect on the Global Credit Portal | May 17, 2011

 space previously vacand dy balchup, trenants. Consequently, we anticipate expense reinbursements will be igher than they have been historically. The operating speciess were lead on the property budger and historical performance. The real estate taxes were based on the property budger and reflect potential adjustments in the property's tax assessment following its remanancements end. The operating speciess were estimated at \$0.20 per sq. ft. of the fee owned collateral gross leasable area. Ground lease parteds were excluded from this calculation. The replacement reserves were estimated at \$0.20 per sq. ft. for new leases and \$5.00 per sq. ft. for renewal lease. Terpensis for antion space were assumed to be \$13.00 per sq. ft. for new leases and \$6.50 per sq. ft. for renewal lease. The LC expenses for in-line space were assumed to be \$13.00 per sq. ft. for new leases and \$5.00 per sq. ft. for renewal lease. The LC expenses were estimated at a sh for new leases and \$5.00 per sq. ft. for renewal lease. The LC expenses for in-line space were assumed to be \$13.00 per sq. ft. for new leases and \$5.00 per sq. ft. for renewal lease. The LC expenses were estimated at an adhy terminon option or he lease term in that the borrower indicated of a particular meant in uter space where a terant has an adh terminon option of the sea term in the sea term. Such a decision of the approxers busines and to an advice so the sea terminal sea. A renewal lowing instances where a terant has an adh terminon option of he asse term in that the borrower indicated of the approxers where a terant has an adh terminon option of the sea term in the sea term. A renewal lowing iterations where a terant has an adh terminon spinon the sea term in the sea term. A renewal lowing iterations where a terant has an adh terminon option of the sea term of \$2.4, 2.5, 2.5, 4.2, 4.2, 4.2, 4.2, 4.2, 4.2, 4.2, 4



EXHIBIT W

From:	Duka, Barbara	EA
Sent:	Monday, March 21, 2011 11:59 AM	
To:	Ramkhelawan, Gregory; Hu, Haixin	
Cci	Digney, James; Pollem, Kurt; *MQR; Hansen, Lisa	
Subject:	RE: Request for Model Owner Approval on model #25	3

Haixin, New Issuance would use the actual (if higher) but look at both if the actual constant is lower than the Table 6.

From: Ramkhelawan, Gregory
Sent: Monday, March 21, 2011 10:22 AM
To: Duka, Barbara; Hu, Haixin
Cc: Digney, James; Pollem, Kurt; *MQR; Hansen, Lisa
Subject: RE: Request for Model Owner Approval on model # 253

Good Morning Haixin,

Hope all's well.

As a point of clarification related to the below, CMBS Surveillance generally employs the higher of the pre-defined stress constants, and the actual in-place constants.

Thanks,


Greg

From: Duka, Barbara
Sent: Sunday, March 20, 2011 1:58 PM
To: Hu, Haixin
Cc: Digney, James; Ramkhelawan, Gregory; Pollem, Kurt; *MQR; Hansen, Lisa
Subject: RE: Request for Model Owner Approval on model # 253

Haixin

I reviewed your report and have some minor comments:

1. On page 2, Summary of key model assumptions, I would like to incorporate that surviellience typically reviews loans in their analysis, which are typically limited to the Top 10 (for performing loans). In evaluating these loans, they incorporate the property evaluation criteria. The concepts I am trying to get is that we may look at a subset of performing loans and that is up to a max of the top 10 (typically). Another subtle point is I would like to take out manually derives.....we adjust the reported cash flows and derive value by generally applying the property evaluation criteria.



CONFIDENTIAL - FOIA TREATMENT REQUESTED

2. Page 5, 3.1, 4th bullet – S&P cap rates.....these cap rates should be those the analyst believes is appropriate and in accordance with our property evaluation criteria

Right below that, I would like to add that New Issuance GENERALLY (evaluates 60-65% of the pool).....Also, I would prefer not to describe the calculations of ratios as manual.....they are calculated in excel for the subset of loans we evaluate and extrapolated against the ones we do not. For the Surviellience paragraph here, same comments as #1 above

3. Loan constants: In New Issue, given our larger sample set and the analysis (which considers building in forecasts at the property level and extrapolating against the remainder of the pool) -- we consider both the constants in Table 6 and the actual constants (adjusted for interest only loans to reflect the amortizing constant). For Surviellience, given the smaller performing loan sample size and the analysis (which does not incorporate forecasts on the loans not evaluated -- typically outside the Top 10 loans), we feel that using the higher Table 6 constants is appropriate (as it includes an additional level of cash flow stress).

Also, in evaluating your recommendations, I would actually like to highlight that in the last point that you make: the stochastic model which we are developing is meant to incorporate forward looking cash flow forecasts. Also, for New Issuance we do incorporate forward looking assumptions at the property level and extrapolate them against the balance of the pool we did not evaluate. For Surviellience, we limit the analysis (typically) to the Top 10 and the nonperforming or subperforming loans. We then add an additional layer of stress by using the constants in Table 6 (which is typically higher than the actual constant).

Please let me know what else you need from me.

From: Hu, Haixin Sent: Friday, January 28, 2011 11:57 AM To: Duka, Barbara Cc: Digney, James; Ramkhelawan, Gregory; Pollem, Kurt; *MQR; Hansen, Lisa Subject: Request for Model Owner Approval on model # 253

Dear Barbara,

We were informed that you recently took Eric Thompson's role as the model owner of the CMBS Framework Model. The original report was sent to Eric on Nov 8th, 2010. James Digney and his team have been working with me on the revision of the report. Please find attached the latest draft copy of the MQR report on the CMBS Framework Model, which is MQR model #253.

<< File: #253_CMBS_Framework_Model_Report_20110119_marked.pdf >>

CONFIDENTIAL - FOIA TREATMENT REQUESTED

Please reply with corrections and comments, if any. We will amend the report to correct any factual errors, and your response to our report will be included verbatim in the final report. Before the report can be issued, it must contain an email from you, the Model Owner, that there are no factual inaccuracies in the report, and that you are comfortable with the assumptions that

- 'AAA' incremental stresses to NCF are appropriate to represent the most stressed economic condition;
- Loan constants used to derive debt service are appropriate to estimate the debt service amount;
- Capitalization rates used to determine S&P and 'AAA' values are appropriate;

Also, as the Model Owner, on the basis of the attached draft report, do you Approve the model, meaning, in the language of Appendix A of the Model Use policy,

" I approve the addition of the aforementioned model to Ratings Services Approved Model Library, consistent of the requirements, as applicable, of the <u>Model Use Policy</u> and the <u>Model</u> <u>Quality Review Policy</u> and related Guidelines and the <u>Model Development</u> and <u>Criteria</u> <u>Process Guidelines</u>.

The **Model Owner** Approval denotes that the model documentation is complete and available, Model Quality Review has been performed or an exemption has been granted, external-use model documentation and criteria article (as applicable) have been posted to sandp.com and that the model and its documentation are available in the Model Repository and have been shared with the appropriate members of the analytical staff. The Model Owner approval also indicates that the model is suitable for its intended analytical use (typically defined by the type of product rated, and occasionally, by the type of analysis performed) as outlined in the model's documentation (which may be based on input the Model Owner obtained from the Analytical Managers or the Model Governance Group). "

After the Model Owner and Criteria Officer have approved the final version of this report, MQR will request ink signatures on a hard copy of Appendix Λ for the Official Business Record of these approvals, as required by the Model Use policy.

Please note that we have a different process for factual errors than for your disagreement with our analysis. If you find factual errors in our draft report, we will correct the report. However, if you disagree with our analysis, we will not change the analysis in the, report, but rather we will insert your rebuttal verbatim into the Model Owner Approval section of the report.

Best regards, Haixin

From: Hu, Haixin Sent: Wednesday, January 19, 2011 3:28 PM To: Digney, James Cc: Ramkhelawan, Gregory; Henschke, David; Pollem, Kurt; Duka, Barbara; *MQR; Hansen,

CONFIDENTIAL - FOIA TREATMENT REQUESTED

· ·

s. Ba

EXHIBIT X



MODEL QUALITY REVIEW GROUP

MEMORANDUM


To:	Adelson, Mark
From:	MQR
Re:	MQR Review of CMBS Framework Model Application in GSMS 2001-GC4
Date:	August 15, 2011

Brief Summary

The Model Quality Review (MQR) Group was tasked to compare the GSMS 2011-GC4 Model SH +IL Prop Types 20110705 FINAL.xls ("GSMS model") provided by the business with the AAA Framework Model Template.xls saved in MDTS ("MDTS model"). The GSMS deal data used in the tests conducted by the MQR include Principal Balance, Balloon Balance, Property Type, S&P NCF, S&P Capitalization Rates, Loan Maturity, Actual Loan Interest Rate and Interest Rate Cap by Property Type.

Based on the tests performed by the MQR, we reached the following conclusions:

- The results produced by the GSMS model are different from those estimated by the MDTS model. The AAA CE estimated in the GSMS model is 11.5% as opposed to 16.5% estimated in the MDTS model. As discussed below, the 16.5% AAA CE estimated in the MDTS model is based on preset Incremental Stress Factor of 2004. 2011 Incremental Stress was not available in the MDTS model. If the 2011 Incremental Stress estimated in the GSMS model is adopted, the MDTS model would produce an AAA CE of 17.1%. This is the benchmark MQR used in the following tests.
- 2. The main driver of the discrepancy is the manually entered AAA Value, AAA NCF, and AAA DSC. MQR's test results show that, all else constant, the estimated AAA CE drops to 12.6% with manually entered AAA Value, AAA NCF, and AAA DSC.
- 3. Using the maximum of actual loan constant and the criteria prescribed loan constant makes almost no difference in terms of the final estimated



, se

CONFIDENTIAL - FOIA TREATMENT REQUESTED

MQR Group Memo: MQR Review of CMBS Framework Model Application in GSMS 2001-GC4

AAA CE for the GSMS deal. However, taking the weighted average of maximum loan constant and actual loan constant does cause a noticeable marginal drop of 2.3% on the estimated AAA CE.

- 4. Interest rate calculation method also has a noticeable marginal effect on the estimated AAA CE.
- 5. Adding the Additional Debt to the LTV calculation does not have much impact the final estimated AAA CE.

Table 1 shows the results in the GSMS model:

Table 1: GSMS Results Term Term Maturity Maturity Total Default AAA Default Loss Default Loss Balance CE					
					**:070

Table 2 shows the results in the MDTS model used as the benchmark in the following tests:

Table 2: MDTS Benchmark					
Term	Term Loss	Maturity Default	Maturity Loss	Total Default Balance	AAA CE
50.1%	-16.3%	5.0%	-0.8%	55.1%	17.1%

Discrepancy Analysis

Assumption 1: 'AAA' Incremental Stresses to NCF

The version reviewed by MQR has the Incremental Stress Factors calibrated for the period from 1995 to 2009 as shown in Table 5 of the MQR report. MQR report documented that Incremental Stress is derived from the national average effective rents reported by Torto Wheaton Research.

The GSMS deal was rated in 2011, and thereby uses a set of incremental stresses not available in the MDTS model. We noticed that the incremental stresses used in GSMS are separately calculated within the GSMS model in Sheets 'Calcs' and 'Stats and Charts'. First, the GSMS model calculates the percentage decline of NCF for loans that are reviewed individually ONLY:

$$AAA.NCF.Decline = \frac{NCF^{S\&P} - FullAAATermNCF}{NCF^{S\&P}}$$
(1)

Then the GSMS model calculates the weighted average of AAA NCF Decline by property type. It is further adjusted by excluding some loans based on the analyst's judgment. The resulting property level weighted average AAA NCF Decline is used as 2011 Incremental Stress Factor.

2

August 15, 2011

CONFIDENTIAL - FOIA TREATMENT REQUESTED

MQR Group Memo: MQR Review of CMBS Framework Model Application in GSMS 2001-GC4

Notice that the GSMS model uses only the 'Full AAA Term NCF' determined. outside the model, i.e., reviewed individually, to estimate the Incremental Stress Factor. For those not reviewed individually, their 'Full AAA Term NCF' is calculated as described in the MQR report (#253).

MQR applied both the preset Incremental Stresses of 2004 and the estimated Incremental Stresses utilized in the GSMS deal to the GSMS data, and the results are shown below:

T	able 3: F	Preset Incr	emental St	tresses of 2004	<u>t</u>
Term	Term	Maturity	Maturity	Total Default	AAA
Default	Loss	Default	Loss	Balance	CE
49.49%	-15.26%	9.54%	-0.78%	59.03%	16.5%

Table 4: Estimated I	ncremental Stresses	Utilized in GSMS Deal
(n) (n)	N	

Term	Term	Maturity	Maturity	Total Default	AAA
Default	Loss	Default	Loss	Balance	CE
50.1%	-16.3%	5.0%	-0.8%	55.1%	17.1%

Since the MDTS model does not contain the 2011 AAA Incremental Stress Factor, the MQR decided to adopt those estimated in the GSMS model in the following tests, and uses Table 4 as the benchmark for comparison purposes.

Assumption 2: Loan Constants

The MDTS model uses Loan Constants specified in Table 6. During our review process, the MQR was informed that the Loan Constant used to calculate AAA Debt Service is typically the higher of the actual loan constant and that specified in Table 6.

The GSMS model, however, takes a third approach which is a weighted average of the two methods discussed above. Let $Loan.Constant^{Criteria}$ be the loan constants specified in the criteria, and $Loan.Constant^{Max}$ be the higher of the actual loan constant and that specified in Table 6. The loan constant used in GSMS deal is calculated as:

 $Loan.Constant^{GSMS} = \alpha \times Loan.Constant^{Max} + (1 - \alpha) \times Loan.Constant^{Criteria}$ (2)

where α is called "S&P Constant Blend" and set at 50% in the GSMS model.

MQR applied the three approaches to the GSMS data. It appears that the 'criteria' approach and the 'maximum' approach generate almost identical AAA CE results. It is not surprising given that only one loan in the GSMS deal is affected by these two different approaches. The 'weighted-average' approach, on the other hand, produces a much lower AAA CE as shown in Table 7.

3

August 15, 2011

CONFIDENTIAL - FOIA TREATMENT REQUESTED



EXHIBIT Y

GOVERNMENT EXHIBIT <u>136</u> D-03302

From:Barnes, SusanSent:Friday, November 18, 2011 3:34 PMTo:Jacob, David; Adelson, Mark; Vignola, David; Griep, CliffCc:Bukspan, Neri; Moskowitz, Dina; Leibowitz, DavidSubject:TPER on CMBS GS Mtg Sec Trust 2011-GC4Attachments:TPER CMBS GS 111611.DOC

Sensitivity: Confidential

Dear Colleagues,

As required under the Targeted Post Event Review Procedures section 4.9, I am sending you the attached Targeted Post Event Review performed on the above referenced transaction. As this report involves a sensitive matter, please do not disseminate this report further without speaking to either Neri or me.

Also as you may recall, the SEC requested a copy of this report in connection with the upcoming exam. The report was submitted today with an indication

that the practice areas have not yet had an opportunity to review or respond.

Kindly note in the Recommendations section of the report there are recommendations to the Analytic Practice, the Criteria organization, Model Quality Review team, Quality, and Compliance. To close out this review, responses need to be provided by those functions. In that regard, I will be conducting individual meetings with each team to share the relevant <u>recommendations portion</u> of the report, discuss the recommendations, and obtain their responses.

If you have any questions feel free to contact me.

Regards, Susan

CONFIDENTIAL - FOIA TREATMENT REQUESTED

. 0

Nov 16, 2011

Confidential Targeted Post Event Review Structured Finance Americas GS Mortgage Securities Trust 2011-GC4

Scope

1. This targeted post event review ("TPER") was performed by Susan Barnes, Senior Quality Officer, Americas Structured Finance. It arises out of an investor inquiry received by David Jacob regarding the preliminary ratings assigned on July 12, 2011 to GS Mortgage Securities Trust 2011-GC4 (the "GS transaction"). The initial purpose of this TPER was to assess whether criteria were appropriately applied in the rating of the GS transaction. The review ultimately expanded to assess the application of criteria to conduit/fusion transactions rated in 2011 and surveillance practice for conduit/fusion transactions. Lastly, the review includes recommendations for changes to the conduit/fusion criteria.

2. The review process included discussions with analysts and other S&P personnel, and a review of documents referenced herein.

Summary of Conclusions

3. The conduit/fusion criteria published in June 2009 and updated in November 2010 is unclear regarding the use of loan constants in the analysis for new issue and surveillance.

4. Although differing views have been expressed:

(i) The Quality organization ("Quality") believes it is reasonable to conclude that the analytical practice received a criteria interpretation from the Criteria organization in January 2011 regarding the use of constants in conduit/fusion transactions and therefore, the Criteria Process Guidelines did not apply (the Criteria Process Guidelines specifically state that criteria interpretations are not governed by the Criteria Process Guidelines); and

(ii) Based on Quality's assessment of the application of the conduit/fusion criteria generally (other than the use of constants) in rating of the 2011 new issuances, we have determined that the analytical practice did not in all cases

1

CONFIDENTIAL - FOIA TREATMENT REQUESTED

Observations Regarding External Communication

24. Since January 2011, the analytical practice has published tables in its presale reports that list the Debt Service Coverage Ratio ("DSCR") range based on the constants in Table 1 and the range based on the actual constants for the loans. The blended constants used in the analysis, however, were not specified. The tables are titled "Standard and Poor's DSCR Range Based on a Weighted Average Stressed Constant of xx%," and "Standard and Poor's DSCR Range Based On An Actual Debt Constant of xx%." These are tables 17 and 18 respectively in the presale report published on July 12, 2011 for the GS transaction.

25. The pre-sale reports published in 2011 have also stated in the "Conduit/fusion methodology" section that: "In determining a loan's DSCR, Standard & Poor's will consider both the loan's actual debt constant and a stressed constant based on property type as further detailed in our conduit/fusion criteria."

26. Upon an inquiry regarding the inclusion of the stressed and actual constants (and the resulting DSCR range) in the presale reports, Duka stated in a July 25, 2011 meeting that she decided not to publish the blended constants used in the analysis (and the resulting DSCR range) because the new issue process with respect to constants differed from that of surveillance and she didn't want to have to explain the difference.

Observations Regarding RAMP

27. The RAMP does not describe how the conduit/fusion criteria was applied or the analytical results, and it does not mention the application of the blended approach, as per the RAMP guidelines and the statement by the analytical practice in its response to the MQR Framework Model review. Rather, the RAMP refers to the presale report for this information. (See paragraph 31 herein.)

-28. A sector outlook is described in the RAMP but was not included in the presale report.

29. Appendix A to the RAMP for the GS transaction states that the model listed on the model repository list was used; the Primary Analysts Statements section states that "alternative procedures" were utilized.

Observations Regarding Model Quality Review

30. The MQR, which was conducted in late 2010 and the first half of 2011, identified that the model was using a "combination" of the actual constant and the constants in Table 1 of the criteria.

б

CONFIDENTIAL - FOIA TREATMENT REQUESTED



EXHIBIT Z

Structured Finance

Global Rating Analysis and Methodology Profile (RAMP) Guidelines

OVERVIEW

STANDARD

& POOR'S

Issued by: Global Structured Finance	This document provides guidelines for preparing a Structured Finance new issue or surveillance Ratings Analysis and Methodology Profile (RAMP). It provides guidance on the information analysts should present to committee and is designed to provide global consistency across Structured Finance practices.
Applies to:	
Global Structured	The RAMP template has the following sections:
Finance Ratings	
	• Basic Transaction and Committee Information. This first section of the
Version:	RAMP lists the transaction details, such as issuer, issue name, series,
01 August 2010	participant information, and rating recommendations. It also includes
(amending version	committee information.
26 March 2009)	
	Transaction Summary and Rating Rationale. This is the main presentation
	to committee and includes the transaction summary and the rating rationale.
	• Appendix. The Appendix presents pertinent information that supports the
	rating recommendation and rating rationale. It includes:
	A. Credit Analysis
	B. Payment Structure and Cash Flow Mechanics
	C. Counterparty Risks D. Legal and Regulatory Profile and Risks
	E. Operational Risks
	F. Surveillance Instructions
	G. Analyst and Chair Statements
	H. Exhibits
	11. Exhibits
	i i i i i i i i i i i i i i i i i i i
	1 Internal Use Only

CONFIDENTIAL - FOIA TREATMENT REQUESTED

Objectives of the RAMP

The RAMP is a Standard & Poor's template that analysts use to present financial, structural, and other information to a rating committee. It outlines the analyst's rating recommendation.

The RAMP's objective is to explain the rating recommendation to voting committee members through the application of criteria. The RAMP captures the key drivers of the issue being rated, the relevant facets of the analysis, the pertinent information considered, and the underlying criteria and applicable assumptions, as well as the committee's final decision and the rationale for the rating.

The analyst prepares an initial version of the RAMP for the committee. After the committee meeting, the analyst finalizes the RAMP so that it captures the committee's considerations, providing the basis for its rating opinion. It provides the definitive record of the rating and serves as a first document for initiating surveillance.

Guiding Principles

The RAMP should provide rating committee members with a summary of the transaction and its structure. The analyst should present his/her recommendation and rationale to the committee, the RAMP should clearly delineate these.

When preparing a RAMP, analysts should follow these guiding principles:

- Transparency
- Clarity
- Relevance
- Opinion
- Criteria Support
- Brevity.

Analysts should present the committee with a complete RAMP that includes enough information so that the committee can make a decision. Analysts are encouraged to summarize sections of the documents, rather than cutting and pasting information into the RAMP. However, if an analyst has a concern or questions about interpretation and consistency of document language, it's fine to include the relevant language in the presentation.

The RAMP should document the outcome of the committee deliberations and any pertinent items, including assumptions that the committee makes and precedents considered. The RAMP should also outline clarifications that the committee seeks, and the resolution of those items (e.g., issues relating to the credit and cash flow analysis, structure, legal and/or operational and administrative risks).

When is a RAMP Necessary?

Analysts should present a complete RAMP any time a committee is proposing or making a rating decision. This includes preliminary and final ratings, rating affirmations, withdrawals (except as noted below), suspension of an existing rating, a CreditWatch action, or the assignment of a new outlook. Analysts should follow the business procedures for their practices in deciding whether a RAMP is required when they're issuing a Rating Agency Confirmation. In general, if the RAC is considered to be material and a committee is convened to make a decision about the

2

Internal Use Only

CONFIDENTIAL - FOIA TREATMENT REQUESTED

EXHIBIT AA

STANDARD &POOR'S

Ratings Services

Model Use Guidelines



1.0 Defined Terms:

Capitalized terms not defined herein have the meanings assigned in the Ratings Services <u>Glossary</u> of Terms for Policies and Guidelines.

2.0 Scope

These Guidelines outline the procedures that Standard & Poor's Ratings Services' ("Rating Services") Analysts should employ when utilizing quantitative models that provide input to Rating Decisions. They also outline procedures Analysts and Analytical Managers should follow in obtaining approval for, and in documenting modifications or adaptations to, models or their designated inputs. In addition, these Guidelines address the dissemination of model information to the public and the actions required concerning the adoption of a new or revised model.

3.0 Context

- 3.1 These Guidelines apply to quantitative models used by Ratings Services Analysts in all Ratings Services practices. They apply solely to models that represent a substantial component in determining a Credit Rating That is, the model's results are discussed by a Rating Committee and contribute significantly to the determination of the rating level assigned or provide significant input to formulating the Credit Rating.
- 3.2 For purposes of these Guidelines, quantitative models include calculation tools which produce output that is considered by Rating Committees and which is sensitive to: (i) Analyst input, and (ii) assumptions that correspond to Credit Rating Criteria. Such models are also subject to the Model Quality Review Policy

Ratings Services employees are required to comply with this policy and guidelines. Failure to comply may result in disciplinary action up to and including termination of employment.

Sternigen villigen er er

CONFIDENTIAL - FOIA TREATMENT REQUESTED

SP-CMBS 00285551

Issued by: Policy Governance Group

Applies to: Ratings Services

Effective date: 7 September 2010

Refers to policy: Model Use Policy

Related Policies and Guidelines:

These guidelines should be read in conjunction with the, <u>Avoiding</u> <u>Selective Disclosure</u> <u>Policy, Model</u> <u>Development</u> <u>Guidelines, Model</u> <u>Documentation</u> <u>Guidelines, Model</u> <u>Implementation</u> <u>Guidelines, Model</u> <u>Quality Review</u> <u>Policy and Ratings</u> <u>Committee Policy</u>

- **4.18** *RAMP documentation.* The RAMP should prominently list all models (internal or external) that provide significant input to the rating decision and whether they were obtained from the Approved Model Library or the Alternative Procedures were used.
- 4.19 Outline Model key assumptions. The RAMP should outline the key assumptions used in the model and the reasons for their use (e.g., stress test assumptions). When key assumptions may be selected from several alternatives in accordance with our Criteria or may be selected as a point within a range, the RAMP should provide the Apalyst's rationale for the selection.
- 4.20

20 Document material differences in output of Model and rating. If a model provides a specific indicative rating level or credit enhancement levels, the RAMP should document the rationale for any material differences between the Credit Rating implied by the model and the final Credit Rating assigned or credit enhancement present in the transaction. If the Credit Rating implied by the model was the same as the final Credit Rating, the RAMP should also document this outcome. For purposes of these Guidelines, material difference means a difference of two or more notches between a rating implied by a model and the Credit Rating determined by the Rating Committee.

- 4.21 Document modifications to a model. All modifications to a model that provide significant input to the Rating Committee decision or to the model's approved assumptions, including their rationale and, where appropriate, their impact on the analysis, should be documented, prominently indicated in the RAMP, and discussed by the rating committee.
- **4.22** Additional documentation. When Criteria Officer concurrence is required, his/her approval should also be documented in the RAMP or an attachment thereto.
- 4.23 Documentation of Alternative Procedures. When Alternative Procedures were used, they should be documented in an appendix to the RAMP together with the Analytical Manager's approval, and the approval of the practice's Criteria Officer when the model embodies substantial elements of Criteria.
- **4.24** *RAMP affirmations regarding model use.* The Printary Analyst and the Ratius Committee Chair are required to sign the following statements (as applicable) to be included in the RAMP:

terminal sy the last y first y res

Promity Analyst's Statements: Com

- a) The model(s) used for purposes of this Credit Rating,
- including input(s) and output(s) was appropriate, consistent
- with Ratings Services <u>Model Use Policy</u> and analytical
- With Radings Services House esen oney and analy in

Criteria. C., In Itel

Standard & Poor's Model Use Guidelines 7 September 2010

CONFIDENTIAL - FOIA TREATMENT REQUESTED

The second s

م^عتہ ج

....

From:Milano, PatrickSent:Monday, January 10, 2011 9:02 AMTo:Bukspan, Neri; Leibowitz, David; Vignola, DavidCc:Manzi, RosaleenSubject:RE: Communication

EXHIBIT BB GOVERNMENT EXHIBIT 158 D-03302

Privileged & Confidential

Thanks Neri and my apologies for not catching that.

Pat

From: Bukspan, Neri Sent: Monday, January 10, 2011 9:00 AM To: Milano, Patrick; Leibowitz, David; Vignola, David Cc: Manzi, Rosaleen Subject: RE: Communication

Privileged & Confidential

Pat,

Thanks – ps note that this is the essence of my second e.mail to Susan and her response to me and will be performed – and any substantive criteria related feedback will be discussed, and our conclusions shared, with the criteria organization including Frank and Mark.

From: Milano, Patrick Sent: Monday, January 10, 2011 8:54 AM To: Bukspan, Neri; Leibowitz, David; Vignola, David Cc: Manzi, Rosaleen Subject: RE: Communication

Privileged & Confidential

Neri,

I have read all of the emails and I am not sure I can comment on whether this has been satisfactorily been closed out. It appears from the emails that lots of discussions took place which is helpful, but did quality take one of the deals in question and look at it in detail – i.e. level 2 review to ensure that the criteria was applied appropriately and where the deal presented a circumstance that required some judgment in terms of criteria application that we have reviewed it with Mark to ensure he understands and approves of it. Since this is new criteria the feedback to Mark is important in my view.

-

I have nothing further to add.

Thanks, Pat

From: Bukspan, Neri Sent: Friday, January 07, 2011 2:14 PM To: Milano, Patrick; Leibowitz, David; Vignola, David Cc: Manzi, Rosaleen Subject: Fw: Communication

Privileged & Confidential

CONFIDENTIAL FOIA TREATMENT REQUESTED

S&P-SEC 2012 0357306

Pat, David and David,

Following your email yesterday, I met with Susan and discussed the anonymous e.mail that Pat received and the points in the e.mail that allude to potential areas of analytical process and policies that may not have been followed. We determined that we will convene a discussion with the committee chair, Majid and the practice CCO, Frank Parisi, both independent members of the criteria organization, to obtain further information and insight. The assertions and areas we looked at and the conclusions of our discussions are summarized below.

Please read the e.mail below bottom up and advise whether there is anything else that is needed from our end.

Safe journey home!

Neri Bukspan neri_bukspan@standardandpoors.com 212/438-1792

From: Barnes, Susan To: Bukspan, Neri Sent: Fri Jan 07 13:53:37 2011 Subject: RE: Communication

This is in the pre-rating process and may be reflected in a preliminary rating if issued post agreed upon criteria application. It may possibly be picked up in a file review this month from November production but most likely next month from December ratings. This would only impact new issue ratings.

I could check to see if the agreed upon criteria application was applied or the criteria constant per the archetypical pool. However to be clear, I believe the 'blended approach' for the application of the criteria was appropriately determined and a rating committee may use either approach depending upon the property characteristics as it deems appropriate.

From: Bukspan, Neri Sent: Friday, January 07, 2011 12:49 PM To: Barnes, Susan Subject: Re: Communication

Susan,

Thanks. One point of clarification re: application of criteria and as discussed yesterday. Is this on issues during the pre rating levels analysis or now can be observed through file reviews. If the answer is yes (I) have we done any for these and if so whether we concluded criteria were properly applied or (II) do you think we should consider going through one or two.

10

Thx.

Neri Bukspan neri_bukspan@standardandpoors.com 212/438-1792

From: Barnes, Susan To: Bukspan, Neri

CONFIDENTIAL FOIA TREATMENT REQUESTED

S&P-SEC 2012 0357307

Sent: Fri Jan 07 10:57:38 2011 Subject: Communication

Neri,

1

Following our discussion yesterday, I had separate discussions with Majid Geramian and Frank Parisi. The criteria committee alluded to in the email occurred earlier this week and was attended by both of them. I've determined this was the committee referenced in the email based on my conversation with Frank who stated that in that meeting they discussed the large loan criteria, specifically cashflow stresses addressing business cycle, as well as this is the only CMBS criteria committee thus far attended by Majid, so it seems reasonable to assume this is the meeting referenced in the email.

Based on the email there are 3 main points either sited or alluded to:

- <u>Appropriateness of criteria assumptions</u>: The author of the email states that the new criteria officer (Majid) believes the EGI stresses in the cashflow criteria may be too conservative and that Barbara agrees. Based on my discussion with Majid and Frank, there was a discussion in that criteria committee on this point. This appears appropriate and expected of a criteria committee.
- 2) Potential commercial considerations in the criteria committee: The author of the email states that 'Barbara' is concerned her criteria is so conservative that she isn't competitive. I asked both Majid and Frank if they recall any commercial aspects being discussed in the criteria committee. Both did not. I further asked both if they recall any discussion in this meeting where they can infer a motive other than analytic. Both did not however, as Majid is relatively new to the organization it is difficult for him to really opine.
- 3) Potential misapplication of criteria: The author of the email states 'she (Barbara) is using an average of the in-place interest rate and the criteria constants, ones she voted for, in the c/f model, to get the levels down. I wonder what Quality would say about that. She said today that she's looking to add 6 new issuance analysts because she's so busy.'
 - a. The first sentence may infer that the criteria are not being appropriately applied. I asked Frank if he recalled discussing the use of in-place interest rate versus the criteria constants. Frank stated that he had a couple of conversations with Barbara and Eric Thompson on the use of the criteria constants versus the in-place interest rates. Frank recalled first discussing with them the need to document and substantiate any request for criteria exceptions. Upon further review Barbara presented and discussed with Frank the analytic results of the analysis when applying both methods. In addition, they discussed the differences of the market and property characteristics to those of the archetypical loan. Frank decided that since the characteristics differed from the archetypical pool, the criteria assumptions used could be tailored to the property characteristics and no criteria needed to be modified or created. In essence this is a question of criteria application not a criteria change. In that same meeting they decided it was appropriate to use the average of the in-place interest rate and the criteria constant where the property characteristics differed from the archetypical pool as those discussed in that meeting. This is the practice referenced by the author of the email.
 - b. The author states the criteria application of assumptions being applied were derived to 'get the levels down'. Based on my conversation with Frank, I do not believe commercial aspects influenced the decision to tailor the application of the criteria assumptions for the property characteristics.

Based on the above I do not see the need to look further into this. Please let me know if you disagree. I do think the CMBS AMs should explicitly communicate the application of the criteria assumptions referenced in 3a above to the analytic staff. I will follow up with Barbara Duka on this point.

Regards, Susan

CONFIDENTIAL FOIA TREATMENT REQUESTED

S&P-SEC 2012 0357308

***1**1,

EXHIBIT CC

STANDARD &POOR'S

Global Credit Portal

GOVERNMENT EXHIBIT <u>104</u> D-03302

July 12, 2011

Presale: GS Mortgage Securities Trust 2011-GC4

Primary Credit Analyst: Louis Cicerchia, New York 212 438-5221; louis_cicerchia@standardandpoors.com

Secondary Contacts: James Digney, New York (1) 212-438-1832; james_digney@standardandpoors.com Lucienne Fisher, New York (1) 212-438-4719; lucienne_fisher@standardandpoors.com

Table Of Contents

\$1.48 Billion Commercial Mortgage Pass-Through Certificates Series 2011-GC4

Rationale

Strengths

Concerns And Mitigating Factors

Pool Characteristics

Transaction Structure

Loan Characteristics

Third-Party And Insurance Reviews

Approach

Scenario Analysis

Credit Evaluation

Top 10 Loans

1. Park Place Mall

Property And Loan Highlights

www.standardandpoors.com/ratingsdirect

1 5749913559510

CONFIDENTIAL - FOIA TREATMENT REQUESTED

Presale: GS Mortgage Securities Trust 2011-GC4

\$1.48 Billion Commercial Mortgage Pass-Through Certificates Series 2011-GC4

This presents report is been of the information on of duty 12, 2011. The representation are preliminery. This report dues not construct such as because regimes to buy being a

Class	Preliminary rating(i)	Pretiminary amount (S)	Recommended credit support (%)
A-1	AAA (sf)	85,249,000	14.500
A-2	AAA (sf)	332,497,000	14.500
A-3	AAA (sf)	90,651,000	14.500
A-4	AAA (sf)	753,667,000	14.500
X-A(ii)	AAA (sf)	1,262,064,000(iii)	N/A
X-B(ii)	NR	214,034,883(iii)	N/A
В	AA-(sf)	60,889,000	10.375
Ċ	A- (sf)	62,734,000	6.125
D	BBB(sf)	35,058,000	3.750
E	BB(sf)	23,986,000	2.125
F	B (sf)	16,606,000	1.000
G	NR	14,761,883	N/A

(i)The rating on each class of securities is preliminary and subject to change at any time. (ii)Interest-only class. (iii)Notional amount. NR-Not rated. N/A-Not applicable.

Prolile	
Closing date	July 28, 2011.
Collateral	Seventy loans that are secured by 130 properties.
Underwriters and mortgage loan sellers	Goldman Sachs Mortgage Co., Citigroup Global Markets Realty Corp., and Starwood Property Mortgage Sub-3 LLC.
Depositor	GS Mortgage Securities Corp. II.
Master servicer	Wells Fargo Bank N.A.
Special servicer	Torchlight Loan Services LLC.
Trustee	Deutsche Bank National Trust Co.

Rationale

The preliminary ratings assigned to GS Mortgage Securities Trust 2011-GC4's (GSMST 2011-GC4's) \$1.48 billion commercial mortgage pass-through certificates reflect the credit support provided by the subordinate classes of certificates; the liquidity provided by the trustee; and the underlying loans' economics, geographic diversity, and property type diversity. In our analysis, we determined that, on a weighted average basis, the pool has a debt service coverage ratio (DSCR) of 1.25x based on a weighted average Standard & Poor's Ratings Services loan constant of 8.31%, a DSCR of 1.54x based on the weighted average in-place loan constant of 6.75%, a beginning loan-to-value

Standard & Poor's | RatingsDirect on the Global Credit Portal | July 12, 2011

4 528501359565121

CONFIDENTIAL - FOIA TREATMENT REQUESTED

(LTV) ratio of 86.8%, and an ending LTV ratio of 75.6%.

To calculate the number of loans, we considered each group of cross-collateralized and cross-defaulted loans as one loan. We counted Lake Buena Vista Factory Stores Phase I (1.9% of the pool balance) and Phase II (0.5%) as one loan.

Strengths

This transaction exhibits the following strengths:

- As a whole, the transaction reflects economics that are better than Standard & Poor's archetypical pool based on Standard & Poor's stressed beginning and ending LTV ratios of 86.8% and 75.6%, respectively, for the pooled trust balance. The transaction's beginning and ending LTV ratios, based on appraisal values, are 61.4% and 53.5%, respectively. Additionally, the transaction's stressed DSCR of 1.25x is higher than the archetypical pool's DSCR of 1.20x.
- The transaction has an 18.0% concentration in multifamily, student housing, and manufactured housing properties, which is higher than the archetypical pool's multifamily concentration of 15.0%. Standard & Poor's views multifamily as one of the more stable commercial property types. Additionally, the transaction has a lower concentration in lodging properties (7.2%), which we view to be the most volatile property type, than the archetypical pool (10.0%).
- The transaction has a weighted average DSCR of 1.25x based on a Standard & Poor's loan constant of 8.31%, which is stronger than the archetypical pool (1.20x). Standard & Poor's DSCRs for loans within the trust range from 0.98x to 1.92x and are based on stressed loan constants ranging from 7.75% to 10.00%, depending on the property type. Using the pool's weighted average actual loan constant of 6.75%, the transaction's DSCR is 1.54x.
- One loan, Museum Square (4.0% of the pool balance, 'aa'), the fifth-largest loan in the pool, has a trust balance that exhibits credit characteristics consistent with obligations rated investment-grade by Standard & Poor's.
- All of the loans in the pool have borrowing entities that are structured as special-purpose entities (SPEs). In addition, loans representing 62.9% of the pool balance have borrowers that are structured with both a nonconsolidation opinion and at least one independent director, including all of the top 10 loans.
- The trust benefits from scheduled amortization, which reduces Standard & Poor's weighted average LTV ratio to 75.6% at maturity from 86.8% at issuance. However, the amortization benefit is lessened somewhat by the 17 loans (21.9% of the pool balance) that feature partial- or full-term interest-only payments through maturity. The nine full-term interest-only loans (13.1%) have a weighted average Standard & Poor's stressed LTV ratio of 68.1% and the eight partial interest-only (8.8%) loans have a weighted average beginning Standard & Poor's stressed LTV ratio of 92.4% and an ending LTV of 84.0%.
- Lockboxes are in place for 54 loans (82.2% of the pool balance). However, only 62 loans (76.1% of the pool balance) require monthly collections for real estate taxes. Fifty-three loans (63.4%) require monthly collections for insurance, 21 loans (40.0% of the pool balance excluding multifamily, hotel, and self-storage properties) require monthly collections for tenant improvement and leasing commission (TI/LC) reserves, and 16 loans (73.0% of the pool balance) require monthly collections for capital expenses, not including springing reserves. Forty-two of the loans with lockboxes (73.2%) have hard lockboxes and 12 loans (9.0% of the pool balance) have soft lockboxes. In addition, 15 loans (16.5% of the pool balance) provide for springing lockboxes. Generally, soft and springing lockboxes are triggered by an event of default, the anticipated repayment date (ADR), DSCR conditions, or a specific tenant event.

www.standardandpoors.com/ratingsdirect

5 5.1991.03850

CONFIDENTIAL - FOIA TREATMENT REQUESTED

Collateral quality

Based on our analysis, the portfolio has a DSCR of 1.25x using a weighted average Standard & Poor's loan constant of 8.31% and a DSCR of 1.54x using the weighted average in-place loan constant of 6.75%. Our DSCR reflects the adjustments that we made to the banker's underwritten net cash flow (NCF) for the properties based on the properties' historical and projected operating statements, the third-party reports, and the assets' competitive positions in their respective markets.

On a weighted average basis, we decreased the portfolio's NCF by 5.4%. This decrease typically reflects adjustments to rental rates, occupancy levels, operating expenses, capital expenditure reserves, and TI/LC assumptions.

For the pool, Standard & Poor's weighted average beginning LTV ratio is 86.8% and the ending LTV ratio is 75.6%. We applied a 9.03% weighted average capitalization rate to our NCF. The capitalization rates are a function of each property's asset type, quality, tenancy, position in the competitive set, and current and future market conditions (see table 2 for more information on our analysis of the various property types' cash flow and valuation).

Table 2

Cash Flow Analysis And Valuation

Property type	% of pool	DSCR (x)(i)	% NCF diff.(ii)	Cap rate (%)	Beg. LTV ratio (%)	End. LTV ratio (%)	Value per sq. ft. (S)
Regional mall	25.1	1.17	(6.6)	8.38	87.0	70.5	200
Office	19.3	1.38	(7.9)	9.25	80.6	73.3	125
Retail anchored	11.1	1.27	(4.1)	8.96	91.9	72.1	118
Student housing	8.9	1.19	(4.6)	8.74	85.8	84.6	111,508(iii)
Retail single tenant	B.5	1.36	(3.4)	8.95	80.5	78.4	130
Hotel	7.2	1.08	(3.5)	11.22	91.4	91.2	83,509(iiii)
Multifamily	7.1	1.27	(4.8)	8.54	81.6	72.5	41,770(iii)
Retail unanchored	6.0	1.26	(3.7)	9.42	99.1	76.9	243
Manufactured housing	1.9	1.51	(1.2)	8.90	75.7	66.4	24,785(iii)
Mixed use	1.7	1.11	(2.3)	8.86	96.8	82.4	135
Industrial	1.6	1.13	(6.3)	9.50	103.5	94.9	40
Self-Storage	1.4	1.18	(0.8)	10.25	86.6	86.4	71
Total	100.0	1.25	(5.4)	9.03	86.8	75.6	

(i)Based on a weighted average stressed Standard & Poor's loan constant of 8.31%. (ii)The difference between Standard & Poor's estimated NCF and the underwriter's estimated NCF as a percentage of the underwriter's estimated NCF. (iii)Value per unit. (iiii)Value per available room. DSCR-Debt service coverage ratio. NCF--Net cash flow. LTV-Loan to value.

Borrower/loan concentrations

GGP is the sponsor of the Park Place Mall loan (13.5% of the pool balance), the largest loan in the pool, making it the largest sponsor in the transaction (see table 3 for the sponsor concentration).

20

Table 3

Borrower	Pooled trust balance (mil. \$)	No. of loans	% of pool
Largest	199.6	. 1	13.5
Top five	533.3	5	36.1
Top 10	747.7	13	50.7

Standard & Poor's | RatingsDirect on the Global Credit Portal | July 12, 2011

52460 (35366362)

8

CONFIDENTIAL - FOIA TREATMENT REQUESTED

For a summary of the top 10 loans in the pool, see table 4.

			-		•			
Property name	Property type	% of pool	Trust DSCR (x)(i)	% NCF diff.(ii)	Cap rate (%)	Beg. LTV (%)	End. LTV (%)	Value per unit/sq. ft. (\$)
Park Place Mall	Regional mall	13.5	1.06	(4.6)	8.00	91.62	75.95	455.67
Copper Beech Portfolio	Student housing	8.1	1.20	(4.6)	8.74	91.40	84.96	123,370.33
Parkdale Mall and Parkdale Crossing	Regional mall	6.4	1.27	(9.0)	9.00	86.17	65.88	147.47
Shoppes at Chino Hills	Anchored retail	4.1	1.25	(3.0)	8.75	84.73	70.13	189.91
Museum Square	Office	4.0	1.92	(10.9)	8.75	55.25	55.25	191.15
Cole Portfolio	Retail single tenant	3.2	1.49	(3.7)	9.15	74.39	74.39	126.33
Riverside on the James	Office	3.1	1.16	(10.9)	9.00	94.91	84.14	182.24
Ashland Town Center	Regional mall	2.9	1.30	(3.4)	8.50	79.04	64.79	122.61
AppleTree Business Park	Office	2.6	1.21	(5.9)	9.75	97.59	81,96	92.93
Lake Buena Vista Factory Stores Phase I and II	Anchored retail	2.4	1.53	(2.9)	10.25	81.41	69.61	186.82
Total	N/A	50.2	1.27	(5.8)	8.73	85.68	73.79	

(i)Calculated based on a Standard & Poor's NCF and a stressed constant of 8.25% for all loans except Copper Beech Portfolio, which was stressed at an 8.00% constant. (ii)The difference between Standard & Poor's estimated NCF and the underwriter's estimated NCF as a percentage of the underwriter's estimated NCF only. DSCR-Debt service coverage ratio. NCF-Net cash flow. LTV-Loan to value. N/A-Not applicable.

Geographic diversity

The pool consists of properties located in 35 states and exhibits geographic concentration in that 41.3% of the assets are located in the top three states. The top five and top 10 state concentrations are 59.0% and 79.4%, respectively (see table 5 for the top five concentrations and table 6 for the largest concentration of properties by MSA).

10

Table 5

Table 4

Top Five State Concentrations				
State	% of pacl			
Texas	15.0			
Arizona	14.5			
California	11.8			
New York	9.4			
Virginia	8.3			
30 other states	40.9			

Table 6

Top 10 Metropolitan Statistical Area Co	icentrations
Metropolitan statistical area(i)	% of pool
Tucson, Ariz.	13.5
Houston	8.0
Richmond, Va.	7.2
Los Angeles	5.1

www.standardandpoors.com/ratingsdirect

9 57969-5746901

CONFIDENTIAL - FOIA TREATMENT REQUESTED

Credit Evaluation

Our analysis included the following:

- We conducted site inspections for 59.1% of the loan balance.
- We analyzed 32 of the 70 loans, representing 74.2% of the pool balance.
- Our loan-level reviews included analyzing property-level operating statements and rent rolls.
- We reviewed third-party appraisal, environmental, and engineering reports for each of the select properties.
- We reviewed legal matters that we believe are relevant to our analysis, as outlined in our criteria. We completed a legal review for five of the loans (36.1% of the pool balance). We reviewed the current drafts of major transaction documents, including the offering circular, PSA, and other legal documents to verify compliance with Standard & Poor's criteria and to understand the mechanics of the underlying loans and the transaction.

For more information on our analysis of the cash flow and valuation of the various property types, the top 10 loan characteristics, and Standard & Poor's DSCR and LTV ratio stratification ranges, see tables 17-20.

Table 17

DSCR range (x)	No. of loans	Loan balance (\$)	% of pool
Greater than 1.65	4	86,064,845	5.8
1.55 to 1.65	4	22,623,489	1.5
1.50 to 1.54	4	59,721,304	4.0
1.45 to 1.49	- 4	85,468,944	5.8
1.40 to 1.44	5	64,954,882	4.4
1.35 to 1.39	2	16,696,645	1.1
1.30 to 1.34	3	58,195,801	3.9
1.25 to 1.29	5	209,512,581	14.2
1.20 to 1.24	6	219,923,773	14.9
1.15 to 1.19	10	126,973,438	8.6
1.10 to 1.14	· 9	132,855,830	9.0
1.05 to 1.09	8	306,510,290	20.8
1.00 to 1.04	5	60,597,062	4.1
0.95 to 0.99	1	26,000,000	1.8
0.90 to 0.94	0	0	0.0
Less than 0.90	0	0	0.0
Total	70	1,476,098,883	100.0

DSCR-Debt service coverage ratio (based on Standard & Poor's constant and NCF). NCF-Net cash flow.

Table 18

DSC range (x)	No. of loans	Loan balance (\$)	% of pool
Greater than 1.65	19	363,910,712	24.7
1.55 to 1.65	9	158,746,053	10.8
1.50 to 1.54	3	15,530,445	1.1
1.45 to 1.49	9	106,809,581	7 .2

Standard & Poor's | RatingsDirect on the Global Credit Portal | July 12, 2011

22

87.84991.325493401

CONFIDENTIAL - FOIA TREATMENT REQUESTED

Table 18			
Standard & Poor's DSCR 6.75% (cont.)	Range Based On An	Actual Debt Constant OI	
1.40 to 1.44	4	70,030,435	4.7
1.35 to 1.39	10	230,860,037	15.6
1.30 to 1.34	8	417,033,393	28.3
1.25 to 1.29	4	33,931,736	2.3
1.20 to 1.24	3	61,315,493	4.2
1.15 to 1.19	1	17,931,000	1.2
1.10 to 1.14	0	0	0.0
1.05 to 1.09	0	0	0.0
1.00 to 1.04	0	0	0.0
0.95 to 0.99	0	0	0.8
0.90 to 0.94	0	0	0.0
Less than 0.90	0	0	0.0
Total	70	1,476,098,883	100.0

DSCR-Debt service coverage ratio (based on the actual constant and Standard & Poor's NCF). NCF-Net cash flow.

Table 19

Standard & Poor's Beginnin	n LTV Ratios		
Beginning LTV ratio range (%)	No. of loans	Loan balance (\$)	% of pool
Less than 50	0	0	0.0
51 to 60	1	58,400,000	4.0
61 to 70	4	32,164,845	2.2
71 to 75	9	118,561,948	8.0
76 to 80	8	119,345,471	8.1
81 to 85	3	110,132,845	7.5
86 to 90	5	157,362,581	10.7
91 to 95	13	473,955,072	32.1
96 to 100	11	184,475,353	12.5
101 to 105	8	122,431,274	8.3
106 to 110	6	80,591,526	5.5
111 to 115	1	10,986,783	0.7
Greater than 115	· 1	7,691,184	0.5
Total	70	1,476,098,883	100.0

LTV-Loan-to-value.

Table 20


Ending LTV ratio range (%)	No. of loans	Loan balance (\$)	% of pool
Fully amortizing	0	0	0
0 to 50	0	0	0
51 to 60	6	98,457,416	6.7
61 to 70	13	269,344,443	18.2
71 to 75	9	193,685,802	13.1

www.standardandpoors.com/ratingsdirect

23 57360; 3886401

. .

CONFIDENTIAL - FOIA TREATMENT REQUESTED



STANDARD &POOR'S

Global Credit Portal[®] RatingsDirect[®]

an te an hair dhaan be	July 18, 2011 EXHIBIT DD
	Presale: FREMF 2011-K14 Mortgage Trust
	Primary Credit Analyst: A.K Prabhakar, New York (1) 212-438-1569; ak_prabhakar@standardandpoors.com Secondary Contacts: Adria Defalco, New York (1) 212-438-3703; adria_defalco@standardandpoors.com Kurt C Pollem, CFA, New York (1) 212-438-1852; kurt_pollem@standardandpoors.com
· · · · · · · · · · · · · · · · · · ·	Table Of Contents
	\$1.19 Billion Commercial Mortgage Pass-Through Certificates Series 2011-K14
	Rationale
	Strengths
	Concerns And Mitigating Factors
	Pool Characteristics
	Transaction Structure
	Loan Characteristics
·····	Third-Party And Insurance Reviews
<u> </u>	The U.S. Multifamily Housing Sector
= 1 111	Freddie Mac
	Approach
· · ·	
	Scenario Analysis
	Credit Evaluation
	Top 10 Loans
····	1. Ocean Towers
······································	www.standardandpoors.com/ratingsdirect 1

Presale: FREMF 2011-K14 Mortgage Trust

\$1.19 Billion Commercial Mortgage Pass-Through Certificates Series 2011-K14-

This presale report is based on information as of July 18, 2011. The ratings shown are preliminary. This report does not constitute a recommendation to buy, hold, or sell securities. Subsequent information may result in the assignment of final ratings that differ from the preliminary ratings.

Class	Preliminary rating(i)	Preliminary amount (\$)	Recommended credit support (%
A-1	AAA (sf)	149.776,000	12.000
A-2		898,828,000	12.000
X1(ii)	AAA (sf)	1,048,604,000(iii)	N/A
X2(ii)	NR	1,191,595,323(iii)	N/A
X3(ii)	NR	142,991,323(iii)	N/A
B	AA- (sf)	53,622,000	7.500
C.	NR	89.369.323	0.000

(i)The rating on each class of securities is preliminary and subject to change at any time. The preliminary ratings on the class A-1, A-2, and X1 certificates are point-in-time ratings determined as of the issuance date. The preliminary ratings on the class A-1, A-2, and X1 certificates will not be subject to ongoing monitoring, upgrades, withdrawals, surveillance, or any further assessment after the issuance date. As such, the preliminary ratings on the class A-1, A-2, and X1 certificates will be issued on the closing date and withdrawn the following day. The preliminary rating on the class B certificates is a long-term public rating, which will be subject to ongoing monitoring, upgrades, withdrawals, surveillance, and/or any further assessment after the issuance date. (ii)Interest-only class. (iii)Notional amount, NR--Not rated. N/A--Not applicable.

Expected closing date	Aug. 10, 2011.
Collateral	Ninety loans that are secured by 90 properties.
Mortgage loan seller and guarantor	Freddie Mac.
Underwriter and depositor	JP Morgan Chase Commercial Mortgage Securities Corp
Master and special servicer	KeyCorp Real Estate Capital Markets Inc.
Trustee	U.S. Bank N.A.

tionale
preliminary ratings assigned to FREMF-2011-K14 Mortgage Trust's (FREMF-2011-K14's) \$1.19 billion
unercial mortgage pass-through certificates reflect the credit support provided by the subordinate classes of
ificates; the liquidity provided by the trustee; and the underlying loans' economics, geographic diversity, and
perty type diversity. In our analysis, we determined that the pool has a debt service coverage ratio (DSCR) of
5x based on a weighted average Standard & Poor's Ratings Services loan constant of 7.92%, a DSCR of 1.55x
ed on the weighted average in-place loan constant of 6.50%, a beginning loan-to-value (LTV) ratio of 89.9%, an ending LTV ratio of 77.6%

issuance date. The preliminary ratings on the class A-1, A-2, and X1 certificates will not be subject to ongoing-

Standard & Poor's | RatingsDirect on the Global Credit Portal | July 18, 2011

Presale: FREME 2011 K14 Mortgage Trust

monitoring, upgrades, withdrawals, surveillance, or any further assessment after the issuance date. As such, we will issue our preliminary ratings on the class A-1, A-2, and X1 certificates on the closing date and withdraw them the following day. The preliminary rating on the class B certificates is a long-term public rating, which will be subject to ongoing monitoring, upgrades, withdrawals, surveillance, and/or any further assessment after the issuance date.
 Strengths
 The transaction exhibits the following strengths:
 As a whole, the transaction reflects economics that are stronger than Standard & Poor's archetypical pool based

on Standard & Poor's beginning and ending LTV ratios of 89.9% and 77.6%, respectively, for the pooled trust balance. The beginning and ending LTV ratios based on appraisal values are 62.7% and 54.0%, respectively.
 The transaction has a DSCR of 1.25x based on Standard & Poor's loan constant of 7.92%, which is stronger than the archetypical pool. Standard & Poor's DSCRs range from 0.95x to 2.20x and are based on stressed loan

constants ranging from 7.75% to 10.00%, depending on the property type. The transaction has a DSCR of 1.55x based on actual loan constants.

 The largest loan in the pool, Ocean Towers (7.1% of the pool, 'aaa'), and the sixth-largest loan in the pool, Marine Terrace (2.9% of the pool, 'bbb-'), have a trust balance that exhibits credit characteristics consistent with obligations rated investment-grade by Standard & Poor's.

- Seventy-nine loans (92.3% of the pool) are secured by multifamily properties. The multifamily loans originated under the Freddie Mac program for securitization are, in our view, of significantly higher quality than the multifamily loans included in typical conduit/fusion commercial mortgage-backed securities (CMBS) transactions
 - that Standard & Poor's has rated. Additionally, Freddie Mac has provided representations and warranties on the loans, which means that the loans undergo Freddie Mac's due diligence process and are underwritten according to

l'reddie Mac's standardized underwriting guidelines.

- Multitamily properties are one of the most stable commercial property types. Furthermore, the pool's overall
 credit quality is relatively superior to multifamily loans that represent typical conduit/fusion CMBS transactions
 due, in part, to breddie Mac's underwriting standards, the above-average qualities of the properties in the pool,
- and the performance of Freddie Mac transactions versus typical CMBS multifamily transactions.

 The properties are well-located in major metropolitan statistical areas (MSAs), with only 25.9% located in
- tertiary markets.
- On a national level, vacancy rates in the U.S. multifamily sector appear to be declining after increasing over the past three years. As a result of this decrease (to 6.1% in 2010 from 7.4% in 2009) and rent inflation returning to positive levels (to 1.4% in 2010 from negative 4.7% in 2009), the trailing 12-month (TTM) cash flows seem to
- represent the bottom of this economic cycle. According to CB Richard Ellis Econometric Advisors' (CBRE-EA's) Multi-Housing Overview & Outlook (Spring 2011), the supply/demand fundamentals, including the lack of new

supply due to depressed construction and increased demand that should accompany the recovering labor market, are favorable to a recovery in the sector.

- The class A-1, A-2, X1, and X3 certificates in this deal benefit from a guarantee provided by Freddie Mac.
 - However, Standard & Poor's is assigning preliminary ratings to the transaction without giving benefit to this guarantee.
- Eighty-four loans (83.1% of the pool) have monthly reserves for taxes, 81 loans (85.0% of the pool) have

monthly reserves for capital expenditures, and 61 loans (60.0% of the pool) have monthly reserves for insurance.

www.standardandpoors.com/ratingsdirect

SP-CMBS 00285195

5

Presale: FREMF 2011 K14 Mortgage Trust • The average quality score for the properties securing the mortgages in the trust is 2.78, an above-average score on Standard & Poor's scale of 1 (highest) to 5 (lowest). **Concerns And Mitigating Factors** This transaction exhibits the following concerns and mitigating factors: • All of the loans in the pool allow for subordinate debt secured by the mortgaged properties, which we expect Freddie Mac will hold. The subordinate debt cannot be accrued within one year of the first mortgage and must adhere to certain conditions, including limitations on LIV ratios (ranging from 30.0% to 80.0%) and a combined DSCR of at least 1.25x, as specified by the individual loan documents. We considered this additional debt in our evaluation. • All but six loans in the pool (1.9% of the pool) have borrowing entities that are structured as special-purpose entities (SPEs). However, only six loans (16.5% of the pool) are structured with nonconsolidation opinions, and none of the loans is structured with an independent director. While loans representing 75.9% of the pool provide warm-body recourse carve-out guarantors, the issuer considers the information of all individuals confidential and therefore, we are unable to disclose names and financial details of the individual guarantors. In addition, the sponsor of one loan. The Legends at La Paloma (1.9% of the pool), obtained unsecured debt in the form of a credit facility of up to approximately \$210,0 million. The credit facility was closed on March 24, 2010, and has an initial term of 18 months. Although the borrower of this loan is structured as a SPE, the loan documents do not provide for a nonconsolidation opinion or an independent director. We considered all of these factors in evaluating the transaction. The pool exhibits concentration in the multifamily sector, which comprises 92.3% of the pool balance. We believe that the weak housing and labor markets have taken a toll on the multifamily sector. However, the multifamily sector has historically exhibited greater operational stability than other sectors. We expect the quality of these loans to be better than typical CMBS multifamily loans based, in part, on the historical performance of Freddie Mac transactions versus typical CMBS multifamily transactions. Furthermore, occupancy declines over the past several years have slowed and reversed in most markets. We expect that the multifamily sector will begin to stabilize and continue to recover as the economy recovers. Seven loans (17.3% of the pool balance) provide for interest-only payments throughout the loan term. Standard & Poor's LTV ratios for these loans range from 51.0% to 88.1%, with a weighted average of 70.9%. In addition 19 loans (21.7% of the pool balance) feature partial-term interest-only payments. The partial-term interest-only loans have a weighted average Standard & Poor's stressed LTV ratio of 98.4%. However, the trust benefits from significant scheduled amortization, which reduces Standard & Poor's weighted average LTV ratio to 77.6% at maturity from 89.9% at issuance. Considering only the partial-term interest-only loans, the beginning LTV ratio is 98.4% and the ending LTV ratio is 85.7%. • Based on Standard & Poor's stressed analysis, one of the top 10 loans, Daniel Island Village Apartments (2.4% of the pool), has a DSCR of less than 1.00x (based on a constant of 7.75%) and a LTV ratio higher than 100.0%. An additional three of the top 10 loans (8.7% of the pool balance) have LTV ratios higher than 100.0%. However, based on actual constants, none of the top 10 loans has a DSCR of less than 1.00x. This risk is further mitigated by the fairly rapid amortization of the top 10 loans, supported by a beginning EPV ratio of 83.9% and an ending LTV ratio of 75.1%. The pool exhibits geographic concentration in that 51.7% of the assets are located in the top three states: New

Standard & Poor's | RatingsDirect on the Global Credit Portal | July 18, 2011

Presale: FREMF 2011-K14 Mortgage Trust

Table 1						
Property Type Composition (cont			an di serie de la contra de la			
Multifamily/low rise	47,076,623	4.0	4	4		
Multifamily/townhome	40,948,648	3.5	3	3		
Multifamily/high rise	29,564,032	2.5	4	4		
Independent living	15,303,283	1.3	1			
Multifamily/senior apartments	6,000,000	0.5	1	1		
- <u>Total</u>	1,191,595,324	100.0	90	90		
Loan originators						
Table 2 shows the loan originate	ors for this trai	nsaction.				ų
Table 2		······································	۰.			
· · · · · · · · · · · · · · · · · · ·						
Loan Originators	fel de fel de la factura		a dan san dari dari san	and the first start		
Institution		or's parent rat	ling/outlook	Trust balance (S)		
CBRE Capital Markets Inc.	BB/Stable			229,033,171	19.2	13
Berkadia Commercial Mortgage LLC	NR	······		174,487,338	14.6	11
NorthMarq Capital LLC	NR			166,011,108	13.9	17
Grandbridge Real Estate Capital LLC	NR			156,741,328	13.2	13
Deutsche Bank Berkshire Mortgage Inc.	A+/Stable			99,068,607	8.3	4
Walker & Dunlop LLC	NR			55,156,880	4.6	3
KeyCorp Real Estate Capital Markets Inc.	BBB+/Stable			45.006.487	3.8	4
Wells Fargo Bank N.A.	-AA /Negative			44,894,920	3.8	44
Prudential Affordable Mortgage Co.	A+/Stable			40, <u>320,263</u>	3.4	2
Holliday Fenoglio Fowler L.P.	NB			38,794,027	3.3	3
PNC Bank N.A.	NR			47,948,054	4.1	6
Beech Street Capital LLC	NR			34,839,143	2.9	1
The Community Preservation Corp.	-NR	·····		29,045,392	-2.4	3
M&I Marshall & lisley Bank	BBB-/Watch Pos			9,577,331		3
Oak Grove Commercial Mortgage LLC	NR			8,939,000	0.8	1
Financial Federal Savings Bank	NR			7.676.972	0.6	1
M&T Realty Capital Corp.	A-/Negative			4,055,303	0.3	1
Total				1,191,595,324	100.0	90
NBNot rated						
Loan origination dates						
Loans representing 50.4% of the	pool balance	were origin	nated in the	e past six months	s from the	cut-off date, and
100% were originated in the pas	-			1		,
Collateral quality						
Based on our analysis, the portfo					-	
constant of 7.92% and a DSCR			-			
& Poor's DSCR reflects the adju	stments that w	vere made t	o the bank	er's underwritter	n net cash	flow (NCF) of the
properties based on the propertie	es' historical a	nd projecte	d operating	g statements, thi	d-party re	ports, and the asset
competitive positions in their res	pective marke	ts.	······			
······		······				

100

Presale: FREMF 2011 K14 Mortgage Trust

On a weighted average basis, we reduced the portfolio's NCF by 3.4%. This decrease reflects typical adjustments to rental rates, occupancy levels, operating expenses, and capital expenditure reserves.

For the pool, Standard & Poor's weighted average beginning LTV ratio is 89.9%, and the ending LTV ratio is

77.6%. We applied a weighted average capitalization rate of 8.52% to our NCF. The capitalization rates are a function of each property's asset type, quality, tenancy, position in the competitive set, and current and future market conditions (see table 3 for additional information regarding our analysis of the various property types' cash-flow and valuation).

Table 3

Cash Flow Analysis And Valuation

	% of pool	DSCR (x)(i)	% NGF diff.(ii)	Cap rate (%)	Beg. LTV ratio (%)	End. LTV ratio (%)	Value per unit (\$)
Property type Multifamily/garden	56.3	1,20	(3.0)	8,36	91.1	79.2	78,948
Moltifamily/mid rise	7.3	1.13	(1.4)	8.28	96.0	80.2	157,748
Multifamily/co-op	7.1	2.20	(11.9)	8.00	51.0	51.0	525,868
Multifamily/student	7.0	1.16	(1.6)	8.71	93.9	80.4	38,919
Assisted living	6.4	1.20	(3.6)	10.59	89.5	73.5	126,075
Multifamily/garden and tov		1.04	(9.1)	8.46	105.3	87.6	51,987
Multifamily/low rise	4.0	1.08	0.8	8.34	101.3		107,821
Multifamily/townhome	3.5	1.10	(2.7)	8.28	97.8	81.5	106,352
Multifamily/high rise	2.5	1.21	(0.6)	8.51	90.8	76.7	47,559
Independent living	1.3	1.31	3.2	9.75	87.3	72.9	147,268
Multifamily/senior housing		1.16	(2.8)	8.36	92.8	84.7	140,485
Total	100.0	1.25	(3.4)	8.52	89.9	77.6	118,210
An individual who is sponsor concentration	^						
Table 4					· · · · ·		
Sponsor Concentratio			-1				
Sponsor Concentratio Borrower Pooled trust	balance (mil. S) No. of						
Sponsor Concentration Borrower Pooled trust Largest	balance (mil. S) No. of 116.7	5 5	1.8				
Sponsor Concentratio Borrower Pooled trust Largest Top five	balance (mil. S) No. of 116.7 317.1	<u> </u>	1.8				
Sponsor Concentration Borrower Pooled trust Largest Top five Top 10	balance (mil. S) No. of 116.7	5 5	1.8				
Sponsor Concentration Borrower Pooled trust Largest Top five Top 10 Top 10 loans	balance (mil. S) No. of 116.7 317.1 463.8	5 5 9 26 14 36	1.8 .6 .9				
Sponsor Concentration Borrower Pooled trust Largest Top five Top 10 Top 10 loans	balance (mil. S) No. of 116.7 317.1 463.8	5 5 9 26 14 36	1.8 .6 .9				
Sponsor Concentration Borrower Pooled trust Largest Top five Top 10 Top 10 loans For a summary of the	balance (mil. S) No. of 116.7 317.1 463.8	5 5 9 26 14 36	1.8 .6 .9				
Sponsor Concentration Borrower Pooled trust Largest Top five Top 10 Top 10 loans For a summary of the	balance (mil. S) No. of 116.7 317.1 463.8	5 5 9 26 14 36	1.8 .6 .9				
Sponsor Concentratio Borrower Pooled trust Largest Top five Top 10 Top 10 loans For a summary of the Fable 5	balance (mil. S) No. of 116.7 317.1 463.8	5 5 9 26 14 36	1.8 .6 .9 te 5.	% NCF diff.(ii)	Cap Beg Fate (%)	. LTV End. L (%) (1	rv Value per %) unit (\$)
Sponsor Concentration Borrower Pooled trust Largest Top tive Top 10 Top 10 loans For a summary of the Fable 5 Top 10 Loans	balance (mil. S) No. of 116.7 317.1 463.8 top 10 loans in the	5 9 9 26 14 36 pool, see tab	1.8 		rate (%)		%) unit (\$)
Borrower Pooled trust Largest Top five Top 10 Top 10 loans For a summary of the Table 5 Top 10 Loans Property name	balance (mil. S) No. of 116.7 317.1 463.8 top 10 loans in the Property type	5 5 9 26 14 36 pool, see tab	18 .6 .9 1e 5. DSCR (x)(i) 2.20	diff.(ii)	řáte (%) 8.00	(%) ('	%) unit (\$) 99 525,868
Sponsor Concentration Borrower Pooled trust Largest Top five Top 10 Top 10 loans For a summary of the Table 5 Top 10 Loans Property name Ocean Towers	balance (mil. S) No. of 116.7 317.1 463.8 top 10 loans in the Property type Multifamily/coop	5 5 9 28 14 38 pool, see tab % of pool 7.1	18 .6 .9 1e 5. DSCR (x)(i) 2.20	diff.(ii) (11.9)	řáte (%) 8.00	(%) (' 50.99 50.	%) unit (\$) 99 525,868
Sponsor Concentration Borrower Pooled trust Largest Top five Top 10 Top 10 loans For a summary of the Table 5 Top 10 Loans Property name Ocean Towers	balance (mil. S) No. of 116.7 317.1 463.8 top 10 loans in the Property type Multifamily/coop Multifamily/garden	5 5 9 28 14 38 pool, see tab % of pool 7.1	18 .6 .9 1e 5. DSCR (x)(i) 2.20	diff.(ii) (11.9)	řáte (%) 8.00	(%) (' 50.99 50.	%) unit (\$) 99 525,868

Presale: FREMF 2011-K14 Mortgage Trust

We then stressed each loan's NCF with standard haircuts by comparing the NCF to each loan's actual in-place debt service (see the Credit Evaluation section below). We applied the same capitalization rates by property type that we determined during our property analysis of the pool to arrive at stressed values. We assumed that loans with a DSCR below 1.00x and a LTV ratio above 100% term default, and loans with a LTV ratio above 100% default at maturity. In general, we calculated the principal losses for term defaults based on the difference between the outstanding beginning loan balance and the stressed value, plus two years lost interest and forcelosure expenses estimated at 5% of the stressed value. We calculated the principal losses for maturity losses based on the difference between the outstanding loan balance at maturity and the stressed value, plus forcelosure expenses estimated at 5% of the stressed value (see table 16 for a summary of the loss severities that these stresses might produce given the assumptions outlined above).

Table 16

'AAA' credit enhancement levels	10.500				
'AA-' credit enhancement levels	7.500				
'BBB' credit enhancement levels	N/A	-			
'B' credit enhancement levels	N/A				
NCF haircut assumption (%)(i)	(0)	(5)	(10)	(15)	(2
DSCR (x)	1.71	1.62	1.54	1.42	1.3
Trust pool loss (%)	(0.0)	(0.0)	(0.1)	(0.6)	(4.)

(i)We compared the NCF decline with the pool's most recent NOI estimate (adjusted for estimated TI/LCs and capital expenditure reserves). NCF--Net cash flow. DSCR-Debt service coverage ratio (based on the pool's actual debt service). NOI-Net operating income. TI/LCs-Tenant improvements and leasing commissions. N/A-Not-applicable

Credit Evaluation

Our analysis included the following:

• We conducted site inspections for 28 of the 90 properties, which secure 57.6% of the loan balance.

We analyzed 36 of the 90 loans, representing 67.5% of the pool balance.

· Our loan-level reviews included analyzing property-level operating statements and rent rolls for select loans and properties.

We reviewed third-party appraisal, environmental, and engineering reports for each of the select properties.

• We reviewed legal matters that we believe are relevant to our analysis, as outlined in our criteria. We completed a legal review of the three largest loans in the pool (14.4% of the pool balance). We reviewed the current drafts of

major transaction documents, including the offering circular, PSA, and other legal documents to verify

compliance with Standard & Poor's criteria and to understand the mechanics of the underlying loans and the transaction.

For more information on our analysis of the cash flow and valuation of the various property types, the top 10 loan characteristics, and Standard & Poor's DSCR and LTV ratio stratification ranges, see tables 17-20.

Table 17

Standard & Poor's	DSCR Range Base	ed On A Stressed Con	stant Of 7.92%	
 DSCR range (x)	No. of loans	Loan balance (\$)		÷
 Greater than 1.65		108,016,467	9.1	

Standard & Poor's | RatingsDirect on the Global Credit Portal | July 18, 2011

 $\frac{24}{24}$

Presale: FREME 2011 K14 Mortgage Trust

Standard & Poor's DSC	R Range Based Or	A Stressed Const	ant Of	
7.92% (cont.)				
1.60 to 1.64	1	6,897,920	0.6	
1.55 to 1.59	2	41,443,902	3.5	·
1 50 to 1 54	0	0	0	
1.45 to 1.49	2	7,116,449	0.6	
1.40 to 1.44	3	20,996,512	1.7	
1.35 to 1.39	33	15,170,645	1.3	· · · · · · · · · · · · · · · · · · ·
1.30 to 1.34	<u> </u>	37,434,486	3.1	· · · · · · · · · · · · · · · · · · ·
1.25 to 1.29	6	81,705,033	6.8	
1.20 to 1.24	10	156,756,650	13.2	
1.15 to 1.19	12	136,626,086	11.5	· · · ·
1.10 to 1.14	19	228,332,134	19.2	
1.05 to 1.09	14	199,298,002	16.7	<i>,</i>
1.00 to 1.04	5	77,742,358	6.5	
0.95 to 0.99	4	74,058,680	6.2	
0.90 to 0.94	0	0	0.0	· · · · ·
Less than 0.90	0	0	0.0	
Total	90	1,191,595,324	100.0	
DSCR-Debt service coverage ra	tio. NCF-Net cash flow.			
Table 18				
Standard & Poor's Beg	inning LTV Ratios			
Beginning LTV ratio range	***************************************			
Less than 50	00	<u>0</u>	0.0	
51 to 55	1	85,000,000	7.1	
56 to 60	0	0	0.0	
61 to 65	2	23,016,468	1.9	
66 to 70	2	13,502,679	1.1	
71 to 75	4_	48,515,012	4.1	
76 to 80		29,607,736		
	10	93,825,977	7.9	
86 to 90	12	182,070,192	15.3	
86 to 90 91 to 95	12 17	182,070,192 201,686,541	15.3 16.9	
86 to 90 91 to 95 96 to 100	12 17 19	182,070,192 201,686,541 186,000,225	15.3 16.9 15.6	
86 to 90 91 to 95 96 to 100 101 to 105	12 17 19 13	182,070,192 201,686,541 186,000,225 234,911,814	15.3 16.9 15.6 19.7	
86 to 90 91 to 95 96 to 100 101 to 105 106 to 110	12 17 19 13 2	182,070,192 201,686,541 186,000,225 234,911,814 47,440,000	15.3 16.9 15.6 19.7 4.0	
86 to 90 91 to 95 96 to 100 101 to 105 106 to 110 111 to 115	12 17 19 13 2 3	182,070,192 201,686,541 186,000,225 234,911,814	15.3 16.9 15.6 19.7 4.0 3.9	
86 to 90 91 to 95 96 to 100 101 to 105 106 to 110 111 to 115 116 to 120	12 17 19 13 2 3 0	182,070,192 201,686,541 186,000,225 234,911,814 47,440,000 46,018,680 0	15.3 16.9 15.6 19.7 4.0 3.9 0.0	
86 to 90 91 to 95 96 to 100 101 to 105 106 to 110 111 to 115 116 to 120	12 17 19 13 2 3 3 0 0	182,070,192 201,686,541 186,000,225 234,911,814 47,440,000 46,018,680 0 0	15.3 16.9 15.6 19.7 4.0 3.9	
86 to 90 91 to 95 96 to 100 101 to 105 106 to 110 111 to 115 116 to 120 Greater than 120 Total	12 17 19 13 2 3 0	182,070,192 201,686,541 186,000,225 234,911,814 47,440,000 46,018,680 0	15.3 16.9 15.6 19.7 4.0 3.9 0.0	
86 to 90 91 to 95 96 to 100 101 to 105 106 to 110 111 to 115 116 to 120 Greater than 120 Total	12 17 19 13 2 3 3 0 0	182,070,192 201,686,541 186,000,225 234,911,814 47,440,000 46,018,680 0 0	15.3 16.9 15.6 19.7 4.0 3.9 0.0 0.0	
86 to 90 91 to 95 96 to 100 101 to 105 106 to 110 111 to 115 116 to 120 Greater than 120 Total	12 17 19 13 2 3 3 0 0	182,070,192 201,686,541 186,000,225 234,911,814 47,440,000 46,018,680 0 0	15.3 16.9 15.6 19.7 4.0 3.9 0.0 0.0	2 2
91 to 95 96 to 100 101 to 105 106 to 110 111 to 115 116 to 120 Greater than 120	12 17 19 13 2 3 3 0 0	182,070,192 201,686,541 186,000,225 234,911,814 47,440,000 46,018,680 0 0	15.3 16.9 15.6 19.7 4.0 3.9 0.0 0.0	
86 to 90 91 to 95 96 to 100 101 to 105 106 to 110 111 to 115 116 to 120 Greater than 120 Total	12 17 19 13 2 3 3 0 0	182,070,192 201,686,541 186,000,225 234,911,814 47,440,000 46,018,680 0 0	15.3 16.9 15.6 19.7 4.0 3.9 0.0 0.0	

Table 19			
Standard & Poor's Ending	g LTV Ratios		
Ending LTV ratio range (%)	No. of loans	Loan balance (S)	% of pool
	Û.	0	0.0
0 to 50	2	22,237,415	1.9
51 to 55	3	0	0.0
56 to 60	4	0	0.0
61 to 65	4	152,813,690	12.8
66 to 70	5	51,597,296	4.3
71 to 75	10	109,263,451	9.2
76 to 80	15	181,392,531	15.2
81 to 85	30	349,860,097	29.4
86 to 90	13	250,372,165	21.0
91 to 95		62,479,278	5.2
96 to 100	1	11,5/9,401	1.0
101-to-105	0	0	0.0
106 to 110		0	0.0
111 to 115	0	0	0.0
116 to 120	0	9	0.0
Greater than 120	Ó	0	0.0
Total	90	1,191,595,324	100.0

ITV--Loan-to-value.

Standard & Poor'	s DSCR Range Ba	ised On An Actual D	eht Constant			
DSCR range (x)	No. of loans	Loan balance (\$)	% of pool	- 10 fi		
greater than 1.65		323,301,336	27.1			
1.60 to 1.64	3	23,171,551	1.9			
1.55 to 1.59	2	12,537,864	1.1			
1.50 to 1.54	4	26,435,368	2.2			
1.45 to 1.49	4	22,214,124	1.9			
1.40 to 1.44	5	69,128,472	5.8			
1.35 to 1.39	11	169,280,873	14.2	-		
1.30 to 1.34	10-	107,308,558	9.0			
1.25 to 1.29	15	171,106,876	14.4			
1.20 to 1.24		203,794,482	17.1			
1.15 to 1.19	3-	53,379,390	4.5			
1.10 to 1.14	1	9,936,430	0.8			
1.05 to 1.09	0	0	0.0			
1.00 to 1.04	0	0	0.0	· · · · · · · · · · · · · · · · · · ·		
0.95 to 0.99	0	0	0.0			
0.90 to 0.94	0	0	0.0		. .	
Less than 0.90	0	.0	0.0	andr.		
Total	90	1,191,595,324	100.0			

Standard & Poor's | RatingsDirect on the Global Credit Portal | July 18, 2011

26

SP-CMBS 00285216

÷

ate:




EXHIBIT EE

Rating Summary Record - Structured Finance Basic Transaction Information Easier Transaction Information Image: Colspan="2">Transaction Information Committee Type (check applicable or specify if "Other") New Issue Review I Review I Review I Review I Review I Review I I RAC I Committee Type (check applicable or specify if "Other") New York I I Other I RAC I Committee Purpose Ergal Issuer Name Morgan Stanley Capital I Trust 2011-C1 Issue/series Sape Office of Primary Analyst Primary New York Expected Closing Date February 28, 2011 BACK UP ANALYST Brian Snow Expected Closing Date February 28, 2011 Country (location of assets) USA Sovereign FC LT/Outlook/ST AAA/Stable/A-1+ General Product Type Conduit Fixed-Rate Primary Sub-Product Category Conduit Fixed-Rate Country RC Assessment Primary Sub-Product Type								
Several sector New Issue [X] Review [] RAC [] Committee Purpose Final Ratings Committee Purpose Final Ratings Legal Issuer Name Morgan Stanley Capital I Trust 2011-C1 Issue/series 2011-C1 S&P Office of Primary New York Analyst New York PRIMARY ANALYST Brian Snow Expected Closing Date February 28, 2011 February 28, 2011 Country (location of assets) USA Sovereign FC AAA/Stable/A-1+ General Product Type Country floc Additional State Product Type CMBS Sovereign LC AAA/Stable/A-1+ Sub-Product Type L17/Outlook/ST AAA/Stable/A-1+ Sub-Product Type Participant Information Rofe Company Role Company Rating (if applicable) Placement Agents Barto of Merril Lynch Sale Sellers Barto of America NA-A Trustee Corporation and Morgan Stanley Capital I Inc. Master Advices Inc. Sale Selers Barto of America NA-A Trustee </th <th>Rating Summary I</th> <th>Record -</th> <th>Structure</th> <th>ed Finan</th> <th>се</th> <th></th> <th></th>	Rating Summary I	Record -	Structure	ed Finan	се			
applicable or specify if (other) Specific issue Review I Other Committee Purpose Final Ratings Legal issuer Name Morgan Stanley Capital I Trust 2011-C1 Issue/series 2011-C1 S&P Office of Primary Analyst New York PRIMARY ANALYST Brian Snow Expected Closing Date February 28, 2011 BACK UP ANALYST Kuri Pollem Country (location of assets) USA Sovereign FC AAA/Stable/A-1+ Country Country (location of assets) USA Sovereign LC AAA/Stable/A-1+ Sub-Product Tage Conduit Fixed-Rate Primary Sub-Product Type Stable/A-1+ Sub-Pro								
applicable or specify if (other) Specific issue Review I Other Committee Purpose Final Ratings Legal issuer Name Morgan Stanley Capital I Trust 2011-C1 Issue/series 2011-C1 S&P Office of Primary Analyst New York PRIMARY ANALYST Brian Snow Expected Closing Date February 28, 2011 BACK UP ANALYST Kuri Pollem Country (location of assets) USA Sovereign FC AAA/Stable/A-1+ Country Country (location of assets) USA Sovereign LC AAA/Stable/A-1+ Sub-Product Tage Conduit Fixed-Rate Primary Sub-Product Type Stable/A-1+ Sub-Pro		en ser se	内保持 有能					
Other Specific issue Review I Other Committee Purpose Final Ratings Legal issuer Name Morgan Stanley Capital I Trust 2011-C1 Issue/series 2011-C1 S&P Office of Primary Analyst New York Expected Closing Date February 28, 2011 BACK UP ANALYST Brian Snow Expected Closing Date February 28, 2011 BACK UP ANALYST Kuri Pollem Country (location of assets) USA Sovereign FC LT/Outlook/ST AAA/Stable/A-1+ General Product Type CMBS Sovereign LC Country f6C Assessment Primary Sub-Product Type Conduit Fixed-Rate Participant Information Emerica Morgan Stanley Ending III Back Margan Stanley Ban of America Morgage Capital Comparts Bart of America Morgage Capital Corporation and Morgan Stanley Mortgage Capital Holdings LLC Stating (If applicable) Placement Agents Morgan Stanley Capital I Inc. Bart of America Morgage Capital Corporation and Morgan Stanley Mortgage Capital Holdings LLC Emerica Morgage Capital Corporation and Morgan Stanley Mortgage Capital Holdings LLC Emerica Morgan Stanley Mortgage Capital Holdings LLC Emerica Morgan Stanley Mortgage Capital Holdings LLC Emerica Morgan Stanley Mortgage		New Issue	[X]	Review	[]	RAC	[]]	
Image: Second State Sta			[]	Other				
Issue/series 2011-C1 S&P Office of Primary Analyst New York PRIMARY ANALYST Brian Snow BACK UP ANALYST Brian Snow Expected Closing Date February 28, 2011 BACK UP ANALYST Kurt Pollem Country (location of assets) USA Sovereign FC AAA/Stable/A-1+ LT/Outlook/ST AAA/Stable/A-1+ Sovereign LC AAA/Stable/A-1+ Sub-Product Category Conduit Fixed-Rate Country RC AAA/Stable/A-1+ Sub-Product Type Conduit Fixed-Rate Primary Sub-Product Type Rating (if applicable) Participant Information Rating (if applicable) Role Company Placement Agents Morgan Stanley Bac of America Morgage Capital Corporation and Morgan Stanley Morgage Capital Holdings LLC Depositor Morgan Stanley Capital 1 Inc. Master Servicer Bank of America, N.A. Trustee Weils Fargo Bank, N.A. Certificate Administrator Weils Fargo Bank, N.A. Special Servicer Midland Loan Services, Inc. Issuer's Counsel Kaye Scholer LLP & Cadwatader, Wickersham & Taft, Sidley Austin LLP Rating IRCEADMINERCESUME ADDITIONERSERIES Marker Additer	Committee Purpose	Final R	atings					
Issue/series 2011-C1 S&P Office of Primary Analyst New York PRIMARY ANALYST Brian Snow BACK UP ANALYST Brian Snow Expected Closing Date February 28, 2011 BACK UP ANALYST Kurt Pollem Country (location of assets) USA Sovereign FC AAA/Stable/A-1+ LT/Outlook/ST AAA/Stable/A-1+ Sovereign LC AAA/Stable/A-1+ Sub-Product Category Conduit Fixed-Rate Country RC AAA/Stable/A-1+ Sub-Product Type Conduit Fixed-Rate Primary Sub-Product Type Rating (if applicable) Participant Information Rating (if applicable) Role Company Placement Agents Morgan Stanley Bac of America Morgage Capital Corporation and Morgan Stanley Morgage Capital Holdings LLC Depositor Morgan Stanley Capital 1 Inc. Master Servicer Bank of America, N.A. Trustee Weils Fargo Bank, N.A. Certificate Administrator Weils Fargo Bank, N.A. Special Servicer Midland Loan Services, Inc. Issuer's Counsel Kaye Scholer LLP & Cadwatader, Wickersham & Taft, Sidley Austin LLP Rating IRCEADMINERCESUME ADDITIONERSERIES Marker Additer			和主义是不可能					
2011-C1 SAP Office of Primary Analyst New York PRIMARY ANALYST Brian Snow BACK UP ANALYST Kurt Pollern Sovereign FC AAA/Stable/A-1+ Country (location of assets) USA Sovereign FC AAA/Stable/A-1+ Country T&C AAA/Stable/A-1+ Sovereign FC AAA/Stable/A-1+ Sovereign FC AAA/Stable/A-1+ Sovereign LC AAA/Stable/A-1+ Sovereign LC Primary Sub-Product Category Country T&C AAA/Stable/A-1+ Sovereign LC Primary Sub-Product Type Role Company Rating (if applicable) Placement Agents BofA Merrill Lynch BofA Merrill Lynch Sellers Banc of America Morgan Stanley Mortgage Capital Holdings LLC Depositor Morgan Stanley Capital 1 Inc. Master Servicer Bank of America, N.A. Trustee Wells Fargo Bank, N.A. Special Servicer Midland Loan Services, Inc. Issuer's Counsel Kaye Scholer LIP & Cadwalader, Wickersham & Tat, Sidley Austin LLP Rating Resonmendation: thatwas presented toccommittee Rating Sidle Austin	Legal Issuer Name	Morgan Stan	ley Capital I	Trust 2011-C1		_		
Analyst New York Expected Closing Date February 28, 2011 PRIMARY ANALYST Brian Snow Expected Closing Date February 28, 2011 BACK UP ANALYST Kurt Pollem Image: Closing Date February 28, 2011 Country (location of assets) USA Image: Closing Date February 28, 2011 Sovereign FC LT/Outlook/ST AAA/Stable/A-1+ General Product Type CMBS Sovereign LC LT/Outlook/ST AAA/Stable/A-1+ Sub-Product Category Conduit Fixed-Rate Country T&C Assessment Primary Sub-Product Type Conduit Fixed-Rate Primary Sub-Product Type Role Company Rating (If applicable) Rating (If applicable) Primary Sub-Product Type Placement Agents Morgan Stanley Banc of America Mortgage Capital Corporation and Morgan Stanley Mortgage Capital Holdings LLC Depositor Morgan Stanley Capital I Inc. Master Servicer Bank of America, N.A. Implicable Implicable Trustee Wells Fargo Bank, N.A. Implicable Implicable Special Servicer Midland Loan Services, Inc. Implicable Implicable Rating/Recommendatuolity Signature Kaye Scholer LLP Implicable		2011-C1						
PRIMARY ANALYST Brian Snow Closing Date Perbruary 28, 2011 BACK UP ANALYST Kurt Pollem Image: Source of the second		New York						
Country (location of assets) USA Sovereign FC LT/Outlook/ST AAA/Stable/A-1+ General Product Type CMBS Sovereign LC LT/Outlook/ST AAA/Stable/A-1+ Sub-Product Category Conduit Fixed-Rate Country T&C Assessment Primary Sub-Product Type Primary Sub-Product Type Participant Information Rating (if applicable) Role Company Rating (if applicable) Placement Agents Morgan Stanley			·			te February 28	2011	
Sovereign FC LT/Outlook/ST AAA/Stable/A-1+ General Product Type CMBS Sovereign LC LT/Outlook/ST AAA/Stable/A-1+ Sub-Product Category Conduit Fixed-Rate Country T&C Assessment Primary Sub-Product Type Rating (if applicable) Rating (if applicable) Participant Information Company Rating (if applicable) Rating (if applicable) Placement Agents Morgan Stanley Image: Corporation and Morgan Stanley Mortgage Capital Holdings LLC Image: Corporation and Morgan Stanley Mortgage Capital Holdings LLC Depositor Morgan Stanley Capital I Inc. Image: Corporation and Morgan Stanley Mortgage Capital Holdings LLC Depositor Morgan Stanley Capital I Inc. Image: Corporation and Morgan Stanley Mortgage Capital Holdings LLC Depositor Morgan Stanley Capital I Inc. Image: Corporation and Morgan Stanley Mortgage Capital Holdings LLC Depositor Morgan Stanley Capital I Inc. Image: Corporation and Morgan Stanley Mortgage Capital Holdings LLC Special Servicer Midland Loan Services, Inc. Issuer's Counsel Issuer's Counsel Kaye Scholer LLP & Cadwalader, Wickersham & Taft, Sidley Austin LLP Image: Counter Counte	BACK UP ANALYST	Kurt Pollem	AT 1020 - 212 March 10	and the second second second	Catholic Branching and			
LT/Outiook/ST AAA/Stable/A-1+ General Product Type Conduit Fixed-Rate Sovereign LC AAA/Stable/A-1+ Sub-Product Category Conduit Fixed-Rate Country T&C AAA/Stable/A-1+ Sub-Product Category Conduit Fixed-Rate Participant Information Primary Sub-Product Type Rating (if applicable) Participant Information Company Rating (if applicable) Placement Agents Morgan Stanley Image: Corporation and Morgan Stanley Mortgage Capital Corporation and Morgan Stanley Mortgage Capital Holdings LLC Depositor Morgan Stanley Capital I Inc. Image: Capital Holdings LLC Depositor Morgan Stanley Capital I Inc. Image: Capital Fargo Bank, N.A. Certificate Administrator Wells Fargo Bank, N.A. Image: Capital Fargo Bank, N.A. Special Servicer Midland Loan Services, Inc. Issuer's Counsel Kaye Scholer LLP & Cadwalader, Wickersham & Taft, Sidley Austin LLP Image: Capital Holdings Capital Fargo Bank, N.A. Rating:Resemmendation Signature Stanley Stanley Stanley Capital Fixed Rates Stanley Rates Stanley Rates Stanley Rates Ra	Country (location of assets)	USA						
LT/Outlook/ST AAA/Stable/A-1* Sub-Product Category Conduct Pixed-Rate Country T&C Primary Sub-Product Type Primary Sub-Product Type Participant Information Rating (if applicable) Placement Agents Morgan Stanley Image: Sub-Product Category Placement Agents Morgan Stanley Image: Sub-Product Category Sellers BofA Merrill Lynch Sellers Sellers Banc of America Morgage Capital Corporation and Morgan Stanley Mortgage Capital Holdings LLC Depositor Morgan Stanley Capital I Inc. Master Servicer Bank of America, N.A. Image: Sub-Product Category Trustee Wells Fargo Bank, N.A. Special Servicer Issuer's Counsel Kaye Scholer LLP & Cadwalader, Wickersham & Taft, Sidley Austin LLP Image: Sub-Product Category Rating/Resemmendation Stanley Capital I Inc. Stanley Capital I Inc. Brian Snow Director Weikersham & Taft, Sidley Austin LLP Brian Snow Director 2/28/11	LT/Outlook/ST	AAA/Stable/A	\-1+	General Proc	luct Type	CMBS		
Assessment Printary Sub-Froudet Type Participant Information Role Role Company Rating (if applicable) Placement Agents Morgan Stanley BofA Merrill Lynch Sellers Sellers Banc of America Mortgage Capital Corporation and Morgan Stanley Mortgage Capital Holdings LLC Depositor Morgan Stanley Capital I Inc. Master Servicer Bank of America, N.A. Trustee Wells Fargo Bank, N.A. Certificate Administrator Wells Fargo Bank, N.A. Special Servicer Midland Loan Services, Inc. Issuer's Counsel Kaye Scholer LLP & Cadwalader, Wickersham & Taft, Sidley Austin LLP Rating/Recommendation/ Signature Trustes Proces, Inc. Brian's Now Director	LT/Outlook/ST	AAA/Stable/A	\-1 +	Sub-Product	Category	Conduit Fixed	it Fixed-Rate	
Participant Information Company Rating (if applicable) Role Company Rating (if applicable) Placement Agents Morgan Stanley Image: Company BofA Merrill Lynch BofA Merrill Lynch Image: Company Sellers Banc of America Mortgage Capital Corporation and Morgan Stanley Mortgage Capital Holdings LLC Image: Capital Holdings LLC Depositor Morgan Stanley Capital I Inc. Image: Capital Holdings LLC Depositor Morgan Stanley Capital I Inc. Image: Capital Holdings LLC Depositor Morgan Stanley Capital I Inc. Image: Capital Holdings LLC Depositor Morgan Stanley Capital I Inc. Image: Capital Holdings LLC Depositor Morgan Stanley Capital I Inc. Image: Capital Holdings LLC Depositor Morgan Stanley Capital I Inc. Image: Capital Holdings LLC Depositor Morgan Stanley Capital I Inc. Image: Capital Fargo Bank, N.A. Image: Capital Capital I Inc. Special Servicer Midland Loan Services, Inc. Image: Capital Capital Capital I Inc. Image: Capital Capital I Inc. Issuer's Counsel Kaye Scholer LLP & Cadwalader, Wickersham & Taft, Sidley Austin LLP Image: Capital I Inc. Image: Capital I Inc. R				Primary Sub-	Product Ty	pe		
Role Company Rating (if applicable) Placement Agents Morgan Stanley Image: Company BofA Merrill Lynch BofA Merrill Lynch Image: Company Sellers Banc of America Mortgage Capital Corporation and Morgan Stanley Mortgage Capital Holdings LLC Image: Company Depositor Morgan Stanley Capital Holdings LLC Image: Capital Holdings LLC Depositor Morgan Stanley Capital I Inc. Image: Capital Holdings LLC Depositor Morgan Stanley Capital I Inc. Image: Capital Holdings LLC Depositor Morgan Stanley Capital I Inc. Image: Capital Holdings LLC Depositor Morgan Stanley Capital I Inc. Image: Capital Holdings LLC Certificate Administrator Wells Fargo Bank, N.A. Image: Capital Servicer Issuer's Counsel Kaye Scholer LLP & Cadwalader, Wickersham & Taft, Sidley Austin LLP Image: Capital Holding Austin LLP Rating Recommendation Signature Image: Capital Active Spresented Rorcommittee Image: Capital Active Spresented Rorcommittee Brian Snow Director Image: Capital Active Spresented Rorcommittee Image: Capital Active Spresented Rorcommittee	Assossment					SKARNE / SILVE	n an the states of	
Placement Agents Morgan Stanley BofA Merrill Lynch BofA Merrill Lynch Sellers Banc of America Morgage Capital Corporation and Morgan Stanley Mortgage Capital Holdings LLC Depositor Morgan Stanley Capital I Inc. Master Servicer Bank of America, N.A. Trustee Wells Fargo Bank, N.A. Certificate Administrator Wells Fargo Bank, N.A. Special Servicer Midland Loan Services, Inc. Issuer's Counsel Kaye Scholer LLP & Cadwalader, Wickersham & Taft, Sidley Austin LLP Rating/Recommendation Signature How Spresented torcommittee Brian Snow Director	Participant Information							
BofA Merrill Lynch Sellers Banc of America Mortgage Capital Corporation and Morgan Stanley Mortgage Capital Holdings LLC Depositor Morgan Stanley Capital I Inc. Master Servicer Bank of America, N.A. Trustee Wells Fargo Bank, N.A. Certificate Administrator Wells Fargo Bank, N.A. Special Servicer Midland Loan Services, Inc. Issuer's Counsel Kaye Scholer LLP & Cadwalader, Wickersham & Taft, Sidley Austin LLP Rating/Recommendation Signature State Service Commendation that was presented to committee Brian Snow Director			Company					
Sellers Banc of America Mortgage Capital Corporation and Morgan Stanley Mortgage Capital Holdings LLC Depositor Morgan Stanley Capital I Inc. Master Servicer Bank of America, N.A. Trustee Wells Fargo Bank, N.A. Certificate Administrator Wells Fargo Bank, N.A. Special Servicer Midland Loan Services, Inc. Issuer's Counsel Kaye Scholer LLP & Cadwalader, Wickersham & Taft, Sidley Austin LLP Rating/Recommendation Signature Wickersham & Taft, Sidley Austin LLP Brian Snow Director	Placement Agents			and a second				
Corporation and Morgan Stanley Mortgage Capital Holdings LLC Depositor Master Servicer Bank of America, N.A. Trustee Wells Fargo Bank, N.A. Certificate Administrator Special Servicer Issuer's Counsel Kaye Scholer LLP & Cadwalader, Wickersham & Taft, Sidley Austin LLP Rating/Recommendation Signature FilterRAMPreflects/therating/recommendation/thatwas presented/to committee Brian Snow Director						1		
Master Servicer Bank of America, N.A. Trustee Wells Fargo Bank, N.A. Certificate Administrator Wells Fargo Bank, N.A. Special Servicer Midland Loan Services, Inc. Issuer's Counsel Kaye Scholer LLP & Cadwalader, Wickersham & Taft, Sidley Austin LLP Rating/Recommendation Signature Station Sta	Sellers		Corporation a	nd Morgan Sta	ge			
Master Servicer Bank of America, N.A. Trustee Wells Fargo Bank, N.A. Certificate Administrator Wells Fargo Bank, N.A. Special Servicer Midland Loan Services, Inc. Issuer's Counsel Kaye Scholer LLP & Cadwalader, Wickersham & Taft, Sidley Austin LLP Rating/Recommendation Signature Herein State Services InterRAMP:reflects/the:rating/recommendation/thatwas/presented/to/committee 1992/1992/1992/1992/1992/1992/1992/1992	Depositor		Mornan Stanl	ev Canital Line	•		+	
Trustee Wells Fargo Bank, N.A. Certificate Administrator Wells Fargo Bank, N.A. Special Servicer Midland Loan Services, Inc. Issuer's Counsel Kaye Scholer LLP & Cadwalader, Wickersham & Taft, Sidley Austin LLP Rating/Recommendation Signature Herein State S						+		
Certificate Administrator Wells Fargo Bank, N.A. Special Servicer Midland Loan Services, Inc. Issuer's Counsel Kaye Scholer LLP & Cadwalader, Wickersham & Taft, Sidley Austin LLP Rating/Recommendation Signature How Services and						-		
Issuer's Counsel Kaye Scholer LLP & Cadwalader, Wickersham & Taft, Sidley Austin LLP Rating Recommendation Signature The RAMP reflects the rating recommendation that was presented to committee Brian Snow Director	Certificate Administrator			and the second se				
Raung Recommendation Signature 11 1999 Austin LLP Raung Recommendation Signature 11 1999 Australia Presented to committee 1999 Australia								
The RAMP reflects the rating recommendation that was presented to committee 1111111111111111111111111111111111	Issuer's Counsel							
The RAMP reflects the rating recommendation that was presented to committee and the state of the	Danampraam	Contraction of the second		a state and the second	(<u>)</u>	Name in a statistic statistic	31128732417275	
Brian Snow 2/28/11			tion that was	presented	Committee			
i / (r) /			A	mi	ent		<u></u>	
Analyst Name (Print) Analyst Title Analyst Signature Date	Analyst Name (Print)	Analyst Title	/		ture	Date		

1

Template Date: Nov. 16, 2010

GC Internal Use Only



CONFIDENTIAL - FOIA TREATMENT REQUESTED

[Only add the following section if the RAMP template is used to document an SIR meeting.]

SPECIFIC ISSUE REVIEW RECOMMENDATION AND MEETING INFORMATION:

Abalysta	ndiChain Attestations						
Aniidi yoooga		Analyst	Chair				
The Chair As	ked About Conflicts of Interest at the Outset of the Committee:	Allalyst	YES				
	ee vote/decision conformed to the Ratings Committee Policy:		YES				
	assigned reflected application of criteria pertinent to this type of	YES	YES				
issuer/transa		123	123				
	nts identified on the Document Checklist are sufficient to support	YES	YES				
	cision, consistent with Ratings Services policies and criteria:						
	ked Rating Committee members, to the extent of their knowledge,		YES				
for the names of any former Rating Services Employees who are currently or							
	ed by this Issuer/Arranger, Obligor, Underwriter or Sponsors	•					
	cable) for the subject Rating Committee	ļ	1/50				
	of any former Rating Services Employees were identified, the ed the names to Compliance.		YES				
	resented to committee included the analysis presented in all	YES					
	e review and inter-group/department meetings and committees.	1					
	the relevant signed Analyst and Chairperson Statements from all						
inter-group n	neetings and committees.	1					
	models were used which contributed significantly to the	YES*	YES*				
	n of the rating level assigned or provided significant input to						
	a rating opinion: nplete Primary Analyst's and Chair's Statements						
TH TES CON	ipiele Filmary Analysi's ano chair's Statements	A CONTRACTOR OF THE	MARKAN AND THE				
	nalyst's Statements:						
	I(s) used for purposes of this rating, including input(s) and output ith Ratings Services Model Use Policy and analytical criteria.	(s) was appro	priate,				
	I used was either (check applicable):						
	Selected from the Approved Model Library, or						
· V	Alternative Procedures were employed.	-					
[X]							
c) Check app							
[]	No modifications were made as part of our analysis to the model(s) or to appro	ved				
	assumptions that departed from approved criteria, or	metions the	mtionalo for				
[X]	Certain modifications were made to the models or approved assumptions, the rationale for which is more fully described in (refer to RAMP section or an appendix describing the						
[^]	modifications and appropriate approvals consistent with the Model Use Policy).						
Chairpers	on's Statements:						
	ed the model(s) output(s) and based on the information presented	I to the comm	ittee,				
concluded (c	heck applicable):		•				
	The model(s) application appropriately represent(s) the transaction	n structure of	r the				
[X]	attributes evaluated, consistent with Ratings Services Model Use	Policy and an	alytical				
	criteria.						
[]	If applicable, the committee has taken into consideration any mod determination.	lel limitations	in its rating				
Brian Snow		2/28/2011					
	From som						
Analyst Nam	1-1-150	Date	· · ·				

CONFIDENTIAL - FOIA TREATMENT REQUESTED

SP-CMBS 00132671

4

Kurt Pollem	Senior Director		2/28/2011
	A second s	Mallen	
Chair Name (Print)		Chair Signature	Date

•

CONFIDENTIAL - FOIA TREATMENT REQUESTED

SP-CMBS 00132672

~5

Jane,

² B_h

.

From: Sent: To: Subject: Fisher, Lucienne Monday, July 11, 2011 8:58 PM Digney, James RE: DSC for presale

EXHIBIT FF

100

GOVERNMENT EXHIBIT <u>103</u> D-03302

Okay, I'll include it.

From: Digney, James Sent: Monday, July 11, 2011 8:58 PM To: Fisher, Lucienne Subject: Re: DSC for presale

I spoke with her and she wants to show both the dsc using stressed constant and the dsc using actual constant.

From: Fisher, Lucienne To: Digney, James Sent: Mon Jul 11 20:16:22 2011 Subject: DSC for presale

Did you ever find out if BD wants us to report the DSC based on the blend as well as the stressed constant?

Thanks.

Lucienne Fisher Associate Director Structured Finance Department 55 Water Street, 40th Floor New York, NY 10041 Phone: 212-438-4719 Iucienne fisher@standardandpoors.com

CONFIDENTIAL - FOIA TREATMENT REQUESTED



EXHIBIT GG

GOVERNMENT EXHIBIT 105 D-03302

From: Esaki, Howard Sent: Thursday, July 14, 2011 11:14:27 AM To: Jacob, David; Duka, Barbara; Osborne, Grace Subject: FW: (No Subject)

Parkius is in research at ms.

Sent with Good (www.good.com)

----Original Message-----From: Parkus, Richard [mailto:Richard.Parkus@morganstanley.com] Sent: Thursday, July 14, 2011 09:40 AM Eastern Standard Time To: Esaki, Howard Subject:

Howard,

The subordination levels S&P allowed on the GSMS 2011-GC4 deal are simply stunning. Makes me wonder about David Jacob's previous statements in the press about the worrisome slippage in underwriting quality.

Regards,

Richard Parkus, Executive Director Morgan Stanley | Research 1585 Broadway, 2nd Floor | New York, NY 10036 Phone: +1 212 761-1444 Richard.Parkus@morganstanley.com

NOTICE: Morgan Stanley is not acting as a municipal advisor and the opinions or views contained herein are not intended to be, and do not constitute, advice within the meaning of Section 975 of the Dodd-Frank-Wall-Street Reform and Consumer Protection Act. If you have received this communication in error, please destroy all electronic and paper copies and notify the sender immediately. Mistransmission is not intended to waive confidentiality or privilege. Morgan Stanley reserves the right, to the extent permitted under applicable law, to monitor electronic communications. This message is subject to terms available at the following link: http://www.morganstanley.com/disclaimers <http://www.morganstanley.com/disclaimers> . If you cannot access these links, please notify us by reply message and we will send the contents to you. By messaging with Morgan Stanley you consent to the foregoing.

100

CONFIDENTIAL - FOIA TREATMENT REQUESTED



From: Barnes, Susan Sent: Friday, July 15, 2011 01:32:26 PM To: Jacob, David Subject: RE: GS 2011-GC4 deal

EXHIBIT HH



Sure, I'll look into it what assumptions were used and what was published.

----Original Message----From: Jacob, David Sent: Friday, July 15, 2011 1:23 PM To: Barnes, Susan Subject: Fw: GS 2011-GC4 deal

I am getting many inquiries on this deal. Can u conduct a complete review please.

---- Original Message ----From: Penner, Ethan @ CBREInv NY <EPenner@cbreinvestors.com> To: Jacob, David Sent: Fri Jul 15 13:17:27 2011 Subject: GS 2011-GC4 deal

Dear Dave,

I hope this email finds u doing well. I'm in nY most of summer so let's get together. I'm perusing your writeup of the above-referenced deal and have a question. On P5 of the writeup your analyst says the beginning LTV is 87%, which I'm sure is the S+P assessment and not the loan appraisers'. Seemingly incongruously, you grant investment grade status to 96.25% of the deal, implying that you equate 84% LTV with investment grade risk. We both know this cannot be true, so I'm left to wonder whether you really believe the actual LTV is significantly lower.

Either way, this seems damn confusing. Thoughts?

Best,

Ethan

CONFIDENTIAL - FOIA TREATMENT REQUESTED

**** ****

,

Davio	d Jacob EXCERPT		EXHIBIT II	6/9/2014
	Page 1			Page 3
	UNITED STATES SECURITIES AND EXCHANGE COMMISSION	1 2	INDEX	
In	the Matter of:)	3 4	WITNESS EXAMINATION BY David Jacobs Mr. Leidenheimer, Jr	
) ſANDARD & POORS) File №. D-3302 MBS RATING)	5	EXHIBITS DESCRIPTION	PAGE
	,	7	273 Form 1662, subpoena	7
	ITNESS: DAVID JACOB	9	274 Document showing issuance	history 34
	AGES: 1 - 194	10	275 US CMBS Deals	55
PL	ACE: Room 421 Securities and Exchange Commission Brookfield Place, Suite 400	11	276 US Conduit Fusion Deals	55
	200 Vesey Street New York, New York 10281-1022	12	277 E-mail chain 8	7
DA	TE: June 9, 2014	13	278 E-mail from Neri Bukspan	121
		14	279 Fractions 179)
	The above-entitled matter came on for leotaped hearing at 1:04 p.m., pursuant to bpoena.	15 16		
50		17 18		
		19 20		
		21 22 23		
		23 24 25		
	Page 2			Page 4
1 AF	PPEARANCES:	1	PROCEEDINGS	
	n behalf of the Securities and Exchange Commission:	2 3	THE VIDEOGRAPHER: The tir p.m. on June 9, 2014. This marks the b	
4	ROBERT E. LEIDENHEIMER, JR., ESQ. REID A. MUOIO, ESQ. (Present where noted)	4	tape number one, the formal investigative	e testimony
5	Enforcement Division Securities and Exchange Commission	5	of David Jacob, being taken in the matter & Poors CMBS Ratings, investigation D	
6	Room 6404 100 F Street, N.E.	7	of the Securities and Exchange Commis	sion.
7 8	Washington, D.C. 20549	8 9	MR. LEIDENHEIMER: We are at 1:05 p.m. on June 9, 2014.	on the record
9	JOHN BADGER SMITH, ESQ. Enforcement Division	10	Mr. Jacob, will you raise your rig	ht
10	Securities and Exchange Commission 1801 California Street, Suite 1500	11	hand, please.	
11	Denver, Colorado 80202	12	Do you affirm that you will tell the	
12	MICHAEL OSNATO, ESQ. (Present where noted)	13 14	truth, the whole truth, and nothing but th THE WITNESS: Yes, I do.	e truth?
13	Enforcement Division Securities and Exchange Commission	15	MR. LEIDENHEIMER: You can	put your hand
14	Brookfield Place 200 Vesey Street	16	down.	1
	New York, New York 10281-1022	17	EXAMINATION	
15 16 Oi	n behalf of the Witness:	18	BY MR. LEIDENHEIMER:	
17	DAVID JACOB, pro se	19	Q. Would you please state and spe	ell your
18		20 21	full name for the record. A. David P. Jacob, D A V I D, P, J	ACOB
20	SO PRESENT: ANDREW RITCHIE, Videographer	22	Q. Mr. Jacob, I am Bob Leidenheir	
21 22		23	right is John Smith and across the table	•
23		24	Smith is Reid Muoio. We are all officers	
24		25	Commission for the purposes of this pro	

1 (Pages 1 to 4)

DIVERSIFIED REPORTING SERVICES (202) 467-9200

- -----

Г

6/9/2014

	n 100		m
	Page 109		Page 111
1	A. I think, as we said, there are a number	1	What the exact threshold is, I can't tell you, but if
2	of factors that would make an issuer choose one	2	it's more than 100 basis points, it is big, for sure.
3	rating agency versus the other, most importantly	3	50 basis points is still big enough, especially on a
4	would be probably profit on that particular	4	large size deal. If you have a 3 billion dollar
5	transaction. And depending upon the size of the	5	deal, 50 basis points on think about it, you can
б	transaction, the difference in the credit enhancement	6	do the duration math yourself, okay? If it's 50
7	of course magnifies the total amount of profit on	7	basis points, right, on say 80 percent of the deal is
8	that transaction.	8	Triple A, that's two-and-a-half billion dollars; you
9	So, again, the way the issuer is making	9	say the duration is like seven-year duration, I may
10	money, the more Triple A you can sell in a deal, the	10	be too old to do the math in my head anymore, but
11	more money you make, because it is being sold at a	11	it's quite a few million dollars in profitability.
12	lower interest rate than the underlying loans. And	12	Q. Okay. Can we agree that the difference
13	so the bigger size of the deal, and it's also more	13	between the credit enhancement from the blends and
14	total dollars of Triple A, so the more significant	14	the credit enhancement from the strict constants is
15	the difference in credit-enhancement level would be.	15	material, it is important?
16	In the days when things became crazy	16	A. Yes.
17	competitive in 2007, 2008, before the market blew up,	17	Q. Okay.
18	rating agencies were topping each other by dropping	18	A. To make it clear for whoever is going to
19	credit-enhancement loans by even 10 to 15 basis	19	listen to this tape: The rating agency doesn't
20	points, that would be enough to make an issuer go	20	profit, doesn't benefit from being 20 versus 14 and a
21	with one rating agencies versus another. So it's	21	half. That doesn't go to it, it goes to the issuer;
22	very, very small. Because then investors also were	22	that's the profit margin going to the issuer. It's
23	just buying the deal.	23	just that since the issuer is paying the rating
24	You know, this is the market restarting	24	agency, it would like to get the lowest credit
25	itself. I think there's an amount of credibility	25	enhancement as possible that's credible to investors,
	Page 110		Page 112
1	that was involved for investors too, so coming in	1	to make the most profit, and so it's likely to choose
2	with something very, very low just to gain market	2	that rating agency if it could, so it can maximize
3	share, but that rating agency could also be negative	3	its own profit.
4	for the issuer because they lacked credibility. So	1	
5		4	I'm sorry. Go ahead.
	it's a little bit more complicated down in that	4 5	I'm sorry. Go ahead. Q. When you learned during the July and
6	it's a little bit more complicated down in that start-up market. But certainly, this kind of	1	where the second s
	·	5	Q. When you learned during the July and
6	start-up market. But certainly, this kind of	5	Q. When you learned during the July and August time frame of the magnitude of the difference
6 7	start-up market. But certainly, this kind of difference is so many dollars. But then it is so big	5 G 7	Q. When you learned during the July and August time frame of the magnitude of the difference between the two methodologies, did it occur to you or
6 7 8	start-up market. But certainly, this kind of difference is so many dollars. But then it is so big that you also have this question about credibility by	5 6 7 8	Q. When you learned during the July and August time frame of the magnitude of the difference between the two methodologies, did it occur to you or did you have the thought that perhaps Ms. Duka should
6 7 8 9	start-up market. But certainly, this kind of difference is so many dollars. But then it is so big that you also have this question about credibility by the investment community.	(0 (0 S) (0 (0)	Q. When you learned during the July and August time frame of the magnitude of the difference between the two methodologies, did it occur to you or did you have the thought that perhaps Ms. Duka should have disclosed that in the July 18th teleconference
6 7 8 9 10	start-up market. But certainly, this kind of difference is so many dollars. But then it is so big that you also have this question about credibility by the investment community. It is also a question, as we discussed	5 w 7 w 0	Q. When you learned during the July and August time frame of the magnitude of the difference between the two methodologies, did it occur to you or did you have the thought that perhaps Ms. Duka should have disclosed that in the July 18th teleconference that was held to tell investors about how S&P had
6 7 8 9 10 11	start-up market. But certainly, this kind of difference is so many dollars. But then it is so big that you also have this question about credibility by the investment community. It is also a question, as we discussed off the record before, when you have multiple rating	5 6 7 8 9 10 1 11	Q. When you learned during the July and August time frame of the magnitude of the difference between the two methodologies, did it occur to you or did you have the thought that perhaps Ms. Duka should have disclosed that in the July 18th teleconference that was held to tell investors about how S&P had derived the rating for the Goldman deal?
6 7 8 9 10 11 12	start-up market. But certainly, this kind of difference is so many dollars. But then it is so big that you also have this question about credibility by the investment community. It is also a question, as we discussed off the record before, when you have multiple rating agencies on a transaction, you may not get to see	5 6 7 8 9 10 11 12	 Q. When you learned during the July and August time frame of the magnitude of the difference between the two methodologies, did it occur to you or did you have the thought that perhaps Ms. Duka should have disclosed that in the July 18th teleconference that was held to tell investors about how S&P had derived the rating for the Goldman deal? A. Well, my first inclination was for my
6 7 9 10 11 12 13	start-up market. But certainly, this kind of difference is so many dollars. But then it is so big that you also have this question about credibility by the investment community. It is also a question, as we discussed off the record before, when you have multiple rating agencies on a transaction, you may not get to see what one rating agency did, if they were more	5 6 7 8 9 10 11 12 13	 Q. When you learned during the July and August time frame of the magnitude of the difference between the two methodologies, did it occur to you or did you have the thought that perhaps Ms. Duka should have disclosed that in the July 18th teleconference that was held to tell investors about how S&P had derived the rating for the Goldman deal? A. Well, my first inclination was for my analyst. It could have been - I have seen deals
6 7 9 10 11 12 13 14	start-up market. But certainly, this kind of difference is so many dollars. But then it is so big that you also have this question about credibility by the investment community. It is also a question, as we discussed off the record before, when you have multiple rating agencies on a transaction, you may not get to see what one rating agency did, if they were more aggressive than another one, because the only ratings	5 6 7 8 9 0 1 1 2 3 4	Q. When you learned during the July and August time frame of the magnitude of the difference between the two methodologies, did it occur to you or did you have the thought that perhaps Ms. Duka should have disclosed that in the July 18th teleconference that was held to tell investors about how S&P had derived the rating for the Goldman deal? A. Well, my first inclination was for my analyst. It could have been — I have seen deals even back in the early 90's where the credit
6 7 8 9 10 11 12 13 14 15	start-up market. But certainly, this kind of difference is so many dollars. But then it is so big that you also have this question about credibility by the investment community. It is also a question, as we discussed off the record before, when you have multiple rating agencies on a transaction, you may not get to see what one rating agency did, if they were more aggressive than another one, because the only ratings that count or that show up, that are published I'm	5 6 7 8 9 0 1 1 2 3 4 5	Q. When you learned during the July and August time frame of the magnitude of the difference between the two methodologies, did it occur to you or did you have the thought that perhaps Ms. Duka should have disclosed that in the July 18th teleconference that was held to tell investors about how S&P had derived the rating for the Goldman deal? A. Well, my first inclination was for my analyst. It could have been – I have seen deals even back in the early 90's where the credit enhancement was a lot less than others. There is a
6 7 8 9 10 11 12 13 14 15 16	start-up market. But certainly, this kind of difference is so many dollars. But then it is so big that you also have this question about credibility by the investment community. It is also a question, as we discussed off the record before, when you have multiple rating agencies on a transaction, you may not get to see what one rating agency did, if they were more aggressive than another one, because the only ratings that count or that show up, that are published I'm guessing, I am an advocate but all the rating	$\begin{array}{c} 5 \\ 6 \\ 7 \\ 8 \\ 9 \\ 1 \\ 1 \\ 1 \\ 2 \\ 3 \\ 4 \\ 5 \\ 1 \\ 6 \\ \end{array}$	 Q. When you learned during the July and August time frame of the magnitude of the difference between the two methodologies, did it occur to you or did you have the thought that perhaps Ms. Duka should have disclosed that in the July 18th teleconference that was held to tell investors about how S&P had derived the rating for the Goldman deal? A. Well, my first inclination was for my analyst. It could have been – I have seen deals even back in the early 90's where the credit enhancement was a lot less than others. There is a variation, it's not always the same, every deal is
6 7 8 9 10 11 12 13 14 15 16 17 18 19	start-up market. But certainly, this kind of difference is so many dollars. But then it is so big that you also have this question about credibility by the investment community. It is also a question, as we discussed off the record before, when you have multiple rating agencies on a transaction, you may not get to see what one rating agency did, if they were more aggressive than another one, because the only ratings that count or that show up, that are published I'm guessing, I am an advocate but all the rating levels should have been published, no matter where they came out. Even though you will end up using the more conservative ones to get all the rating	$\begin{array}{c} 5 \\ 6 \\ 7 \\ 8 \\ 9 \\ 10 \\ 11 \\ 13 \\ 14 \\ 15 \\ 16 \\ 17 \\ 18 \\ 19 \\ \end{array}$	Q. When you learned during the July and August time frame of the magnitude of the difference between the two methodologies, did it occur to you or did you have the thought that perhaps Ms. Duka should have disclosed that in the July 18th teleconference that was held to tell investors about how S&P had derived the rating for the Goldman deal? A. Well, my first inclination was for my analyst. It could have been – I have seen deals even back in the early 90's where the credit enhancement was a lot less than others. There is a variation, it's not always the same, every deal is different. There could have been a legitimate reason why she achieved this. I hadn't studied the collateral, I hadn't studied the deal, and it wasn't
6 7 8 9 10 11 12 13 14 15 16 17 18 19 20	start-up market. But certainly, this kind of difference is so many dollars. But then it is so big that you also have this question about credibility by the investment community. It is also a question, as we discussed off the record before, when you have multiple rating agencies on a transaction, you may not get to see what one rating agency did, if they were more aggressive than another one, because the only ratings that count or that show up, that are published I'm guessing, I am an advocate but all the rating levels should have been published, no matter where they came out. Even though you will end up using the	$\begin{array}{c} 5 \\ 6 \\ 7 \\ 8 \\ 9 \\ 10 \\ 11 \\ 12 \\ 13 \\ 14 \\ 15 \\ 16 \\ 17 \\ 18 \\ 19 \\ 20 \end{array}$	 Q. When you learned during the July and August time frame of the magnitude of the difference between the two methodologies, did it occur to you or did you have the thought that perhaps Ms. Duka should have disclosed that in the July 18th teleconference that was held to tell investors about how S&P had derived the rating for the Goldman deal? A. Well, my first inclination was for my analyst. It could have been – I have seen deals even back in the early 90's where the credit enhancement was a lot less than others. There is a variation, it's not always the same, every deal is different. There could have been a legitimate reason why she achieved this. I hadn't studied the
6 7 8 9 10 11 12 13 14 15 16 17 18 19 20 21	start-up market. But certainly, this kind of difference is so many dollars. But then it is so big that you also have this question about credibility by the investment community. It is also a question, as we discussed off the record before, when you have multiple rating agencies on a transaction, you may not get to see what one rating agency did, if they were more aggressive than another one, because the only ratings that count or that show up, that are published I'm guessing, I am an advocate but all the rating levels should have been published, no matter where they came out. Even though you will end up using the more conservative ones to get all the rating	5 6 7 8 9 10 11 12 13 14 15 16 17 18 19 20	Q. When you learned during the July and August time frame of the magnitude of the difference between the two methodologies, did it occur to you or did you have the thought that perhaps Ms. Duka should have disclosed that in the July 18th teleconference that was held to tell investors about how S&P had derived the rating for the Goldman deal? A. Well, my first inclination was for my analyst. It could have been – I have seen deals even back in the early 90's where the credit enhancement was a lot less than others. There is a variation, it's not always the same, every deal is different. There could have been a legitimate reason why she achieved this. I hadn't studied the collateral, I hadn't studied the deal, and it wasn't
6 7 8 9 10 11 12 13 14 15 16 17 18 19 20	start-up market. But certainly, this kind of difference is so many dollars. But then it is so big that you also have this question about credibility by the investment community. It is also a question, as we discussed off the record before, when you have multiple rating agencies on a transaction, you may not get to see what one rating agency did, if they were more aggressive than another one, because the only ratings that count or that show up, that are published I'm guessing, I am an advocate but all the rating levels should have been published, no matter where they came out. Even though you will end up using the more conservative ones to get all the rating agencies, you know, at the same size of that tranche,	$\begin{array}{c} 5 \\ 6 \\ 7 \\ 8 \\ 9 \\ 10 \\ 11 \\ 12 \\ 13 \\ 14 \\ 15 \\ 16 \\ 17 \\ 18 \\ 9 \\ 21 \\ 1 \\ 22 \\ 22 \\ 1 \\ 22 \\ 2$	Q. When you learned during the July and August time frame of the magnitude of the difference between the two methodologies, did it occur to you or did you have the thought that perhaps Ms. Duka should have disclosed that in the July 18th teleconference that was held to tell investors about how S&P had derived the rating for the Goldman deal? A. Well, my first inclination was for my analyst. It could have been – I have seen deals even back in the early 90's where the credit enhancement was a lot less than others. There is a variation, it's not always the same, every deal is different. There could have been a legitimate reason why she achieved this. I hadn't studied the collateral, I hadn't studied the deal, and it wasn't my job to.
6 7 8 9 10 11 12 13 14 15 16 17 18 19 20 21 22 23	start-up market. But certainly, this kind of difference is so many dollars. But then it is so big that you also have this question about credibility by the investment community. It is also a question, as we discussed off the record before, when you have multiple rating agencies on a transaction, you may not get to see what one rating agency did, if they were more aggressive than another one, because the only ratings that count or that show up, that are published I'm guessing, I am an advocate but all the rating levels should have been published, no matter where they came out. Even though you will end up using the more conservative ones to get all the rating agencies, you know, at the same size of that tranche, you don't see that. So all you see are the ones that were actually used, and so, therefore, you get the most conservative rating agency. But this, of	567 8910 1011 1213 1415 1617 1819 201 221 222 23	Q. When you learned during the July and August time frame of the magnitude of the difference between the two methodologies, did it occur to you or did you have the thought that perhaps Ms. Duka should have disclosed that in the July 18th teleconference that was held to tell investors about how S&P had derived the rating for the Goldman deal? A. Well, my first inclination was for my analyst. It could have been – I have seen deals even back in the early 90's where the credit enhancement was a lot less than others. There is a variation, it's not always the same, every deal is different. There could have been a legitimate reason why she achieved this. I hadn't studied the collateral, I hadn't studied the deal, and it wasn't my job to. So when I first – when I got the note
6 7 8 9 10 11 12 13 14 15 16 17 18 19 20 21 22	start-up market. But certainly, this kind of difference is so many dollars. But then it is so big that you also have this question about credibility by the investment community. It is also a question, as we discussed off the record before, when you have multiple rating agencies on a transaction, you may not get to see what one rating agency did, if they were more aggressive than another one, because the only ratings that count or that show up, that are published I'm guessing, I am an advocate but all the rating levels should have been published, no matter where they came out. Even though you will end up using the more conservative ones to get all the rating agencies, you know, at the same size of that tranche, you don't see that. So all you see are the ones that were actually used, and so, therefore, you get the	$\begin{array}{c} 5 & 6 \\ 7 & 8 \\ 9 & 10 \\ 112 \\ 133 \\ 14 \\ 15 \\ 16 \\ 17 \\ 18 \\ 9 \\ 221 \\ 22 \end{array}$	Q. When you learned during the July and August time frame of the magnitude of the difference between the two methodologies, did it occur to you or did you have the thought that perhaps Ms. Duka should have disclosed that in the July 18th teleconference that was held to tell investors about how S&P had derived the rating for the Goldman deal? A. Well, my first inclination was for my analyst. It could have been – I have seen deals even back in the early 90's where the credit enhancement was a lot less than others. There is a variation, it's not always the same, every deal is different. There could have been a legitimate reason why she achieved this. I hadn't studied the collateral, I hadn't studied the deal, and it wasn't my job to. So when I first – when I got the note from Ethan, "let's go take a look at this, is it

28 (Pages 109 to 112)

DIVERSIFIED REPORTING SERVICES (202) 467-9200

	Page 113		Page 115
1	what's been going on in the marketplace; given that	1	that as a red flag, how come he wasn't brought in on
2	our own criteria had our little pool at like a 19 to	2	that.
3	20 percent, it looked fine, and I wasn't aware of the	3	Q. He may or may not have known at that
4	details at this point of the different methodologies.	4	time?
5	I didn't find that out until all this stuff started,	5	A. By the time he wrote the rebuttal to
6	the blended constant, the average, this and that, so	6	Susan he surely knew.
Ĩ	I didn't know.	7	Q. About the January
8	I mean, again, you could ask me if I	8	A. Yeah, because his rebuttal to Susan was
9	have seen this, I don't know exactly when in this	9	because Susan wrote a post mortem later, in
0	investigation they showed me this, but even having	10	September or October, when did she write that. This
1	seen this, someone said, "Well, if you use this	11	is way into the
2	methodology it was this," and you've got of	12	MR. SMITH: November.
3	course, it could very well be different, and that's	13	THE WITNESS: November.
.4	still okay if that's the criteria that the group	14	A. (Continuing.) So when Mark wrote his
5	voted on and they're following it, that's where it	15	rebuttal, he was way past that. He was probably at
.6	comes out. You get some heat from the marketplace,	16	the same meeting with Milano when Milano mentioned
.0	they say, "What are you doing over there," but if you	17	it.
.8	followed your criteria consistently, that's it.	18	
9	ne her her seine der seine der eine einer eine einer eine eine einer einen eine eine	19	So I'm just surprised I think I
.9 10	There's nothing else to say.	20	mentioned to Mark, I think I said, "I missed it." He
.0 !1	It could have been at the other end. We	20	said, "Yeah, you missed it."
	could have lost the transaction. It could have come	-	He had enough other issues to discuss,
2	out at 28 percent and that's it. I'd get heat from	22	he wasn't focused on the January if it was brought
3	McGraw-Hill, "Why did you lose the transaction?" So,	23	up in January. He probably still never saw the
24	but if you follow the criteria I don't have any	24	wording of this, because I haven't until today.
25	choice, I just need to know whether there was an	25	Q. Let me ask you one more question about
	Page 114		Page 116
1	error	\$ 1	
		1	Exhibit 73. You actually pointed this out yourself,
2	Q. Okay. Let me go back also to something	2	Exhibit 73. You actually pointed this out yourself, where you mentioned that Ms. Duka points out that
2	Q. Okay. Let me go back also to something	2	where you mentioned that Ms. Duka points out that
2 3	Q. Okay. Let me go back also to something you said when you were talking about the January 2011	2 3	where you mentioned that Ms. Duka points out that they lost deals due to criteria?
2 3 4	Q. Okay. Let me go back also to something you said when you were talking about the January 2011 investigation by Ms. Barnes, you said you learned	2 3 4	where you mentioned that Ms. Duka points out that they lost deals due to criteria? A. Yes.
2 3 4 5	Q. Okay. Let me go back also to something you said when you were talking about the January 2011 investigation by Ms. Barnes, you said you learned about it in a meeting with Pat Milano in July?	2345	where you mentioned that Ms. Duka points out that they lost deals due to criteria? A. Yes. Q. Is that consistent with interactions you
2 3 4 5 6	 Q. Okay. Let me go back also to something you said when you were talking about the January 2011 investigation by Ms. Barnes, you said you learned about it in a meeting with Pat Milano in July? A. Yes. 	2 3 4 5 6	 where you mentioned that Ms. Duka points out that they lost deals due to criteria? A. Yes. Q. Is that consistent with interactions you had with Ms. Duka or your understanding of her view
2 4 5 6 7	 Q. Okay. Let me go back also to something you said when you were talking about the January 2011 investigation by Ms. Barnes, you said you learned about it in a meeting with Pat Milano in July? A. Yes. Q. What did he say about it? 	234567	 where you mentioned that Ms. Duka points out that they lost deals due to criteria? A. Yes. Q. Is that consistent with interactions you had with Ms. Duka or your understanding of her view of the marketplace, that they were losing deals
2 4 5 7 8 9	 Q. Okay. Let me go back also to something you said when you were talking about the January 2011 investigation by Ms. Barnes, you said you learned about it in a meeting with Pat Milano in July? A. Yes. Q. What did he say about it? A. He just said, he wasn't fully presenting 	2345678	 where you mentioned that Ms. Duka points out that they lost deals due to criteria? A. Yes. Q. Is that consistent with interactions you had with Ms. Duka or your understanding of her view of the marketplace, that they were losing deals because of criteria?
2 4 5 6 7 8 9	 Q. Okay. Let me go back also to something you said when you were talking about the January 2011 investigation by Ms. Barnes, you said you learned about it in a meeting with Pat Milano in July? A. Yes. Q. What did he say about it? A. He just said, he wasn't fully presenting it, he just mentioned off the cuff that we got some 	23456789	 where you mentioned that Ms. Duka points out that they lost deals due to criteria? A. Yes. Q. Is that consistent with interactions you had with Ms. Duka or your understanding of her view of the marketplace, that they were losing deals because of criteria? A. Can you please restate the question?
2 4 5 6 7 8 9	 Q. Okay. Let me go back also to something you said when you were talking about the January 2011 investigation by Ms. Barnes, you said you learned about it in a meeting with Pat Milano in July? A. Yes. Q. What did he say about it? A. He just said, he wasn't fully presenting it, he just mentioned off the cuff that we got some employee complaints back in January. He didn't dwell 	23456789910	 where you mentioned that Ms. Duka points out that they lost deals due to criteria? A. Yes. Q. Is that consistent with interactions you had with Ms. Duka or your understanding of her view of the marketplace, that they were losing deals because of criteria? A. Can you please restate the question? Q. Yes. What I am trying to ask you is:
2 3 4 5 6 7 8 9 10	 Q. Okay. Let me go back also to something you said when you were talking about the January 2011 investigation by Ms. Barnes, you said you learned about it in a meeting with Pat Milano in July? A. Yes. Q. What did he say about it? A. He just said, he wasn't fully presenting it, he just mentioned off the cuff that we got some employee complaints back in January. He didn't dwell on it, but it just caught my attention. 	2 3 4 5 6 7 8 9 10 1 1 1	 where you mentioned that Ms. Duka points out that they lost deals due to criteria? A. Yes. Q. Is that consistent with interactions you had with Ms. Duka or your understanding of her view of the marketplace, that they were losing deals because of criteria? A. Can you please restate the question? Q. Yes. What I am trying to ask you is: Is her mention that they lost deals because of
2 3 4 5 6 7 8 9 10 11 2 .3	 Q. Okay. Let me go back also to something you said when you were talking about the January 2011 investigation by Ms. Barnes, you said you learned about it in a meeting with Pat Milano in July? A. Yes. Q. What did he say about it? A. He just said, he wasn't fully presenting it, he just mentioned off the cuff that we got some employee complaints back in January. He didn't dwell on it, but it just caught my attention. Q. Did he mention that it was the exact 	2 3 4 5 6 7 8 9 10 11 12	 where you mentioned that Ms. Duka points out that they lost deals due to criteria? A. Yes. Q. Is that consistent with interactions you had with Ms. Duka or your understanding of her view of the marketplace, that they were losing deals because of criteria? A. Can you please restate the question? Q. Yes. What I am trying to ask you is: Is her mention that they lost deals because of criteria in this e-mail, is that consistent with
2 3 4 5 6 7 8 9 .0 .1 .2 .3 .4	 Q. Okay. Let me go back also to something you said when you were talking about the January 2011 investigation by Ms. Barnes, you said you learned about it in a meeting with Pat Milano in July? A. Yes. Q. What did he say about it? A. He just said, he wasn't fully presenting it, he just mentioned off the cuff that we got some employee complaints back in January. He didn't dwell on it, but it just caught my attention. Q. Did he mention that it was the exact same issue that was the focus of the July, August – 	2 3 4 5 6 7 8 9 0 11 12 13	 where you mentioned that Ms. Duka points out that they lost deals due to criteria? A. Yes. Q. Is that consistent with interactions you had with Ms. Duka or your understanding of her view of the marketplace, that they were losing deals because of criteria? A. Can you please restate the question? Q. Yes. What I am trying to ask you is: Is her mention that they lost deals because of criteria in this e-mail, is that consistent with interactions that you had with her?
2 3 4 5 6 7 8 9 .0 .1 .2 .3 .4 .5	 Q. Okay. Let me go back also to something you said when you were talking about the January 2011 investigation by Ms. Barnes, you said you learned about it in a meeting with Pat Milano in July? A. Yes. Q. What did he say about it? A. He just said, he wasn't fully presenting it, he just said, he wasn't fully presenting it, he just caught my attention. Q. Did he mention that it was the exact same issue that was the focus of the July, August – A. I think so, otherwise he wouldn't have 	2 3 4 5 6 7 8 9 10 1 1 1 1 3 4	 where you mentioned that Ms. Duka points out that they lost deals due to criteria? A. Yes. Q. Is that consistent with interactions you had with Ms. Duka or your understanding of her view of the marketplace, that they were losing deals because of criteria? A. Can you please restate the question? Q. Yes. What I am trying to ask you is: Is her mention that they lost deals because of criteria in this e-mail, is that consistent with interactions that you had with her? A. I can't think of a specific meeting in
2 3 4 5 6 7 8 9 .0 .1 .2 .3 4 .5 .6	 Q. Okay. Let me go back also to something you said when you were talking about the January 2011 investigation by Ms. Barnes, you said you learned about it in a meeting with Pat Milano in July? A. Yes. Q. What did he say about it? A. He just said, he wasn't fully presenting it, he just mentioned off the cuff that we got some employee complaints back in January. He didn't dwell on it, but it just caught my attention. Q. Did he mention that it was the exact same issue that was the focus of the July, August – A. I think so, otherwise he wouldn't have brought it up. I think so. So I was taken aback. 	2 3 4 5 6 7 8 9 10 11 12 13 14 15	 where you mentioned that Ms. Duka points out that they lost deals due to criteria? A. Yes. Q. Is that consistent with interactions you had with Ms. Duka or your understanding of her view of the marketplace, that they were losing deals because of criteria? A. Can you please restate the question? Q. Yes. What I am trying to ask you is: Is her mention that they lost deals because of criteria in this e-mail, is that consistent with interactions that you had with her? A. I can't think of a specific meeting in time, but I would feel that was consistent.
2 3 4 5 6 7 8 9 10 11 2 3 4 5 6 7	 Q. Okay. Let me go back also to something you said when you were talking about the January 2011 investigation by Ms. Barnes, you said you learned about it in a meeting with Pat Milano in July? A. Yes. Q. What did he say about it? A. He just said, he wasn't fully presenting it, he just mentioned off the cuff that we got some employee complaints back in January. He didn't dwell on it, but it just caught my attention. Q. Did he mention that it was the exact same issue that was the focus of the July, August – A. I think so, otherwise he wouldn't have brought it up. I think so. So I was taken aback. I think I asked Mark Adelson, "Did you 	2 3 4 5 6 7 8 9 10 11 12 13 14 15 16 15 16	 where you mentioned that Ms. Duka points out that they lost deals due to criteria? A. Yes. Q. Is that consistent with interactions you had with Ms. Duka or your understanding of her view of the marketplace, that they were losing deals because of criteria? A. Can you please restate the question? Q. Yes. What I am trying to ask you is: Is her mention that they lost deals because of criteria in this e-mail, is that consistent with interactions that you had with her? A. I can't think of a specific meeting in time, but I would feel that was consistent. Q. Okay.
2 3 4 5 6 7 8 9 10 12 3 4 5 6 7 8 9 10 12 3 4 5 6 7 8 9 10 12 3 4 5 8 9 10 12 3 4 5 8 9 10 12 12 14 5 8 9 10 12 14 12 12 14 12 14 12 14 12 14 12 14 12 14 14 14 14 14 14 14 14 14 14 14 14 14	 Q. Okay. Let me go back also to something you said when you were talking about the January 2011 investigation by Ms. Barnes, you said you learned about it in a meeting with Pat Milano in July? A. Yes. Q. What did he say about it? A. He just said, he wasn't fully presenting it, he just mentioned off the cuff that we got some employee complaints back in January. He didn't dwell on it, but it just caught my attention. Q. Did he mention that it was the exact same issue that was the focus of the July, August – A. I think so, otherwise he wouldn't have brought it up. I think so. So I was taken aback. I think I asked Mark Adelson, "Did you know about this?" 	2 3 4 5 6 7 8 9 10 11 12 13 14 15 16 17	 where you mentioned that Ms. Duka points out that they lost deals due to criteria? A. Yes. Q. Is that consistent with interactions you had with Ms. Duka or your understanding of her view of the marketplace, that they were losing deals because of criteria? A. Can you please restate the question? Q. Yes. What I am trying to ask you is: Is her mention that they lost deals because of criteria in this e-mail, is that consistent with interactions that you had with her? A. I can't think of a specific meeting in time, but I would feel that was consistent. Q. Okay. A. But you said discussed before, earlier,
2 3 4 5 6 7 8 9 .0 .1 2 3 4 5 6 7 8 9 .0 .1 2 3 4 5 6 7 8 9 .0 .1 2 3 4 5 6 7 8 9 .0 .1 2 3 4 5 6 7 8 9 .0 1 2 5 6 7 8 9 .0 1 2 5 6 7 8 9 .0 1 2 5 6 7 8 9 .0 1 2 8 9 .0 1 2 5 .0 1 2 8 9 .0 1 2 .0 1 2 .0 1 2 .0 1 .0 1 .0 1 .0	 Q. Okay. Let me go back also to something you said when you were talking about the January 2011 investigation by Ms. Barnes, you said you learned about it in a meeting with Pat Milano in July? A. Yes. Q. What did he say about it? A. He just said, he wasn't fully presenting it, he just mentioned off the cuff that we got some employee complaints back in January. He didn't dwell on it, but it just caught my attention. Q. Did he mention that it was the exact same issue that was the focus of the July, August – A. I think so, otherwise he wouldn't have brought it up. I think so. So I was taken aback. I think I asked Mark Adelson, "Did you know about this?" 	2 3 4 5 6 7 8 9 10 11 12 13 14 15 16 17 18	 where you mentioned that Ms. Duka points out that they lost deals due to criteria? A. Yes. Q. Is that consistent with interactions you had with Ms. Duka or your understanding of her view of the marketplace, that they were losing deals because of criteria? A. Can you please restate the question? Q. Yes. What I am trying to ask you is: Is her mention that they lost deals because of criteria in this e-mail, is that consistent with interactions that you had with her? A. I can't think of a specific meeting in time, but I would feel that was consistent. Q. Okay. A. But you said discussed before, earlier,
2 3 4 5 6 7 8 9 0 11 2 3 4 5 6 7 8 9 0 11 2 3 4 5 6 7 8 9 0 12 3 4 5 6 7 8 9 0 12 3 4 5 6 7 8 9 0 12 3 4 5 6 7 8 9 0 12 5 6 6 7 8 9 0 12 12 12 12 12 12 12 12 12 12 12 12 12	 Q. Okay. Let me go back also to something you said when you were talking about the January 2011 investigation by Ms. Barnes, you said you learned about it in a meeting with Pat Milano in July? A. Yes. Q. What did he say about it? A. He just said, he wasn't fully presenting it, he just mentioned off the cuff that we got some employee complaints back in January. He didn't dwell on it, but it just caught my attention. Q. Did he mention that it was the exact same issue that was the focus of the July, August – A. I think so, otherwise he wouldn't have brought it up. I think so. So I was taken aback. I think I asked Mark Adelson, "Did you know about this?" 	2 3 4 5 6 7 8 9 10 11 12 13 14 15 16 17 18 19	 where you mentioned that Ms. Duka points out that they lost deals due to criteria? A. Yes. Q. Is that consistent with interactions you had with Ms. Duka or your understanding of her view of the marketplace, that they were losing deals because of criteria? A. Can you please restate the question? Q. Yes. What I am trying to ask you is: Is her mention that they lost deals because of criteria in this e-mail, is that consistent with interactions that you had with her? A. I can't think of a specific meeting in time, but I would feel that was consistent. Q. Okay. A. But you said discussed before, earlier, I think it is known throughout structured finance or CMBS or the complaints I was getting from the analysts from Europe on counter-party criteria, we
2 3 4 5 6 7 8 9 0 1 2 3 4 5 6 7 8 9 0 1 2 3 4 5 6 7 8 9 0 1 2 3 4 5 6 7 8 9 0 1	 Q. Okay. Let me go back also to something you said when you were talking about the January 2011 investigation by Ms. Barnes, you said you learned about it in a meeting with Pat Milano in July? A. Yes. Q. What did he say about it? A. He just said, he wasn't fully presenting it, he just mentioned off the cuff that we got some employee complaints back in January. He didn't dwell on it, but it just caught my attention. Q. Did he mention that it was the exact same issue that was the focus of the July, August – A. I think so, otherwise he wouldn't have brought it up. I think so. So I was taken aback. I think I asked Mark Adelson, "Did you know about this?" "I didn't know about it." So, that's why, I know in the discussion you have a memo from Susan Barnes and a subsequent memo from Mark, I was surprised that neither of them 	2 3 4 5 6 7 8 9 10 11 12 13 14 15 16 17 18 19 20	 where you mentioned that Ms. Duka points out that they lost deals due to criteria? A. Yes. Q. Is that consistent with interactions you had with Ms. Duka or your understanding of her view of the marketplace, that they were losing deals because of criteria? A. Can you please restate the question? Q. Yes. What I am trying to ask you is: Is her mention that they lost deals because of criteria in this e-mail, is that consistent with interactions that you had with her? A. I can't think of a specific meeting in time, but I would feel that was consistent. Q. Okay. A. But you said discussed before, earlier, I think it is known throughout structured finance or CMBS or the complaints I was getting from the analysts from Europe on counter-party criteria, we had a report on the business side, but you know, even
2 3 4 5 6 7 8 9 10 11 22 13 14 15 16 17 8 9 20 21 22	 Q. Okay. Let me go back also to something you said when you were talking about the January 2011 investigation by Ms. Barnes, you said you learned about it in a meeting with Pat Milano in July? A. Yes. Q. What did he say about it? A. He just said, he wasn't fully presenting it, he just mentioned off the cuff that we got some employee complaints back in January. He didn't dwell on it, but it just caught my attention. Q. Did he mention that it was the exact same issue that was the focus of the July, August – A. I think so, otherwise he wouldn't have brought it up. I think so. So I was taken aback. I think I asked Mark Adelson, "Did you know about this?" "I didn't know about it." So, that's why, I know in the discussion you have a memo from Susan Barnes and a subsequent memo from Mark, I was surprised that neither of them 	2 3 4 5 6 7 8 9 10 11 12 13 14 15 16 17 18 19 20 21	 where you mentioned that Ms. Duka points out that they lost deals due to criteria? A. Yes. Q. Is that consistent with interactions you had with Ms. Duka or your understanding of her view of the marketplace, that they were losing deals because of criteria? A. Can you please restate the question? Q. Yes. What I am trying to ask you is: Is her mention that they lost deals because of criteria in this e-mail, is that consistent with interactions that you had with her? A. I can't think of a specific meeting in time, but I would feel that was consistent. Q. Okay. A. But you said discussed before, earlier, I think it is known throughout structured finance or CMBS or the complaints I was getting from the analysts from Europe on counter-party criteria, we had a report on the business side, but you know, even though that's supposed to be coming up from the
2 4 5 6 7 8	 Q. Okay. Let me go back also to something you said when you were talking about the January 2011 investigation by Ms. Barnes, you said you learned about it in a meeting with Pat Milano in July? A. Yes. Q. What did he say about it? A. He just said, he wasn't fully presenting it, he just mentioned off the cuff that we got some employee complaints back in January. He didn't dwell on it, but it just caught my attention. Q. Did he mention that it was the exact same issue that was the focus of the July, August – A. I think so, otherwise he wouldn't have brought it up. I think so. So I was taken aback. I think I asked Mark Adelson, "Did you know about this?" "I didn't know about it." So, that's why, I know in the discussion you have a memo from Susan Barnes and a subsequent memo from Mark, I was surprised that neither of them 	2 3 4 5 6 7 8 9 10 11 12 13 14 15 16 17 18 19 20 21 22	 where you mentioned that Ms. Duka points out that they lost deals due to criteria? A. Yes. Q. Is that consistent with interactions you had with Ms. Duka or your understanding of her view of the marketplace, that they were losing deals because of criteria? A. Can you please restate the question? Q. Yes. What I am trying to ask you is: Is her mention that they lost deals because of criteria in this e-mail, is that consistent with interactions that you had with her? A. I can't think of a specific meeting in time, but I would feel that was consistent. Q. Okay. A. But you said discussed before, earlier, I think it is known throughout structured finance or CMBS or the complaints I was getting from the analysts from Europe on counter-party criteria, we had a report on the business side, but you know, even

29 (Pages 113 to 116)

DIVERSIFIED REPORTING SERVICES (202) 467-9200

			Page 191
	Page 189		
1	I don't think there's an exact number.	1	at 5:37.
2	MR. SMITH: Close enough?	2	After a discussion, we have decided to
3	THE WITNESS: Close enough.	3	adjourn for the evening and resume tomorrow at 9:00.
4	MR. SMITH: Okay, got it.	4	Mr. Jacob, thank you very much and we
5	BY MR. LEIDENHEIMER:	5	will see you in the morning.
6	Q. Just so I am sure, because I am not sure	6	THE WITNESS: Thank you.
7	I was paying close enough attention to that, your	7	MR. LEIDENHEIMER: We are off the
8	understanding is that the difference between the	8	record at 5:37.
9	credit enhancement that was produced by the blend and	9	(Time noted: 5:37 p.m.)
10	the credit enhancement that was produced by the	10	
11	strict constant for the six deals that were actually	11	
12	rated, were all within the band that would be	12	
13	properly Triple A. So there is no significant	13	*
14	difference between those outcomes?	14	
15	A. Well, to answer your question, I don't	15	
16	know that.	16	
17	Q. Okay.	17	
18	A. I don't know that. I do know that that	18	144
19	by itself apparently was not enough to lead to a	19	
20	change in the rating on those transactions. I don't	20	
21	know, you know, whether or not there were other	21	
22	circumstances in those deals that made other factors	22	
23	maybe more important. I mean, no two deals are the	23	
24	same, so it's not everything else is lined up and	24	
25	it's all else equal. I don't know.	25	
	Page 190		Page 192
1	All I am pointing out to you is that the	1	
2	language is very carefully crafted to point out that	2	SCOPIST'S CERTIFICATE
3	it's not saying it was consistent. You asked me when	3	
4	we first started this session about consistency in	4	I, Sandra Tankoos, hereby certify that
5	ratings, that was an important point. We didn't	5	the foregoing transcript consisting of 195 pages is a
6	discuss at that time whether it's important to	6	complete, true and accurate transcript of the
7	consistently apply criteria, although the Code of	7	investigative hearing, held on June 9, 2014, at 200
8	Conduct says that you will; the issue at hand here is	8	Vesey Street, New York, New York, in the Matter of
9	that if you didn't apply criteria consistently, but	9	Standard & Poors CMBS Rating.
10	you ended up with a rating in the same spot, does	10	I further certify that this proceeding
11	that let you off the hook in terms of a	11	was reported by Margaret Eustace and that the
12	responsibility to consistently follow and disclose	12	foregoing transcript has been scoped by me.
13	the approach that you were using?	13	
14	So, this is a way of letting telling	14	
15	the marketplace: Well, the ratings didn't change	15	
16	anyway, so what do you care? Without saying to the	16	
17	outside, we didn't follow our own procedure, one way	17	Sandra Tankoos Date
18	or another.	18	
19	Q. Okay.	19	
20	MR. LEIDENHEIMER: I want to go off the	20	
1	record for a couple of minutes.	21	
121		1 ~ ~	
21		22	
22	THE VIDEOGRAPHER: The time now is 5:35	22	
22 23	THE VIDEOGRAPHER: The time now is 5:35 p.m., we are going off the record.	23	
22	THE VIDEOGRAPHER: The time now is 5:35		

48 (Pages 189 to 192)

DIVERSIFIED REPORTING SERVICES (202) 467-9200

. .

STANDARD &POOR'S

Global Credit Portal RatingsDirect



July 27, 2011

EXHIBIT JJ

Advanced Notice Of Proposed Criteria Change–U.S. CMBS Rating Methodology And Assumptions For Conduit/Fusion Pools

Primary Credit Analyst:

Mark Adelson, New York (1) 212-438-1075; mark_adelson@standardandpoors.com

(Editor's Note: Standard & Poor's published an updated version of this article on Aug. 5, 2011.)

NEW YORK (Standard & Poor's) July 27, 2011--Standard & Poor's Ratings Services is reviewing the application of our conduit/fusion CMBS criteria in relation to the calculation of debt service coverage ratios (DSCRs). The review was prompted by the discovery of potentially conflicting methods of calculation in use. We intend the review to harmonize the potentially conflicting methods without changing the overall calibration of the conduit/fusion CMBS criteria.

More specifically, Standard & Poor's started using two methods to calculate DSCRs in early 2011. Before that time, DSCRs used in the criteria were based on the worse of (i) actual debt service amounts and (ii) loan constants specified in the criteria article. Starting around January 2011, Standard & Poor's started using a simple average of the two methods in the analysis of new deals. Surveillance continued to use the earlier approach.

The review may result in multiple technical changes to the conduit/fusion CMBS criteria. Because of the early stage of the review, the potential impact on outstanding ratings is uncertain. Until the review is completed, Standard & Poor's will not assign new ratings to transactions that are based on the conduit/fusion criteria.

RELATED CRITERIA AND RESEARCH U.S. CMBS Rating Methodology And Assumptions For Conduit/Fusion Pools, Nov. 3, 2010

www.standardandpoors.com/ratingsdirect

Advanced Notice Of Proposed Criteria Change–U.S. CMBS Rating Methodology And Assumptions For Conduit/Fusion Pools

.

Standard & Poors | RatingsDirect on the Global Credit Portal | July 27, 2011

2

ē

Copyright © 2012 by Standard & Poor's Financial Services LLC. All rights reserved.

No content (including ratings, credit-related analyses and data, modal, software or other application or output therefrom) or any part thereof (Content) may be modified, reverse engineered, reproduced or distributed in any form by any means, or stored in a database or retrieval system, without the prior written permission of Standard & Poor's Financial Services LLC or its affiliates (collectively, S&P). The Content shall not be used for any unlawful or unauthorized purposes. S&P and any third-party providers, as well as their directors, officers, shareholders, employees or agents (collectively S&P Parties) do not guarantee the accuracy, completeness, timeliness or availability of the Content. S&P Parties are not responsible for any errors or omissions (negligent or otherwise), regardless of the cause, for the results obtained from the use of the Content, or for the security or maintenance of any data input by the user. The Content is provided on an 'as is' basis. S&P PARTIES DISCLAIM ANY AND ALL EXPRESS OR IMPLIED WARRANTIES, INCLUDING, BUT NOT LIMITED TO, ANY WARRANTIES OF MERCHANTABILITY OR FITNESS FOR A PARTICLAR PURPOSE OR USE, FREEDOM FROM BUGS, SOFTWARE ERRORS OR DEFECTS, THAT THE CONTENT'S FUNCTIONING WILL BE UNINTERRUPTED, OR THAT THE CONTENT WILL OPERATE WITH ANY SOFTWARE OR HARDWARE CONFIGURATION. In no event shall S&P Parties be liable to any party for any direct, incidental, exemplary, compensatory, punitive, special or consequential damages, costs, expenses, legal fees, or losses (including, without limitation, lost income or lost profits and opportunity costs or losses caused by negligence) in connection with any use of the Content event if advised of the possibility of such damages.

Credit-related and other analyses, including ratings, and statements in the Content are statements of opinion as of the date they are expressed and not statements of fact. S&P's opinions, analyses, and rating acknowledgment decisions (described below) are not recommendations to purchase, hold, or sell any securities or to make any investment decisions, and do not address the suitability of any security. S&P assumes no obligation to update the Content following publication in any form or format. The Content should not be relied on and is not a substitute for the skill, judgment and experience of the user, its management, employees, advisors and/or clients when making investment and other business decisions. S&P does not act as a fiduciary or an investment advisor except where registered as such. While S&P has obtained information from sources it believes to be reliable, S&P does not perform an audit and undertakes no duty of due diligence or independent verification of any information it receives.

To the extent that regulatory authorities allow a rating agency to acknowledge in one jurisdiction a rating issued in another jurisdiction for certain regulatory purposes, S&P reserves the right to assign, withdraw, or suspend such acknowledgement at any time and in its sole discretion. S&P Parties disclaim any duty whatsoever arising out of the assignment, withdrawal, or suspension of an acknowledgement as well as any liability for any damage alleged to have been suffered on account thereof.

S&P keeps certain activities of its business units separate from each other in order to preserve the independence and objectivity of their respective activities. As a result, certain business units of S&P may have information that is not available to other S&P business units. S&P has established policies and procedures to maintain the confidentiality of certain nonpublic information received in connection with each analytical process.

S&P may receive compensation for its ratings and certain analyses, normally from issuers or underwriters of securities or from obligors. S&P reserves the right to disseminate its opinions and analyses. S&P's public ratings and analyses are made available on its Web sites, www.standardandpoors.com (free of charge), and www.ratingsdirect.com and www.globalcreditportal.com (subscription), and may be distributed through other means, including via S&P publications and third-party redistributors. Additional information about our ratings fees is available at www.standardandpoors.com/usratingsfees.

The McGraw Hill Contonnias

www.standardandpoors.com/ratingsdirect

916427 (301106249

:

.

N.

Эл,

•

Mark Adelson EXCERPT EXHIBIT KK 6/11/2014

EAGERFI	
Page 1	Page
	1 INDEX
UNITED STATES SECURITIES AND EXCHANGE COMMISSION	-
In the Matter of:)	3 WITNESS EXAMINATION BY PAG 4 Mark Adelson Mr. Smith 4
	5
STANDARD & POORS) File No. D-3302 CMBS RATING)	
	7 EXHIBITS DESCRIPTION PAGE
WITNESS: MARK ADELSON	8 288 Subpoena & Form 1661 Premarked
	9 291 E-mail - Triffon Harris
PAGES: 1 - 189	9 291 E-mail - Triffon Harris
PLACE: Room 421	11
Securities and Exchange Commission	292 Memo to file, 8/1/11 164
Brookfield Place, Suite 400 200 Vesey Street	293 E-mails to Dina Moskowitz 171
New York, New York 10281-1022	13
DATE: June 11, 2014	294 "Material" redacted from 293 174
	295 E-mails from Dina Moskowitz 174
The shove entitled metter come on for	15
The above-entitled matter came on for videotaped hearing at 11:42 a.m., pursuant to	296 E-mail chain re "material" 177
subpoena.	17
	18
	19 20
	21
	22
	23 24
	25
Page 2	2 Page
APPEARANCES:	1 PROCEEDINGS
On behalf of the Securities and Exchange Commission:	2 THE VIDEOGRAPHER: The time is 11:42
-	3 a.m. on June 11th, 2014. This marks the beginning of
ROBERT E. LEIDENHEIMER, JR., ESQ. REID A. MUOIO, ESQ. (Present where noted)	4 Tape Number 1 for the formal investigative testimony
Enforcement Division	5 of Mark Adelson, being heard before the Securities
Securities and Exchange Commission Room 6404	6 and Exchange Commission, investigation of S&P CMB
100 F Street, N.E. Washington, D.C. 20549	7 Ratings, Number D-3302.
-	8 MR. SMITH: Okay, we are on the record
JOHN BADGER SMITH, ESQ. Enforcement Division	9 at 11:42.
Securities and Exchange Commission	10 First of all, will you raise your right
1801 California Street, Suite 1500 Denver, Colorado 80202	11 hand, please.
MICHAEL OSNATO, ESQ. (Present where noted)	12 Do you swear to tell the truth, the
Enforcement Division	13 whole truth, and nothing but the truth?
Securities and Exchange Commission Brookfield Place	14 THE WITNESS: Yes, I do. 15 Whereupon.
200 Vesey Street	15 Whereupon, 16 MARK ADELSON
New York, New York 10281-1022	17 appeared as a witness herein and, having
On behalf of the Witness:	18 been first duly sworn, was examined and
MARK ADELSON Pro 20	19 testified as follows:
MARK ADELSON, pro se	20 EXAMINATION
WARK ADELSON, DIO SE	
ALSO PRESENT: ANDREW RITCHIE, Videographer	21 BY MR. SMITH:
	21 BY MR. SMITH: 22 Q. Would you please state and spell your
	22 Q. Would you please state and spell your

DIVERSIFIED REPORTING SERVICES (202) 467-9200

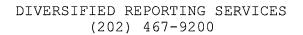
	Page 101	1	Page 103
1	when you have done so.	1	Haixin Hu
2	(Witness complies.)	2	A. What she's doing?
3	A. Interesting.	3	Q what she is doing?
4	Q. Why don't you go ahead and read one more	4	A. No. This is instance where I would be
5	e-mail, the next one from Haixin Hu on January 28th,	5	more suspicious of, you know, trying not to
б	that goes on to the third page.	6	communicate what's really going on than attributing
7	A. Okay.	7	the lack of clarity to poor writing and poor
8	(Witness complies.)	8	communication skills, but I can't rule out that this
9	A. Okay.	9	is, you know, simply an instance of poor writing and
10	Q. So I had you read that additional e-mail	10	poor communication skills.
11	because you will see in the second bullet point on	11	(Whereupon, at this time, Mr. Muoio
12	page 3 that Ms. Hu is particularly focused on loan	12	enters the room.)
13	constants?	13	MR. LEIDENHEIMER; Why would you more
14	A. Yes.	14	suspicious of that?
15	Q. And then you'll see Ms. Duka's response	15	THE WITNESS: Oh, just based on
16	on March 20 and again on March 21, item item	16	Barbara's subsequent behavior.
17	number 3 on the second page and then the single	17	MR. LEIDENHEIMER: I mean, it's not
18	sentence e-mail at the very top of Exhibit 20; do you	18	THE WITNESS: She said later on, you
19	see those?	19	know, in my presence, that the reason she wasn't
20	A. Um hum.	20	그는 것 같아요. 같은 지난 것 것 같아요. 같아요? 아파 가지 않는 것 같아요? 가지 않는 것 같아요?
21	THE REPORTER: You have to answer "yes"	21	publishing the the loan constants that she had used in certain deals she rated, was that she didn't
22	or "no."	22	want to have to explain what she was doing.
23	A. Yes, I see them.	23	(c) a strain the state of the set of all the formation and the formation of the formation of the set of the
24	 Q. In in your view, do you understand 	24	MR. LEIDENHEIMER: Let me just invite
25		25	your attention, I'm sorry, to on the second page
2.5	Barbara Duka to be clearly telling Haixin Hu: We use	2.5	here, there is a paragraph number 3, it says "Loan
	Page 102		Page 104
1	a 50/50 blended constant on all loans and calculate	1	
		1	Constants." It says "We consider both the constants
2	that service for all loans in new issue?	2	on page 6 and the actual constants adjusted. For
2 3	that service for all loans in new issue? A. Well, I have to go back and look because	2 3	on page 6 and the actual constants adjusted. For instance, interest rate only runs to reflect the
2 3 4	that service for all loans in new issue? A. Well, I have to go back and look because I was focusing on what you said about surveillance.	2 3 4	on page 6 and the actual constants adjusted. For instance, interest rate only runs to reflect the amortizing constants. And that's from Ms. Duka,
2 3 4 5	that service for all loans in new issue? A. Well, I have to go back and look because I was focusing on what you said about surveillance. Well, it doesn't say that she averages	2 3 4 5	on page 6 and the actual constants adjusted. For instance, interest rate only runs to reflect the amortizing constants. And that's from Ms. Duka, March 20th.
2 3 4 5 6	that service for all loans in new issue? A. Well, I have to go back and look because I was focusing on what you said about surveillance. Well, it doesn't say that she averages both, it says that they consider both.	2 3 4 5 6	on page 6 and the actual constants adjusted. For instance, interest rate only runs to reflect the amortizing constants. And that's from Ms. Duka, March 20th. Then, Mr. Ramkhelauan joins the
2 4 5 6 7	 that service for all loans in new issue? A. Well, I have to go back and look because I was focusing on what you said about surveillance. Well, it doesn't say that she averages both, it says that they consider both. Q. Right, and would you agree that if 	2 3 4 5 6 7	on page 6 and the actual constants adjusted. For instance, interest rate only runs to reflect the amortizing constants. And that's from Ms. Duka, March 20th. Then, Mr. Ramkhelauan joins the conversation and says, "CMBS surveillance generally
2 4 5 6 7 8	 that service for all loans in new issue? A. Well, I have to go back and look because I was focusing on what you said about surveillance. Well, it doesn't say that she averages both, it says that they consider both. Q. Right, and would you agree that if you're taking the worse-of you are considering both? 	2 3 4 5 6 7 8	on page 6 and the actual constants adjusted. For instance, interest rate only runs to reflect the amortizing constants. And that's from Ms. Duka, March 20th. Then, Mr. Ramkhelauan joins the conversation and says, "CMBS surveillance generally employs the higher of the predefined stress constants
2 3 4 5 6 7 8 9	 that service for all loans in new issue? A. Well, I have to go back and look because I was focusing on what you said about surveillance. Well, it doesn't say that she averages both, it says that they consider both. Q. Right, and would you agree that if you're taking the worse-of you are considering both? A. Worse-of is considering both. It's not 	2 3 4 5 6 7 8 9	on page 6 and the actual constants adjusted. For instance, interest rate only runs to reflect the amortizing constants. And that's from Ms. Duka, March 20th. Then, Mr. Ramkhelauan joins the conversation and says, "CMBS surveillance generally
2 3 4 5 6 7 8 9 10	 that service for all loans in new issue? A. Well, I have to go back and look because I was focusing on what you said about surveillance. Well, it doesn't say that she averages both, it says that they consider both. Q. Right, and would you agree that if you're taking the worse-of you are considering both? A. Worse-of is considering both. It's not the only interpretation of considering both. 	2 3 4 5 6 7 8 9 10	on page 6 and the actual constants adjusted. For instance, interest rate only runs to reflect the amortizing constants. And that's from Ms. Duka, March 20th. Then, Mr. Ramkhelauan joins the conversation and says, "CMBS surveillance generally employs the higher of the predefined stress constants " THE WITNESS: I'm sorry, I've lost you.
2 3 4 5 6 7 8 9 10 11	 that service for all loans in new issue? A. Well, I have to go back and look because I was focusing on what you said about surveillance. Well, it doesn't say that she averages both, it says that they consider both. Q. Right, and would you agree that if you're taking the worse-of you are considering both? A. Worse-of is considering both. It's not the only interpretation of considering both. Q. But it is an interpretation? 	2 3 4 5 6 7 8 9 10 11	on page 6 and the actual constants adjusted. For instance, interest rate only runs to reflect the amortizing constants. And that's from Ms. Duka, March 20th. Then, Mr. Ramkhelauan joins the conversation and says, "CMBS surveillance generally employs the higher of the predefined stress constants " THE WITNESS: I'm sorry, I've lost you. Where are you now?
2 3 4 5 6 7 8 9 10 11 12	 that service for all loans in new issue? A. Well, I have to go back and look because I was focusing on what you said about surveillance. Well, it doesn't say that she averages both, it says that they consider both. Q. Right, and would you agree that if you're taking the worse-of you are considering both? A. Worse-of is considering both. It's not the only interpretation of considering both. Q. But it is an interpretation? A. It is an interpretation. 	2 3 4 5 6 7 8 9 10 11 12	on page 6 and the actual constants adjusted. For instance, interest rate only runs to reflect the amortizing constants. And that's from Ms. Duka, March 20th. Then, Mr. Ramkhelauan joins the conversation and says, "CMBS surveillance generally employs the higher of the predefined stress constants " THE WITNESS: I'm sorry, I've lost you. Where are you now? MR. LEIDENHEIMER: The first page.
2 3 4 5 6 7 8 9 10 11 12 13	 that service for all loans in new issue? A. Well, I have to go back and look because I was focusing on what you said about surveillance. Well, it doesn't say that she averages both, it says that they consider both. Q. Right, and would you agree that if you're taking the worse-of you are considering both? A. Worse-of is considering both. It's not the only interpretation of considering both. Q. But it is an interpretation? A. It is an interpretation. Q. Another interpretation would be a 50/50 	2 3 4 5 6 7 8 9 10 11 12 13	on page 6 and the actual constants adjusted. For instance, interest rate only runs to reflect the amortizing constants. And that's from Ms. Duka, March 20th. Then, Mr. Ramkhelauan joins the conversation and says, "CMBS surveillance generally employs the higher of the predefined stress constants " THE WITNESS: I'm sorry, I've lost you. Where are you now? MR. LEIDENHEIMER: The first page. THE WITNESS: Oh, on the first page.
2 3 4 5 6 7 8 9 10 11 12 13 14	 hat service for all loans in new issue? A. Well, I have to go back and look because I was focusing on what you said about surveillance. Well, it doesn't say that she averages both, it says that they consider both. Q. Right, and would you agree that if you're taking the worse-of you are considering both? A. Worse-of is considering both. It's not the only interpretation of considering both. Q. But it is an interpretation? A. It is an interpretation. Q. Another interpretation would be a 50/50 	2 3 4 5 6 7 8 9 10 11 12 13 14	on page 6 and the actual constants adjusted. For instance, interest rate only runs to reflect the amortizing constants. And that's from Ms. Duka, March 20th. Then, Mr. Ramkhelauan joins the conversation and says, "CMBS surveillance generally employs the higher of the predefined stress constants " THE WITNESS: I'm sorry, I've lost you. Where are you now? MR. LEIDENHEIMER: The first page. THE WITNESS: Oh, on the first page. MR. LEIDENHEIMER: Right.
2 3 4 5 6 7 8 9 10 11 12 13 14 15	 hat service for all loans in new issue? A. Well, I have to go back and look because I was focusing on what you said about surveillance. Well, it doesn't say that she averages both, it says that they consider both. Q. Right, and would you agree that if you're taking the worse-of you are considering both? A. Worse-of is considering both. It's not the only interpretation of considering both. Q. But it is an interpretation? A. It is an interpretation. Q. Another interpretation would be a 50/50 average? A. It could be an average, it could be 	2 3 4 5 6 7 8 9 10 11 12 13 14 15	on page 6 and the actual constants adjusted. For instance, interest rate only runs to reflect the amortizing constants. And that's from Ms. Duka, March 20th. Then, Mr. Ramkhelauan joins the conversation and says, "CMBS surveillance generally employs the higher of the predefined stress constants " THE WITNESS: I'm sorry, I've lost you. Where are you now? MR. LEIDENHEIMER: The first page. THE WITNESS: Oh, on the first page. MR. LEIDENHEIMER: Right. Mr. Ramkhelauan, on the 21st, joins the
2 3 4 5 6 7 8 9 10 11 12 13 14 15 16	 hat service for all loans in new issue? A. Well, I have to go back and look because I was focusing on what you said about surveillance. Well, it doesn't say that she averages both, it says that they consider both. Q. Right, and would you agree that if you're taking the worse-of you are considering both? A. Worse-of is considering both. It's not the only interpretation of considering both. Q. But it is an interpretation? A. It is an interpretation. Q. Another interpretation would be a 50/50 average? A. It could be an average, it could be taking the better of the two. 	2 3 4 5 6 7 8 9 10 11 12 13 14 15 16	on page 6 and the actual constants adjusted. For instance, interest rate only runs to reflect the amortizing constants. And that's from Ms. Duka, March 20th. Then, Mr. Ramkhelauan joins the conversation and says, "CMBS surveillance generally employs the higher of the predefined stress constants " THE WITNESS: I'm sorry, I've lost you. Where are you now? MR. LEIDENHEIMER: The first page. THE WITNESS: Oh, on the first page. MR. LEIDENHEIMER: Right. Mr. Ramkhelauan, on the 21st, joins the conversation said says, in part, "CMBS surveillance
2 3 4 5 6 7 8 9 10 11 12 13 14 15 16 17	 hat service for all loans in new issue? A. Well, I have to go back and look because I was focusing on what you said about surveillance. Well, it doesn't say that she averages both, it says that they consider both. Q. Right, and would you agree that if you're taking the worse-of you are considering both? A. Worse-of is considering both. It's not the only interpretation of considering both. Q. But it is an interpretation? A. It is an interpretation. Q. Another interpretation would be a 50/50 average? A. It could be an average, it could be taking the better of the two. Q. Right. It could be a lot of things? 	2 3 4 5 6 7 8 9 10 11 12 13 14 15 16 17	on page 6 and the actual constants adjusted. For instance, interest rate only runs to reflect the amortizing constants. And that's from Ms. Duka, March 20th. Then, Mr. Ramkhelauan joins the conversation and says, "CMBS surveillance generally employs the higher of the predefined stress constants " THE WITNESS: I'm sorry, I've lost you. Where are you now? MR. LEIDENHEIMER: The first page. THE WITNESS: Oh, on the first page. MR. LEIDENHEIMER: Right. Mr. Ramkhelauan, on the 21st, joins the conversation said says, in part, "CMBS surveillance generally employs the higher of the predefined stress
2 3 4 5 6 7 8 9 10 11 12 13 14 15 16 17 18	 hat service for all loans in new issue? A. Well, I have to go back and look because I was focusing on what you said about surveillance. Well, it doesn't say that she averages both, it says that they consider both. Q. Right, and would you agree that if you're taking the worse-of you are considering both? A. Worse-of is considering both. It's not the only interpretation of considering both. Q. But it is an interpretation? A. It is an interpretation. Q. Another interpretation would be a 50/50 average? A. It could be an average, it could be taking the better of the two. Q. Right. It could be a lot of things? A. It could be a lot of things. 	2 3 4 5 6 7 8 9 10 11 12 13 14 15 16 17 18	on page 6 and the actual constants adjusted. For instance, interest rate only runs to reflect the amortizing constants. And that's from Ms. Duka, March 20th. Then, Mr. Ramkhelauan joins the conversation and says, "CMBS surveillance generally employs the higher of the predefined stress constants " THE WITNESS: I'm sorry, I've lost you. Where are you now? MR. LEIDENHEIMER: The first page. THE WITNESS: Oh, on the first page. MR. LEIDENHEIMER: Right. Mr. Ramkhelauan, on the 21st, joins the conversation said says, in part, "CMBS surveillance generally employs the higher of the predefined stress constants and the actual in-place constants."
2 3 4 5 6 7 8 9 10 11 12 13 14 15 16 17 18 19	 hat service for all loans in new issue? A. Well, I have to go back and look because I was focusing on what you said about surveillance. Well, it doesn't say that she averages both, it says that they consider both. Q. Right, and would you agree that if you're taking the worse-of you are considering both? A. Worse-of is considering both. It's not the only interpretation of considering both. Q. But it is an interpretation? A. It is an interpretation. Q. Another interpretation would be a 50/50 average? A. It could be an average, it could be taking the better of the two. Q. Right. It could be a lot of things? A. It could be a lot of things. Q. And so my question is: Do you think 	2 3 4 5 6 7 8 9 10 11 12 13 14 15 16 17 18 19	on page 6 and the actual constants adjusted. For instance, interest rate only runs to reflect the amortizing constants. And that's from Ms. Duka, March 20th. Then, Mr. Ramkhelauan joins the conversation and says, "CMBS surveillance generally employs the higher of the predefined stress constants " THE WITNESS: I'm sorry, I've lost you. Where are you now? MR. LEIDENHEIMER: The first page. THE WITNESS: Oh, on the first page. MR. LEIDENHEIMER: Right. Mr. Ramkhelauan, on the 21st, joins the conversation said says, in part, "CMBS surveillance generally employs the higher of the predefined stress
2 3 4 5 6 7 8 9 10 11 12 13 14 15 16 17 18	 hat service for all loans in new issue? A. Well, I have to go back and look because I was focusing on what you said about surveillance. Well, it doesn't say that she averages both, it says that they consider both. Q. Right, and would you agree that if you're taking the worse-of you are considering both? A. Worse-of is considering both. It's not the only interpretation of considering both. Q. But it is an interpretation? A. It is an interpretation. Q. Another interpretation would be a 50/50 average? A. It could be an average, it could be taking the better of the two. Q. Right. It could be a lot of things? A. It could be a lot of things. 	2 3 4 5 6 7 8 9 10 11 12 13 14 15 16 17 18	on page 6 and the actual constants adjusted. For instance, interest rate only runs to reflect the amortizing constants. And that's from Ms. Duka, March 20th. Then, Mr. Ramkhelauan joins the conversation and says, "CMBS surveillance generally employs the higher of the predefined stress constants " THE WITNESS: I'm sorry, I've lost you. Where are you now? MR. LEIDENHEIMER: The first page. THE WITNESS: Oh, on the first page. MR. LEIDENHEIMER: Right. Mr. Ramkhelauan, on the 21st, joins the conversation said says, in part, "CMBS surveillance generally employs the higher of the predefined stress constants and the actual in-place constants."
2 3 4 5 6 7 8 9 10 11 12 13 14 15 16 17 18 19 20 21	 hat service for all loans in new issue? A. Well, I have to go back and look because I was focusing on what you said about surveillance. Well, it doesn't say that she averages both, it says that they consider both. Q. Right, and would you agree that if you're taking the worse-of you are considering both? A. Worse-of is considering both. It's not the only interpretation of considering both. Q. But it is an interpretation? A. It is an interpretation. Q. Another interpretation would be a 50/50 average? A. It could be an average, it could be taking the better of the two. Q. Right. It could be a lot of things? A. It could be a lot of things. Q. And so my question is: Do you think 	2 3 4 5 6 7 8 9 10 11 12 13 14 15 16 17 18 19 20 21	on page 6 and the actual constants adjusted. For instance, interest rate only runs to reflect the amortizing constants. And that's from Ms. Duka, March 20th. Then, Mr. Ramkhelauan joins the conversation and says, "CMBS surveillance generally employs the higher of the predefined stress constants " THE WITNESS: I'm sorry, I've lost you. Where are you now? MR. LEIDENHEIMER: The first page. THE WITNESS: Oh, on the first page. MR. LEIDENHEIMER: Right. Mr. Ramkhelauan, on the 21st, joins the conversation said says, in part, "CMBS surveillance generally employs the higher of the predefined stress constants and the actual in-place constants."
2 3 4 5 6 7 8 9 10 11 12 13 14 15 16 17 18 19 20 21	 that service for all loans in new issue? A. Well, I have to go back and look because I was focusing on what you said about surveillance. Well, it doesn't say that she averages both, it says that they consider both. Q. Right, and would you agree that if you're taking the worse-of you are considering both? A. Worse-of is considering both. It's not the only interpretation of considering both. Q. But it is an interpretation? A. It is an interpretation. Q. Another interpretation would be a 50/50 average? A. It could be an average, it could be taking the better of the two. Q. Right. It could be a lot of things? A. It could be a lot of things. Q. And so my question is: Do you think 	2 3 4 5 6 7 8 9 10 11 12 13 14 15 16 17 18 19 20 21 22	on page 6 and the actual constants adjusted. For instance, interest rate only runs to reflect the amortizing constants. And that's from Ms. Duka, March 20th. Then, Mr. Ramkhelauan joins the conversation and says, "CMBS surveillance generally employs the higher of the predefined stress constants " THE WITNESS: I'm sorry, I've lost you. Where are you now? MR. LEIDENHEIMER: The first page. THE WITNESS: Oh, on the first page. MR. LEIDENHEIMER: Right. Mr. Ramkhelauan, on the 21st, joins the conversation said says, in part, "CMBS surveillance generally employs the higher of the predefined stress constants and the actual in-place constants." THE WITNESS: Right. He is more clear
2 3 4 5 6 7 8 9 10 11 12 13 14 15 16 17 18 19 20 21 22 23	 that service for all loans in new issue? A. Well, I have to go back and look because I was focusing on what you said about surveillance. Well, it doesn't say that she averages both, it says that they consider both. Q. Right, and would you agree that if you're taking the worse-of you are considering both? A. Worse-of is considering both. It's not the only interpretation of considering both. Q. But it is an interpretation? A. It is an interpretation. Q. Another interpretation would be a 50/50 average? A. It could be an average, it could be taking the better of the two. Q. Right. It could be a lot of things? A. It could be a lot of things. Q. And so my question is: Do you think that Barbara Duka is clearly telling Haixin Hu here that we in new issue use a 50/50 blended loan 	2 3 4 5 6 7 8 9 10 11 12 13 14 15 16 17 18 19 20 21 22 23	on page 6 and the actual constants adjusted. For instance, interest rate only runs to reflect the amortizing constants. And that's from Ms. Duka, March 20th. Then, Mr. Ramkhelauan joins the conversation and says, "CMBS surveillance generally employs the higher of the predefined stress constants " THE WITNESS: I'm sorry, I've lost you. Where are you now? MR. LEIDENHEIMER: The first page. THE WITNESS: Oh, on the first page. MR. LEIDENHEIMER: Right. Mr. Ramkhelauan, on the 21st, joins the conversation said says, in part, "CMBS surveillance generally employs the higher of the predefined stress constants and the actual in-place constants." THE WITNESS: Right. He is more clear than Barbara.
2 3 4 5 6 7 8 9 10 11 12 13 14 15 16 17 18 19 20 21 22	 that service for all loans in new issue? A. Well, I have to go back and look because I was focusing on what you said about surveillance. Well, it doesn't say that she averages both, it says that they consider both. Q. Right, and would you agree that if you're taking the worse-of you are considering both? A. Worse-of is considering both. It's not the only interpretation of considering both. Q. But it is an interpretation? A. It is an interpretation. Q. Another interpretation would be a 50/50 average? A. It could be an average, it could be taking the better of the two. Q. Right. It could be a lot of things? A. It could be a lot of things. Q. And so my question is: Do you think that Barbara Duka is clearly telling Haixin Hu here that we in new issue use a 50/50 blended loan constant to calculate debt service on all loans? 	2 3 4 5 6 7 8 9 10 11 12 13 14 15 16 17 18 19 20 21 22	on page 6 and the actual constants adjusted. For instance, interest rate only runs to reflect the amortizing constants. And that's from Ms. Duka, March 20th. Then, Mr. Ramkhelauan joins the conversation and says, "CMBS surveillance generally employs the higher of the predefined stress constants " THE WITNESS: I'm sorry, I've lost you. Where are you now? MR. LEIDENHEIMER: The first page. THE WITNESS: Oh, on the first page. MR. LEIDENHEIMER: Right. Mr. Ramkhelauan, on the 21st, joins the conversation said says, in part, "CMBS surveillance generally employs the higher of the predefined stress constants and the actual in-place constants." THE WITNESS: Right. He is more clear than Barbara. MR. LEIDENHEIMER: And, then, Ms. Duka

26 (Pages 101 to 104)

DIVERSIFIED REPORTING SERVICES (202) 467-9200

	Page 185		Page 187
1	like the way it was going, they would complain to	1	
2	Deven and then he would he would call me up and	2	SCOPIST'S CERTIFICATE.
3	say, "Hey, they don't like where the criteria is	3	
4	going."	4	I, Sandra Tankoos, hereby certify that
5	And I would write something up and	5	the foregoing transcript consisting of 189 pages is a
6	explain why it was going that way, and it would be	6	complete, true and accurate transcript of the
7	graphs and charts and footnotes, you know, done	7	investigative hearing, held on June 11, 2014, at 200
8	rigorously, which he would just eat that up, because	8	Vesey Street, New York, New York, in the Matter of
9	that's his way of thinking, and then he would go back	9	Standard & Poor's CMBS Rating.
10	to the guys from the rating department and say,	10	I further certify that this proceeding
11	"Well, okay, this is the reason for it; what's the	11	was reported by Margaret Eustace and that the
12	reason against?" And they would usually simply say,	12	foregoing transcript has been scoped by me.
13	"Well, we don't like it," which isn't a reason at	13	
14	all.	14	
15	So, here, you know, in dialogue with me,	15	
16	Deven did his usual thing of challenging and probing,	16	
17	but I don't think that meant he was embracing the	17	Sandra Tankoos Date
18	contrary deal.	18	
19	I think, in fact, I think it was the	19	
20	opposite, because if he if he had embraced the	20	
21	contrary view, I think he would have simply said,	21	
22	"Mark, I understand where you're coming from, but	22	
23	we're doing the other thing."	23	
24	MR. SMITH: Okay. I am about ready to	24	
25	call it for the day.	25	
	Page 186	ĺ	Page 188
1	Anything my colleagues want to get into?	1	
2	(No response.)	2	REPORTER'S CERTIFICATE
3	MR. SMITH: Hearing nothing, I will go	3	
4			
	off the record and we will commence again at 10:00	4	
5	off the record and we will commence again at 10:00 tomorrow morning.	5	I, Margaret Eustace, reporter, hereby
	-	5 6	certify that the foregoing transcript of 189 pages is
5	tomorrow morning.	5	
5 6	tomorrow morning. THE WITNESS: Okay. Okay. I will try	5 6 7	certify that the foregoing transcript of 189 pages is a complete, true and accurate transcript of the testimony indicated, held on June 11, 2014, at 200 Vesey Street, New York, New York, in the Matter of
5 6 7	tomorrow morning. THE WITNESS: Okay. Okay. I will try to be a little early, so if you have any coaching	5 6 7 8 9 10	certify that the foregoing transcript of 189 pages is a complete, true and accurate transcript of the testimony indicated, held on June 11, 2014, at 200 Vesey Street, New York, New York, in the Matter of Standard & Poor's CMBS Rating.
5 6 7 8	tomorrow morning. THE WITNESS: Okay. Okay. I will try to be a little early, so if you have any coaching tips for me.	5 6 7 8 9 10 11	certify that the foregoing transcript of 189 pages is a complete, true and accurate transcript of the testimony indicated, held on June 11, 2014, at 200 Vesey Street, New York, New York, in the Matter of Standard & Poor's CMBS Rating. I further certify that this proceeding
5 6 7 8 9	tomorrow morning. THE WITNESS: Okay. Okay. I will try to be a little early, so if you have any coaching tips for me. THE VIDEOGRAPHER: The time now is 5:45	5 6 7 8 9 10 11 12	certify that the foregoing transcript of 189 pages is a complete, true and accurate transcript of the testimony indicated, held on June 11, 2014, at 200 Vesey Street, New York, New York, in the Matter of Standard & Poor's CMBS Rating. I further certify that this proceeding was reported by me and that the foregoing transcript
5 6 7 8 9 10	tomorrow morning. THE WITNESS: Okay. Okay. I will try to be a little early, so if you have any coaching tips for me. THE VIDEOGRAPHER: The time now is 5:45 p.m. This marks the end of Tape Number 4, as well as this session of the investigative testimony of Mark Adelson. We are off the record.	5 6 7 8 9 10 11	certify that the foregoing transcript of 189 pages is a complete, true and accurate transcript of the testimony indicated, held on June 11, 2014, at 200 Vesey Street, New York, New York, in the Matter of Standard & Poor's CMBS Rating. I further certify that this proceeding
5 6 7 8 9 10 11	tomorrow morning. THE WITNESS: Okay. Okay. I will try to be a little early, so if you have any coaching tips for me. THE VIDEOGRAPHER: The time now is 5:45 p.m. This marks the end of Tape Number 4, as well as this session of the investigative testimony of Mark	5 6 7 8 9 10 11 12 13	certify that the foregoing transcript of 189 pages is a complete, true and accurate transcript of the testimony indicated, held on June 11, 2014, at 200 Vesey Street, New York, New York, in the Matter of Standard & Poor's CMBS Rating. I further certify that this proceeding was reported by me and that the foregoing transcript
5 6 7 8 9 10 11 12	tomorrow morning. THE WITNESS: Okay. Okay. I will try to be a little early, so if you have any coaching tips for me. THE VIDEOGRAPHER: The time now is 5:45 p.m. This marks the end of Tape Number 4, as well as this session of the investigative testimony of Mark Adelson. We are off the record.	5 6 7 8 9 10 11 12 13 14 15 16	certify that the foregoing transcript of 189 pages is a complete, true and accurate transcript of the testimony indicated, held on June 11, 2014, at 200 Vesey Street, New York, New York, in the Matter of Standard & Poor's CMBS Rating. I further certify that this proceeding was reported by me and that the foregoing transcript
5 6 7 8 9 10 11 12 13	tomorrow morning. THE WITNESS: Okay. Okay. I will try to be a little early, so if you have any coaching tips for me. THE VIDEOGRAPHER: The time now is 5:45 p.m. This marks the end of Tape Number 4, as well as this session of the investigative testimony of Mark Adelson. We are off the record. MR. SMITH: Off the record at 5:45.	5 6 7 8 9 10 11 12 13 14 15 16 17	certify that the foregoing transcript of 189 pages is a complete, true and accurate transcript of the testimony indicated, held on June 11, 2014, at 200 Vesey Street, New York, New York, in the Matter of Standard & Poor's CMBS Rating. I further certify that this proceeding was reported by me and that the foregoing transcript
5 6 7 8 9 10 11 12 13 14	tomorrow morning. THE WITNESS: Okay. Okay. I will try to be a little early, so if you have any coaching tips for me. THE VIDEOGRAPHER: The time now is 5:45 p.m. This marks the end of Tape Number 4, as well as this session of the investigative testimony of Mark Adelson. We are off the record. MR. SMITH: Off the record at 5:45.	5 6 7 8 9 10 11 12 13 14 15 16	certify that the foregoing transcript of 189 pages is a complete, true and accurate transcript of the testimony indicated, held on June 11, 2014, at 200 Vesey Street, New York, New York, in the Matter of Standard & Poor's CMBS Rating. I further certify that this proceeding was reported by me and that the foregoing transcript was prepared under my direction.
5 6 7 8 9 10 11 12 13 14 15 16 17	tomorrow morning. THE WITNESS: Okay. Okay. I will try to be a little early, so if you have any coaching tips for me. THE VIDEOGRAPHER: The time now is 5:45 p.m. This marks the end of Tape Number 4, as well as this session of the investigative testimony of Mark Adelson. We are off the record. MR. SMITH: Off the record at 5:45.	5 6 7 8 9 10 11 12 13 14 15 16 17 18	certify that the foregoing transcript of 189 pages is a complete, true and accurate transcript of the testimony indicated, held on June 11, 2014, at 200 Vesey Street, New York, New York, in the Matter of Standard & Poor's CMBS Rating. I further certify that this proceeding was reported by me and that the foregoing transcript
5 6 7 8 9 10 11 12 13 14 15 16 17 18	tomorrow morning. THE WITNESS: Okay. Okay. I will try to be a little early, so if you have any coaching tips for me. THE VIDEOGRAPHER: The time now is 5:45 p.m. This marks the end of Tape Number 4, as well as this session of the investigative testimony of Mark Adelson. We are off the record. MR. SMITH: Off the record at 5:45.	5 6 7 8 9 10 11 12 13 14 15 16 17	certify that the foregoing transcript of 189 pages is a complete, true and accurate transcript of the testimony indicated, held on June 11, 2014, at 200 Vesey Street, New York, New York, in the Matter of Standard & Poor's CMBS Rating. I further certify that this proceeding was reported by me and that the foregoing transcript was prepared under my direction.
5 6 7 8 9 10 11 12 13 14 15 16 17	tomorrow morning. THE WITNESS: Okay. Okay. I will try to be a little early, so if you have any coaching tips for me. THE VIDEOGRAPHER: The time now is 5:45 p.m. This marks the end of Tape Number 4, as well as this session of the investigative testimony of Mark Adelson. We are off the record. MR. SMITH: Off the record at 5:45.	5 6 7 8 9 10 11 12 13 14 15 16 17 18	certify that the foregoing transcript of 189 pages is a complete, true and accurate transcript of the testimony indicated, held on June 11, 2014, at 200 Vesey Street, New York, New York, in the Matter of Standard & Poor's CMBS Rating. I further certify that this proceeding was reported by me and that the foregoing transcript was prepared under my direction.
5 6 7 8 9 10 11 12 13 14 15 16 17 18 19 20	tomorrow morning. THE WITNESS: Okay. Okay. I will try to be a little early, so if you have any coaching tips for me. THE VIDEOGRAPHER: The time now is 5:45 p.m. This marks the end of Tape Number 4, as well as this session of the investigative testimony of Mark Adelson. We are off the record. MR. SMITH: Off the record at 5:45.	5 6 7 8 9 10 11 12 13 14 15 16 17 18 19 20	certify that the foregoing transcript of 189 pages is a complete, true and accurate transcript of the testimony indicated, held on June 11, 2014, at 200 Vesey Street, New York, New York, in the Matter of Standard & Poor's CMBS Rating. I further certify that this proceeding was reported by me and that the foregoing transcript was prepared under my direction.
5 6 7 8 9 10 11 12 13 14 15 16 17 18 19 20 21	tomorrow morning. THE WITNESS: Okay. Okay. I will try to be a little early, so if you have any coaching tips for me. THE VIDEOGRAPHER: The time now is 5:45 p.m. This marks the end of Tape Number 4, as well as this session of the investigative testimony of Mark Adelson. We are off the record. MR. SMITH: Off the record at 5:45.	5 6 7 8 9 10 11 12 13 14 15 16 17 18 19 20 21 22	certify that the foregoing transcript of 189 pages is a complete, true and accurate transcript of the testimony indicated, held on June 11, 2014, at 200 Vesey Street, New York, New York, in the Matter of Standard & Poor's CMBS Rating. I further certify that this proceeding was reported by me and that the foregoing transcript was prepared under my direction.
5 6 7 8 9 10 11 12 13 14 15 16 17 18 9 20 21 22	tomorrow morning. THE WITNESS: Okay. Okay. I will try to be a little early, so if you have any coaching tips for me. THE VIDEOGRAPHER: The time now is 5:45 p.m. This marks the end of Tape Number 4, as well as this session of the investigative testimony of Mark Adelson. We are off the record. MR. SMITH: Off the record at 5:45.	5 6 7 8 9 10 11 12 13 14 15 16 17 18 19 20 21	certify that the foregoing transcript of 189 pages is a complete, true and accurate transcript of the testimony indicated, held on June 11, 2014, at 200 Vesey Street, New York, New York, in the Matter of Standard & Poor's CMBS Rating. I further certify that this proceeding was reported by me and that the foregoing transcript was prepared under my direction.
5 6 7 8 9 10 11 12 13 14 15 16 17 18 19 20 21 22 23	tomorrow morning. THE WITNESS: Okay. Okay. I will try to be a little early, so if you have any coaching tips for me. THE VIDEOGRAPHER: The time now is 5:45 p.m. This marks the end of Tape Number 4, as well as this session of the investigative testimony of Mark Adelson. We are off the record. MR. SMITH: Off the record at 5:45.	5 6 7 8 9 10 11 12 13 14 15 16 17 18 19 20 21 22	certify that the foregoing transcript of 189 pages is a complete, true and accurate transcript of the testimony indicated, held on June 11, 2014, at 200 Vesey Street, New York, New York, in the Matter of Standard & Poor's CMBS Rating. I further certify that this proceeding was reported by me and that the foregoing transcript was prepared under my direction.
5 6 7 8 9 10 11 12 13 14 15 16 17 18 9 20 21 22	tomorrow morning. THE WITNESS: Okay. Okay. I will try to be a little early, so if you have any coaching tips for me. THE VIDEOGRAPHER: The time now is 5:45 p.m. This marks the end of Tape Number 4, as well as this session of the investigative testimony of Mark Adelson. We are off the record. MR. SMITH: Off the record at 5:45.	5 6 7 8 9 10 11 12 13 14 15 16 17 18 19 20 21 22 23	certify that the foregoing transcript of 189 pages is a complete, true and accurate transcript of the testimony indicated, held on June 11, 2014, at 200 Vesey Street, New York, New York, in the Matter of Standard & Poor's CMBS Rating. I further certify that this proceeding was reported by me and that the foregoing transcript was prepared under my direction.

47 (Pages 185 to 188)



Mark Adelson

Page 189	
1 2 PROOFREADER'S CERTIFICATE	
 In the Matter of Standard & Poor's CMBS Rating Witness: Mark Adelson File Number: D-3302 Date: June 11, 2014 Location: 200 Vesey Street, New York, New York 	
This is to certify that I, Margaret Eustace, the undersigned, do hereby swear and affirm that the attached proceedings before the United States Securities and Exchange Commission were held according to the record and that this is the original, complete, true and accurate transcript that has been compared to the reporting or recording accomplished at the hearing.	
20 Margaret Eustace Date 21 22 23 24 25 25	
	48 (Page 189)

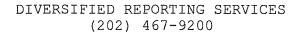


EXHIBIT LL EXCERPT **S&P CMBS Ratings** Barnes, Susan - 1-29-14 1/29/2014 **Condensed Transcript** Prepared by: SEC Wednesday, February 12, 2014 **1**

Page 1				Page 3
1 UNITED STATES SECURITIES AND EXCHANGE COMMISSION	1		CONTENTS	
	2	WITNERO		
3 in the Matter of:)	1	WITNESS: Susan Barn	<u></u>	EXAMINATION 9
4) 5 STANDARD AND POOR'S) File No. H0-11829-A	4 5	Susan Dani	65	9
5 STANDARD AND POOR'S) File No. H0-11829-A 6 CMBS RATINGS)	-	EXHIBITS:	DESCRIPTIO	N IDENTIFIED
7	1	206	Write-up	23
, 8 WITNESS: Susan Barnes	1	207	E-mail	102
9 PAGES: 1 through 231	1	208	Standard And Po	
10 PLACE: Securities and Exchange Commission	10		Criteira Process	133
11 100 F Street, N.E.	1	209	Memorandum	151
12 Room 6820		210	Black Line Docum	
13 Washington, D.C.	13			•
14 DATE: Wednesday, January 29, 2014	14			
15	15			
16 The above-entitled matter came on for hearing,	16			
17 pursuant to notice, at 10:10 a.m.	17			
18	18			
19	19			
20	20			
21	21			
22	22			
23	23			
24 Diversified Reporting Services, Inc.	24			
25 (202) 467-9200	25			
Page 2				Page 4
1 APPEARANCES:	1	F	PROCEEDING	S
2	2	Whereupo	n,	
3 On behalf of the Securities and Exchange Commission:	3		SUSAN BARNES	
4 ROBERT E. LEIDENHEIMER, JR., ESQ.	4			aving been first duly
5 Division of Enforcement	5	sworn, was	s examined and test	ified as follows:
6 Securities and Exchange Commission	6		EXAMINATION	
7 100 F Street, N.E.	7			is tape number one in
8 Washington, D.C. 20549	8			Susan Barnes taken in
9 (202) 467-9217	9			s CMBS Ratings, Matter
10 11. On hoholf of the Witnesse:	10	No. D-330		00 0044 75-
11 On behalf of the Witness:	11		ay's date is January	
12 JONATHAN S. SACK, ESQ.	12		10 a.m. We're locat	
 DANIEL WACHTELL, ESQ. Morvillo, Abramowitz, Grand, Iason, Anello & 	13		ies and Exchange C	
Morvillo, Abramowitz, Grand, Iason, Anello &Bohrer, P.C.	14		theast, Washington	
	15		ent are the court rep I the videographer, I	
	10		ng Diversified Repor	
16 565 Fifth Avenue	5		ig priveranieu itepui	ung.
 565 Fifth Avenue New York, New York 10017 	17	•	se proceed	
 565 Fifth Avenue New York, New York 10017 (212) 856-9600 	17 18	Plea	se proceed.	Ne're on the record at
 565 Fifth Avenue New York, New York 10017 (212) 856-9600 19 	17 18 19	Plea MR.	LEIDENHEIMER: \	We're on the record at
 16 565 Fifth Avenue 17 New York, New York 10017 18 (212) 856-9600 19 20 	17 18 19 20	Plea MR. 10:10 a.m.	LEIDENHEIMER: \ on January 29th, 20)14.
 16 565 Fifth Avenue 17 New York, New York 10017 18 (212) 856-9600 19 20 21 	17 18 19 20 21	Plea MR. 10:10 a.m. Will	LEIDENHEIMER: \ on January 29th, 20 you raise your right)14.
 16 565 Fifth Avenue 17 New York, New York 10017 18 (212) 856-9600 19 20 21 22 	17 18 19 20 21 22	Plea MR. 10:10 a.m. Will THE	LEIDENHEIMER: N on January 29th, 20 you raise your right WITNESS: Sure.	014. hand, please?
 16 565 Fifth Avenue 17 New York, New York 10017 18 (212) 856-9600 19 20 21 	17 18 19 20 21	Plea MR. 10:10 a.m. Will THE MR.	LEIDENHEIMER: \ on January 29th, 20 you raise your right	014. hand, please? Do you swear to tell

Pages 1 - 4

[Dara 145		D 44
1	Page 145 that they would have to publish on every point, but	1	Page 147 A Yes.
2	it's my understanding that if it were to be, again,	2	Q And then typically the issuer will take
3	a change to something that's already published or if	3	the lowest credible rating proffered by one of the
4	it's a material point in the analysis, yes, it would	4	majors and then the next lowest credit enhancement,
5	need to be published and disclosed. So specific	5	right?
6	assumptions. But if it is a methodology change,	6	A Depending on the sector, but, yes,
7	then, yes, of course, it would need to be published.	7	generally.
8	BY MR. LEIDENHEIMER:	8	Q Okay.
9	Q May I just ask you what you mean by	9	So in that context and the context of
10	material?	10	
11	A Like has a material affected weighs	11	indicative ratings, what what change in the
12			credit enhancement, let's just say triple A credit
	heavily in the rating decision, the rating outcome.	12	enhancement, would you consider to be material?
13	Q And by rating outcome you mean the credit	13	A Again, it depends on the sector. If I'm
14	enhancement levels?	14	looking at prime jumbo and my triple A is 3 percent
15	A For new deals, yes.	15	or 280 versus subprime oil and 45, right? So
16	Q So what if we could just flush that out	16	Q Let's just take CMBS. So in the CMBS
17	a little bit.	17	world, what do you think a material change in the
18	What kind of change in the credit	18	indicative triple A credit would be?
19	enhancement levels would be material?	19	A My first personal judgement?
20	A I mean, this would have been, right?	20	Q Yes.
21	Because it moved like for the Goldman deal, it	21	A Would be if it's moving my triple A number
22	moved it from 14 to 20.	22	by, let's say, more if you believe the number,
23	Q From 14 to 20?	23	more than 10 percent of whatever the number is. So
24	A At triple A, yes.	24	I think that that's I mean, that's my personal
25	Q What about a change, say, of five basis	25	judaement.
	Page 146		Page 148
1	points or ten basis points, would that be material?	1	Q Sure. And that's what I asked for.
2	A At triple A.	2	Do you have any understanding of how close
3	Q At triple A or any level, if that changed	3	typically the indicative rates are or indicative
4	the attachment points all the way down the line by	4	credit levels, credit enhancement levels are in CMBS
5	five or ten basis points.	5	deals?
6	A It would be a judgement. Because some of	6	A It depends. Like sometimes it was my
7	the single B numbers could be very low. So if I'm	7	understanding that we, depending upon the property
8	at, let's say, 25 basis points in 25 to 30,	8	composition, we could be way off, meaning much, much
9	materiality could change.	9	higher. And other times we could be close and you
10	Q I see. I see. You're sort of saying use	10	could lose it for a smaller number.
11	materiality as a percentage of the credit	11	Q Sure. And when you're close, what is the
12	enhancement?	12	close but no cigar kind of number?
13	A Yes. And how much it would move the	13	A Like at a triple A level?
14	numbers, yes.	14	Q Yes.
15	Q What about materiality in terms of	15	A I mean, and it changes over time.
16	competitiveness of the credit enhancement vis-a-vis	16	Q Sure. No, I understand.
17	competitors in the indicative rating phase?	17	A Because the markets get tighter.
18	Let me go back because you look a little	18	I don't know that I could give you a
19	puzzled.	19	number.
20	A Yeah.	20	Q Just give me your best ballpark.
21	Q You understand, because you've done this a	21	A You want my guess? What could cause us to
22	long time, that the way deals get the mandates	22	lose a deal, like how much off were we?
23	are handed out for rated deals is the issuer will go	23	Q Yes.
1	_	1	A I don't know that I feel comfortable
24	out to several credit rating agencies and ask for	24	A I don't know that I feel comfortable
24 25	out to several credit rating agencies and ask for indicative feedback, right?	24 25	giving you a number.

Pages 145 - 148

1	Page 181	1	Page 18
1	I understood earlier that what you	1	typically a table like this with many people around,
2	understood Dr. Parisi to have said in January was,	2	and they would debate the analytic merits of what is
3	it's a committee decision on a deal-by-deal basis,	3	the nature of the stress, when the archetypical pool
4	loan-by-loan or pool pool wide, whether the	4	was created, where were the rates, what were the
5	property characteristics justified using the blend	5	numbers, where are they today, what is the
6	as opposed to the strict constant.	6	appropriateness.
7	And my question is, was the Goldman Sachs	7	So conceptually they were talking about
8	analytical team able to explain to you what about	8	this is what we're doing and this is why we think it
9	the property characteristics for that Goldman Sachs	9	makes sense, and then the criteria was listening and
10	GC4 deal justified using the blend as opposed to the	10	having conversations with them.
11	Table 1 constant?	11	Q And you were an observer to these
12	A They didn't answer the question that way.	12	discussions?
13	They answered the question. That's the way we do	13	A Yes.
14	it.	14	Q Okay.
15	Q All right. Did that indicate to you,	15	I may not have this right, but it seems to
16	then, that they weren't making a judgement on a	16	me that market interest rates are not the same as
17	deal-by-deal basis based upon the property	17	property characteristics?
18	characteristics of each deal to use the blend, but	18	A lagree.
19	instead they just decided to use the blend across	19	Q Okay. So the fact that market interest
20	the board for all deals?	20	rates moved might or might not justify using the
21	A I got the impression it became more the	21	blend, but that's not the basis that's set forth in
22	rule rather than the exception.	22	your January 11th e-mail memorializing your
23	Q Without any particular deal for a specific	23	discussion with Frank Parisi?
24	analysis of the property characteristics?	24	A Right. The other characteristics as well.
25	A They may be of of assessing it because	25	Q Right. So specifically with respect to
	Page 182		Page 18
1	as we were talking about where the interest rates	1	characteristics, were those, in the meetings that
2	moved. So there might have been a whole logic that	2	you attended, addressed by the analytic practice as
3	the team hadn't shared, but it was not written in	3	a reason or the reason for using the blended instead
4	the RAMP, right? And it became just part of their	4	of the strict constant?
5	process, yes.	5	A I don't have the specific memory of it,
6	Q Okay. And in the course of your TPER	6	just Barbara saying what were it's shifted. So
7	investigation, neither Ms. Duka nor anyone any of	7	when she says the market, it could be
8	the other folks that you talked to said, oh, well,	8	characteristics, could be the rates. It's not
9	listen, it's okay to use a blend here because of	9	reflective and appropriate anymore, was her point,
10	these property characteristics and let me walk you	10	and then she would debate the whole term of the loan
11	through what they are?	11	versus maturity, and they were having all those
12	A Didn't isolate the conversation to that	12	discussions.
13	particular deal, no.	13	Q Okay. All right.
14	Q Did let me broaden the question then.	14	A There were many discussions.
15	In the course of you drafting of TPER and	15	Q Yes. And my understanding is at some
		16	point those discussion became heated, is that
	talking to people, did anybody explain to you, on	1	corroot'
17	the basis of property characteristics, why the use	17	correct?
17 18	the basis of property characteristics, why the use of the blend was appropriate in all six or eight	17 18	A It was an emotionally charged issue for
17 18 19	the basis of property characteristics, why the use of the blend was appropriate in all six or eight deals or any of the six or eight deals that were	17 18 19	A It was an emotionally charged issue for many.
17 18 19 20	the basis of property characteristics, why the use of the blend was appropriate in all six or eight deals or any of the six or eight deals that were rated or preliminarily rated using the blend?	17 18 19 20	A It was an emotionally charged issue for many. Q All_right.
17 18 19 20 21	the basis of property characteristics, why the use of the blend was appropriate in all six or eight deals or any of the six or eight deals that were rated or preliminarily rated using the blend? A Barbara did conceptually, right, in the	17 18 19 20 <u>21</u>	 A It was an emotionally charged issue for many. Q All right. BY MR. SMITH:
17 18 19 20 21 22	the basis of property characteristics, why the use of the blend was appropriate in all six or eight deals or any of the six or eight deals that were rated or preliminarily rated using the blend? A Barbara did conceptually, right, in the large groups. So there was many people in these	17 18 19 20 21 22	 A It was an emotionally charged issue for many. Q All right. BY MR. SMITH: Q The last bullet point on page 1660498
17 18 19 20 21 22 23	the basis of property characteristics, why the use of the blend was appropriate in all six or eight deals or any of the six or eight deals that were rated or preliminarily rated using the blend? A Barbara did conceptually, right, in the large groups. So there was many people in these meetings, and, you know, she was having the	17 18 19 20 21 22 23	 A It was an emotionally charged issue for many. Q All_right. BY MR. SMITH: Q The last bullet point on page 1660498 reads, "A meeting is held with Duka and others.
 16 17 18 19 20 21 22 23 24 25 	the basis of property characteristics, why the use of the blend was appropriate in all six or eight deals or any of the six or eight deals that were rated or preliminarily rated using the blend? A Barbara did conceptually, right, in the large groups. So there was many people in these	17 18 19 20 21 22	 A It was an emotionally charged issue for many. Q All right. BY MR. SMITH: Q The last bullet point on page 1660498

Pages 181 - 184

1	Page 185 resulting DSCRs because she didn't want to have to	1	Page 187 said, "Well, because we use the constants in
2	explain why the new issue and surveillance	2	surveillance, and if I actually put the other ones
3	approaches differ."	3	in, then I have to explain that I'm using something,
4	Also, in Exhibit 136, the TPER, paragraph	4	having different processes.
5	26, Duka stated in a July 25th, 2011, meeting that	5	Q What is the downside of explaining that
6	she decided not to publish the blended constants	6	she had different processes?
7	used in the analysis and the resulting DSCR range	7	A I mean, it just the impression I got
8	because the new issue process with respect to		
8	· · · ·	8	from her was that it was just like a hassle factor,
9	constants differed from that of surveillance and she	9	you know, a bureaucratic thing, I don't want to have
10	didn't want to have to explain the difference.	10	to go through the hoops of explaining these things,
11	Did Ms. Duka make the statements that you	11	you know.
12	note written there in the chronology in the TPER?	12	And, I mean, she would have an analytic
13	A I believe I recall she did, yes.	13	reason because in these forums we discuss what are
14	Q And were Moscowitz, Gillis, Fisher and	14	you doing in surveillance, what are you doing in new
15	Digney present when she made those statements?	15	issue. And because of all of these other stresses
16	A Yes.	16	they have at the property evaluation level for the
17	Q Can you give me some more context of the	17	new issue that they don't have in surveillance,
18	discussion wherein that point came out?	18	that's why she thought it was appropriate, and they
19	A It was a follow-up, as you can see in the	19	had the higher stresses in surveillance.
20	chronology, to some of the other points, and we were	20	So, could explain it and had reasons for
21	just trying to unearth what's going on, what are you	21	it, but just said I just didn't want to bother.
22	guys doing. And I don't remember how it came up,	22	Q Did you know at the time that she said
23	but that the two practices were different, and we	23	that, she didn't want to have to explain why the new
24	were saying, well, then why aren't we disclosing,	24	issue in surveillance approaches differ so that
25	you know.	25	criteria say that they apply to both new issue and
	Page 186		Page 188
1	I mean, I guess if I just back up. When I	1	surveillance deals?
2	look at within the presell reports, I was unclear	2	A Was I aware of that? I don't remember
3	when I read the S and P constants and the resulting	2 3	A Was I aware of that? I don't remember specifically, but I think we thought that they were,
3 4	when I read the S and P constants and the resulting debt service coverage. I read that as what they	2 3 4	A Was I aware of that? I don't remember specifically, but I think we thought that they were, yes.
3 4 5	when I read the S and P constants and the resulting debt service coverage. I read that as what they used in their analysis when I first looked it,	2 3 4 5	A Was I aware of that? I don't rememberspecifically, but I think we thought that they were,yes.Q And they clearly weren't being applied the
3 4 5 6	when I read the S and P constants and the resulting debt service coverage. I read that as what they used in their analysis when I first looked it, right? And then the actual, right?	2 3 4 5 6	 A Was I aware of that? I don't remember specifically, but I think we thought that they were, yes. Q And they clearly weren't being applied the same way to new issue and surveillance, right?
3 4 5 6 7	when I read the S and P constants and the resulting debt service coverage. I read that as what they used in their analysis when I first looked it, right? And then the actual, right? BY MR. LEIDENHEIMER:	2 3 4 5 6 7	 A Was I aware of that? I don't remember specifically, but I think we thought that they were, yes. Q And they clearly weren't being applied the same way to new issue and surveillance, right? A Correct.
3 4 5 6 7 8	 when I read the S and P constants and the resulting debt service coverage. I read that as what they used in their analysis when I first looked it, right? And then the actual, right? BY MR. LEIDENHEIMER: Q When you first looked at what? 	2 3 4 5 6 7 8	 A Was I aware of that? I don't remember specifically, but I think we thought that they were, yes. Q And they clearly weren't being applied the same way to new issue and surveillance, right? A Correct. Q And, so, do you think the market should
3 4 5 6 7 8 9	 when I read the S and P constants and the resulting debt service coverage. I read that as what they used in their analysis when I first looked it, right? And then the actual, right? BY MR. LEIDENHEIMER: Q When you first looked at what? A When I first looked at the presell 	2 3 4 5 6 7 8 9	 A Was I aware of that? I don't remember specifically, but I think we thought that they were, yes. Q And they clearly weren't being applied the same way to new issue and surveillance, right? A Correct. Q And, so, do you think the market should have been told that?
3 4 5 6 7 8 9 10	 when I read the S and P constants and the resulting debt service coverage. I read that as what they used in their analysis when I first looked it, right? And then the actual, right? BY MR. LEIDENHEIMER: Q When you first looked at what? A When I first looked at the presell reports. 	2 3 4 5 6 7 8 9 10	 A Was I aware of that? I don't remember specifically, but I think we thought that they were, yes. Q And they clearly weren't being applied the same way to new issue and surveillance, right? A Correct. Q And, so, do you think the market should have been told that? A Should have been told? Well, that's why
3 4 5 6 7 8 9 10 11	 when I read the S and P constants and the resulting debt service coverage. I read that as what they used in their analysis when I first looked it, right? And then the actual, right? BY MR. LEIDENHEIMER: Q When you first looked at what? A When I first looked at the presell reports. Q Okay. For the eight deals? 	2 3 4 5 6 7 8 9 10 11	 A Was I aware of that? I don't remember specifically, but I think we thought that they were, yes. Q And they clearly weren't being applied the same way to new issue and surveillance, right? A Correct. Q And, so, do you think the market should have been told that? A Should have been told? Well, that's why we recommended to Barbara that it would be clear, it
3 4 5 6 7 8 9 10 11 12	 when I read the S and P constants and the resulting debt service coverage. I read that as what they used in their analysis when I first looked it, right? And then the actual, right? BY MR. LEIDENHEIMER: Q When you first looked at what? A When I first looked at the presell reports. Q Okay. For the eight deals? A Right. And then even for the Goldman, 	2 3 4 5 6 7 8 9 10 11 12	 A Was I aware of that? I don't remember specifically, but I think we thought that they were, yes. Q And they clearly weren't being applied the same way to new issue and surveillance, right? A Correct. Q And, so, do you think the market should have been told that? A Should have been told? Well, that's why we recommended to Barbara that it would be clear, it would be better, right? Because even I, as a
3 4 5 6 7 8 9 10 11 12 13	 when I read the S and P constants and the resulting debt service coverage. I read that as what they used in their analysis when I first looked it, right? And then the actual, right? BY MR. LEIDENHEIMER: Q When you first looked at what? A When I first looked at the presell reports. Q Okay. For the eight deals? A Right. And then even for the Goldman, right. 	2 3 4 5 6 7 8 9 10 11 12 13	 A Was I aware of that? I don't remember specifically, but I think we thought that they were, yes. Q And they clearly weren't being applied the same way to new issue and surveillance, right? A Correct. Q And, so, do you think the market should have been told that? A Should have been told? Well, that's why we recommended to Barbara that it would be clear, it would be better, right? Because even I, as a structured person, misunderstood, right?
3 4 5 6 7 8 9 10 11 12 13 14	 when I read the S and P constants and the resulting debt service coverage. I read that as what they used in their analysis when I first looked it, right? And then the actual, right? BY MR. LEIDENHEIMER: Q When you first looked at what? A When I first looked at the presell reports. Q Okay. For the eight deals? A Right. And then even for the Goldman, right. So I am looking at the numbers, and I see 	2 3 4 5 6 7 8 9 10 11 12 13 14	 A Was I aware of that? I don't remember specifically, but I think we thought that they were, yes. Q And they clearly weren't being applied the same way to new issue and surveillance, right? A Correct. Q And, so, do you think the market should have been told that? A Should have been told? Well, that's why we recommended to Barbara that it would be clear, it would be better, right? Because even I, as a structured person, misunderstood, right? Q So the answer is, yes, they probably
3 4 5 6 7 8 9 10 11 12 13 14 15	 when I read the S and P constants and the resulting debt service coverage. I read that as what they used in their analysis when I first looked it, right? And then the actual, right? BY MR. LEIDENHEIMER: Q When you first looked at what? A When I first looked at the presell reports. Q Okay. For the eight deals? A Right. And then even for the Goldman, right. So I am looking at the numbers, and I see the S and P constant and then S and P stressed, I 	2 3 4 5 6 7 8 9 10 11 12 13 14 15	 A Was I aware of that? I don't remember specifically, but I think we thought that they were, yes. Q And they clearly weren't being applied the same way to new issue and surveillance, right? A Correct. Q And, so, do you think the market should have been told that? A Should have been told? Well, that's why we recommended to Barbara that it would be clear, it would be better, right? Because even I, as a structured person, misunderstood, right? Q So the answer is, yes, they probably should have told the market that we have one set of
3 4 5 6 7 8 9 10 11 12 13 14 15 16	 when I read the S and P constants and the resulting debt service coverage. I read that as what they used in their analysis when I first looked it, right? And then the actual, right? BY MR. LEIDENHEIMER: Q When you first looked at what? A When I first looked at the presell reports. Q Okay. For the eight deals? A Right. And then even for the Goldman, right. So I am looking at the numbers, and I see the S and P constant and then S and P stressed, I think is the word I used, right? And, then, so I 	2 3 4 5 6 7 8 9 10 11 12 13 14 15 16	 A Was I aware of that? I don't remember specifically, but I think we thought that they were, yes. Q And they clearly weren't being applied the same way to new issue and surveillance, right? A Correct. Q And, so, do you think the market should have been told that? A Should have been told? Well, that's why we recommended to Barbara that it would be clear, it would be better, right? Because even I, as a structured person, misunderstood, right? Q So the answer is, yes, they probably should have told the market that we have one set of criteria but they are being applied in two different
3 4 5 6 7 8 9 10 11 12 13 14 15 16 17	 when I read the S and P constants and the resulting debt service coverage. I read that as what they used in their analysis when I first looked it, right? And then the actual, right? BY MR. LEIDENHEIMER: Q When you first looked at what? A When I first looked at the presell reports. Q Okay. For the eight deals? A Right. And then even for the Goldman, right. So I am looking at the numbers, and I see the S and P constant and then S and P stressed, I think is the word I used, right? And, then, so I said, okay, so that's what I mean, typically what 	2 3 4 5 6 7 8 9 10 11 12 13 14 15 16 17	 A Was I aware of that? I don't remember specifically, but I think we thought that they were, yes. Q And they clearly weren't being applied the same way to new issue and surveillance, right? A Correct. Q And, so, do you think the market should have been told that? A Should have been told? Well, that's why we recommended to Barbara that it would be clear, it would be better, right? Because even I, as a structured person, misunderstood, right? Q So the answer is, yes, they probably should have told the market that we have one set of criteria but they are being applied in two different ways, one for new issue and one for surveillance?
3 4 5 6 7 8 9 10 11 12 13 14 15 16 17 18	 when I read the S and P constants and the resulting debt service coverage. I read that as what they used in their analysis when I first looked it, right? And then the actual, right? BY MR. LEIDENHEIMER: Q When you first looked at what? A When I first looked at the presell reports. Q Okay. For the eight deals? A Right. And then even for the Goldman, right. So I am looking at the numbers, and I see the S and P constant and then S and P stressed, I think is the word I used, right? And, then, so I said, okay, so that's what I mean, typically what you see in structure. Okay, so that's what we used 	2 3 4 5 6 7 8 9 10 11 12 13 14 15 16 17 18	 A Was I aware of that? I don't remember specifically, but I think we thought that they were, yes. Q And they clearly weren't being applied the same way to new issue and surveillance, right? A Correct. Q And, so, do you think the market should have been told that? A Should have been told? Well, that's why we recommended to Barbara that it would be clear, it would be better, right? Because even I, as a structured person, misunderstood, right? Q So the answer is, yes, they probably should have told the market that we have one set of criteria but they are being applied in two different ways, one for new issue and one for surveillance? A Well, what we thought is that they needed
3 4 5 6 7 8 9 10 11 12 13 14 15 16 17 18 19	 when I read the S and P constants and the resulting debt service coverage. I read that as what they used in their analysis when I first looked it, right? And then the actual, right? BY MR. LEIDENHEIMER: Q When you first looked at what? A When I first looked at the presell reports. Q Okay. For the eight deals? A Right. And then even for the Goldman, right. So I am looking at the numbers, and I see the S and P constant and then S and P stressed, I think is the word I used, right? And, then, so I said, okay, so that's what I mean, typically what 	2 3 4 5 6 7 8 9 10 11 12 13 14 15 16 17 18 19	 A Was I aware of that? I don't remember specifically, but I think we thought that they were, yes. Q And they clearly weren't being applied the same way to new issue and surveillance, right? A Correct. Q And, so, do you think the market should have been told that? A Should have been told? Well, that's why we recommended to Barbara that it would be clear, it would be better, right? Because even I, as a structured person, misunderstood, right? Q So the answer is, yes, they probably should have told the market that we have one set of criteria but they are being applied in two different ways, one for new issue and one for surveillance? A Well, what we thought is that they needed to be clearer even just in what you're doing, right?
3 4 5 6 7 8 9 10 11 12 13 14 15 16 17 18	 when I read the S and P constants and the resulting debt service coverage. I read that as what they used in their analysis when I first looked it, right? And then the actual, right? BY MR. LEIDENHEIMER: Q When you first looked at what? A When I first looked at the presell reports. Q Okay. For the eight deals? A Right. And then even for the Goldman, right. So I am looking at the numbers, and I see the S and P constant and then S and P stressed, I think is the word I used, right? And, then, so I said, okay, so that's what I mean, typically what you see in structure. Okay, so that's what we used and compared to the actual, right? 	2 3 4 5 6 7 8 9 10 11 12 13 14 15 16 17 18 19 20	A Was I aware of that? I don't remember specifically, but I think we thought that they were, yes. Q And they clearly weren't being applied the same way to new issue and surveillance, right? A Correct. Q And, so, do you think the market should have been told that? A Should have been told? Well, that's why we recommended to Barbara that it would be clear, it would be better, right? Because even I, as a structured person, misunderstood, right? Q So the answer is, yes, they probably should have told the market that we have one set of criteria but they are being applied in two different ways, one for new issue and one for surveillance? A Well, what we thought is that they needed to be clearer even just in what you're doing, right? Q Okay.
3 4 5 6 7 8 9 10 11 12 13 14 15 16 17 18 19	 when I read the S and P constants and the resulting debt service coverage. I read that as what they used in their analysis when I first looked it, right? And then the actual, right? BY MR. LEIDENHEIMER: Q When you first looked at what? A When I first looked at the presell reports. Q Okay. For the eight deals? A Right. And then even for the Goldman, right. So I am looking at the numbers, and I see the S and P constant and then S and P stressed, I think is the word I used, right? And, then, so I said, okay, so that's what I mean, typically what you see in structure. Okay, so that's what we used and compared to the actual, right? 	2 3 4 5 6 7 8 9 10 11 12 13 14 15 16 17 18 19	 A Was I aware of that? I don't remember specifically, but I think we thought that they were, yes. Q And they clearly weren't being applied the same way to new issue and surveillance, right? A Correct. Q And, so, do you think the market should have been told that? A Should have been told? Well, that's why we recommended to Barbara that it would be clear, it would be better, right? Because even I, as a structured person, misunderstood, right? Q So the answer is, yes, they probably should have told the market that we have one set of criteria but they are being applied in two different ways, one for new issue and one for surveillance? A Well, what we thought is that they needed to be clearer even just in what you're doing, right?
3 4 5 6 7 8 9 10 11 12 13 14 15 16 17 18 19 20	 when I read the S and P constants and the resulting debt service coverage. I read that as what they used in their analysis when I first looked it, right? And then the actual, right? BY MR. LEIDENHEIMER: Q When you first looked at what? A When I first looked at the presell reports. Q Okay. For the eight deals? A Right. And then even for the Goldman, right. So I am looking at the numbers, and I see the S and P constant and then S and P stressed, I think is the word I used, right? And, then, so I said, okay, so that's what I mean, typically what you see in structure. Okay, so that's what we used and compared to the actual, right? 	2 3 4 5 6 7 8 9 10 11 12 13 14 15 16 17 18 19 20	 A Was I aware of that? I don't remember specifically, but I think we thought that they were, yes. Q And they clearly weren't being applied the same way to new issue and surveillance, right? A Correct. Q And, so, do you think the market should have been told that? A Should have been told? Well, that's why we recommended to Barbara that it would be clear, it would be better, right? Because even I, as a structured person, misunderstood, right? Q So the answer is, yes, they probably should have told the market that we have one set of criteria but they are being applied in two different ways, one for new issue and one for surveillance? A Well, what we thought is that they needed to be clearer even just in what you're doing, right? Q Okay.
3 4 5 6 7 8 9 10 11 12 13 14 15 16 17 18 19 20 21	 when I read the S and P constants and the resulting debt service coverage. I read that as what they used in their analysis when I first looked it, right? And then the actual, right? BY MR. LEIDENHEIMER: Q When you first looked at what? A When I first looked at the presell reports. Q Okay. For the eight deals? A Right. And then even for the Goldman, right. So I am looking at the numbers, and I see the S and P constant and then S and P stressed, I think is the word I used, right? And, then, so I said, okay, so that's what I mean, typically what you see in structure. Okay, so that's what we used and compared to the actual, right? So in the conversations with Barbara we're like, oh, wait, so that's not what she used. Well, why don't you just use that, why wouldn't she use why wouldn't she disclose the numbers that you were 	2 3 4 5 6 7 8 9 10 11 12 13 14 15 16 17 18 19 20 21 22 23	 A Was I aware of that? I don't remember specifically, but I think we thought that they were, yes. Q And they clearly weren't being applied the same way to new issue and surveillance, right? A Correct. Q And, so, do you think the market should have been told that? A Should have been told? Well, that's why we recommended to Barbara that it would be clear, it would be better, right? Because even I, as a structured person, misunderstood, right? Q So the answer is, yes, they probably should have told the market that we have one set of criteria but they are being applied in two different ways, one for new issue and one for surveillance? A Well, what we thought is that they needed to be clearer even just in what you're doing, right? Q Okay. A And that's why they republished them. Q Well, it's true they republished the presales, but that's not I'm afraid we are not
3 4 5 6 7 8 9 10 11 12 13 14 15 16 17 18 19 20 21 22 23 24	 when I read the S and P constants and the resulting debt service coverage. I read that as what they used in their analysis when I first looked it, right? And then the actual, right? BY MR. LEIDENHEIMER: Q When you first looked at what? A When I first looked at the presell reports. Q Okay. For the eight deals? A Right. And then even for the Goldman, right. So I am looking at the numbers, and I see the S and P constant and then S and P stressed, I think is the word I used, right? And, then, so I said, okay, so that's what I mean, typically what you see in structure. Okay, so that's what we used and compared to the actual, right? So in the conversations with Barbara we're like, oh, wait, so that's not what she used. Well, why don't you just use that, why wouldn't she use why wouldn't she disclose the numbers that you were using in your analysis? Why wouldn't she create 	2 3 4 5 6 7 8 9 10 11 12 13 14 15 16 17 18 9 20 21 22 23 24	 A Was I aware of that? I don't remember specifically, but I think we thought that they were, yes. Q And they clearly weren't being applied the same way to new issue and surveillance, right? A Correct. Q And, so, do you think the market should have been told that? A Should have been told? Well, that's why we recommended to Barbara that it would be clear, it would be better, right? Because even I, as a structured person, misunderstood, right? Q So the answer is, yes, they probably should have told the market that we have one set of criteria but they are being applied in two different ways, one for new issue and one for surveillance? A Well, what we thought is that they needed to be clearer even just in what you're doing, right? Q Okay. A And that's why they republished them. Q Well, it's true they republished the presales, but that's not I'm afraid we are not A The surveillance won't.
3 4 5 6 7 8 9 10 11 12 13 14 15 16 17 18 19 20 21 22 23	 when I read the S and P constants and the resulting debt service coverage. I read that as what they used in their analysis when I first looked it, right? And then the actual, right? BY MR. LEIDENHEIMER: Q When you first looked at what? A When I first looked at the presell reports. Q Okay. For the eight deals? A Right. And then even for the Goldman, right. So I am looking at the numbers, and I see the S and P constant and then S and P stressed, I think is the word I used, right? And, then, so I said, okay, so that's what I mean, typically what you see in structure. Okay, so that's what we used and compared to the actual, right? So in the conversations with Barbara we're like, oh, wait, so that's not what she used. Well, why don't you just use that, why wouldn't she use why wouldn't she disclose the numbers that you were 	2 3 4 5 6 7 8 9 10 11 12 13 14 15 16 17 18 19 20 21 22 23	 A Was I aware of that? I don't remember specifically, but I think we thought that they were, yes. Q And they clearly weren't being applied the same way to new issue and surveillance, right? A Correct. Q And, so, do you think the market should have been told that? A Should have been told? Well, that's why we recommended to Barbara that it would be clear, it would be better, right? Because even I, as a structured person, misunderstood, right? Q So the answer is, yes, they probably should have told the market that we have one set of criteria but they are being applied in two different ways, one for new issue and one for surveillance? A Well, what we thought is that they needed to be clearer even just in what you're doing, right? Q Okay. A And that's why they republished them. Q Well, it's true they republished the presales, but that's not I'm afraid we are not

Pages 185 - 188

	Page 229		Page 231
1	MR. SACK: See you tomorrow.	1	REPORTER'S CERTIFICATE
2	THE VIDEOGRAPHER: Going off the record at	2	
	•	2	KENNETH NODDIC reporter beachy continues the
3	4:32 p.m.		I, KENNETH NORRIS, reporter, hereby certify that the
4	MR. LEIDENHEIMER: We're off the record at	4	foregoing transcript of 229 pages is a complete,
5	4:32.	5	true and accurate transcript of the testimony
6	(Whereupon, at 4:32 p.m., the examination	6	indicated, held on January 29, 2014, at Washington,
7	was concluded.)	7	D.C. in the matter of:
8	* * * *	8	STANDARD & POOR'S CMBS RATINGS.
9		9	
10		10	I further certify that this proceeding was recorded
11		11	by me, and that the foregoing transcript has been
12		12	prepared under my direction.
			prepared under my direction.
13		13	
14		14	
15		15	Date:
16		16	Official Reporter:
17		17	Diversified Reporting Services, Inc.
18		18	
19		19	
20		20	
21		21	
22		22	
23		23	
24		24	
25		25	
	Page 230		
1	PROOFREADER'S CERTIFICATE		
2			
2 3			
3	In The Matter of: STANDARD & POOR'S COMBS RATINGS		
3 4	In The Matter of: STANDARD & POOR'S COMBS RATINGS Witness: Susan Barnes		
3 4 5	In The Matter of: STANDARD & POOR'S COMBS RATINGS Witness: Susan Barnes File Number: D-03302-A		
3 4 5 6	In The Matter of: STANDARD & POOR'S COMBS RATINGS Witness: Susan Barnes File Number: D-03302-A Date: January 29, 2014		
3 4 5 6 7	In The Matter of: STANDARD & POOR'S COMBS RATINGS Witness: Susan Barnes File Number: D-03302-A		
3 4 5 6 7 8	In The Matter of: STANDARD & POOR'S COMBS RATINGS Witness: Susan Barnes File Number: D-03302-A Date: January 29, 2014 Location: Washington, D.C.		
3 4 5 6 7 8 9	In The Matter of: STANDARD & POOR'S COMBS RATINGS Witness: Susan Barnes File Number: D-03302-A Date: January 29, 2014 Location: Washington, D.C. This is to certify that I, Nicholas J.		
3 4 5 6 7 8 9	In The Matter of: STANDARD & POOR'S COMBS RATINGS Witness: Susan Barnes File Number: D-03302-A Date: January 29, 2014 Location: Washington, D.C. This is to certify that I, Nicholas J. Wagner, (the undersigned), do hereby swear and		
3 4 5 6 7 8 9	In The Matter of: STANDARD & POOR'S COMBS RATINGS Witness: Susan Barnes File Number: D-03302-A Date: January 29, 2014 Location: Washington, D.C. This is to certify that I, Nicholas J.		
3 4 5 6 7 8 9	In The Matter of: STANDARD & POOR'S COMBS RATINGS Witness: Susan Barnes File Number: D-03302-A Date: January 29, 2014 Location: Washington, D.C. This is to certify that I, Nicholas J. Wagner, (the undersigned), do hereby swear and		
3 4 5 7 8 9 10 11	In The Matter of: STANDARD & POOR'S COMBS RATINGS Witness: Susan Barnes File Number: D-03302-A Date: January 29, 2014 Location: Washington, D.C. This is to certify that I, Nicholas J. Wagner, (the undersigned), do hereby swear and affirm that the attached proceedings before the U.S.		
3 4 5 7 8 9 10 11 12	In The Matter of: STANDARD & POOR'S COMBS RATINGS Witness: Susan Barnes File Number: D-03302-A Date: January 29, 2014 Location: Washington, D.C. This is to certify that I, Nicholas J. Wagner, (the undersigned), do hereby swear and affirm that the attached proceedings before the U.S. Securities and Exchange Commission were held		
3 4 5 6 7 8 9 10 11 12 13	In The Matter of: STANDARD & POOR'S COMBS RATINGS Witness: Susan Barnes File Number: D-03302-A Date: January 29, 2014 Location: Washington, D.C. This is to certify that I, Nicholas J. Wagner, (the undersigned), do hereby swear and affirm that the attached proceedings before the U.S. Securities and Exchange Commission were held according to the record and that this is the original, complete, true and accurate transcript		
3 4 5 6 7 8 9 10 11 12 13 14 15	In The Matter of: STANDARD & POOR'S COMBS RATINGS Witness: Susan Barnes File Number: D-03302-A Date: January 29, 2014 Location: Washington, D.C. This is to certify that I, Nicholas J. Wagner, (the undersigned), do hereby swear and affirm that the attached proceedings before the U.S. Securities and Exchange Commission were held according to the record and that this is the original, complete, true and accurate transcript that has been compared to the reporting or recording		
3 4 5 6 7 8 9 10 11 12 13 14 15 16	In The Matter of: STANDARD & POOR'S COMBS RATINGS Witness: Susan Barnes File Number: D-03302-A Date: January 29, 2014 Location: Washington, D.C. This is to certify that I, Nicholas J. Wagner, (the undersigned), do hereby swear and affirm that the attached proceedings before the U.S. Securities and Exchange Commission were held according to the record and that this is the original, complete, true and accurate transcript		
3 4 5 6 7 8 9 10 11 12 13 14 15 16 17	In The Matter of: STANDARD & POOR'S COMBS RATINGS Witness: Susan Barnes File Number: D-03302-A Date: January 29, 2014 Location: Washington, D.C. This is to certify that I, Nicholas J. Wagner, (the undersigned), do hereby swear and affirm that the attached proceedings before the U.S. Securities and Exchange Commission were held according to the record and that this is the original, complete, true and accurate transcript that has been compared to the reporting or recording		
3 4 5 6 7 8 9 10 11 12 13 14 15 16 17 18	In The Matter of: STANDARD & POOR'S COMBS RATINGS Witness: Susan Barnes File Number: D-03302-A Date: January 29, 2014 Location: Washington, D.C. This is to certify that I, Nicholas J. Wagner, (the undersigned), do hereby swear and affirm that the attached proceedings before the U.S. Securities and Exchange Commission were held according to the record and that this is the original, complete, true and accurate transcript that has been compared to the reporting or recording accomplished at the hearing.		
3 4 5 6 7 8 9 10 11 12 13 14 15 16 17 18 19	In The Matter of: STANDARD & POOR'S COMBS RATINGS Witness: Susan Barnes File Number: D-03302-A Date: January 29, 2014 Location: Washington, D.C. This is to certify that I, Nicholas J. Wagner, (the undersigned), do hereby swear and affirm that the attached proceedings before the U.S. Securities and Exchange Commission were held according to the record and that this is the original, complete, true and accurate transcript that has been compared to the reporting or recording		
3 4 5 6 7 8 9 10 11 12 13 14 15 16 17 18 19 20	In The Matter of: STANDARD & POOR'S COMBS RATINGS Witness: Susan Barnes File Number: D-03302-A Date: January 29, 2014 Location: Washington, D.C. This is to certify that I, Nicholas J. Wagner, (the undersigned), do hereby swear and affirm that the attached proceedings before the U.S. Securities and Exchange Commission were held according to the record and that this is the original, complete, true and accurate transcript that has been compared to the reporting or recording accomplished at the hearing.		
3 4 5 6 7 8 9 10 11 12 13 14 15 16 17 18 19 20 21	In The Matter of: STANDARD & POOR'S COMBS RATINGS Witness: Susan Barnes File Number: D-03302-A Date: January 29, 2014 Location: Washington, D.C. This is to certify that I, Nicholas J. Wagner, (the undersigned), do hereby swear and affirm that the attached proceedings before the U.S. Securities and Exchange Commission were held according to the record and that this is the original, complete, true and accurate transcript that has been compared to the reporting or recording accomplished at the hearing.		
3 4 5 6 7 8 9 10 11 12 13 14 15 16 17 18 19 20 21 22	In The Matter of: STANDARD & POOR'S COMBS RATINGS Witness: Susan Barnes File Number: D-03302-A Date: January 29, 2014 Location: Washington, D.C. This is to certify that I, Nicholas J. Wagner, (the undersigned), do hereby swear and affirm that the attached proceedings before the U.S. Securities and Exchange Commission were held according to the record and that this is the original, complete, true and accurate transcript that has been compared to the reporting or recording accomplished at the hearing.		
3 4 5 6 7 8 9 10 11 12 13 14 15 16 17 18 19 20 21 22 23	In The Matter of: STANDARD & POOR'S COMBS RATINGS Witness: Susan Barnes File Number: D-03302-A Date: January 29, 2014 Location: Washington, D.C. This is to certify that I, Nicholas J. Wagner, (the undersigned), do hereby swear and affirm that the attached proceedings before the U.S. Securities and Exchange Commission were held according to the record and that this is the original, complete, true and accurate transcript that has been compared to the reporting or recording accomplished at the hearing.		
3 4 5 6 7 8 9 10 11 12 13 14 15 16 17 18 19 20 21 22	In The Matter of: STANDARD & POOR'S COMBS RATINGS Witness: Susan Barnes File Number: D-03302-A Date: January 29, 2014 Location: Washington, D.C. This is to certify that I, Nicholas J. Wagner, (the undersigned), do hereby swear and affirm that the attached proceedings before the U.S. Securities and Exchange Commission were held according to the record and that this is the original, complete, true and accurate transcript that has been compared to the reporting or recording accomplished at the hearing.		

•

Barnes, Susan - 1-29-14

Pages 229 - 231

EXCERPT

EXHIBIT MM

S&P CMBS Ratings

Byrnes, Bernard - 3-6-14

3/6/2014

Condensed Transcript

Prepared by:

SEC

Thursday, March 20, 2014

		1	APPEADANCES (CONT.)	Page 3
	THE UNITED STATES SECURITIES AND EXCHANGE COMMISSION	2	APPEARANCES (CONT.)	
2		2	On behalf of Standard & Poor's and t	ho Witnose:
	In the Matter of:)			ne viness.
4) File No. D-03302-A	4	ALMA ROSA MONTANEZ, ESQ.	
	STANDARD & POOR'S CMBS RATINGS)	5	Standard & Poor's	
6		6		
	WITNESS: Bernard C. Byrnes	7	55 Water Street	
	PAGES: 1 through 111	8	······	
9	PLACE: Securities and Exchange Commission	9	(212) 438-2071	
10	100 F Street, N.E.	10		
11	Washington, D.C. 20549	11		
12	DATE: Thursday, March 6, 2014	12	,	
13		13		
14	The above entitled matter came on for hearing,	14		
15	pursuant to notice, at 9:40 a.m.	15		
16		16		1.4
17		17		
18		18		
19		19		
20		20		
21		21		
22		22		
23		23		
24	Diversified Reporting Services, Inc.	24		
[25		
25	(202) 467 9200	20		
25		20		Page 4
	Page 2		CONTENTS	Page 4
1	Page 2	1	CONTENTS	Page 4
1	Page 2 APPEARANCES:	1 2		
1 2 3	Page 2 APPEARANCES: On behalf of the Securities and Exchange Commission:	1 2 3	WITNESS: EXAM	INATION
1 2 3 4	Page 2 APPEARANCES: On behalf of the Securities and Exchange Commission: ROBERT E. LEIDENHEIMER, JR., ESQ.	1 2 3 4		
1 2 3 4 5	Page 2 APPEARANCES: On behalf of the Securities and Exchange Commission: ROBERT E. LEIDENHEIMER, JR., ESQ. Securities and Exchange Commission	1 2 3 4 5	WITNESS: EXAM Bernard C. Byrnes	INATION 5
1 2 3 4 5 6	Page 2 APPEARANCES: On behalf of the Securities and Exchange Commission: ROBERT E. LEIDENHEIMER, JR., ESQ. Securities and Exchange Commission 100 F Street, N.W.	1 2 3 4 5 6	WITNESS: EXAM Bernard C. Byrnes EXHIBITS: DESCRIPTION	INATION 5 IDENTIFIED
1 2 3 4 5 6 7	Page 2 APPEARANCES: On behalf of the Securities and Exchange Commission: ROBERT E. LEIDENHEIMER, JR., ESQ. Securities and Exchange Commission 100 F Street, N.W. Washington, D.C. 20549	1 2 3 4 5 6 7	WITNESS: EXAM Bernard C. Byrnes EXHIBITS: DESCRIPTION 241 May 21, 2012 Memorandum to	INATION 5 IDENTIFIED o File
1 2 3 4 5 6 7 8	Page 2 APPEARANCES: On behalf of the Securities and Exchange Commission: ROBERT E. LEIDENHEIMER, JR., ESQ. Securities and Exchange Commission 100 F Street, N.W.	1 2 3 4 5 6 7 8	WITNESS: EXAM Bernard C. Byrnes EXHIBITS: DESCRIPTION	INATION 5 IDENTIFIED
1 2 3 4 5 6 7 8 9	Page 2 APPEARANCES: On behalf of the Securities and Exchange Commission: ROBERT E. LEIDENHEIMER, JR., ESQ. Securities and Exchange Commission 100 F Street, N.W. Washington, D.C. 20549 (202) 551-4818	1 2 3 4 5 6 7 8 9	WITNESS: EXAM Bernard C. Byrnes EXHIBITS: DESCRIPTION 241 May 21, 2012 Memorandum to	INATION 5 IDENTIFIED o File
1 2 3 4 5 6 7 8 9 10	Page 2 APPEARANCES: On behalf of the Securities and Exchange Commission: ROBERT E. LEIDENHEIMER, JR., ESQ. Securities and Exchange Commission 100 F Street, N.W. Washington, D.C. 20549 (202) 551-4818 JOHN BADGER SMITH, ESQ. (Via Videophone)	1 2 3 4 5 6 7 8 9 10	WITNESS: EXAM Bernard C. Byrnes EXHIBITS: DESCRIPTION 241 May 21, 2012 Memorandum to	INATION 5 IDENTIFIED o File
1 2 3 4 5 6 7 8 9 10 11	Page 2 APPEARANCES: On behalf of the Securities and Exchange Commission: ROBERT E. LEIDENHEIMER, JR., ESQ. Securities and Exchange Commission 100 F Street, N.W. Washington, D.C. 20549 (202) 551-4818 JOHN BADGER SMITH, ESQ. (Via Videophone) Securities and Exchange Commission	1 2 3 4 5 6 7 8 9 10 11	WITNESS: EXAM Bernard C. Byrnes EXHIBITS: DESCRIPTION 241 May 21, 2012 Memorandum to	INATION 5 IDENTIFIED o File
1 2 3 4 5 6 7 8 9 10 11 12	Page 2 APPEARANCES: On behalf of the Securities and Exchange Commission: ROBERT E. LEIDENHEIMER, JR., ESQ. Securities and Exchange Commission 100 F Street, N.W. Washington, D.C. 20549 (202) 551-4818 JOHN BADGER SMITH, ESQ. (Via Videophone) Securities and Exchange Commission 1801 California Street, Suite 1500	1 2 3 4 5 6 7 8 9 10 11 12	WITNESS: EXAM Bernard C. Byrnes EXHIBITS: DESCRIPTION 241 May 21, 2012 Memorandum to	INATION 5 IDENTIFIED o File
1 2 3 4 5 6 7 8 9 10 11 12 13	Page 2 APPEARANCES: On behalf of the Securities and Exchange Commission: ROBERT E. LEIDENHEIMER, JR., ESQ. Securities and Exchange Commission 100 F Street, N.W. Washington, D.C. 20549 (202) 551-4818 JOHN BADGER SMITH, ESQ. (Via Videophone) Securities and Exchange Commission 1801 California Street, Suite 1500 Denver, Colorado 80202-2656	1 2 3 4 5 6 7 8 9 10 11 12 13	WITNESS: EXAM Bernard C. Byrnes EXHIBITS: DESCRIPTION 241 May 21, 2012 Memorandum to	INATION 5 IDENTIFIED o File
1 2 3 4 5 6 7 8 9 10 11 12 13 14	Page 2 APPEARANCES: On behalf of the Securities and Exchange Commission: ROBERT E. LEIDENHEIMER, JR., ESQ. Securities and Exchange Commission 100 F Street, N.W. Washington, D.C. 20549 (202) 551-4818 JOHN BADGER SMITH, ESQ. (Via Videophone) Securities and Exchange Commission 1801 California Street, Suite 1500 Denver, Colorado 80202-2656 (303) 844-1025	1 2 3 4 5 6 7 8 9 10 11 12 13 14	WITNESS: EXAM Bernard C. Byrnes EXHIBITS: DESCRIPTION 241 May 21, 2012 Memorandum to	INATION 5 IDENTIFIED o File
1 2 3 4 5 6 7 8 9 10 11 12 13 14 15	Page 2 APPEARANCES: On behalf of the Securities and Exchange Commission: ROBERT E. LEIDENHEIMER, JR., ESQ. Securities and Exchange Commission 100 F Street, N.W. Washington, D.C. 20549 (202) 551-4818 JOHN BADGER SMITH, ESQ. (Via Videophone) Securities and Exchange Commission 1801 California Street, Suite 1500 Denver, Colorado 80202-2656 (303) 844-1025	1 2 3 4 5 6 7 8 9 10 11 12 13 14 15	WITNESS: EXAM Bernard C. Byrnes EXHIBITS: DESCRIPTION 241 May 21, 2012 Memorandum to	INATION 5 IDENTIFIED o File
1 2 3 4 5 6 7 8 9 10 11 12 13 14 15 16	Page 2 APPEARANCES: On behalf of the Securities and Exchange Commission: ROBERT E. LEIDENHEIMER, JR., ESQ. Securities and Exchange Commission 100 F Street, N.W. Washington, D.C. 20549 (202) 551-4818 JOHN BADGER SMITH, ESQ. (Via Videophone) Securities and Exchange Commission 1801 California Street, Suite 1500 Denver, Colorado 80202-2656 (303) 844-1025 On behalf of Standard & Poor's and the witness:	1 2 3 4 5 6 7 8 9 10 11 12 13 14 15 16	WITNESS: EXAM Bernard C. Byrnes EXHIBITS: DESCRIPTION 241 May 21, 2012 Memorandum to	INATION 5 IDENTIFIED o File
1 2 3 4 5 6 7 8 9 10 11 12 13 14 15 16 17	Page 2 APPEARANCES: On behalf of the Securities and Exchange Commission: ROBERT E. LEIDENHEIMER, JR., ESQ. Securities and Exchange Commission 100 F Street, N.W. Washington, D.C. 20549 (202) 551-4818 JOHN BADGER SMITH, ESQ. (Via Videophone) Securities and Exchange Commission 1801 California Street, Suite 1500 Denver, Colorado 80202-2656 (303) 844-1025 On behalf of Standard & Poor's and the witness: S. PENNY WINDLE, ESQ.	1 2 3 4 5 6 7 8 9 10 11 12 13 14 15 16 17	WITNESS: EXAM Bernard C. Byrnes EXHIBITS: DESCRIPTION 241 May 21, 2012 Memorandum to	INATION 5 IDENTIFIED o File
1 2 3 4 5 6 7 8 9 10 11 12 13 14 15 16 17 18	Page 2 APPEARANCES: On behalf of the Securities and Exchange Commission: ROBERT E. LEIDENHEIMER, JR., ESQ. Securities and Exchange Commission 100 F Street, N.W. Washington, D.C. 20549 (202) 551-4818 JOHN BADGER SMITH, ESQ. (Via Videophone) Securities and Exchange Commission 1801 California Street, Suite 1500 Denver, Colorado 80202-2656 (303) 844-1025 On behalf of Standard & Poor's and the witness: S. PENNY WINDLE, ESQ. SAMANTHA M. WALSH, ESQ.	1 2 3 4 5 6 7 8 9 10 11 12 13 14 15 16 17 18	WITNESS: EXAM Bernard C. Byrnes EXHIBITS: DESCRIPTION 241 May 21, 2012 Memorandum to	INATION 5 IDENTIFIED o File
1 2 3 4 5 6 7 8 9 10 11 12 13 14 15 16 17 18 19	Page 2 APPEARANCES: On behalf of the Securities and Exchange Commission: ROBERT E. LEIDENHEIMER, JR., ESQ. Securities and Exchange Commission 100 F Street, N.W. Washington, D.C. 20549 (202) 551-4818 JOHN BADGER SMITH, ESQ. (Via Videophone) Securities and Exchange Commission 1801 California Street, Suite 1500 Denver, Colorado 80202-2656 (303) 844-1025 On behalf of Standard & Poor's and the witness: S. PENNY WINDLE, ESQ. SAMANTHA M. WALSH, ESQ. Cahill, Gordon & Reindel, LLP	1 2 3 4 5 6 7 8 9 10 11 12 13 14 15 16 17 18 19	WITNESS: EXAM Bernard C. Byrnes EXHIBITS: DESCRIPTION 241 May 21, 2012 Memorandum to From Bernard Byrnes	INATION 5 IDENTIFIED o File
1 2 3 4 5 6 7 8 9 10 11 12 13 14 15 16 17 18 19 20	Page 2 APPEARANCES: On behalf of the Securities and Exchange Commission: ROBERT E. LEIDENHEIMER, JR., ESQ. Securities and Exchange Commission 100 F Street, N.W. Washington, D.C. 20549 (202) 551-4818 JOHN BADGER SMITH, ESQ. (Via Videophone) Securities and Exchange Commission 1801 California Street, Suite 1500 Denver, Colorado 80202-2656 (303) 844-1025 On behalf of Standard & Poor's and the witness: S. PENNY WINDLE, ESQ. SAMANTHA M. WALSH, ESQ. Cahill, Gordon & Reindel, LLP 80 Pine Street	1 2 3 4 5 6 7 8 9 10 11 12 13 14 15 16 17 18 19 20	WITNESS: EXAM Bernard C. Byrnes EXHIBITS: DESCRIPTION 241 May 21, 2012 Memorandum to	INATION 5 IDENTIFIED o File
1 2 3 4 5 6 7 8 9 10 11 12 13 14 15 16 17 18 19 20 21	Page 2 APPEARANCES: On behalf of the Securities and Exchange Commission: ROBERT E. LEIDENHEIMER, JR., ESQ. Securities and Exchange Commission 100 F Street, N.W. Washington, D.C. 20549 (202) 551-4818 JOHN BADGER SMITH, ESQ. (Via Videophone) Securities and Exchange Commission 1801 California Street, Suite 1500 Denver, Colorado 80202-2656 (303) 844-1025 On behalf of Standard & Poor's and the witness: S. PENNY WINDLE, ESQ. SAMANTHA M. WALSH, ESQ. Cahill, Gordon & Reindel, LLP 80 Pine Street New York, New York 10005	$\begin{array}{c}1\\2\\3\\4\\5\\6\\7\\8\\9\\10\\11\\12\\13\\14\\15\\16\\17\\18\\19\\20\\21\end{array}$	WITNESS: EXAM Bernard C. Byrnes EXHIBITS: DESCRIPTION 241 May 21, 2012 Memorandum to From Bernard Byrnes	INATION 5 IDENTIFIED o File
1 2 3 4 5 6 7 8 9 10 11 12 13 14 15 16 17 18 19 20 21 22	Page 2 APPEARANCES: On behalf of the Securities and Exchange Commission: ROBERT E. LEIDENHEIMER, JR., ESQ. Securities and Exchange Commission 100 F Street, N.W. Washington, D.C. 20549 (202) 551-4818 JOHN BADGER SMITH, ESQ. (Via Videophone) Securities and Exchange Commission 1801 California Street, Suite 1500 Denver, Colorado 80202-2656 (303) 844-1025 On behalf of Standard & Poor's and the witness: S. PENNY WINDLE, ESQ. SAMANTHA M. WALSH, ESQ. Cahill, Gordon & Reindel, LLP 80 Pine Street	1 2 3 4 5 6 7 8 9 10 11 12 13 14 15 16 17 18 20 21 22	WITNESS: EXAM Bernard C. Byrnes EXHIBITS: DESCRIPTION 241 May 21, 2012 Memorandum to From Bernard Byrnes	INATION 5 IDENTIFIED o File
1 2 3 4 5 6 7 8 9 10 11 12 13 14 15 16 17 18 19 20 21 22 23	Page 2 APPEARANCES: On behalf of the Securities and Exchange Commission: ROBERT E. LEIDENHEIMER, JR., ESQ. Securities and Exchange Commission 100 F Street, N.W. Washington, D.C. 20549 (202) 551-4818 JOHN BADGER SMITH, ESQ. (Via Videophone) Securities and Exchange Commission 1801 California Street, Suite 1500 Denver, Colorado 80202-2656 (303) 844-1025 On behalf of Standard & Poor's and the witness: S. PENNY WINDLE, ESQ. SAMANTHA M. WALSH, ESQ. Cahill, Gordon & Reindel, LLP 80 Pine Street New York, New York 10005	$\begin{array}{c}1\\2\\3\\4\\5\\6\\7\\8\\9\\10\\11\\12\\13\\14\\15\\16\\17\\18\\19\\20\\21\\22\\23\end{array}$	WITNESS: EXAM Bernard C. Byrnes EXHIBITS: DESCRIPTION 241 May 21, 2012 Memorandum to From Bernard Byrnes	INATION 5 IDENTIFIED o File
1 2 3 4 5 6 7 8 9 10 11 12 13 14 15 16 17 18 19 20 21 22	Page 2 APPEARANCES: On behalf of the Securities and Exchange Commission: ROBERT E. LEIDENHEIMER, JR., ESQ. Securities and Exchange Commission 100 F Street, N.W. Washington, D.C. 20549 (202) 551-4818 JOHN BADGER SMITH, ESQ. (Via Videophone) Securities and Exchange Commission 1801 California Street, Suite 1500 Denver, Colorado 80202-2656 (303) 844-1025 On behalf of Standard & Poor's and the witness: S. PENNY WINDLE, ESQ. SAMANTHA M. WALSH, ESQ. Cahill, Gordon & Reindel, LLP 80 Pine Street New York, New York 10005 (212) 701-3693	1 2 3 4 5 6 7 8 9 10 11 12 13 14 15 16 17 18 20 21 22	WITNESS: EXAM Bernard C. Byrnes EXHIBITS: DESCRIPTION 241 May 21, 2012 Memorandum to From Bernard Byrnes	INATION 5 IDENTIFIED o File

Byrnes, Bernard - 3-6-14

, which

,

Pages 1 - 4

1	Page 57		Page 59
1	specifically did you ask Mr. Gillis whether he	1	clearer by showing exactly what language
2	initially thought that the Goldman Sachs transaction	2	THE WITNESS: I'm just underlining
3	had been issued preliminary ratings based on the	3	MS. WINDLE:: you were highlighting to
4	loan constants in the criteria as opposed to the	4	him.
5	A No, I didn't talk to Mr. Gillis.	5	THE WITNESS: what you're what
6	Q Okay. Well, why not?	6	you're referring to. There is no magic to this.
7	A Because Susan was the senior person in the	7	MR. LEIDENHEIMER: No, I understand.
8	group, she was the one who wrote the TPER, she did	8	MS. WINDLE: That's the official exhibit.
9	have a lot of assistance from people junior to her	9	BY MR. LEIDENHEIMER:
10	working on it, so I thought her view was was a	10	Q No problem at all.
11	good one.	11	A Did I put any notes in there? I
12	Q Well, you interviewed a lot of people,	12	apologize.
13	about 30 or so by my count.	13	Q No worries.
14	A Yes.	14	A Now we're on paragraph 13?
15	Q So I suppose at some point you have to	15	Q Yes. You're welcome to mark that up and I
16	draw the line, right?	16	appreciate you being careful about what what I'm
17	A Yes.	17	asking about. That's totally fine.
18	Q Okay. At the end of this paragraph you	18	So the question is, Duka stated that she
19	record that Ms. Barnes confirmed that she heard Duka	19	made the decision not to publish the blended
20	state in a meeting on July 25th, 2011 that it was	20	constants because she didn't want to explain why the
21	her decision, that is, Duka's decision, not to	21	constants blended constants were used in initial
22	include the blended constant and related DSCR in the	22	issuances but not surveillance. Do you see that?
23	initial presale report for a Goldman Sachs	23	A Yes.
24	transaction. Do you see that?	24	Q All right. Are you confident she made
25	A Yes.	25	that statement?
	Page 58		Page 60
1	Q And again, you're confident that Ms.	A	A If I said here Duka stated, I believe she
2	Barnes said that?	2	did make that statement to me.
3	A I believe that if I said Barnes confirmed,	3	Q Okay. Having now read this, do you recall
4	I believe she did say that to me.	A	hor octing that?
1	······································	4	her saying that?
5	Q Okay. Let me ask you to turn to page 4,	4 5	A I don't have a specific recollection now.
	-	an an Sean	
5	Q Okay. Let me ask you to turn to page 4,	5	A I don't have a specific recollection now.
5 6	Q Okay. Let me ask you to turn to page 4, to paragraph 13. This paragraph 13 recounts a	5 6	A I don't have a specific recollection now.Q Did given that you don't have a
5 6 7	Q Okay. Let me ask you to turn to page 4, to paragraph 13. This paragraph 13 recounts a January 13th, 2012 meeting between you and Barbara	5 6 7	 A I don't have a specific recollection now. Q Did given that you don't have a specific recollection, I think I can anticipate your
5 6 7 8	Q Okay. Let me ask you to turn to page 4, to paragraph 13. This paragraph 13 recounts a January 13th, 2012 meeting between you and Barbara Duka. Do you recall that meeting?	5 6 7 8	A I don't have a specific recollection now. Q Did given that you don't have a specific recollection, I think I can anticipate your answer to my next question too but did it strike you
5 6 7 8 9	 Q Okay. Let me ask you to turn to page 4, to paragraph 13. This paragraph 13 recounts a January 13th, 2012 meeting between you and Barbara Duka. Do you recall that meeting? A I mean, I met with Barbara a few times. I 	5 6 7 8 9	A I don't have a specific recollection now. Q Did given that you don't have a specific recollection, I think I can anticipate your answer to my next question too but did it strike you as troubling when she said that?
5 6 7 8 9 10 11 12	 Q Okay. Let me ask you to turn to page 4, to paragraph 13. This paragraph 13 recounts a January 13th, 2012 meeting between you and Barbara Duka. Do you recall that meeting? A I mean, I met with Barbara a few times. I I don't know that I could say I remember any one specifically. Q All right. In the middle of this 	5 6 7 8 9 10 11 12	 A I don't have a specific recollection now. Q Did given that you don't have a specific recollection, I think I can anticipate your answer to my next question too but did it strike you as troubling when she said that? A It would strike me as troubling when she
5 6 7 8 9 10 11	Q Okay. Let me ask you to turn to page 4, to paragraph 13. This paragraph 13 recounts a January 13th, 2012 meeting between you and Barbara Duka. Do you recall that meeting? A I mean, I met with Barbara a few times. I I don't know that I could say I remember any one specifically.	5 6 7 8 9 10 11	A I don't have a specific recollection now. Q Did given that you don't have a specific recollection, I think I can anticipate your answer to my next question too but did it strike you as troubling when she said that? A It would strike me as troubling when she said that to me, yes.
5 6 7 8 9 10 11 12	 Q Okay. Let me ask you to turn to page 4, to paragraph 13. This paragraph 13 recounts a January 13th, 2012 meeting between you and Barbara Duka. Do you recall that meeting? A I mean, I met with Barbara a few times. I I don't know that I could say I remember any one specifically. Q All right. In the middle of this paragraph, you write that Duka stated that she made the decision not to publish the blended constants 	5 6 7 8 9 10 11 12	 A I don't have a specific recollection now. Q Did given that you don't have a specific recollection, I think I can anticipate your answer to my next question too but did it strike you as troubling when she said that? A It would strike me as troubling when she said that to me, yes. Q Okay. Go ahead and tell me what troubles
5 6 7 8 9 10 11 12 13	 Q Okay. Let me ask you to turn to page 4, to paragraph 13. This paragraph 13 recounts a January 13th, 2012 meeting between you and Barbara Duka. Do you recall that meeting? A I mean, I met with Barbara a few times. I I don't know that I could say I remember any one specifically. Q All right. In the middle of this paragraph, you write that Duka stated that she made 	5 6 7 9 10 11 12 13	A I don't have a specific recollection now. Q Did given that you don't have a specific recollection, I think I can anticipate your answer to my next question too but did it strike you as troubling when she said that? A It would strike me as troubling when she said that to me, yes. Q Okay. Go ahead and tell me what troubles what about that troubles you.
5 6 7 8 9 10 11 12 13 14	 Q Okay. Let me ask you to turn to page 4, to paragraph 13. This paragraph 13 recounts a January 13th, 2012 meeting between you and Barbara Duka. Do you recall that meeting? A I mean, I met with Barbara a few times. I I don't know that I could say I remember any one specifically. Q All right. In the middle of this paragraph, you write that Duka stated that she made the decision not to publish the blended constants 	5 6 7 8 9 10 11 12 13 14	 A I don't have a specific recollection now. Q Did given that you don't have a specific recollection, I think I can anticipate your answer to my next question too but did it strike you as troubling when she said that? A It would strike me as troubling when she said that to me, yes. Q Okay. Go ahead and tell me what troubles what about that troubles you. A I didn't understand why there was a
5 6 7 8 9 10 11 12 13 14 15	 Q Okay. Let me ask you to turn to page 4, to paragraph 13. This paragraph 13 recounts a January 13th, 2012 meeting between you and Barbara Duka. Do you recall that meeting? A I mean, I met with Barbara a few times. I I don't know that I could say I remember any one specifically. Q All right. In the middle of this paragraph, you write that Duka stated that she made the decision not to publish the blended constants and related DSCRs in presale reports in January 2011 	5 6 7 9 10 11 12 13 14 15	 A I don't have a specific recollection now. Q Did given that you don't have a specific recollection, I think I can anticipate your answer to my next question too but did it strike you as troubling when she said that? A It would strike me as troubling when she said that to me, yes. Q Okay. Go ahead and tell me what troubles what about that troubles you. A I didn't understand why there was a problem with discussing the differences between
5 6 7 8 9 10 11 12 13 14 15 16	 Q Okay. Let me ask you to turn to page 4, to paragraph 13. This paragraph 13 recounts a January 13th, 2012 meeting between you and Barbara Duka. Do you recall that meeting? A I mean, I met with Barbara a few times. I I don't know that I could say I remember any one specifically. Q All right. In the middle of this paragraph, you write that Duka stated that she made the decision not to publish the blended constants and related DSCRs in presale reports in January 2011 as she did not want to explain why the blended loan 	5 6 7 8 9 10 11 12 13 14 15 16	 A I don't have a specific recollection now. Q Did given that you don't have a specific recollection, I think I can anticipate your answer to my next question too but did it strike you as troubling when she said that? A It would strike me as troubling when she said that to me, yes. Q Okay. Go ahead and tell me what troubles what about that troubles you. A I didn't understand why there was a problem with discussing the differences between surveillance and initial issuance. I don't remember
5 6 7 8 9 10 11 12 13 14 15 16 17	 Q Okay. Let me ask you to turn to page 4, to paragraph 13. This paragraph 13 recounts a January 13th, 2012 meeting between you and Barbara Duka. Do you recall that meeting? A I mean, I met with Barbara a few times. I I don't know that I could say I remember any one specifically. Q All right. In the middle of this paragraph, you write that Duka stated that she made the decision not to publish the blended constants and related DSCRs in presale reports in January 2011 as she did not want to explain why the blended loan constants were used in initial issuances but not 	5 6 7 8 9 10 11 12 13 14 15 16 17	 A I don't have a specific recollection now. Q Did given that you don't have a specific recollection, I think I can anticipate your answer to my next question too but did it strike you as troubling when she said that? A It would strike me as troubling when she said that to me, yes. Q Okay. Go ahead and tell me what troubles - what about that troubles you. A I didn't understand why there was a problem with discussing the differences between surveillance and initial issuance. I don't remember the discussion exactly. I think it's very likely
5 6 7 9 10 11 12 13 14 15 16 17 18	 Q Okay. Let me ask you to turn to page 4, to paragraph 13. This paragraph 13 recounts a January 13th, 2012 meeting between you and Barbara Duka. Do you recall that meeting? A I mean, I met with Barbara a few times. I I don't know that I could say I remember any one specifically. Q All right. In the middle of this paragraph, you write that Duka stated that she made the decision not to publish the blended constants and related DSCRs in presale reports in January 2011 as she did not want to explain why the blended loan constants were used in initial issuances but not expressed. 	5 6 7 8 9 10 11 12 13 14 15 16 17 18	 A I don't have a specific recollection now. Q Did given that you don't have a specific recollection, I think I can anticipate your answer to my next question too but did it strike you as troubling when she said that? A It would strike me as troubling when she said that to me, yes. Q Okay. Go ahead and tell me what troubles what about that troubles you. A I didn't understand why there was a problem with discussing the differences between surveillance and initial issuance. I don't remember the discussion exactly. I think it's very likely that I asked her and she probably didn't give
5 6 7 8 9 10 11 12 13 14 15 16 17 18 19	 Q Okay. Let me ask you to turn to page 4, to paragraph 13. This paragraph 13 recounts a January 13th, 2012 meeting between you and Barbara Duka. Do you recall that meeting? A I mean, I met with Barbara a few times. I I don't know that I could say I remember any one specifically. Q All right. In the middle of this paragraph, you write that Duka stated that she made the decision not to publish the blended constants and related DSCRs in presale reports in January 2011 as she did not want to explain why the blended loan constants were used in initial issuances but not expressed. I see you're marking up the exhibit with a 	5 6 7 8 9 10 11 12 13 14 15 16 17 18 19	 A I don't have a specific recollection now. Q Did given that you don't have a specific recollection, I think I can anticipate your answer to my next question too but did it strike you as troubling when she said that? A It would strike me as troubling when she said that to me, yes. Q Okay. Go ahead and tell me what troubles what about that troubles you. A I didn't understand why there was a problem with discussing the differences between surveillance and initial issuance. I don't remember the discussion exactly. I think it's very likely that I asked her and she probably didn't give it's likely that she didn't give me an answer back
5 6 7 8 9 10 11 12 13 14 15 16 17 18 19 20	 Q Okay. Let me ask you to turn to page 4, to paragraph 13. This paragraph 13 recounts a January 13th, 2012 meeting between you and Barbara Duka. Do you recall that meeting? A I mean, I met with Barbara a few times. I I don't know that I could say I remember any one specifically. Q All right. In the middle of this paragraph, you write that Duka stated that she made the decision not to publish the blended constants and related DSCRs in presale reports in January 2011 as she did not want to explain why the blended loan constants were used in initial issuances but not expressed. I see you're marking up the exhibit with a pen and that's fine but let me ask you to mark a 	5 6 7 8 9 10 11 12 13 14 15 16 17 18 19 20	 A I don't have a specific recollection now. Q Did given that you don't have a specific recollection, I think I can anticipate your answer to my next question too but did it strike you as troubling when she said that? A It would strike me as troubling when she said that to me, yes. Q Okay. Go ahead and tell me what troubles what about that troubles you. A I didn't understand why there was a problem with discussing the differences between surveillance and initial issuance. I don't remember the discussion exactly. I think it's very likely that I asked her and she probably didn't give it's likely that she didn't give me an answer back that was satisfactory. If there had been something
5 6 7 8 9 10 11 12 13 14 15 16 17 18 19 20 21	 Q Okay. Let me ask you to turn to page 4, to paragraph 13. This paragraph 13 recounts a January 13th, 2012 meeting between you and Barbara Duka. Do you recall that meeting? A I mean, I met with Barbara a few times. I I don't know that I could say I remember any one specifically. Q All right. In the middle of this paragraph, you write that Duka stated that she made the decision not to publish the blended constants and related DSCRs in presale reports in January 2011 as she did not want to explain why the blended loan constants were used in initial issuances but not expressed. I see you're marking up the exhibit with a pen and that's fine but let me ask you to mark a copy instead of the original. Here, let me hand you 	5 6 7 8 9 10 11 12 13 14 15 16 17 18 19 20 21	 A I don't have a specific recollection now. Q Did given that you don't have a specific recollection, I think I can anticipate your answer to my next question too but did it strike you as troubling when she said that? A It would strike me as troubling when she said that to me, yes. Q Okay. Go ahead and tell me what troubles what about that troubles you. A I didn't understand why there was a problem with discussing the differences between surveillance and initial issuance. I don't remember the discussion exactly. I think it's very likely that I asked her and she probably didn't give
5 6 7 8 9 10 11 12 13 14 15 16 17 18 19 20 21 22	 Q Okay. Let me ask you to turn to page 4, to paragraph 13. This paragraph 13 recounts a January 13th, 2012 meeting between you and Barbara Duka. Do you recall that meeting? A I mean, I met with Barbara a few times. I I don't know that I could say I remember any one specifically. Q All right. In the middle of this paragraph, you write that Duka stated that she made the decision not to publish the blended constants and related DSCRs in presale reports in January 2011 as she did not want to explain why the blended loan constants were used in initial issuances but not expressed. I see you're marking up the exhibit with a pen and that's fine but let me ask you to mark a copy instead of the original. Here, let me hand you that, and 	5 6 7 8 9 10 11 12 13 14 15 16 17 18 19 20 21 22	 A I don't have a specific recollection now. Q Did given that you don't have a specific recollection, I think I can anticipate your answer to my next question too but did it strike you as troubling when she said that? A It would strike me as troubling when she said that to me, yes. Q Okay. Go ahead and tell me what troubles what about that troubles you. A I didn't understand why there was a problem with discussing the differences between surveillance and initial issuance. I don't remember the discussion exactly. I think it's very likely that I asked her and she probably didn't give

Byrnes, Bernard - 3-6-14

Pages 57 - 60

Page 6 ⁻ 1 asked her, well, why were you worried about telling	1	Page 6 Grace was the manager of the CMBS group, in other
2 people this? I think that's I would have asked	2	words, the business leader of the CMBS group, I was
3 her that one way or another. I'm pretty sure,	3	talking with her about the investigation, what we
4 confident about that. I don't think nobody ever	4	were finding, what we were determining. So I don't
 5 told me – answered that question of why she decided 	5	have a specific recollection but I think it's likely
 6 to do this in a way that I thought made any kind of 	6	that when we talked about all the violations and the
4 Yes particular and particular a	7	letters of education, I would have also talked about
7 sense or was kind of, you know, answered the8 question. So I think Barbara didn't give me an	1	the violations that we found for Barbara Duka.
	8	
9 answer to that question when we were talking. I	9	Barbara Duka had left the firm, though, so there was
10 think if she did, I would have put it in here.	10	no letters of education or anything like that for
11 Q When you say nobody gave you an answer to	11	Barbara Duka.
12 the question of why Ms. Duka decided that she didn't	12	Q Did was there any consideration given
13 want to have to explain the difference between	13	to a letter of education or admonition for Ms.
14 surveillance and new issue, who else did you ask?	14	Osborne?
15 A Well, what I mean by that is when I spoke	15	A No. I don't think we made any
16 to Susan, she she said she heard the statement.	16	determinations that Grace, Grace Osborne, had
17 Apparently she made this statement at a meeting, I	17	violated any code, policy or guideline.
18 think it was on the 25th, and it's in the timetable	18	Q Well, with respect to the presales and the
19 in the TPER report. So Susan said she heard it	19	way that they were originally worded and the
20 there. I believe Grace Osborne said she heard it	20	information they contained oops, I think your
21 there. Dina Moskowitz who was legal counsel	21	microphone may have just fallen.
22 assisting TPER said she heard it there too.	22	A Sorry.
23 And as I talked to people, I remember	23	Q Was it Ms. Osborne's responsibility to
everybody was kind of mystified about why she didn't	24	ultimately to supervise those presales?
25 want to explain this in a presale report. Nobody	25	A Grace, as the business manager, has
Page 62	2	Page 6
1 nobody ever said to me, oh, Barbara explained this	1	overall responsibility for managing the group. In
2 is why she did it or this is why Barbara did it.	2	terms of her getting involved with the actual
3 Nobody everybody was puzzled.	3	wording of presales and reports and things like
4 Q So then in paragraph 15, you recount your	4	that, that really is more of an analytical activity
5 meeting with Grace Osborne. And just to shorthand	5	and you'd really rely on the AMs and the lead AMs to
6 this, you suggest you told Ms. Osborne that there	6	really make sure those are done right and, again,
7 was a view that the Goldman Sachs presale report	7	asking questions, quality, criteria, legal,
8 could reasonably mislead potential users of the	8	compliance, GRA.
9 preliminary ratings and Ms. Osborne didn't disagree	9	I don't want to speak for Grace Osborne
10 with that view. Do you and that?	100	
10 with that view. Do you see that?	10	but I it's probably likely that in the normal
	10	but I it's probably likely that in the normal course, she wouldn't be reviewing presale reports.
11 A Yes.		course, she wouldn't be reviewing presale reports.
A Yes. Q Can you flesh that out for me some more?	11	course, she wouldn't be reviewing presale reports.
 A Yes. Q Can you flesh that out for me some more? A I made the statement to Grace's Grace 	11 12	course, she wouldn't be reviewing presale reports. Maybe you should ask Grace but I don't think she wa
 A Yes. Q Can you flesh that out for me some more? A I made the statement to Grace's Grace Osborne, as you've talked about, and she just 	11 12 13	course, she wouldn't be reviewing presale reports. Maybe you should ask Grace but I don't think she wa likely reviewing presale reports, you know, on a
 A Yes. Q Can you flesh that out for me some more? A I made the statement to Grace's Grace Osborne, as you've talked about, and she just listened to it and didn't respond. She didn't say 	11 12 13 14	course, she wouldn't be reviewing presale reports. Maybe you should ask Grace but I don't think she wa likely reviewing presale reports, you know, on a regular basis.
 A Yes. Q Can you flesh that out for me some more? A I made the statement to Grace's Grace Osborne, as you've talked about, and she just listened to it and didn't respond. She didn't say anything back. So then I went on to the next issue. 	11 12 13 14 15	course, she wouldn't be reviewing presale reports. Maybe you should ask Grace but I don't think she wa likely reviewing presale reports, you know, on a regular basis. Q Okay. Here is why I'm asking. I guess
 A Yes. Q Can you flesh that out for me some more? A I made the statement to Grace's Grace Osborne, as you've talked about, and she just listened to it and didn't respond. She didn't say anything back. So then I went on to the next issue. I took her silence as she was agreeing with me but 	11 12 13 14 15 16	course, she wouldn't be reviewing presale reports. Maybe you should ask Grace but I don't think she wa likely reviewing presale reports, you know, on a regular basis. Q Okay. Here is why I'm asking. I guess I'm sitting here wondering if the same thing
 A Yes. Q Can you flesh that out for me some more? A I made the statement to Grace's Grace Osborne, as you've talked about, and she just listened to it and didn't respond. She didn't say anything back. So then I went on to the next issue. I took her silence as she was agreeing with me but she did not verbally say she agreed with me. 	11 12 13 14 15 16 17	course, she wouldn't be reviewing presale reports. Maybe you should ask Grace but I don't think she wa likely reviewing presale reports, you know, on a regular basis. Q Okay. Here is why I'm asking. I guess I'm sitting here wondering if the same thing happened today, hypothetically, and let's just keep
A Yes. Q Can you flesh that out for me some more? A I made the statement to Grace's Grace Osborne, as you've talked about, and she just listened to it and didn't respond. She didn't say anything back. So then I went on to the next issue. I took her silence as she was agreeing with me but she did not verbally say she agreed with me. Q Okay. Did she ever take take issue	11 12 13 14 15 16 17 18	course, she wouldn't be reviewing presale reports. Maybe you should ask Grace but I don't think she wa likely reviewing presale reports, you know, on a regular basis. Q Okay. Here is why I'm asking. I guess I'm sitting here wondering if the same thing happened today, hypothetically, and let's just keep it at CMBS, if the lead analytical manager of CMBS made a decision not to disclose some fact to
A Yes. Q Can you flesh that out for me some more? A I made the statement to Grace's Grace Osborne, as you've talked about, and she just listened to it and didn't respond. She didn't say anything back. So then I went on to the next issue. I took her silence as she was agreeing with me but she did not verbally say she agreed with me. Q Okay. Did she ever take take issue with that later? "That" being the idea that the	11 12 13 14 15 16 17 18 19	course, she wouldn't be reviewing presale reports. Maybe you should ask Grace but I don't think she wa likely reviewing presale reports, you know, on a regular basis. Q Okay. Here is why I'm asking. I guess I'm sitting here wondering if the same thing happened today, hypothetically, and let's just keep it at CMBS, if the lead analytical manager of CMBS
A Yes. Q Can you flesh that out for me some more? A I made the statement to Grace's Grace Osborne, as you've talked about, and she just listened to it and didn't respond. She didn't say anything back. So then I went on to the next issue. I took her silence as she was agreeing with me but she did not verbally say she agreed with me. Q Okay. Did she ever take take issue with that later? "That" being the idea that the Goldman Sachs presale could reasonably mislead	11 12 13 14 15 16 17 18 19 20 21	course, she wouldn't be reviewing presale reports. Maybe you should ask Grace but I don't think she way likely reviewing presale reports, you know, on a regular basis. Q Okay. Here is why I'm asking. I guess I'm sitting here wondering if the same thing happened today, hypothetically, and let's just keep it at CMBS, if the lead analytical manager of CMBS made a decision not to disclose some fact to presales, would there be any effective oversight of that?
 A Yes. Q Can you flesh that out for me some more? A I made the statement to Grace's Grace Osborne, as you've talked about, and she just listened to it and didn't respond. She didn't say anything back. So then I went on to the next issue. I took her silence as she was agreeing with me but she did not verbally say she agreed with me. Q Okay. Did she ever take take issue with that later? "That" being the idea that the Goldman Sachs presale could reasonably mislead potential users of the preliminary ratings. 	11 12 13 14 15 16 17 18 19 20 21 22	course, she wouldn't be reviewing presale reports. Maybe you should ask Grace but I don't think she way likely reviewing presale reports, you know, on a regular basis. Q Okay. Here is why I'm asking. I guess I'm sitting here wondering if the same thing happened today, hypothetically, and let's just keep it at CMBS, if the lead analytical manager of CMBS made a decision not to disclose some fact to presales, would there be any effective oversight of that? A Unless unless she told other people or
 A Yes. Q Can you flesh that out for me some more? A I made the statement to Grace's Grace Osborne, as you've talked about, and she just listened to it and didn't respond. She didn't say anything back. So then I went on to the next issue. I took her silence as she was agreeing with me but she did not verbally say she agreed with me. Q Okay. Did she ever take take issue with that later? "That" being the idea that the Goldman Sachs presale could reasonably mislead potential users of the preliminary ratings. A No, I don't remember discussing it. I 	11 12 13 14 15 16 17 18 19 20 21 22 23	course, she wouldn't be reviewing presale reports. Maybe you should ask Grace but I don't think she way likely reviewing presale reports, you know, on a regular basis. Q Okay. Here is why I'm asking. I guess I'm sitting here wondering if the same thing happened today, hypothetically, and let's just keep it at CMBS, if the lead analytical manager of CMBS made a decision not to disclose some fact to presales, would there be any effective oversight of that? A Unless unless she told other people or asked for advice from other people, being the legal
 A Yes. Q Can you flesh that out for me some more? A I made the statement to Grace's Grace Osborne, as you've talked about, and she just listened to it and didn't respond. She didn't say anything back. So then I went on to the next issue. I took her silence as she was agreeing with me but she did not verbally say she agreed with me. Q Okay. Did she ever take take issue with that later? "That" being the idea that the Goldman Sachs presale could reasonably mislead potential users of the preliminary ratings. A No, I don't remember discussing it. I 	11 12 13 14 15 16 17 18 19 20 21 22	course, she wouldn't be reviewing presale reports. Maybe you should ask Grace but I don't think she way likely reviewing presale reports, you know, on a regular basis. Q Okay. Here is why I'm asking. I guess I'm sitting here wondering if the same thing happened today, hypothetically, and let's just keep it at CMBS, if the lead analytical manager of CMBS made a decision not to disclose some fact to presales, would there be any effective oversight of that? A Unless unless she told other people or

Byrnes, Bernard - 3-6-14

Pages 61 - 64

*

	Page 109	
1	Q Mr. Byrnes, this is the point in the	
2	examination where what I do is give you an	
3	opportunity to make any clarifying statement if you	
4	would like and also your lawyer gets an opportunity	
5	to ask clarifying questions. Would you like to make	
6 7	a statement?	
8	A No, thank you. MR. LEIDENHEIMER: Ms. Windle, do you have	
9	questions for the witness?	
10	MS. WINDLE: I have no questions for the	
11	witness.	
12	MR. LEIDENHEIMER: Mr. Byrnes, thank you	
13	for coming down and if we need to talk to you again,	
14	although I can't foresee that, we'll be in touch	
15	with your lawyer.	
16	We're off the record.	
17	THE VIDEOGRAPHER: Off the record at 12:19	
18	p.m.	
19	MR. LEIDENHEIMER: Off the record at	
20	12:19.	
21	(Whereupon, at 12:19 p.m., the examination	
22	was concluded.)	
23	* * * *	
24		
25		
1	PROOFREADER'S CERTIFICATE	
2	In The Matter of: STANDARD & POOR'S CMBS RATINGS	
4	Witness: Bernard Byrnes	
5	File Number: D-03302-A	
6	Date: HQ-0446-14	
7	Location: Washington, D.C.	
8	-	
9	This is to certify that I, Nicholas J.	
10	Wagner, (the undersigned), do hereby swear and	
11	affirm that the attached proceedings before the U.S.	
12	Securities and Exchange Commission were held	
13	according to the record and that this is the	
14	original, complete, true and accurate transcript	
4 -		
15	that has been compared to the reporting or recording	
16	that has been compared to the reporting or recording accomplished at the hearing.	
16 17	· - ·	
16 17 18	accomplished at the hearing.	
16 17 18 19	· - ·	
16 17 18 19 20	accomplished at the hearing.	, and the second s
16 17 18 19 20 21	accomplished at the hearing.	Jan Start St
16 17 18 19 20 21 22	accomplished at the hearing.	
16 17 18 19 20 21	accomplished at the hearing.	Jan State St
16 17 18 19 20 21 22 23	accomplished at the hearing.	۲

ŝ,

Byrnes, Bernard - 3-6-14

Pages 109 - 110



EXCERPT

EXHIBIT NN

S&P CMBS Ratings

Osborne, Grace - 2-26-14

2/26/2014

Condensed Transcript

Prepared by:

SEC

Thursday, March 13, 2014

. .

Page 123		Page 125
1 UNITED STATES SECURITIES AND EXCHANGE COMMISSION	1	1 APPEARANCES (CONT.)
2	2	
3 In the Matter of:)	3	3 On behalf of the Witness and Standard & Poor's:
4) File No. D-03302-A	4	4 S. PENNY WINDLE, ESQ.
5 STANDARD & POOR'S CMBS RATINGS)	5	5 SAMANTHA M. WALSH, ESQ.
6	6	6 Cahill, Gordon & Reindel, LLP
7 WITNESS: Grace Osborne	7	7 50 Pine Street
8 PAGES: 123 through 305	8	8 New York, New York 10005
9 PLACE: Securities and Exchange Commission	9	9 (212)701-3000
10 Testimony Room 4	10	0
11 100 F Street, N.E.	11	1 ALMA ROSA MONTANEZ, ESQ.
12 Washington, D.C. 20549	12	2 Standard & Poor's
13 DATE: Wednesday, February 26, 2014	13	3 55 Water Street, 47th Floor
14	14	4 New York, New York 10041
15 The above-entitled matter came on for hearing,	15	5 (212)438-2071
16 pursuant to notice, at 9:07 a.m.	16	6
17	17	
18	18	
19	19	9
20	20	
21	21	
22	22	
23	23	
24 Diversified Reporting Services, Inc.	24	
25 (202) 467-9200	25	5
Page 124		Page 126
1 APPEARANCES:	1	CONTENTS
2	2	2
3 On behalf of the Securities and Exchange Commission:	3	3 WITNESS EXAMINATION
4 ROBERT E. LEIDENHEIMER, ESQ.	4	Grace Osborne 128
5 Division of Enforcement	5	5
6 Securities and Exchange Commission	6	3
7 100 F Street, N.E., Room 6404	7	7 EXHIBIT DESCRIPTION IDENTIFIED
8 Washington, D.C. 20549	8	
9 (202)551-4818; LeidenheimerR@sec.gov	9	3 , 1
10	10	
11 JOHN BADGER SMITH, ESQ.	11	
12 LAURA METCALFE, ESQ.	12	-
13 Central Regional Office	13	
14 Securities and Exchange Commission	14	
15 1801 California Street, Suite 1500	15	
16 Denver, Colorado 80202-2656	16	
17 (303)844-1025	17	
18	18	
19	19	
20	20	*
21	21	
22	22	
23 24	23	· ·
10	24	201 Email from Mark Adelson to Dena Moskowitz 227
25	25	and Adam Shuman dated August 4, 2011.

Pages 123 - 126

	Page 183		Page 185
1	concerned because the group would have been paralyzed.	1	BY MR. SMITH:
2	Q Sure. And I'm I understand what you're saying	2	Q Ms. Osborne, did we have any discussion between
3	there, that you're thinking about moving forward and so on.	3	you and the SEC staff while we were off the record?
4	But I'm I'm trying to get a sense of of what it was	4	A No, I did not.
5	that where you were perceiving Ms. Duka being stuck on	5	(SEC Exhibit No. 138 was marked
6	the past. And clearly, one of those areas was was was	6	for identification.)
7	this meeting with Dr. Parisi, that that she was stuck on	7	Q Okay. Going to hand you what's been marked as
8	her view, as I understand your your perspective, that she	8	Exhibit No. 138. One thirty-eight is a memorandum written
9	was stuck on the view that she had this approval. And what	9	by Bernard C. Burns of the Compliance Department dated
10	I'm asking you is, are there other areas of the past that	10	May 24th, 2012 concerning an investigation. The subject is
11	she was stuck on?	11	as stated on the subject line. Have you have you seen
12	A Um-hm.	12	this report before today?
13	Q And one of them might have been this situation	13	A No, I have not.
14	with MQR. I don't know. That's why I'm asking you. Was	14	Q I'd like you to turn your attention to Paragraphs
15	MQR was that MQR situation something she was stuck on?	15	13 and 15 and and read those to yourself.
16	Was there something else that she was stuck on? Or was it	16	A Thirteen through 15?
17	really all this meeting was Dr. Parisi? Was that was	17	Q Thirteen and 15?
18	that what she was stuck on?	18	A Okay. Thank you.
19	A I I think it's a little more than that. But	19	I've read both paragraphs.
20	it's it's it's it's no one, particular	20	Q Okay. In in the middle of Paragraph 15, did
21	event. There were a lot of meetings being discussed.	21	well, before I ask that, did you have the meeting with
22	It's it's having an understanding that your viewpoint	22	Mr. Burns that he describes that occurred on January 8th
23	is is being viewed as creditable and that people believe	23	2011 in Paragraph 15?
24	you. That I I think I think Barbara felt somewhat	24	A I I definitely had a I I definitely had a
25	overwhelmed by all the attention on her group and and in	25	meeting with Burnie. To the to the specific date, I I
	Page 184		Page 186
1	a sense, the rethinking of things that were done and how	1	I wouldn't know. I have no reason to suspect that date's
2	they were done. So it it's no it's not necessarily	2	not right.
3	any one specific event that I'm tallying them up. It's just	3	Q And his his his summary of the meeting in
4	that it's a it was a it was a condition in the group	4	Paragraph 15, is that accurate?
5	that was she was no longer in my view able to execute on	5	A Yes, that is accurate.
6	a on a on a leadership kind of role to to rise	6	Q So he reports you as having stated that you were
7	above however anybody views what was done, where were	7	in the meeting on July 25th, 2011 where you heard Duka make
8	they going forward, making sure the analysts were staying	8	a statement about her decision not to include the blended
9	focused. And I just didn't see that coming from her. It	9	constants and related DSR DSCR in the initial presale
10	just became a lot more internally focused and surrounded by	10	report from the GS transaction. Is that an accurate
11	her analytical team.	11	statement?
12	0	12	A That is true.
13	you, I'm going to need a break in the next ten minutes or	13	Q And in in Paragraph 13, I think it states a
ł.	S0.	14	little bit more about about her about Ms. Duka's
15	MR. SMITH: Okay. Why don't we go ahead and take	15	statement that she did not want to explain why the blended
1	a break then. We'll go off the record.		constants were used in initial issuance, but not in
17	VIDEOGRAPHER: The time is 10:42 a.m. We're going		Surveillance. What what do you remember about about
	off the record.	18	Ms. Duka's statement at the July 25th meeting and the
19	MR. LEIDENHEIMER: Off the record at 10:42.	19	context in which it occurred?
20	(A recess was taken from 10:42 a.m. to 10:54 a.m.)	20	A You know, there's there's so many meetings
21	VIDEOGRAPHER: This is Tape Number 2, Volume II,	21	during that period. I I don't recall specifically why we
	,		were meeting. Can I just put it that way? I don't know who
1	is 10:54 a.m. We are back on the record.	23	who organized it and what the original point of the
24	MR. SMITH: On the record at 10:54.	24	meeting was. But I do remember that statement.
25		25	Q Okay. And can you put it in your own words what

Pages 183 - 186

Page 187		Page 18
1 you what you remember about Ms. Duka's statement?	1 DS	SCR was calculated from them was. Is that what you're
2 A It was the first time that it was stated so	2 sa	
3 clearly it that it was an intentional decision, there		A Yes, that is what I'm saying.
4 that there was reason for for displaying what was		Q And Mr. Burns is suggesting that market market
5 disclosed in the presale report the way it was.		rticipants may assume that S&P if S&P has put a number
6 Q Okay. And can you put it in your own words what		o the presale, that that was the number that S&P used in
7 you remember Ms. Duka saying?		analysis. Is is is he says you did not
8 A I I think I think this appropriately		agree with that view. Can you go further and say you
9 captures it.		ree with that view, that that it would make sense that
10 Q You're referring to Paragraphs 13 and 15?	-	here's a number of the presale, that investor market
11 A Yes. Yes.		rticipants could assume that S&P used that number in its
12 Q Okay. And do you agree that you thought that		alysis?
13 Duka's decision not to disclose the blended constants and		A I mean, the way I would be looking at that is if
14 DSCRs was a poor analytical decision?		f an investor was looking at the criteria publication
15 A Yes.		d not being aware of any adjustments that were
16 Q Can you can you define a little bit more for me		ecifically made, they could have assumed. That's why l
17 what you mean by a poor analytical decision?		uldn't disagree. But I don't know what an investor was
18 A The purpose in my view of the presale reports is		bking at in order to to make any kind of comparison
19 to provide the analytical opinion associated with the the		at I'm saying? So I don't know. I mean, I can't disagree
20 transaction, identifying the strengths and the weaknesses;		h this. I and I wouldn't disagree with the statement.
21 identifying, you know, interpretations of adjustments that		Q Um-hm.
22 we may have made so that Investor in making their own		A And then that's really you know, I just don't
23 decision can either agree, disagree, become aware of		ow what the investor might have been looking at.
		Q You mentioned that there were quite a few meetings
25 they may view the stresses that are applied as something	20 184	iding up to the withdrawal of the the the Goldman in
Page 188	4 11-	Page 19
1 different from the way they view the future, and they're		A14 ratings. We've seen some some some written
2 able to they're able to consider that in weighing whether		collections of those meetings in various documents. And
3 they they wish to proceed with the the transaction or		i just interested in fleshing that out from your view as
4 hold it in their portfolio or whatever is of interest of why		mebody who was actually there in some of those meetings.
5 they're looking at the presale report.	5 II	- certainly it seems that the the issue of the use of
	0.11	
6 Q Mr. Burns also stated at the bottom of Paragraph		ended constants and the impact that the blended constants
7 15 that there there is a view that S&P determinations in	7 hao	d upon the the credit enhancement levels in the deals
7 15 that there there is a view that S&P determinations in8 the initial presale report for the GS transaction could	7 hao 8 tha	d upon the the credit enhancement levels in the deals at S&P rated. And in particular, the Goldman deal came up
 7 15 that there there is a view that S&P determinations in 8 the initial presale report for the GS transaction could 9 reasonably mislead potential users of the preliminary 	7 hao 8 tha 9 at t	d upon the the credit enhancement levels in the deals at S&P rated. And in particular, the Goldman deal came up those meetings. Do do you agree with that?
 7 15 that there there is a view that S&P determinations in 8 the initial presale report for the GS transaction could 9 reasonably mislead potential users of the preliminary 10 ratings for the GS transaction, that is, that market 	7 hao 8 tha 9 at t 10	d upon the the credit enhancement levels in the deals at S&P rated. And in particular, the Goldman deal came up those meetings. Do do you agree with that? A I do.
 7 15 that there there is a view that S&P determinations in 8 the initial presale report for the GS transaction could 9 reasonably mislead potential users of the preliminary 10 ratings for the GS transaction, that is, that market 11 participants may assume that S&P used the loan constants in 	7 hao 8 tha 9 at t 10 11	d upon the the credit enhancement levels in the deals at S&P rated. And in particular, the Goldman deal came up those meetings. Do do you agree with that? A I do. Q Was was that the main subject matter of all of
 7 15 that there there is a view that S&P determinations in 8 the initial presale report for the GS transaction could 9 reasonably mislead potential users of the preliminary 10 ratings for the GS transaction, that is, that market 11 participants may assume that S&P used the loan constants in 12 the criteria for its analysis which are higher than the 	7 had 8 tha 9 at t 10 11 12 the	d upon the the credit enhancement levels in the deals at S&P rated. And in particular, the Goldman deal came up those meetings. Do do you agree with that? A I do. Q Was was that the main subject matter of all of ese meetings? Or were there was there were there
 7 15 that there there is a view that S&P determinations in 8 the initial presale report for the GS transaction could 9 reasonably mislead potential users of the preliminary 10 ratings for the GS transaction, that is, that market 11 participants may assume that S&P used the loan constants in 12 the criteria for its analysis which are higher than the 13 blended constants used for the GS transaction. And then he 	7 hao 8 tha 9 at t 10 11 12 the 13 oth	d upon the the credit enhancement levels in the deals at S&P rated. And in particular, the Goldman deal came up those meetings. Do do you agree with that? A I do. Q Was was that the main subject matter of all of ese meetings? Or were there was there were there her things going on in the meetings, as well?
 7 15 that there there is a view that S&P determinations in 8 the initial presale report for the GS transaction could 9 reasonably mislead potential users of the preliminary 10 ratings for the GS transaction, that is, that market 11 participants may assume that S&P used the loan constants in 12 the criteria for its analysis which are higher than the 13 blended constants used for the GS transaction. And then he 14 goes on to say that you did not disagree with that view. Do 	7 had 8 tha 9 at t 10 11 12 the 13 oth 14	 d upon the the credit enhancement levels in the deals at S&P rated. And in particular, the Goldman deal came up those meetings. Do do you agree with that? A I do. Q Was was that the main subject matter of all of ese meetings? Or were there was there were there her things going on in the meetings, as well? MS. WINDLE: John, I just want to point out that
 7 15 that there there is a view that S&P determinations in 8 the initial presale report for the GS transaction could 9 reasonably mislead potential users of the preliminary 10 ratings for the GS transaction, that is, that market 11 participants may assume that S&P used the loan constants in 12 the criteria for its analysis which are higher than the 13 blended constants used for the GS transaction. And then he 14 goes on to say that you did not disagree with that view. Do 15 you remember having a discussion with Mr. Burns about that 	7 had 8 tha 9 at t 10 11 12 the 13 oth 14 15 you	d upon the the credit enhancement levels in the deals at S&P rated. And in particular, the Goldman deal came up those meetings. Do do you agree with that? A I do. Q Was was that the main subject matter of all of ese meetings? Or were there was there were there her things going on in the meetings, as well? MS. WINDLE: John, I just want to point out that u started this by describing meetings leading up to the
 7 15 that there there is a view that S&P determinations in 8 the initial presale report for the GS transaction could 9 reasonably mislead potential users of the preliminary 10 ratings for the GS transaction, that is, that market 11 participants may assume that S&P used the loan constants in 12 the criteria for its analysis which are higher than the 13 blended constants used for the GS transaction. And then he 14 goes on to say that you did not disagree with that view. Do 15 you remember having a discussion with Mr. Burns about that 16 subject? 	7 had 8 tha 9 at t 10 11 12 the 13 oth 14 15 you 16 wit	d upon the the credit enhancement levels in the deals at S&P rated. And in particular, the Goldman deal came up those meetings. Do do you agree with that? A I do. Q Was was that the main subject matter of all of ese meetings? Or were there was there were there her things going on in the meetings, as well? MS. WINDLE: John, I just want to point out that u started this by describing meetings leading up to the hdrawal of the Goldman Sachs transaction. I just
 7 15 that there there is a view that S&P determinations in 8 the initial presale report for the GS transaction could 9 reasonably mislead potential users of the preliminary 10 ratings for the GS transaction, that is, that market 11 participants may assume that S&P used the loan constants in 12 the criteria for its analysis which are higher than the 13 blended constants used for the GS transaction. And then he 14 goes on to say that you did not disagree with that view. Do 15 you remember having a discussion with Mr. Burns about that 16 subject? 17 A I don't really recall the the concept of 	7 had 8 tha 9 at t 10 12 the 13 oth 14 15 you 16 wit 17	d upon the the credit enhancement levels in the deals at S&P rated. And in particular, the Goldman deal came up those meetings. Do do you agree with that? A I do. Q Was was that the main subject matter of all of ese meetings? Or were there was there were there her things going on in the meetings, as well? MS. WINDLE: John, I just want to point out that u started this by describing meetings leading up to the hdrawal of the Goldman Sachs transaction. I just MR. SMITH: I'm still in that.
 7 15 that there there is a view that S&P determinations in 8 the initial presale report for the GS transaction could 9 reasonably mislead potential users of the preliminary 10 ratings for the GS transaction, that is, that market 11 participants may assume that S&P used the loan constants in 12 the criteria for its analysis which are higher than the 13 blended constants used for the GS transaction. And then he 14 goes on to say that you did not disagree with that view. Do 15 you remember having a discussion with Mr. Burns about that 16 subject? 17 A I don't really recall the the concept of 18 misleading investors. But clearly, there there was no 	7 had 8 tha 9 at t 10 11 12 the 13 oth 14 15 you 16 wit 17 18	d upon the the credit enhancement levels in the deals at S&P rated. And in particular, the Goldman deal came up those meetings. Do do you agree with that? A I do. Q Was was that the main subject matter of all of ese meetings? Or were there was there were there her things going on in the meetings, as well? MS. WINDLE: John, I just want to point out that u started this by describing meetings leading up to the hdrawal of the Goldman Sachs transaction. I just MR. SMITH: I'm still in that. MS. WINDLE: That's the time period? You're still
 7 15 that there there is a view that S&P determinations in 8 the initial presale report for the GS transaction could 9 reasonably mislead potential users of the preliminary 10 ratings for the GS transaction, that is, that market 11 participants may assume that S&P used the loan constants in 12 the criteria for its analysis which are higher than the 13 blended constants used for the GS transaction. And then he 14 goes on to say that you did not disagree with that view. Do 15 you remember having a discussion with Mr. Burns about that 16 subject? 17 A I don't really recall the the concept of 18 misleading investors. But clearly, there there was no 19 reason that we should have felt uncomfortable with providing 	7 had 8 tha 9 at t 10 11 12 the 13 oth 14 15 you 16 wit 17 18 19 in t	d upon the the credit enhancement levels in the deals at S&P rated. And in particular, the Goldman deal came up those meetings. Do do you agree with that? A I do. Q Was was that the main subject matter of all of ese meetings? Or were there was there were there her things going on in the meetings, as well? MS. WINDLE: John, I just want to point out that u started this by describing meetings leading up to the hdrawal of the Goldman Sachs transaction. I just MR. SMITH: I'm still in that. MS. WINDLE: That's the time period? You're still that time period?
 7 15 that there there is a view that S&P determinations in 8 the initial presale report for the GS transaction could 9 reasonably mislead potential users of the preliminary 10 ratings for the GS transaction, that is, that market 11 participants may assume that S&P used the loan constants in 12 the criteria for its analysis which are higher than the 13 blended constants used for the GS transaction. And then he 14 goes on to say that you did not disagree with that view. Do 15 you remember having a discussion with Mr. Burns about that 16 subject? 17 A I don't really recall the the concept of 18 misleading investors. But clearly, there there was no 19 reason that we should have felt uncomfortable with providing 	7 had 8 tha 9 at t 10 11 12 the 13 oth 14 15 you 16 wit 17 18	d upon the the credit enhancement levels in the deals at S&P rated. And in particular, the Goldman deal came up those meetings. Do do you agree with that? A I do. Q Was was that the main subject matter of all of ese meetings? Or were there was there were there her things going on in the meetings, as well? MS. WINDLE: John, I just want to point out that u started this by describing meetings leading up to the hdrawal of the Goldman Sachs transaction. I just MR. SMITH: I'm still in that. MS. WINDLE: That's the time period? You're still
 7 15 that there there is a view that S&P determinations in 8 the initial presale report for the GS transaction could 9 reasonably mislead potential users of the preliminary 10 ratings for the GS transaction, that is, that market 11 participants may assume that S&P used the loan constants in 12 the criteria for its analysis which are higher than the 13 blended constants used for the GS transaction. And then he 14 goes on to say that you did not disagree with that view. Do 15 you remember having a discussion with Mr. Burns about that 16 subject? 17 A I don't really recall the the concept of 18 misleading investors. But clearly, there there was no 19 reason that we should have felt uncomfortable with providing 20 the variables that we were looking at in coming up with our 	7 had 8 tha 9 at t 10 11 12 the 13 oth 14 15 you 16 wit 17 18 19 in t	d upon the the credit enhancement levels in the deals at S&P rated. And in particular, the Goldman deal came up those meetings. Do do you agree with that? A I do. Q Was was that the main subject matter of all of ese meetings? Or were there was there were there her things going on in the meetings, as well? MS. WINDLE: John, I just want to point out that u started this by describing meetings leading up to the hdrawal of the Goldman Sachs transaction. I just MR. SMITH: I'm still in that. MS. WINDLE: That's the time period? You're still that time period?
 7 15 that there there is a view that S&P determinations in 8 the initial presale report for the GS transaction could 9 reasonably mislead potential users of the preliminary 10 ratings for the GS transaction, that is, that market 11 participants may assume that S&P used the loan constants in 12 the criteria for its analysis which are higher than the 13 blended constants used for the GS transaction. And then he 14 goes on to say that you did not disagree with that view. Do 15 you remember having a discussion with Mr. Burns about that 16 subject? 17 A I don't really recall the the concept of 18 misleading investors. But clearly, there there was no 19 reason that we should have felt uncomfortable with providing 20 the variables that we were looking at in coming up with our 21 conclusions. 	7 had 8 tha 9 at t 10 11 12 the 13 oth 14 15 you 15 you 15 you 17 18 19 in t 20	d upon the the credit enhancement levels in the deals at S&P rated. And in particular, the Goldman deal came up those meetings. Do do you agree with that? A I do. Q Was was that the main subject matter of all of ese meetings? Or were there was there were there her things going on in the meetings, as well? MS. WINDLE: John, I just want to point out that u started this by describing meetings leading up to the hdrawal of the Goldman Sachs transaction. I just MR. SMITH: I'm still in that. MS. WINDLE: That's the time period? You're still that time period? MR. SMITH: Yes.
 7 15 that there there is a view that S&P determinations in 8 the initial presale report for the GS transaction could 9 reasonably mislead potential users of the preliminary 10 ratings for the GS transaction, that is, that market 11 participants may assume that S&P used the loan constants in 12 the criteria for its analysis which are higher than the 13 blended constants used for the GS transaction. And then he 14 goes on to say that you did not disagree with that view. Do 15 you remember having a discussion with Mr. Burns about that 16 subject? 17 A I don't really recall the the concept of 18 misleading investors. But clearly, there there was no 19 reason that we should have felt uncomfortable with providing 20 the variables that we were looking at in coming up with our 21 conclusions. 22 Q So if if S&P used the blended constants and 	7 had 8 tha 9 at t 10 11 12 the 13 oth 14 15 you 16 wit 17 18 19 in t 20 21 22	d upon the the credit enhancement levels in the deals at S&P rated. And in particular, the Goldman deal came up those meetings. Do do you agree with that? A I do. Q Was was that the main subject matter of all of ese meetings? Or were there was there were there her things going on in the meetings, as well? MS. WINDLE: John, I just want to point out that u started this by describing meetings leading up to the hdrawal of the Goldman Sachs transaction. I just MR. SMITH: I'm still in that. MS. WINDLE: That's the time period? You're still that time period? MR. SMITH: Yes. MS. WINDLE: Okay.
 7 15 that there there is a view that S&P determinations in 8 the initial presale report for the GS transaction could 9 reasonably mislead potential users of the preliminary 10 ratings for the GS transaction, that is, that market 11 participants may assume that S&P used the loan constants in 12 the criteria for its analysis which are higher than the 13 blended constants used for the GS transaction. And then he 14 goes on to say that you did not disagree with that view. Do 15 you remember having a discussion with Mr. Burns about that 16 subject? 17 A I don't really recall the the concept of 18 misleading investors. But clearly, there there was no 19 reason that we should have felt uncomfortable with providing 20 the variables that we were looking at in coming up with our 21 conclusions. 	7 had 8 tha 9 at t 10 11 12 the 13 oth 14 15 you 16 wit 17 18 19 in t 20 21 22 23 tho	d upon the the credit enhancement levels in the deals at S&P rated. And in particular, the Goldman deal came up those meetings. Do do you agree with that? A I do. Q Was was that the main subject matter of all of ese meetings? Or were there was there were there her things going on in the meetings, as well? MS. WINDLE: John, I just want to point out that u started this by describing meetings leading up to the hdrawal of the Goldman Sachs transaction. I just MR. SMITH: I'm still in that. MS. WINDLE: That's the time period? You're still that time period? MR. SMITH: Yes. MS. WINDLE: Okay. THE WITNESS: Well, the the clear focus in
 7 15 that there there is a view that S&P determinations in 8 the initial presale report for the GS transaction could 9 reasonably mislead potential users of the preliminary 10 ratings for the GS transaction, that is, that market 11 participants may assume that S&P used the loan constants in 12 the criteria for its analysis which are higher than the 13 blended constants used for the GS transaction. And then he 14 goes on to say that you did not disagree with that view. Do 15 you remember having a discussion with Mr. Burns about that 16 subject? 17 A I don't really recall the the concept of 18 misleading investors. But clearly, there there was no 19 reason that we should have felt uncomfortable with providing 20 the variables that we were looking at in coming up with our 21 conclusions. 22 Q So if if S&P used the blended constants and 23 calculated a a pool-wide DSCR from those blended 	7 had 8 tha 9 at t 10 11 12 the 13 oth 14 15 you 16 wit 17 18 19 in t 20 21 22 23 tho 24 of -	d upon the the credit enhancement levels in the deals at S&P rated. And in particular, the Goldman deal came up those meetings. Do do you agree with that? A I do. Q Was was that the main subject matter of all of ese meetings? Or were there was there were there her things going on in the meetings, as well? MS. WINDLE: John, I just want to point out that u started this by describing meetings leading up to the hdrawal of the Goldman Sachs transaction. I just MR. SMITH: I'm still in that. MS. WINDLE: That's the time period? You're still that time period? MR. SMITH: Yes. MS. WINDLE: Okay. THE WITNESS: Well, the the clear focus in ose meetings was what actually was done and to get clarity

Pages 187 - 190

	Page 303		Page 305
1	MR. LEIDENHEIMER: That's it.	1	
2	MS. WINDLE: I have nothing else.	2	REPORTER'S CERTIFICATE
3	VIDEOGRAPHER: The time is 3:48 p.m. We're going	3	I, Cathryn Bauer, RPR, reporter, hereby certify
4		4	that the foregoing transcript of 182 pages is a complete,
5	MR. LEIDENHEIMER: Off the record at 3:48.		true and accurate transcript of the testimony indicated,
6	(Whereupon, at 3:48 p.m., the examination		held on Wednesday, February 26, 2014 at Washington, D.C., in
7			the matter of STANDARD & POOR'S CMBS RATINGS.
8		8	
9			I further certify that this proceeding was recorded by me
10			and that the foregoing transcript has been prepared under my
11		1	direction.
12		12	Date:
13		13	Official Reporter:
14		14	Diversified Reporting Services, Inc.
15		15	Diversified reporting bervices, me.
16		16	
17		17	
		18	
18		19	
19			
20		20	
21		21	
22		22	
23		23	
24		24	
25		25	
	Page 304		
1	PROOFREADER'S CERTIFICATE		
2			
3	In the Matter of: STANDARD & POOR'S CMBS RATINGS		
	Witness: Grace M. OSBORNE		
5	File Number: File No. D-3302		
	Date: Wednesday, February 26, 2014		
7	Location: Washington, D.C.		
8			
9			
	This is to certify that I, Nicholas Wagner,		
	do hereby swear and affirm that the attached proceedings		
	before the U.S. Securities and Exchange Commission were held		
	according to the record and that this is the original,		
	complete, true and accurate transcript that has been		
	compared to the reporting or recording accomplished at the		
16	hearing.		
17			
18	(Proofreader's Name) (Date)		
19			
20			and the second se
21			7
22			
23			
24			
25			

*

Pages 303 - 305



EXHIBIT OO

S&P CMBS Ratings

Gillis, Thomas - 11-5-13

11/5/2013

Condensed Transcript

Prepared by:

SEC

Monday, November 25, 2013

. .

Page 1				Page 3
1 THE UNITED STATES SECURITIES AND EXCHANGE COMMISSION	1		CONTENTS	
2	2			
3 In the Matter of:)	3	WIT	NESS:	EXAMINATION
4) File No. D-03302-A	4	Thor	nas Gillis	4
5 STANDARD & POOR'S CMBS RATINGS)	5			
6	6	EXH	IBITS: DESCRIPTION	IDENTIFIED
7 WITNESS: Thomas Gillis	7	160	Subpoena	6
8 PAGES: 1 through 137	8	161	Notebook	11
9 PLACE: Securities and Exchange Commission	9	162	Variable Document	28
10 100 F Street, N.E.	10	163	Excel Spreadsheet	31
11 Washington, D.C. 20549	11	164	E-mail	38
12 DATE: Tuesday, November 5, 2013	12	165	E-mail	43
13	13	166	E-mail	78
14 The above entitled matter came on for hearing,	14	167	Spreadsheet	82
15 pursuant to notice, at 1:25 p.m.	15	168	Spreadsheet Created	By 90
16	16		Leidenheimer	
17	1	169	Meeting Invitiation	94
18	18	170	Ratings Listings	98
19	19	172	Debt Service Constar	nts Document 117
20	20	173	E-mail	122
21	21	174	E-mail	123
22	22	175	Spreadsheet	123
23	23	176	Spreadsheet	123
24 Diversified Reporting Services, Inc.	24			
25 (202) 467 9200	25			
Page 2				Page 4
1 APPEARANCES:	1		PROCEEDINGS	
	2		THE VIDEOGRAPHER:	•
3 On behalf of the Securities and Exchange Commission:	3 in the investigative testimony of Thomas Gillis,			
4 ROBERT E. LEIDENHEIMER, JR., ESQ.	4		en in the matter of Standard	
5 Securities and Exchange Commission	5	Ra	ings, Matter Number D-3302	
6 Division of Enforcement	6	4 1	Today's date is Novembe	
7 100 F Street, N.W.	7		e is 1:25 p.m. We are locate	
8 Washington, D.C. 20549	8		Securities & Exchange Com	imission, 100 F Street,
9 (202) 551-4818	9	NO	theast, Washington, D.C.	orton Mani
	10	<u>^</u> -	Present are the court rep stleberry, and the videograph	
JOHN BADGER SMITH, ESQ.Securities and Exchange Commission	11 12			
 Securities and Exchange Commission Division of Enforcement 	{	rep	resenting Diversified Reporti Please proceed.	ng.
	13 14		MR. LEIDENHEIMER: W	loiro on the record of
14 1801 California Street, Suite 1500	ł	1.0		re re on the record at
15 Denver, Colorado 80202-2656	15		6 on November 5th, 2013.	
16 (303) 844-1025 17	16 17	vvn	ereupon, THOMAS GILLIS	
18 On behalf of the Witness:	17		s called as a witness and, ha	wing been first duly
19 JONATHAN S. SACK, ESQ.	10		orn, was examined and testif	-
	20	5W0		icu as 10110WS.
20 DANIEL F. WACHTELL, ESQ.21 Morvillo Abramowitz Grand Iason & Anello	20			
21 Morvillo Abramowitz Grand Iason & Anelio 22 565 Fifth Avenue			BY MR. LEIDENHEIMER	
23 New York, New York 10017	22 23		Q You can put your arm do	
	23		I spell your full name for the A Thomas Gerard Gillis. T	
24 (212) 880-9410 25	24		er-a-r-d, G-i-l-l-i-s.	-11-0-111-a-5,
۲ <u>۲</u>	23	G-6		

Gillis, Thomas - 11-5-13

Pages 1 - 4

Page 101	1	Page 103
time. So somehow, if you look at the calendar,	1	A At the Monday meeting?
there is a way to notify both parties, so that the	2	Q Yes.
administrative assistant can keep track of	3	A Or at the
Q Of where	4	Q Well, let's take the 9:00 Monday meeting.
A Of their exact schedule, yes.	5	A I apologize because it is difficult for me
Q Is Dorine Alvaranga one of the AAs?	6	to like I do some of this stuff is jumbled.
A She may be. I don't recognize that name,	7	Q Sure.
and I don't know whether she attended like that's	8	A I do know that Barbara expressed and
the one name on here that I'm not familiar with.	9	she may have expressed it at both meetings, or one
Q Okay. So does seeing this help up	10	of the meetings, that she certainly thought the
	11	properties backing the Goldman Sachs pool were
· · · · ·	12	excellent, high-quality properties, so she was I
	13	do know that she made a defense of her ratings and
-	1	thought that, you know and argued why they were
	1	appropriate.
		But, I mean, I don't know if that's what
	1	you're looking for.
	1	Q Oh, I'm basically looking for anything you
	1	can remember.
	1	A Okay.
-	i	Q Just so I'm clear, in substance, she said
-		that the ratings were fine and that the use of the
	1	blended constant was fine because the properties
	1	were strong?
÷ -	1	A That's my general recollection, yes, in
······································		Page 104
A I think it's fair to say that it was a	1	essence.
tense like it wasn't a comfortable meeting.	2	Q And I know meetings get jumbled up, and so
Q Right. I understand. During this	3	when you ask are you asking about the 9:00
meeting, did Ms. Duka say in words or substance that	4	meeting or the 11:00 meeting or the whatever if
she had decided not to disclose the blended constant	5	you can't sort of and I understand this.
in the presales because she didn't want to have to		
in the presales because she didn't want to have to	6	If you can't say, well you know, that
answer questions about why new issue did things one	67	•
answer questions about why new issue did things one		If you can't say, well you know, that was the 9:00 meeting, and then, two hours later, if
	7	If you can't say, well you know, that
answer questions about why new issue did things one way and surveillance did things another way?	7 8	If you can't say, well you know, that was the 9:00 meeting, and then, two hours later, if you could just say, look, I was in a meeting with
answer questions about why new issue did things one way and surveillance did things another way? A Not to my recollection. I mean, like I	7 8 9	If you can't say, well you know, that was the 9:00 meeting, and then, two hours later, if you could just say, look, I was in a meeting with let's just say Barbara Duka, and she said X, and I'm
answer questions about why new issue did things one way and surveillance did things another way? A Not to my recollection. I mean, like I remember her saying that in the previous day's	7 8 9 10	If you can't say, well you know, that was the 9:00 meeting, and then, two hours later, if you could just say, look, I was in a meeting with let's just say Barbara Duka, and she said X, and I'm not sure whether it was Monday or Tuesday, that's
answer questions about why new issue did things one way and surveillance did things another way? A Not to my recollection. I mean, like I remember her saying that in the previous day's meeting or words to that effect. Whether she	7 8 9 10 11	If you can't say, well you know, that was the 9:00 meeting, and then, two hours later, if you could just say, look, I was in a meeting with let's just say Barbara Duka, and she said X, and I'm not sure whether it was Monday or Tuesday, that's fine.
answer questions about why new issue did things one way and surveillance did things another way? A Not to my recollection. I mean, like I remember her saying that in the previous day's meeting or words to that effect. Whether she repeated it at this meeting or not, I don't know,	7 8 9 10 11 12	If you can't say, well you know, that was the 9:00 meeting, and then, two hours later, if you could just say, look, I was in a meeting with let's just say Barbara Duka, and she said X, and I'm not sure whether it was Monday or Tuesday, that's fine. A Okay.
answer questions about why new issue did things one way and surveillance did things another way? A Not to my recollection. I mean, like I remember her saying that in the previous day's meeting or words to that effect. Whether she repeated it at this meeting or not, I don't know, but you know, what's in my mind is on the Monday	7 8 9 10 11 12 13	If you can't say, well you know, that was the 9:00 meeting, and then, two hours later, if you could just say, look, I was in a meeting with let's just say Barbara Duka, and she said X, and I'm not sure whether it was Monday or Tuesday, that's fine. A Okay. Q I just want whatever you remember, okay?
answer questions about why new issue did things one way and surveillance did things another way? A Not to my recollection. I mean, like I remember her saying that in the previous day's meeting or words to that effect. Whether she repeated it at this meeting or not, I don't know, but you know, what's in my mind is on the Monday meeting.	7 8 9 10 11 12 13 14	If you can't say, well you know, that was the 9:00 meeting, and then, two hours later, if you could just say, look, I was in a meeting with let's just say Barbara Duka, and she said X, and I'm not sure whether it was Monday or Tuesday, that's fine. A Okay. Q I just want whatever you remember, okay? A Okay. Thanks.
answer questions about why new issue did things one way and surveillance did things another way? A Not to my recollection. I mean, like I remember her saying that in the previous day's meeting or words to that effect. Whether she repeated it at this meeting or not, I don't know, but you know, what's in my mind is on the Monday meeting. Q The one in Mr. Parisi's office?	7 8 9 10 11 12 13 14 15	If you can't say, well you know, that was the 9:00 meeting, and then, two hours later, if you could just say, look, I was in a meeting with let's just say Barbara Duka, and she said X, and I'm not sure whether it was Monday or Tuesday, that's fine. A Okay. Q I just want whatever you remember, okay? A Okay. Thanks. Q Other than the two things that we've
answer questions about why new issue did things one way and surveillance did things another way? A Not to my recollection. I mean, like I remember her saying that in the previous day's meeting or words to that effect. Whether she repeated it at this meeting or not, I don't know, but you know, what's in my mind is on the Monday meeting. Q The one in Mr. Parisi's office? A No, the one that –	7 8 9 10 11 12 13 14 15 16	If you can't say, well you know, that was the 9:00 meeting, and then, two hours later, if you could just say, look, I was in a meeting with let's just say Barbara Duka, and she said X, and I'm not sure whether it was Monday or Tuesday, that's fine. A Okay. Q I just want whatever you remember, okay? A Okay. Thanks. Q Other than the two things that we've covered about go ahead.
answer questions about why new issue did things one way and surveillance did things another way? A Not to my recollection. I mean, like I remember her saying that in the previous day's meeting or words to that effect. Whether she repeated it at this meeting or not, I don't know, but you know, what's in my mind is on the Monday meeting. Q The one in Mr. Parisi's office? A No, the one that – Q Oh, the 8:00 meeting?	7 8 9 10 11 12 13 14 15 16 17	If you can't say, well you know, that was the 9:00 meeting, and then, two hours later, if you could just say, look, I was in a meeting with let's just say Barbara Duka, and she said X, and I'm not sure whether it was Monday or Tuesday, that's fine. A Okay. Q I just want whatever you remember, okay? A Okay. Thanks. Q Other than the two things that we've covered about go ahead. A Okay. Yeah. The other thing I think
answer questions about why new issue did things one way and surveillance did things another way? A Not to my recollection. I mean, like I remember her saying that in the previous day's meeting or words to that effect. Whether she repeated it at this meeting or not, I don't know, but you know, what's in my mind is on the Monday meeting. Q The one in Mr. Parisi's office? A No, the one that – Q Oh, the 8:00 meeting? A The earlier one, yes.	7 8 9 10 11 12 13 14 15 16 17 18	If you can't say, well you know, that was the 9:00 meeting, and then, two hours later, if you could just say, look, I was in a meeting with let's just say Barbara Duka, and she said X, and I'm not sure whether it was Monday or Tuesday, that's fine. A Okay. Q I just want whatever you remember, okay? A Okay. Thanks. Q Other than the two things that we've covered about go ahead. A Okay. Yeah. The other thing I think there was a lot of discussion about in the Tuesday this meeting.
 answer questions about why new issue did things one way and surveillance did things another way? A Not to my recollection. I mean, like I remember her saying that in the previous day's meeting or words to that effect. Whether she repeated it at this meeting or not, I don't know, but you know, what's in my mind is on the Monday meeting. Q The one in Mr. Parisi's office? A No, the one that – Q Oh, the 8:00 meeting? A The earlier one, yes. Q Or 9:00 meeting? A 9:00, yes. 	7 8 9 10 11 12 13 14 15 16 17 18 19	If you can't say, well you know, that was the 9:00 meeting, and then, two hours later, if you could just say, look, I was in a meeting with let's just say Barbara Duka, and she said X, and I'm not sure whether it was Monday or Tuesday, that's fine. A Okay. Q I just want whatever you remember, okay? A Okay. Thanks. Q Other than the two things that we've covered about go ahead. A Okay. Yeah. The other thing I think there was a lot of discussion about in the Tuesday this meeting.
 answer questions about why new issue did things one way and surveillance did things another way? A Not to my recollection. I mean, like I remember her saying that in the previous day's meeting or words to that effect. Whether she repeated it at this meeting or not, I don't know, but you know, what's in my mind is on the Monday meeting. Q The one in Mr. Parisi's office? A No, the one that - Q Oh, the 8:00 meeting? A The earlier one, yes. Q Or 9:00 meeting? A 9:00, yes. Q Besides saying that she didn't disclose 	7 8 9 10 11 12 13 14 15 16 17 18 19 20	If you can't say, well you know, that was the 9:00 meeting, and then, two hours later, if you could just say, look, I was in a meeting with let's just say Barbara Duka, and she said X, and I'm not sure whether it was Monday or Tuesday, that's fine. A Okay. Q I just want whatever you remember, okay? A Okay. Q Other than the two things that we've covered about go ahead. A Okay. Yeah. The other thing I think there was a lot of discussion about in the Tuesday this meeting. Q The Tuesday, 11/15 meeting? A Yes, was that we went through you know,
 answer questions about why new issue did things one way and surveillance did things another way? A Not to my recollection. I mean, like I remember her saying that in the previous day's meeting or words to that effect. Whether she repeated it at this meeting or not, I don't know, but you know, what's in my mind is on the Monday meeting. Q The one in Mr. Parisi's office? A No, the one that Q Oh, the 8:00 meeting? A The earlier one, yes. Q Or 9:00 meeting? A 9:00, yes. Q Besides saying that she didn't disclose in substance, saying she didn't disclose because she 	7 8 9 10 11 12 13 14 15 16 17 18 19 20 21	If you can't say, well you know, that was the 9:00 meeting, and then, two hours later, if you could just say, look, I was in a meeting with let's just say Barbara Duka, and she said X, and I'm not sure whether it was Monday or Tuesday, that's fine. A Okay. Q I just want whatever you remember, okay? A Okay. Thanks. Q Other than the two things that we've covered about go ahead. A Okay. Yeah. The other thing I think there was a lot of discussion about in the Tuesday this meeting. Q The Tuesday, 11/15 meeting? A Yes, was that we went through you know, the criteria piece, and in the criteria piece, we
 answer questions about why new issue did things one way and surveillance did things another way? A Not to my recollection. I mean, like I remember her saying that in the previous day's meeting or words to that effect. Whether she repeated it at this meeting or not, I don't know, but you know, what's in my mind is on the Monday meeting. Q The one in Mr. Parisi's office? A No, the one that - Q Oh, the 8:00 meeting? A The earlier one, yes. Q Or 9:00 meeting? A 9:00, yes. Q Besides saying that she didn't disclose 	7 8 9 10 11 12 13 14 15 16 17 18 19 20 21 22	If you can't say, well you know, that was the 9:00 meeting, and then, two hours later, if you could just say, look, I was in a meeting with let's just say Barbara Duka, and she said X, and I'm not sure whether it was Monday or Tuesday, that's fine. A Okay. Q I just want whatever you remember, okay? A Okay. Q Other than the two things that we've covered about go ahead. A Okay. Yeah. The other thing I think there was a lot of discussion about in the Tuesday this meeting. Q The Tuesday, 11/15 meeting? A Yes, was that we went through you know,
	administrative assistant can keep track of Q Of where A Of their exact schedule, yes. Q Is Dorine Alvaranga one of the AAs? A She may be. I don't recognize that name, and I don't know whether she attended like that's the one name on here that I'm not familiar with. Q Okay. So does seeing this help up remember what happened at that meeting? A Well, this was a meeting that I was telling about earlier, where what I recall was Mark Adelson like primarily running the meeting in which he was asking a number of questions of Barbara Duka with respect to you know, what had happened, their understanding of the criteria, what they had done when, what was the rationale, that kind of those types of questions. Q What was the tone of that meeting? Did it get a little heated? A I mean, it was a very serious meeting for certain. It may have gotten I think I may say it it might have gotten heated, like I think Q It got tense; is that fair? Page 102 A I think it's fair to say that it was a tense like it wasn't a comfortable meeting. Q Right I understand. During this meeting, did Ms. Duka say in words or substance that she had decided not to disclose the blended constant	administrative assistant can keep track of3QOf where4AOf their exact schedule, yes.5QIs Dorine Alvaranga one of the AAs?6AShe may be. I don't recognize that name,7and I don't know whether she attended like that's8the one name on here that I'm not familiar with.9QOkay. So does seeing this help up10remember what happened at that meeting?11AWell, this was a meeting that I was12telling about earlier, where what I recall was Mark13Adelson like primarily running the meeting in which14he was asking a number of questions of Barbara Duka15with respect to you know, what had happened,16their understanding of the criteria, what they had17done when, what was the rationale, that kind of18those types of questions.19QWhat was the tone of that meeting? Did itget a little heated?21AI mean, it was a very serious meeting forcertain. It may have gotten I think I may sayit it might have gotten heated, like I think24QIt got tense; is that fair?25Page 102AI think it's fair to say that it was a1tense like it wasn't a comfortable meeting.22QRight. I understand. During this33meeting, did Ms. Duka say in words or substance that4

Gillis, Thomas - 11-5-13

Pages 101 - 104

1	Page 133	Í	Page 135
1	It doesn't I mean, in the concept, it	1	Q I should have asked you this, and I'm
2	doesn't preclude the possibility of a transaction	2	sorry, has anything that we've seen or the whole
3	meeting or being consistent with the definitions,	3	process today refreshed your recollection about loan
4	even though it doesn't comply strictly with the	4	constants in either the 2009 time frame or the 2011
5	criteria. And you know, again, the criteria on this	5	time frame, other than that you've already talked
6	point was vague.	6	about?
7	So I think that, certainly, it's more	7	A No, it has not.
8	reasonable that a conclusion could be made in this	8	Q Thanks.
9	specific circumstance. I'm sure there has been	9	MR. LEIDENHEIMER: Mr. Sack, you have the
10	other times, but I don't recall us I think that	10	opportunity to ask the witness clarifying questions
11	that's the only time I'm aware of where we published	11	if you would like.
12	something and said you know, we reviewed these,	12	MR. SACK: No. We decline. That's not.
13	and even though we did it this way, that it's	13	MR. LEIDENHEIMER: Thanks very much.
14	generally consistent with our definitions.	14	That's it, then.
15	Q Is it fair to say that the credit	15	Mr. Gillis, we really appreciate you
16	enhancements that were derived for deals after	16	
17	January 11 were inconsistent with the way that	17	coming down and taking the time to talk to us. If we need to talk to you again, we'll contact Mr.
18		17	Sack. And we're off the record.
	credit enhancement was derived prior to that time?		
19	A That is my understanding.	19	THE VIDEOGRAPHER: This is the end of the
20	MR. LEIDENHEIMER: At the conclusion of	20	investigative testimony of Thomas Gillis. The time
21	the testimony, which is where we are, we give the	21	is 5:03 p.m. We are going off the record.
22	witness an opportunity to make a clarifying	22	MR. LEIDENHEIMER: We're off the record at
23	statement, if the witness wishes, and we also give	23	5:03.
24	the lawyer representing the witness an opportunity	24	(Whereupon, at 5:03 p.m., the examination
25	to ask clarifying questions, both of which sometimes	25	was concluded.)
	Page 134		Page 136
1	lead to a little bit more testimony. If you guys	1	PROOFREADER'S CERTIFICATE
2	want to take a minute or two –	2	
3	MR. SACK: Yeah. Why don't we just take a	3	in The Matter of: STANDARD & POOR'S CMBS RATINGS
4	break?	4	Witness: Thomas Gillis
5	THE VIDEOGRAPHER: The time is 4:51 p.m.	5	File Number: D-03302-A
5 6	We are going off the record.	6	Date: November 5, 2013
5 6 7	We are going off the record. MR. LEIDENHEIMER: Off the record at 4:51.	6 7	
5 6 7 8	We are going off the record. MR. LEIDENHEIMER: Off the record at 4:51. (Recess.)	6 7 8	Date:November 5, 2013Location:Washington, D.C.
5 6 7 8 9	We are going off the record. MR. LEIDENHEIMER: Off the record at 4:51. (Recess.) THE VIDEOGRAPHER: The time is 5:02 p.m.	6 7 8 9	Date: November 5, 2013 Location: Washington, D.C. This is to certify that I, Nicholas J.
5 6 7 8 9 10	We are going off the record. MR. LEIDENHEIMER: Off the record at 4:51. (Recess.) THE VIDEOGRAPHER: The time is 5:02 p.m. We are back on the record.	6 7 8 9 10	Date: November 5, 2013 Location: Washington, D.C. This is to certify that I, Nicholas J. Wagner, (the undersigned), do hereby swear and
5 6 7 8 9 10 11	We are going off the record. MR. LEIDENHEIMER: Off the record at 4:51. (Recess.) THE VIDEOGRAPHER: The time is 5:02 p.m. We are back on the record. MR. LEIDENHEIMER: Back on the record at	6 7 8 9 10 11	Date: November 5, 2013 Location: Washington, D.C. This is to certify that I, Nicholas J. Wagner, (the undersigned), do hereby swear and affirm that the attached proceedings before the U.S.
5 6 7 8 9 10 11 12	We are going off the record. MR. LEIDENHEIMER: Off the record at 4:51. (Recess.) THE VIDEOGRAPHER: The time is 5:02 p.m. We are back on the record. MR. LEIDENHEIMER: Back on the record at 5:02.	6 7 8 9 10 11 12	Date: November 5, 2013 Location: Washington, D.C. This is to certify that I, Nicholas J. Wagner, (the undersigned), do hereby swear and affirm that the attached proceedings before the U.S. Securities and Exchange Commission were held
5 6 7 8 9 10 11 12 13	We are going off the record. MR. LEIDENHEIMER: Off the record at 4:51. (Recess.) THE VIDEOGRAPHER: The time is 5:02 p.m. We are back on the record. MR. LEIDENHEIMER: Back on the record at 5:02. BY MR. LEIDENHEIMER:	6 7 8 9 10 11	Date:November 5, 2013Location:Washington, D.C.This is to certify that I, Nicholas J.Wagner, (the undersigned), do hereby swear andaffirm that the attached proceedings before the U.S.Securities and Exchange Commission were heldaccording to the record and that this is the
5 6 7 8 9 10 11 12 13 14	We are going off the record. MR. LEIDENHEIMER: Off the record at 4:51. (Recess.) THE VIDEOGRAPHER: The time is 5:02 p.m. We are back on the record. MR. LEIDENHEIMER: Back on the record at 5:02. BY MR. LEIDENHEIMER: Q Mr. Gillis, did you have any substantive	6 7 8 9 10 11 12	Date: November 5, 2013 Location: Washington, D.C. This is to certify that I, Nicholas J. Wagner, (the undersigned), do hereby swear and affirm that the attached proceedings before the U.S. Securities and Exchange Commission were held according to the record and that this is the original, complete, true and accurate transcript
5 6 7 8 9 10 11 12 13 14 15	We are going off the record. MR. LEIDENHEIMER: Off the record at 4:51. (Recess.) THE VIDEOGRAPHER: The time is 5:02 p.m. We are back on the record. MR. LEIDENHEIMER: Back on the record at 5:02. BY MR. LEIDENHEIMER: Q Mr. Gillis, did you have any substantive discussion with staff while we were off the record?	6 7 8 9 10 11 12 13	Date:November 5, 2013Location:Washington, D.C.This is to certify that I, Nicholas J.Wagner, (the undersigned), do hereby swear and affirm that the attached proceedings before the U.S.Securities and Exchange Commission were held according to the record and that this is the original, complete, true and accurate transcript that has been compared to the reporting or recording
5 6 7 8 9 10 11 12 13 14 15 16	We are going off the record. MR. LEIDENHEIMER: Off the record at 4:51. (Recess.) THE VIDEOGRAPHER: The time is 5:02 p.m. We are back on the record. MR. LEIDENHEIMER: Back on the record at 5:02. BY MR. LEIDENHEIMER: Q Mr. Gillis, did you have any substantive discussion with staff while we were off the record? MR. SACK: The SEC staff?	6 7 8 9 10 11 12 13 14 15 16	Date: November 5, 2013 Location: Washington, D.C. This is to certify that I, Nicholas J. Wagner, (the undersigned), do hereby swear and affirm that the attached proceedings before the U.S. Securities and Exchange Commission were held according to the record and that this is the original, complete, true and accurate transcript
5 6 7 8 9 10 11 12 13 14 15 16 17	We are going off the record. MR. LEIDENHEIMER: Off the record at 4:51. (Recess.) THE VIDEOGRAPHER: The time is 5:02 p.m. We are back on the record. MR. LEIDENHEIMER: Back on the record at 5:02. BY MR. LEIDENHEIMER: Q Mr. Gillis, did you have any substantive discussion with staff while we were off the record? MR. SACK: The SEC staff? BY MR. LEIDENHEIMER:	6 7 8 9 10 11 12 13 14 15 16 17	Date:November 5, 2013Location:Washington, D.C.This is to certify that I, Nicholas J.Wagner, (the undersigned), do hereby swear and affirm that the attached proceedings before the U.S.Securities and Exchange Commission were held according to the record and that this is the original, complete, true and accurate transcript that has been compared to the reporting or recording
5 6 7 9 10 11 12 13 14 15 16 17 18	We are going off the record. MR. LEIDENHEIMER: Off the record at 4:51. (Recess.) THE VIDEOGRAPHER: The time is 5:02 p.m. We are back on the record. MR. LEIDENHEIMER: Back on the record at 5:02. BY MR. LEIDENHEIMER: Q Mr. Gillis, did you have any substantive discussion with staff while we were off the record? MR. SACK: The SEC staff? BY MR. LEIDENHEIMER: Q Yes. Did you talk about CMBS with me or	6 7 8 9 10 11 12 13 14 15 16 17 18	Date:November 5, 2013Location:Washington, D.C.This is to certify that I, Nicholas J.Wagner, (the undersigned), do hereby swear and affirm that the attached proceedings before the U.S.Securities and Exchange Commission were held according to the record and that this is the original, complete, true and accurate transcript that has been compared to the reporting or recording
5 6 7 9 10 11 12 13 14 15 16 17 18 19	We are going off the record. MR. LEIDENHEIMER: Off the record at 4:51. (Recess.) THE VIDEOGRAPHER: The time is 5:02 p.m. We are back on the record. MR. LEIDENHEIMER: Back on the record at 5:02. BY MR. LEIDENHEIMER: Q Mr. Gillis, did you have any substantive discussion with staff while we were off the record? MR. SACK: The SEC staff? BY MR. LEIDENHEIMER: Q Yes. Did you talk about CMBS with me or Mr. Smith while we were off the record?	6 7 8 9 10 11 12 13 14 15 16 17	Date:November 5, 2013Location:Washington, D.C.This is to certify that I, Nicholas J.Wagner, (the undersigned), do hereby swear and affirm that the attached proceedings before the U.S.Securities and Exchange Commission were held according to the record and that this is the original, complete, true and accurate transcript that has been compared to the reporting or recording
5 6 7 8 9 10 11 12 13 14 15 16 17 18 19 20	We are going off the record. MR. LEIDENHEIMER: Off the record at 4:51. (Recess.) THE VIDEOGRAPHER: The time is 5:02 p.m. We are back on the record. MR. LEIDENHEIMER: Back on the record at 5:02. BY MR. LEIDENHEIMER: Q Mr. Gillis, did you have any substantive discussion with staff while we were off the record? MR. SACK: The SEC staff? BY MR. LEIDENHEIMER: Q Yes. Did you talk about CMBS with me or	6 7 8 9 10 11 12 13 14 15 16 17 18	Date: November 5, 2013 Location: Washington, D.C. This is to certify that I, Nicholas J. Wagner, (the undersigned), do hereby swear and affirm that the attached proceedings before the U.S. Securities and Exchange Commission were held according to the record and that this is the original, complete, true and accurate transcript that has been compared to the reporting or recording accomplished at the hearing. (Proofreader's Name) (Date)
5 6 7 9 10 11 12 13 14 15 16 17 18 19	We are going off the record. MR. LEIDENHEIMER: Off the record at 4:51. (Recess.) THE VIDEOGRAPHER: The time is 5:02 p.m. We are back on the record. MR. LEIDENHEIMER: Back on the record at 5:02. BY MR. LEIDENHEIMER: Q Mr. Gillis, did you have any substantive discussion with staff while we were off the record? MR. SACK: The SEC staff? BY MR. LEIDENHEIMER: Q Yes. Did you talk about CMBS with me or Mr. Smith while we were off the record?	6 7 8 9 10 11 12 13 14 15 16 17 18 19	Date: November 5, 2013 Location: Washington, D.C. This is to certify that I, Nicholas J. Wagner, (the undersigned), do hereby swear and affirm that the attached proceedings before the U.S. Securities and Exchange Commission were held according to the record and that this is the original, complete, true and accurate transcript that has been compared to the reporting or recording accomplished at the hearing. (Proofreader's Name) (Date)
5 6 7 8 9 10 11 12 13 14 15 16 17 18 20 21 22	We are going off the record. MR. LEIDENHEIMER: Off the record at 4:51. (Recess.) THE VIDEOGRAPHER: The time is 5:02 p.m. We are back on the record. MR. LEIDENHEIMER: Back on the record at 5:02. BY MR. LEIDENHEIMER: Q Mr. Gillis, did you have any substantive discussion with staff while we were off the record? MR. SACK: The SEC staff? BY MR. LEIDENHEIMER: Q Yes. Did you talk about CMBS with me or Mr. Smith while we were off the record? A No, I did not.	6 7 8 9 10 11 12 13 14 15 16 17 18 19 20	Date: November 5, 2013 Location: Washington, D.C. This is to certify that I, Nicholas J. Wagner, (the undersigned), do hereby swear and affirm that the attached proceedings before the U.S. Securities and Exchange Commission were held according to the record and that this is the original, complete, true and accurate transcript that has been compared to the reporting or recording accomplished at the hearing. (Proofreader's Name) (Date)
5 6 7 8 9 10 11 12 13 14 15 16 17 18 19 20 21	 We are going off the record. MR. LEIDENHEIMER: Off the record at 4:51. (Recess.) THE VIDEOGRAPHER: The time is 5:02 p.m. We are back on the record. MR. LEIDENHEIMER: Back on the record at 5:02. BY MR. LEIDENHEIMER: Q Mr. Gillis, did you have any substantive discussion with staff while we were off the record? MR. SACK: The SEC staff? BY MR. LEIDENHEIMER: Q Yes. Did you talk about CMBS with me or Mr. Smith while we were off the record? A No, I did not. Q Before the break, I told you that this is the time of the testimony when you're given an opportunity to make a clarifying statement. Would 	6 7 8 9 10 11 12 13 14 15 16 17 18 19 20 21	Date: November 5, 2013 Location: Washington, D.C. This is to certify that I, Nicholas J. Wagner, (the undersigned), do hereby swear and affirm that the attached proceedings before the U.S. Securities and Exchange Commission were held according to the record and that this is the original, complete, true and accurate transcript that has been compared to the reporting or recording accomplished at the hearing. (Proofreader's Name) (Date)
5 6 7 8 9 10 11 12 13 14 15 16 17 18 20 21 22	We are going off the record. MR. LEIDENHEIMER: Off the record at 4:51. (Recess.) THE VIDEOGRAPHER: The time is 5:02 p.m. We are back on the record. MR. LEIDENHEIMER: Back on the record at 5:02. BY MR. LEIDENHEIMER: Q Mr. Gillis, did you have any substantive discussion with staff while we were off the record? MR. SACK: The SEC staff? BY MR. LEIDENHEIMER: Q Yes. Did you talk about CMBS with me or Mr. Smith while we were off the record? A No, I did not. Q Before the break, I told you that this is the time of the testimony when you're given an	6 7 8 9 10 11 12 13 14 15 16 17 18 19 20 21 22	Date: November 5, 2013 Location: Washington, D.C. This is to certify that I, Nicholas J. Wagner, (the undersigned), do hereby swear and affirm that the attached proceedings before the U.S. Securities and Exchange Commission were held according to the record and that this is the original, complete, true and accurate transcript that has been compared to the reporting or recording accomplished at the hearing. (Proofreader's Name) (Date)

Gillis, Thomas - 11-5-13

Pages 133 - 136

EXHIBIT PP

STANDARD & POOR'S RATINGS SERVICES



1

Memorandum

:

- ته

То	File	From	Bernard C. Byrnes
Dept.	Compliance	Dept.	Compliance
Cc	David Leibowitz		
Location	47th Floor, 55 Water Street	Location	47th Floor, 55 Water Street
Subject	Investigation-Targeted Post Event Review GS Mortgage Securities Trust 2011-GC4-Violations	Date	May 24, 2012

CONFIDENTIAL INTERNAL USE ONLY

INTRODUCTION

1. On November 21, 2011, Susan Barnes ("Barnes"), Senior Quality Officer, Americas Structured Finance, issued the Confidential Targeted Post Event Review Structured Finance Americas GS Mortgage Securities Trust 2011-GC4 ("TPER"). The TPER relates to a review of the preliminary ratings assigned by Standard & Poor's ("S&P") on July 12, 2011, for the GS Mortgage Securities Trust 2011-GC4 transaction ("GS Transaction"). In paragraphs 60 and 61 in the TPER, Barnes referred to the Compliance Department two matters to be reviewed for potential violations of the S&P Ratings Services ("Ratings Services") Code of Conduct and/or S&P Ratings Services Policy. See Exhibit A.

SUMMARY

- 2. The Compliance Department determined that Barbara Duka ("Duka"), former a Managing Director and Lead Analytical Manager for the U.S. CMBS Group, violated the S&P Ratings Services Codes of Conduct in eight separate instances and the Model Quality Review Guidelines in one instance. Because Duka had resigned from S&P and her last day of employment was March 5, 2012, the Compliance Department did not recommend any remedial action.
- 3. The Compliance Department determined that there was no violation of Sections 6.1 and 6.2 of Model Use Guidelines, effective date June 1, 2011, because the CMBS Framework Model was used as an Alternative Procedure for the preliminary ratings assigned in the GS Transaction.

4. The Compliance Department recommended global training on the use of models and related policies and guidelines. See paragraphs 37, 38, and 39.

I. CODES OF CONDUCT; PRESALE REPORT GS TRANSACTION; OTHER PRESALE REPORTS PUBLISHED 2011

Facts

- 5. From February 2011 through July 2011, S&P published the following eight Presale Reports for conduit/fusion transactions:
 - i. FREMF 2011-K14 Mortgage Trust ("FREMR Transaction"), published July 18, 2011,
 - ii. GS Mortgage Securities Trust 2011-GC4, published July 12, 2011,
 - iii. J.P. Morgan Chase Commercial Mortgage Securities Trust 2011-C4, published May 17, 2011,
 - iv. FREMF 2011-K13 Mortgage Trust, published May 9, 2011,
 - v. FREMF 2011-K11 Mortgage Trust, published March 15, 2011,
 - vi. J.P. Morgan Chase Commercial Mortgage Securities Trust 2011-C3, published February 18, 2011,
 - vii. FREMF 2011-K701 Mortgage Trust, published February 15, 2011, and
 - viii. Morgan Stanley Capital I Trust 2011-C1, published February 4, 2011,

(collectively, the "Initial Presale Reports").

- 6. On September 2, 2011, S&P published an article tilted "Nine U.S. CMBS Presale Reports Updated With Additional and Revised Information" ("Publication") stating that S&P was updating the eight Initial Presale Reports (collectively "Updated Presale Reports") and they contained supplemental debt service coverage and blended loan constant information in the text as well as in an additional table at the end of each presale report titled "Deal-Level and Top Ten Loan Constants and DSCRs".
- 7. In the Initial Presale Reports under "Rationale", S&P stated that it determined the pool debt service coverage ratio ("DSCR") based on (i) a weighted average of the Ratings Services loan constants, and (ii) the weighted average in-place loan constants ("Actual Constants") (clause (i) and (ii), together "S&P Determinations").¹

¹ A loan constant is used to determine the DSCR for an individual commercial real estate loan ("Commercial Loan"). A DSCR is essentially is a debt-to-income ratio or a cash flow test. The DSCR is a fraction: (i) the numerator is the S&P assumed annual cash flow from the commercial real estate securing the Commercial Loan and (ii) the denominator is the S&P assumed annual principal and interest due on the Commercial Loan. S&P generally calculates the denominator by multiplying (x) a loan constant times (y) the outstanding principal amount of the Commercial Loan. The loan constant is a stress used in calculating the DSCR and analysts will use different loan constants based on the type of property securing a Commercial Loan. All things being equal, generally the higher the loan constant the greater the stress level that results in a lower DSCR; a lower DSCR may indicate higher default

- The Ratings Services loan constants were the loan constants set forth in a criteria article for CMBS conduit/fusion transactions titled "U.S. CMBS Rating Methodology and Assumptions for Conduit Fusion Pools", dated November 3, 2010 ("Criteria")².
- 9. The Actual Constants were determined by S&P based on information provided by the issuers. The loan constants in the Criteria typically were greater than the Actual Constants.³
- 10. For the analysis in the Initial Presale Reports, analysts used a third method for determining DSCRs, i.e., an average of the loan constants in the Criteria and the Actual Constants (collectively, "Blended Constants"). S&P did not specify in the Initial Presale Reports the Blended Constants and related DSCRs that were actually used in the analysis. In the Updated Presale Reports published on September 2, 2011, S&P added a sentence under "Rationale" that stated in S&P's analysis S&P utilized a Blended Constant of "___"% and derived a deal-level debt service coverage of "___"%.⁴ S&P also added a table at the end of the Updated Presale Reports specifying the Actual Constant, the loan constant in the Criteria, and the Blended Constant for the pool of loans in the transaction, and the top ten loans in the transaction. The table also included the weighted average pool level DSCR and the DSCRs for the top ten loans in the transaction.

GS Transaction Initial Presale Report

1

- 11. On January 4, 2012, I met with Barnes and asked her if she thought that stating the S&P Determinations in the Initial Presale Report for the GS Transaction (and not stating that S&P actually used the Blended Constants in its analysis) "could reasonably mislead" potential users of the preliminary ratings for the GS Transaction. See paragraph 19 below, regarding the Ratings Services Code of Conduct, dated June 30, 2011 ("June 2011 Code"). Barnes answered "yes" and explained that when the Quality Group began reviewing the Initial Presale Report for the GS Transaction, they assumed the Ratings Services loan constants in the Criteria had been used in the analysis. Barnes stated that, since S&P did not specify in the Initial Presale Report for the GS Transaction which loan constant was used in the analysis, market participants could reasonably conclude that S&P used the loan constants in the Criteria for its analysis, which were greater that the Blended Constants, e.g., for the GS Transaction the deal-level loan constant in Criteria equals 8.31% and Blended Constant equals 7.53%.⁵ In addition, Barnes confirmed that she heard Duka state in a meeting on July 25, 2011, that it was her decision not to include the Blended Constant and the related DSCR in the Initial Presale Report for the GS Transaction.
- 12. On January 12, 2011, I met with Kurt Pollem ("Pollem"), a Senior Director and Analytical Manger in the U.S. CMBS Group, and discussed the updates to the Updated Presale Reports. Pollem explained that he supervised and coordinated the revisions to the Updated Presale

² The Criteria was first published in June 2009 and was re-published on November 3, 2010.

³ See footnote 1 last sentence.

levels that require greater credit enhancement levels. A DSCR may also be calculated for a pool of Commercial Loans based on a weighted average. Table 103 in the Updated Presale Report for the GS Transaction provides an illustration of the different deal-level loan constants. In Table 103, the loan constant based on the Criteria was 8.31%, the Actual Constant was 6.75%, and the Blended Constant (as defined in paragraph 10) was 7.53%.

⁴ The Blended Constant percentages and deal-level debt service coverage percentages varied among the Updated Presale Reports.

See footnote 1 last sentence.

Reports published on September 2, 2011. Pollem confirmed that the Updated Presale Reports were all updated in the same manner with respect to loan constants and related DSCRs, other than for specific numbers that would vary from deal to deal.

- 13. On January 13, 2012, I met with Duka and talked about the Initial Presale Reports and the Updated Presale Reports. Duka stated that she was the Lead Analytical Manger responsible for the Initial Presale Reports and she agreed that the loan constants used by the analysts (i.e., the Blended Constants) and related DSCRs were not disclosed in the Initial Presale Reports. Duka stated that she made the decision not to publish the Blended Constants and related DSCRs in presale reports in January 2011 as she did not want to explain why the Blended Constants were used in initial issuances but not in surveillance. She stated that the loan constants and DSCRs were key drivers in the analysis for credit enhancement and, all things being equal, in general, higher loan constants would result in lower DSCRs, and lower DSCRs may indicate higher levels of defaults and the need for greater credit enhancement.
- 14. During my meeting with Duka on January 13, 2012, Duka stated that she was on vacation when the Updated Presale Reports were prepared and published, and it was her understanding that the Initial Presale Reports were all updated in essentially in the same manner with respect to loan constants and DSCRs. It was also her understanding that the Initial Presale Reports were updated in order to provide greater transparency about the loan constants and DSCRs actually used by the analysts in their analysis. Duka stated that failure to disclose the Blended Constants and related DSCRs used by the analysts in the Initial Presale Reports in her view could not reasonably mislead potential users of ratings. Duka noted that the S&P Determinations were stated a number of times in the Initial Presale Reports and in the Initial Presale Reports under the Section entitled "Approach—Conduit/fusion methodology" S&P stated that when determining a loan's DSCR, S&P will consider both the loan's Actual Constant and the loan constant in the Criteria based on property type, as further detailed in the Criteria.
- 15. On January 18, 2011, I met with Grace Osborne ("Osborne")⁶, Business Leader for the U.S. Mortgages Group. Recognizing that the Blended Constants and related DSCRs were not disclosed in the Initial Presale Reports, she stated that it was her decision to update the Initial Presale Reports and all Initial Presale Reports were updated in essentially the same manner with respect to loan constants and DSCRs. Osborne also stated that she was in the meeting on July 25, 2011, and also heard Duka state that it was her decision not to include the Blended Constants and related DSCR in the Initial Presale Report for the GS Transaction. Osborne stated she thought the decision not to include the Blended Constants and related DSCRs in presale reports was made early in 2011, and thought Duka's decision not to disclose the Blended Constants and related DSCRs was a poor analytical decision. - I explained to Osborne during the meeting that there was a view that the S&P Determinations in the Initial Presale Report for the GS Transaction could reasonably mislead potential users of the preliminary ratings for the GS Transaction, i.e., market participants may assume that S&P used the loan constants in the Criteria for its analysis, which were higher than the Blended Constants used for the GS Transaction. Osborne did not disagree with that view.

37² (

⁶ Duka reported to Osborne.

16. On January 24, 2012, I met with Dina Moskowitz ("Moskowitz"), Associate General Counsel in the S&P Ratings Services Legal Department, and I asked Moskowitz for her legal advice.

REDACTED FOR PRIVILEGE

Other Initial Presale Reports Published 2011

17. On February 3, 2012, I met with Barnes and asked her if not including the Blended Constants and the related DSCRs in the six Initial Presale Reports published by S&P from February 2011 through May 2011 resulted in reports that were "otherwise misleading as to the general credit worthiness of an issuer or issue". See paragraph 19 below, regarding the Ratings Services Code of Conduct, dated December 2008 ("December 2008 Code"). Barnes answered "yes", noting that in a structured finance transaction in order to assess the credit worthiness of an issuer or issue an analyst would need to evaluate, among other things, the pool of collateral backing the issued securities. Barnes stated that the DSCR for a transaction is based on analyzing the pool of commercial real estate loans backing the issued securities. A DSCR is essentially a debt-to-income ratio or cash flow test that measures the borrower's ability to pay principal and interest over the term of the loan, and is an important variable in calculating the credit enhancement levels for a transaction. Barnes noted that two tables in the Initial Presale Reports set forth ranges of DSCRs based on a weighted average loan constant in the Criteria of "___"% and based upon an Actual Constant of "__"%.7 Barnes believed that by not disclosing that analysts used Blended Constants in calculating the DSCRs in the six Initial Presale Reports, an investor may assume that S&P used the ranges of DSCRs based on loan constants in the Criteria in order to determine the DSCRs. Barnes noted that, if the loan constants in the Criteria were used for the GS Transaction, the "AAA" rating credit enhancement level would be 17.1% and, if the Blend Constants were used for the GS Transaction, the "AAA" rating credit enhancement level would be 14.8%.⁸ Since the Blended Constants would be lower than the loan constants in the Criteria, an investor may assume that the DSCR and credit enhancement levels for a transaction had been submitted to greater stress levels, i.e., for the GS Transaction, the Blended Constant was 7.53% and the loan constant in the Criteria was 8.31%⁹. Barnes believed that those assumptions by an investor would be "otherwise misleading as to the general credit worthiness of an issuer or issue".

⁷ For example, see table 17 and 18 in Initial Presale Report for the GS Transaction published on July 12, 2011. The weighted average loan constant in the Criteria percentage and the Actual Constant percentage in the Initial Presale Reports varied from transaction to transaction.

⁸ See the Quality Review Group Memorandum, dated August 15, 2011, from the Model Quality Review Group to Mark Adelson, Chief Credit Officer, Tables 5 and 7, respectively.

See footnote 1 last sentence.

18. On February 14, 2012, I met with Osborne and asked her if not including the Blended Constants and the related DSCRs in the six Initial Presale Reports published by S&P from February 2011through May 2011 resulted in reports that were "otherwise misleading as to the general credit worthiness of an issuer or issue". Osborne answered "no". She indicated that the preliminary ratings and credit enhancement levels in the six Initial Presale Reports reflected the credit worthiness of the issuer or issue and that ultimately the preliminary ratings and credit enhancement levels did not change in the Updated Presale Reports. Osborne stated that she requested to have the Initial Presale Reports updated and her request stemmed from a desire to make more transparent the actual loan constants and related DSCRs that were used in the analysis for the preliminary ratings set for the Initial Presale Reports. Osborne believed that not disclosing the Blended Constants and related DSCRs was inconsistent with S&P's goal of transparency.

Applicable Codes of Conduct

19. Section 1.10 of the June 2011 Code provides that when S&P issues a preliminary rating and its related presale report, S&P will not make any statements that "could reasonably mislead" potential users of the ratings. Section 1.6 of the December 2008 Code provides that analysts shall take steps to avoid publishing any reports that are "otherwise misleading as to the general creditworthiness of an issuer or issue".

Determinations/Recommendations

- 20. March 6, 2012, I met with David Vignola ("Vignola"), Ratings Services Chief Compliance Officer¹⁰, and discussed the Initial Presale Reports, Updated Presale Reports, and the meetings described above in Section I, above. Vignola and I determined that:
 - i. Duka was responsible for making the decision not to include the Blended Constants and related DSCRs in the Initial Presale Reports,
 - ii. the June 2011 Code was applicable to the FREMF 2011-K14 Mortgage Trust Initial Presale Report, published July 18, 2011, and GS Mortgage Securities Trust 2011-GC4 Initial Presale Report, published July 12, 2011,
 - iii. the failure to disclose the Blended Constants and related DSCRs in those two Initial Presale Reports "could reasonably misled" a potential investor and, therefore, Duka violated the Section 1.10 in the June 2011 Code for those two transactions when she determined not to included the Blended Constants and related DSCRs in the two Initial Presale Reports,
 - iv. the December 2008 Code was applicable to the other six Initial Presale Reports published by S&P from February 2011 through May 2011,
 - v. the failure to disclose the Blended Constants and related DSCRs in the six Initial Presale Reports resulted in reports that were "otherwise misleading as to the general credit worthiness of an issuer or issue" and, therefore, Duka violated the Section 1.6 in

ì

¹⁰ Vignola's last day of employment at S&P as the Ratings Services Chief Compliance Officer was May 15, 2012.

the December 2008 Code for those six transactions when she determined not to included the Blended Constants and related DSCRs in the six Initial Presale Reports,

- vi. Duka could have taken steps to avoid the six Initial Presale Reports published from February 2011 through May 2011 from being "otherwise misleading as to the general credit worthiness of an issuer or issue" by including the Blended Constants and related DSCRs in those six Initial Presale Reports, and
- vii. because Duka had resigned from S&P and her last day of employment was March 5, 2012, no remedial action was recommended Duka.

II. MODEL QUALITY REVIEW GUIDELINES--CHANGES TO CMBS FRAMEWORK MODEL

Facts

- 21. By November 2010, the Model Quality Review Group was provided the CMBS Framework Model ("CMBS Framework Model") and related information by members of the U.S. CMBS Group in order to begin the process for reviewing and approving the CMBS Framework Model.¹¹ The CMBS Framework Model was used by the U.S. CMBS Group to analyze credit enhancement in conduit/fusion commercial mortgage-backed transactions rated by Ratings Services.
- 22. On June 16, 2011 the CMBS Framework Model was approved by Model Quality Review ("MQR") ("Approved Framework Model") and the MQR Report was issued. During the period of time from February 2011 through June 2011, the CMBS Group rated six conduit/fusion transactions using the CMBS Framework Model that had been presented to the MQR for review in November 2010. In accordance with the Ratings Services Model Use Policy, the CMBS Framework Model could be used by analysts to rate conduit/fusion transactions as an Alternative Procedure.
- 23. Martin Goldberg ("Goldberg"), a Senior Director and manager for the MQR Group, notified Duka, Digney and others of the approval of the CMBS Framework Model and the report issuance in an e-mail dated June 21, 2011. In an e-mail dated June 21, 2012, from Digney to Gary Carrington, Barbara Holtz, Deegant Pandya, and Pollem, Digney advised them that the MQR Group had approved the CMBS Framework Model.¹²
- 24. On August 11, 2011, Goldberg and Haixin Hu ("Hu"), an Associate in the MQR Group,¹³ issued a letter titled "Comfort Letter" ("Comfort Letter") that discussed MQR's review of the differences between the Approved Framework Model and the CMBS Framework Model used for the GS Transaction. On August 15, 2011, MQR issued a Memorandum ("MQR Memorandum") to Mark Adelson, Chief Credit Officer, describing further the factors outlined in the Comfort Letter and the MQR's team's conclusions.¹⁴ Both the Comfort

See the Model Quality Review Report CMBS Framework Model MOR Inventory # 253, date June 16, 2011 ("MQR Report"), page one "Executive Summary-Review Statement".

Gary Carrington, Barbara Holtz, and Deegant Pandya were team leaders for the surveillance team.

¹³ Hu reports to Goldberg.

¹⁴ During a meeting on March 13, 2012, Goldberg advised that the Comfort Letter and MQR Memorandum were drafted at the request of Mark Adelson, Chief Credit Officer.

Letter and the MQR Memorandum noted a number of differences between the Approved Framework Model and the CMBS Framework Model used in the GS Transaction. For example, during a meeting with Goldberg on January 24, 2012, Goldberg stated that in the CMBS Framework Model used for the GS Transaction, certain calculations were disregarded and analysts manually input numbers into the CMBS Framework Model. Goldberg also stated that he believed the manual entry of such numbers constituted changes to the CMBS Framework Model that the MQR Group did not approve in the MQR Report.

- 25. In an e-mail, dated January 28, 2011, from Hu to Duka, Hu indicated that Duka recently took Eric Thompson's ("Thompson") role as the Model Owner for the CMBS Framework Model, which had been presented to the MQR Group in 2010. Thompson resigned from S&P in January 2011 and, prior to his resignation, was an Analytical Manger for the CMBS surveillance team and the initial Model Owner for the CMBS Framework Model.
- 26. On March 8, 2012, I had a conference call with Goldberg where he stated that when the CMBS Framework Model was presented to the MQR Group in 2010, he believed that the model would be set or locked down and analysts would not be making any changes to the CMBS Framework Model. Goldberg stated there was a lack of communication by the Model Owners (i.e., initially Thompson and then Duka) and they should have made clear to the MQR Group that the initial issuance analytical team would generally use the CMBS Framework Model but override certain calculations based on their analytical judgments. Goldberg stated he believed Duka's signoff of the CMBS Framework Model in Page 5 of the MQR Report was inaccurate when she stated "[t]he report depicts an accurate reflection of ...our processes around deriving model inputs." Goldberg explained that for Duka's signoff to have been accurate, she would have had to identify any such manual analytical overrides in the CMBS Framework Model.
- 27. During meetings with Barnes on January 11, February 15, and March 5, 2012, we discussed, among other things, the Approved Framework Model and CMBS Framework Model. She stated that the two Models were functionally equivalent and should be viewed as one and the same, i.e., the CMBS Framework Model ("Model"). Barnes stated she thought, based on the Comfort Letter and MQR Letter, that the initial issuance analytical team did make changes to the Model that were not approved by the MQR in the MQR Report. She further explained that she believed the initial issuance analytical team never intended to use the Model as presented to MQR in 2010. Rather, the analytical team viewed the Model as a "general framework or model template" and they had authority to manually override formulas in the Model and input information determined outside the Model, the analytical team believed they were using the Model as intended. Barnes believed this to be the approach taken by the analytical team when they used the Model for the GS Transaction.
- 28. During meetings with Duka on January 18 and February 10, 2012, Duka stated she did attend the rating committee for the preliminary ratings for the GS Transaction, during the rating committee she thought the Approved Framework Model was used for the analysis,¹⁵ that she

ł

¹⁵ After the MQR Report was issued in June 2011, the Approved Framework Model was stored in the Model Repository by the MQR Group. Based on interviews with the analytical team for the GS Transaction, however, the CMBS Framework Model was used for the GS Transaction, which was obtained from a CMBS shared drive.

believed no changes had been made to the Approved Framework Model, and that it was used appropriately. Duka explained that surveillance analysts in the CMBS Group reviewed a small sample of loans for a transaction, used standard assumptions in the model for a transaction, and that calculations were made by the model for a transaction. For new issuances, however, Duka explained that the analytical team evaluated a much larger sample of loans for a transaction, the analytical team did not rely on the standard assumptions in the model for a transaction, and that the analytical team did calculations outside the model for a transaction and then input numbers into the model thereby overriding calculations in the model based upon their analytical judgments.

- 29. On March 5, 2012, I had a meeting with Pollem and talked about the Model. He explained that initial issuance analytical team viewed the Model as a "template" that included general assumptions made by property types. The analytical team, however, typically reviewed on a loan-by-loan basis approximately sixty percent of the loans in a pool of loans (calculated by par amount of the loans) for a transaction based on, among other things, geographic distribution, originators, and property types. Pollem explained that it was always intended that, based on the in-depth analysis done on a loan-by-loan basis for a transaction, the analytical team would override the general assumptions and certain calculations in the Model and input specific numbers into the Model based on their analysis outside the Model and their analytical judgments.
- 30. During a meeting with Digney on March 12, 2012, Digney stated he was the Chairperson for the rating committee for the preliminary ratings assigned to the GS Transaction and, during the rating committee, believed that the Approved Framework Model was being used. We discussed the Model used for the GS Transaction and Digney explained he believed the Model was set up with calculations using broad assumptions that were intended to be used for loans that were not analyzed on a loan-by-loan basis. Digney further explained he believed it was intended that for new issuances, the analytical team would make certain calculations outside of the Model and then numbers would be manually input into the Model. Digney noted that the new issuance analytical team analyzes approximately sixty percent of the loans in a pool of loans (calculated by par amount of the loans) and he believed that making some calculations outside the model and inputting numbers into the Model was analytically more precise and accurate.

Applicable Guidelines

\$

31. Section 4.7 of the Model Quality Review Guidelines, effective date September 7, 2010 ("Quality Review Guidelines"), states that each model to be reviewed by the MQR Group must be assigned a Model Owner. Section 4.9 of the Quality Review Guidelines titled "Business Unit Approval of Assumptions and Factual Accuracy" states that the MQR Group will obtain a signoff on the factual accuracy of relevant report sections from the Model Owner.

During a conference call with Goldberg on May 23, 2012, he explained that once a model has been approved by the MQR Group the model is stored in the Model Repository, also referred to as the Model Development Tracking System. He further explained that the Approved Model Library is a written list of models approved by the MQR Group, together with their approved use, e.g., the specific asset class, security, or particular risk assessment. Goldberg stated that models approved by MQR are not actually stored in the Approved Model Library.

32. On page 5 of the MQR Report titled "Business Approval of Assumptions and Factual Accuracy", on May 10, 2011, Duka, as the Model Owner, provided her signoff of the MQR Report as required by Section 4.9, and she stated "[t]he report depicts an accurate reflection of both the model and our processes around deriving the model inputs."

Determinations/Recommendations

- 33. March 6, 2012, I met with Vignola and discussed the Comfort Letter, the MQR Memorandum, and the meetings described above in Section II, above. Vignola and I determined that:
 - i. as of January 2011, Duka was the Model Owner for the CMBS Framework Model presented to the MQR Group in 2010,
 - ii. the MQR Group believed calculations in the Model were set and any changes to the calculations in the Model would be changes to the Model that were not approved by the MQR Group,
 - iii. the Model Owners (i.e., initially Thompson and then Duka) did not advise the MQR Group that the analytical team viewed the Model as a template and they could override calculations in the Model when analytically appropriate,
 - iv. there was no evidence that the Model Owners' failure to communicate with the MQR Group was intentional,
 - v. it was Duka's responsibility as the Model Owner to be sure that the MQR Report reflected accurately how the analytical team for initial issuances intended to input information into the Model, i.e., in some cases the analytical team intended to override calculations in the Model and manually input numbers into the Model,
 - vi. Duka's statement in her signoff that "[t] report depicts an accurate reflection of...our processes around deriving the model inputs" was inaccurate and, therefore, violated Section 4.9 of the Quality Review Guidelines as the MQR Report did not reflect the fact that the new issuance analytical team intended to override certain calculations in the Model, and
 - vii. because Duka had resigned from S&P and her last day of employment was March 5, 2012, no remedial action was recommended for Duka.

III.MODEL USE GUIDELINES--CHANGES TO CMBS FRAMEWOEK MODEL

Facts

34. The rating committee for the preliminary ratings assigned by S&P for the GS Transaction occurred on July 11, 2011, and the RAMP, dated July 11, 2011, for the rating committee indicated that Approved Framework Model was used for the credit analysis. Similarly, a RAMP ("Final Rating RAMP"), dated July 25, 2011, relating to a rating committee held to determine final ratings to be assigned by S&P for the GS Transaction also indicated that

j,

Approved Framework Model was used for the credit analysis.¹⁶ On December 20, 2011, at the recommendation of the Quality Group, however, the Final Rating RAMP was amended to indicate that the Approved Framework Model was not used for the GS Transaction, rather the CMBS Framework Model, which was not approved by MQR, was used as an Alternative Procedure for the GS Transaction.

Applicable Guidelines/Policy

35. Section 6.1 of the Model Use Guidelines ("Model Use Guidelines"), effective date June 1, 2011, provides that, if an Analyst finds that an approved model is insufficient to meet the requirements of rating a particular transaction, the Analyst may propose changes to the approved model. Section 6.2 of the Model Use Guidelines provides that the analyst and Analytical Manger should document the rationale for the proposed changes.

Determinations/Recommendations

- 36. March 6, 2012, I met with Vignola and discussed the information in Section III, above. Vignola and I determined that:
 - a) the Approved Framework Model was not used for the preliminary ratings assigned for the GS Transaction, rather the CMBS Framework Model was used as an Alternative Procedure for the GS Transaction,
 - b) therefore, since a model approved by MQR was not used for the preliminary ratings assigned in the GS Transaction, Section 6.1 of the Model Use Guidelines was not applicable and there was no violation of the Sections 6.1 and 6.2 of the Model Use Guidelines.

Training

- 37. On March 19, 2012, Vignola and I recommended that the Compliance Department training team, together with Goldberg and appropriate business representatives, conduct global training for analysts, Analytical Mangers, Business Leaders, and Practice Leaders in the use of models, Model Quality Review Policy and related Guidelines, and Model Use Policy and related Guidelines.
- 38. During a conference call May 22, 2012, with Juan De Mollein ("De Mollein")¹⁷, a Managing Director and Lead Analytical Manager, Laurence Loprete ("Loprete"), Senior Director Global Education and Training, and Heather Benecke, a Compliance Officer, and me, we discussed training for the use of models. De Mollein explained that the Structured Finance Models Committee ("SF Models Committee") was reviewing from an analytical perspective how models should be defined for purposes of the model policies and related guidelines and how models should be utilized in the rating process for transactions. Additionally, De Mollein explained that the SF Models Committee would likely be recommending extensive revisions to the five existing model policies and guidelines. De Mollein thought that if the

¹⁶ The final ratings determined by the rating committee were not neither assigned to any securities by S&P nor published by S&P.

¹⁷ De Mollein is the Chairperson of the Structured Finance Models Committee and the Committee was established at the request of Paul Coughlin, Executive Managing Director Global Analytics.

Compliance Department conducted training for models at this time, in approximately six to eight months, after the SF Models Committee had completed its review, the Compliance Department would need to conduct further training on the use of models and related revised model policies and guidelines. Given De Mollein's indication that there would likely be analytical changes to the use of model in the rating process and extensive changes to the five model policies and guidelines, Loprete thought that it would be inefficient to conduct training on models at this time and that the Compliance Department, together with Goldberg and appropriate business representatives, should conduct training on models after the SF Models Committee had completed its review of models and the model policies and related guidelines had been revised and approved by the Policy Governance Group.

1

39. During a meeting later in the day on May 22, 2012, with David Leibowitz, S&P Chief Compliance Officer, Loprete and me, Loprete stated that, prior to the SF Models Committee completing its review of models, model polices and guidelines, he would send an e-mail to the applicable staff highlighting key points relating to the use of models.

300

EXHIBIT A

RECOMMENDATIONS FROM TPER FOR REVIEW BY COMPLIANCE DEPARTMENT

•

- 60. Given that the constants used in the analysis and the resulting DSCRs were not included in the GS transaction presale report, Quality recommends that Compliance review the matter in connection with section 1.10 of the Code of Conduct that states in part:
 - (i) "When Standard and Poor's issues a Credit Rating and its associated Credit Rating Rationale, Standard & Poor's will not misrepresent the nature of the Credit Rating or make any statements that could reasonably mislead potential users of the Credit Rating" (See Appendix 6 July 25th meeting Duka statement.).
- 61. Given that changes were made to the Framework Model by the analytical practice subsequent to the Framework Model evaluation by the MQR team, as referenced by the MQR group's comfort letter dated August 11, 2011 (see Appendix 5), Quality recommends that Compliance review how these changes were made in connection with section 6.0 (Model Modifications) of the Model Use Policy.

. . $^{2}\Omega_{h}$

.

EXCERPTED/REDACTED

EXHIBIT QQ

BEFORE THE ENFORCEMENT STAFF OF THE UNITED STATES SECURITIES AND EXCHANGE COMMISSION

MEMORANDUM ON BEHALF OF BARBARA DUKA RELATING TO DISCUSSIONS OF COUNSEL WITH THE ENFORCEMENT STAFF IN THE MATTER OF STANDARD & POOR'S CMBS RATINGS, FILE NO. D-03302-A

Date: October 23, 2014

PETRILLO KLEIN & BOXER LLP

655 Third Avenue, 22nd Floor New York, New York 10017 Telephone: (212) 370-0330

Attorneys for Barbara Duka

3

CONFIDENTIAL – FOIA TREATMENT REQUESTED [Corrected Copy]

.

BEFORE THE ENFORCEMENT STAFF OF THE UNITED STATES SECURITIES AND EXCHANGE COMMISSION

MEMORANDUM ON BEHALF OF BARBARA DUKA RELATING TO DISCUSSIONS OF COUNSEL WITH THE ENFORCEMENT STAFF IN THE MATTER OF STANDARD & POOR'S CMBS RATINGS, FILE NO. D-03302-A (CONT'D.)

October 23, 2014

Discussion
Later, in the Methodology section of these same reports

however, S&P explained that "in determining a loan's DSC, Standard & Poor's will consider both the loan's actual debt constant and a stressed constant based on property type as further detailed in our conduit/fusion criteria." Again, this disclosure is not false, but the

CONFIDENTIAL – FOIA TREATMENT REQUESTED [Corrected Copy]