



2022 Annual Report

SERVING PROPERTIES, PEOPLE, AND THE PLANET

A modern apartment interior featuring large windows on the left side, providing a view of the exterior. The room has a wooden floor and a white ceiling with recessed lighting. In the foreground, there are several dark-colored chairs with light-colored seats. To the right, there is a white table and a black chair. A large potted plant is visible in the background. The overall atmosphere is bright and airy.

V.

Veris Residential, Inc. is a forward-thinking, environmentally- and socially-conscious real estate investment trust (REIT) that primarily owns, operates, acquires, and develops holistically-inspired, Class A multifamily properties that meet the sustainability-conscious lifestyle needs of today's residents while seeking to positively impact the communities it serves and the planet at large. The company is guided by an experienced management team and Board of Directors and is underpinned by leading corporate governance principles, a best-in-class and sustainable approach to operations, and an inclusive culture based on equality and meritocratic empowerment.

A Letter to Our Stakeholders

To Our Stakeholders,

As I reflect on the one-year anniversary of our rebranding, which Veris Residential celebrated at the end of 2022, I proudly recount the positive initiatives our team has executed over this period, all of which have helped to position our Company for continued success and value creation.

Over the last year, we made meaningful progress in our transformation to a forward-thinking, pure-play multifamily REIT. We continued to simplify our business, grow our multifamily portfolio, strengthen our balance sheet, reduce expenses, and enhance our operational platform, while advancing our mission of aligning our brand with our corporate values and the sustainability-conscious lifestyle preferences of our residents.

Since the beginning of 2021, we have executed over \$2 billion of non-strategic asset sales, including \$800 million of sales in 2022. Despite the ongoing challenges in the transaction market, we built on this momentum in 2023, closing the record-setting sale of Harborside 1, 2, and 3, which released approximately \$360 million of net proceeds, and completed the \$97 million sale of the Port Imperial Hotels, which marked our exit from the hotel segment. These sales provided us with substantial liquidity and optionality at this critical point in our transformation and are a testament to the strength and unwavering commitment of the Veris Residential team.

The proceeds from these sales allowed us to significantly de-risk our balance sheet, repaying nearly \$1 billion of debt in the same period – including \$575 million of recourse corporate bonds that were due to mature in 2023 and 2024. In parallel, we continued to optimize our cost structure, exceeding our target of \$5 million in cash expense savings for the year by a substantial margin and reducing G&A expenses to a multi-decade low.

As we enter the final stage of our transformation, we are focused on concluding our few remaining non-strategic asset sales, further simplifying our business, and working with the Veris Residential

Board of Directors to maximize and unlock the substantial value embedded in the Company for the benefit of our shareholders. We begin 2023 from a position of strength – well-equipped to weather potential economic headwinds – and are excited by the opportunities we see to continue generating value for our shareholders while creating a more sustainable future for all our stakeholders.

OUR PROPERTIES

Operating fundamentals across our multifamily portfolio remained strong during the year. We stabilized our newest ground-up development, Haus25, and completed the acquisition of The James, together adding almost 1,000 units to our portfolio, reflecting approximately 15% growth in residential units for the second consecutive year. As a result, we increased the share of NOI generated by our multifamily portfolio to approximately 98% by year-end 2022, and 99% as of the end of the first quarter of 2023.

Our 5,825-unit Same Store portfolio achieved a blended net rental growth rate of 17% in 2022, with our key markets of New Jersey and Boston recording above-average market rental growth compared to the national average last year. Our Jersey City, Class-A multifamily portfolio significantly outperformed the market, increasing rents by over 15%, compared to the average market rental growth rate of 8% during 2022, reflecting the high quality of our properties and the strength of our operational platform.

The impressive rental growth rates achieved reflect the strong demand for our modern (average age 6 years) and exceptionally well-amenitized properties, both of which were underscored by our high customer satisfaction scores in the ORA Rankings by J Turner in 2022. Despite the high inflationary environment, we managed to keep controllable expenses stable during the year while continuing to capture upside in our portfolio. As a result, full year Same Store NOI increased by 20.1% compared to 2021.



OUR PEOPLE

2022 marked a year of continued progress towards fulfilling our stated commitment to create communities with purpose following the 2021 launch of Embrace by Veris Residential, our formal approach to the Company's ESG, diversity, equity and inclusion, and philanthropy initiatives.

This past year, we established our DE&I Council to oversee employee affinity groups, including the Women's Network and Diversity Network, reached our goal of achieving equivalent gender representation at the management level ahead of our target year of 2025, and partnered with Kahilla, an organization dedicated to supporting women's professional development. As a result of these efforts and others, Veris Residential was included in the Bloomberg Gender-Equality Index, a modified market-capitalization weighted index developed to gauge the performance of public companies dedicated to reporting gender-related data.

We are proud to take such actionable commitments to fostering equitable spaces within the communities we serve, which we believe starts with supporting our employees, all of whom are paramount to the success of our business. We are pleased that our employees agree, recognizing the proactive steps we have taken to create a culture rooted in equality and meritocracy, as evidenced by Veris Residential receiving the 'Great Place to Work®' certification for 2022.

OUR PLANET

During the past year, we continued to make strides in mitigating our carbon footprint and becoming a more responsible and sustainable owner, operator, and developer of multifamily properties. We installed new technologies across our portfolio to support sustainable living including a number of electric vehicle charging stations, received Green Certification (LEED® or equivalent) for over 56% of our wholly-owned multifamily portfolio, and procured 100% of the portfolio's electricity under the company's control from renewable sources.

Due to our ongoing efforts, Veris Residential received a QualityScore rating of "1" for Environmental, Social, and Governance disclosures from Institutional Shareholder Services (ISS) as of December 2022, up from "9," "8," and "2," respectively in October 2020. Additionally, we earned a 5-star rating for

performance in the 2022 Global Real Estate Sustainability Benchmark (GRESB) – the highest rating for distinguished Environmental, Social and Governance leadership and performance – as well as a GRESB Public Disclosure rating of "A" and score of 97, ranking first among our Company's comparison group in the United States.

In the summer of 2022, we launched The Veris Innovation Lab, comprised of a cross section of employees across departments, to explore new and innovative solutions to reduce our carbon footprint, generate operating efficiencies, and create new revenue streams across our organization. Building upon that launch, earlier this year we joined the Massachusetts Institute of Technology's Center for Real Estate as a strategic partner, whereby the Lab will collaborate with MIT/CRE to study real-world challenges in multifamily real estate with the goal of devising novel solutions that can be adopted by multifamily owners, operators, and developers.

OUR TRANSFORMATION

This past year was another transformational period for Veris Residential in which we made substantial progress in our strategic initiatives. I am incredibly grateful to have the opportunity each day to work alongside such a talented team of professionals, without whom none of our achievements would have been possible. As a result of their continued efforts, perseverance, and loyalty, we are now in the final stage of our transformation and maintain a position of competitive strength despite the challenges that persist across the real estate industry and the broader economy.

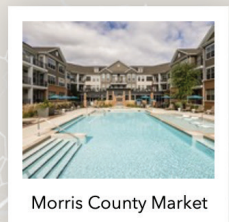
This is an exciting time for Veris Residential. As we continue forward as a multifamily company, we remain highly focused on the creation of value on behalf of all our stakeholders, including our partners, residents, employees, and shareholders.




Mahbod Nia
Chief Executive Officer




Rivertrace at Port Imperial, West New York, NJ



Morris County Market




Jersey City Market




New York Market



Massachusetts Market



Short Hills Market



Port Imperial Market

Our Multifamily Assets

NEW YORK

- Quarry Place

MASSACHUSETTS

- 145 Front at City Square
- Portside I/II at East Pier
- The Emery

WASHINGTON, D.C.

- Station House

MORRIS COUNTY, NJ

- Signature Place
- The Metropolitan at 40 Park
- The Metropolitan Lofts

BERGEN COUNTY, NJ

- The James

HARRISON, NJ

- RiverPark at Harrison

SHORT HILLS, NJ

- The Upton

JERSEY CITY, NJ

- Soho Lofts
- Urby
- BLVD Collection
- Haus25
- Liberty Towers

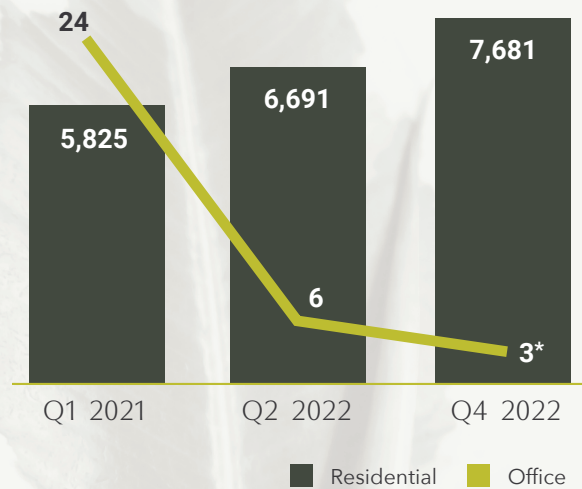
PORT IMPERIAL, NJ

- RiverTrace
- The Capstone
- RiverHouse 9
- RiverHouse 11



2022 Highlights

GROWTH IN MULTIFAMILY, OFFICE EXPOSURE DRASTICALLY REDUCED



* Pro forma for the sale of Harborside 1,2,3.

24

Residential Buildings

7,681

Residential Units

6 Years

Average Age of Property

3,482

Average Revenue per Home

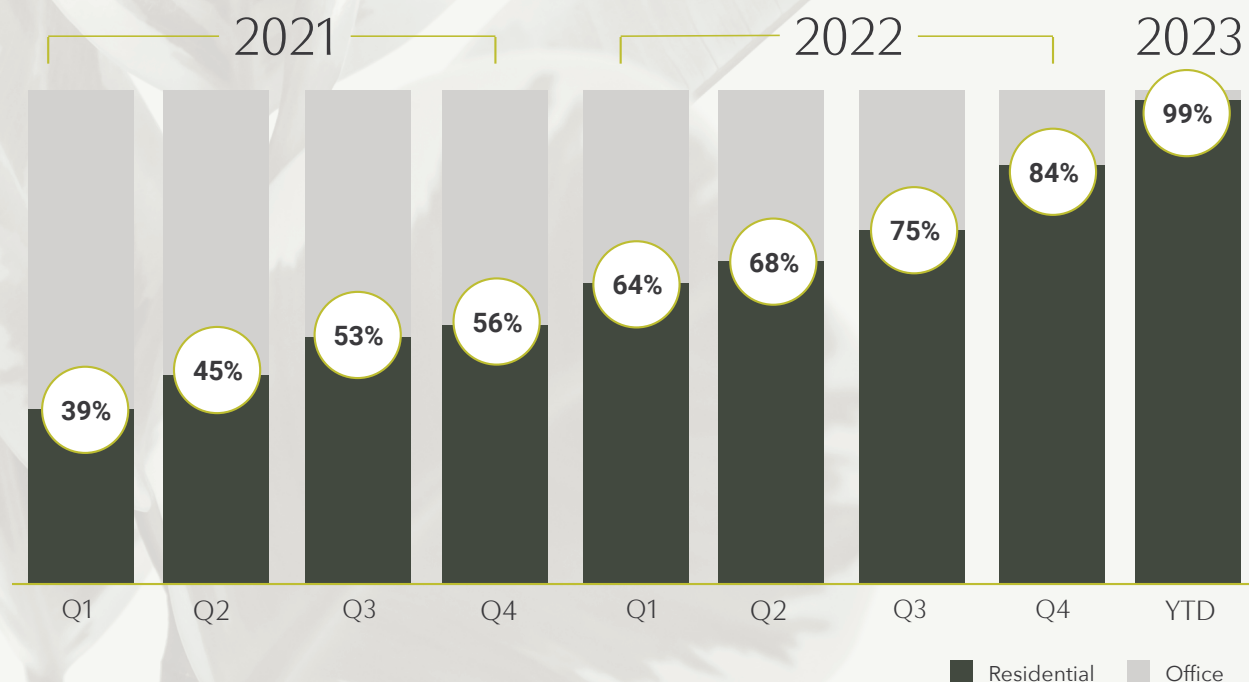
3

Office Buildings*

20.1%

Full Year 2022 Same Store
YOY NOI Growth

INCREASING SHARE OF NOI FROM MULTIFAMILY





Veris Farm, BLVD Collection, Jersey City, NJ

Committed to ESG

ENVIRONMENTAL



Climate Community Leader

Galvanizes all of the energy users in the building to reduce carbon and take real action to combat climate change



Green Certified

43% of wholly owned multifamily units Green Certified (LEED® or equivalent)



Renewable Electricity

100% renewable electricity procured for multifamily common areas and corporate offices under our operational control



SCIENCE
BASED
TARGETS

Science Based Targets

Target of reducing Scope 1 & 2 emissions by 50% by 2030 compared to 2019, validated by Science Based Targets



EV100

First U.S. real estate company to become EV100 member

SOCIAL & GOVERNANCE



Great Place To Work® Certified

We engaged an independent party to conduct our annual survey resulting in this certification



WELL Health-Safety

100% wholly owned multifamily properties certified



CEO Action for Diversity & Inclusion

Our CEO, Mahbod Nia, joined the largest CEO-driven business commitment to DE&I

Leading ISS Quality Score

We have a QualityScore rating of 1 for both Environmental and Social disclosures and 1 for Governance (with 10 representing the highest risk)

GRESB Score: 5 Star

We've earned a 5 Star rating for ESG Leadership and Performance in 2022, the highest score offered

Glass Lewis

The Glass Lewis Proxy Paper places Veris Residential above the 90th percentile in the Finance sector



Capstone at Port Imperial, West New York, NJ

veris
RESIDENTIAL™

10k

2022 Board of Directors



Tammy K. Jones
Board Chair




**Mahbod
Nia**



**Alan R.
Batkin**



**Frederic
Cumenal**



**A. Akiva
Katz**



**Nori Gerardo
Lietz**



**Victor B.
MacFarlane**



**Howard S.
Stern**



**Ron
Dickerman**
*Director Elect
2023*



**Stephanie
Williams**
*Director Elect
2023*

Executive Team



**Mahbod
Nia**
*Chief Executive
Officer*



**Taryn
Fielder**
*General Counsel
& Secretary*



**Amanda
Lombard**
*Chief Financial
Officer*



**Anna
Malhari**
*Chief Operating
Officer*



**Jeff
Turkanis**
*Chief Investment
Officer*

Senior Leadership

Karen Cusmano
SVP, Sustainability & ESG

Nicole Jones
SVP, Marketing & Comms.

Lori J. Milo
SVP, Human Resources

Jay Minchilli
SVP, Operations & Asset Mgmt.

Cindy Mai
SVP, Chief Accounting Officer

Susan Epstein
SVP, Legal

Brian Primost
SVP, Investments

Eric Roehnelt
SVP, Finance



Corporate Information

HEADQUARTERS

210 Hudson Street, Suite 400
Jersey City, New Jersey 07311
t: 732.590.1010
verisresidential.com

INDEPENDENT REGISTERED PUBLIC ACCOUNTING FIRM

PricewaterhouseCoopers LLP
300 Madison Avenue
New York, New York 10017
t: 646.471.3000
pwc.com/us

COMMON STOCK LISTING

New York Stock Exchange (VRE)

TRANSFER AGENT AND REGISTRAR AND DIVIDEND REINVESTMENT AND STOCK PURCHASE PLAN

Computershare Investor Services
P.O. BOX 505000
Louisville, KY 40233-5000
t: 800.317.4445

Private Couriers/Registered Mail:
Computershare Investor Services
462 South 4th Street, Suite 1600
Louisville, KY 40202

Other Questions & Inquiries:
t: 800.317.4445
tdd: 1.800.952.9245
computershare.com/us/investor-inquiries

ANNUAL MEETING OF STOCKHOLDERS

Stockholders are invited to attend the Annual Meeting of Stockholders to be held virtually at noon on Thursday, June 14, 2023 at 10 a.m.

INVESTOR RELATIONS CONTACT

Anna Malhari
Chief Operating Officer
t: 732.590.1016
investorrelations@verisresidential.com



veris
RESIDENTIAL™

[VERISRESIDENTIAL.COM](https://www.verisresidential.com)

**UNITED STATES
SECURITIES AND EXCHANGE COMMISSION**
WASHINGTON, D.C. 20549

FORM 10-K

☒ **ANNUAL REPORT PURSUANT TO SECTION 13 OR 15(d) OF THE SECURITIES EXCHANGE ACT OF 1934**

For the fiscal year ended December 31, 2022

☐ **TRANSITION REPORT PURSUANT TO SECTION 13 OR 15(d) OF THE SECURITIES EXCHANGE ACT OF 1934**

Commission File Number: 1-13274 Veris Residential, Inc.
Commission File Number: 333-57103: Veris Residential, L.P.

**VERIS RESIDENTIAL, INC.
VERIS RESIDENTIAL, L.P.**

(Exact Name of Registrant as specified in its charter)

Maryland (Veris Residential, Inc.)

Delaware (Veris Residential, L.P.)

(State or other jurisdiction of incorporation or organization)

Harborside 3, 210 Hudson St., Ste. 400, Jersey City, New Jersey

(Address of principal executive offices)

22-3305147 (Veris Residential, Inc.)

22-3315804 (Veris Residential, L.P.)

(IRS Employer Identification No.)

07311

(Zip code)

(732) 590-1010

(Registrant's telephone number, including area code)
Securities registered pursuant to Section 12(b) of the Act:

(Title of Each Class)	Trading Symbol(s)	(Name of Each Exchange on Which Registered)
Veris Residential, Inc. Common Stock, \$0.01 par value	VRE	New York Stock Exchange
Veris Residential, L.P. None	N/A	None

Securities registered pursuant to Section 12(g) of the Act:

None

Indicate by check mark if the registrant is a well-known seasoned issuer, as defined in Rule 405 of the Securities Act.

Veris Residential, Inc.

Yes ☒ No ☐

Veris Residential, L.P.

Yes ☒ No ☐

Indicate by check mark if the registrant is not required to file reports pursuant to Section 13 or Section 15(d) of the Exchange Act.

Veris Residential, Inc.

Yes ☐ No ☒

Veris Residential, L.P.

Yes ☐ No ☒

Indicate by check mark whether the registrant (1) has filed all reports required to be filed by Section 13 or 15(d) of the Securities Exchange Act of 1934 during the preceding 12 months (or for such shorter period that the registrant was required to file such reports), and (2) has been subject to such filing requirements for the past 90 days.

Veris Residential, Inc.

Yes ☒ No ☐

Veris Residential, L.P.

Yes ☒ No ☐

Indicate by check mark whether the registrant has submitted electronically every Interactive Data File required to be submitted pursuant to Rule 405 of Regulation S-T (§232.405 of this chapter) during the preceding 12 months (or for such shorter period that the registrant was required to submit such files).

Veris Residential, Inc.

Yes ☒ No ☐

Veris Residential, L.P.

Yes ☒ No ☐

Indicate by check mark whether the registrant is a large accelerated filer, an accelerated filer, a non-accelerated filer, or a smaller reporting company. See the definitions of "large accelerated filer," "accelerated filer" and "smaller reporting company" in Rule 12b-2 of the Exchange Act.

Veris Residential, Inc.:

Large accelerated filer ☒ Accelerated filer ☐ Non-accelerated filer ☐ Smaller reporting company ☐ Emerging growth company ☐

Veris Residential, L.P.:

Large accelerated filer ☒ Accelerated filer ☐ Non-accelerated filer ☐ Smaller reporting company ☐ Emerging growth company ☐

If an emerging growth company, indicate by check mark if the registrant has elected not to use the extended transition period for complying with any new or revised financial accounting standards provided pursuant to Section 13(a) of the Exchange Act.

Indicate by check mark whether the registrant has filed a report on and attestation to its management's assessment of the effectiveness of its internal control over financial reporting under Section 404(b) of the Sarbanes-Oxley Act (15 USC. 7262(b)) by the registered public accounting firm that prepared or issued its audit report. YES ☒ NO ☐

If securities are registered pursuant to Section 12(b) of the Act, indicate by check mark whether the financial statements of the registrant included in the filing reflect the correction of an error to previously issued financial statements.

Veris Residential, Inc.

☐

Veris Residential, L.P.

☐

Indicate by check mark whether any of those error corrections are restatements that required a recovery analysis of incentive-based compensation received by any of the registrant's executive officers during the relevant recovery period pursuant to §240.10D-1(b).

Veris Residential, Inc.

☐

Veris Residential, L.P.

☐

Indicate by check mark whether the registrant is a shell company (as defined in Rule 12b-2 of the Exchange Act.)

Veris Residential, Inc.

YES ☐ NO ☒

Veris Residential, L.P.

YES ☐ NO ☒

As of June 30, 2022, the aggregate market value of the voting stock held by non-affiliates of Veris Residential, Inc. was \$ 1,148,886,979. The aggregate market value was computed with reference to the closing price on the New York Stock Exchange on such date. This calculation does not reflect a determination that persons are affiliates for any other purpose. The registrant has no non-voting common stock. As of February 15, 2023, 91,164,664 shares of common stock, \$0.01 par value, of Veris Residential, Inc. ("Common Stock") were outstanding.

Veris Residential, L.P. does not have any class of common equity that is registered pursuant to Section 12 of the Exchange Act.

LOCATION OF EXHIBIT INDEX: The index of exhibits is contained herein on page number 119.

DOCUMENTS INCORPORATED BY REFERENCE: Portions of the Veris Residential, Inc.'s definitive proxy statement for fiscal year ended December 31, 2022 to be issued in conjunction with the registrant's annual meeting of shareholders expected to be held on June 14, 2023 are incorporated by reference in Part III of this Form 10-K. The definitive proxy statement will be filed by the registrant with the SEC not later than 120 days from the end of the registrant's fiscal year ended December 31, 2022.

EXPLANATORY NOTE

This report combines the annual reports on Form 10-K for the year ended December 31, 2022 of Veris Residential, Inc. and Veris Residential, L.P. Unless stated otherwise or the context otherwise requires, references to the “Operating Partnership” mean Veris Residential, L.P., a Delaware limited partnership, and references to the “General Partner” mean Veris Residential, Inc., a Maryland corporation and real estate investment trust (“REIT”), and its subsidiaries, including the Operating Partnership. References to the “Company,” “we,” “us” and “our” mean collectively the General Partner, the Operating Partnership and those entities/subsidiaries consolidated by the General Partner.

The Operating Partnership conducts the business of providing management, leasing, acquisition, development and tenant-related services for its General Partner. The Operating Partnership, through its operating divisions and subsidiaries, including the Veris property-owning partnerships and limited liability companies is the entity through which all of the General Partner’s operations are conducted. The General Partner is the sole general partner of the Operating Partnership and has exclusive control of the Operating Partnership’s day-to-day management.

As of December 31, 2022, the General Partner owned an approximate 90.7 percent common unit interest in the Operating Partnership. The remaining approximate 9.3 percent common unit interest is owned by limited partners. The limited partners of the Operating Partnership are (1) persons who contributed their interests in properties to the Operating Partnership in exchange for common units (each, a “Common Unit”) or preferred units of limited partnership interest in the Operating Partnership or (2) recipients of long term incentive plan units of the Operating Partnership pursuant to the General Partner’s executive compensation plans.

A Common Unit of the Operating Partnership and a share of common stock of the General Partner (the “Common Stock”) have substantially the same economic characteristics in as much as they effectively share equally in the net income or loss of the Company. The General Partner owns a number of common units of the Operating Partnership equal to the number of issued and outstanding shares of the General Partner’s common stock. Common unitholders (other than the General Partner) have the right to redeem their Common Units, subject to certain restrictions under the Second Amended and Restated Agreement of Limited Partnership of the Operating Partnership, as amended (the “Partnership Agreement”) and agreed upon at the time of issuance of the units that may restrict such right for a period of time, generally one year from issuance. The redemption is required to be satisfied in shares of Common Stock of the General Partner, cash, or a combination thereof, calculated as follows: one share of the General Partner’s Common Stock, or cash equal to the fair market value of a share of the General Partner’s Common Stock at the time of redemption, for each Common Unit. The General Partner, in its sole discretion, determines the form of redemption of Common Units (i.e., whether a common unitholder receives Common Stock of the General Partner, cash, or any combination thereof). If the General Partner elects to satisfy the redemption with shares of Common Stock of the General Partner as opposed to cash, the General Partner is obligated to issue shares of its Common Stock to the redeeming unitholder. Regardless of the rights described above, the common unitholders may not put their units for cash to the Company or the General Partner under any circumstances. With each such redemption, the General Partner’s percentage ownership in the Operating Partnership will increase. In addition, whenever the General Partner issues shares of its Common Stock other than to acquire Common Units, the General Partner must contribute any net proceeds it receives to the Operating Partnership and the Operating Partnership must issue to the General Partner an equivalent number of Common Units. This structure is commonly referred to as an umbrella partnership REIT, or UPREIT.

The Company believes that combining the annual reports on Form 10-K of the General Partner and the Operating Partnership into this single report provides the following benefits:

- enhance investors’ understanding of the General Partner and the Operating Partnership by enabling investors to view the business as a whole in the same manner as management views and operates the business of the Company;
- eliminate duplicative disclosure and provide a more streamlined and readable presentation because a substantial portion of the disclosure applies to both the General Partner and the Operating Partnership; and
- create time and cost efficiencies through the preparation of one combined report instead of two separate reports.

The Company believes it is important to understand the few differences between the General Partner and the Operating Partnership in the context of how they operate as a consolidated company. The financial results of the Operating Partnership are consolidated into the financial statements of the General Partner. The General Partner does not have any significant assets, liabilities or operations, other than its interests in the Operating Partnership, nor does the Operating

Partnership have employees of its own. The Operating Partnership, not the General Partner, generally executes all significant business relationships other than transactions involving the securities of the General Partner. The Operating Partnership holds substantially all of the assets of the General Partner, including ownership interests in joint ventures. The Operating Partnership conducts the operations of the business and is structured as a partnership with no publicly traded equity. Except for the net proceeds from equity offerings by the General Partner, which are contributed to the capital of the Operating Partnership in consideration of common or preferred units in the Operating Partnership, as applicable, the Operating Partnership generates all remaining capital required by the Company's business. These sources include working capital, net cash provided by operating activities, borrowings under the Company's revolving credit facility, the issuance of secured and unsecured debt and equity securities, and proceeds received from the disposition of properties and joint ventures.

Shareholders' equity, partners' capital and noncontrolling interests are the main areas of difference between the consolidated financial statements of the General Partner and the Operating Partnership. The limited partners of the Operating Partnership are accounted for as partners' capital in the Operating Partnership's financial statements as is the General Partner's interest in the Operating Partnership. The noncontrolling interests in the Operating Partnership's financial statements comprise the interests of unaffiliated partners in various consolidated partnerships and development joint venture partners. The noncontrolling interests in the General Partner's financial statements are the same noncontrolling interests at the Operating Partnership's level and include limited partners of the Operating Partnership. The differences between shareholders' equity and partners' capital result from differences in the equity issued at the General Partner and Operating Partnership levels.

To help investors better understand the key differences between the General Partner and the Operating Partnership, certain information for the General Partner and the Operating Partnership in this report has been separated, as set forth below:

- Item 7. Management's Discussion and Analysis of Financial Condition and Results of Operations includes information specific to each entity, where applicable;
- Item 8. Financial Statements and Supplementary Data which includes the following specific disclosures for Veris Residential, Inc. and Veris Residential, L.P.:
 - Note 2. Significant Accounting Policies, where applicable;
 - Note 14. Redeemable Noncontrolling Interests;
 - Note 15. Veris Residential, Inc.'s Stockholders' Equity and Veris Residential, L.P.'s Partners' Capital;
 - Note 16. Noncontrolling Interests in Subsidiaries; and
 - Note 17. Segment Reporting, where applicable.

This report also includes separate Part II, Item 9A. Controls and Procedures sections and separate Exhibits 31 and 32 certifications for each of the General Partner and the Operating Partnership in order to establish that the requisite certifications have been made and that the General Partner and Operating Partnership are compliant with Rule 13a-15 or Rule 15d-15 of the Securities Exchange Act of 1934 and 18 U.S.C. §1350.

FORM 10-K

Table of Contents

PART I		Page No.
Item 1	Business	5
Item 1A	Risk Factors	10
Item 1B	Unresolved Staff Comments	23
Item 2	Properties	24
Item 3	Legal Proceedings	29
Item 4	Mine Safety Disclosures	29
PART II		
Item 5	Market for Registrant’s Common Equity, Related Stockholder Matters and Issuer Purchases of Equity Securities	29
Item 6	Reserved	30
Item 7	Management’s Discussion and Analysis of Financial Condition and Results of Operations	30
Item 7A	Quantitative and Qualitative Disclosures About Market Risk	49
Item 8	Financial Statements and Supplementary Data	49
Item 9	Changes in and Disagreements with Accountants on Accounting and Financial Disclosure	49
Item 9A	Controls and Procedures	50
Item 9B	Other Information	51
Item 9C	Disclosure Regarding Foreign Jurisdictions that Prevent Inspections	51
PART III		
Item 10	Directors, Executive Officers and Corporate Governance	52
Item 11	Executive Compensation	52
Item 12	Security Ownership of Certain Beneficial Owners and Management and Related Stockholder Matters	52
Item 13	Certain Relationships and Related Transactions, and Director Independence	52
Item 14	Principal Accounting Fees and Services	52
PART IV		
Item 15	Exhibits and Financial Statement Schedules	53
Item 16	Form 10-K Summary	53
EXHIBIT INDEX		118
SIGNATURES		123

[This page intentionally left blank]

PART I

ITEM 1. BUSINESS

GENERAL

Veris Residential, Inc., a Maryland corporation, together with its subsidiaries (collectively the “General Partner”), is a fully-integrated, self-administered and self-managed real estate investment trust (“REIT”).

The Company develops, owns and operates predominantly multifamily rental properties located primarily in the Northeast, as well as a portfolio of Class A office properties. The Company is in the process of transitioning to a pure-play multifamily REIT and is focused on conducting business in a socially, ethically, and environmentally responsible manner, while seeking to maximize value for all stakeholders. Veris Residential, Inc. was incorporated on May 24, 1994.

The General Partner controls Veris Residential, L.P., a Delaware limited partnership, together with its subsidiaries (collectively, the “Operating Partnership”), as its sole general partner and owned a 90.7 and 91.0 percent common unit interest in the Operating Partnership as of December 31, 2022 and 2021, respectively.

As of December 31, 2022, the Company owned or had interests in 24 multifamily rental properties as well as non-core assets comprised of five office buildings, four parking/retail properties and two hotels, plus developable land (collectively, the “Properties”). The Properties are comprised of: (a) 27 wholly-owned or Company-controlled properties comprised of 17 multifamily properties and 10 non-core assets and (b) eight properties owned by unconsolidated joint ventures in which the Company has investment interests, including seven multifamily properties and a non-core asset. The Properties are located in three states in the Northeast, plus the District of Columbia. For more information on the Properties, refer to Item 2.

STRATEGIC DIRECTION

In 2021, the Company announced that it intended to transform the Company into a pure-play multifamily REIT located in the Northeast. As part of this strategic initiative, the Company has sought to unlock shareholder value by simplifying its business, strengthening its balance sheet, enhancing its operational platform and aligning the Company with its corporate values and the sustainability-conscious lifestyle preferences of its residents. The Company is executing this transformation by disposing of non-strategic assets, which included its New Jersey suburban and Waterfront office portfolios and its speculative land holdings, and strategically allocating the proceeds from such dispositions into debt repayments, selective multifamily developments and acquisitions.

Portfolio Strategy

The Company seeks to own a portfolio comprised primarily of Class A multifamily properties with resort-like amenities and offerings that reflect our commitment to Environmental, Social and Governance (ESG) ideals. This includes facilities such as clubrooms and lounges, state-of-the-art fitness centers, dog parks and rooftop swimming pools, as well as ESG-driven features like electric vehicle (EV) charging stations and green roofs. The Company believes that premium amenities such as the ones offered at our multifamily properties drive resident satisfaction and generate additional revenues through amenity fees. When coupled with our commitment to providing premium resident services, such as concierges and professionally-curated events, the Company seeks to offer a multifamily experience that will maximize resident satisfaction and optimize rental revenue.

The Company’s multifamily properties have an average age of 6 years, typically requiring less maintenance capital expenditures than a more mature portfolio. The Company believes that this factor provides it with a competitive advantage as it can retain more capital and generate a higher yield as compared to an older portfolio.

Operational Strategy

The Company has a fully integrated real estate platform with operational, investment, development, financial and management services provided in-house. As part of the transformation to a pure-play multifamily REIT, the Company has focused on controlling expenses with an in-depth review of asset and property management, including reassessing vendors and contracts, restructuring teams, and refining procedures and policies. The Company has made significant investments in modernizing and streamlining the platform by reducing duplicative costs between its residential and office platforms, upgrading front office technology, reducing its cyber security vulnerabilities, and enhancing financial reporting automation.

The platform is underpinned by a commitment to technological enhancement and innovations that allow the Company to improve efficiency, optimize net operating income, and augment the resident experience. The adoption of strategic technological tools, such as the MyVeris app, serve to streamline and strengthen residents' interactions with the Properties, allowing them to pay rent, reserve amenities, RSVP to events, and manage maintenance requests at the touch of a button. The Company is also testing financial reporting and analysis tools which it believes will result in cost savings, robust and frequent financial analysis and further automation. The Company believes that this technology-focused approach optimizes net operating income by eliminating costly manual processes that are time consuming and prone to human error.

Investment, Disposition and Development Strategy

The Company may grow its portfolio of Class A multifamily assets through a combination of acquisitions, developments and redevelopments, and seek to enhance the portfolio through programmatic capital dispositions and capital recycling.

The Company believes it has strong relationships and networks to source off-market acquisition opportunities and may seek to add value to newly acquired properties by integrating them into its ESG- and technology-focused platform. The Company has extensive experience acquiring residential and commercial assets nationally as well as in its core focus area of the Northeast, and has the capabilities to generate additional value by acquiring assets through 1031 programs, issuing OP Units, and recycling capital through dispositions of non-strategic assets. When considering acquisitions, the Company may seek opportunities that improve the geographic diversity, asset quality, and product offering of its portfolio.

The Company has demonstrated its ability to effectively and thoughtfully execute multiple non-strategic asset dispositions during challenging market conditions by selling over \$1.6 billion in non-strategic assets to progress its transformation. The Company has sought to redeploy proceeds from sales into acquisitions, redevelopments, debt repayments or operations, as appropriate and where it believes it can create the most long-term value. The Company regularly monitors its assets to assess their long-term value propositions and when appropriate, may look to sell assets in its core portfolio and reinvest into other assets, if it believes that such capital recycling is warranted.

The Company believes it can further enhance shareholder value through accretive multifamily development projects at the appropriate time. The company has developed 11 of its multifamily assets, and has the expertise to manage future investments into Class A multifamily projects to generate additional long term value.

Sustainability Strategy

The Company's goal is to conduct its business, development, and operations of new and existing buildings in a manner that contributes to positive environmental, social and economic outcomes for all its stakeholders. The Company is focused on developing and maintaining high-quality properties, while reducing operational costs and mitigating the potential external impacts of energy, water, waste, greenhouse gas emissions and climate change. The Company's dedicated in-house team initiates and applies sustainable practices throughout all aspects of its business, from investment and development to property operations and resident experience. The Company's existing multifamily portfolio has environmental considerations – particularly focused on energy consumption, water consumption and greenhouse gas emissions – integrated into many existing properties and development projects since the design stage. The Company has also further invested in energy-saving technology, such as those for irrigation, lighting, and HVAC to positively impact resident experience and its assets' value over the long-term. To improve its overall carbon footprint, the Company carefully assesses its buildings' location based on walkability as well as accessibility to public transport, neighborhoods and parks. As a result of these efforts 43% of our multifamily portfolio is green certified (LEED®, Energy Star or equivalent). The Company believes that its focus on sustainability also enhances value for the Company in the short-term, through cost savings and lower capital expenditures.

Equally important is the Company's focus on supporting the health and wellbeing of its employees, residents and tenants, which the Company has enhanced through the inclusion of on-site amenity offerings, including fitness centers and on-demand fitness programs, as well as health and safety considerations across the portfolio and within its corporate offices. The Company's efforts led it to obtain WELL® Health and Safety certification for 14 multifamily properties.

A significant part of the Company's commitment to sustainable development and operations is its commitment to transparent reporting of ESG performance indicators, as it recognizes the importance of this information to investors, lenders, and other stakeholders. The Company publishes an annual ESG Report that is aligned with the Global Reporting Initiative reporting framework, United Nations Sustainable Development Goals and includes the Company's strategy, key performance indicators, annual like-for-like comparisons, and year-over-year achievements. In addition, the Company

continues to work to further align its reporting with the recommendations of the Financial Stability Board's Task Force on Climate-related Financial Disclosures to disclose climate-related financial risks and opportunities.

Climate Resilience

As a long-term owner and active manager of real estate assets in operation and under development, the Company recognizes that climate change is no longer a potential threat but today's reality and is taking measured steps to mitigate its carbon footprint by assessing risks and adapting its business to ensure it is well positioned over the long-term. Event-driven (acute) and longer-term (chronic) physical risks that may result from climate change could have a material adverse effect on the Company's properties, operations, and business. Management's role in assessing and managing these climate-related risks and initiatives is spread across multiple teams throughout the Company. The Company views its proactive assessment of risks related to climate change as an opportunity to protect asset value, and as such, is implementing measures, planning and decision-making processes to protect its investments by improving resilience. In 2022 the Company set a target to reduce its Scope 1 and 2 greenhouse gas emissions by 50% by 2030 and had it validated by the Science Based Target initiative.

HUMAN CAPITAL RESOURCES

As of December 31, 2022, the Company had approximately 215 employees, 19 fewer than it had as of December 31, 2021 (the reduction in the number of employees was primarily due to the ongoing transition to a pure play multifamily REIT). Regarding employee tenure, 29 percent of its employees have been with the Company for at least 10 years.

The Company embraces its responsibility towards the diverse and all-inclusive communities it serves and has taken proactive efforts to enhance this support to have positive impact on residents, employees and others. Such efforts have included: setting a gender equality target at management level by 2025, establishing employee affinity groups and introducing company wide diversity training. The Company has also become a signatory of the CEO Action for Diversity & Inclusion Pledge and the UN Women Empowerment Principles and is included in the Bloomberg GEI index since 2023. Currently, 4 of the 8 members (or 50 percent) of the Company's Board of Directors are female and/or racially diverse.

Workforce diversity as of December 31, 2022 (excluding 3 employees that did not self-identify):

- 55 percent of the Company's employees identified as male, 44 percent as female and below 1 percent as non-binary
- 53 percent of the Company's employees were persons of color or other minority groups, up from 50 percent a year earlier.

Employee Incentives

The Company strives to provide career opportunities in an energized, inclusive, and collaborative environment tailored to retain, attract and reward highly performing employees. The Company provides a comprehensive benefits package intended to meet and exceed the needs of its employees and their families. The Company's competitive offerings help its employees stay healthy, balance their work and personal lives, and meet their financial and retirement goals. For employees earning less than \$50,000 annually, the Company pays 100 percent of the health insurance coverage premiums for its employees and their families, and generally 75 percent of the premiums of health and dental insurance coverage for all employees, as well as 100 percent of the cost of life insurance and short-term and long-term disability insurance.

In addition to flexible working arrangements, the Company offers the following enrichment opportunities and benefits to all eligible employees:

- A 401(k) plan with a history of annual discretionary Company employee match or profit sharing contributions;
- Minimum paid time off of 20 days in addition to public holidays, sick leave and other leaves offered by the company;
- Ability to rollover or donate paid time off;
- A 12-week fully paid parental leave;
- A legal aid program; and
- In house training and tuition reimbursement for education costs.

The Company also promotes the philanthropic efforts of its employees by providing 24 hours of paid time off toward volunteerism, matching employee charitable contributions dollar for dollar (up to \$1,000 per employee per year).

More information regarding the Company's human capital policies, programs and initiatives is available under the "Investors" section of its public website and the Company's ESG Report. Information on or through the Company's website is not considered part of this Annual Report nor any registration statement that incorporates this Annual Report by reference.

COMPETITION

We face competition from other real estate companies to acquire, dispose and develop multifamily properties. As an owner and operator of multifamily properties, we also face competition for prospective residents from other operators whose properties may be perceived to offer a better location or better amenities or whose pricing may be perceived as a better value given the quality, location, terms and amenities that the prospective resident seeks. We also compete against condominiums and single-family homes that are for sale or rent, including those offered through online platforms. Although we often compete against large, sophisticated developers and operators for development opportunities and for prospective residents, real estate developers and operators of any size can provide effective competition for both real estate assets and potential residents.

GOVERNMENT REGULATIONS

In the ordinary course of business, the development, maintenance and management of commercial and multifamily properties is subject to various laws, ordinances, and regulations, including those concerning entitlement, building, health and safety, site and building design, environment, zoning, sales, and similar matters apply to or affect the real estate development industry. Multifamily properties and their owners are subject to various laws, ordinances, and regulations, including those related to real estate broker licensing and regulations relating to recreational facilities such as swimming pools, activity centers, and other common areas. As an owner and operator of multifamily properties, we also may be subject to rent or rent stabilization laws. In addition, various federal, state, and local laws subject real estate owners or operators to liability for management, and the costs of removal or remediation, of certain potentially hazardous materials that may be present. These materials may include lead-based paint, asbestos, polychlorinated biphenyls, and petroleum-based fuels. Such laws often impose liability without regard to fault or whether the owner or operator knew of, or was responsible for, the release or presence of such materials. In connection with the ownership of real estate, we could potentially be liable for environmental liabilities or costs associated with our real estate, whether currently owned, acquired in the future, or owned in the past. The risks related to government regulation, including health, safety and environmental matters, are described in more detail in Item 1A. Risk Factors – Operating Risks.

INDUSTRY SEGMENTS

The Company operates in two industry segments: (i) multifamily real estate and services and (ii) commercial and other real estate. As of December 31, 2022, the Company does not have any foreign revenues and its business is not seasonal. Please see our financial statements attached hereto and incorporated by reference herein for financial information relating to our industry segments.

SIGNIFICANT TENANTS

As of December 31, 2022, no commercial tenant accounted for more than 10 percent of the Company's consolidated revenues.

RECENT DEVELOPMENTS

In 2022, the Company accomplished a number of important milestones in its transformation to a pure play multifamily REIT.

The Company continued to streamline the portfolio by disposing of non-strategic office and hotel assets and selectively culling the land portfolio to right-size the Company's equity allocated to its development pipeline and speculative land bank by:

- Disposing of two office New Jersey Waterfront properties for net proceeds of \$550.8 million, bringing total proceeds realized from the disposition of office properties to \$1.6 billion.
- Disposing of six developable land properties in New Jersey for net sales proceeds of approximately \$151.7 million, bringing total proceeds realized from the disposition of land parcels to \$198.6 million.
- Disposing of its 50% interest in the Hyatt Hotel joint venture, with the hotel selling for gross proceeds of \$117.0 million.

- Entering into a definitive contract to sell the last remaining suburban office asset for \$17.3 million gross proceeds, (subject to due diligence and closing conditions).
- Entering into a definitive contract to sell Harborside 1, 2 and 3 for \$420.0 million gross proceeds (subject to due diligence and closing conditions). Having seven land parcels under definitive contract to sell for gross proceeds of \$108.6 million.

The Company thoughtfully redeployed proceeds from its disposition activities to strengthen its balance sheet, maximize its tax strategy, and enhance its portfolio by:

- Retiring \$400.0 million of mortgage financing from proceeds of dispositions of office assets, bringing the total amount of debt repaid to \$524.5 million.
- Paying down the Company's revolving credit facility by \$148.0 million to zero as of December 31, 2022, bringing the total reduction in consolidated net indebtedness to \$898 million.
- Acquiring one Class A, 240-unit multifamily property located in Park Ridge, New Jersey for \$130.3 million gross proceeds.
- Commencing operations on a Class A, 750-unit property located in Jersey City, New Jersey that as of February 15, 2023 was 95.9% leased and 92.5% occupied.
- Refinancing \$156 million construction loans with \$185 million floating rate mortgage notes, resulting in total release of additional mortgage proceeds of \$29 million at completion of refinancing.
- As of December 31, 2022, 90% of the Company's total debt portfolio (consolidated and unconsolidated) hedged or fixed at a weighted average interest rate of 4.5%. The debt portfolio has a weighted average maturity of 3.9 years.

The Company continued to further enhance its ESG and operational platform by:

- Enhancing the portfolio's composition by ending the year with over 40% of the Company's wholly-owned multifamily portfolio Green Certified (LEED® or equivalent) up from 25% in the end of 2021.
- Setting a target to reduce Scope 1 and 2 emissions by 50% by 2030 validated by the Science Based Targets initiative.
- Earning 5 Star ESG rating from GRESB, the highest rating offered for distinguished ESG leadership and performance.
- Continuing focus on resident satisfaction and experience translating into an 82.75 J Turner ORA Ranking as of year-end 2022, compared to a national average of 62.88.

AVAILABLE INFORMATION

The Company's corporate offices are located at Harborside 3, 210 Hudson Street, Suite 400, Jersey City, New Jersey 07311, and its telephone number is (732) 590-1010. The Company's internet website is www.verisresidential.com. The Company makes available free of charge on or through its website the annual reports on Form 10-K, quarterly reports on Form 10-Q, current reports on Form 8-K and amendments to those reports filed or furnished by the Company pursuant to Section 13(a) of the Securities Exchange Act of 1934, as amended, as soon as reasonably practicable after it electronically files or furnishes such materials to the Securities and Exchange Commission. In addition, the Company's internet website includes other items related to corporate governance matters, including, among other things, the Company's corporate governance principles, charters of various committees of the Board of Directors and code of business conduct and ethics applicable to all employees, officers and directors. The General Partner intends to disclose on the Company's internet website any amendments to or waivers from its code of business conduct and ethics as well as any amendments to its corporate governance principles or the charters of various committees of the Board of Directors. Copies of these documents may be obtained, free of charge, from our internet website. Any shareholder also may obtain copies of these documents, free of charge, by sending a request in writing to: Veris Residential, Inc. Investor Relations Department, Harborside 3, 210 Hudson St., Ste. 400, Jersey City, NJ 07311 or to investorrelations@verisresidential.com.

DISCLOSURE REGARDING FORWARD-LOOKING STATEMENTS

We consider portions of this report, including the documents incorporated by reference, to be forward-looking statements within the meaning of Section 21E of the Securities Exchange Act of 1934, as amended. We intend such forward-looking statements to be covered by the safe harbor provisions for forward-looking statements contained in Section 21E of such act. Such forward-looking statements relate to, without limitation, our future economic performance, plans and objectives for future operations and projections of revenue and other financial items. Forward-looking statements can be identified by the use of words such as "may," "will," "plan," "potential," "projected," "should," "expect," "anticipate," "estimate," "target," "continue," or comparable terminology. Forward-looking statements are inherently subject to certain risks, trends and uncertainties, many of which we cannot predict with accuracy and some of which we might not even anticipate. Although

we believe that the expectations reflected in such forward-looking statements are based upon reasonable assumptions at the time made, we can give no assurance that such expectations will be achieved. Future events and actual results, financial and otherwise, may differ materially from the results discussed in the forward-looking statements. Readers are cautioned not to place undue reliance on these forward-looking statements.

Among the factors about which we have made assumptions are:

- risks and uncertainties affecting the general economic climate and conditions, which in turn may have a negative effect on the fundamentals of our business and the financial condition of our tenants and residents;
- the value of our real estate assets, which may limit our ability to dispose of assets at attractive prices or obtain or maintain debt financing secured by our properties or on an unsecured basis;
- the extent of any tenant bankruptcies or of any early lease terminations;
- our ability to lease or re-lease space at current or anticipated rents;
- changes in the supply of and demand for our properties;
- changes in interest rate levels and volatility in the securities markets;
- our ability to complete construction and development activities on time and within budget, including without limitation obtaining regulatory permits and the availability and cost of materials, labor and equipment;
- our ability to attract, hire and retain qualified personnel;
- forward-looking financial and operational information, including information relating to future development projects, potential acquisitions or dispositions, leasing activities, capitalization rates, and projected revenue and income;
- changes in operating costs;
- our ability to obtain adequate insurance, including coverage for natural disasters and terrorist acts;
- our credit worthiness and the availability of financing on attractive terms or at all, which may adversely impact our ability to pursue acquisition and development opportunities and refinance existing debt and our future interest expense;
- changes in governmental regulation, tax rates and similar matters; and
- other risks associated with the development and acquisition of properties, including risks that the development may not be completed on schedule, that the tenants or residents will not take occupancy or pay rent, or that development or operating costs may be greater than anticipated.

For further information on factors which could impact us and the statements contained herein, see Item 1A: Risk Factors. We assume no obligation to update and supplement forward-looking statements that become untrue because of subsequent events, new information or otherwise.

ITEM 1A. RISK FACTORS

Our results from operations and ability to make distributions on our equity and debt service on our indebtedness may be affected by the risk factors set forth below. All investors should consider the following risk factors before deciding to purchase securities of the Company. The Company refers to itself as “we” or “our” in the following risk factors.

OPERATING RISKS

Adverse economic and geopolitical conditions in general and the Northeastern office markets in particular could have a material adverse effect on our results of operations, financial condition and our ability to pay distributions to you.

Our business may be affected by the continuing volatility in the financial and credit markets, the general global economic conditions and other market or economic challenges experienced by the U.S. economy or the real estate industry as a whole. Our business also may be adversely affected by local economic conditions, as substantially all of our revenues are derived from our properties located in New Jersey, New York and Massachusetts. Because our portfolio currently consists primarily of multifamily and office rental buildings (as compared to a more diversified real estate portfolio) located in the Northeast, if economic conditions persist or deteriorate, then our results of operations, financial condition and ability to service current debt and to pay distributions to our shareholders may be adversely affected by the following, among other potential conditions:

- significant job losses in the financial and professional services industries may occur, which may decrease demand for our office space, causing market rental rates and property values to be negatively impacted;
- our ability to borrow on terms and conditions that we find acceptable, or at all, may be limited, which could reduce our ability to pursue acquisition and development opportunities and refinance existing debt, reduce our

returns from both our existing operations and our acquisition and development activities and increase our future interest expense;

- reduced values of our properties may limit our ability to dispose of assets at attractive prices or to obtain debt financing secured by our properties and may reduce the availability of unsecured loans;
- the value and liquidity of our short-term investments and cash deposits could be reduced as a result of a deterioration of the financial condition of the institutions that hold our cash deposits or the institutions or assets in which we have made short-term investments, the dislocation of the markets for our short-term investments, increased volatility in market rates for such investments or other factors;
- reduced liquidity in debt markets and increased credit risk premiums for certain market participants may impair our ability to access capital; and
- one or more lenders under our line of credit could refuse or be unable to fund their financing commitment to us and we may not be able to replace the financing commitment of any such lenders on favorable terms, or at all.

These conditions, which could have a material adverse effect on our results of operations, financial condition and ability to pay distributions, may continue or worsen in the future.

Our performance is subject to risks associated with the real estate industry.

General: Our business and our ability to make distributions or payments to our investors depend on the ability of our properties to generate funds in excess of operating expenses (including scheduled principal payments on debt and capital expenditures). Events or conditions that are beyond our control may adversely affect our operations and the value of our properties. Such events or conditions could include:

- changes in the general economic climate and conditions;
- changes in local conditions, such as an oversupply of office space, a reduction in demand for office space, or reductions in office market rental rates;
- an oversupply or reduced demand for multifamily apartments caused by a decline in household formation, decline in employment or otherwise;
- decreased attractiveness of our properties to tenants and residents;
- competition from other office and multifamily properties;
- development by competitors of competing multifamily communities;
- unwillingness of tenants to pay rent increases;
- rent control or rent stabilization laws, or other housing laws and regulations that could prevent us from raising multifamily rents to offset increases in operating costs;
- our inability to provide adequate maintenance;
- increased operating costs, including insurance premiums, utilities and real estate taxes, due to inflation and other factors which may not necessarily be offset by increased rents;
- changes in laws and regulations (including tax, environmental, zoning and building codes, landlord/tenant and other housing laws and regulations) and agency or court interpretations of such laws and regulations and the related costs of compliance;
- changes in interest rate levels and the availability of financing;
- the inability of a significant number of tenants or residents to pay rent;
- our inability to rent multifamily or office rental space on favorable terms; and
- civil unrest, earthquakes, acts of terrorism and other natural disasters or acts of God that may result in uninsured losses.

We may suffer adverse consequences if our revenues decline since our operating costs do not necessarily decline in proportion to our revenue We earn a significant portion of our income from renting our properties. Our operating costs, however, do not necessarily fluctuate in relation to changes in our rental revenue. This means that our costs will not necessarily decline even if our revenues do. Our operating costs could also increase while our revenues do not. If our operating costs increase but our rental revenues do not, we may be forced to borrow to cover our costs and we may incur losses. Such losses may adversely affect our ability to make distributions or payments to our investors.

Financially distressed tenants may be unable to pay rent. If a tenant defaults, we may experience delays and incur substantial costs in enforcing our rights as landlord and protecting our investments. If a tenant files for bankruptcy, we cannot evict the tenant solely because of the bankruptcy and a potential court judgment rejecting and terminating such tenant's lease (which would subject all future unpaid rent to a statutory cap) could adversely affect our ability to make distributions or payments to our investors as we may be unable to replace the defaulting tenant with a new tenant at a comparable rental rate without incurring significant expenses or a reduction in rental income.

Renewing leases or re-letting space could be costly: If a tenant does not renew its lease upon expiration or terminates its lease early, we may not be able to re-lease the space on favorable terms or at all. If a tenant does renew its lease or we re-lease the space, the terms of the renewal or new lease, including the cost of required renovations or concessions to the tenant, may be less favorable than the current lease terms, which could adversely affect our ability to make distributions or payments to our investors.

Adverse developments concerning some of our major tenants and industry concentrations could have a negative impact on our revenue: We have tenants concentrated in various industries that may be experiencing adverse effects of current economic conditions. For instance, 7.09 percent of our revenue is derived from tenants in the Securities, Commodity Contracts and Other Financial Services industry. Our business could be adversely affected if any of these industries suffered a downturn and/or these tenants or any other tenants became insolvent, declared bankruptcy or otherwise refused to pay rent in a timely manner or at all.

Our insurance coverage on our properties may be inadequate or our insurance providers may default on their obligations to pay claims: We currently carry comprehensive insurance on all of our properties, including insurance for liability, fire and flood. We cannot guarantee that the limits of our current policies will be sufficient in the event of a catastrophe to our properties. We cannot guarantee that we will be able to renew or duplicate our current insurance coverage in adequate amounts or at reasonable prices. In addition, while our current insurance policies insure us against loss from terrorist acts and toxic mold, in the future, insurance companies may no longer offer coverage against these types of losses, or, if offered, these types of insurance may be prohibitively expensive. If any or all of the foregoing should occur, we may not have insurance coverage against certain types of losses and/or there may be decreases in the limits of insurance available. Should an uninsured loss or a loss in excess of our insured limits occur, we could lose all or a portion of the capital we have invested in a property or properties, as well as the anticipated future revenue from the property or properties. Nevertheless, we might remain obligated for any mortgage debt or other financial obligations related to the property or properties. We cannot guarantee that material losses in excess of insurance proceeds will not occur in the future. If any of our properties were to experience a catastrophic loss, it could seriously disrupt our operations, delay revenue and result in large expenses to repair or rebuild the property. Such events could adversely affect our ability to make distributions or payments to our investors. If one or more of our insurance providers were to fail to pay a claim as a result of insolvency, bankruptcy or otherwise, the nonpayment of such claims could have an adverse effect on our financial condition and results of operations. In addition, if one or more of our insurance providers were to become subject to insolvency, bankruptcy or other proceedings and our insurance policies with the provider were terminated or canceled as a result of those proceedings, we cannot guarantee that we would be able to find alternative coverage in adequate amounts or at reasonable prices. In such case, we could experience a lapse in any or adequate insurance coverage with respect to one or more properties and be exposed to potential losses relating to any claims that may arise during such period of lapsed or inadequate coverage.

Illiquidity of real estate limits our ability to act quickly: Real estate investments are relatively illiquid. Such illiquidity may limit our ability to react quickly in response to changes in economic and other conditions. If we want to sell an investment, we might not be able to dispose of that investment in the time period we desire, and the sales price of that investment might not recoup or exceed the amount of our investment. The prohibition in the Internal Revenue Code of 1986, as amended (the “IRS Code”), and related regulations on a real estate investment trust holding property for sale also may restrict our ability to sell property. The above limitations on our ability to sell our investments could adversely affect our ability to make distributions or payments to our investors.

We may not be able to dispose of non-core office assets within our anticipated timeframe or at favorable prices: The Company has determined to sell over time properties at total estimated sales proceeds of up to \$212 million. While we intend to dispose of these properties opportunistically over time, there can be no assurance that these dispositions will be completed during the period of our strategic initiative. In addition, market conditions will impact our ability to dispose of these properties, and there can be no assurance that we will be successful in disposing of these properties for their estimated sales prices. A failure to dispose of these properties for their estimated market values as planned, or unfavorable tax consequences of the disposition of these properties could have a material adverse effect on our ability to finance our acquisition and development plans and could adversely affect our ability to make distributions or payments to our investors.

New acquisitions, including acquisitions of multifamily rental properties, may fail to perform as expected and will subject us to additional new risks and could adversely affect our ability to make distributions or payments to our investors: We intend to and may acquire new properties, primarily in the multifamily rental sector, assuming that we are able to obtain capital on favorable terms. Such newly acquired properties may not perform as expected and may subject us to unknown liability with respect to liabilities relating to such properties for clean-up of undisclosed environmental contamination or

claims by tenants, residents, vendors or other persons against the former owners of the properties. Inaccurate assumptions regarding future rental or occupancy rates could result in overly optimistic estimates of future revenues. In addition, future operating expenses or the costs necessary to bring an acquired property up to standards established for its intended market position may be underestimated. The search for and process of acquiring such properties will also require a substantial amount of management's time and attention. As our portfolio shifts from primarily commercial office properties to increasingly more multifamily rental properties we will face additional and new risks such as:

- shorter-term leases of one-year on average for multifamily rental communities, which allow residents to leave after the term of the lease without penalty;
- dependency on the convenience and attractiveness of the communities or neighborhoods in which our multifamily rental properties are located and the quality of local schools and other amenities; and
- dependency on the financial condition of Fannie Mae or Freddie Mac which provide a major source of financing to the multifamily rental sector.

The above factors could adversely affect our ability to make distributions or payments to our investors.

Americans with Disabilities Act compliance could be costly: Under the Americans with Disabilities Act of 1990 ("ADA"), all public accommodations and commercial facilities must meet certain federal requirements related to access and use by disabled persons. Compliance with the ADA requirements could involve removal of structural barriers from certain disabled persons' entrances. Other federal, state and local laws may require modifications to or restrict further renovations of our properties with respect to such accesses.

Although we believe that our properties are substantially in compliance with present requirements, noncompliance with the ADA or related laws or regulations could result in the United States government imposing fines or private litigants being awarded damages against us. Such costs may adversely affect our ability to make distributions or payments to our investors.

Environmental problems are possible and may be costly: Various federal, state and local laws and regulations subject property owners or operators to liability for the costs of removal or remediation of certain hazardous or toxic substances located on or in the property. These laws often impose liability without regard to whether the owner or operator was responsible for or even knew of the presence of such substances. The presence of or failure to properly remediate hazardous or toxic substances (such as toxic mold, lead paint and asbestos) may adversely affect our ability to rent, sell or borrow against contaminated property and may impose liability upon us for personal injury to persons exposed to such substances. Various laws and regulations also impose liability on persons who arrange for the disposal or treatment of hazardous or toxic substances at another location for the costs of removal or remediation of such substances at the disposal or treatment facility. These laws often impose liability whether or not the person arranging for such disposal ever owned or operated the disposal facility. Certain other environmental laws and regulations impose liability on owners or operators of property for injuries relating to the release of asbestos-containing or other materials into the air, water or otherwise into the environment. As owners and operators of property and as potential arrangers for hazardous substance disposal, we may be liable under such laws and regulations for removal or remediation costs, governmental penalties, property damage, personal injuries and related expenses. Payment of such costs and expenses could adversely affect our ability to make distributions or payments to our investors.

Our corporate sustainability strategies may not be effective: Our sustainability strategy is focused on building and maintaining healthy, high-performance properties, while mitigating operational costs and the potential external impacts of energy, water, waste, greenhouse gas emissions and climate change. Failure to develop and maintain sustainable buildings relative to our peers could adversely impact our ability to lease space at competitive rates and negatively impact our results of operations and portfolio attractiveness.

We face risks associated with property acquisitions: We have acquired in the past, and our long-term strategy is to continue to pursue the acquisition of rental properties, primarily in the Northeast, particularly multifamily rental properties. We may be competing for investment opportunities with entities that have greater financial resources. Several developers and real estate companies may compete with us in seeking properties for acquisition, land for development and prospective tenants. Such competition may adversely affect our ability to make distributions or payments to our investors by:

- reducing the number of suitable investment opportunities offered to us;
- increasing the bargaining power of property owners;
- interfering with our ability to attract and retain tenants;
- increasing vacancies which lowers market rental rates and limits our ability to negotiate rental rates; and/or
- adversely affecting our ability to minimize expenses of operation.

Our acquisition activities and their success are subject to the following risks:

- adequate financing to complete acquisitions may not be available on favorable terms or at all as a result of the continuing volatility in the financial and credit markets;
- even if we enter into an acquisition agreement for a property, we may be unable to complete that acquisition and risk the loss of certain non-refundable deposits and incurring certain other acquisition-related costs;
- the actual costs of repositioning or redeveloping acquired properties may be greater than our estimates;
- any acquisition agreement will likely contain conditions to closing, including completion of due diligence investigations to our satisfaction or other conditions that are not within our control, which may not be satisfied; and
- we may be unable to quickly and efficiently integrate new acquisitions, particularly acquisitions of portfolios of properties, into our existing operations, and acquired properties may fail to perform as expected; which may adversely affect our results of operations and financial condition.

Development of real estate, including the development of multifamily rental real estate could be costly: As part of our operating strategy, we may acquire land for development or construct on owned land, under certain conditions. Included among the risks of the real estate development business are the following, which may adversely affect our ability to make distributions or payments to our investors:

- financing for development projects may not be available on favorable terms;
- long-term financing may not be available upon completion of construction;
- failure to complete construction and lease-up on schedule or within budget may increase debt service expense and construction and other costs; and
- failure to rent the development at all or at rent levels originally contemplated.

Property ownership through joint ventures could subject us to the contrary business objectives of our co-venturers: We, from time to time, invest in joint ventures or partnerships in which we do not hold a controlling interest in the assets underlying the entities in which we invest, including joint ventures in which (i) we own a direct interest in an entity which controls such assets, or (ii) we own a direct interest in an entity which owns indirect interests, through one or more intermediaries, of such assets. These investments involve risks that do not exist with properties in which we own a controlling interest with respect to the underlying assets, including the possibility that (i) our co-venturers or partners may, at any time, become insolvent or otherwise refuse to make capital contributions when due, (ii) we may be responsible to our co-venturers or partners for indemnifiable losses, (iii) we may become liable with respect to guarantees of payment or performance by the joint ventures, (iv) we may become subject to buy-sell arrangements which could cause us to sell our interests or acquire our co-venturer's or partner's interests in a joint venture, or (v) our co-venturers or partners may, at any time, have business, economic or other objectives that are inconsistent with our objectives. Because we lack a controlling interest, our co-venturers or partners may be in a position to take action contrary to our instructions or requests or contrary to our policies or objectives. While we seek protective rights against such contrary actions, there can be no assurance that we will be successful in procuring any such protective rights, or if procured, that the rights will be sufficient to fully protect us against contrary actions. Our organizational documents do not limit the amount of available funds that we may invest in joint ventures or partnerships. If the objectives of our co-venturers or partners are inconsistent with ours, it may adversely affect our ability to make distributions or payments to our investors.

We may face increased risks and costs associated with volatility in commodity and labor prices or as a result of supply chain or procurement disruptions, which may adversely affect the status of our construction projects.

The price of commodities and skilled labor for our construction projects may increase unpredictably due to external factors, including, but not limited to, performance of third-party suppliers and contractors; overall market supply and demand; government regulation; international trade; and changes in general business, economic, or political conditions. As a result, the costs of raw construction materials and skilled labor required for the completion of our development and redevelopment projects may fluctuate significantly from time to time.

We rely on a number of third-party suppliers and contractors to supply raw materials and skilled labor for our construction projects. While we do not rely on any single supplier or vendor for the majority of our materials and skilled labor, we may experience difficulties obtaining necessary materials from suppliers or vendors whose supply chains might become impacted by economic or political changes, or difficulties obtaining adequate skilled labor from third-party contractors in a tightening labor market. It is uncertain whether we would be able to source the essential commodities, supplies, materials, and skilled labor timely or at all without incurring significant costs or delays, particularly during times of economic uncertainty resulting from events outside of our control, including, but not limited to, effects of COVID-19. We may be

forced to purchase supplies and materials in larger quantities or in advance of when we would typically purchase them. This may cause us to require use of capital sooner than anticipated. Alternatively, we may also be forced to seek new third-party suppliers or contractors, whom we have not worked with in the past, and it is uncertain whether these new suppliers will be able to adequately meet our materials or labor needs. Our dependence on unfamiliar supply chains or relatively small supply partners may adversely affect the cost and timely completion of our construction projects. In addition, we may be unable to compete with entities that may have more favorable relationships with their suppliers and contractors or greater access to the required construction materials and skilled labor.

During 2022, industry prices for certain construction materials, including steel, copper, lumber, plywood, electrical materials, and HVAC materials, experienced significant increases as a result of low inventories; surging demand fueled by the U.S. economy rebounding from the effects of COVID-19; tariffs imposed on imports of foreign steel, including on products from key competitors in the European Union ("EU") and China; and significant changes in the U.S. steel production landscape stemming from the consolidation of certain steel-producing companies. Price surges on construction materials may result in corresponding increases in our development costs.

Short-term multifamily leases expose us to the effects of declining market rents.

Substantially all of our multifamily apartment leases are for a term of one year or less. Because these leases generally permit the residents to leave at the end of the lease term without penalty, our rental revenues are impacted by declines in market rents more quickly than if our leases were for longer terms.

Competition in the multifamily rental and residential housing markets could limit our ability to lease multifamily units or increase or maintain rents.

Our multifamily properties compete with other apartment operators as well as rental housing alternatives, such as condominiums or single-family homes for rent and short term furnished offerings such as those available from extended stay hotels or through on-line listing services. In addition, our residents and prospective residents also consider, as an alternative to renting, the purchase of a new or existing condominium or single-family home. Competitive residential housing could adversely affect our ability to lease apartment homes and to increase or maintain rental rates.

The ongoing coronavirus ("COVID-19") pandemic and measures intended to prevent its spread present material uncertainty and risk and could have a material adverse effect on our business, results of operations, cash flows and financial condition.

The global outbreak of COVID-19 across many countries around the globe, including the United States, has significantly slowed global economic activity and caused significant volatility in financial markets. Although the U.S. Food and Drug Administration has approved therapies and vaccines for distribution, there remain uncertainties as to the overall efficacy of the vaccines, especially as new strains of the coronavirus continue to emerge, and the level of resistance these new strains have to the existing vaccines, if any.

Certain states and cities, including all of the jurisdictions in which our properties are located, have taken and may re-institute measures to prevent or slow the spread of COVID-19, and its variants including by instituting quarantines, vaccination mandates, and testing requirements restrictions on travel, "stay-at-home" rules, restrictions on types of business that may continue to operate and/or restrictions on the types of construction projects that may continue. While vaccine availability and uptake has increased, the longer-term macro-economic effects on global supply chains, inflation, labor shortages and wage increases continue to impact many industries.

The COVID-19 pandemic presents material uncertainty and risk with respect to our financial condition, results of operations, cash flows and performance. The COVID-19 pandemic could negatively impact our business in a number of ways, including:

- a complete or partial closure of, or other operational issues at, one or more of our properties resulting from government or customer action;
- declining household incomes and wealth or the deterioration in the financial condition or liquidity of our tenants, customers or other counterparties, which could result in their inability to pay rents or failure to meet their contractual obligations to us;
- the potential negative impact on our ability to complete planned acquisitions or dispositions of assets on expected terms or timelines, or at all;
- reduced demand for space at our office properties and units at our multifamily residential properties, which could have a negative impact on our prospects for leasing current or additional space and/or renewing leases with existing tenants;

- difficulty accessing debt and equity capital on attractive terms, or at all, which could result in reduced availability and increased cost of capital necessary to fund business operations, finance our development pipeline or address maturing liabilities on a timely basis;
- costs associated with construction delays and cost overruns at our development and redevelopment projects;
- unanticipated costs and operating expenses associated with remote work arrangements, sanitation measures performed at each of our properties, and other measures to protect the welfare of our employees and tenants; and
- the potential negative impact on the health of our employees, particularly if a significant number of them are impacted, which could result in a deterioration in our ability to ensure business continuity during this disruption.

The extent to which the COVID-19 pandemic may adversely affect our business will depend on future developments, including, among others, the severity and duration of the pandemic, the effectiveness of COVID-19 vaccines in curbing the spread of the virus, the nature and duration of other measures taken to contain the pandemic or mitigate its impact, and the direct and indirect economic impact of the pandemic and containment measures on the industries in which we and our customers operate. Moreover, with the potential for continued new strains of COVID-19 to emerge, governments and businesses may re-impose aggressive measures to help slow its spread in the future. Among other things COVID-19 and government and our responses to the virus could (1) adversely affect the ability of our suppliers and vendors to provide products and services to us; (2) make it more difficult for us to serve our tenants, including as a result of delays or suspensions in the issuance of permits or other authorizations needed to conduct our business; (3) cause labor shortages in the available labor force due to quarantine requirements thereby making it more difficult for us to attract, hire and retain qualified personnel; and (4) increase our cost of capital and adversely impact our access to capital. Due to factors beyond our knowledge or control, including the duration and severity of COVID-19, as well as third-party actions taken to contain its spread and mitigate its public health effects, at this time we cannot estimate or predict with certainty the impact of COVID-19 or the measures the government and we take in response thereto on our financial position, results of operations and cash flows.

CAPITAL AND FINANCING RISKS

Our performance is subject to risks associated with repositioning a significant portion of the Company's portfolio from office to multifamily rental properties.

Repositioning the Company's office portfolio may result in impairment charges or less than expected returns on office properties and could adversely affect our ability to make distributions or payments to our investors: There can be no assurance that the Company, as it seeks to reposition a portion of its portfolio from office to the multifamily rental sector, will be able to sell office properties and purchase multifamily rental properties at prices that in the aggregate are profitable for the Company or are efficient uses of its capital or that would not result in a reduction of the Company's cash flow, and such transactions could adversely affect our ability to make distributions or payments to our investors. Because real estate investments are relatively illiquid, it also may be difficult for the Company to promptly sell its office properties that are held or may be designated for sale promptly or on favorable terms, which could have a material adverse effect on the Company's financial condition. In addition, as the Company identifies non-core office properties that may be held for sale or that it intends to hold for a shorter period of time than previously, it may determine that the carrying value of a property is not recoverable over the anticipated holding period of the property. As a result, the Company may incur impairment charges for certain of these properties to reduce their carrying values to the estimated fair market values. Moreover, as the Company seeks to reposition a portion of its portfolio from office to the multifamily rental sector, the Company may be subject to a Federal income tax on gain from sales of properties due to limitations in the IRS Code and related regulations on a real estate investment trust's ability to sell properties. The Company intends to structure its property dispositions in a tax-efficient manner and avoid the prohibition in the IRS Code against a real estate investment trust holding properties for sale. There is no guaranty, however, that such dispositions can be achieved without the imposition of federal income tax on any gain recognized.

Unfavorable changes in market and economic conditions could adversely affect multifamily rental occupancy, rental rates, operating expenses, and the overall market value of our assets, including joint ventures. Local conditions that may adversely affect conditions in multifamily residential markets include the following:

- plant closings, industry slowdowns and other factors that adversely affect the local economy;
- an oversupply of, or a reduced demand for, apartment units;
- a decline in household formation or employment or lack of employment growth;
- the inability or unwillingness of residents to pay rent increases;
- rent control or rent stabilization laws, or other laws regulating housing, that could prevent us from raising rents to offset increases in operating costs; and

- economic conditions that could cause an increase in our operating expenses, such as increases in property taxes, utilities, compensation of on-site associates and routine maintenance.

Changes in applicable laws, or noncompliance with applicable laws, could adversely affect our operations or expose us to liability We must develop, construct and operate our communities in compliance with numerous federal, state and local laws and regulations, some of which may conflict with one another or be subject to limited judicial or regulatory interpretations. These laws and regulations may include zoning laws, building codes, landlord tenant laws and other laws generally applicable to business operations. Noncompliance with applicable laws could expose us to liability. Lower revenue growth or significant unanticipated expenditures may result from our need to comply with changes in (i) laws imposing remediation requirements and the potential liability for environmental conditions existing on properties or the restrictions on discharges or other conditions, (ii) rent control or rent stabilization laws or other residential landlord/tenant laws, or (iii) other governmental rules and regulations or enforcement policies affecting the development, use and operation of our communities, including changes to building codes and fire and life-safety codes.

Failure to succeed in new markets, or with new brands and community formats, or in activities other than the development, ownership and operation of residential rental communities may have adverse consequences: We are actively engaged in development and acquisition activity in new submarkets within our core, Northeast markets where we have owned and operated our historical portfolio of office properties. Our historical experience with properties in our core, Northeast markets in developing, owning and operating properties does not ensure that we will be able to operate successfully in the new multifamily submarkets. We will be exposed to a variety of risks in the multifamily submarkets, including:

- an inability to accurately evaluate local apartment market conditions;
- an inability to obtain land for development or to identify appropriate acquisition opportunities;
- an acquired property may fail to perform as we expected in analyzing our investment;
- our estimate of the costs of repositioning or developing an acquired property may prove inaccurate; and
- lack of familiarity with local governmental and permitting procedures.

Debt financing could adversely affect our economic performance.

Scheduled debt payments and refinancing could adversely affect our financial condition We are subject to the risks normally associated with debt financing. These risks, including the following, may adversely affect our ability to make distributions or payments to our investors:

- our cash flow may be insufficient to meet required payments of principal and interest;
- payments of principal and interest on borrowings may leave us with insufficient cash resources to pay operating expenses;
- we may not be able to refinance indebtedness on our properties at maturity; and
- if refinanced, the terms of refinancing may not be as favorable as the original terms of the related indebtedness.

As of December 31, 2022, we had total outstanding indebtedness of \$1.9 billion, comprised of no outstanding borrowings under our revolving credit facility and approximately \$1.9 billion of mortgages, loans payable and other obligations. We may have to refinance the principal due on our current or future indebtedness at maturity, and we may not be able to do so.

If we are unable to refinance our indebtedness on acceptable terms, or at all, events or conditions that may adversely affect our ability to make distributions or payments to our investors include the following:

- we may need to dispose of one or more of our properties upon disadvantageous terms or adjust our capital expenditures in general or with respect to our strategy of acquiring multifamily residential properties and development opportunities in particular;
- prevailing interest rates or other factors at the time of refinancing could increase interest rates and, therefore, our interest expense;
- we may be subject to an event of default pursuant to covenants for our indebtedness;
- if we mortgage property to secure payment of indebtedness and are unable to meet mortgage payments, the mortgagee could foreclose upon such property or appoint a receiver to receive an assignment of our rents and leases; and
- foreclosures upon mortgaged property could create taxable income without accompanying cash proceeds and, therefore, hinder our ability to meet the real estate investment trust distribution requirements of the IRS Code.

We are obligated to comply with financial covenants in our indebtedness that could restrict our range of operating activities The mortgages on our properties contain customary negative covenants, including limitations on our ability,

without the prior consent of the lender, to further mortgage the property, to enter into new leases outside of stipulated guidelines or to materially modify existing leases. In addition, our revolving credit facility contains customary requirements, including restrictions and other limitations on our ability to incur debt, debt to assets ratios and interest coverage ratios. These covenants limit our flexibility in conducting our operations and create a risk of default on our indebtedness if we cannot continue to satisfy them. Some of our debt instruments are cross-collateralized and contain cross default provisions with other debt instruments. Due to this cross-collateralization, a failure or default with respect to certain debt instruments or properties could have an adverse impact on us or our properties that are subject to the cross-collateralization under the applicable debt instrument. Failure to comply with these covenants could cause a default under the agreements and, in certain circumstances, our lenders may be entitled to accelerate our debt obligations. Defaults under our debt agreements could materially and adversely affect our financial condition and results of operations.

Rising interest rates may adversely affect our cash flow: As of December 31, 2022, we have no outstanding borrowings under our revolving credit facility, approximately \$147.0 million of our unhedged mortgage indebtedness bearing interest at variable rates and approximately \$482.3 million of our hedged mortgage indebtedness bearing interest at variable rates. We may incur additional indebtedness in the future that bears interest at variable rates. Variable rate debt creates higher debt service requirements if market interest rates increase. Higher debt service requirements could adversely affect our ability to make distributions or payments to our investors and/or cause us to default under certain debt covenants.

Our degree of leverage could adversely affect our cash flow: We fund acquisition opportunities and development partially through short-term borrowings (including our revolving credit facility), as well as from proceeds from property sales and undistributed cash. We expect to refinance projects purchased with short-term debt either with long-term indebtedness or equity financing depending upon the economic conditions at the time of refinancing. The Board of Directors has a general policy of limiting the ratio of our indebtedness to total undepreciated assets (total debt as a percentage of total undepreciated assets) to 50 percent or less, although there is no limit in our organizational documents on the amount of indebtedness that we may incur. However, we have entered into certain financial agreements which contain financial and operating covenants that limit our ability under certain circumstances to incur additional secured and unsecured indebtedness. The Board of Directors could alter or eliminate its current policy on borrowing at any time at its discretion. If this policy were changed, we could become more highly leveraged, resulting in an increase in debt service that could adversely affect our cash flow and our ability to make distributions or payments to our investors and/or could cause an increased risk of default on our obligations.

We are dependent on external sources of capital for future growth: To qualify as a real estate investment trust under the IRS Code, the General Partner must distribute to its shareholders each year at least 90 percent of its net taxable income, excluding any net capital gain. Because of this distribution requirement, it is not likely that we will be able to fund all future capital needs, including for acquisitions and developments, from income from operations. Therefore, we will have to rely on third-party sources of capital, which may or may not be available on favorable terms or at all. Our access to third-party sources of capital depends on a number of things, including the market's perception of our growth potential and our current and potential future earnings. Moreover, additional equity offerings, including sales of the General Partner's common stock pursuant to its \$200 million At-The-Market equity offering commenced in December 2021, may result in substantial dilution of our shareholders' interests, and additional debt financing may substantially increase our leverage.

Adverse changes in our credit ratings could adversely affect our business and financial condition: The credit ratings previously assigned to our senior unsecured notes by nationally recognized statistical rating organizations (the "NRSROs") were based on our operating performance, liquidity and leverage ratios, overall financial position and other factors employed by the NRSROs in their rating analyses of us. These ratings and similar ratings of us and any debt or preferred securities we may issue are subject to ongoing evaluation by the NRSROs, and we cannot assure you that any such ratings will not be changed by the NRSROs if, in their judgment, circumstances warrant. Our credit ratings can affect the amount of capital we can access, as well as the terms of any financings we may obtain. There can be no assurance that we will be able to maintain our current credit ratings, and in the event our current credit ratings are downgraded, we would likely incur higher borrowing costs and may encounter difficulty in obtaining additional financing.

The phase-out of LIBOR and transition to SOFR as a benchmark interest rate will have uncertain and possibly adverse effects: In 2018, the Alternative Reference Rate Committee (the "AARC") recommended the Secured Overnight Financing Rate ("SOFR") as the alternative to LIBOR. SOFR is a broad measure of the cost of borrowing cash overnight collateralized by U.S. Treasury securities, published by the Federal Reserve Bank of New York. While we expect LIBOR to be available in substantially its current form until at least the end of June 30, 2023, it is possible that LIBOR will become unavailable prior to that point. Due to the broad use of LIBOR as a reference rate, the impact of this transition on the interest rates charged to the Company could possibly adversely affect our financing costs, including spread pricing on our revolving credit facility and certain other floating rate debt obligations, as well as our operations and cash flows.

Additionally, although SOFR is the AARC's recommended replacement rate, it is also possible that lenders may instead choose alternative replacement rates that may differ from LIBOR in ways similar to SOFR or in ways that would result in higher interest costs for us. It is not yet possible to predict the magnitude of LIBOR's end on our borrowing costs given the remaining uncertainty about which rate(s) will replace LIBOR.

Some of our costs, such as operating and general and administrative expenses, interest expense, and real estate acquisition and construction costs, are subject to inflation.

A portion of our operating expenses is sensitive to inflation. These include expenses for property-related contracted services such as janitorial and engineering services, utilities, repairs and maintenance, and insurance. Property taxes are also impacted by inflationary changes as taxes are regularly reassessed based on changes in the fair value of our properties. We also have ground lease expenses in certain of our properties. Ground lease costs are contractual, but in some cases, lease payments reset every few years based on changes of consumer price indexes.

Our operating expenses, with the exception of ground lease rental expenses, are typically recoverable through our lease arrangements, which allow us to pass through substantially all expenses associated with property taxes, insurance, utilities, repairs and maintenance, and other operating expenses (including increases thereto) to our tenants. During inflationary periods, we may not be able to recover the cost of increases in operating expenses that exceed the fixed amounts for these expenses pursuant to our leases with tenants in our commercial office properties.

Additionally, inflationary pricing may have a negative effect on the real estate acquisitions and construction costs necessary to complete our development and redevelopment projects, including, but not limited to, costs of construction materials, labor, and services from third-party contractors and suppliers. Higher acquisition and construction costs could adversely impact our net investments in real estate and expected yields on our development and redevelopment projects, which may make otherwise lucrative investment opportunities less profitable to us. Our commercial leases have fixed rent increases which may not increase in line with inflation, this causing our net operating income to decrease. As a result, our financial condition, results of operations, and cash flows, as well as our ability to pay dividends, could be adversely affected over time.

MANAGEMENT RISKS

We may not be able to attract, integrate manage and retain personnel to execute our business strategy, and competition for skilled personnel could increase our labor costs.

Our success depends upon our ability to attract, integrate, manage and retain personnel who possess the skills and experience necessary to execute our acquisition, development, management and leasing strategies. We compete with various other companies in attracting and retaining qualified and skilled personnel. Our ability to hire and retain qualified personnel could be impaired by a lack of qualified candidates in the available labor force, the ongoing effects of the COVID-19 pandemic, including vaccination mandates, any diminution of our reputation, decrease in compensation levels relative to our competitors or modifications to our total compensation philosophy or competitor hiring programs. Competitive pressures may require that we enhance our pay and benefits package to compete effectively for such personnel. We may not be able to offset such added costs by increasing the rates we charge our tenants. If we cannot attract, hire and retain qualified personnel, our business, financial condition and results of operations would be negatively impacted. Our future success also depends upon our ability to manage the performance of our personnel. Failure to successfully manage the performance of our personnel could affect our profitability by causing operating inefficiencies that could increase operating expenses and reduce operating income.

We are dependent on our key personnel whose continued service is not guaranteed.

We are dependent upon key personnel for strategic business direction and real estate experience, including our chief executive officer, chief operating officer, chief financial officer, chief investments officer and general counsel. While we believe that we could find replacements for these key personnel, loss of their services could adversely affect our operations. We do not have key man life insurance for our key personnel. In addition, as the Company seeks to reposition a portion of its portfolio from office to the multifamily rental sector, the Company may become increasingly dependent on non-executive personnel with residential development and leasing expertise to effectively execute the Company's long-term strategy.

INVESTMENT RISKS

Certain provisions of Maryland law and the General Partner's charter and bylaws could hinder, delay or prevent changes in control.

Certain provisions of Maryland law and General Partner's charter and bylaws have the effect of discouraging, delaying or preventing transactions that involve an actual or threatened change in control. These provisions include the following:

Removal of Directors: Under the General Partner's charter, subject to the rights of one or more classes or series of preferred stock to elect one or more directors, a director may be removed only for cause and only by the affirmative vote of at least two-thirds of all votes entitled to be cast by our stockholders generally in the election of directors. Neither the Maryland General Corporation Law nor the General Partner's charter define the term "cause." As a result, removal for "cause" is subject to Maryland common law and to judicial interpretation and review in the context of the facts and circumstances of any particular situation.

Number of Directors, Board Vacancies, Terms of Office: The General Partner has, in its bylaws, elected to be subject to certain provisions of Maryland law which vest in the Board of Directors the exclusive right to determine the number of directors and the exclusive right, by the affirmative vote of a majority of the remaining directors, even if the remaining directors do not constitute a quorum, to fill vacancies on the board. These provisions of Maryland law, which are applicable even if other provisions of Maryland law or the charter or bylaws provide to the contrary, also provide that any director elected to fill a vacancy shall hold office for the remainder of the full term of the class of directors in which the vacancy occurred, rather than the next annual meeting of stockholders as would otherwise be the case, and until his or her successor is elected and qualifies. The General Partner has, in its corporate governance principles, adopted a mandatory retirement age of 80 years old for directors.

Stockholder Requested Special Meetings: The General Partner's bylaws provide that its stockholders have the right to call a special meeting only upon the written request of the stockholders entitled to cast not less than a majority of all the votes entitled to be cast by the stockholders at such meeting.

Advance Notice Provisions for Stockholder Nominations and Proposals: The General Partner's bylaws require advance written notice for stockholders to nominate persons for election as directors at, or to bring other business before, any meeting of stockholders. This bylaw provision limits the ability of stockholders to make nominations of persons for election as directors or to introduce other proposals unless we are notified in a timely manner prior to the meeting.

Preferred Stock: Under the General Partner's charter, its Board of Directors has authority to issue preferred stock from time to time in one or more series and to establish the terms, preferences and rights of any such series of preferred stock, all without approval of its stockholders. As a result, its Board of Directors may establish a series of preferred stock that could delay or prevent a transaction or a change in control.

Duties of Directors with Respect to Unsolicited Takeovers: Maryland law provides protection for Maryland corporations against unsolicited takeovers by limiting, among other things, the duties of the directors in unsolicited takeover situations. The duties of directors of Maryland corporations do not require them to (a) accept, recommend or respond to any proposal by a person seeking to acquire control of the corporation, (b) authorize the corporation to redeem any rights under, or modify or render inapplicable, any stockholders rights plan, (c) make a determination under the Maryland Business Combination Act or the Maryland Control Share Acquisition Act, or (d) act or fail to act solely because of the effect the act or failure to act may have on an acquisition or potential acquisition of control of the corporation or the amount or type of consideration that may be offered or paid to the stockholders in an acquisition. Maryland law also contains a statutory presumption that an act of a director of a Maryland corporation satisfies the applicable standards of conduct for directors under Maryland law.

Ownership Limit: In order to preserve the General Partner's status as a real estate investment trust under the IRS Code, its charter generally prohibits any single stockholder, or any group of affiliated stockholders, from beneficially owning more than 9.8 percent of its outstanding capital stock unless its Board of Directors waives or modifies this ownership limit.

Maryland Business Combination Act: The Maryland Business Combination Act provides that unless exempted, a Maryland corporation may not engage in certain business combinations, including mergers, consolidations, share exchanges or, in circumstances specified in the statute, asset transfers, issuances or reclassifications of shares of stock and other specified transactions, with an "interested stockholder" or an affiliate of an interested stockholder, for five years after the most recent date on which the interested stockholder became an interested stockholder, and thereafter unless specified criteria are met. An interested stockholder is generally a person owning or controlling, directly or indirectly, 10 percent or more of the

voting power of the outstanding stock of the Maryland corporation. The General Partner's board of directors has exempted from this statute business combinations between the Company and certain affiliated individuals and entities. However, unless its board adopts other exemptions, the provisions of the Maryland Business Combination Act will be applicable to business combinations with other persons.

Maryland Control Share Acquisition Act Maryland law provides that holders of “control shares” of a corporation acquired in a “control share acquisition” shall have no voting rights with respect to the control shares except to the extent approved by a vote of two-thirds of the votes eligible to cast on the matter under the Maryland Control Share Acquisition Act. “Control shares” means shares of stock that, if aggregated with all other shares of stock previously acquired by the acquirer, would entitle the acquirer to exercise voting power in electing directors within one of the following ranges of the voting power: one-tenth or more but less than one-third, one-third or more but less than a majority or a majority or more of all voting power. A “control share acquisition” means the acquisition of control shares, subject to certain exceptions.

If voting rights of control shares acquired in a control share acquisition are not approved at a stockholder's meeting, then subject to certain conditions and limitations, the issuer may redeem any or all of the control shares for fair value. If voting rights of such control shares are approved at a stockholder's meeting and the acquirer becomes entitled to vote a majority of the shares of stock entitled to vote, all other stockholders may exercise appraisal rights. In 2018, the General Partner's bylaws were amended to exempt any acquisition of the General Partner's shares from the Maryland Control Share Acquisition Act. If the General Partner's bylaws are amended to repeal or limit the exemption from the Maryland Control Share Acquisition Act, it may make it more difficult for a third party to obtain control of us and increase the difficulty of consummating a change in control.

Changes in market conditions could adversely affect the market price of the General Partner's common stock.

As with other publicly traded equity securities, the value of the General Partner's common stock depends on various market conditions, which may change from time to time. The market price of the General Partner's common stock could change in ways that may or may not be related to our business, the General Partner's industry or our operating performance and financial condition. Among the market conditions that may affect the value of the General Partner's common stock are the following:

- the general reputation of REITs and the attractiveness of the General Partner's equity securities in comparison to other equity securities, including securities issued by other real estate-based companies;
- our financial performance; and
- general stock and bond market conditions.

The market value of the General Partner's common stock is based primarily upon the market's perception of our growth potential and our current and potential future earnings and cash dividends. Consequently, the General Partner's common stock may trade at prices that are higher or lower than its net asset value per share of common stock.

REIT STATUS RISKS

The enactment of significant new tax legislation, generally effective for tax years beginning after December 31, 2017, could have a material and adverse effect on us and the market price of our shares.

On December 22, 2017, Pub. L. No. 15-97 (informally known as the Tax Cuts and Jobs Act (the “Act”)) was enacted into law. The Act made major changes to the Code, including a number of provisions of the Code that affect the taxation of REITs and their stockholders. The long-term effect of the significant changes made by the Act remains uncertain, and additional administrative guidance will be required in order to fully evaluate the effect of many provisions. The effect of any technical corrections with respect to the Act could have an adverse effect on us or our stockholders or holders of our debt securities.”

Consequences of the General Partner's failure to qualify as a real estate investment trust could adversely affect our financial condition.

Failure to maintain ownership limits could cause the General Partner to lose its qualification as a real estate investment trust In order for the General Partner to maintain its qualification as a real estate investment trust under the IRS Code, not more than 50 percent in value of its outstanding stock may be actually and/or constructively owned by five or fewer individuals (as defined in the IRS Code to include certain entities). The General Partner has limited the ownership of its outstanding shares of common stock by any single stockholder to 9.8 percent of the outstanding shares of its common stock. Its Board of Directors could waive this restriction if it was satisfied, based upon the advice of tax counsel or

otherwise, that such action would be in the best interests of the General Partner and its stockholders and would not affect its qualification as a real estate investment trust under the IRS Code. Common stock acquired or transferred in breach of the limitation may be redeemed by us for the lesser of the price paid and the average closing price for the 10 trading days immediately preceding redemption or sold at the direction of the General Partner. The General Partner may elect to redeem such shares of common stock for Units, which are nontransferable except in very limited circumstances. Any transfer of shares of common stock which, as a result of such transfer, causes the General Partner to be in violation of any ownership limit, will be deemed void. Although the General Partner currently intends to continue to operate in a manner which will enable it to continue to qualify as a real estate investment trust under the IRS Code, it is possible that future economic, market, legal, tax or other considerations may cause its Board of Directors to revoke the election for the General Partner's to qualify as a real estate investment trust. Under the General Partner's organizational documents, its Board of Directors can make such revocation without the consent of its stockholders.

In addition, the consent of the holders of at least 85 percent of the Operating Partnership's partnership units is required: (i) to merge (or permit the merger of) the Operating Partnership with another unrelated person, pursuant to a transaction in which the Operating Partnership is not the surviving entity; (ii) to dissolve, liquidate or wind up the Operating Partnership; or (iii) to convey or otherwise transfer all or substantially all of the Operating Partnership's assets. As of February 15, 2023, the General Partner owned approximately 90.7 percent of the Operating Partnership's outstanding common partnership units.

Tax liabilities as a consequence of failure to qualify as a real estate investment trust: The General Partner has elected to be treated and has operated so as to qualify as a real estate investment trust for federal income tax purposes since the General Partner's taxable year ended December 31, 1994. Although the General Partner believes it will continue to operate in such manner, it cannot guarantee that it will do so. Qualification as a real estate investment trust involves the satisfaction of various requirements (some on an annual and some on a quarterly basis) established under highly technical and complex tax provisions of the IRS Code. Because few judicial or administrative interpretations of such provisions exist and qualification determinations are fact sensitive, the General Partner cannot assure you that it will qualify as a real estate investment trust for any taxable year.

If the General Partner fails to qualify as a real estate investment trust in any taxable year, it will be subject to the following:

- it will not be allowed a deduction for dividends paid to shareholders;
- it will be subject to federal income tax at regular corporate rates, including any alternative minimum tax, if applicable; and
- unless it is entitled to relief under certain statutory provisions, it will not be permitted to qualify as a real estate investment trust for the four taxable years following the year during which was disqualified.

A loss the General Partner's status as a real estate investment trust could have an adverse effect on us. Failure to qualify as a real estate investment trust also would eliminate the requirement that the General Partner pay dividends to its stockholders. In addition, any such dividends that the General Partner does pay to its stockholders would not constitute qualified REIT dividends and would accordingly not qualify for a deduction of up to 20 percent.

Other tax liabilities: Even if the General Partner qualifies as a real estate investment trust under the IRS Code, its subject to certain federal, state and local taxes on our income and property and, in some circumstances, certain other state and local taxes. From time to time changes in state and local tax laws or regulations are enacted, which may result in an increase in our tax liability. A shortfall in tax revenues for states and municipalities in which we operate may lead to an increase in the frequency and amount of such increase. These actions could adversely affect our financial condition and results of operations. In addition, our taxable REIT subsidiaries will be subject to federal, state and local income tax for income received in connection with certain non-customary services performed for tenants and/or third parties.

Risk of changes in the tax law applicable to real estate investment trusts: Since the Internal Revenue Service, the United States Treasury Department and Congress frequently review federal income tax legislation, we cannot predict whether, when or to what extent new federal tax laws, regulations, interpretations or rulings will be adopted. Any such legislative action may prospectively or retroactively modify our tax treatment and, therefore, may adversely affect taxation of us, and/or our investors.

OTHER RISKS

Security breaches and other disruptions could compromise our information and expose us to liability, which would cause our business and reputation to suffer

In the ordinary course of our business, we collect and store sensitive data, including intellectual property, our proprietary business information and that of our tenants and business partners, including personally identifiable information of our tenants and employees, in our data centers and on our networks and our business is at risk from and may be impacted by cybersecurity attacks. These attacks could include attempts to gain unauthorized access to our data and computer systems. Attacks can be both individual and/or highly organized attempts organized by very sophisticated hacking organizations. We employ a number of measures to prevent, detect and mitigate these threats, which include data encryption, frequent password change events, firewall detection systems, anti-virus software and frequent backups; however, there is no guarantee such efforts will be successful in preventing a cyber-attack, and we consult with outside cybersecurity firms to advise on our cybersecurity measures. We also have implemented internal controls around our treasury function, including enhanced payment authorization procedures, verification requirements for new vendor setup and vendor information changes, and bolstered outgoing payment notification process and account reconciliation procedures. We have policies and procedures in place in order to identify cybersecurity incidents and elevate such incidents to senior management in order to appropriately address and remediate any cyber-attack. Despite our security measures, our information technology and infrastructure may be vulnerable to attacks by hackers or breached due to employee error, malfeasance or other disruptions, and there can be no assurance that our actions, security measures, and controls designed to prevent, detect, or respond to intrusion; to limit access to data; to prevent loss, destruction, alteration, or exfiltration of business information; or to limit the negative impact from such attacks can provide absolute security against a cybersecurity incident. Any such breach could compromise our networks and the information stored there could be accessed, publicly disclosed, lost or stolen. Any such access, disclosure or other loss of information could result in legal claims or proceedings, liability under laws that protect the privacy of personal information, disrupt our operations, increased cybersecurity insurance premiums and damage our reputation, which could adversely affect our business.

We face possible risks associated with the physical effects of climate change.

We cannot predict with certainty whether climate change is occurring and, if so, at what rate. However, the physical effects of climate change could have a material adverse effect on our properties, operations, and business. To the extent climate change causes changes in weather patterns or severity, our markets could experience increase in storm intensity (including floods, tornadoes, hurricanes, or snow and ice storms), rising sea-levels, and changes in precipitation, temperature, air quality, and quality and availability of water. Over time, these conditions could result in physical damage to, or declining demand for, our properties or our inability to operate the buildings efficiently or at all. Climate change may also indirectly affect our business by increasing the cost of (or making unavailable) property insurance on terms we find acceptable, increasing the cost of required resources, including energy, other fuel sources, water, and waste and snow removal services, and increasing the risk and severity of flood and earthquakes at our properties. Should the impact of climate change be severe or occur for lengthy periods of time, our financial condition or results of operations could be adversely impacted. In addition, compliance with new or more stringent laws or regulations or stricter interpretations of existing laws may require material expenditure by us. For example, various federal, state, and local laws and regulations have been implemented or are under consideration to mitigate the effects of climate change caused by greenhouse gas emissions. Among other things, "green" building codes may seek to reduce emissions through the imposition of standards for design, construction materials, water and energy usage and efficiency, and waste management. Such codes could require us to make improvements to our existing properties, increase the costs of maintaining or improving our existing properties or developing new properties, or increase taxes and fees assessed on us or our properties. Expenditures required for compliance with such codes may affect our cash flow and results of operations.

ITEM 1B. UNRESOLVED STAFF COMMENTS

None.

ITEM 2. PROPERTIES

PROPERTY LIST

As of December 31, 2022, the Company's Consolidated Properties consisted of 17 multifamily rental properties, as well as eight in-service commercial properties and two hotels. The Consolidated Properties are located in the Northeast. The Consolidated Properties contain a total of approximately 5,535 apartment units and 3.1 million square feet of commercial space with the individual commercial properties ranging from 8,400 to 977,225 square feet.

Multifamily Rental Properties					
				% Leased 12/31/22 (%) (a)	2022 Average Revenue Per Home (\$ (b)
Location	Year Built	Apartment Units			
NEW JERSEY					
The Upton	Short Hills, NJ	2021	193	90.2	3,324
BLVD 475 N	Jersey City, NJ	2011	243	96.7	3,048
BLVD 475 S	Jersey City, NJ	2011	280	96.1	2,842
BLVD 425	Jersey City, NJ	2003	412	96.1	2,783
BLVD 401	Jersey City, NJ	2016	311	96.2	3,130
Liberty Towers	Jersey City, NJ	2003	648	95.8	3,215
Soho Lofts	Jersey City, NJ	2017	377	97.6	3,515
Haus25 (g)	Jersey City, NJ	2022	750	88.3	—
Riverhouse11 at Port Imperial	Weehawken, NJ	2018	295	96.6	3,531
Riverhouse9 at Port Imperial	Weehawken, NJ	2021	313	93.6	1,951
Signature Place	Morris Plains, NJ	2018	197	95.9	2,896
The James (g)	Park Ridge, NJ	2021	240	95.0	—
Total New Jersey Multifamily Rental			4,259	94.4	2,934
NEW YORK					
Quarry Place at Tuckahoe	Eastchester, NY	2016	108	93.6	3,443
Total New York Multifamily Rental			108	93.6	3,443
MASSACHUSETTS					
The Emery at Overlook Ridge	Revere, MA	2020	326	95.1	2,498
Portside at Pier One	East Boston, MA	2015	181	90.7	2,779
Portside 5/6	East Boston, MA	2018	296	95.5	2,947
145 Front at City Square	Worcester, MA	2018	365	95.1	2,381
Total Massachusetts Multifamily Rental			1,168	94.5	2,619
TOTAL MULTIFAMILY PROPERTIES			5,535	94.4	2,972

Office Properties

Property Location	Location	Year Built	Net Rentable Area (SF)	% Leased 12/31/22 (%) (a)	2022 Base Rent (\$000's) (c)	2022 Average Base Rent Per Sq. Ft. (\$) (c) (e)	2022 Average Effective Rent Per Sq. Ft. (\$) (c) (f)
Harborside Plaza 2	Jersey City, NJ	1990	761,200	95.3	21,772	30.01	23.74
Harborside Plaza 3 (d)	Jersey City, NJ	1990	726,022	76.0	20,752	37.61	29.76
Harborside Plaza 5	Jersey City, NJ	2002	977,225	40.2	22,872	58.22	52.50
Harborside Plaza 6	Jersey City, NJ	2000	231,856	20.5	43	0.90	0.38
23 Main Street (h)	Holmdel, NJ	1977	350,000	100.0	4,566	13.05	11.25
TOTAL OFFICE PROPERTIES			3,046,303	67.9 (i)	70,005	33.86	28.16

Retail/Garage & Hotel Properties

Property Location	Location	Year Built	Net Rentable Area (Retail SF/Rooms)	% Leased 12/31/22 (%) (a)	2022 Total Rental Revenue (\$000's) (j)
100 Avenue at Port Imperial	Weehawken, NJ	2016	8,400	100.0	3,752
500 Avenue at Port Imperial	Weehawken, NJ	2013	18,064	92.0	1,184
Port Imperial North Retail	West New York, NJ	2008	30,745	64.3	803
TOTAL RETAIL/GARAGE PROPERTIES			57,209	78.3	5,739

Hotel Properties

Envue Autograph Collection (h)	Weehawken, NJ	2019	208	—	8,723
Residence Inn at Port Imperial (h)	Weehawken, NJ	2018	164	—	6,782
TOTAL HOTEL PROPERTIES			372	—	15,505

Footnotes to Property List (dollars in thousands, except per square foot amounts):

- (a) Percentage leased includes all leases in effect as of the period end date, some of which have commencement dates in the future.
- (b) Average Revenue per Home is calculated as total apartment revenue for the year divided by the average percent occupied for the year, divided by the number of apartments.
- (c) Total base rent for the year ended December 31, 2022, determined in accordance with generally accepted accounting principles ("GAAP"). Substantially all of the commercial leases provide for annual base rents plus recoveries and escalation charges based upon the tenant's proportionate share of and/or increases in real estate taxes and certain operating costs, as defined, and the pass through of charges for electrical usage. For the 12 months ended December 31, 2022, total escalations and recoveries from tenants were: \$6,662, or \$3.22 per leased square foot, for office properties.
- (d) Excludes space leased by the Company.
- (e) Base rent for the 12 months ended December 31, 2022 divided by net rentable commercial square feet leased at December 31, 2022.
- (f) Total base rent, determined in accordance with GAAP, for 2022 minus 2022 amortization of tenant improvements, leasing commissions and other concessions and costs, determined in accordance with GAAP, divided by net rentable square feet leased at December 31, 2022.
- (g) Property was acquired or placed in service in 2022 and results have been excluded from the table above.
- (h) Property is held for sale by the Company as of December 31, 2022 and disposed of in February 2023.
- (i) Excludes Harborside Plaza 1, a 400,000 square foot office property which has been removed from service.
- (j) Total Rental Revenue for the year ended December 31, 2022 is calculated by adding base rent, parking income and hotel income.

OCCUPANCY

The following table sets forth the year-end occupancy of the Company's Portfolio for the last five years:

December 31,	Percent Leased (%)	
	Multifamily	Commercial (a)(b)
2022	94.4	67.9
2021	96.4	74.0
2020	85.4	78.7
2019	92.1	80.7 (c)
2018	94.2	83.2 (c)

- (a) Percentage of square-feet leased includes all leases in effect as of the period end date, some of which have commencement dates in the future and leases that expire at the period end date. For all years, excludes properties being prepared for lease up.
- (b) Includes properties classified as held for sale as of December 31, 2022.
- (c) Excludes properties being considered for repositioning or redevelopment. Inclusive of such properties, percentage of square feet leased as of 2019 and 2018 was 80.6 and 81.7 percent, respectively.

SIGNIFICANT TENANTS

The following table sets forth a schedule of the Company's 15 largest commercial tenants for the Consolidated Properties as of December 31, 2022 based upon annualized base rental revenue:

	Number of Properties (a)	Annualized Base Rental Revenue (\$ (b)	Percentage of Company Annualized Base Rental Revenue (%) (c)	Square Feet Leased	Percentage Total Company Leased Sq. Ft. (%)	Year of Lease Expiration
MUFG Bank Ltd.	1	5,688,654	8.4	137,076	7.0	2029
Collectors Universe, Inc.	1	5,544,620	8.1	146,812	7.5	(d)
E-Trade Financial Corporation	1	5,504,869	8.1	132,265	6.8	2031
Vonage America Inc.	1	5,124,000	7.5	350,000	17.9	2023
Sumitomo Mitsui Banking Corp.	1	4,624,190	6.8	111,105	5.7	2036
Arch Insurance Company	1	4,326,008	6.4	106,815	5.5	2024
Brown Brothers Harriman & Company	1	4,017,930	5.9	114,798	5.9	2026
Cardinia Real Estate LLC	1	3,238,703	4.8	79,771	4.1	2032
New Jersey City University	1	3,057,806	4.5	84,929	4.4	2035
Zurich American Insurance Company	1	2,988,810	4.4	64,414	3.3	2032
Amtrust Financial Services	1	2,614,328	3.8	76,892	3.9	2023
Tradeweb Markets LLC	1	2,413,954	3.5	65,242	3.3	2027
Sunamerica Asset Management	1	2,005,894	2.9	36,336	1.9	2023
BETMG, LLC	1	1,863,634	2.8	49,043	2.5	2032
Whole Foods Market Services	1	1,833,355	2.7	47,398	2.5	2032
Totals		54,846,755	80.6	1,602,896	82.2	

- (a) Includes office property tenants only. Excludes leases for amenity, retail, parking and month-to-month tenants. Some tenants have multiple leases.
- (b) Annualized base rental revenue is based on actual December 2022 billings times 12. For leases whose rent commences after January 1, 2023, annualized base rental revenue is based on the first full month's billing times 12. As annualized base rental revenue is not derived from historical GAAP results, historical results may differ from those set forth above.
- (c) Based on Commercial Base Rental Revenue only.
- (d) 16,393 square feet expire in 2023; 130,419 square feet expire in 2038.

SCHEDULE OF LEASE EXPIRATIONS

The following table sets forth a schedule of lease expirations for the total of the Company's office and stand-alone retail properties included in the Consolidated Properties beginning January 1, 2023, assuming that none of the tenants exercise renewal or termination options:

Year Of Expiration	Number Of Leases Expiring (a)	Net Rentable Area Subject To Expiring Leases (Sq. Ft.)	Percentage Of Total Leased Square Feet Represented By Expiring Leases (%)	Annualized Base Rental Revenue Under Expiring Leases (\$ (b)	Average Annual Base Rent Per Net Rentable Square Foot Represented By Expiring Leases (\$)	Percentage Of Annual Base Rent Under Expiring Leases (%)
2023	11	546,436	28.0	12,749,460	23.33	18.7
2024	8	162,776	8.3	6,781,459	41.66	10.0
2025	8	104,572	5.4	3,171,250	30.33	4.7
2026	4	138,553	7.1	4,900,037	35.37	7.2
2027	0	—	—	—	—	—
2028	5	88,842	4.6	3,542,684	39.88	5.2
2029	1	137,076	7.0	5,688,654	41.50	8.4
2030	0	—	—	—	—	—
2031	1	132,265	6.8	5,504,869	41.62	8.1
2032	8	313,978	16.1	12,799,977	40.77	18.8
2033 and thereafter	6	326,453	16.7	12,898,756	39.51	18.9
Totals/Weighted Average	52	1,950,951	(c)	68,037,146	34.87	100.0

(a) Includes office property tenants only. Excludes leases for amenity, retail, parking and month-to-month tenants. Some tenants have multiple leases.

(b) Annualized base rental revenue is based on actual December 2022 billings multiplied by 12. For leases whose rent commences after January 1, 2023 annualized base rental revenue is based on the first full month's billing multiplied by 12. As annualized base rental revenue is not derived from historical GAAP results, historical results may differ from those set forth above.

(c) Reconciliation to Company's total net rentable square footage is as follows:

	Square Feet
Square footage leased to commercial tenants	1,950,951
Square footage used for corporate offices, management offices, building use, retail tenants, food services, other ancillary service tenants and occupancy adjustments	116,776
Square footage unleased	978,576
Total net rentable commercial square footage (does not include land leases)	3,046,303

MARKET DIVERSIFICATION

The following table lists the Company's markets, based on annualized contractual base rent of the Consolidated Properties:

Market	Property Type	Annualized Base Rental Revenue (\$ (a) (b)	Percentage Of Annualized Base Rental Revenue (%)
Hudson County, NJ	Commercial/Multifamily	237,110,993	78.3
Suffolk/Worcester Counties, MA	Multifamily	38,235,682	12.6
Morris/Essex Counties, NJ	Multifamily	9,780,522	3.2
Bergen County, NJ	Multifamily	7,735,921	2.6
Monmouth County, NJ	Commercial	5,124,000	1.7
Westchester County, NY	Multifamily	5,017,670	1.7
Totals		303,004,788	100.0

- (a) Annualized base rental revenue is based on actual December 2022 billings times 12. For leases whose rent commences after January 1, 2023, annualized base rental revenue is based on the first full month's billing times 12. As annualized base rental revenue is not derived from historical GAAP results, historical results may differ from those set forth above.
- (b) Includes leases in effect as of the period end date, some of which have commencement dates in the future.

ITEM 3. LEGAL PROCEEDINGS

There are no material pending legal proceedings, other than ordinary routine litigation incidental to the Company's business, to which the Company is a party or to which any of the Properties is subject.

ITEM 4. MINE SAFETY DISCLOSURES

Not applicable.

PART II

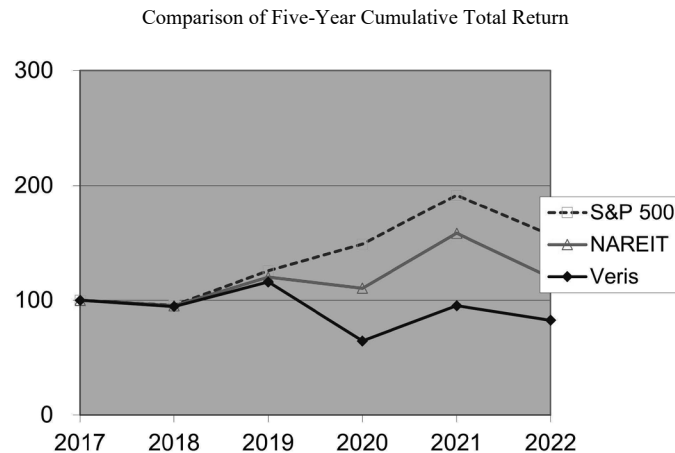
ITEM 5. MARKET FOR REGISTRANT'S COMMON EQUITY, RELATED STOCKHOLDER MATTERS AND ISSUER PURCHASES OF EQUITY SECURITIES

MARKET INFORMATION

The shares of the General Partner's common stock are traded on the New York Stock Exchange ("NYSE") under the symbol "VRE." The Company's common stock previously traded on the NYSE under the symbol "CLI" prior to its name change. There is no established public trading market for the Operating Partnership's common units.

GRAPH

The following graph compares total stockholder returns from the last five fiscal years to the Standard & Poor's 500 Index ("S&P 500") and to the National Association of Real Estate Investment Trusts, Inc.'s FTSE NAREIT Equity REIT Index ("NAREIT"). The graph assumes that the value of the investment in the General Partner's Common Stock and in the S&P 500 and NAREIT indices was \$100 at December 31, 2017 and that all dividends were reinvested. The price of the General Partner's Common Stock on December 31, 2017 (on which the graph is based) was \$21.56. The past stockholder return shown on the following graph is not necessarily indicative of future performance.



DIVIDENDS AND DISTRIBUTIONS

The Company has suspended its common dividends since September 2020, which was initially a strategic decision by the Board to allow for greater financial flexibility during the COVID-19 pandemic and to retain incremental capital to support the Company's value-enhancing investments across the portfolio and was based upon its estimates of taxable income. Based upon its current estimates of taxable income and its expectation of disposition activity, the Board has made the

strategic decision to continue to suspend its dividend to support the transformation of the Company to a pure-play multifamily REIT and will re-evaluate this decision when such transition is substantially complete.

The declaration and payment of dividends and distributions will continue to be determined by the Board of Directors of the General Partner in light of conditions then existing, including the Company's earnings, cash flows, financial condition, capital requirements, debt maturities, the availability of debt and equity capital, applicable REIT and legal restrictions and general overall economic conditions and other factors.

On June 24, 2022, the General Partner filed with the NYSE its annual CEO Certification and Annual Written Affirmation pursuant to Section 303A.12 of the NYSE Listed Company Manual, each certifying that the General Partner was in compliance with all of the listing standards of the NYSE.

HOLDERS

On February 15, 2023, the General Partner had 234 common shareholders of record (this does not include beneficial owners for whom Cede & Co. or others act as nominee) and the Operating Partnership had 60 owners of limited partnership units and one owner of General Partnership Units.

RECENT SALES OF UNREGISTERED SECURITIES; USES OF PROCEEDS FROM REGISTERED SECURITIES

None.

ITEM 6. RESERVED

ITEM 7. MANAGEMENT'S DISCUSSION AND ANALYSIS OF FINANCIAL CONDITION AND RESULTS OF OPERATIONS

The following discussion should be read in conjunction with the Consolidated Financial Statements of Veris Residential, Inc. and Veris Residential, L.P. and the notes thereto (collectively, the "Financial Statements"). Certain defined terms used herein have the meaning ascribed to them in the Financial Statements.

Executive Overview

Veris Residential, Inc. together with its subsidiaries, including Veris Residential, L.P. (the "Operating Partnership" and collectively, the "Company"), has been involved in all aspects of commercial real estate development, management and ownership for over 60 years and has been a publicly traded REIT since 1994.

The Company develops, owns and operates predominantly multifamily rental properties located primarily in the Northeast, as well as a portfolio of Class A office properties. The Company is in the process of transitioning to a pure-play multifamily REIT and is focused on conducting business in a socially, ethically, and environmentally responsible manner, while seeking to maximize value for all stakeholders.

The General Partner controls Veris Residential, L.P., a Delaware limited partnership, together with its subsidiaries (collectively, the "Operating Partnership"), as its sole general partner and owned a 90.7 and 91.0 percent common unit interest in the Operating Partnership as of December 31, 2022 and 2021, respectively.

As of December 31, 2022, the Company owns or has interests in 35 properties (collectively, the "Properties") and developable land parcels. These properties are comprised of 24 multifamily rental properties containing 7,681 apartment units as well as non-core assets comprised of five office properties, four parking/retail properties and two hotels and eight properties owned by unconsolidated joint ventures in which the Company has investment interests, including seven multifamily properties and a non-core asset. The Properties are located in three states in the Northeast, plus the District of Columbia.

Critical Accounting Policies and Estimates

The accompanying consolidated financial statements include all accounts of the Company, its majority-owned and/or controlled subsidiaries, which consist principally of the Operating Partnership and variable interest entities for which the Company has determined itself to be the primary beneficiary, if any. See Note 2: Significant Accounting Policies – to the Financial Statements, for the Company’s treatment of unconsolidated joint venture interests. Intercompany accounts and transactions have been eliminated.

Accounting Standards Codification (“ASC”) 810, Consolidation, provides guidance on the identification of entities for which control is achieved through means other than voting rights (“variable interest entities” or “VIEs”) and the determination of which business enterprise, if any, should consolidate the VIEs. Generally, the consideration of whether an entity is a VIE applies when either: (1) the equity investors (if any) lack (i) the ability to make decisions about the entity’s activities through voting or similar rights, (ii) the obligation to absorb the expected losses of the entity, or (iii) the right to receive the expected residual returns of the entity; (2) the equity investment at risk is insufficient to finance that entity’s activities without additional subordinated financial support; or (3) the equity investors have voting rights that are not proportionate to their economic interests and substantially all of the activities of the entity involve or are conducted on behalf of an investor with a disproportionately small voting interest. The Company consolidates VIEs in which it is considered to be the primary beneficiary. The primary beneficiary is defined by the entity having both of the following characteristics: (1) the power to direct the activities that, when taken together, most significantly impact the variable interest entity’s performance; and (2) the obligation to absorb losses and right to receive the returns from the VIE that would be significant to the VIE.

The financial statements have been prepared in conformity with generally accepted accounting principles (“GAAP”). The preparation of financial statements in conformity with GAAP requires management to make estimates and assumptions that affect the reported amounts of assets and liabilities and disclosure of contingent assets and liabilities at the date of the financial statements and the reported amounts of revenues and expenses during the reporting period. These estimates and assumptions are based on management’s historical experience that are believed to be reasonable at the time. However, because future events and their effects cannot be determined with certainty, the determination of estimates requires the exercise of judgment. Actual results could differ from those estimates. Certain reclassifications have been made to prior period amounts in order to conform with current period presentation, primarily related to classification of certain properties as discontinued operations. The Company’s critical accounting policies are those which require assumptions to be made about matters that are highly uncertain. Different estimates could have a material effect on the Company’s financial results. Judgments and uncertainties affecting the application of these policies and estimates may result in materially different amounts being reported under different conditions and circumstances.

Rental Property

Rental properties are reported at cost less accumulated depreciation and amortization. Costs directly related to the acquisition, development and construction of rental properties are capitalized. The Company adopted Financial Accounting Standards Board (“FASB”) guidance Accounting Standards Update (“ASU”) 2017-01 on January 1, 2017, which revises the definition of a business and is expected to result in more transactions to be accounted for as asset acquisitions and significantly limit transactions that would be accounted for as business combinations. Where an acquisition has been determined to be an asset acquisition, acquisition-related costs are capitalized. Capitalized development and construction costs include pre-construction costs essential to the development of the property, development and construction costs, interest, property taxes, insurance, salaries and other project costs incurred during the period of development. Interest capitalized by the Company for the years ended December 31, 2022, 2021 and 2020 was \$12.2 million, \$30.5 million and \$26.4 million, respectively. Ordinary repairs and maintenance are expensed as incurred; major replacements and improvements which enhance or extend the life of the asset, are capitalized and depreciated over their estimated useful lives. Fully-depreciated assets are removed from the accounts.

The Company considers a construction project as substantially completed and held available for occupancy upon the substantial completion of improvements, but no later than one year from cessation of major construction activity (as distinguished from activities such as routine maintenance and cleanup). If portions of a rental project are substantially completed and occupied by tenants or residents, or held available for occupancy, and other portions have not yet reached that stage, the substantially completed portions are accounted for as a separate project. The Company allocates costs incurred between the portions under construction and the portions substantially completed and held available for occupancy, primarily based on a percentage of the relative commercial square footage or multifamily units of each portion, and capitalizes only those costs associated with the portion under construction.

Properties are depreciated using the straight-line method over the estimated useful lives of the assets. The estimated useful lives are as follows:

Leasehold interests	Remaining lease term
Buildings and improvements	5 to 40 years
Tenant improvements	The shorter of the term of the related lease or useful life
Furniture, fixtures and equipment	5 to 10 years

Upon acquisition of rental property, the Company estimates the fair value of acquired tangible assets, consisting of land, building and improvements, and identified intangible assets and liabilities assumed, generally consisting of the fair value of (i) above and below market leases, (ii) in-place leases and (iii) tenant relationships. For asset acquisitions, the Company allocates the purchase price to the assets acquired and liabilities assumed based on their relative fair values. The Company records goodwill or a gain on bargain purchase (if any) if the net assets acquired/liabilities assumed differ from the purchase consideration of a business combination transaction.

In estimating the fair value of the tangible and intangible assets acquired, the Company considers information obtained about each property as a result of its due diligence and marketing and leasing activities, and utilizes various valuation methods, such as estimated cash flow projections utilizing appropriate discount and capitalization rates, estimates of replacement costs net of depreciation, and available market information. The fair value of the tangible assets of an acquired property considers the value of the property as if it were vacant.

Above-market and below-market lease values for acquired properties are initially recorded based on the present value (using a discount rate which reflects the risks associated with the leases acquired) of the difference between (i) the contractual amounts to be paid pursuant to each in-place lease and (ii) management's estimate of fair market lease rates for each corresponding in-place lease, measured over a period equal to the remaining term of the lease for above-market leases and the remaining initial term plus the term of any below-market fixed rate renewal options for below-market leases. The capitalized above-market lease values are amortized as a reduction of base rental revenue over the remaining terms of the respective leases, and the capitalized below-market lease values are amortized as an increase to base rental revenue over the remaining initial terms plus the terms of any below-market fixed rate renewal options of the respective leases.

Other intangible assets acquired include amounts for in-place lease values, which are based on management's evaluation of the specific characteristics of each tenant's lease. Factors to be considered by management in its analysis of in-place lease values include an estimate of carrying costs during hypothetical expected lease-up periods considering current market conditions, and costs to execute similar leases. In estimating carrying costs, management includes real estate taxes, insurance and other operating expenses and estimates of lost rentals at market rates during the expected lease-up periods, depending on local market conditions. In estimating costs to execute similar leases, management considers leasing commissions, legal and other related expenses. The values of in-place leases are amortized to expense over the remaining initial terms of the respective leases.

On a periodic basis, management assesses whether there are any indicators that the value of the Company's rental properties held for use may be impaired. In addition to identifying any specific circumstances which may affect a property or properties, management considers other criteria for determining which properties may require assessment for potential impairment. The criteria considered by management, depending on the type of property, may include reviewing properties with below market occupancy levels, significant near-term lease expirations, current and historical operating and/or cash flow losses, construction cost overruns and/or other factors, including those that might impact the Company's intent and ability to hold the property. A property's value is impaired only if management's estimate of the aggregate future cash flows (undiscounted and without interest charges) to be generated by the property over its estimated holding period is less than the carrying value of the property. If there are different potential outcomes for a property, the Company will take a probability-weighted approach to estimating future cash flows. To the extent impairment has occurred, the impairment loss is measured as the excess of the carrying value of the property over the fair value of the property.

The Company's estimates of aggregate future cash flows and estimated fair values for each property are based on a number of assumptions, including but not limited to estimated holding periods, outcome probabilities, market capitalization rates and discount rates, if applicable. For developable land holdings, an estimated per-unit market value assumption is also considered based on development rights or plans for the land. These assumptions are generally based on management's experience in its local real estate markets and the effects of current market conditions. The assumptions are subject to economic and market uncertainties including, among others, demand for space, competition for tenants, changes in market rental rates, and costs to operate each property. As these factors are difficult to predict and are subject to future events that

may alter management's assumptions, the future cash flows estimated by management in its impairment analyses may not be achieved, and additional losses or impairments may be realized in the future.

Real Estate Held for Sale and Discontinued Operations

When assets are identified by management as held for sale, the Company discontinues depreciating the assets and estimates the sales price, net of expected selling costs, of such assets. The Company generally considers assets (as identified by their disposal groups) to be held for sale when the transaction has received appropriate corporate authority, it is probable to be sold within the following 12 months, and there are no significant contingencies relating to a sale. If, in management's opinion, the estimated net sales price, net of expected selling costs, of the disposal groups identified as held for sale is less than the carrying value, a valuation allowance (which is recorded as unrealized losses on disposition of rental property) is established. In the absence of an executed sales agreement with a set sales price, management's estimate of the net sales price may be based on a number of assumptions, including but not limited to the Company's estimates of future cash flows, market capitalization rates and discount rates, if applicable. For developable land holdings, an estimated per-unit market value assumption is also considered based on development rights or plans for the land. In addition, the Company classifies assets held for sale or sold as discontinued operations if the disposal groups represent a strategic shift that will have a major effect on the Company's operations and financial results. For any disposals qualifying as discontinued operations, the assets and their results are presented in discontinued operations in the financial statements for all periods presented. See Note 7: Discontinued Operations – to the Financial Statements.

If circumstances arise that previously were considered unlikely and, as a result, the Company has determined that an asset previously classified as held for sale no longer meets the held for sale criteria, the asset is reclassified as held and used. An asset that is reclassified is measured and recorded individually at the lower of (a) its carrying value before the asset was classified as held for sale, adjusted for any depreciation (amortization) expense that would have been recognized had the asset been continuously classified as held and used, or (b) the fair value at the date the asset, qualified as held for sale.

Investments in Unconsolidated Joint Ventures

The Company accounts for its investments in unconsolidated joint ventures under the equity method of accounting. The Company applies the equity method by initially recording these investments at cost, as Investments in Unconsolidated Joint Ventures, subsequently adjusted for equity in earnings and cash contributions and distributions. The outside basis portion of the Company's joint ventures is amortized over the anticipated useful lives of the underlying ventures' tangible and intangible assets acquired and liabilities assumed.

Generally, the Company would discontinue applying the equity method when the investment (and any advances) is reduced to zero and would not provide for additional losses unless the Company has guaranteed obligations of the venture or is otherwise committed to providing further financial support for the investee. If the venture subsequently generates income, the Company only recognizes its share of such income to the extent it exceeds its share of previously unrecognized losses. If the venture subsequently makes distributions and the Company does not have an implied or actual commitment to support the operations of the venture, the Company will not record a basis less than zero, rather such amounts will be recorded as equity in earnings of unconsolidated joint ventures.

On a periodic basis, management assesses whether there are any indicators that the value of the Company's investments in unconsolidated joint ventures may be impaired. An investment is impaired only if management's estimate of the value of the investment is less than the carrying value of the investment, and such decline in value is deemed to be other than temporary. To the extent impairment has occurred, the loss shall be measured as the excess of the carrying value of the investment over the value of the investment. The Company's estimates of value for each investment (particularly in real estate joint ventures) are based on a number of assumptions including but not limited to estimates of future and stabilized cash flows, market capitalization rates and discount rates, if applicable. These assumptions are based on management's experience in its local real estate markets and the effects of current market conditions. The assumptions are subject to economic and market uncertainties including, among others, demand for space, competition for tenants, changes in market rental rates, and operating costs. As these factors are difficult to predict and are subject to future events that may alter management's assumptions, the values estimated by management in its impairment analyses may not be realized, and actual losses or impairment may be realized in the future. See Note 4: Investments in Unconsolidated Joint Ventures – to the Financial Statements.

Revenue Recognition

Revenue from leases includes fixed base rents under leases, which are recognized on a straight-line basis over the terms of the respective leases. Unbilled rents receivable represents the cumulative amount by which straight-line rental revenue exceeds rents currently billed in accordance with the lease agreements.

The Company elected a practical expedient for its rental properties (as lessor) to avoid separating non-lease components that otherwise would need to be accounted for under the recently-adopted revenue accounting guidance (such as tenant reimbursements of property operating expenses) from the associated lease component since (1) the non-lease components have the same timing and pattern of transfer as the associated lease component and (2) the lease component, if accounted for separately, would be classified as an operating lease; this enables the Company to account for the combination of the lease component and non-lease components as an operating lease since the lease component is the predominant component of the combined components.

Due to the Company's adoption of the practical expedient discussed above to not separate non-lease component revenue from the associated lease component, the Company is aggregating revenue from its lease components and non-lease components (comprised predominantly of tenant operating expense reimbursements) into the line entitled "Revenue from leases."

Revenue from leases also includes reimbursements and recoveries from tenants received from tenants for certain costs as provided in the lease agreements. These costs generally include real estate taxes, utilities, insurance, common area maintenance and other recoverable costs. See Note 13: Tenant Leases – to the Financial Statements.

Real estate services revenue includes property management, development, construction and leasing commission fees and other services, and payroll and related costs reimbursed from clients. Fee income derived from the Company's unconsolidated joint ventures are recognized to the extent attributable to the unaffiliated ownership interests.

Parking income is comprised of income from parking spaces leased to tenants and others.

Hotel income includes all revenue generated from hotel properties.

Other income includes income from tenants for additional services arranged for by the Company and income from tenants for early lease terminations.

All bad debt expense is recorded as a reduction of the corresponding revenue account. Management performs a detailed review of amounts due from tenants for collectability based on factors affecting the billings and status of individual tenants. The factors considered by management in determining which individual tenant's revenues are affected include the age of the receivable, the tenant's payment history, the nature of the charges, any communications regarding the charges and other related information. Management's estimate of bad debt write-off's requires management to exercise judgment about the timing, frequency and severity of collection losses, which affects the revenue recorded.

Redeemable Noncontrolling Interests

The Company evaluates the terms of the partnership units issued in accordance with the FASB's Distinguishing Liabilities from Equity guidance. Units which embody an unconditional obligation requiring the Company to redeem the units for cash after a specified or determinable date (or dates) or upon the occurrence of an event that is not solely within the control of the issuer are determined to be contingently redeemable under this guidance and are included as Redeemable noncontrolling interests and classified within the mezzanine section between Total liabilities and Stockholders' equity on the Company's Consolidated Balance Sheets. The carrying amount of the redeemable noncontrolling interests will be changed by periodic accretions, so that the carrying amount will equal the estimated future redemption value at the redemption date.

Results From Operations

The following comparisons for the year ended December 31, 2022 (“2022”), as compared to the year ended December 31, 2021 (“2021”), and for 2021 as compared to the year ended December 31, 2020 (“2020”) make reference to the following:

- (i) “Same-Store Properties,” which represent all in-service properties owned by the Company at December 31, 2020, (for the 2022 versus 2021 comparisons), and which represent all in-service properties owned by the Company at December 31, 2019 (for the 2021 versus 2020 comparisons), excluding properties sold, disposed of, removed from service, or being redeveloped or repositioned from January 1, 2020 through December 31, 2022;
- (ii) “Acquired and Developed Properties,” which represent all properties acquired by the Company or commencing initial operation from January 1, 2021 through December 31, 2022 (for the 2022 versus 2021 comparisons), and which represents all properties acquired by the Company or commencing initial operations from January 1, 2020 through December 31, 2021 (for the 2021 versus 2020 comparisons); and
- (iii) “Properties Sold” which represent properties sold, disposed of, or removed from service (including properties being redeveloped or repositioned) by the Company from January 1, 2020 through December 31, 2022.

Year Ended December 31, 2022 Compared to Year Ended December 31, 2021

(dollars in thousands)	Years Ended December 31,		Dollar Change	Percent Change			
	2022	2021					
Revenue from rental operations and other:							
Revenue from leases	\$	284,062	\$	276,864	\$	7,198	2.6 %
Parking income		18,557		15,003		3,554	23.7
Hotel income		15,505		10,618		4,887	46.0
Other income		33,313		11,309		22,004	194.6
Total revenues from rental operations		351,437		313,794		37,643	12.0
Property expenses:							
Real estate taxes		58,585		47,106		11,479	24.4
Utilities		14,344		14,802		(458)	(3.1)
Operating services		77,855		71,246		6,609	9.3
Total property expenses		150,784		133,154		17,630	13.2
Non-property revenues:							
Real estate services		3,581		9,596		(6,015)	(62.7)
Total non-property revenues		3,581		9,596		(6,015)	(62.7)
Non-property expenses:							
Real estate services expenses		10,549		12,857		(2,308)	(18.0)
General and administrative		56,169		57,190		(1,021)	(1.8)
Dead deal and transaction-related costs		3,467		12,221		(8,754)	(71.6)
Depreciation and amortization		111,518		110,038		1,480	1.3
Property impairments		94,811		13,467		81,344	604.0
Land and other impairments, net		9,368		23,719		(14,351)	(60.5)
Total non-property expenses		285,882		229,492		56,390	24.6
Operating income (loss)		(81,648)		(39,256)		(42,392)	108.0
Other (expense) income:							
Interest expense		(78,040)		(65,192)		(12,848)	19.7
Interest and other investment income (loss)		729		524		205	39.1
Equity in earnings (loss) of unconsolidated joint ventures		1,200		(4,251)		5,451	(128.2)
Realized gains (losses) and unrealized losses on disposition of rental property, net		66,115		3,022		63,093	2087.8
Gain on disposition of developable land		57,262		2,115		55,147	2607.4
Gain on sale from unconsolidated joint ventures		7,677		(1,886)		9,563	(507.1)
Gain (loss) from extinguishment of debt, net		(7,432)		(47,078)		39,646	(84.2)
Total other (expense) income		47,511		(112,746)		160,257	(142.1)
Income (loss) from continuing operations		(34,137)		(152,002)		117,865	(77.5)
Discontinued operations:							
Income from discontinued operations		3,692		16,911		(13,219)	(78.2)
Realized gains (losses) and unrealized gains (losses) on disposition of rental property and impairments, net		(4,440)		25,552		(29,992)	(117.4)
Total discontinued operations		(748)		42,463		(43,211)	(101.8)
Net income (loss)	\$	(34,885)	\$	(109,539)	\$	74,654	(68.2)%

The following is a summary of the changes in revenue from rental operations and other, and property expenses, in 2022 as compared to 2021 divided into Same-Store Properties, Acquired and Developed Properties and Properties Sold in 2021 and 2022 (excluding properties classified as discontinued operations):

	Total Company		Same-Store Properties		Acquired and Developed Properties		Properties Sold in 2021 and 2022	
	Dollar Change	Percent Change	Dollar Change	Percent Change	Dollar Change	Percent Change	Dollar Change	Percent Change
<i>(dollars in thousands)</i>								
Revenue from rental operations and other:								
Revenue from leases	\$ 7,198	2.6 %	\$ 12,450	4.5 %	\$ 28,717	10.4 %	\$ (33,969)	(12.3)%
Parking income	3,554	23.7	3,034	20.2	1,103	7.4	(583)	(3.9)
Hotel income	4,887	46.0	4,887	46.0	—	—	—	—
Other income	22,004	194.6	21,646	191.4	472	4.2	(114)	(1.0)
Total	\$ 37,643	12.0 %	\$ 42,017	13.4 %	\$ 30,292	9.7 %	\$ (34,666)	(11.0)%
Property expenses:								
Real estate taxes	\$ 11,479	24.4 %	\$ 9,925	21.1 %	\$ 3,275	7.0 %	\$ (1,721)	(3.7)%
Utilities	(458)	(3.1)	(9)	(0.1)	1,004	6.8	(1,453)	(9.8)
Operating services	6,609	9.2	7,230	10.1	6,784	9.5	(7,405)	(10.4)
Total	\$ 17,630	13.2 %	\$ 17,146	12.9 %	\$ 11,063	8.3 %	\$ (10,579)	(7.9)%

OTHER DATA:

Number of Consolidated Properties	27	23	4	20
Commercial Square feet <i>(in thousands)</i>	3,104	3,104	—	4,842
Multifamily portfolio <i>(number of units)</i>	5,535	4,039	1496	0

Revenue from leases. Revenue from leases for the Same-Store Properties increased \$12.4 million, or 4.5 percent, for 2022 as compared to 2021, due primarily to an increase in occupancy and market rents of the multifamily rental properties, partially offset by a reduction in occupancy of the office properties in 2022 as compared to 2021. Revenue from leases at the Acquired and Developed Properties increased \$28.7 million in 2022 as compared to 2021, due to the commencement of operations at a multifamily property as well as the acquisition of one multifamily property.

Parking income. Parking income for the Same-Store Properties increased \$3.0 million, or 20.2 percent for 2022 as compared to 2021 due primarily to an increase in usage at the parking garages.

Hotel income. Hotel income for the Same-Store properties increased \$4.9 million, or 46.0 percent, for 2022 as compared to 2021, primarily due to higher occupancy, higher average daily rates and increased events as a result of easing COVID-19 restrictions.

Other income. Other income for the Same-Store Properties increased \$21.6 million, or 191.4 percent for 2022 as compared to 2021 due primarily to lease termination income recognized from office properties in 2022.

Real estate taxes. Real estate taxes on the Same-Store Properties increased \$9.9 million, or 21.1 percent, for 2022 as compared to 2021 due primarily to increased tax rates on properties located in Jersey City, New Jersey as well as the expiration in early 2022 of the PILOT agreements on two multifamily properties.

Utilities. Utilities for the Same-Store Properties remained relatively unchanged for 2022 compared to 2021.

Operating services. Operating services for the Same-Store properties increased \$7.2 million, or 10.1 percent, for 2022 as compared to 2021, due primarily to an increase in repairs and maintenance costs at commercial properties, and insurance expenses in 2022.

Real estate services revenue. Real estate services revenue (primarily reimbursement of property personnel costs) decreased \$6.0 million, or 62.7 percent, for 2022 as compared to 2021, due primarily to a reduction in third party development and management activity in 2022.

Real estate services expenses. Real estate services expenses decreased \$2.3 million, or 18.0 percent, for 2022 as compared to 2021, due primarily to lower salaries and related expenses from a reduction in third-party services activities in 2022 as compared to 2021.

General and administrative. General and administrative expenses remained relatively unchanged for 2022 compared to 2021 due to increases in severance and related costs in 2022 as compared to 2021, partially offset by cost saving reductions in 2022.

Transaction related costs. The Company incurred costs of \$3.5 million in 2022 and \$12.2 million in 2021 in connection with transactions that were not consummated and increased advisory fees.

Depreciation and amortization. Depreciation and amortization increased \$1.5 million, or 1.3 percent, for 2022 over 2021. This increase was primarily due to an increase of commission amortizations of \$1.6 million for Same-Store Properties for 2022 as compared to 2021, an increase of approximately \$16.1 million for 2022 as compared to 2021 in the Acquired Properties, which was offset by a decrease of \$15.9 million for properties sold or removed from service.

Property impairments. In 2022, the Company recorded impairment charges of \$94.8 million on its held and used office properties in Jersey City, New Jersey. In 2021, the Company recorded impairment charges of \$7.4 million on its held and used hotel properties in Weehawken, New Jersey and \$6 million on a held and used office property that has since been disposed.

Land and other impairments. In 2022, the Company recorded net \$9.4 million of impairments on developable land parcels. In 2021, the Company recorded \$20.8 million of impairments on developable land parcels and \$2.9 million of goodwill impairment.

Interest expense. Interest expense increased \$12.8 million, or 19.7 percent, for 2022 as compared to 2021. This increase was primarily the result of the cessation of the capitalization of mortgage interest related to a property which was placed in service in 2022 and higher interest rates on our floating rate indebtedness.

Interest and other investment income. Interest and other investment income remained relatively unchanged for 2022 compared to 2021.

Equity in earnings (loss) of unconsolidated joint ventures. Equity in earnings of unconsolidated joint ventures increased \$5.5 million, or 128.2 percent, for 2022 as compared to 2021, due primarily to higher revenues resulting from lower concessions and higher market rents at various multifamily ventures in 2022 as compared to 2021.

Realized gains (losses) and unrealized losses on disposition of rental property, net. The Company had realized gains (unrealized losses) on disposition of rental property of \$66.1 million in 2022 and \$3.0 million in 2021. See Note 3: Recent Transactions – Dispositions – to the Financial Statements.

Gain on disposition of developable land. In 2022, the Company recognized a gain of \$57.3 million on the sale of multiple developable land parcels. In 2021, the Company recorded a gain of \$2.1 million on the sale of land holdings in Newark and Hamilton, New Jersey.

Gain on sale from unconsolidated joint ventures. In 2022, the Company recorded a gain of \$7.7 million on the sale of the unconsolidated joint venture hotel property in Jersey City, New Jersey. In 2021, the Company recorded a \$1.9 million gain for its share on the sale the joint venture - owned property in Arlington, Virginia and land in Hillsborough, New Jersey. See Note 4: Investments in Unconsolidated Joint Ventures – to the Financial Statements.

Loss from extinguishment of debt, net. In 2022, the Company recognized a loss of \$7.4 million on extinguishment of debt primarily in connection with the sales of two office properties located in Hoboken, New Jersey and Jersey City, New Jersey. In 2021, the Company recognized losses from early extinguishment of debt of \$47.1 million which consists of \$24.2 million in connection with the redemption of the Company's Senior Unsecured Notes and \$22.6 million in connection with the sale of Short Hills office portfolio and related defeasement of the mortgage loan.

Discontinued operations. For all periods presented, the Company classified 36 office properties totaling 6.3 million square feet as discontinued operations, some of which were sold during the periods. The income from these properties decreased

\$43.2 million for 2022 as compared to 2021, due primarily to the sale of majority of the properties taking place in 2021. Included within discontinued operations are realized gains (losses) and unrealized losses on disposition of rental property and impairments, net, of a gain of \$25.6 million in 2021 and a loss of \$4.4 million in 2022.

Year Ended December 31, 2021 Compared to Year Ended December 31, 2020

	Years Ended December 31,			
(dollars in thousands)	2021	2020	Dollar Change	Percent Change
Revenue from rental operations and other:				
Revenue from leases	\$ 276,864	\$ 266,884	\$ 9,980	3.7 %
Parking income	15,003	15,604	(601)	(3.9)
Hotel income	10,618	4,287	6,331	147.7
Other income	11,309	9,311	1,998	21.5
Total revenues from rental operations	313,794	296,086	17,708	6.0
Property expenses:				
Real estate taxes	47,106	44,977	2,129	4.7
Utilities	14,802	13,717	1,085	7.9
Operating services	71,246	67,592	3,654	5.4
Total property expenses	133,154	126,286	6,868	5.4
Non-property revenues:				
Real estate services	9,596	11,390	(1,794)	(15.8)
Total non-property revenues	9,596	11,390	(1,794)	(15.8)
Non-property expenses:				
Real estate services expenses	12,857	13,555	(698)	(5.1)
General and administrative	57,190	71,058	(13,868)	(19.5)
Dead deal and transaction-related costs	12,221	2,583	9,638	373
Depreciation and amortization	110,038	120,455	(10,417)	(8.6)
Property impairments	13,467	36,582	(23,115)	(63.2)
Land and other impairments, net	23,719	16,817	6,902	41.0
Total non-property expenses	229,492	261,050	(31,558)	(12.1)
Operating income (loss)	(39,256)	(79,860)	40,604	(50.8)
Other (expense) income:				
Interest expense	(65,192)	(80,991)	15,799	(19.5)
Interest and other investment income (loss)	524	43	481	1,118.6
Equity in earnings (loss) of unconsolidated joint ventures	(4,251)	(3,832)	(419)	10.9
Realized gains (losses) and unrealized losses on disposition of rental property, net	3,022	2,657	365	13.7
Gain on disposition of developable land	2,115	5,787	(3,672)	(63.5)
Gain on sale from unconsolidated joint ventures	(1,886)	35,184	(37,070)	(105.4)
Gain (loss) from extinguishment of debt, net	(47,078)	(272)	(46,806)	17,208.1
Total other (expense) income	(112,746)	(41,424)	(71,322)	172.2
Income (loss) from continuing operations	(152,002)	(121,284)	(30,718)	25.3
Discontinued operations:				
Income from discontinued operations	16,911	73,660	(56,749)	(77.0)
Realized gains (losses) and unrealized gains (losses) on disposition of rental property and impairments, net	25,552	14,026	11,526	82.2
Total discontinued operations	42,463	87,686	(45,223)	(51.6)
Net income (loss)	\$ (109,539)	\$ (33,598)	\$ (75,941)	226.0 %

The following is a summary of the changes in revenue from rental operations and other, and property expenses, in 2021 as compared to 2020 divided into Same-Store Properties, Acquired and Developed Properties and Properties Sold in 2020 and 2021:

	Total Company		Same-Store Properties		Acquired and Developed Properties		Properties Sold in 2020 and 2021	
(dollars in thousands)	Dollar Change	Percent Change	Dollar Change	Percent Change	Dollar Change	Percent Change	Dollar Change	Percent Change
Revenue from rental operations and other:								
Revenue from leases	\$ 9,981	3.7 %	\$ 1,798	0.7 %	\$ 13,014	4.8 %	\$ (4,831)	(1.8) %
Parking income	(601)	(3.9)	(1,074)	(7.0)	587	3.8	(114)	(0.7)
Hotel income	6,331	147.7	6,331	147.7	—	—	—	—
Other income	1,996	21.4	1,586	17.0	449	4.8	(39)	(0.4)
Total	\$ 17,707	6.0 %	\$ 8,641	2.9 %	\$ 14,050	4.6 %	\$ (4,984)	(1.6) %
Property expenses:								
Real estate taxes	\$ 2,129	4.7 %	\$ 1,775	3.9 %	\$ 1,496	3.3 %	\$ (1,142)	(2.5) %
Utilities	1,085	7.9	905	6.6	566	4.1	(386)	(2.8)
Operating services	3,654	5.3	1,777	2.6	2,756	4.0	(879)	(1.3)
Total	\$ 6,868	5.4 %	\$ 4,457	3.5 %	\$ 4,818	3.8 %	\$ (2,407)	(1.9) %
OTHER DATA:								
Number of Consolidated Properties	27		23		4		39	
Commercial Square feet (in thousands)	4,916		4,885		31		5,755	
Multifamily portfolio (number of units)	4,545		3,713		832		1,025	

Revenue from leases. Revenue from leases for the Same-Store Properties increased \$1.8 million, or 0.7 percent, for 2021 as compared to 2020, of which an increase of \$3.4 million at the commercial properties is due to an increase in escalation settle-ups. This is partially offset by a decrease of \$1.6 million of the multifamily properties, due primarily to lower in-place rents in 2021 as compared to 2020 as a result of increased rent concessions. Revenue from leases at the Acquired and Developed Properties increased \$13.0 million in 2021 as compared to 2020, due to the commencement of operations of three multifamily properties and one retail property.

Parking income. Parking income for the Same-Store Properties decreased \$1.1 million, or 7.0 percent for 2021 as compared to 2020 due primarily to a decrease in usage at the parking garages, in 2021 as compared to 2020, which was more impacted by the COVID-19 pandemic, as well as the recognition in 2020 of approximately \$0.6 million income from a settlement of prior period unpaid parking fees by a tenant in Jersey City, New Jersey.

Hotel income. Hotel income for the Same-Store properties increased \$6.3 million, or 147.7 percent, for 2021 as compared to 2020, primarily due to fully reopening the hotels in 2021 following a partial shutdown of hotel operations in 2020 as a result of the COVID-19 pandemic.

Other income. Other income for the Same-Store Properties increased \$1.6 million, or 17.1 percent for 2021 as compared to 2020 due primarily to the recognition in 2021 of forfeited deposits received from potential buyers in disposition deals that were not completed, as well as post property sales items received in 2021.

Real estate taxes. Real estate taxes on the Same-Store Properties increased \$1.7 million, or 3.7 percent, for 2021 as compared to 2020 due primarily to the expiration in early 2021 of the PILOT agreements on two multifamily properties located in Jersey City, New Jersey.

Utilities. Utilities for the Same-Store Properties increased \$0.9 million, or 6.6 percent, for 2021 as compared to 2020, due primarily to higher electricity rates in 2021 as compared to 2020.

Operating services. Operating services for the Same-Store properties increased \$1.7 million, or 2.5 percent, for 2021 as compared to 2020, due primarily to an increase in severance and related expenses in 2021 as compared to 2020.

Real estate services revenue. Real estate services revenue (primarily reimbursement of property personnel costs) decreased \$1.8 million, or 15.8 percent, for 2021 as compared to 2020, due primarily to decreased third party development and management activity in 2021 as compared to 2020.

Real estate services expenses. Real estate services expenses decreased \$0.7 million, or 5.1 percent, for 2021 as compared to 2020, due primarily to lower salaries and related expenses from a reduction in third-party services activities in 2021 as compared to 2020.

General and administrative. General and administrative expenses decreased \$13.9 million, or 19.5 percent in 2021 as compared to 2020. This decrease is due primarily to costs incurred for a contested election of the Board of Directors of \$12.8 million in 2020 and a decrease in severance and related costs of \$2.5 million (\$7.6 million in 2021 versus \$10.1 million in 2020). These were partially offset by \$2.1 million of costs from CEO and related management changes in 2021.

Dead deal and transaction costs. The Company incurred costs of \$12.2 million in 2021 and \$2.6 million in 2020 in connection with transactions that were not consummated and ATM Program costs.

Depreciation and amortization. Depreciation and amortization decreased \$10.4 million, or 8.5 percent, for 2021 over 2020. This decrease was due primarily to lower depreciation of fully-amortized assets of approximately \$13.6 million for the Same-Store Properties for 2021 as compared to 2020 and a decrease of approximately \$1.6 million for properties sold or removed from service, partially offset by an increase in depreciation of \$4.7 million for 2021 as compared to 2020 from the Acquired and Developed Properties.

Property impairments. In 2021, the Company recorded impairment charges of \$7.4 million on its held and used hotel properties in Weehawken, New Jersey and \$6.0 million on its then held and used office property in Hoboken, New Jersey. In 2020, the Company recorded impairment charges of \$36.6 million on its held and used hotel properties in Weehawken, New Jersey.

Land and other impairments. In 2021, the Company recorded \$20.8 million of impairments on developable land parcels and \$2.9 million of goodwill impairment. In 2020, the Company recorded valuation impairment charges of \$16.8 million on developable land parcels.

Interest expense. Interest expense decreased \$15.8 million, or 19.5 percent, for 2021 as compared to 2020. This decrease was primarily the result of lower average debt balances in 2021 as compared to 2020, due to the Company's redemption of its Senior Unsecured Notes in 2021, using proceeds from sales of office properties.

Interest and other investment income. Interest and other investment income increased \$0.5 million for 2021 as compared to 2020 primarily due to interest received on a note receivable, partially offset by the write-down of a note receivable in 2021.

Equity in earnings (loss) of unconsolidated joint ventures. Equity in earnings of unconsolidated joint ventures decreased \$0.4 million, or 11.0 percent, for 2021 as compared to 2020. The decrease is primarily due to an increase in concessions and discounts to tenants in 2021 as compared to 2020 resulting in a reduction of \$1.7 million of rental revenue for 2021 as compared to 2020 from a venture located in Jersey City, New Jersey.

Realized gains (losses) and unrealized losses on disposition of rental property, net. The Company had realized gains (unrealized losses) on disposition of rental property of \$3.0 million in 2021 and \$2.7 million in 2020. See Note 3: Recent Transactions – Dispositions – to the Financial Statements.

Gain on disposition of developable land. In 2021, the Company recorded a gain of \$2.1 million on the sale of land holdings in Newark and Hamilton, New Jersey. In 2020, the Company recorded a gain of \$5.8 million on the sale of land holdings located in Mount Pleasant, New York; Middletown, New Jersey; and Greenbelt, Maryland. See Note 3: Recent Transactions – Dispositions to the Financial Statements.

Gain on sale from unconsolidated joint ventures. In 2021, the Company recorded a loss of \$1.9 million on the sale of its interest in a joint venture which owns an office property in West Orange, New Jersey. In 2020, the Company recorded a \$35.2 million gain for its share on the sale the joint venture - owned property in Arlington, Virginia and land in Hillsborough, New Jersey. See Note 4: Investments in Unconsolidated Joint Ventures – to the Financial Statements.

Loss from extinguishment of debt, net. In 2021, the Company recognized losses from early extinguishment of debt of \$47.1 million which consists of \$24.2 million in connection with the redemption of the Company's Senior Unsecured Notes and \$22.6 million in connection with the sale of Short Hills office portfolio and related defeasement of the mortgage loan. In 2020, the Company recorded a loss on early retirement of debt of \$0.3 million in connection with the repayment of a construction loan on a multifamily property located in Malden, Massachusetts.

Discontinued operations. For all periods presented, the Company classified 36 office properties totaling 6.3 million square feet as discontinued operations, some of which were sold during the periods. The income from these properties decreased \$56.8 million for 2021 as compared to 2020, due primarily to the sale of 16 properties in 2021 and 20 properties in 2020. Included within discontinued operations are realized gains (losses) and unrealized losses on disposition of rental property and impairments, net, of a gain of \$25.6 million in 2021 and a gain of \$14.2 million in 2020.

LIQUIDITY AND CAPITAL RESOURCES

Liquidity

Overview

Rental revenue is the Company's principal source of funds to pay its material cash commitments consisting of operating expenses, debt service, capital expenditures and dividends, excluding non-recurring capital expenditures. To the extent that the Company's cash flow from operating activities is insufficient to finance its non-recurring capital expenditures such as property acquisitions, development and construction costs and other capital expenditures, the Company has and expects to continue to finance such activities through borrowings under its revolving credit facility, other debt and equity financings, proceeds from the sale of properties and joint venture capital.

The Company expects to meet its short-term liquidity requirements generally through its working capital, which may include proceeds from the sales of rental properties and land, net cash provided by operating activities and draws from its revolving credit facility.

REIT Restrictions

To maintain its qualification as a REIT under the IRS Code, the General Partner must make annual distributions to its stockholders of at least 90 percent of its REIT taxable income, determined without regard to the dividends paid deduction and by excluding net capital gains. However, any such distributions, whether for federal income tax purposes or otherwise, would be paid out of available cash, including borrowings and other sources, after meeting operating requirements, preferred stock dividends and distributions, and scheduled debt service on the Company's debt. If and to the extent the Company retains and does not distribute any net capital gains, the General Partner will be required to pay federal, state and local taxes on such net capital gains at the rate applicable to capital gains of a corporation.

The Company has suspended its common dividends since September 2020, which was initially a strategic decision by the Board to allow for greater financial flexibility during the COVID-19 pandemic and to retain incremental capital to support the Company's value-enhancing investments across the portfolio and was based upon its estimates of taxable income. Based upon its current estimates of taxable income and its expectation of disposition activity, the Board has made the strategic decision to continue to suspend its dividend to support the transformation of the Company to a pure-play multifamily REIT and will re-evaluate this decision when such transition is substantially complete.

The declaration and payment of dividends and distributions will continue to be determined by the Board of Directors of the General Partner in light of conditions then existing, including the Company's earnings, cash flows, financial condition, capital requirements, debt maturities, the availability of debt and equity capital, applicable REIT and legal restrictions and general overall economic conditions and other factors.

The dividends and distributions payable at December 31, 2022 and December 31, 2021 represent amounts payable on unvested LTIP units.

Unencumbered Properties

As of December 31, 2022, the Company had one unencumbered property with a carrying value of \$14.5 million representing 3.7 percent of the Company's total consolidated property count.

Cash Flows

Cash, cash equivalents and restricted cash decreased by \$3.8 million to \$47.6 million at December 31, 2022, compared to \$51.5 million at December 31, 2021. This decrease is comprised of the following net cash flow items:

- (1) \$66.5 million provided by operating activities.
- (2) \$220.1 million provided by investing activities, consisting primarily of the following:
 - (a) \$7.7 million proceeds from the sale of investments in unconsolidated joint ventures; plus
 - (b) \$2.9 million received from repayments of notes receivables; plus
 - (c) \$451.9 million received from proceeds from the sales of rental property; minus
 - (d) \$51.5 million used for additions to rental property and improvements; minus
 - (e) \$73.2 million used for the development of rental property, other related costs and deposits; minus
 - (f) \$130.5 million used for rental property acquisitions and related intangibles.
- (3) \$290.3 million used in financing activities, consisting primarily of the following:
 - (a) \$250.0 million used for repayments of the revolving credit facility; plus
 - (b) \$25.6 million used for distributions to redeemable noncontrolling interests; plus
 - (c) \$245.5 million used for repayments of mortgages, loans payable and other obligations; plus
 - (d) \$5.1 million used for payment of early debt extinguishment costs, minus
 - (e) \$102.0 million from borrowings under the revolving credit facility; minus
 - (f) \$154.7 million from proceeds received from mortgages and loans payable.

Debt Financing

Summary of Debt

The following is a breakdown of the Company's debt between fixed and variable-rate financing as of December 31, 2022:

	Balance (\$000's)	% of Total	Weighted Average Interest Rate (a)	Weighted Average Maturity in Years
Fixed Rate & Hedged Secured (c)	\$ 1,764,488	92.31 %	4.27 %	3.71
Variable Rate Secured Debt	147,000	7.69 %	6.86 %	1.83
Totals/Weighted Average:	\$ 1,911,488	100.00 %	4.47 % (b)	3.57
Unamortized deferred financing costs	(7,511)			
Total Debt, Net	\$ 1,903,977			

- (a) The actual weighted average of floating rates (LIBOR and SOFR) for the Company's outstanding variable rate debt was 4.15 percent as of December 31, 2022, plus the applicable spread.
- (b) Excludes amortized deferred financing costs primarily pertaining to the Company's revolving credit facility which amounted to \$2.8 million for the year ended December 31, 2022.
- (c) Includes debt with interest rate caps outstanding with a notional amount of \$485 million.

Debt Maturities

Scheduled principal payments and related weighted average annual effective interest rates for the Company's debt as of December 31, 2022 are as follows:

Period	Scheduled Amortization (\$000's)	Principal Maturities (\$000's)	Total (\$000's)	Weighted Avg. Effective Interest Rate of Future Repayments (a)
2023	\$ 2,047	\$ 142,998	\$ 145,045	5.98 %
2024 (b)	5,037	605,324	610,361	5.02 %
2025	8,384	—	8,384	3.39 %
2026	8,780	483,000	491,780	4.22 %
2027	8,158	305,319	313,477	3.66 %
Thereafter	7,418	335,023	342,441	3.98 %
Sub-total	39,824	1,871,664	1,911,488	4.47 %
Unamortized deferred financing costs	(7,511)	—	(7,511)	—
Totals/Weighted Average	\$ 32,313	\$ 1,871,664	\$ 1,903,977	4.47 %

(a) The actual weighted average of floating rates (LIBOR and SOFR) for the Company's outstanding variable rate debt was 4.15 percent as of December 31, 2022, plus the applicable spread.

(b) Excludes amortized deferred financing costs primarily pertaining to the Company's revolving credit facility which amounted to \$2.8 million for the year ended December 31, 2022.

Revolving Credit Facility and Term Loans

On May 6, 2021, the Company entered into a revolving credit and term loan agreement ("2021 Credit Agreement") with a group of seven lenders that provides for a \$250 million senior secured revolving credit facility (the "2021 Credit Facility") and a \$150 million senior secured term loan facility (the "2021 Term Loan"), and delivered written notice to the administrative agents to terminate the 2017 credit agreement, which termination became effective May 13, 2021.

The terms of the 2021 Credit Facility include: (1) a three-year term ending in May 2024; (2) revolving credit loans may be made to the Company in an aggregate principal amount of up to \$250 million (subject to increase as discussed below), with a sublimit under the 2021 Credit Facility for the issuance of letters of credit in an amount not to exceed \$50 million; and (3) a first priority lien in unencumbered properties of the Company with an appraised value greater than or equal to \$800 million which must include the Company's Harborside 2/3 and Harborside 5 properties; and (4) a facility fee payable quarterly equal to 35 basis points if usage of the 2021 Credit Facility is less than or equal to 50%, and 25 basis points if usage of the 2021 Credit Facility is greater than 50%.

The terms of the 2021 Term Loan included: (1) an eighteen-month term ending in November 2022; (2) a single draw of the term loan commitments up to an aggregate principal amount of \$150 million; and (3) a first priority lien in unencumbered properties of the Company with an appraised value greater than or equal to \$800 million which must include the Company's Harborside 2/3 and Harborside 5 properties.

Interest on borrowings under the 2021 Credit Facility and 2021 Term Loan shall be based on applicable base rate (the "Base Rate") plus a margin ranging from 125 basis points to 275 basis points depending on the Base Rate elected, currently 0.12%. The Base Rate shall be either (A) the highest of (i) the Wall Street Journal prime rate, (ii) the greater of the then effective (x) Federal Funds Effective Rate, or (y) Overnight Bank Funding Rate plus 50 basis points, and (iii) a LIBO Rate, as adjusted for statutory reserve requirements for eurocurrency liabilities (the "Adjusted LIBO Rate") and calculated for a one-month interest period, plus 100 basis points (such highest amount being the "ABR Rate"), or (B) the Adjusted LIBO Rate for the applicable interest period; provided, however, that the ABR Rate shall not be less than 1% and the Adjusted LIBO Rate shall not be less than zero.

The 2021 Credit Agreement, which applies to both the 2021 Credit Facility and 2021 Term Loan, includes certain restrictions and covenants which limit, among other things the incurrence of additional indebtedness, the incurrence of liens and the disposition of real estate properties, and which require compliance with financial ratios relating to the minimum

collateral pool value (\$800 million), maximum collateral pool leverage ratio (40 percent), minimum number of collateral pool properties (two), the maximum total leverage ratio (65 percent), the minimum debt service coverage ratio (1.10 times until May 6, 2022, 1.20 times from May 7, 2022 through May 6, 2023, and 1.40 times thereafter), and the minimum tangible net worth ratio (80% of tangible net worth as of December 31, 2020 plus 80% of net cash proceeds of equity issuances by the General Partner or the Operating Partnership).

The 2021 Credit Agreement contains “change of control” provisions that permit the lenders to declare a default and require the immediate repayment of all outstanding borrowings under the 2021 Credit Facility. These change of control provisions, which have been an event of default under the agreements governing the Company’s revolving credit facilities since June 2000, are triggered if, among other things, a majority of the seats on the Board of Directors (other than vacant seats) become occupied by directors who were neither nominated by the Board of Directors, nor appointed by the Board of Directors. If these change of control provisions were triggered, the Company could seek a forbearance, waiver or amendment of the change of control provisions from the lenders, however there can be no assurance that the Company would be able to obtain such forbearance, waiver or amendment on acceptable terms or at all. If an event of default has occurred and is continuing, the entire outstanding balance under the 2021 Credit Agreement may (or, in the case of any bankruptcy event of default, shall) become immediately due and payable, and the Company will not make any excess distributions except to enable the General Partner to continue to qualify as a REIT under the IRS Code.

On May 6, 2021, the Company drew the full \$150 million available under the 2021 Term Loan and borrowed \$145 million from the 2021 Credit Facility to retire the Company’s Senior Unsecured Notes. In June 2021, the Company paid down a total of \$123 million of borrowings under the 2021 Term Loan, using sales proceeds from several of the Company’s suburban office property dispositions. On July 27, 2021, the Company repaid the outstanding balance of the 2021 Term Loan of \$27 million, using proceeds from the disposition of a suburban office property previously held for sale. (See Note 3: Recent Transactions – Real Estate Held for Sale/Discontinued Operations/Dispositions).

Mortgages, Loans Payable and Other Obligations

The Company has other mortgages, loans payable and other obligations which consist of various loans collateralized by certain of the Company’s rental properties. Payments on mortgages, loans payable and other obligations are generally due in monthly installments of principal and interest, or interest only.

Debt Strategy

The Company intends to utilize a combination of corporate and property level indebtedness. The Company will seek to refinance or retire its debt obligations at maturity with either available proceeds received from the Company’s planned non-strategic asset sales, as well as with new corporate or property level indebtedness on or before the applicable maturity dates. If it cannot raise sufficient proceeds to retire the maturing debt, the Company may draw on its revolving credit facility to retire the maturing indebtedness, which would reduce the future availability of funds under such facility. As of February 15, 2023, the Company had outstanding borrowings of \$4.0 million under its revolving credit facility. The Company is continually evaluating its financing and refinancing options, including the issuance of additional, or exchange of current, unsecured debt or common and preferred stock, and/or obtaining additional mortgage debt of the Operating Partnership, some or all of which may be completed in 2023. The Company currently anticipates that its available cash and cash equivalents, cash flows from operating activities and proceeds from the sale of real estate assets and joint ventures investments, together with cash available from borrowings and other sources, will be adequate to meet the Company’s capital and liquidity needs in the short term. However, if these sources of funds are insufficient or unavailable, due to current economic conditions or otherwise, or if capital needs to fund acquisition and development opportunities in the multifamily rental sector arise, the Company’s ability to make the expected distributions discussed in “REIT Restrictions” above may be adversely affected.

Equity Financing and Registration Statements

Common Equity

The following table presents the changes in the General Partner's issued and outstanding shares of common stock and the Operating Partnership's common units for the years ended December 31, 2022 and 2021, respectively.

	Common Stock	Common Units/Vested LTIP Units	Total
Outstanding at January 1, 2022	90,948,008	9,013,534	99,961,542
Restricted stock issued	49,784	—	49,784
Common units redeemed for common stock	11,508	(11,508)	—
Common units/vested LTIPs	181,199	—	181,199
Conversion of LTIP units for common units	—	228,579	228,579
Vested RSU/LTIP units	—	181,000	181,000
Cancellation of restricted stock	(51,000)	—	(51,000)
Shares issued under Dividend Reinvestment and Stock Purchase Plan	2,150	—	2,150
Redemption of common units	—	(110,084)	(110,084)
Outstanding at December 31, 2022	91,141,649	9,301,521	100,443,170

	Common Stock	Common Units/Vested LTIP Units	Total
Outstanding at January 1, 2021	90,712,417	9,649,031	100,361,448
Restricted stock issued	55,554	—	55,554
Common units redeemed for common stock	175,257	(175,257)	—
Conversion of LTIP units for common units	—	205,434	205,434
Vested RSU/LTIP units	2,501	65,176	67,677
Cancellation of restricted stock	(262)	—	(262)
Shares issued under Dividend Reinvestment and Stock Purchase Plan	2,541	—	2,541
Redemption of common units	—	(730,850)	(730,850)
Outstanding at December 31, 2021	90,948,008	9,013,534	99,961,542

Dividend Reinvestment and Stock Purchase Plan

The Company has a Dividend Reinvestment and Stock Purchase Plan (the "DRIP") which commenced in March 1999 under which approximately 5.5 million shares of the General Partner's common stock have been reserved for future issuance. The DRIP provides for automatic reinvestment of all or a portion of a participant's dividends from the General Partner's shares of common stock. The DRIP also permits participants to make optional cash investments up to \$5,000 a month without restriction and, if the Company waives this limit, for additional amounts subject to certain restrictions and other conditions set forth in the DRIP prospectus filed as part of the Company's effective registration statement on Form S-3 filed with the Securities and Exchange Commission ("SEC") for the approximately 5.5 million shares of the General Partner's common stock reserved for issuance under the DRIP.

Shelf Registration Statements

The General Partner has an effective shelf registration statement on Form S-3 filed with the SEC for an aggregate amount of \$2.0 billion in common stock, preferred stock, depositary shares, and/or warrants of the General Partner, under which \$200 million of shares of common stock have been allocated for sales pursuant to the Company's ATM Program commenced in December 2021 and no securities have been sold as of February 15, 2023.

The General Partner and the Operating Partnership also have an effective shelf registration statement on Form S-3 filed with the SEC for an aggregate amount of \$2.5 billion in common stock, preferred stock, depositary shares and guarantees of the General Partner and debt securities of the Operating Partnership, under which no securities have been sold as of February 15, 2023.

Off-Balance Sheet Arrangements

Unconsolidated Joint Venture Debt

The debt of the Company's unconsolidated joint ventures generally provides for recourse to the Company for customary matters such as intentional misuse of funds, environmental conditions and material misrepresentations. The Company has agreed to guarantee repayment of a portion of the debt of its unconsolidated joint ventures. As of December 31, 2022, the outstanding balance of such debt totaled \$188.5 million of which \$22.0 million was guaranteed by the Company.

The Company's off-balance sheet arrangements are further discussed in Note 4: Investments in Unconsolidated Joint Ventures to the Financial Statements.

Funds from Operations

Funds from operations ("FFO") (available to common stock and unit holders) is defined as net income (loss) before noncontrolling interests in Operating Partnership, computed in accordance with GAAP, excluding gains or losses from depreciable rental property transactions (including both acquisitions and dispositions), and impairments related to depreciable rental property, plus real estate-related depreciation and amortization. The Company believes that FFO is helpful to investors as one of several measures of the performance of an equity REIT. The Company further believes that as FFO excludes the effect of depreciation, gains (or losses) from property transactions and impairments related to depreciable rental property (all of which are based on historical costs which may be of limited relevance in evaluating current performance), FFO can facilitate comparison of operating performance between equity REITs.

FFO should not be considered as an alternative to net income available to common shareholders as an indication of the Company's performance or to cash flows as a measure of liquidity. FFO presented herein is not necessarily comparable to FFO presented by other real estate companies due to the fact that not all real estate companies use the same definition. However, the Company's FFO is comparable to the FFO of real estate companies that use the current definition of the National Association of Real Estate Investment Trusts ("NAREIT").

As the Company considers its primary earnings measure, net income available to common shareholders, as defined by GAAP, to be the most comparable earnings measure to FFO, the following table presents a reconciliation of net income available to common shareholders to FFO, as calculated in accordance with NAREIT's current definition, for the years ended December 31, 2022, 2021 and 2020 (*in thousands*):

	2022	Year Ended December 31, 2021	2020
Net income (loss) available to common shareholders	\$ (52,066)	\$ (119,042)	\$ (51,387)
Add (deduct): Noncontrolling interests in Operating Partnership	(5,202)	(15,739)	(13,830)
Noncontrolling interests in discontinued operations	(72)	3,860	8,431
Real estate-related depreciation and amortization on continuing operations (a)	120,584	118,835	131,236
Real estate-related depreciation and amortization on discontinued operations	889	2,555	6,386
Property impairments on continuing operations	94,811	13,467	36,582
Impairment of unconsolidated joint venture investment (included in Equity in earnings)	—	(2)	2,562
Gain on sale from unconsolidated joint ventures	(7,677)	1,886	(35,184)
Continuing operations: Realized (gains) losses and unrealized (gains) losses on disposition of rental property, net	(66,116)	(3,022)	(2,656)
Discontinued operations: Realized (gains) losses and unrealized (gains) losses on disposition of rental property, net	4,440	(25,552)	(14,026)
Funds from operations available to common stock and Operating Partnership unitholders (b)	\$ 89,591	\$ (22,754)	\$ 68,114

- (a) Includes the Company's share from unconsolidated joint ventures, and adjustments for noncontrolling interests, of \$10.4 million, \$10.1 million and \$12.4 million for the years ended December 31, 2022, 2021 and 2020, respectively. Excludes non-real estate-related depreciation and amortization of \$1,328, \$1,304 and \$1,610 for the years ended December 31, 2022, 2021 and 2020, respectively.
- (b) Net income available to common shareholders in 2022, 2021 and 2020 included \$9.4 million, \$23.7 million and \$16.8 million, respectively, of land impairment charges and \$94.8 million, \$2.1 million and \$5.8 million, respectively, from a gain on disposition of developable land, which are included in the calculation to arrive at funds from operations as such gains and charges relate to non-depreciable assets.

ITEM 7A. QUANTITATIVE AND QUALITATIVE DISCLOSURES ABOUT MARKET RISK

The Company is exposed to market risk from its indebtedness primarily from loss resulting from interest rate risk. Changes in the general level of interest rates prevailing in the financial markets may affect the spread between the Company's yield on invested assets and cost of funds and, in turn, its ability to make distributions or payments to its investors. The Company manages its exposure to interest rate risk by utilizing fixed rate indebtedness or by hedging the majority of its floating rate indebtedness with interest rate swaps or caps, as appropriate.

Approximately \$1.8 billion of the Company's long-term debt as of December 31, 2022 bears interest at fixed rates and therefore the fair value of these instruments is affected by changes in market interest rates. The effective interest rates on the Company's variable rate debt as of December 31, 2022 ranged from LIBOR/SOFR plus 141.0 basis points to LIBOR/SOFR plus 340.0 basis points. Assuming interest-rate swaps and caps are not in effect as of December 31, 2022, if market rates of interest on the Company's variable rate debt increased or decreased by 100 basis points, then the increase or decrease in interest costs on the Company's variable rate debt would be approximately \$1.5 million annually. As of December 31, 2022, the Company's indebtedness with an aggregate principal balance of \$1.8 billion had an estimated aggregate fair value of \$1.6 billion and if market rates of interest increased or decreased by 100 basis points, the fair value of the Company's fixed rate debt as of December 31, 2022 would be approximately \$52.6 million higher or lower, respectively.

The following table summarizes the principal cash flows (in thousands) based upon maturity dates of the debt obligations and the related weighted average interest rates by expected maturity dates.

December 31, 2022											
Debt, including current portion											
(\$s in thousands)	2023	2024	2025	2026	2027	Thereafter	Sub-total	Other (a)	Total	Fair Value	
Fixed Rate	\$ 61,045	\$ 610,361	\$ 8,384	\$ 428,780	\$ 313,477	\$ 342,441	\$ 1,764,488	\$ (7,180)	\$ 1,757,308	\$	1,635,357
Average Interest Rate	3.59 %	5.02 %	3.39 %	4.00 %	3.66 %	3.98 %			4.34 %		
Variable Rate	\$ 84,000	\$ —	\$ —	\$ 63,000	\$ —	\$ —	\$ 147,000	\$ (331)	\$ 146,669	\$	146,669

(a) Adjustment for unamortized debt discount/premium, net, unamortized deferred financing costs, net, and unamortized mark-to-market, net, as of December 31, 2022.

While the Company has not experienced any significant credit losses, in the event of a significant rising interest rate environment and/or economic downturn, tenant vacancies or defaults could increase and result in losses to the Company which could adversely affect its operating results and liquidity, including its ability to pay its debt obligations.

ITEM 8. FINANCIAL STATEMENTS AND SUPPLEMENTARY DATA

The Consolidated Financial Statements of the Company and the Report of PricewaterhouseCoopers LLP, together with the notes to the Consolidated Financial Statements of the Company, as set forth in the index in Item 15: Exhibits and Financial Statements, are filed under this Item 8: Financial Statements and Supplementary Data and are incorporated herein by reference.

ITEM 9. CHANGES IN AND DISAGREEMENTS WITH ACCOUNTANTS ON ACCOUNTING AND FINANCIAL DISCLOSURE

None.

ITEM 9A. CONTROLS AND PROCEDURES

Veris Residential, Inc.

Disclosure Controls and Procedures. The General Partner's management, with the participation of the General Partner's chief executive officer and chief financial officer, has evaluated the effectiveness of the General Partner's disclosure controls and procedures (as such term is defined in Rules 13a-15(e) and 15d-15(e) under the Securities Exchange Act of 1934, as amended (the "Exchange Act")) as of the end of the period covered by this report. Based on such evaluation, the General Partner's chief executive officer and chief financial officer have concluded that, as of the end of such period, the General Partner's disclosure controls and procedures were effective in recording, processing, summarizing and reporting, on a timely basis, information required to be disclosed by the General Partner in the reports that it files or submits under the Exchange Act.

Management's Report on Internal Control Over Financial Reporting. Internal control over financial reporting, as such term is defined in Rules 13a-15(f) and 15d-15(f) under the Exchange Act, is a process designed by, or under the supervision of, the General Partner's chief executive officer and chief financial officer, or persons performing similar functions, and effected by the General Partner's board of directors, management and other personnel, to provide reasonable assurance regarding the reliability of financial reporting and the preparation of financial statements for external purposes in accordance with generally accepted accounting principles. The General Partner's management, with the participation of the General Partner's chief executive officer and chief financial officer, has established and maintained policies and procedures designed to maintain the adequacy of the General Partner's internal control over financial reporting, and includes those policies and procedures that:

- (1) Pertain to the maintenance of records that in reasonable detail accurately and fairly reflect the transactions and dispositions of the assets of the General Partner;
- (2) Provide reasonable assurance that transactions are recorded as necessary to permit preparation of financial statements in accordance with generally accepted accounting principles, and that receipts and expenditures of the General Partner are being made only in accordance with authorizations of management and directors of the General Partner; and
- (3) Provide reasonable assurance regarding prevention or timely detection of unauthorized acquisition, use or disposition of the General Partner's assets that could have a material effect on the financial statements.

The General Partner's management has evaluated the effectiveness of the General Partner's internal control over financial reporting as of December 31, 2022 based on the criteria established in a report entitled *Internal Control—Integrated Framework*, issued by the Committee of Sponsoring Organizations of the Treadway Commission (COSO) in 2013. Based on our assessment and those criteria, the General Partner's management has concluded that the General Partner's internal control over financial reporting was effective as of December 31, 2022.

Because of its inherent limitations, internal control over financial reporting may not prevent or detect misstatements. Also, projections of any evaluation of effectiveness to future periods are subject to the risk that controls may become inadequate because of changes in conditions, or that the degree or compliance with the policies or procedures may deteriorate.

The effectiveness of the General Partner's internal control over financial reporting as of December 31, 2022 has been audited by PricewaterhouseCoopers LLP, an independent registered public accounting firm, as stated in their report which appears herein.

Changes In Internal Control Over Financial Reporting. There have not been any changes in the General Partner's internal control over financial reporting (as such term is defined in Rules 13a-15(f) and 15d-15(f) under the Exchange Act) during the fourth fiscal quarter to which this report relates that have materially affected, or are reasonably likely to materially affect, the General Partner's internal control over financial reporting.

Veris Residential, L.P.

Disclosure Controls and Procedures. The General Partner's management, with the participation of the General Partner's chief executive officer and chief financial officer, has evaluated the effectiveness of the Operating Partnership's disclosure controls and procedures (as such term is defined in Rules 13a-15(e) and 15d-15(e) under the Exchange Act) as of the end of the period covered by this report. Based on such evaluation, the General Partner's chief executive officer and chief financial officer have concluded that, as of the end of such period, the Operating Partnership's disclosure controls and

procedures were effective in recording, processing, summarizing and reporting, on a timely basis, information required to be disclosed by the Operating Partnership in the reports that it files or submits under the Exchange Act.

Management's Report on Internal Control Over Financial Reporting. Internal control over financial reporting, as such term is defined in Rules 13a-15(f) and 15d-15(f) under the Exchange Act, is a process designed by, or under the supervision of, the General Partner's chief executive officer and chief financial officer, or persons performing similar functions, and effected by the General Partner's board of directors, management and other personnel, to provide reasonable assurance regarding the reliability of financial reporting and the preparation of financial statements for external purposes in accordance with generally accepted accounting principles. The General Partner's management, with the participation of the General Partner's chief executive officer and chief financial officer, has established and maintained policies and procedures designed to maintain the adequacy of the Operating Partnership's internal control over financial reporting, and includes those policies and procedures that:

- (1) Pertain to the maintenance of records that in reasonable detail accurately and fairly reflect the transactions and dispositions of the assets of the Operating Partnership;
- (2) Provide reasonable assurance that transactions are recorded as necessary to permit preparation of financial statements in accordance with generally accepted accounting principles, and that receipts and expenditures of the Operating Partnership are being made only in accordance with authorizations of management and directors of the General Partner; and
- (3) Provide reasonable assurance regarding prevention or timely detection of unauthorized acquisition, use or disposition of the Operating Partnership's assets that could have a material effect on the financial statements.

The General Partner's management has evaluated the effectiveness of the Operating Partnership's internal control over financial reporting as of December 31, 2022 based on the criteria established in a report entitled *Internal Control—Integrated Framework*, issued by the Committee of Sponsoring Organizations of the Treadway Commission (COSO) in 2013. Based on our assessment and those criteria, the General Partner's management has concluded that the Operating Partnership's internal control over financial reporting was effective as of December 31, 2022.

Because of its inherent limitations, internal control over financial reporting may not prevent or detect misstatements. Also, projections of any evaluation of effectiveness to future periods are subject to the risk that controls may become inadequate because of changes in conditions, or that the degree or compliance with the policies or procedures may deteriorate.

The effectiveness of the Operating Partnership's internal control over financial reporting as of December 31, 2022 has been audited by PricewaterhouseCoopers LLP, an independent registered public accounting firm, as stated in their report which appears herein.

Changes In Internal Control Over Financial Reporting. There have not been any changes in the Operating Partnership's internal control over financial reporting (as such term is defined in Rules 13a-15(f) and 15d-15(f) under the Exchange Act) during the fourth fiscal quarter to which this report relates that have materially affected, or are reasonably likely to materially affect, the Operating Partnership's internal control over financial reporting.

ITEM 9B. OTHER INFORMATION

Not Applicable.

ITEM 9C. DISCLOSURE REGARDING FOREIGN JURISDICTIONS THAT PREVENT INSPECTIONS

Not Applicable.

PART III

ITEM 10. DIRECTORS, EXECUTIVE OFFICERS AND CORPORATE GOVERNANCE

The information required by Item 10 will be set forth in the General Partner's definitive proxy statement for its annual meeting of shareholders expected to be held on June 14, 2023, and is incorporated herein by reference.

ITEM 11. EXECUTIVE COMPENSATION

The information required by Item 11 will be set forth in the General Partner's definitive proxy statement for its annual meeting of shareholders expected to be held on June 14, 2023, and is incorporated herein by reference.

ITEM 12. SECURITY OWNERSHIP OF CERTAIN BENEFICIAL OWNERS AND MANAGEMENT AND RELATED STOCKHOLDER MATTERS

The information required by Item 12 will be set forth in the General Partner's definitive proxy statement for its annual meeting of shareholders expected to be held on June 14, 2023, and is incorporated herein by reference.

ITEM 13. CERTAIN RELATIONSHIPS AND RELATED TRANSACTIONS, AND DIRECTOR INDEPENDENCE

The information required by Item 13 will be set forth in the General Partner's definitive proxy statement for its annual meeting of shareholders expected to be held on June 14, 2023, and is incorporated herein by reference.

ITEM 14. PRINCIPAL ACCOUNTING FEES AND SERVICES

The information required by Item 14 will be set forth in the General Partner's definitive proxy statement for its annual meeting of shareholders expected to be held on June 14, 2023, and is incorporated herein by reference.

PART IV

ITEM 15. EXHIBITS AND FINANCIAL STATEMENT SCHEDULES

(a) 1. All Financial Statements

Reports of Independent Registered Public Accounting Firm (PCAOB ID 238)

Consolidated Balance Sheets as of December 31, 2022 and 2021

Consolidated Statements of Operations for the Years Ended December 31, 2022, 2021, and 2020.

Consolidated Statements of Comprehensive Income for the Years Ended December 31, 2022, 2021 and 2020

Consolidated Statements of Changes in Equity for the Years Ended December 31, 2022, 2021 and 2020

Consolidated Statements of Cash Flows for the Years Ended December 31, 2022, 2021 and 2020

Notes to Consolidated Financial Statements

(a) 2. Financial Statement Schedules

(i) Veris Residential, Inc. and Veris Residential, L.P.:

Schedule III – Real Estate Investments and Accumulated Depreciation as of December 31, 2022 with reconciliations for the years ended December 31, 2022, 2021 and 2020.

All other schedules are omitted because they are not required or the required information is shown in the financial statements or notes thereto.

(a) 3. Exhibits

The exhibits required by this item are set forth on the Exhibit Index attached hereto.

ITEM 16. FORM 10-K SUMMARY

Not Applicable

Report of Independent Registered Public Accounting Firm

To the Board of Directors and Stockholders of Veris Residential, Inc.

Opinions on the Financial Statements and Internal Control over Financial Reporting

We have audited the accompanying consolidated balance sheets of Veris Residential, Inc. and its subsidiaries (the “Company”) as of December 31, 2022 and 2021, and the related consolidated statements of operations, of comprehensive income, of changes in equity and of cash flows for each of the three years in the period ended December 31, 2022, including the related notes and financial statement schedule listed in the index appearing under Item 15(a)(2) (collectively referred to as the “consolidated financial statements”). We also have audited the Company's internal control over financial reporting as of December 31, 2022, based on criteria established in *Internal Control - Integrated Framework* (2013) issued by the Committee of Sponsoring Organizations of the Treadway Commission (COSO).

In our opinion, the consolidated financial statements referred to above present fairly, in all material respects, the financial position of the Company as of December 31, 2022 and 2021, and the results of its operations and its cash flows for each of the three years in the period ended December 31, 2022 in conformity with accounting principles generally accepted in the United States of America. Also in our opinion, the Company maintained, in all material respects, effective internal control over financial reporting as of December 31, 2022, based on criteria established in *Internal Control - Integrated Framework* (2013) issued by the COSO.

Basis for Opinions

The Company's management is responsible for these consolidated financial statements, for maintaining effective internal control over financial reporting, and for its assessment of the effectiveness of internal control over financial reporting, included in Management's Report on Internal Control Over Financial Reporting appearing under Item 9A. Our responsibility is to express opinions on the Company's consolidated financial statements and on the Company's internal control over financial reporting based on our audits. We are a public accounting firm registered with the Public Company Accounting Oversight Board (United States) (PCAOB) and are required to be independent with respect to the Company in accordance with the U.S. federal securities laws and the applicable rules and regulations of the Securities and Exchange Commission and the PCAOB.

We conducted our audits in accordance with the standards of the PCAOB. Those standards require that we plan and perform the audits to obtain reasonable assurance about whether the consolidated financial statements are free of material misstatement, whether due to error or fraud, and whether effective internal control over financial reporting was maintained in all material respects.

Our audits of the consolidated financial statements included performing procedures to assess the risks of material misstatement of the consolidated financial statements, whether due to error or fraud, and performing procedures that respond to those risks. Such procedures included examining, on a test basis, evidence regarding the amounts and disclosures in the consolidated financial statements. Our audits also included evaluating the accounting principles used and significant estimates made by management, as well as evaluating the overall presentation of the consolidated financial statements. Our audit of internal control over financial reporting included obtaining an understanding of internal control over financial reporting, assessing the risk that a material weakness exists, and testing and evaluating the design and operating effectiveness of internal control based on the assessed risk. Our audits also included performing such other procedures as we considered necessary in the circumstances. We believe that our audits provide a reasonable basis for our opinions.

Definition and Limitations of Internal Control over Financial Reporting

A company's internal control over financial reporting is a process designed to provide reasonable assurance regarding the reliability of financial reporting and the preparation of financial statements for external purposes in accordance with generally accepted accounting principles. A company's internal control over financial reporting includes those policies and procedures that (i) pertain to the maintenance of records that, in reasonable detail, accurately and fairly reflect the transactions and dispositions of the assets of the company; (ii) provide reasonable assurance that transactions are recorded as necessary to permit preparation of financial statements in accordance with generally accepted accounting principles, and that receipts and expenditures of the company are being made only in accordance with authorizations of management and directors of the company; and (iii) provide reasonable assurance regarding prevention or timely detection of unauthorized acquisition, use, or disposition of the company's assets that could have a material effect on the financial statements.

Because of its inherent limitations, internal control over financial reporting may not prevent or detect misstatements. Also, projections of any evaluation of effectiveness to future periods are subject to the risk that controls may become inadequate because of changes in conditions, or that the degree of compliance with the policies or procedures may deteriorate.

Critical Audit Matters

The critical audit matters communicated below are matters arising from the current period audit of the consolidated financial statements that were communicated or required to be communicated to the audit committee and that (i) relate to accounts or disclosures that are material to the consolidated financial statements and (ii) involved our especially challenging, subjective, or complex judgments. The communication of critical audit matters does not alter in any way our opinion on the consolidated financial statements, taken as a whole, and we are not, by communicating the critical audit matters below, providing separate opinions on the critical audit matters or on the accounts or disclosures to which they relate.

Impairment Assessment of Rental Property Held for Use

As described in Note 2 to the consolidated financial statements, the Company's net investment in rental property was \$3.6 billion as of December 31, 2022. On a periodic basis, management assesses whether there are any indicators that the value of the Company's rental properties held for use may be impaired. A property's value is impaired only if management's estimate of the aggregate future cash flows (undiscounted and without interest charges) to be generated by the property over its estimated holding period is less than the carrying value of the property. If there are different possible scenarios for a property, the Company will take a probability weighted approach to estimating future cash flow scenarios. To the extent impairment has occurred, the impairment loss is measured as the excess of the carrying value of the property over the fair value of the property. Management's estimates of aggregate future cash flows expected to be generated and estimated fair values for each property are based on a number of assumptions, including but not limited to estimated holding periods, outcome probabilities, market capitalization rates and discount rates, if applicable.

The principal considerations for our determination that performing procedures relating to the impairment assessment of rental property held for use is a critical audit matter are (i) the high degree of auditor judgment and subjectivity involved in performing procedures relating to management's estimates of the aggregate future cash flows and fair value used in the impairment assessment of rental property held for use, due to the significant judgment by management when developing these estimates; (ii) the significant audit effort in evaluating the significant assumptions related to estimated holding periods, outcome probabilities, market capitalization rates and discount rates used in estimating the aggregate future cash flows and fair value used in the impairment assessment of rental property held for use ; and (iii) the audit effort involved the use of professionals with specialized skill and knowledge.

Addressing the matter involved performing procedures and evaluating audit evidence in connection with forming our overall opinion on the consolidated financial statements. These procedures included testing the effectiveness of controls relating to management's estimates of the aggregate future cash flows and fair value used in the impairment assessment of rental property held for use, including controls over the reasonableness of the significant assumptions used in the estimates. These procedures also included, among others, testing management's process by (i) evaluating the appropriateness of the methods used to estimate the aggregate future cash flows and fair value; (ii) testing the completeness and accuracy of data provided by management; and (iii) evaluating the reasonableness of significant assumptions related to estimated holding periods, outcome probabilities, market capitalization rates and discount rates used in estimating the aggregate future cash flows and fair value used in the impairment assessment of rental property held for use. Evaluating the reasonableness of these significant assumptions involved considering the past performance of the assets, market data for similar investments, and whether this evidence was consistent with evidence obtained in other areas of the audit. For a sample of rental properties, professionals with specialized skill and knowledge were used to assist in evaluating the reasonableness of estimates of aggregate future cash flows, market capitalization rates and discount rates used in the impairment assessment of rental property held for use.

Estimated Future Redemption Value of Redeemable Non-controlling Interest – Valuation of the Veris Residential Trust Real Estate Portfolio

As described in Note 14 to the consolidated financial statements, the Company's redeemable non-controlling interest balance in Veris Residential Trust ("VRT"), a consolidated subsidiary, was \$475 million and the estimated future redemption value of Rockpoint's Preferred Units was approximately \$475.2 million as of December 31, 2022. Management determines the redemption value of these interests by hypothetically liquidating VRT at net asset value which represents the fair value of the VRT real estate portfolio less the principal of the debt through the applicable waterfall provisions of the investment agreement. Management estimates net asset value based on unobservable inputs after considering the assumptions that market participants would make in valuing the real estate assets of VRT which is the basis for pricing the future redemption value of the Rockpoint interests. Management estimates the net asset value of VRT by (i) applying a discount rate to the estimated future cash flows for properties under development during the period under construction and then applying a direct capitalization method to the estimated stabilized cash flows, (ii) using the direct capitalization method by applying a capitalization rate to the projected net operating income for operating properties, and

(iii) estimating per-unit market value rate assumptions for developable land holdings based on development rights or plans available for the land. Estimated future cash flows used in such analyses are based on management's business plan for each respective property including capital expenditures, management's views of market and economic conditions, and considers items such as current and future rental rates, occupancies and market transactions for comparable properties.

The principal considerations for our determination that performing procedures relating to the estimated future redemption value of redeemable non-controlling interest - valuation of the VRT real estate portfolio is a critical audit matter are (i) the high degree of auditor judgment and subjectivity in performing procedures and evaluating audit evidence relating to the valuation of the VRT real estate portfolio due to the significant judgment by management when developing these estimates; (ii) the significant audit effort in evaluating the significant assumptions related to capitalization rates for operating properties and properties under development and per-unit market value rate assumptions for developable land holdings; and (iii) the audit effort involved the use of professionals with specialized skill and knowledge.

Addressing the matter involved performing procedures and evaluating audit evidence in connection with forming our overall opinion on the consolidated financial statements. These procedures included testing the effectiveness of controls relating to the estimated future redemption value of redeemable non-controlling interest - valuation of the VRT real estate portfolio, including controls over the reasonableness of the significant assumptions related to capitalization rates and per-unit market value rate assumptions. These procedures also included, among others, testing management's process by (i) evaluating the appropriateness of the methods used to estimate the value of the VRT real estate portfolio; (ii) evaluating the reasonableness of significant assumptions related to capitalization rates for operating properties and properties under development and per-unit market value rate assumptions for developable land holdings; and (iii) testing the completeness and accuracy of data provided by management. For a sample of properties within the VRT real estate portfolio, professionals with specialized skill and knowledge were used to assist in evaluating the reasonableness of management's significant assumptions related to capitalization rates and per-unit market value rate assumptions. Evaluating the reasonableness of these significant assumptions related to the valuation of the VRT real estate portfolio involved considering the past performance of the properties, market data for similar investments, and whether this evidence was consistent with evidence obtained in other areas of the audit.

/s/ PricewaterhouseCoopers LLP
New York, New York
February 21, 2023

We have served as the Company's auditor since 1994.

Report of Independent Registered Public Accounting Firm

To the Partners of Veris Residential, L.P.

Opinions on the Financial Statements and Internal Control over Financial Reporting

We have audited the accompanying consolidated balance sheets of Veris Residential, L.P. and its subsidiaries (the “Company”) as of December 31, 2022 and 2021, and the related consolidated statements of operations, of comprehensive income, of changes in equity and of cash flows for each of the three years in the period ended December 31, 2022, including the related notes and financial statement schedule listed in the index appearing under Item 15(a)(2) (collectively referred to as the “consolidated financial statements”). We also have audited the Company's internal control over financial reporting as of December 31, 2022, based on criteria established in *Internal Control - Integrated Framework* (2013) issued by the Committee of Sponsoring Organizations of the Treadway Commission (COSO).

In our opinion, the consolidated financial statements referred to above present fairly, in all material respects, the financial position of the Company as of December 31, 2022 and 2021, and the results of its operations and its cash flows for each of the three years in the period ended December 31, 2022 in conformity with accounting principles generally accepted in the United States of America. Also in our opinion, the Company maintained, in all material respects, effective internal control over financial reporting as of December 31, 2022, based on criteria established in *Internal Control - Integrated Framework* (2013) issued by the COSO.

Basis for Opinions

The Company's management is responsible for these consolidated financial statements, for maintaining effective internal control over financial reporting, and for its assessment of the effectiveness of internal control over financial reporting, included in Management's Report on Internal Control Over Financial Reporting appearing under Item 9A. Our responsibility is to express opinions on the Company's consolidated financial statements and on the Company's internal control over financial reporting based on our audits. We are a public accounting firm registered with the Public Company Accounting Oversight Board (United States) (PCAOB) and are required to be independent with respect to the Company in accordance with the U.S. federal securities laws and the applicable rules and regulations of the Securities and Exchange Commission and the PCAOB.

We conducted our audits in accordance with the standards of the PCAOB. Those standards require that we plan and perform the audits to obtain reasonable assurance about whether the consolidated financial statements are free of material misstatement, whether due to error or fraud, and whether effective internal control over financial reporting was maintained in all material respects.

Our audits of the consolidated financial statements included performing procedures to assess the risks of material misstatement of the consolidated financial statements, whether due to error or fraud, and performing procedures that respond to those risks. Such procedures included examining, on a test basis, evidence regarding the amounts and disclosures in the consolidated financial statements. Our audits also included evaluating the accounting principles used and significant estimates made by management, as well as evaluating the overall presentation of the consolidated financial statements. Our audit of internal control over financial reporting included obtaining an understanding of internal control over financial reporting, assessing the risk that a material weakness exists, and testing and evaluating the design and operating effectiveness of internal control based on the assessed risk. Our audits also included performing such other procedures as we considered necessary in the circumstances. We believe that our audits provide a reasonable basis for our opinions.

Definition and Limitations of Internal Control over Financial Reporting

A company's internal control over financial reporting is a process designed to provide reasonable assurance regarding the reliability of financial reporting and the preparation of financial statements for external purposes in accordance with generally accepted accounting principles. A company's internal control over financial reporting includes those policies and procedures that (i) pertain to the maintenance of records that, in reasonable detail, accurately and fairly reflect the transactions and dispositions of the assets of the company; (ii) provide reasonable assurance that transactions are recorded as necessary to permit preparation of financial statements in accordance with generally accepted accounting principles, and that receipts and expenditures of the company are being made only in accordance with authorizations of management and directors of the company; and (iii) provide reasonable assurance regarding prevention or timely detection of unauthorized acquisition, use, or disposition of the company's assets that could have a material effect on the financial statements.

Because of its inherent limitations, internal control over financial reporting may not prevent or detect misstatements. Also, projections of any evaluation of effectiveness to future periods are subject to the risk that controls may become inadequate because of changes in conditions, or that the degree of compliance with the policies or procedures may deteriorate.

Critical Audit Matters

The critical audit matters communicated below are matters arising from the current period audit of the consolidated financial statements that were communicated or required to be communicated to the audit committee and that (i) relate to accounts or disclosures that are material to the consolidated financial statements and (ii) involved our especially challenging, subjective, or complex judgments. The communication of critical audit matters does not alter in any way our opinion on the consolidated financial statements, taken as a whole, and we are not, by communicating the critical audit matters below, providing separate opinions on the critical audit matters or on the accounts or disclosures to which they relate.

Impairment Assessment of Rental Property Held for Use

As described in Note 2 to the consolidated financial statements, the Company's net investment in rental property was \$3.6 billion as of December 31, 2022. On a periodic basis, management assesses whether there are any indicators that the value of the Company's rental properties held for use may be impaired. A property's value is impaired only if management's estimate of the aggregate future cash flows (undiscounted and without interest charges) to be generated by the property over its estimated holding period is less than the carrying value of the property. If there are different possible scenarios for a property, the Company will take a probability weighted approach to estimating future cash flow scenarios. To the extent impairment has occurred, the impairment loss is measured as the excess of the carrying value of the property over the fair value of the property. Management's estimates of aggregate future cash flows expected to be generated and estimated fair values for each property are based on a number of assumptions, including but not limited to estimated holding periods, outcome probabilities, market capitalization rates and discount rates, if applicable.

The principal considerations for our determination that performing procedures relating to the impairment assessment of rental property held for use is a critical audit matter are (i) the high degree of auditor judgment and subjectivity involved in performing procedures relating to management's estimates of the aggregate future cash flows and fair value used in the impairment assessment of rental property held for use, due to the significant judgment by management when developing these estimates; (ii) the significant audit effort in evaluating the significant assumptions related to estimated holding periods, outcome probabilities, market capitalization rates and discount rates used in estimating the aggregate future cash flows and fair value used in the impairment assessment of rental property held for use ; and (iii) the audit effort involved the use of professionals with specialized skill and knowledge.

Addressing the matter involved performing procedures and evaluating audit evidence in connection with forming our overall opinion on the consolidated financial statements. These procedures included testing the effectiveness of controls relating to management's estimates of the aggregate future cash flows and fair value used in the impairment assessment of rental property held for use, including controls over the reasonableness of the significant assumptions used in the estimates. These procedures also included, among others, testing management's process by (i) evaluating the appropriateness of the methods used to estimate the aggregate future cash flows and fair value; (ii) testing the completeness and accuracy of data provided by management; and (iii) evaluating the reasonableness of significant assumptions related to estimated holding periods, outcome probabilities, market capitalization rates and discount rates used in estimating the aggregate future cash flows and fair value used in the impairment assessment of rental property held for use. Evaluating the reasonableness of these significant assumptions involved considering the past performance of the assets, market data for similar investments, and whether this evidence was consistent with evidence obtained in other areas of the audit. For a sample of rental properties, professionals with specialized skill and knowledge were used to assist in evaluating the reasonableness of estimates of aggregate future cash flows, market capitalization rates and discount rates used in the impairment assessment of rental property held for use.

Estimated Future Redemption Value of Redeemable Non-controlling Interest – Valuation of the Veris Residential Trust Real Estate Portfolio

As described in Note 14 to the consolidated financial statements, the Company's redeemable non-controlling interest balance in Veris Residential Trust ("VRT"), a consolidated subsidiary, was \$475 million and the estimated future redemption value of Rockpoint's Preferred Units was approximately \$475.2 million as of December 31, 2022. Management determines the redemption value of these interests by hypothetically liquidating VRT at net asset value which represents the fair value of the VRT real estate portfolio less the principal of the debt through the applicable waterfall provisions of the investment agreement. Management estimates net asset value based on unobservable inputs after considering the assumptions that market participants would make in valuing the real estate assets of VRT which is the basis for pricing the future redemption value of the Rockpoint interests. Management estimates the net asset value of VRT by (i)

applying a discount rate to the estimated future cash flows for properties under development during the period under construction and then applying a direct capitalization method to the estimated stabilized cash flows, (ii) using the direct capitalization method by applying a capitalization rate to the projected net operating income for operating properties, and (iii) estimating per-unit market value rate assumptions for developable land holdings based on development rights or plans available for the land. Estimated future cash flows used in such analyses are based on management's business plan for each respective property including capital expenditures, management's views of market and economic conditions, and considers items such as current and future rental rates, occupancies and market transactions for comparable properties.

The principal considerations for our determination that performing procedures relating to the estimated future redemption value of redeemable non-controlling interest - valuation of the VRT real estate portfolio is a critical audit matter are (i) the high degree of auditor judgment and subjectivity in performing procedures and evaluating audit evidence relating to the valuation of the VRT real estate portfolio due to the significant judgment by management when developing these estimates; (ii) the significant audit effort in evaluating the significant assumptions related to capitalization rates for operating properties and properties under development and per-unit market value rate assumptions for developable land holdings; and (iii) the audit effort involved the use of professionals with specialized skill and knowledge.

Addressing the matter involved performing procedures and evaluating audit evidence in connection with forming our overall opinion on the consolidated financial statements. These procedures included testing the effectiveness of controls relating to the estimated future redemption value of redeemable non-controlling interest - valuation of the VRT real estate portfolio, including controls over the reasonableness of the significant assumptions related to capitalization rates and per-unit market value rate assumptions. These procedures also included, among others, testing management's process by (i) evaluating the appropriateness of the methods used to estimate the value of the VRT real estate portfolio; (ii) evaluating the reasonableness of significant assumptions related to capitalization rates for operating properties and properties under development and per-unit market value rate assumptions for developable land holdings; and (iii) testing the completeness and accuracy of data provided by management. For a sample of properties within the VRT real estate portfolio, professionals with specialized skill and knowledge were used to assist in evaluating the reasonableness of management's significant assumptions related to capitalization rates and per-unit market value rate assumptions. Evaluating the reasonableness of these significant assumptions related to the valuation of the VRT real estate portfolio involved considering the past performance of the properties, market data for similar investments, and whether this evidence was consistent with evidence obtained in other areas of the audit.

/s/ PricewaterhouseCoopers LLP
New York, New York
February 21, 2023

We have served as the Company's auditor since 1998.

VERIS RESIDENTIAL, INC. AND SUBSIDIARIES
CONSOLIDATED BALANCE SHEETS *(in thousands, except per share amounts)*

	December 31, 2022	December 31, 2021
ASSETS		
Rental property		
Land and leasehold interests	\$ 492,204	\$ 494,935
Buildings and improvements	3,332,315	3,375,266
Tenant improvements	122,509	106,654
Furniture, fixtures and equipment	99,094	100,011
	4,046,122	4,076,866
Less – accumulated depreciation and amortization	(631,910)	(583,416)
	3,414,212	3,493,450
Real estate held for sale, net	193,933	618,646
Net investment in rental property	3,608,145	4,112,096
Cash and cash equivalents	26,782	31,754
Restricted cash	20,867	19,701
Investments in unconsolidated joint ventures	126,158	137,772
Unbilled rents receivable, net	39,734	72,285
Deferred charges and other assets, net	96,162	151,347
Accounts receivable	2,920	2,363
Total assets	\$ 3,920,768	\$ 4,527,318
LIABILITIES AND EQUITY		
Revolving credit facility and term loans	\$ —	\$ 148,000
Mortgages, loans payable and other obligations, net	1,903,977	2,241,070
Dividends and distributions payable	110	384
Accounts payable, accrued expenses and other liabilities	72,041	134,977
Rents received in advance and security deposits	22,941	26,396
Accrued interest payable	7,131	5,760
Total liabilities	2,006,200	2,556,587
Commitments and contingencies		
Redeemable noncontrolling interests	515,231	521,313
Equity:		
Veris Residential, Inc. stockholders' equity:		
Common stock, \$0.01 par value, 190,000,000 shares authorized, 91,141,649 and 90,948,008 shares outstanding	911	909
Additional paid-in capital	2,532,182	2,530,383
Dividends in excess of net earnings	(1,301,385)	(1,249,319)
Accumulated other comprehensive income (loss)	3,977	9
Total Veris Residential, Inc. stockholders' equity	1,235,685	1,281,982
Noncontrolling interests in subsidiaries:		
Operating Partnership	126,109	127,053
Consolidated joint ventures	37,543	40,383
Total noncontrolling interests in subsidiaries	163,652	167,436
Total equity	1,399,337	1,449,418
Total liabilities and equity	\$ 3,920,768	\$ 4,527,318

The accompanying notes are an integral part of these consolidated financial statements.

VERIS RESIDENTIAL, INC. AND SUBSIDIARIES
CONSOLIDATED STATEMENTS OF OPERATIONS *(in thousands, except per share amounts)*

	Year Ended December 31,		
	2022	2021	2020
REVENUES			
Revenue from leases	\$ 284,062	\$ 276,864	\$ 266,884
Real estate services	3,581	9,596	11,390
Parking income	18,557	15,003	15,604
Hotel income	15,505	10,618	4,287
Other income	33,313	11,309	9,311
Total revenues	355,018	323,390	307,476
EXPENSES			
Real estate taxes	58,585	47,106	44,977
Utilities	14,344	14,802	13,717
Operating services	77,855	71,246	67,592
Real estate services expenses	10,549	12,857	13,555
General and administrative	56,169	57,190	71,058
Transaction-related costs	3,467	12,221	2,583
Depreciation and amortization	111,518	110,038	120,455
Property impairments	94,811	13,467	36,582
Land and other impairments, net	9,368	23,719	16,817
Total expenses	436,666	362,646	387,336
OTHER (EXPENSE) INCOME			
Interest expense	(78,040)	(65,192)	(80,991)
Interest and other investment income (loss)	729	524	43
Equity in earnings (loss) of unconsolidated joint ventures	1,200	(4,251)	(3,832)
Realized gains (losses) and unrealized gains (losses) on disposition of rental property, net	66,115	3,022	2,657
Gain on disposition of developable land	57,262	2,115	5,787
Gain (loss) on sale of unconsolidated joint venture interests	7,677	(1,886)	35,184
Gain (loss) from extinguishment of debt, net	(7,432)	(47,078)	(272)
Total other income (expense)	47,511	(112,746)	(41,424)
Income (loss) from continuing operations	(34,137)	(152,002)	(121,284)
Discontinued operations:			
Income from discontinued operations	3,692	16,911	73,660
Realized gains (losses) and unrealized gains (losses) on disposition of rental property and impairments, net	(4,440)	25,552	14,026
Total discontinued operations, net	(748)	42,463	87,686
Net income (loss)	(34,885)	(109,539)	(33,598)
Noncontrolling interests in consolidated joint ventures	3,079	4,595	2,695
Noncontrolling interests in Operating Partnership of income from continuing operations	5,202	15,739	13,831
Noncontrolling interests in Operating Partnership in discontinued operations	72	(3,860)	(8,432)
Redeemable noncontrolling interests	(25,534)	(25,977)	(25,883)
Net income (loss) available to common shareholders	\$ (52,066)	\$ (119,042)	\$ (51,387)
Basic earnings per common share:			
Income (loss) from continuing operations	\$ (0.62)	\$ (1.82)	\$ (1.57)
Discontinued operations	(0.01)	0.43	0.87
Net income (loss) available to common shareholders	\$ (0.63)	\$ (1.39)	\$ (0.70)
Diluted earnings per common share:			
Income (loss) from continuing operations	\$ (0.62)	\$ (1.82)	\$ (1.57)
Discontinued operations	(0.01)	0.43	0.87
Net income (loss) available to common shareholders	\$ (0.63)	\$ (1.39)	\$ (0.70)
Basic weighted average shares outstanding	91,046	90,839	90,648
Diluted weighted average shares outstanding	100,265	99,893	100,260

The accompanying notes are an integral part of these consolidated financial statements.

VERIS RESIDENTIAL, INC. AND SUBSIDIARIES
CONSOLIDATED STATEMENTS OF COMPREHENSIVE INCOME *(in thousands)*

		Year Ended December 31,		
		2022	2021	2020
Net income (loss)	\$	(34,885)	\$ (109,539)	\$ (33,598)
Other comprehensive income (loss):				
Net unrealized gain (loss) on derivative instruments for interest rate swaps		4,366	10	(16)
Comprehensive income (loss)	\$	(30,519)	\$ (109,529)	\$ (33,614)
Comprehensive income (loss) attributable to noncontrolling interests in consolidated joint ventures		3,079	4,595	2,695
Comprehensive income (loss) attributable to redeemable noncontrolling interests		(25,534)	(25,977)	(25,883)
Comprehensive income (loss) attributable to noncontrolling interests in Operating Partnership		4,876	11,878	5,433
Comprehensive income (loss) attributable to common shareholders	\$	(48,098)	\$ (119,033)	\$ (51,369)

The accompanying notes are an integral part of these consolidated financial statements.

VERIS RESIDENTIAL, INC. AND SUBSIDIARIES
CONSOLIDATED STATEMENT OF CHANGES IN EQUITY *(in thousands)*

	Common Stock		Additional Paid-In Capital	Dividends in Excess of Net Earnings	Accumulated Other Comprehensive Income (Loss)	Noncontrolling Interests in Subsidiaries	Total Equity
	Shares	Par Value					
Balance at January 1, 2020	90,595 \$	906 \$	2,535,440 \$	(1,042,629) \$	(18) \$	205,776 \$	1,699,475
Net income (loss)	—	—	—	(51,387)	—	17,789	(33,598)
Common stock dividends	—	—	—	(36,261)	—	—	(36,261)
Common unit distributions	—	—	—	—	—	(3,509)	(3,509)
Redeemable noncontrolling interests	—	—	(11,814)	—	—	(27,137)	(38,951)
Change in noncontrolling interests in consolidated joint ventures	—	—	—	—	—	171	171
Redemption of common units	—	—	—	—	—	(2,693)	(2,693)
Shares issued under Dividend Reinvestment and Stock Purchase Plan	3	—	37	—	—	—	37
Directors' deferred compensation plan	61	1	290	—	—	—	291
Stock compensation	53	—	1,614	—	—	6,021	7,635
Cancellation of unvested LTIP units	—	—	—	—	—	(201)	(201)
Other comprehensive income	—	—	—	—	18	(34)	(16)
Rebalancing of ownership percentage between parent and subsidiaries	—	—	2,620	—	—	(2,620)	—
Balance at December 31, 2020	90,712 \$	907 \$	2,528,187 \$	(1,130,277) \$	— \$	193,563 \$	1,592,380
Net income (loss)	—	—	—	(119,042)	—	9,503	(109,539)
Common unit distributions	—	—	—	—	—	645	645
Redeemable noncontrolling interests	—	—	(7,290)	—	—	(26,703)	(33,993)
Change in noncontrolling interests in consolidated joint ventures	—	—	—	—	—	206	206
Redemption of common units for common stock	175	2	2,714	—	—	(2,716)	—
Redemption of common units	—	—	—	—	—	(11,357)	(11,357)
Shares issued under Dividend Reinvestment and Stock Purchase Plan	3	—	28	—	—	—	28
Directors' deferred compensation plan	—	—	314	—	—	—	314
Stock compensation	58	—	5,139	—	—	5,708	10,847
Cancellation of restricted shares	—	—	(123)	—	—	—	(123)
Other comprehensive income (loss)	—	—	—	—	9	1	10
Rebalancing of ownership percentage between parent and subsidiaries	—	—	1,414	—	—	(1,414)	—
Balance at December 31, 2021	90,948 \$	909 \$	2,530,383 \$	(1,249,319) \$	9 \$	167,436 \$	1,449,418
Net income (loss)	—	—	—	(52,066)	—	17,181	(34,885)
Common unit distributions	—	—	—	—	—	218	218
Redeemable noncontrolling interests	—	—	(5,475)	—	—	(26,082)	(31,557)
Change in noncontrolling interests in consolidated joint ventures	—	—	—	—	—	239	239
Redemption of common units for common stock	12	—	161	—	—	(161)	—
Redemption of common units	—	—	—	—	—	(1,826)	(1,826)
Shares issued under Dividend Reinvestment and Stock Purchase Plan	2	—	23	—	—	—	23
Directors' deferred compensation plan	—	—	440	—	—	—	440
Stock compensation	231	2	9,926	—	—	3,839	13,767
Cancellation of restricted shares	(51)	—	(866)	—	—	—	(866)
Other comprehensive income (loss)	—	—	—	—	3,968	398	4,366
Rebalancing of ownership percentage between parent and subsidiaries	—	—	(2,410)	—	—	2,410	—
Balance at December 31, 2022	91,142 \$	911 \$	2,532,182 \$	(1,301,385) \$	3,977 \$	163,652 \$	1,399,337

The accompanying notes are an integral part of these consolidated financial statements.

VERIS RESIDENTIAL, INC. AND SUBSIDIARIES
CONSOLIDATED STATEMENTS OF CASH FLOWS *(in thousands)*

	December 31,		
	2022	2021	2020
CASH FLOWS FROM OPERATING ACTIVITIES			
Net income (loss)	\$ (34,885)	\$ (109,539)	\$ (33,598)
Net (income) loss from discontinued operations	748	(42,463)	(87,686)
Net income (loss) from continuing operations	(34,137)	(152,002)	(121,284)
Adjustments to reconcile net income (loss) to net cash provided by			
Operating activities:			
Depreciation and amortization, including related intangible assets	111,392	107,201	117,745
Amortization of directors deferred compensation stock units	440	314	291
Amortization of stock compensation	13,767	10,847	7,635
Amortization of deferred financing costs	4,821	4,568	4,625
Amortization of debt discount and mark-to-market	—	232	(1,083)
Equity in (earnings) loss of unconsolidated joint ventures	(1,200)	4,251	3,832
Distributions of cumulative earnings from unconsolidated joint ventures	13	759	5,300
Write-off transaction-related costs	—	7,922	—
Realized (gains) losses and unrealized (gains) losses on disposition of rental property, net	(66,115)	(3,022)	(2,657)
Gain on disposition of developable land	(57,262)	(2,115)	(5,787)
Property impairments	94,811	13,467	36,582
Land and other impairments, net	9,368	23,719	16,817
(Gain) Loss from sale of investment in unconsolidated joint venture	(7,677)	1,886	(35,184)
Loss from extinguishment of debt	7,432	47,078	272
Changes in operating assets and liabilities:			
Decrease (Increase) in unbilled rents receivable, net	1,578	(7,251)	(1,311)
Increase in deferred charges, goodwill and other assets	(12,565)	(4,954)	(750)
(Increase) Decrease in accounts receivable, net	(505)	5,544	(5,117)
Increase (Decrease) in accounts payable, accrued expenses and other liabilities	328	(11,445)	(9,550)
(Decrease) Increase in rents received in advance and security deposits	(3,173)	55	(2,446)
Increase (Decrease) in accrued interest payable	1,371	258	(184)
Net cash flows provided by operating activities - continuing operations	62,687	47,312	7,746
Net cash flows provided by operating activities - discontinued operations	3,767	8,803	77,676
Net cash provided by operating activities	\$ 66,454	\$ 56,115	\$ 85,422
CASH FLOWS FROM INVESTING ACTIVITIES			
Rental property acquisitions and related intangibles	\$ (130,500)	\$ —	\$ (16,811)
Rental property additions and improvements	(51,480)	(65,101)	(138,700)
Development of rental property, other related costs and deposits	(73,189)	(211,617)	(295,892)
Proceeds from the sales of rental property and developable land	451,860	52,391	64,947
Proceeds from the sale of investments in unconsolidated joint ventures	7,677	3,865	64,773
Repayment of notes receivable	2,926	7,257	458
Investment in unconsolidated joint ventures	(162)	(1,280)	(2,959)
Distributions in excess of cumulative earnings from unconsolidated joint ventures	13,132	15,703	13,826
Net cash provided by (used in) investing activities - continuing operations	220,264	(198,782)	(310,358)
Net cash (used in) provided by investing activities - discontinued operations	(176)	645,011	338,823
Net cash provided by investing activities	\$ 220,088	\$ 446,229	\$ 28,465
CASH FLOW FROM FINANCING ACTIVITIES			
Borrowings from revolving credit facility	\$ 102,000	\$ 196,000	\$ 212,000
Repayment of revolving credit facility	(250,000)	(73,000)	(516,000)
Borrowings from term loans	—	150,000	—
Repayment of term loans	—	(150,000)	—
Repayment of senior unsecured notes	—	(573,727)	—
Proceeds from mortgages and loans payable	154,720	226,422	381,577
Repayment of mortgages, loans payable and other obligations	(245,522)	(192,995)	(86,561)
(Redemption) issuance of redeemable noncontrolling interests, net	(12,000)	—	(3,153)
Payment of early debt extinguishment costs	(5,140)	(49,874)	—
Common unit redemptions	(2,692)	(898)	(2,693)
Payment of financing costs	(6,037)	(8,874)	(1,677)
(Contributions) distributions to noncontrolling interests	24	207	171
Distributions to redeemable noncontrolling interests	(25,640)	(25,977)	(25,883)
Payment of common dividends and distributions	(61)	(475)	(60,532)
Net cash used in financing activities	\$ (290,348)	\$ (503,191)	\$ (102,751)
Net (decrease) increase in cash and cash equivalents	\$ (3,806)	\$ (847)	\$ 11,136
Cash, cash equivalents and restricted cash, beginning of period (1)	51,455	52,302	41,166
Cash, cash equivalents and restricted cash, end of period (2)	\$ 47,649	\$ 51,455	\$ 52,302

(1) Includes Restricted Cash of \$ 19,701, \$ 14,207 and \$ 15,577 as of December 31, 2021, 2020 and 2019, respectively.

(2) Includes Restricted Cash of \$ 20,867, \$ 19,701 and \$ 14,207 as of December 31, 2022, 2021 and 2020, respectively.

The accompanying notes are an integral part of these consolidated financial statements.

VERIS RESIDENTIAL, L.P. AND SUBSIDIARIES
CONSOLIDATED BALANCE SHEETS *(in thousands, except per unit amounts)*

	December 31, 2022	December 31, 2021
ASSETS		
Rental property		
Land and leasehold interests	\$ 492,204	\$ 494,935
Buildings and improvements	3,332,315	3,375,266
Tenant improvements	122,509	106,654
Furniture, fixtures and equipment	99,094	100,011
	4,046,122	4,076,866
Less – accumulated depreciation and amortization	(631,910)	(583,416)
	3,414,212	3,493,450
Real estate held for sale, net	193,933	618,646
Net investment in rental property	3,608,145	4,112,096
Cash and cash equivalents	26,782	31,754
Restricted cash	20,867	19,701
Investments in unconsolidated joint ventures	126,158	137,772
Unbilled rents receivable, net	39,734	72,285
Deferred charges and other assets, net	96,162	151,347
Accounts receivable	2,920	2,363
Total assets	\$ 3,920,768	\$ 4,527,318
LIABILITIES AND EQUITY		
Revolving credit facility and term loans	\$ —	\$ 148,000
Mortgages, loans payable and other obligations, net	1,903,977	2,241,070
Distributions payable	110	384
Accounts payable, accrued expenses and other liabilities	72,041	134,977
Rents received in advance and security deposits	22,941	26,396
Accrued interest payable	7,131	5,760
Total liabilities	2,006,200	2,556,587
Commitments and contingencies		
Redeemable noncontrolling interests	515,231	521,313
Partners' Capital:		
General Partner, 91,141,649 and 90,948,008 common units outstanding	1,163,935	1,211,790
Limited partners, 9,301,521 and 9,013,534 common units/LTIPs outstanding	193,882	197,236
Accumulated other comprehensive income (loss)	3,977	9
Total Veris Residential, L.P. partners' capital	1,361,794	1,409,035
Noncontrolling interests in consolidated joint ventures	37,543	40,383
Total equity	1,399,337	1,449,418
Total liabilities and equity	\$ 3,920,768	\$ 4,527,318

The accompanying notes are an integral part of these consolidated financial statements.

VERIS RESIDENTIAL, L.P. AND SUBSIDIARIES
CONSOLIDATED STATEMENTS OF OPERATIONS *(in thousands, except per unit amounts)*

	Year Ended December 31,		
	2022	2021	2020
REVENUES			
Revenue from leases	\$ 284,062	\$ 276,864	\$ 266,884
Real estate services	3,581	9,596	11,390
Parking income	18,557	15,003	15,604
Hotel income	15,505	10,618	4,287
Other income	33,313	11,309	9,311
Total revenues	355,018	323,390	307,476
EXPENSES			
Real estate taxes	58,585	47,106	44,977
Utilities	14,344	14,802	13,717
Operating services	77,855	71,246	67,592
Real estate services expenses	10,549	12,857	13,555
General and administrative	56,169	57,190	71,058
Transaction-related costs	3,467	12,221	2,583
Depreciation and amortization	111,518	110,038	120,455
Property impairments	94,811	13,467	36,582
Land and other impairments, net	9,368	23,719	16,817
Total expenses	436,666	362,646	387,336
OTHER (EXPENSE) INCOME			
Interest expense	(78,040)	(65,192)	(80,991)
Interest and other investment income (loss)	729	524	43
Equity in earnings (loss) of unconsolidated joint ventures	1,200	(4,251)	(3,832)
Realized gains (losses) and unrealized gains (losses) on disposition of rental property, net	66,115	3,022	2,657
Gain on disposition of developable land	57,262	2,115	5,787
Gain (loss) on sale of unconsolidated joint venture interests	7,677	(1,886)	35,184
Gain (loss) from extinguishment of debt, net	(7,432)	(47,078)	(272)
Total other income (expense)	47,511	(112,746)	(41,424)
Income (loss) from continuing operations	(34,137)	(152,002)	(121,284)
Discontinued operations:			
Income from discontinued operations	3,692	16,911	73,660
Realized gains (losses) and unrealized gains (losses) on disposition of rental property and impairments, net	(4,440)	25,552	14,026
Total discontinued operations, net	(748)	42,463	87,686
Net income (loss)	(34,885)	(109,539)	(33,598)
Noncontrolling interests in consolidated joint ventures	3,079	4,595	2,695
Redeemable noncontrolling interests	(25,534)	(25,977)	(25,883)
Net income (loss) available to common unitholders	\$ (57,340)	\$ (130,921)	\$ (56,786)
Basic earnings per common unit:			
Income (loss) from continuing operations	\$ (0.62)	\$ (1.82)	\$ (1.57)
Discontinued operations	(0.01)	0.43	0.87
Net income (loss) available to common unitholders	\$ (0.63)	\$ (1.39)	\$ (0.70)
Diluted earnings per common unit:			
Income (loss) from continuing operations	\$ (0.62)	\$ (1.82)	\$ (1.57)
Discontinued operations	(0.01)	0.43	0.87
Net income (loss) available to common unitholders	\$ (0.63)	\$ (1.39)	\$ (0.70)
Basic weighted average units outstanding	100,265	99,893	100,260
Diluted weighted average units outstanding	100,265	99,893	100,260

The accompanying notes are an integral part of these consolidated financial statements.

VERIS RESIDENTIAL, L.P. AND SUBSIDIARIES
CONSOLIDATED STATEMENTS OF COMPREHENSIVE INCOME *(in thousands)*

	Year Ended December 31,		
	2022	2021	2020
Net income (loss)	\$ (34,885)	\$ (109,539)	\$ (33,598)
Other comprehensive income (loss):			
Net unrealized gain (loss) on derivative instruments for interest rate swaps	4,366	10	(16)
Comprehensive income (loss)	\$ (30,519)	\$ (109,529)	\$ (33,614)
Comprehensive income (loss) attributable to noncontrolling interests in consolidated joint ventures	3,079	4,595	2,695
Comprehensive income (loss) attributable to redeemable noncontrolling interests	(25,534)	(25,977)	(25,883)
Comprehensive loss attributable to common unitholders	\$ (52,974)	\$ (130,911)	\$ (56,802)

The accompanying notes are an integral part of these consolidated financial statements.

VERIS RESIDENTIAL, L.P. AND SUBSIDIARIES
CONSOLIDATED STATEMENT OF CHANGES IN EQUITY *(in thousands)*

	General Partner Common Units	Limited Partner Common Units/ Vested LTIP Units	General Partner Common Unitholders	Limited Partner Common Unitholders	Accumulated Other Comprehensive Income (Loss)	Noncontrolling Interest in Consolidated Joint Ventures	Total Equity
Balance at January 1, 2020	90,595	9,612	\$ 1,427,568	\$ 224,629	\$ (18)	\$ 47,296	\$ 1,699,475
Net income (loss)	—	—	(51,387)	(5,399)	—	23,188	(33,598)
Distributions to unitholders	—	—	(36,261)	(3,509)	—	—	(39,770)
Redeemable noncontrolling interests	—	—	(11,814)	(1,254)	—	(25,883)	(38,951)
Change in noncontrolling interests in consolidated joint ventures	—	—	—	—	—	171	171
Vested LTIP Units	—	175	—	—	—	—	—
Redemption of limited partners common units	—	(138)	—	(2,693)	—	—	(2,693)
Shares issued under Dividend Reinvestment and Stock Purchase Plan	3	—	37	—	—	—	37
Directors' deferred compensation plan	61	—	291	—	—	—	291
Other comprehensive income	—	—	—	(34)	18	—	(16)
Stock compensation	53	—	1,614	6,021	—	—	7,635
Cancellation of unvested LTIP units	—	—	—	(201)	—	—	(201)
Balance at December 31, 2020	90,712	9,649	\$ 1,330,048	\$ 217,560	\$ —	\$ 44,772	\$ 1,592,380
Net income (loss)	—	—	(119,042)	(11,879)	—	21,382	(109,539)
Distributions	—	—	—	645	—	—	645
Redeemable noncontrolling interests	—	—	(7,290)	(726)	—	(25,977)	(33,993)
Change in noncontrolling interests in consolidated joint ventures	—	—	—	—	—	206	206
Redemption of limited partner common units for shares of general partner common units	175	(175)	2,716	(2,716)	—	—	—
Vested LTIP units	—	270	—	—	—	—	—
Redemption of limited partners common units	—	(731)	—	(11,357)	—	—	(11,357)
Shares issued under Dividend Reinvestment and Stock Purchase Plan	3	—	28	—	—	—	28
Directors' deferred compensation plan	—	—	314	—	—	—	314
Other comprehensive income (loss)	—	—	—	1	9	—	10
Stock compensation	58	—	5,139	5,708	—	—	10,847
Cancellation of restricted shares	—	—	(123)	—	—	—	(123)
Balance at December 31, 2021	90,948	9,013	\$ 1,211,790	\$ 197,236	\$ 9	\$ 40,383	\$ 1,449,418
Net income (loss)	—	—	(52,066)	(5,274)	—	22,455	(34,885)
Distributions	—	—	—	218	—	—	218
Redeemable noncontrolling interests	—	—	(5,475)	(548)	—	(25,534)	(31,557)
Change in noncontrolling interests in consolidated joint ventures	—	—	—	—	—	239	239
Redemption of limited partner common units for shares of general partner common units	12	(12)	161	(161)	—	—	—
Vested LTIP units	—	410	—	—	—	—	—
Redemption of limited partners common units	—	(110)	—	(1,826)	—	—	(1,826)
Shares issued under Dividend Reinvestment and Stock Purchase Plan	2	—	23	—	—	—	23
Directors' deferred compensation plan	—	—	440	—	—	—	440
Other comprehensive income (loss)	—	—	—	398	3,968	—	4,366
Stock compensation	231	—	9,928	3,839	—	—	13,767
Cancellation of restricted shares	(51)	—	(866)	—	—	—	(866)
Balance at December 31, 2022	91,142	9,301	\$ 1,163,935	\$ 193,882	\$ 3,977	\$ 37,543	\$ 1,399,337

The accompanying notes are an integral part of these consolidated financial statements.

VERIS RESIDENTIAL, L.P. AND SUBSIDIARIES
CONSOLIDATED STATEMENTS OF CASH FLOWS *(in thousands)*

	December 31,		
	2022	2021	2020
CASH FLOWS FROM OPERATING ACTIVITIES			
Net income (loss)	\$ (34,885)	\$ (109,539)	\$ (33,598)
Net (income) loss from discontinued operations	748	(42,463)	(87,686)
Net income (loss) from continuing operations	(34,137)	(152,002)	(121,284)
Adjustments to reconcile net income (loss) to net cash provided by			
Operating activities:			
Depreciation and amortization, including related intangible assets	111,392	107,201	117,745
Amortization of directors deferred compensation stock units	440	314	291
Amortization of stock compensation	13,767	10,847	7,635
Amortization of deferred financing costs	4,821	4,568	4,625
Amortization of debt discount and mark-to-market	—	232	(1,083)
Equity in (earnings) loss of unconsolidated joint ventures	(1,200)	4,251	3,832
Distributions of cumulative earnings from unconsolidated joint ventures	13	759	5,300
Write-off transaction-related costs	—	7,922	—
Realized (gains) losses and unrealized (gains) losses on disposition of rental property, net	(66,115)	(3,022)	(2,657)
Gain on disposition of developable land	(57,262)	(2,115)	(5,787)
Property impairments	94,811	13,467	36,582
Land and other impairments, net	9,368	23,719	16,817
(Gain) Loss from sale of investment in unconsolidated joint venture	(7,677)	1,886	(35,184)
Loss from extinguishment of debt	7,432	47,078	272
Changes in operating assets and liabilities:			
Decrease (Increase) in unbilled rents receivable, net	1,578	(7,251)	(1,311)
Increase in deferred charges, goodwill and other assets	(12,565)	(4,954)	(750)
(Increase) Decrease in accounts receivable, net	(505)	5,544	(5,117)
Increase (Decrease) in accounts payable, accrued expenses and other liabilities	328	(11,445)	(9,550)
(Decrease) Increase in rents received in advance and security deposits	(3,173)	55	(2,446)
Increase (Decrease) in accrued interest payable	1,371	258	(184)
Net cash flows provided by operating activities - continuing operations	62,687	47,312	7,746
Net cash flows provided by operating activities - discontinued operations	3,767	8,803	77,676
Net cash provided by operating activities	\$ 66,454	\$ 56,115	\$ 85,422
CASH FLOWS FROM INVESTING ACTIVITIES			
Rental property acquisitions and related intangibles	\$ (130,500)	\$ —	\$ (16,811)
Rental property additions and improvements	(51,480)	(65,101)	(138,700)
Development of rental property and other related costs	(73,189)	(211,617)	(295,892)
Proceeds from the sales of rental property and developable land	451,860	52,391	64,947
Proceeds from the sale of investments in unconsolidated joint ventures	7,677	3,865	64,773
Repayment of notes receivable	2,926	7,257	458
Investment in unconsolidated joint ventures	(162)	(1,280)	(2,959)
Distributions in excess of cumulative earnings from unconsolidated joint ventures	13,132	15,703	13,826
Net cash provided by (used in) investing activities - continuing operations	220,264	(198,782)	(310,358)
Net cash (used in) provided by investing activities - discontinued operations	(176)	645,011	338,823
Net cash provided by investing activities	\$ 220,088	\$ 446,229	\$ 28,465
CASH FLOW FROM FINANCING ACTIVITIES			
Borrowings from revolving credit facility	\$ 102,000	\$ 196,000	\$ 212,000
Repayment of revolving credit facility	(250,000)	(73,000)	(516,000)
Borrowings from term loans	—	150,000	—
Repayment of term loans	—	(150,000)	—
Repayment of senior unsecured notes	—	(573,727)	—
Proceeds from mortgages and loans payable	154,720	226,422	381,577
Repayment of mortgages, loans payable and other obligations	(245,522)	(192,995)	(86,561)
(Redemption) issuance of redeemable noncontrolling interests, net	(12,000)	—	(3,153)
Payment of early debt extinguishment costs	(5,140)	(49,874)	—
Common unit redemptions	(2,692)	(898)	(2,693)

Payment of financing costs		(6,037)	(8,874)	(1,677)
(Contributions) distributions to noncontrolling interests		24	207	171
Distributions to redeemable noncontrolling interests		(25,640)	(25,977)	(25,883)
Payment of distributions		(61)	(475)	(60,532)
Net cash used in financing activities	\$	(290,348)	\$ (503,191)	\$ (102,751)
Net (decrease) increase in cash and cash equivalents	\$	(3,806)	\$ (847)	\$ 11,136
Cash, cash equivalents and restricted cash, beginning of period (1)		51,455	52,302	41,166
Cash, cash equivalents and restricted cash, end of period (2)	\$	47,649	\$ 51,455	\$ 52,302

(1) Includes Restricted Cash of \$19,701, \$14,207 and \$15,577 as of December 31, 2021, 2020 and 2019, respectively

(2) Includes Restricted Cash of \$20,867, \$19,701 and \$14,207 as of December 31, 2022, 2021 and 2020, respectively.

The accompanying notes are an integral part of these consolidated financial statements.

VERIS RESIDENTIAL, INC., VERIS RESIDENTIAL, L.P. AND SUBSIDIARIES
NOTES TO CONSOLIDATED FINANCIAL STATEMENTS *(square footage, apartment unit, room, and building counts unaudited)*

1. ORGANIZATION AND BASIS OF PRESENTATION

ORGANIZATION

Veris Residential, Inc., a Maryland corporation, together with its subsidiaries (collectively, the “General Partner”), is a fully-integrated, self-administered, self-managed real estate investment trust (“REIT”). The General Partner controls Veris Residential, L.P., a Delaware limited partnership, together with its subsidiaries (collectively, the “Operating Partnership”), as its sole general partner and owned a 90.7 and 91.0 percent common unit interest in the Operating Partnership as of December 31, 2022 and 2021, respectively.

The Company develops, owns and operates predominantly multifamily rental properties located primarily in the Northeast, as well as a portfolio of Class A office properties. The Company is in the process of transitioning to a pure-play multifamily REIT and is focused on conducting business in a socially, ethically, and environmentally responsible manner, while seeking to maximize value for all stakeholders. Veris Residential, Inc. was incorporated on May 24, 1994.

Unless stated otherwise or the context requires, the “Company” refers to the General Partner and its subsidiaries, including the Operating Partnership and its subsidiaries.

As of December 31, 2022, the Company owned or had interests in 24 multifamily rental properties as well as non-core assets comprised of office properties, four parking/retail properties and two hotels (collectively, the “Properties”). The Properties are comprised of: (a) 27 wholly-owned or Company-controlled properties comprised of 17 multifamily properties and 10 non-core assets, and (b) eight properties owned by unconsolidated joint ventures in which the Company has investment interests, including seven multifamily properties and a non-core asset.

BASIS OF PRESENTATION

The accompanying consolidated financial statements include all accounts of the Company, its majority-owned and/or controlled subsidiaries, which consist principally of the Operating Partnership and variable interest entities for which the Company has determined itself to be the primary beneficiary, if any. See Note 2: Significant Accounting Policies – Investments in Unconsolidated Joint Ventures, for the Company’s treatment of unconsolidated joint venture interests. Intercompany accounts and transactions have been eliminated.

Accounting Standards Codification (“ASC”) 810, Consolidation, provides guidance on the identification of entities for which control is achieved through means other than voting rights (“variable interest entities” or “VIEs”) and the determination of which business enterprise, if any, should consolidate the VIEs. Generally, the consideration of whether an entity is a VIE applies when either: (1) the equity investors (if any) lack (i) the ability to make decisions about the entity’s activities through voting or similar rights, (ii) the obligation to absorb the expected losses of the entity, or (iii) the right to receive the expected residual returns of the entity; (2) the equity investment at risk is insufficient to finance that entity’s activities without additional subordinated financial support; or (3) the equity investors have voting rights that are not proportionate to their economic interests and substantially all of the activities of the entity involve or are conducted on behalf of an investor with a disproportionately small voting interest. The Company consolidates VIEs in which it is considered to be the primary beneficiary. The primary beneficiary is defined by the entity having both of the following characteristics: (1) the power to direct the activities that, when taken together, most significantly impact the variable interest entity’s performance; and (2) the obligation to absorb losses and right to receive the returns from the VIE that would be significant to the VIE.

Under ASC 810, the Operating Partnership is considered a variable interest entity of the parent company, Veris Residential, Inc. As the Operating Partnership is already consolidated in the balance sheets of Veris Residential, Inc., this has no impact on the consolidated financial statements of Veris Residential, Inc.

As of December 31, 2022 and 2021, the Company’s investments in consolidated real estate joint ventures, which are variable interest entities in which the Company is deemed to be the primary beneficiary, other than Veris Residential Partners, L.P., formerly known as Roseland Residential, L.P. (See Note 14: Redeemable Noncontrolling Interests-Rockpoint Transaction), have total real estate assets of \$468.1 million and \$477.5 million, respectively, other assets of \$6.0 million and \$5.3 million, respectively, mortgages of \$285.5 million and \$285.7 million, respectively, and other liabilities of \$17.3 million and \$21.2 million, respectively.

The financial statements have been prepared in conformity with GAAP. The preparation of financial statements in conformity with GAAP requires management to make estimates and assumptions that affect the reported amounts of assets and liabilities and disclosure of contingent assets and liabilities at the date of the financial statements and the reported amounts of revenues and expenses during the reporting period. These estimates and assumptions are based on management's historical experience that are believed to be reasonable at the time. However, because future events and their effects cannot be determined with certainty, the determination of estimates requires the exercise of judgment. Actual results could differ from those estimates. Certain reclassifications have been made to prior period amounts in order to conform with current period presentation, primarily related to classification of certain properties as discontinued operations.

During the year ended December 31, 2020, the Company's management recorded an out-of-period adjustment relating to Land and other impairments expense, which was understated for the period ended December 31, 2019. Management concluded that this error was not material to the Company's consolidated financial statements for any of the current or prior periods. The adjustment is reflected herein as a \$2.5 million increase to Land and other impairments expense in the Company's consolidated statements of operations for the year ended December 31, 2020, and a corresponding decrease in Real estate held for sale, net, in the Company's balance sheets as of December 31, 2020.

2. SIGNIFICANT ACCOUNTING POLICIES

Rental Property

Rental properties are reported at cost less accumulated depreciation and amortization. Costs directly related to the acquisition, development and construction of rental properties are capitalized. The Company adopted Financial Accounting Standards Board ("FASB") guidance Accounting Standards Update ("ASU") 2017-01 on January 1, 2017, which revises the definition of a business and is expected to result in more transactions to be accounted for as asset acquisitions and significantly limit transactions that would be accounted for as business combinations. Where an acquisition has been determined to be an asset acquisition, acquisition-related costs are capitalized. Capitalized development and construction costs include pre-construction costs essential to the development of the property, development and construction costs, interest, property taxes, insurance, salaries and other project costs incurred during the period of development. Capitalized development and construction salaries and related costs approximated \$1.5 million, \$2.4 million and \$2.0 million for the years ended December 31, 2022, 2021 and 2020, respectively. Ordinary repairs and maintenance are expensed as incurred; major replacements and improvements, which enhance or extend the life of the asset, are capitalized and depreciated over their estimated useful lives. Fully-depreciated assets are removed from the accounts.

Included in net investment in rental property as of December 31, 2022 and 2021 is real estate and building and tenant improvements not in service; as follows (dollars in thousands):

	December 31, 2022	December 31, 2021
Land held for development (including pre-development costs, if any) (a)(b)	\$ 264,934	\$ 341,496
Development and construction in progress, including land (c)	205,173	694,768
Total	\$ 470,107	\$ 1,036,264

- (a) Includes predevelopment and infrastructure costs included in buildings and improvements of \$97.7 million and \$150.9 million as of December 31, 2022 and December 31, 2021, respectively.
- (b) Includes \$73.2 million of land and \$13.8 million of building and improvements classified as to assets held for sale at December 31, 2022.
- (c) Includes land of \$13.6 million and \$68.8 million as of December 31, 2022 and December 31, 2021, respectively.

The Company considers a construction project as substantially completed and held available for occupancy upon the substantial completion of improvements, but no later than one year from cessation of major construction activity (as distinguished from activities such as routine maintenance and cleanup). If portions of a rental project are substantially completed and occupied by tenants or residents, or held available for occupancy, and other portions have not yet reached that stage, the substantially completed portions are accounted for as a separate project. The Company allocates costs incurred between the portions under construction and the portions substantially completed and held available for occupancy, primarily based on a percentage of the relative commercial square footage or multifamily units of each portion, and capitalizes only those costs associated with the portion under construction.

Properties are depreciated using the straight-line method over the estimated useful lives of the assets. The estimated useful lives are as follows:

Leasehold interests	Remaining lease term
Buildings and improvements	5 to 40 years
Tenant improvements	The shorter of the term of the related lease or useful life
Furniture, fixtures and equipment	5 to 10 years

Upon acquisition of rental property, the Company estimates the fair value of acquired tangible assets, consisting of land, building and improvements, and identified intangible assets and liabilities assumed, generally consisting of the fair value of (i) above and below-market leases, (ii) in-place leases and (iii) tenant relationships. For asset acquisitions, the Company allocates the purchase price to the assets acquired and liabilities assumed based on their relative fair values. The Company records goodwill or a gain on bargain purchase (if any) if the net assets acquired/liabilities assumed differ from the purchase consideration of a business combination transaction.

In estimating the fair value of the tangible and intangible assets acquired, the Company considers information obtained about each property as a result of its due diligence and marketing and leasing activities, and uses various valuation methods, such as estimated cash flow projections utilizing appropriate discount and capitalization rates, estimates of replacement costs net of depreciation, and available market information. The fair value of the tangible assets of an acquired property considers the value of the property as if it were vacant.

Above-market and below-market lease values for acquired properties are initially recorded based on the present value (using a discount rate which reflects the risks associated with the leases acquired) of the difference between (i) the contractual amounts to be paid pursuant to each in-place lease and (ii) management's estimate of fair market lease rates for each corresponding in-place lease, measured over a period equal to the remaining term of the lease for above-market leases and the remaining initial term plus the term of any below-market fixed rate renewal options for below-market leases. The capitalized above-market lease values for acquired properties are amortized as a reduction of base rental revenue over the remaining terms of the respective leases, and the capitalized below-market lease values are amortized as an increase to base rental revenue over the remaining initial terms plus the terms of any below-market fixed rate renewal options of the respective leases.

Other intangible assets acquired include amounts for in-place lease values, which are based on management's evaluation of the specific characteristics of each tenant's lease. Factors to be considered by management in its analysis of in-place lease values include an estimate of carrying costs during hypothetical expected lease-up periods considering current market conditions, and costs to execute similar leases. In estimating carrying costs, management includes real estate taxes, insurance and other operating expenses and estimates of lost rentals at market rates during the expected lease-up periods, depending on local market conditions. In estimating costs to execute similar leases, management considers leasing commissions, legal and other related expenses. The values of in-place leases are amortized to expense over the remaining initial terms of the respective leases.

On a periodic basis, management assesses whether there are any indicators that the value of the Company's rental properties held for use may be impaired. In addition to identifying any specific circumstances which may affect a property or properties, management considers other criteria for determining which properties may require assessment for potential impairment. The criteria considered by management, depending on the type of property, may include reviewing properties with below market occupancy levels, significant near-term lease expirations, current and historical operating and/or cash flow losses, construction cost overruns and/or other factors, including those that might impact the Company's intent and ability to hold the property. A property's value is impaired only if management's estimate of the aggregate future cash flows (undiscounted and without interest charges) to be generated by the property over its estimated holding period is less than the carrying value of the property. If there are different potential outcomes for a property, the Company will take a probability weighted approach to estimating future cash flows. To the extent impairment has occurred, the impairment loss is measured as the excess of the carrying value of the property over the fair value of the property. The Company's estimates of aggregate future cash flows and estimated fair values for each property are based on a number of assumptions, including but not limited to estimated holding periods, outcome probabilities, market capitalization rates and discount rates, as applicable. For developable land holdings, an estimated per-unit market value assumption is also considered based on development rights or plans for the land. These assumptions are generally based on management's experience in its local real estate markets and the effects of current market conditions. The assumptions are subject to economic and market uncertainties including, among others, demand for space, competition for tenants, changes in market rental rates, food,

beverage and lodging demands, and costs to operate each property. As these factors are difficult to predict and are subject to future events that may alter management's assumptions, the future cash flows estimated by management in its impairment analyses may not be achieved, and actual losses or impairments may be realized in the future.

Real Estate Held for Sale and Discontinued Operations

When assets are identified by management as held for sale, the Company discontinues depreciating the assets and estimates the sales price, net of expected selling costs, of such assets. The Company generally considers assets (as identified by their disposal groups) to be held for sale when the transaction has received appropriate corporate authority, it is probable to be sold within the following 12 months, and there are no significant contingencies relating to a sale. If, in management's opinion, the estimated net sales price, net of expected selling costs, of the disposal groups identified as held for sale is less than the carrying value, a valuation allowance (which is recorded as unrealized losses on disposition of rental property) is established. In the absence of an executed sales agreement with a set sales price, management's estimate of the net sales price may be based on a number of assumptions, including but not limited to the Company's estimates of future cash flows, market capitalization rates and discount rates, if applicable. For developable land holdings, an estimated per-unit market value assumption is also considered based on development rights or plans for the land. In addition, the Company classifies assets held for sale or sold as discontinued operations if the disposal groups represent a strategic shift that will have a major effect on the Company's operations and financial results. For any disposals qualifying as discontinued operations, the assets and their results are presented in discontinued operations in the financial statements for all periods presented. See Note 7: Discontinued Operations.

If circumstances arise that previously were considered unlikely and, as a result, the Company has determined that an asset previously classified as held for sale, no longer meets the held for sale criteria, the asset is reclassified as held and used. An asset that is reclassified is measured and recorded individually at the lower of (a) its carrying value before the asset was classified as held for sale, adjusted for any depreciation (amortization) expense that would have been recognized had the asset been continuously classified as held and used, or (b) the fair value at the date the asset qualified as held for sale.

Investments in Unconsolidated Joint Ventures

The Company accounts for its investments in unconsolidated joint ventures under the equity method of accounting. The Company applies the equity method by initially recording these investments at cost, as Investments in Unconsolidated Joint Ventures, subsequently adjusted for equity in earnings and cash contributions and distributions.

The outside basis portion of the Company's joint ventures is amortized over the anticipated useful lives of the underlying ventures' tangible and intangible assets acquired and liabilities assumed. Generally, the Company would discontinue applying the equity method when the investment (and any advances) is reduced to zero and would not provide for additional losses unless the Company has guaranteed obligations of the venture or is otherwise committed to providing further financial support for the investee. If the venture subsequently generates income, the Company only recognizes its share of such income to the extent it exceeds its share of previously unrecognized losses. If the venture subsequently makes distributions and the Company does not have an implied or actual commitment to support the operations of the venture, the Company will not record a basis less than zero, rather such amounts will be recorded as equity in earnings of unconsolidated joint ventures.

On a periodic basis, management assesses whether there are any indicators that the value of the Company's investments in unconsolidated joint ventures may be impaired. An investment is impaired only if management's estimate of the value of the investment is less than the carrying value of the investment, and such decline in value is deemed to be other than temporary. To the extent impairment has occurred, the loss shall be measured as the excess of the carrying value of the investment over the value of the investment. The Company's estimates of value for each investment (particularly in real estate joint ventures) are based on a number of assumptions including but not limited to estimates of future cash flows, market capitalization rates and discount rates, if applicable. These assumptions are based on management's experience in its local real estate markets and the effects of current market conditions. The assumptions are subject to economic and market uncertainties including, among others, demand for space, competition for tenants, changes in market rental rates, and operating costs. As these factors are difficult to predict and are subject to future events that may alter management's assumptions, the values estimated by management in its impairment analyses may not be realized, and actual losses or impairment may be realized in the future. See Note 4: Investments in Unconsolidated Joint Ventures.

Cash and Cash Equivalents

Cash and cash equivalents include cash on hand and highly liquid investments with an original maturity of three months or less when purchased are considered to be cash equivalents.

Deferred Financing Costs

Costs incurred in obtaining financing are capitalized and amortized over the term of the related indebtedness. Deferred financing costs are presented in the balance sheet as a direct deduction from the carrying value of the debt liability to which they relate, except deferred financing costs related to the revolving credit facility, which are presented in deferred charges, goodwill and other assets. In all cases, amortization of such costs is included in interest expense and was \$4.8 million, \$4.6 million and \$4.6 million for each of the years ended December 31, 2022, 2021 and 2020, respectively. If a financing obligation is extinguished early, any unamortized deferred financing costs are written off and included in gains (losses) from extinguishment of debt. Included in the gains(losses) from extinguishment of debt, net, of \$(7.4) million, \$(47.1) million and \$(0.3) million for the years ended December 31, 2022, 2021 and 2020 were unamortized deferred financing costs.

Deferred Leasing Costs

Costs incurred in connection with successfully executed commercial and residential leases are capitalized and amortized on a straight-line basis over the terms of the related leases and included in depreciation and amortization. Unamortized deferred leasing costs are charged to amortization expense upon early termination of the lease.

Goodwill

Goodwill represents the excess of the purchase price over the fair value of net tangible and intangible assets acquired in a business combination. Goodwill is allocated to various reporting units, as applicable. Each of the Company's segments consists of a reporting unit. Goodwill is not amortized. Management performs an annual impairment test for goodwill during the fourth quarter and between annual tests, management evaluates the recoverability of goodwill whenever events or changes in circumstances indicate that the carrying value of goodwill may not be fully recoverable. In its impairment tests of goodwill, management first assesses qualitative factors to determine whether it is more likely than not that the fair value of a reporting unit is less than its carrying value. If, based on this assessment, management determines that the fair value of the reporting unit is not less than its carrying value, then performing the additional two-step impairment test is unnecessary. If the carrying value of goodwill exceeds its fair value, an impairment charge is recognized. The Company determined that its goodwill, with a balance of \$2.9 million, was fully impaired at December 31, 2021 after management performed its impairment tests and recognized an impairment of \$2.9 million.

Derivative Instruments

The Company measures derivative instruments, including certain derivative instruments embedded in other contracts, at fair value and records them as an asset or liability, depending on the Company's rights or obligations under the applicable derivative contract. For derivatives designated and qualifying as fair value hedges, the changes in the fair value of both the derivative instrument and the hedged item are recorded in earnings. For derivatives designated as cash flow hedges, the effective portions of the derivative are reported in other comprehensive income ("OCI") and are subsequently reclassified into earnings when the hedged item affects earnings. Changes in fair value of derivative instruments not designated as hedging and ineffective portions of hedges are recognized in earnings in the affected period.

Revenue Recognition

The majority of the Company's revenue is derived from residential and commercial rental income and other lease income, which are accounted for under ASC 842, Leases. Revenue from leases is reported on a straight-line basis over the non-cancellable term of the lease for residential and commercial leases which provide for concessions and/or scheduled fixed or determinable rent increases. Unbilled rents receivable represents the cumulative amount by which straight-line rental revenue exceeds rents currently billed in accordance with the lease agreements.

Revenue from leases also includes reimbursements and recoveries from tenants received from tenants for certain costs as provided in the lease agreements. These costs generally include real estate taxes, utilities, insurance, common area maintenance and other recoverable costs. See Note 13: Tenant Leases. The Company elected a practical expedient for its rental properties (as lessor) to avoid separating non-lease components that otherwise would need to be accounted for under ASC 606, Revenue from Contracts with Customers (such as tenant reimbursements of property operating expenses), from the associated lease component since (1) the non-lease components have the same timing and pattern of transfer as the

associated lease component and (2) the lease component, if accounted for separately, would be classified as an operating lease. This enables the Company to account for the lease component and non-lease components as an operating lease since the lease component is the predominant component.

Real estate services revenue includes property management, development, construction and leasing commission fees and other services, and payroll and related costs reimbursed from clients. Fee income derived from the Company's unconsolidated joint ventures (which are capitalized by such ventures) are recognized to the extent attributable to the unaffiliated ownership interests.

Parking income is comprised of income from parking spaces leased to tenants and others.

Hotel income includes all revenue generated from hotel properties.

Other income includes income from tenants for additional services arranged for by the Company and income from tenants for early lease terminations.

All bad debt expense is recorded as a reduction of the corresponding revenue account. Management performs a detailed review of amounts due from tenants for collectability, based on factors affecting the billings and status of individual tenants. The factors considered by management in determining which individual tenant's revenues are affected include the age of the receivable, the tenant's payment history, the nature of the charges, any communications regarding the charges and other related information. Management's estimate of bad debt write-off's requires management to exercise judgment about the timing, frequency and severity of collection losses, which affects the revenue recorded.

Income and Other Taxes

The General Partner has elected to be taxed as a REIT under Sections 856 through 860 of the Internal Revenue Code of 1986, as amended (the "IRS Code"). As a REIT, the General Partner generally will not be subject to corporate federal income tax on net income that it currently distributes to its shareholders, provided that the General Partner satisfies certain organizational and operational requirements including the requirement to distribute at least 90 percent of its REIT taxable income (determined by excluding any net capital gains) to its shareholders. If and to the extent the General Partner retains and does not distribute any net capital gains, the General Partner will be required to pay federal, state and local taxes, as applicable, on such net capital gains at the rate applicable to capital gains of a corporation.

The Operating Partnership is a partnership, and, as a result, all income and losses of the partnership are allocated to the partners for inclusion in their respective tax returns. Accordingly, no provision or benefit for income taxes has been made in the accompanying financial statements.

As of December 31, 2022, the estimated net basis of the rental property for federal income tax purposes was lower than the net assets as reported in the Operating Partnership's financial statements by approximately \$451.0 million. The Operating Partnership's taxable income (loss) for the year ended December 31, 2022, 2021 and 2020 was estimated to be approximately zero, \$(17.7) million and \$79.3 million, respectively. The differences between book income and taxable income primarily result from differences in depreciation expenses, the recording of rental income, differences in the deductibility of interest expense and certain other expenses for tax purposes, differences in revenue recognition and the rules for tax purposes of a property exchange. The deferred tax asset balance at December 31, 2022 amounted to \$30.7 million which has been fully reserved through a valuation allowance.

The General Partner has elected to treat certain of its corporate subsidiaries as taxable REIT subsidiaries (each a "TRS"). In general, a TRS of the General Partner may perform additional services for tenants of the Company and generally may engage in any real estate or non-real estate related business (except for the operation or management of health care facilities or lodging facilities or the providing to any person, under a franchise, license or otherwise, rights to any brand name under which any lodging facility or health care facility is operated). A TRS is subject to corporate federal income tax. The General Partner has conducted business through its TRS entities for certain property management, development, construction and other related services, as well as to hold a joint venture interest in a hotel and other matters.

If the General Partner fails to qualify as a REIT in any taxable year, the Company will be subject to federal income tax on its taxable income at regular corporate tax rates. The Company is subject to certain state and local taxes. Pursuant to the amended provisions related to uncertain tax provisions of ASC 740, Income Taxes, the Company recognized no material adjustments regarding its tax accounting treatment. The Company expects to recognize interest and penalties related to uncertain tax positions, if any, as income tax expense, which is included in general and administrative expense.

In the normal course of business, the Company or one of its subsidiaries is subject to examination by federal, state and local jurisdictions in which it operates, where applicable. As of December 31, 2022, the tax years that remain subject to examination by the major tax jurisdictions under the statute of limitations are generally from the year 2019 forward.

Earnings Per Share or Unit

The Company presents both basic and diluted earnings per share or unit ("EPS or EPU"). Basic EPS or EPU excludes dilution and is computed by dividing net income available to common shareholders or unitholders by the weighted average number of shares or units outstanding for the period. Diluted EPS or EPU reflects the potential dilution that could occur if securities or other contracts to issue common stock were exercised or converted into common stock, where such exercise or conversion would result in a lower EPS or EPU from continuing operations amount. Shares or units whose issuance is contingent upon the satisfaction of certain conditions shall be considered outstanding and included in the computation of diluted EPS or EPU as follows (i) if all necessary conditions have been satisfied by the end of the period (the events have occurred), those shares or units shall be included as of the beginning of the period in which the conditions were satisfied (or as of the date of the grant, if later) or (ii) if all necessary conditions have not been satisfied by the end of the period, the number of contingently issuable shares or units included in diluted EPS or EPU shall be based on the number of shares or units, if any, that would be issuable if the end of the reporting period were the end of the contingency period (for example, the number of shares or units that would be issuable based on current period earnings or period-end market price) and if the result would be dilutive. Those contingently issuable shares or units shall be included in the denominator of diluted EPS or EPU as of the beginning of the period (or as of the date of the grant, if later).

Dividends and Distributions Payable

The Company has suspended its common dividends since September 2020, which was initially a strategic decision by the Board of Directors to allow for greater financial flexibility during the COVID-19 pandemic and to retain incremental capital to support the Company's value-enhancing investments across the portfolio and was based upon its estimates of taxable income. Based upon its current estimates of taxable income and its expectation of disposition activity, the Board has made the strategic decision to continue to suspend its dividend to support the transformation of the Company to a pure-play multifamily REIT and will re-evaluate this decision when such transition is substantially complete.

The declaration and payment of dividends and distributions will continue to be determined by the Board of Directors of the General Partner in light of conditions then existing, including the Company's earnings, cash flows, financial condition, capital requirements, debt maturities, the availability of debt and equity capital, applicable REIT and legal restrictions and the general overall economic conditions and other factors.

The dividends and distributions payable at December 31, 2022 and 2021 represent amounts payable on unvested LTIP units.

The Company has determined that the \$0.60 dividend per common share paid during the year ended December 31, 2020 represented 19 percent ordinary income and 81 percent capital gain.

Costs Incurred For Stock Issuances

Costs incurred in connection with the Company's stock issuances are reflected as a reduction of additional paid-in capital.

Stock Compensation

The Company accounts for stock compensation in accordance with the provisions of ASC 718, Compensation-Stock Compensation. These provisions require that the estimated fair value of restricted stock ("Restricted Stock Awards"), performance share units, long term incentive plan awards and stock options at the grant date be amortized ratably into expense over the appropriate vesting period. For unvested securities that are forfeited prior to the measurement period being complete, the Company elected to account for forfeiture of employee awards as they occur. The Company recorded stock compensation expense of \$13.8 million, \$10.8 million and \$7.6 million for the years ended December 31, 2022, 2021 and 2020, respectively.

Other Comprehensive Income (Loss)

Other comprehensive income (loss) includes items that are recorded in equity, such as effective portions of derivatives designated as cash flow hedges or unrealized holding gains or losses on marketable securities available for sale.

Redeemable Noncontrolling Interests

The Company evaluates the terms of the partnership units issued in accordance with the FASB's Distinguishing Liabilities from Equity guidance. Units which embody an unconditional obligation requiring the Company to redeem the units for cash after a specified or determinable date (or dates) or upon the occurrence of an event that is not solely within the control of the issuer are determined to be contingently redeemable under this guidance and are included as Redeemable noncontrolling interests and classified within the mezzanine section between Total liabilities and Stockholders' equity on the Company's Consolidated Balance Sheets. The carrying amount of the redeemable noncontrolling interests will be changed by periodic accretions, so that the carrying amount will equal the estimated future redemption value at the redemption date.

Fair Value Hierarchy

The standard Fair Value Measurements specifies a hierarchy of valuation techniques based upon whether the inputs to those valuation techniques reflect assumptions other market participants would use based upon market data obtained from independent sources (observable inputs). The following summarizes the fair value hierarchy:

- Level 1: Quoted prices in active markets that are unadjusted and accessible at the measurement date for identical, unrestricted assets or liabilities;
- Level 2: Quoted prices for identical assets and liabilities in markets that are inactive, quoted prices for similar assets and liabilities in active markets or financial instruments for which significant inputs are observable, either directly or indirectly, such as interest rates and yield curves that are observable at commonly quoted intervals and
- Level 3: Prices or valuations that require inputs that are both significant to the fair value measurement and unobservable.

In certain cases, the inputs used to measure fair value may fall into different levels of the fair value hierarchy. In such cases, the level in the fair value hierarchy within which the fair value measurement in its entirety falls has been determined based on the lowest level input that is significant to the fair value measurement in its entirety. The Company's assessment of the significance of a particular input to the fair value measurement in its entirety requires judgment and considers factors specific to the asset or liability.

3. RECENT TRANSACTIONS

Acquisition

The Company acquired the following rental property during the year ended December 31, 2022 (*dollars in thousands*):

Property	Location	Property Type	# of Apartment Units	Acquisition Cost
The James (a)	Park Ridge, NJ	Multifamily	248	130,308
			248	130,308

(a) This acquisition was funded using funds available with the Company's qualified intermediary from prior property sales proceeds and through borrowing under the Company's revolving credit facility.

Properties Commencing Initial Operations

The following property commenced initial operations during the years ended December 31, 2022 and 2021 (*dollars in thousands*):

2022

In Service Date	Property	Location	Property Type	# of Apartment Units	Total Development Costs Incurred
04/01/22	Haus25 (a)	Jersey City	Multifamily	750	\$ 485,587
Totals				750	\$ 485,587

(a) As of December 31, 2022, all apartment units are in service. The development costs includes approximately \$ 53.4 million in land costs.

2021

In Service Date	Property	Location	Property Type	# of Apartment Units	Total Development Costs Incurred
03/01/21	The Upton (a)	Short Hills, NJ	Multifamily	193	\$ 101,269
07/01/21	Riverhouse 9 at Port Imperial (b)	Weehawken, NJ	Multifamily	313	164,633
Totals				506	\$ 265,902

(a) As of December 31, 2021, all apartment units are in service. The development costs included approximately \$ 2.9 million in land costs.

(b) As of December 31, 2021, all apartment units are in service. The development costs included approximately \$ 2.7 million in land costs.

Additionally, a land lease located in Parsippany, New Jersey also commenced initial operations during the first quarter 2021. Development costs incurred amounted to \$.1 million. This land lease was sold by the Company during 2021.

Real Estate Held for Sale/Discontinued Operations/Dispositions

2022

The Company has discontinued operations related to its former suburban New Jersey office portfolio (collectively, the “Suburban Office Portfolio”) which represented a strategic shift in the Company’s operations beginning in 2019. The Company has sold all but one of those assets and expects to dispose of this final suburban office asset in the first quarter of 2023. See Note 7: Discontinued Operations.

As of December 31, 2022, the Company identified as held for sale an office property of 0.4 million square feet, two hotels and several developable land parcels, which are located in Jersey City, Holmdel, Parsippany, Morris Township, Wall and Weehawken, New Jersey. As a result of recent sales contracts in place, the Company determined that the carrying value of the remaining held for sale office property, two hotels and two land parcels held for sale were not expected to be recovered from estimated net sales proceeds, and accordingly, during the year ended December 31, 2022, respectively, recognized an unrealized held for sale loss allowance of \$12.5 million (\$4.4 million of which is included in discontinued operations) and also recorded land and other impairments of \$6.4 million during the year ended December 31, 2022. In February 2023, the Company completed the disposition of its hotels held for sale at December 31, 2022, for gross proceeds of \$97 million and paid down the \$84.0 million mortgage encumbering the property.

During the third quarter of 2022, the Company entered into a contract with a non-refundable deposit to dispose of three office properties totaling approximately 1.9 million square feet for a gross sales price of \$420 million. As of December 31, 2022, due to current market conditions for office sales, the Company determined that this transaction did not meet all of the criteria for classification as held for sale under ASC 360-10-45-9 and hence the assets were not reclassified as held for sale. The Company recorded an impairment charge of \$84.5 million on these properties for the period ending September 30, 2022. As of June 30, 2022 two land parcels that were previously identified as held for sale were reclassified as held and used, resulting in transaction-related costs of \$0.1 million.

The total estimated sales proceeds of real estate held for sale, net of expected selling costs, are expected to be approximately \$12.1 million.

The following table summarizes the real estate held for sale, net, and other assets and liabilities (dollars in thousands):

	Suburban Office Portfolio	Other Assets & Liabilities Held for Sale	Total
Land	\$ 4,336	\$ 88,507	\$ 92,843
Building & Other	30,389	112,165	142,554
Less: Accumulated depreciation	(12,165)	(16,759)	(28,924)
Less: Cumulative unrealized losses on property held for sale	(4,440)	(8,100)	(12,540)
Real estate held for sale, net	\$ 18,120	\$ 175,813	\$ 193,933

Other assets and liabilities	Suburban Office Portfolio (a)	Other Assets Held for Sale	Total
Unbilled rents receivable, net (a)	\$ 368	\$ —	\$ 368
Deferred charges, net (a)	426	—	426
Total deferred charges & other assets, net	457	985	1,442
Mortgages & loans payable, net (a)	—	(85,664)	(85,664)
Accounts payable, accrued exp & other liability	(759)	(473)	(1,232)

(a) Expected to be removed with the completion of the sales.

The Company disposed of the following rental property during the year ended December 31, 2022 (*dollars in thousands*):

Disposition Date	Property	Location	# of Bldgs.	Rentable Square Feet	Property Type	Net Sales Proceeds	Net Carrying Value	Realized Gains (Losses)/ Unrealized Losses, net	Discontinued Operations Realized Gains (losses)/ Unrealized Losses, net
01/21/22	111 River Street	Hoboken, New Jersey	1	566,215	Office	\$ 208,268 (a)	\$ 206,432	\$ 1,836	\$ —
10/07/22	101 Hudson Street	Jersey City, New Jersey	1	1,246,283	Office	342,578 (b)	270,198	72,380	—
Unrealized gains (losses) on real estate held for sale								\$ (8,100)	\$ (4,440)
Totals			2	1,812,498		\$ 550,846	\$ 476,630	\$ 66,116	\$ (4,440)

(a) The \$150 million mortgage loan encumbering the property was repaid at closing, for which the Company incurred costs of \$ 6.3 million. These costs were expensed as loss from extinguishment of debt during the year ended December 31, 2022.

(b) The \$250 million mortgage loan encumbering the property was assumed by the purchaser at closing, for which the Company incurred costs of \$ 1.0 million. These costs were expensed as loss from extinguishment of debt during the year ended December 31, 2022. The assumed mortgage was a non-cash portion of this sales transaction.

The Company disposed of the following developable land holdings during the year ended December 31, 2022 (*dollars in thousands*):

Disposition Date	Property Address	Location	Net Sales Proceeds	Net Carrying Value	Realized Gains (losses)/ Unrealized Losses, net
03/22/22	Palladium residential land	West Windsor, New Jersey	\$ 23,908	\$ 24,182	\$ (274)
03/22/22	Palladium commercial land	West Windsor, New Jersey	4,688	1,791	2,897
04/15/22	Port Imperial Park parcel	Weehawken, New Jersey	29,331	29,744	(413)
04/21/22	Urby II/III	Jersey City, New Jersey	68,854	13,316	55,538
11/03/22	Port Imperial Parcels 3 & 16 (a)	Weehawken, New Jersey	24,885	25,371	(486)
Totals			\$ 151,666	\$ 94,404	\$ 57,262

(a) Includes non-cash expenses of \$2.5 million.

2021

As of December 31, 2021, the Company identified as held for sale two office properties totaling approximately 1.8 million square feet to be sold separately, which were located in Jersey City and Hoboken, New Jersey. The total estimated sales proceeds, net of expected selling costs but before the required aggregate paydown or buyer assumption of \$400 million of mortgages encumbering the properties and related costs, were expected to be approximately \$75 million.

Additionally, the Company also identified several developable land parcels as held for sale as of December 31, 2021. As a result of recent sales contracts in place and after considering the market conditions due to the challenging economic climate and the COVID-19 pandemic, the Company determined that the carrying value of several land parcels held for sale was not expected to be recovered from estimated net sales proceeds, and accordingly, during the year ended December 31, 2021, recognized land impairments of \$10.2 million. The Company also recognized an unrealized gain of \$3.7 million during the year ended December 31, 2021 (reversing cumulative held for sale loss allowances recognized) for a held for sale land parcel that was previously impaired when the Company entered into a contract to sell the land parcel.

The following table summarizes the real estate held for sale, net, and other assets and liabilities *(dollars in thousands)*:

	Assets Held for Sale
Land	\$ 159,968
Building & Other	618,216
Less: Accumulated depreciation	(159,538)
Real estate held for sale, net	\$ 618,646

	Assets Held for Sale
Other assets and liabilities	
Unbilled rents receivable, net (a)	\$ 30,526
Deferred charges, net (a)	16,056
Total intangibles, net (a)	31,155
Total deferred charges & other assets, net (b)	69,410
Mortgages & loans payable, net (a)	(397,953)
Total below market liability (a)	(24,098)
Accounts payable, accrued exp & other liability (c)	(49,648)
Unearned rents/deferred rental income (a)	(5,831)

(a) Expected to be removed with the completion of the sales.

(b) Includes \$19.2 million of right of use assets expected to be removed with the completion of the sales.

(c) Includes \$20.5 million of right of use liabilities expected to be removed with the completion of the sales.

The Company disposed of the following rental properties during the year ended December 31, 2021 *(dollars in thousands)*:

Disposition Date	Property/Address	Location	# of Bldgs.	Rentable Square Feet	Property Type	Net Sales Proceeds	Net Carrying Value	Realized Gains (Losses)/Unrealized Losses, net	Discontinued Operations Realized Gains (Losses)/Unrealized Losses, net
01/13/21	100 Overlook Center	Princeton, New Jersey	1	149,600	Office	\$ 34,724 (a)	\$ 26,488	\$ —	\$ 8,236
03/25/21	Metropark portfolio (b)	Edison and Iselin, New Jersey	4	926,656	Office	247,351	233,826	—	13,525
04/20/21	Short Hills portfolio (c)	Short Hills, New Jersey	4	828,413	Office	248,664	245,800	—	2,864
06/11/21	Red Bank portfolio	Red Bank, New Jersey	5	659,490	Office	80,730	78,364	—	2,366
06/30/21	Retail land leases	Hanover and Parsippany, New Jersey	—	—	Land Lease	41,957	37,951	4,006	—
07/26/21	7 Giralda Farms	Madison, New Jersey	1	236,674	Office	28,182	30,143	—	(1,961)
10/20/21	4 Gatehall Drive	Parsippany, New Jersey	1	248,480	Office	24,239	23,717	—	522
12/16/21	Retail land lease Unit B	Hanover, New Jersey	—	—	Land Lease	5,423	6,407	(984)	—
Totals			16	3,049,313		\$ 711,270	\$ 682,696	\$ 3,022	\$ 25,552

(a) As part of the consideration from the buyer, a related party 678,302 Common Units were redeemed by the Company at a book value of \$0.5 million, which was a non-cash portion of this sales transaction. The balance of the proceeds was received in cash and used to repay the Company's borrowings on its revolving credit facility. See Note 16: Noncontrolling Interests in Subsidiaries - Noncontrolling Interests in Operating Partnership.

(b) Includes \$10 million of seller financing provided to the buyers of the Metropark portfolio. See Note 5: Deferred charges and other assets, net.

(c) The mortgage loan encumbering three of the properties was defeased at closing, for which the Company incurred costs of \$2.6 million. These costs were expensed as loss from extinguishment of debt.

The Company disposed of the following developable land holdings during the year ended December 31, 2021 (*dollars in thousands*):

Disposition Date	Property Address	Location	Net Sales Proceeds	Net Carrying Value	Realized Gains (losses)/ Unrealized Losses, net
05/24/21	Horizon common area	Hamilton, New Jersey	\$ 745	\$ 634	111
12/22/21	346/360 University Ave	Newark, New Jersey	4,266	2,262	2,004
Totals			\$ 5,011	\$ 2,896	2,115

Impairments on Properties and Land Held and Used

2022

The Company determined that, due to the shortening of its expected hold period for four office properties and several land parcels, it was necessary to reduce the carrying value of these assets to their estimated fair values. Accordingly, the Company recorded impairment charges of \$94.8 million on the office properties and \$2.9 million on the land parcels in the consolidated statement of operations for the year ended December 31, 2022.

2021

The Company determined that, due to the shortening of its expected hold period for one office property and its land parcels, it was necessary to reduce the carrying value of these assets to their estimated fair values. Accordingly, the Company recorded an impairment charge of \$6.0 million on the office asset, which is included in property impairments on the consolidated statement of operations for the year ended December 31, 2021 and \$14.3 million on the land parcels in land and other impairments on the consolidated statement of operations for the year ended December 31, 2021. Additionally, the Company determined that, due to the shortening of its expected hold period and as a result of the adverse effect the COVID-19 pandemic has had, and continues to have, on its hotel operations, the Company evaluated the recoverability of the carrying values of its two adjacent hotel properties and determined that it was necessary to reduce the carrying values of its three hotel assets located in Weehawken, New Jersey to their estimated fair values. Accordingly, the Company recorded an impairment charge of \$7.4 million on these hotels at December 31, 2021, which is included in property impairments on the consolidated statement of operations for the year ended December 31, 2021.

Unconsolidated Joint Venture Activity

2022

On November 30, 2022, the Company's Cal-Harbor joint venture was sold for \$17.0 million and the Company recorded a gain on the sale for its interest of approximately \$7.7 million in the year ended December 31, 2022.

2021

On September 1, 2021, the Company sold its interest in the Offices at Crystal Lake joint venture to its venture partner for \$1.9 million and recorded a loss on the sale of approximately \$1.9 million in the year ended December 31, 2021.

On April 29, 2021, the Company sold its interest in the 12 Vreeland Road joint venture for a gross sales price of approximately \$2 million, with no gain or loss on the transaction.

4. INVESTMENTS IN UNCONSOLIDATED JOINT VENTURES

As of December 31, 2022, the Company had an aggregate investment of approximately \$126.2 million in its equity method joint ventures. The Company formed these ventures with unaffiliated third parties, or acquired interests in them, to develop or manage properties, or to acquire land in anticipation of possible development of rental properties. As of December 31,

2022, the unconsolidated joint ventures owned: seven multifamily properties totaling 2,146 apartment units, a retail property aggregating approximately 51,000 square feet and interests and/or rights to developable land parcels able to accommodate up to 829 apartment units. The Company's unconsolidated interests range from 20 percent to 85 percent subject to specified priority allocations in certain of the joint ventures.

The amounts reflected in the following tables (except for the Company's share of equity in earnings) are based on the historical financial information of the individual joint ventures. The Company does not record losses of the joint ventures in excess of its investment balances unless the Company is liable for the obligations of the joint venture or is otherwise committed to provide financial support to the joint venture. The outside basis portion of the Company's investments in joint ventures is amortized over the anticipated useful lives of the underlying ventures' tangible and intangible assets acquired and liabilities assumed.

The debt of the Company's unconsolidated joint ventures generally is non-recourse to the Company, except for customary exceptions pertaining to such matters as intentional misuse of funds, environmental conditions, and material misrepresentations. The Company has agreed to guarantee repayment of a portion of the debt of its unconsolidated joint ventures. As of December 31, 2022, the outstanding balance of such debt, subject to guarantees, totaled \$188.5 million of which \$22 million was guaranteed by the Company.

The Company performed management, leasing, development and other services for the properties owned by the unconsolidated joint ventures, related parties to the Company, and recognized \$3.6 million, \$3.4 million and \$4.9 million for such services in the years ended December 31, 2022, 2021 and 2020, respectively. The Company had \$0.2 million and \$0.2 million in accounts receivable due from its unconsolidated joint ventures as of December 31, 2022 and 2021.

As of December 31, 2022, the Company does not have any investments in unconsolidated joint ventures that are considered VIEs. The Company previously had three investments in unconsolidated joint ventures which were primarily established to develop real estate property for long-term investment and were deemed VIEs primarily based on the fact that the equity investment at risk was not sufficient to permit the entities to finance their activities without additional financial support. The Company determined that these unconsolidated joint ventures are no longer VIEs since these ventures have completed their development projects and are now in operation.

The following is a summary of the Company's unconsolidated joint ventures as of December 31, 2022 and 2021 (*dollars in thousands*):

Entity / Property Name	Number of Apartment Units or Rentable SF		Company's Effective Ownership % (a)	Carrying Value December 31, 2022	December 31, 2021	Balance	Property Debt As of December 31, 2022 Maturity Date	Interest Rate
Multifamily								
Metropolitan and Lofts at 40 Park (b) (c)	189	units	25.00 %	\$ 1,747	\$ 2,547	\$ 60,767	(d)	(d)
RiverTrace at Port Imperial	316	units	22.50 %	5,114	6,077	82,000	11/10/26	3.21 %
PI North - Riverwalk C (e)	360	units	40.00 %	23,234	27,401	135,000	12/22/24	SOFR+
Riverpark at Harrison	141	units	45.00 %	—	—	30,192	07/01/35	3.19 %
Station House	378	units	50.00 %	32,372	33,004	91,432	07/01/33	4.82 %
Urby at Harborside (f)	762	units	85.00 %	61,594	66,418	188,522	08/01/29	5.197 %
PI North - Land (b) (g)	829	potential units	20.00 %	1,678	1,678	—	—	—
Liberty Landing (h)	—	—	50.00 %	—	300	—	—	—
Office								
12 Vreeland Road (i)	139,750	sf	50.00 %	—	—	—	—	—
Offices at Crystal Lake (j)	106,345	sf	31.25 %	—	—	—	—	—
Other								
Hyatt Regency Hotel Jersey City (k)	351	rooms	50.00 %	—	—	—	—	—
Other (l)	—	—	—	419	347	—	—	—
Totals:				\$ 126,158	\$ 137,772	\$ 587,913		

(a) Company's effective ownership % represents the Company's entitlement to residual distributions after payments of priority returns, where applicable.

(b) The Company's ownership interests in this venture are subordinate to its partner's preferred capital balance and the Company is not expected to meaningfully participate in the venture's cash flows in the near term.

(c) Through the joint venture, the Company also owns a 25 percent interest in a 50,973 square foot retail building ("Shops at 40 Park") and a 50 percent interest in a 59-unit, five story multifamily rental property ("Lofts at 40 Park").

- (d) Property debt balance consists of: (i) an interest only loan, collateralized by the Metropolitan at 40 Park, with a balance of \$ 36,500, bears interest at LIBOR +2.85 percent, matures in October 2023; (ii) an amortizable loan, collateralized by the Shops at 40 Park, with a balance of \$6,067, bears interest at LIBOR +1.50 percent and matures in October 2022. The loan was extended on October 11, 2022, for three months and matured in January 2023 with a fixed rate of 5.125%. On January 10, 2023, the loan was modified bearing interest at SOFR + 2% and matures in January 2025; (iii) an interest only loan, collateralized by the Lofts at 40 Park, with a balance of \$18,200, which bears interest at LIBOR + 1.50 percent and matures in January 2023. On January 10, 2023, the loan was extended for three months and matures on April 1, 2023.
- (e) On December 22, 2021, the venture paid off the \$ 108.3 million construction loan and simultaneously obtained a new \$ 135 million mortgage loan, collateralized by the property and received its share of net loan proceeds of \$9.2 million. The property commenced operations in second quarter 2021.
- (f) The Company owns an 85 percent interest with shared control over major decisions such as, approval of budgets, property financings and leasing guidelines. The Company has guaranteed \$ 22 million of the principal outstanding debt. On February 1, 2023, the lender has released the guarantor of all obligations under the Guaranty Agreement.
- (g) The Company owns a 20 percent residual interest in undeveloped land parcels: parcels 6 and I that can accommodate the development of 829 apartment units.
- (h) Pursuant to a notice letter to its joint venture partner dated January 6, 2022, the Company intends to not proceed with the acquisition and development of Liberty Landing.
- (i) On April 29, 2021, the Company sold its interest in the joint venture for a gross sales price of approximately \$ 2 million. See Note 3: Recent Transactions - Unconsolidated Joint Venture
- (j) On September 1, 2021, the Company sold its interest in the joint venture for a gross sales price of approximately \$ 1.9 million. See Note 3: Recent Transactions - Unconsolidated Joint Venture
- (k) On November 30, 2022, the Company sold its interest in the joint venture for a venture gross sales price of approximately \$ 117.0 million. See Note 3: Recent Transactions - Unconsolidated Joint Venture.
- (l) The Company owns other interests in various unconsolidated joint ventures, including interests in assets previously owned and interest in ventures whose businesses are related to its core operations. These ventures are not expected to significantly impact the Company's operations in the near term.

The following is a summary of the Company's equity in earnings (loss) of unconsolidated joint ventures for the years ended December 31, 2022, 2021 and 2020(dollars in thousands):

Entity / Property Name	Year Ended December 31,		
	2022	2021	2020
<u>Multifamily</u>			
Metropolitan and Lofts at 40 Park	\$ (674)	\$ (801)	(1,010)
RiverTrace at Port Imperial	356	92	111
Crystal House (a)	—	—	(924)
PI North - Riverwalk C (b)	(212)	(506)	(368)
Riverpark at Harrison (c)	234	(1,153)	(273)
Station House	(722)	(1,647)	(1,650)
Urby at Harborside	2,374	(580)	1,095
PI North - Land	(205)	(250)	—
Liberty Landing (d)	36	(40)	(5)
<u>Office</u>			
12 Vreeland Road (e)	—	2	(2,035)
Offices at Crystal Lake (f)	—	(113)	224
<u>Other</u>			
Riverwalk Retail (g)	—	—	(10)
Hyatt Regency Hotel Jersey City (h)	—	—	625
Other	13	745	388
Company's equity in earnings (loss) of unconsolidated joint ventures (i)	\$ 1,200	\$ (4,251)	(3,832)

- (a) On December 31, 2020, the Crystal House Apartment Investors LLC, an unconsolidated joint venture property sold its sole apartment property. The Company realized its share of the gain on the property sale from the unconsolidated joint venture of \$35.1 million.
- (b) The property commenced operations in second quarter 2021.
- (c) In September 2021, the joint venture agreed to settle certain obligations regarding a previously owned development project, of which the Company's share of the expense for such settlement was \$ 0.9 million, which was recorded in equity in earnings for this venture in the year ended December 31, 2021.
- (d) Pursuant to a notice letter to its joint venture partner dated January 6, 2022, the Company intends to not proceed with the acquisition and development of Liberty Landing.
- (e) On April 29, 2021, the Company sold its interest in the joint venture and realized no gain or loss on the sale.
- (f) On September 1, 2021, the Company sold its interest in this unconsolidated joint venture to its venture partner for \$ 1.9 million, and realized a loss on the sale of approximately \$ 1.9 million.

- (g) On March 12, 2020, the Company acquired the remaining 80 percent interest from its equity partner and consolidated the asset.
- (h) On November 30, 2022, the Company sold its interest in the joint venture and realized a gain on the sale of approximately \$ 7.7 million.
- (i) Amounts are net of amortization of basis differences of \$ 154, \$ 138 and \$ 143 for the year ended December 31, 2022, 2021 and 2020, respectively.

The following is a summary of the combined financial position of the unconsolidated joint ventures in which the Company had investment interests as of December 31, 2022 and 2021 (*dollars in thousands*):

	December 31, 2022	December 31, 2021
Assets:		
Rental Property, net	\$ 745,210	\$ 787,787
Other assets	39,241	72,955
Total assets	\$ 784,451	\$ 860,742
Liabilities and partners'/members' capital:		
Mortgages and loans payable	\$ 587,913	\$ 692,448
Other liabilities	15,545	36,732
Partners'/members' capital	180,993	131,562
Total liabilities and partners'/members' capital	\$ 784,451	\$ 860,742

The following is a summary of the combined results from operations of the unconsolidated joint ventures for the period in which the Company had investment interests during the years ended December 31, 2022, 2021 and 2020 (*dollars in thousands*):

	Year Ended December 31,		
	2022	2021	2020
Total revenues	\$ 140,637	\$ 173,169	\$ 275,246
Operating and other expenses	(81,914)	(131,709)	(224,195)
Depreciation and amortization	(25,412)	(25,095)	(34,587)
Interest expense	(29,777)	(27,145)	(29,420)
Net income (loss)	\$ 3,534	\$ (10,780)	\$ (12,956)

5. DEFERRED CHARGES AND OTHER ASSETS, NET

<i>(dollars in thousands)</i>	December 31, 2022	December 31, 2021
Deferred leasing costs	\$ 59,651	\$ 88,265
Deferred financing costs - revolving credit facility (a)	6,684	6,684
	66,335	94,949
Accumulated amortization	(30,471)	(40,956)
Deferred charges, net	35,864	53,993
Notes receivable (b)	1,309	4,015
In-place lease values, related intangibles and other assets, net (c)(d)	12,298	42,183
Right of use assets (e)	2,896	22,298
Prepaid expenses and other assets, net	43,795	28,858
Total deferred charges and other assets, net (f)	\$ 96,162	\$ 151,347

- (a) Deferred financing costs related to all other debt liabilities (other than for the revolving credit facility) are netted against those debt liabilities for all periods presented. See Note 2: Significant Accounting Policies – Deferred Financing Costs.
- (b) As of December 31, 2022 and 2021, includes an interest-free note receivable with a net present value of \$0.2 million and \$0.7 million, respectively, which matures in April 2023. The Company believes this balance is fully collectible. Also includes \$1.0 million, net of a loan loss allowance of \$26.0 thousand, as of December 31, 2022, and \$3.1 million, net of a loan loss allowance of \$0.2 million as of December 31, 2021, of seller-financing provided by the Company to the buyers of the Metropark portfolio. The receivable is secured against available cash of one of the Metropark properties disposed of and earned an annual return of four percent for 90 days after the disposition, with the interest rate increased to 15 percent through November 18, 2021 and to 10 percent thereafter, pursuant to an amended operating agreement. See Note 3: Transactions – Real Estate Held for Sale/Discontinued Operations/Dispositions.
- (c) In accordance with ASC 805, Business Combinations, the Company recognizes rental revenue of acquired above and below market lease intangibles over the terms of the respective leases. The impact of amortizing the acquired above and below-market lease intangibles increased revenue by approximately \$0.2 million, \$2.7 million and \$3.7 million for the years ended December 31, 2022, 2021 and 2020, respectively. The following table summarizes, as of December 31, 2022, the scheduled amortization of the Company's acquired above and below-market lease intangibles for each of the five succeeding years *(dollars in thousands)*:

Year	Acquired Above- Market Lease Intangibles	Acquired Below- Market Lease Intangibles	Total Amortization
2023	\$ (219)	\$ 92	\$ (127)
2024	(175)	84	(91)
2025	(162)	51	(111)
2026	(142)	41	(101)
2027	(123)	6	(117)

- (d) The value of acquired in-place lease intangibles are amortized to expense over the remaining initial terms of the respective leases. The impact of the amortization of acquired in-place lease values is included in depreciation and amortization expense and amounted to approximately \$1.5 million, \$2.1 million and \$9.1 million for the years ended December 31, 2022, 2021 and 2020,

respectively. The following table summarizes, as of December 31, 2022, the scheduled amortization of the Company's acquired in-place lease values for each of the five succeeding years (*dollars in thousands*):

Year	
2023	\$ 384
2024	305
2025	193
2026	156
2027	89
Total	\$ 1,127

- (e) This amount has a corresponding liability of \$3.2 million, which is included in Accounts payable, accrued expense and other liabilities. See Note 12: Commitments and Contingencies – Ground Lease agreements for further details.
- (f) The amount as of December 31, 2022 and 2021, includes \$1.4 million and \$0.5 million, respectively, for properties classified as held for sale.

DERIVATIVE FINANCIAL INSTRUMENTS

Cash Flow Hedges of Interest Rate Risk

The Company's objectives in using interest rate derivatives are to manage its exposure to interest rate movements. To accomplish this objective, the Company primarily uses interest rate swaps and caps as part of its interest rate risk management strategy. Interest rate swaps designated as cash flow hedges involve the receipt of variable amounts from a counterparty in exchange for the Company making fixed-rate payments over the life of the agreements without exchange of the underlying notional amount. Interest rate caps designated as cash flow hedges involve the receipt of variable amounts from a counterparty if interest rates rise above the strike rate on the contract in exchange for an up-front premium.

The changes in the fair value of derivatives designated and that qualify as cash flow hedges is recorded in accumulated other comprehensive income and subsequently reclassified into earnings in the period that the hedged forecasted transaction affects earnings. Amounts reported in accumulated other comprehensive income related to derivatives will be reclassified to interest expense as interest payments are made on the Company's variable-rate debt. During the next 12 months, the Company estimates \$2.7 million will be reclassified as a decrease to interest expense.

As of December 31, 2022, the Company had three interest rate caps outstanding with a notional amount of \$485 million designated as cash flow hedges of interest rate risk.

The table below presents the fair value of the Company's derivative financial instruments as well as their classification on the consolidated balance sheets as of December 31, 2022 and 2021 (*dollars in thousands*):

Asset Derivatives designated as hedging instruments	Fair Value		Balance sheet location
	December 31, 2022	December 31, 2021	
Interest rate caps	\$ 9,808	\$ 850	Deferred charges and other assets, net

The table below presents the effect of the Company's derivative financial instruments on the Consolidated Statements of Operations for the years ending December 31, 2022, 2021 and 2020 (*dollars in thousands*):

Derivatives in Cash Flow Hedging Relationships	Amount of Gain or (Loss) Recognized in OCI on Derivative			Location of Gain or (Loss) Reclassified from Accumulated OCI into Income	Amount of Gain or (Loss) Reclassified from Accumulated OCI into Income			Location of Gain or (Loss) Recognized in Income on Derivative	Total Amount of Interest Expense presented in the consolidated statements of operations		
	2022	2021	2020		2022	2021	2020		2022	2021	2020
Interest rate caps	\$ 5,032	\$ 10	\$ —	Interest expense	\$ 666	\$ —	\$ —		\$ (78,040)	\$ (65,192)	\$ (80,991)
Interest rate swaps	\$ —	\$ —	\$ —	Interest expense	\$ —	\$ —	\$ 16	Interest and other investment income (loss)	\$ (78,040)	\$ (65,192)	\$ (80,991)

Credit-risk-related Contingent Features

As of December 31, 2022, the Company did not have any interest rate derivatives in a net liability position.

6. RESTRICTED CASH

Restricted cash generally includes tenant and resident security deposits for certain of the Company's properties, and escrow and reserve funds for debt service, real estate taxes, property insurance, capital improvements, tenant improvements, and leasing costs established pursuant to certain mortgage financing arrangements, and is comprised of the following (*dollars in thousands*):

	December 31, 2022	December 31, 2021
Security deposits	\$ 9,175	\$ 6,884
Escrow and other reserve funds	11,692	12,817
Total restricted cash	\$ 20,867	\$ 19,701

7. DISCONTINUED OPERATIONS

On December 19, 2019, the Company announced that its Board had determined to sell the Company's entire Suburban Office Portfolio totaling approximately 6.6 million square feet, excluding the Company's office properties in Jersey City and Hoboken, New Jersey. As the decision to sell the Suburban Office Portfolio represented a strategic shift in the Company's operations, these properties' results are being classified as discontinued operations for all periods presented.

In late 2019 through December 31, 2021, the Company completed the sale of all but one of its 37 properties in its Suburban Office Portfolio, totaling 6.3 million square feet, for net sales proceeds of \$1.0 billion. The last property in the Suburban Office Portfolio, a 350,000 square foot office property, was reclassified as held for sale at September 30, 2022, and the Company expects to dispose of this property in the first quarter of 2023. As a result of the sales contract in place, the Company determined that the carrying value of the held for sale property was not expected to be recovered from estimated net sales proceeds and accordingly, during the year ended December 31, 2022, recognized an unrealized held for sale loss allowance of \$4.4 million.

The following table summarizes income from discontinued operations and the related realized gains (losses) and unrealized losses on disposition of rental property and impairments, net, for the years ended December 31, 2022, 2021 and 2020 (*dollars in thousands*):

	Year Ended December 31,		
	2022	2021	2020
Total revenues	\$ 5,971	\$ 34,541	\$ 141,002
Operating and other expenses	(1,390)	(13,506)	(55,700)
Depreciation and amortization	(889)	(2,554)	(6,386)
Interest expense	—	(1,570)	(5,256)
Income from discontinued operations	3,692	16,911	73,660
Unrealized gains (losses) on disposition of rental property (a)	(4,440)	569	(36,816)
Realized gains (losses) on disposition of rental property (b)	—	24,983	50,840
Realized gains (losses) and unrealized gains (losses) on disposition of rental property and impairments, net	(4,440)	25,552	14,024
Total discontinued operations, net	\$ (748)	\$ 42,463	\$ 87,684

(a) Represents valuation allowances and impairment charges on properties classified as discontinued operations.

(b) See Note 3: Real Estate Transactions – Dispositions for further information regarding properties sold and related gains (losses).

8. REVOLVING CREDIT FACILITY AND TERM LOANS

On May 6, 2021, the Company entered into a revolving credit and term loan agreement (“2021 Credit Agreement”) with a group of seven lenders that provides for a \$250 million senior secured revolving credit facility (the “2021 Credit Facility”) and a \$150 million senior secured term loan facility (the “2021 Term Loan”), and delivered written notice to the administrative agent to terminate the 2017 credit agreement, which termination became effective on May 13, 2021.

The terms of the 2021 Credit Facility included: (1) a three year term ending in May 2024; (2) revolving credit loans may be made to the Company in an aggregate principal amount of up to \$250 million (subject to increase as discussed below), with a sublimit under the 2021 Credit Facility for the issuance of letters of credit in an amount not to exceed \$50 million; and (3) a first priority lien in unencumbered properties of the Company with an appraised value greater than or equal to \$800 million which must include the Company’s Harborside 2/3 and Harborside 5 properties; and (4) a facility fee payable quarterly equal to 35 basis points if usage of the 2021 Credit Facility is less than or equal to 50%, and 25 basis points if usage of the 2021 Credit Facility is greater than 50%.

The terms of the 2021 Term Loan included: (1) an eighteen-month term ending in November 2022; (2) a single draw of the term loan commitments up to an aggregate principal amount of \$150 million; and (3) a first priority lien in unencumbered properties of the Company with an appraised value greater than or equal to \$800 million which must include the Company’s Harborside 2/3 and Harborside 5 properties.

Interest on borrowings under the 2021 Credit Facility and 2021 Term Loan shall be based on applicable base rate (the “Base Rate”) plus a margin ranging from 125 basis points to 275 basis points depending on the Base Rate elected, currently 0.12%. The Base Rate shall be either (A) the highest of (i) the Wall Street Journal prime rate, (ii) the greater of the then effective (x) Federal Funds Effective Rate, or (y) Overnight Bank Funding Rate plus 50 basis points, and (iii) a LIBO Rate, as adjusted for statutory reserve requirements for eurocurrency liabilities (the “Adjusted LIBO Rate”) and calculated for a one-month interest period, plus 100 basis points (such highest amount being the “ABR Rate”), or (B) the Adjusted LIBO Rate for the applicable interest period; provided, however, that the ABR Rate shall not be less than 1% and the Adjusted LIBO Rate shall not be less than zero.

The 2021 Credit Agreement, which applies to both the 2021 Credit Facility and 2021 Term Loan, includes certain restrictions and covenants which limit, among other things the incurrence of additional indebtedness, the incurrence of liens and the disposition of real estate properties, and which require compliance with financial ratios relating to the minimum collateral pool value (\$800 million), maximum collateral pool leverage ratio (40 percent), minimum number of collateral pool properties (two), the maximum total leverage ratio (65 percent), the minimum debt service coverage ratio (1.10 times until May 6, 2022, 1.20 times from May 7, 2022 through May 6, 2023, and 1.40 times thereafter), and the minimum tangible net worth ratio (80% of tangible net worth as of December 31, 2020 plus 80% of net cash proceeds of equity issuances by the General Partner or the Operating Partnership).

The 2021 Credit Agreement contains “change of control” provisions that permit the lenders to declare a default and require the immediate repayment of all outstanding borrowings under the 2021 Credit Facility. These change of control provisions, which have been an event of default under the agreements governing the Company’s revolving credit facilities since June 2000, are triggered if, among other things, a majority of the seats on the Board of Directors (other than vacant seats) become occupied by directors who were neither nominated by the Board of Directors, nor appointed by the Board of Directors. If these change of control provisions were triggered, the Company could seek a forbearance, waiver or amendment of the change of control provisions from the lenders, however there can be no assurance that the Company would be able to obtain such forbearance, waiver or amendment on acceptable terms or at all. If an event of default has occurred and is continuing, the entire outstanding balance under the 2021 Credit Agreement may (or, in the case of any bankruptcy event of default, shall) become immediately due and payable, and the Company will not make any excess distributions except to enable the General Partner to continue to qualify as a REIT under the IRS Code.

On May 6, 2021, the Company drew the full \$150 million available under the 2021 Term Loan and borrowed \$145 million from the 2021 Credit Facility to retire the Company’s Senior Unsecured Notes. In June 2021, the Company paid down a total of \$123 million of borrowings under the 2021 Term Loan, using sales proceeds from several of the Company’s suburban office property dispositions. On July 27, 2021, the Company repaid the outstanding balance of the 2021 Term Loan of \$27 million using proceeds from the disposition of a suburban office properties previously held for sale. (See Note 3: Recent Transactions – Real Estate Held for Sale/Discontinued Operations/Dispositions).

After electing to use the defined leverage ratio in 2018 to determine the interest rate, the interest rate under the 2017 credit facility was based on the following total leverage ratio grid:

Total Leverage Ratio	Interest Rate - Applicable Basis Points Above LIBOR	Interest Rate - Applicable Basis Points Above LIBOR for Alternate Base Rate Loans	Facility Fee Basis Points
<45%	125.0	25.0	20.0
≥45% and <50%	130.0	30.0	25.0
≥50% and <55% (ratio through May 6, 2021)	135.0	35.0	30.0
≥55%	160.0	60.0	35.0

The Company was in compliance with its debt covenants under its revolving credit facility as of December 31, 2022.

As of December 31, 2022 and December 31, 2021, the Company had no borrowings and \$148 million under its revolving credit facility, respectively.

9. MORTGAGES, LOANS PAYABLE AND OTHER OBLIGATIONS

The Company has mortgages, loans payable and other obligations which primarily consist of various loans collateralized by certain of the Company's rental properties, land and development projects. As of December 31, 2022, 21 of the Company's properties, with a total carrying value of approximately \$3.3 billion are encumbered by the Company's mortgages and loans payable. Payments on mortgages, loans payable and other obligations are generally due in monthly installments of principal and interest, or interest only. The Company was in compliance with its debt covenants under its mortgages and loans payable as of December 31, 2022, except as otherwise disclosed.

A summary of the Company's mortgages, loans payable and other obligations as of December 31, 2022 and 2021 is as follows (dollars in thousands):

Property/Project Name	Lender	Effective Rate (a)	December 31, 2022	December 31, 2021	Maturity
111 River St. (b)	Athene Annuity and Life Company	3.90 % \$	— \$	150,000	—
101 Hudson (c)	Wells Fargo CMBS	3.20 %	—	250,000	—
Port Imperial 4/5 Hotel (d)	Fifth Third Bank	LIBOR+	84,000	89,000	04/01/23
Portside at Pier One	CBRE Capital Markets/FreddieMac	3.57 %	58,998	58,998	08/01/23
Signature Place	Nationwide Life Insurance Company	3.74 %	43,000	43,000	08/01/24
Liberty Towers	American General Life Insurance Company	3.37 %	265,000	265,000	10/01/24
Haus 25 (e)	QuadReal Finance	LIBOR+	297,324	255,453	12/01/24
Portside 5/6 (f)	New York Life Insurance Company	4.56 %	97,000	97,000	03/10/26
BLVD 425	New York Life Insurance Company	4.17 %	131,000	131,000	08/10/26
BLVD 401	New York Life Insurance Company	4.29 %	117,000	117,000	08/10/26
The Upton (g)	Bank of New York Mellon	LIBOR+	75,000	75,000	10/27/26
145 Front at City Square (h)	MUFG Union Bank	LIBOR+	63,000	63,000	12/10/26
Riverhouse 9 at Port Imperial (i)	JP Morgan Chase	SOFR+	110,000	87,175	06/21/27
Quarry Place at Tuckahoe	Natixis Real Estate Capital LLC	4.48 %	41,000	41,000	08/05/27
BLVD 475 N/S	The Northwestern Mutual Life Insurance Co.	2.91 %	165,000	165,000	11/10/27
Riverhouse 11 at Port Imperial	The Northwestern Mutual Life Insurance Co.	4.52 %	100,000	100,000	01/10/29
Soho Lofts (j)	New York Community Bank	3.77 %	160,000	160,000	07/01/29
Port Imperial South 4/5 Garage	American General Life & A/G PC	4.85 %	32,166	32,664	12/01/29
Emery at Overlook Ridge	New York Community Bank	3.21 %	72,000	72,000	01/01/31
Principal balance outstanding			1,911,488	2,252,290	
Unamortized deferred financing costs			(7,511)	(11,220)	
Total mortgages, loans payable and other obligations, net			\$ 1,903,977	\$ 2,241,070	

- (a) Reflects effective rate of debt, including deferred financing costs, comprised of the cost of terminated treasury lock agreements (if any), debt initiation costs, mark-to-market adjustment of acquired debt and other transaction costs, as applicable.
- (b) In January 2022, the Company repaid this mortgage loan upon disposition of the property which was collateral against the mortgage loan. This mortgage loan did not permit early pre-payment. As a result of the disposal of the property, the Company incurred costs of approximately \$6.3 million at closing, which was expensed as loss from extinguishment of debt in the year ended December 31, 2022. See Note 3-Recent Transactions.
- (c) In October 2022, this loan was assumed by the purchaser of the property encumbered by the loan. The assumed mortgage was a non-cash portion of the sales transaction. As a result of the disposal of the property, the Company incurred costs of approximately \$1.0 million at closing, which was expensed as loss from extinguishment of debt in the year ended December 31 2022. See Note 3-Recent Transactions.
- (d) In May 2021, the Company executed an agreement extending its maturity date to April 2023, with a six month extension option. The Company repaid \$5 million of the outstanding principal and has guaranteed \$13.7 million of the outstanding principal, subject to certain conditions. The loan requires a debt service coverage charge test ("DSCR Test"), with which the Company was not in compliance for the quarter ended September 30, 2022. Therefore the Company was required to make a partial principal repayment of \$5.0 million as well as deposit three months of interest amounting to \$1.2 million into an escrow account and sweep all excess property level cash flows into such escrow account until two consecutive periods have passed where the Company is in compliance with the DSCR Test. In February 2023, the Company repaid this mortgage loan upon disposition of the hotels which were collateral against the mortgage loan.
- (e) The construction loan has a LIBOR floor of 2.0 percent, has a maximum borrowing capacity of \$300 million and provides, subject to certain conditions, one one year extension option with a fee of 25 basis points. The Company entered into an interest-rate cap agreement for the mortgage loan.
- (f) The Company has guaranteed 10 percent of the outstanding principal, subject to certain conditions.
- (g) On October 27, 2021, the Company obtained a \$75 million mortgage loan maturing in October 2026 and repaid the existing construction loan. The Company entered into an interest-rate cap agreement for the mortgage loan.
- (h) On January 12, 2023 the Company entered into an interest-rate cap agreement for the mortgage loan.
- (i) This construction loan had a maximum borrowing capacity of \$92 million. On June 21, 2022, the Company obtained a \$110 million mortgage loan maturing in June 2027 from a different lender and repaid the existing construction loan. The Company entered into an interest-rate cap agreement for the mortgage loan.
- (j) Effective rate reflects the first five years of interest payments at a fixed rate. Interest payments after that period ends are based on LIBOR plus 2.75% annually.

SCHEDULED PRINCIPAL PAYMENTS

Scheduled principal payments for the Company's revolving credit facility (see Note 8) and mortgages, loans payable and other obligations (See Note 9) as of December 31, 2022 are as follows (*dollars in thousands*):

Period	Scheduled Amortization	Principal Maturities	Total
2023	\$ 2,047	\$ 142,998	\$ 145,045
2024	5,037	605,324	610,361
2025	8,384	—	8,384
2026	8,780	483,000	491,780
2027	8,158	305,319	313,477
Thereafter	7,418	335,023	342,441
Sub-total	39,824	1,871,664	1,911,488
Unamortized deferred financing costs	(7,511)	—	(7,511)
Totals	\$ 32,313	\$ 1,871,664	\$ 1,903,977

CASH PAID FOR INTEREST AND INTEREST CAPITALIZED

Cash paid for interest for the years ended December 31, 2022, 2021 and 2020 was \$0.3 million, \$85.2 million and \$103.5 million, (of which zero, \$1.7 million and \$5.1 million pertained to properties classified as discontinued operations), respectively. Interest capitalized by the Company for the years ended December 31, 2022, 2021 and 2020 was \$12.2 million, \$30.5 million and \$26.4 million, respectively (which amounts included zero, \$0.3 million and \$1.4 million for the years ended December 31, 2022, 2021 and 2020, respectively, of interest capitalized on the Company's investments in unconsolidated joint ventures which were substantially in development).

SUMMARY OF INDEBTEDNESS

	December 31, 2022		December 31, 2021	
	Balance	Weighted Average Interest Rate (a)	Balance	Weighted Average Interest Rate (a)
Fixed Rate & Hedged Debt (a)	\$ 1,757,308	4.27 %	\$ 1,675,353	3.71 %
Revolving Credit Facility & Other Variable Rate Debt	146,669	6.86 %	713,717	3.32 %
Totals/Weighted Average:	\$ 1,903,977	4.47 %	\$ 2,389,070	3.60 %

(a) As of December 31, 2022 and 2021, includes debt with interest rate caps outstanding with a notional amount of \$ 485 million and \$75 million, respectively.

10. EMPLOYEE BENEFIT 401(k) PLANS

Employees of the General Partner, who meet certain minimum age and service requirements, are eligible to participate in the Veris Residential, Inc. 401(k) Savings/Retirement Plan (the "401(k) Plan"). Eligible employees may elect to defer from one percent up to 60 percent of their annual compensation on a pre-tax basis to the 401(k) Plan, subject to certain limitations imposed by federal law. The amounts contributed by employees are immediately vested and non-forfeitable. The Company may make discretionary matching or profit sharing contributions to the 401(k) Plan on behalf of eligible participants in any plan year. Participants are always 100 percent vested in their pre-tax contributions and will begin vesting in any matching or profit sharing contributions made on their behalf after two years of service with the Company at a rate of 20 percent per year, becoming 100 percent vested after a total of six years of service with the Company. All contributions are allocated as a percentage of compensation of the eligible participants for the Plan year. The assets of the 401(k) Plan are held in trust and a separate account is established for each participant. A participant may receive a distribution of his or her vested account balance in the 401(k) Plan in a single sum or in installment payments upon his or

her termination of service with the Company. Total expense recognized by the Company for the 401(k) Plan for the years ended December 31, 2022, 2021 and 2020 was \$631 thousand, \$537 thousand and \$771 thousand, respectively.

11. DISCLOSURE OF FAIR VALUE OF ASSETS AND LIABILITIES

The following disclosure of estimated fair value was determined by management using available market information and appropriate valuation methodologies. However, considerable judgment is necessary to interpret market data and develop estimated fair value. Accordingly, the estimates presented herein are not necessarily indicative of the amounts the Company could realize on disposition of the assets and liabilities at December 31, 2022 and 2021. The use of different market assumptions and/or estimation methodologies may have a material effect on the estimated fair value amounts.

Cash equivalents, receivables, notes receivables, accounts payable, and accrued expenses and other liabilities are carried at amounts which reasonably approximate their fair values as of December 31, 2022 and 2021.

The fair value of the Company's long-term debt, consisting of revolving credit facility and mortgages, loans payable and other obligations aggregated approximately \$1.8 billion and \$2.4 billion as compared to the book value of approximately \$1.9 billion and \$2.4 billion as of December 31, 2022 and 2021, respectively. The fair value of the Company's long-term debt was valued using level 3 inputs (as provided by ASC 820, Fair Value Measurements and Disclosures). The fair value was estimated using a discounted cash flow analysis based on the borrowing rates currently available to the Company for loans with similar terms and maturities. The fair value of the mortgage debt was determined by discounting the future contractual interest and principal payments by a market rate. Although the Company has determined that the majority of the inputs used to value its derivative financial instruments fall within level 2 of the fair value hierarchy, the credit valuation adjustments associated with its derivative financial instruments utilize level 3 inputs, such as estimates of current credit spreads to evaluate the likelihood of default by itself and its counterparties. The Company has assessed the significance of the impact of the credit valuation adjustments on the overall valuation of its derivative positions and has determined that the credit valuation adjustments are not significant to the overall valuation of its derivative financial instruments. As a result, the Company has determined that its derivative financial instruments valuations in their entirety are classified in level 2 of the fair value hierarchy.

The notes receivable by the Company are presented at the lower of cost basis or net amount expected to be collected in accordance with ASC 326. For its seller-financing note receivable provided to the buyers of the Metropark portfolio, the Company calculated the net present value of contractual cash flows of the total receivable. The Company accordingly recorded a loan loss allowance charge of \$26 thousand at December 31, 2022, which was deducted from the amortized cost basis of the note receivable. Such charge was recorded in Interest and other investment income (loss) for the year ended December 31, 2022. See Note 5: Deferred charges and other assets, net.

The fair value measurements used in the evaluation of the Company's rental properties for impairment analysis are considered to be Level 3 valuations within the fair value hierarchy, as there are significant unobservable assumptions. Assumptions that were utilized in the fair value calculations include, but are not limited to, discount rates, market capitalization rates, expected lease rental rates, room rental and food and beverage revenue rates, third-party broker information and information from potential buyers, as applicable.

Valuations of real estate identified as held for sale are based on estimated sale prices, net of estimated selling costs, of such property. In the absence of an executed sales agreement with a set sales price, management's estimate of the net sales price may be based on a number of unobservable assumptions, including, but not limited to, the Company's estimates of future cash flows, market capitalization rates and discount rates, if applicable. For developable land, an estimated per-unit market value assumption is also considered based on development rights or plans for the land.

As of December 31, 2022, significant unobservable assumptions that were utilized in the fair value calculation included:

Description	Primary Valuation Techniques	Unobservable Assumptions	Location Type	Range of Rates
Properties held and used on which the Company recognized impairment losses	Discounted cash flows	Discount rates	Waterfront	7.50% - 13.0%
		Residual cap rates	Waterfront	5.50% - 8.75%

During the year ended December 31, 2022, the Company recognized an unrealized held for sale loss allowance of \$2.5 million (\$4.4 million of which is included in discontinued operations) and also recorded land and other impairments of \$6.4 million during the year ended December 31, 2022.

The Company recorded an impairment charge of \$94.8 million on certain office properties held and used for the year ended December 31, 2022 and \$2.9 million on land parcels on the consolidated statement of operations for the year ended December 31, 2022.

During the year ended December 31, 2021, the Company determined that, due to the shortening of its expected hold period, it was necessary to reduce the carrying value of one office property and its land parcels to their estimated fair values. Accordingly, the Company recorded an impairment charge of \$6.0 million on the office asset, which is included in property impairments on the consolidated statement of operations, and \$14.3 million on the land parcels in land and other impairments on the consolidated statement of operations for the year ended December 31, 2021. The Company also recorded an impairment charge of \$7.4 million on its hotel assets, which is included in property impairments on the consolidated statement of operations at December 31, 2021.

Disclosure about fair value of assets and liabilities is based on pertinent information available to management as of December 31, 2022 and 2021.

The ongoing impact of COVID-19 worldwide has impacted global economic activity and continues to cause volatility in financial markets. The extent to which COVID-19 impacts the Company's fair value estimates in the future will depend on developments going forward, many of which are highly uncertain and cannot be predicted. In consideration of the magnitude of such uncertainties under the current climate, management has considered all available information at its properties and in the marketplace to provide its estimates as of December 31, 2022.

12. COMMITMENTS AND CONTINGENCIES

TAX ABATEMENT AGREEMENTS

Pursuant to agreements with certain municipalities, the Company is required to make payments in lieu of property taxes ("PILOT") on certain of its properties and has tax abatement agreements on other properties, as follows:

Property Name	Location	Asset Type	PILOT Expiration Dates	Pilot Payments		
				2022	2021	2020
				(Dollars in Thousands)		
Port Imperial South 1/3 Garage (a)	Weehawken, NJ	Parking Garage	12/2020	\$ —	\$ —	\$ 303
BLVD 475 (Monaco) (b)	Jersey City, NJ	Multifamily	2/2021	—	443	1,811
111 River Street (c)	Hoboken, NJ	Office	4/2022	—	1,470	1,470
Harborside Plaza 4A (d)	Jersey City, NJ	Office	2/2022	—	1,057	1,062
Harborside Plaza 5 (e)	Jersey City, NJ	Office	6/2022	—	4,324	4,415
BLVD 401 (Marbella 2) (f)	Jersey City, NJ	Multifamily	4/2026	1,692	1,277	1,151
RiverHouse 11 at Port Imperial (g)	Weehawken, NJ	Multifamily	7/2033	1,514	1,369	1,143
Port Imperial 4/5 Hotel (h)	Weehawken, NJ	Hotel	12/2033	2,925	2,925	2,161
RiverHouse 9 at Port Imperial (i)	Weehawken, NJ	Multifamily	6/2046	1,295	350	—
Haus 25 (j)	Jersey City, NJ	Mixed-Use	(i)	975	—	—
The James (k)	Park Ridge, NJ	Multifamily	6/2051	318	—	—
Total Pilot taxes				\$ 8,719	\$ 13,215	\$ 13,516

- (a) Taxes to be paid at 100 percent on the land value of the project only over five year period and allows for a phase in of real estate taxes on the building improvement value at zero percent in year one and 95 percent in years two through five.
- (b) The annual PILOT is equal to ten percent of Gross Revenues, as defined.
- (c) The property was disposed of in the first quarter of 2022.
- (d) The annual PILOT is equal to two percent of Total Project Costs, as defined. The total Project Costs are \$49.5 million.
- (e) The annual PILOT is equal to two percent of Total Project Costs, as defined. The total Project Costs are \$170.9 million.
- (f) The annual PILOT is equal to ten percent of Gross Revenues for years 1-4, 12 percent for years 5-8 and 14 percent for years 9-10, as defined.
- (g) The annual PILOT is equal to 12 percent of Gross Revenues for years 1-5, 13 percent for years 6-10 and 14 percent for years 11-15, as defined.
- (h) The annual PILOT is equal to two percent of Total Project Costs, as defined.
- (i) The annual PILOT is equal to 11 percent of Gross Revenues for years 1-10, 12.5 percent for years 11-18 and 14 percent for years 19-25, as defined.

- (j) For a term of 25 years following substantial completion, which occurred in the second quarter of 2022. The annual PILOT is equal to seven percent of Gross Revenues, as defined.
- (k) For a term of 30 years following substantial completion which occurred in June 2021. The annual PILOT is equal to 10 percent of Gross Revenues for years 1-10, 11.5 percent for years 11-21 and 12.5 percent for years 22-30; as defined.

At the conclusion of the above-referenced agreements, it is expected that the properties will be assessed by the municipality and be subject to real estate taxes at the then prevailing rates.

LITIGATION

The Company is a defendant in litigation arising in the normal course of its business activities. Management does not believe that the ultimate resolution of these matters will have a materially adverse effect upon the Company's financial condition taken as whole.

GROUND LEASE AGREEMENTS

Future minimum rental payments under the terms of all non-cancelable ground leases under which the Company is the lessee, as of December 31, 2022, are as follows (*dollars in thousands*):

Year	As of December 31, 2022 Amount
2023	\$ 192
2024	192
2025	199
2026	199
2027	200
2028 through 2101	31,664
Total lease payments	32,646
Less: imputed interest	(29,418)
Total	\$ 3,228

Year	As of December 31, 2021 Amount
2022	\$ 1,695
2023	1,702
2024	1,721
2025	1,728
2026	1,728
2027 through 2101	151,253
Total lease payments	159,827
Less: imputed interest	(136,141)
Total	\$ 23,686

Ground lease expense incurred by the Company for the years ended December 31, 2022, 2021 and 2020 amounted to \$0.9 million, \$1.8 million and \$1.6 million, respectively.

In accordance with ASU 2016-02 (Topic 842), the Company capitalized operating leases for two ground leases, which had a balance of \$2.9 million at December 31, 2022. Such amount represents the net present value ("NPV") of future payments detailed above. The incremental borrowing rate used to arrive at the NPV was 7.618 percent for the remaining ground lease term 82.58 years each. These rates were arrived at by adjusting the fixed rates of the Company's mortgage debt with debt having terms approximating the remaining lease term of the Company's ground leases and calculating notional rates for fully-collateralized loans.

MANAGEMENT CHANGES

In the first quarter of 2022, the Company announced a number of management changes. Effective January 12, 2022, the Company terminated the employment of its Chief Accounting Officer, Mr. Giovanni M. DeBari, and appointed Ms. Amanda Lombard in his place. In addition, the Company also disclosed that its Chief Financial Officer, David Smetana, would leave the Company at the end of 2022, and that Ms. Lombard would assume the role of CFO at his departure. Mr. Smetana subsequently decided to leave the Company effective March 31, 2022. Ms. Lombard serves as both principal financial officer and principal accounting officer.

In addition, on March 31, 2022, the Company terminated the employment of its Executive Vice President and Chief Investment Officer Ricardo Cardoso effective April 1, 2022 and the employment of its Executive Vice President, General Counsel and Secretary Gary T. Wagner effective April 15, 2022. It has appointed Jeff Turkanis and Taryn Fielder to succeed each officer, respectively.

During the year ended December 31, 2022, the Company's total costs incurred relating to the management changes discussed above, including the severance and related costs for the departure of the Company's former executive officers, as well as other terminated employees, amounted to \$14.1 million, which was included in general and administrative expense.

OTHER

As of December 31, 2022, the Company has outstanding stay-on award agreements with 26 select employees, which provides them with the potential to receive compensation, in cash or Company stock at the employees' option, contingent upon remaining with the Company in good standing until the occurrence of certain corporate transactions, which have not been identified. The total potential cost of such awards is currently estimated to be up to approximately \$1.6 million, including the potential future issuance of up to 40,919 shares of the Company's common stock. Such cash or stock awards would only be earned and payable if such transaction was identified and communicated to the employee within seven years of the agreement dates, all of which were signed in late 2020 and early 2021, and all other conditions were satisfied.

13. TENANT LEASES

The Company's consolidated office properties are leased to tenants under operating leases with various expiration dates through 2038. Substantially all of the commercial leases provide for annual base rents plus recoveries and escalation charges based upon the tenant's proportionate share of and/or increases in real estate taxes and certain operating costs, as defined, and the pass-through of charges for electrical usage.

Future minimum rentals to be received under non-cancelable commercial operating leases (excluding properties classified as discontinued operations) at December 31, 2022 and 2021 are as follows (*dollars in thousands*):

Year	As of December 31, 2022 Amount
2023	\$ 60,353
2024	55,461
2025	51,495
2026	49,170
2027	46,501
2028 and thereafter	277,324
Total	\$ 540,304

Year	As of December 31, 2021	
	Amount	
2022	\$	115,256
2023		114,355
2024		98,374
2025		94,042
2026		91,297
2026 and thereafter		416,712
Total	\$	930,036

Multifamily rental property residential leases are excluded from the above table as they generally expire within one year.

14. REDEEMABLE NONCONTROLLING INTERESTS

The Company evaluates the terms of the partnership units issued in accordance with the FASB's Distinguishing Liabilities from Equity guidance. Units which embody an unconditional obligation requiring the Company to redeem the units for cash after a specified or determinable date (or dates) or upon the occurrence of an event that is not solely within the control of the issuer are determined to be contingently redeemable under this guidance and are included as Redeemable noncontrolling interests and classified within the mezzanine section between Total liabilities and Stockholders' equity on the Company's Consolidated Balance Sheets. Convertible units for which the Company has the option to settle redemption amounts in cash or Common Stock are included in the caption Noncontrolling interests in subsidiaries within the equity section on the Company's Consolidated Balance Sheet.

Rockpoint Transaction

On February 27, 2017, the Company, Veris Residential Trust ("VRT"), formerly known as Roseland Residential Trust, the Company's subsidiary through which the Company conducts its multifamily residential real estate operations, Veris Residential Partners, L.P. ("VRLP"), formerly known as Roseland Residential, L.P., the operating partnership through which VRT conducts all of its operations, and certain other affiliates of the Company entered into a preferred equity investment agreement (the "Original Investment Agreement") with certain affiliates of Rockpoint Group, L.L.C. (Rockpoint Group, L.L.C. and its affiliates, collectively, "Rockpoint"). The Original Investment Agreement provided for VRT to contribute property to VRLP in exchange for common units of limited partnership interests in VRLP (the "Common Units") and for multiple equity investments by Rockpoint in VRLP from time to time for up to an aggregate of \$300 million of preferred units of limited partnership interests in VRLP (the "Preferred Units"). The initial closing under the Original Investment Agreement occurred on March 10, 2017 for \$150 million of Preferred Units and the parties agreed that the Company's contributed equity value ("VRT Contributed Equity Value"), was \$ 1.23 billion at closing. During the year ended December 31, 2018, a total additional amount of \$05 million of Preferred Units were issued and sold to Rockpoint pursuant to the Original Investment Agreement. During the year ended December 31, 2019, a total additional amount of \$45 million of Preferred Units were issued and sold to Rockpoint pursuant to the Original Investment Agreement, which brought the Preferred Units to the full balance of \$00 million. In addition, certain contributions of property to VRLP by VRT subsequent to the execution of the Original Investment Agreement resulted in VRT being issued approximately \$46 million of Preferred Units and Common Units in VRLP prior to June 26, 2019.

On June 26, 2019, the Company, VRT, VRLP, certain other affiliates of the Company and Rockpoint entered into an additional preferred equity investment agreement (the "Add On Investment Agreement"). The closing under the Add On Investment Agreement occurred on June 28, 2019. Pursuant to the Add On Investment Agreement, Rockpoint invested an additional \$100 million in Preferred Units and the Company and VRT agreed to contribute to VRLP two additional properties located in Jersey City, New Jersey. The Company used the \$100 million in proceeds received to repay outstanding borrowings under its revolving credit facility and other debt by June 30, 2019. In addition, Rockpoint has a right of first refusal to invest another \$100 million in Preferred Units in the event VRT determines that VRLP requires additional capital prior to March 1, 2023 and, subject thereto, VRLP may issue up to approximately \$154 million in Preferred Units to VRT or an affiliate so long as at the time of such funding VRT determines in good faith that VRLP has a valid business purpose to use such proceeds. Included in general and administrative expenses for the year ended December

31, 2019 were \$371 thousand in fees associated with the modifications of the Original Investment Agreement, which were made upon signing of the Add On Investment Agreement.

Under the terms of the new transaction with Rockpoint, the cash flow from operations of VRLP will be distributable to Rockpoint and VRT as follows:

- first, to provide a 6% annual return to Rockpoint and VRT on their capital invested in Preferred Units (the “Preferred Base Return”);
- second, 95.36% to VRT and 4.64% to Rockpoint until VRT has received a 6% annual return (the “VRT Base Return”) on the equity value of the properties contributed by it to VRLP in exchange for Common Units (previously 95% and 5%, respectively, under the Original Investment Agreement), subject to adjustment in the event VRT contributes additional property to VRLP in the future; and
- third, pro rata to Rockpoint and VRT based on total respective capital invested in and contributed equity value of Preferred Units and Common Units (based on Rockpoint’s \$400 million of invested capital at December 31, 2022, this pro rata distribution would be approximately 21.89% to Rockpoint in respect of Preferred Units, 2.65% to VRT in respect of Preferred Units and 75.46% to VRT in respect of Common Units).

VRLP’s cash flow from capital events will generally be distributable by VRLP to Rockpoint and VRT as follows:

- first, to Rockpoint and VRT to the extent there is any unpaid, accrued Preferred Base Return;
- second, as a return of capital to Rockpoint and to VRT in respect of Preferred Units;
- third, 95.36% to VRT and 4.64% to Rockpoint until VRT has received the VRT Base Return in respect of Common Units (previously 95% and 5%, respectively, under the Original Investment Agreement), subject to adjustment in the event VRT contributes additional property to VRLP in the future;
- fourth, 95.36% to VRT and 4.64% to Rockpoint until VRT has received a return of capital based on the equity value of the properties contributed by it to VRLP in exchange for Common Units (previously 95% and 5%, respectively, under the Original Investment Agreement), subject to adjustment in the event VRT contributes additional property to the capital of VRLP in the future;
- fifth, pro rata to Rockpoint and VRT based on respective total capital invested in and contributed equity value of Preferred and Common Units until Rockpoint has received an 11% internal rate of return (based on Rockpoint’s \$400 million of invested capital at December 31, 2022, this pro rata distribution would be approximately 21.89% to Rockpoint in respect of Preferred Units, 2.65% to VRT in respect of Preferred Units and 75.46% to VRT in respect of Common Units); and
- sixth, to Rockpoint and VRT in respect of their Preferred Units based on 50% of their pro rata shares described in “fifth” above and the balance to VRT in respect of its Common Units (based on Rockpoint’s \$400 million of invested capital at December 31, 2022, this pro rata distribution would be approximately 10.947% to Rockpoint in respect of Preferred Units, 1.325% to VRT in respect of Preferred Units and 87.728% to VRT in respect of Common Units).

In general, VRLP may not sell its properties in taxable transactions, although it may engage in tax-deferred like-kind exchanges of properties or it may proceed in another manner designed to avoid the recognition of gain for tax purposes.

In connection with the Add On Investment Agreement, on June 26, 2019, VRT increased the size of its board of trustees from six to seven persons, with five trustees being designated by the Company and two trustees being designated by Rockpoint.

In addition, as was the case under the Original Investment Agreement, VRT and VRLP are required to obtain Rockpoint’s consent with respect to:

- debt financings in excess of a 65% loan-to-value ratio;
- corporate level financings that are pari-passu or senior to the Preferred Units;
- new investment opportunities to the extent the opportunity requires an equity capitalization in excess of 10% of VRLP’s NAV;
- new investment opportunities located in a Metropolitan Statistical Area where VRLP owns no property as of the previous quarter;
- declaration of bankruptcy of VRT;
- transactions between VRT and the Company, subject to certain limited exceptions;
- any equity granted or equity incentive plan adopted by VRLP or any of its subsidiaries; and

- certain matters relating to the Credit Enhancement Note (as defined below) between the Company and VRLP (other than ordinary course borrowings or repayments thereunder).

Under a Discretionary Demand Promissory Note (the “Credit Enhancement Note”), the Company may provide periodic cash advances to VRLP. The Credit Enhancement Note provides for an interest rate equal to the London Inter-Bank Offered Rate plus fifty (50) basis points above the applicable interest rate under the Company’s revolving credit facility. The maximum aggregate principal amount of advances at any one time outstanding under the Credit Enhancement Note is limited to \$50 million, an increase of \$25 million from the prior transaction.

VRT and VRLP also have agreed, as was the case under the Original Investment Agreement, to register the Preferred Units under certain circumstances in the future in the event VRT or VRLP becomes a publicly traded company.

During the period commencing on June 28, 2019 and ending on March 1, 2023 (the “Lockout Period”), Rockpoint’s interest in the Preferred Units cannot be redeemed or repurchased, except in connection with (a) a sale of all or substantially all of VRLP or a sale of a majority of the then-outstanding interests in VRLP, in each case, which sale is not approved by Rockpoint, or (b) a spin-out or initial public offering of common stock of VRT, or distributions of VRT equity interests by the Company or its affiliates to shareholders or their respective parent interestholders (an acquisition pursuant clauses (a) or (b) above, an “Early Purchase”). VRT has the right to acquire Rockpoint’s interest in the Preferred Units in connection with an Early Purchase for a purchase price generally equal to (i) the amount that Rockpoint would receive upon the sale of the assets of VRLP for fair market value and a distribution of the net sale proceeds in accordance with (A) the capital event distribution priorities discussed above (in the case of certain Rockpoint Preferred Holders) and (B) the distribution priorities applicable in the case of a liquidation of VRLP (in the case of the other Rockpoint Preferred Holder), plus (ii) a make whole premium (such purchase price, the “Purchase Payment”). The make whole premium is an amount equal to (i) \$173.5 million until December 28, 2020, or \$198.5 million thereafter, less distributions theretofore made to Rockpoint with respect to its Preferred Base Return or any deficiency therein, plus (ii) \$1.5 million less certain other distributions theretofore made to Rockpoint.

The fair market value of VRLP’s assets is determined by a third party appraisal of the net asset value (“NAV”) of VRLP and the fair market value of VRLP’s assets, to be completed within ninety (90) calendar days of March 1, 2023 and annually thereafter.

After the Lockout Period, either VRT may acquire from Rockpoint, or Rockpoint may sell to VRT, all, but not less than all, of Rockpoint’s interest in the Preferred Units (each, a “Put/Call Event”) for a purchase price equal to the Purchase Payment (determined without regard to the make whole premium and any related tax allocations). An acquisition of Rockpoint’s interest in the Preferred Units pursuant to a Put/Call Event is generally required to be structured as a purchase of the common equity in the applicable Rockpoint entities holding direct or indirect interests in the Preferred Units. Subject to certain exceptions, Rockpoint also has a right of first offer and a participation right with respect to other common equity interests of VRLP or any subsidiary of VRLP that may be offered for sale by VRLP or its subsidiaries from time to time. Upon a Put/Call Event, other than in the event of a sale of VRLP, Rockpoint may elect to convert all, but not less than all, of its Preferred Units to Common Units in VRLP.

As such, the Preferred Units contain a substantive redemption feature that is outside of the Company’s control and accordingly, pursuant to ASC 480-1—S99-3A, the Preferred Units are classified in mezzanine equity measured based on the estimated future redemption value as of December 31, 2022. The Company determines the redemption value of these interests by hypothetically liquidating the estimated NAV of the VRT real estate portfolio including debt principal through the applicable waterfall provisions of the new transaction with Rockpoint. The estimation of NAV includes unobservable inputs that consider assumptions of market participants in pricing the underlying assets of VRLP. For properties under development, the Company applies a discount rate to the estimated future cash flows allocable to the Company during the period under construction and then applies a direct capitalization method to the estimated stabilized cash flows. For operating properties, the direct capitalization method is used by applying a capitalization rate to the projected net operating income. For developable land holdings, an estimated per-unit market value assumption is considered based on development rights or plans for the land. Estimated future cash flows used in such analyses are based on the Company’s business plan for each respective property including capital expenditures, management’s views of market and economic conditions, and considers items such as current and future rental rates, occupancies and market transactions for comparable properties. The estimated future redemption value of the Preferred Units, including current preferred return payments of \$2.0 million, is approximately \$475.2 million as of December 31, 2022.

Preferred Units

On February 3, 2017, the Operating Partnership issued 42,800 shares of a new class of 3.5 percent Series A Preferred Limited Partnership Units of the Operating Partnership (the "Series A Units"). The Series A Units were issued to the Company's partners in the Plaza VIII & IX Associates L.L.C. joint venture that owns a development site adjacent to the Company's Harborside property in Jersey City, New Jersey as non-cash consideration for their approximate 37.5 percent interest in the joint venture.

Each Series A Unit has a stated value of \$1,000, pays dividends quarterly at an annual rate of 3.5 percent (subject to increase under certain circumstances), is convertible into 28.15 common units of limited partnership interests of the Operating Partnership beginning generally five years from the date of issuance, or an aggregate of up to 1,204,820 common units. The conversion rate was based on a value of \$35.52 per common unit. The Series A Units have a liquidation and dividend preference senior to the common units and include customary anti-dilution protections for stock splits and similar events. The Series A Units are redeemable for cash at their stated value beginning five years from the date of issuance at the option of the holder. During the year ended December 31, 2022, 12,000 Series A Units were redeemed for cash at the stated value.

On February 28, 2017, the Operating Partnership authorized the issuance of 9,213 shares of a new class of 3.5 percent Series A-1 Preferred Limited Partnership Units of the Operating Partnership (the "Series A-1 Units"). 9,122 Series A-1 Units were issued on February 28, 2017 and an additional 91 Series A-1 Units were issued in April 2017 pursuant to acquiring additional interests in a joint venture that owns Monaco Towers in Jersey City, New Jersey. The Series A-1 Units were issued as non-cash consideration for the partner's approximate 13.8 percent ownership interest in the joint venture.

Each Series A-1 Unit has a stated value of \$1,000 (the "Stated Value"), pays dividends quarterly at an annual rate equal to the greater of (x) 3.50 percent, or (y) the then-effective annual dividend yield on the General Partner's common stock, and is convertible into 27.936 common units of limited partnership interests of the Operating Partnership beginning generally five years from the date of issuance, or an aggregate of up to 257,375 Common Units. The conversion rate was based on a value of \$5.80 per common unit. The Series A-1 Units have a liquidation and dividend preference senior to the Common Units and include customary anti-dilution protections for stock splits and similar events. The Series A-1 Units are redeemable for cash at their stated value beginning five years from the date of issuance at the option of the holder. The Series A-1 Units are pari passu with the 3.5% Series A Units issued on February 3, 2017.

The following tables set forth the changes in Redeemable noncontrolling interests for the year ended December 31, 2022 (*dollars in thousands*):

	Series A and A-1 Preferred Units In VRLP	Rockpoint Interests in VRT	Total Redeemable Noncontrolling Interests
Balance January 1, 2022	\$ 52,324	\$ 468,989	\$ 521,313
Redeemable Noncontrolling Interests Issued	(12,000)	—	(12,000)
Net	40,324	468,989	509,313
Income Attributed to Noncontrolling Interests	1,471	24,063	25,534
Distributions	(1,564)	(24,063)	(25,627)
Redemption Value Adjustment	—	6,011	6,011
Redeemable noncontrolling interests as of December 31, 2022	\$ 40,231	\$ 475,000	\$ 515,231

	Series A and A-1 Preferred Units In VRLP	Rockpoint Interests in VRT	Total Redeemable Noncontrolling Interests
Balance January 1, 2021	\$ 52,324	\$ 460,973	\$ 513,297
Redeemable Noncontrolling Interests Issued	—	—	—
Net	52,324	460,973	513,297
Income Attributed to Noncontrolling Interests	1,820	24,157	25,977
Distributions	(1,820)	(24,157)	(25,977)
Other Distributions	—	—	—
Redemption Value Adjustment	—	8,016	8,016
Redeemable noncontrolling interests as of December 31, 2021	\$ 52,324	\$ 468,989	\$ 521,313

15. VERIS RESIDENTIAL, INC. STOCKHOLDERS' EQUITY AND VERIS RESIDENTIAL, L.P.'S PARTNERS' CAPITAL

To maintain its qualification as a REIT, not more than 50 percent in value of the outstanding shares of the General Partner may be owned, directly or indirectly, by five or fewer individuals at any time during the last half of any taxable year of the General Partner, other than its initial taxable year (defined to include certain entities), applying certain constructive ownership rules. To help ensure that the General Partner will not fail this test, the General Partner's Charter provides, among other things, certain restrictions on the transfer of common stock to prevent further concentration of stock ownership. Moreover, to evidence compliance with these requirements, the General Partner must maintain records that disclose the actual ownership of its outstanding common stock and demands written statements each year from the holders of record of designated percentages of its common stock requesting the disclosure of the beneficial owners of such common stock.

Partners' Capital in the accompanying consolidated financial statements relates to (a) General Partners' capital consisting of common units in the Operating Partnership held by the General Partner, and (b) Limited Partners' capital consisting of common units and LTIP units held by the limited partners. See Note 16: Noncontrolling Interests in Subsidiaries.

Any transactions resulting in the issuance of additional common and preferred stock of the General Partner result in a corresponding issuance by the Operating Partnership of an equivalent amount of common and preferred units to the General Partner.

ATM PROGRAM

On December 13, 2021, the Company entered into a distribution agreement (the "Distribution Agreement") with J.P. Morgan Securities LLC, BofA Securities, Inc., BNY Mellon Capital Markets, LLC, Capital One Securities, Inc., Comerica Securities, Inc., Goldman Sachs & Co. LLC, R. Seelaus & Co., LLC and Samuel A. Ramirez & Company, Inc., as sales agents. Pursuant to the Distribution Agreement, the Company may issue and sell, from time to time, shares of common stock, par value \$0.01 per share, having a combined aggregate offering price of up to \$200 million. The Company will pay a commission that will not exceed, but may be lower than, 2% of the gross proceeds of all shares sold through the ATM Program. As of December 31, 2022, the Company had not sold any shares pursuant to the ATM Program.

DIVIDEND REINVESTMENT AND STOCK PURCHASE PLAN

The General Partner has a Dividend Reinvestment and Stock Purchase Plan (the "DRIP") which commenced in March 1999 under which approximately 5.5 million shares of the General Partner's common stock have been reserved for future issuance. The DRIP provides for automatic reinvestment of all or a portion of a participant's dividends from the General Partner's shares of common stock. The DRIP also permits participants to make optional cash investments up to \$5,000 a month without restriction and, if the Company waives this limit, for additional amounts subject to certain restrictions and other conditions set forth in the DRIP prospectus filed as part of the Company's effective registration statement on Form S-3 filed with the SEC for the approximately 5.5 million shares of the General Partner's common stock reserved for issuance under the DRIP.

INCENTIVE STOCK PLAN

In May 2013, the General Partner established the 2013 Incentive Stock Plan (the “2013 Plan”) under which a total of 4,600,000 shares has been reserved for issuance. In June 2021, stockholders of the Company approved amendments to the 2013 Plan to increase the total shares reserved for issuance under the plan from 4,600,000 to 6,565,000 shares.

Stock Options

In addition to stock options issued in June 2021 under the 2013 Plan, in March 2021, the General Partner granted 950,000 stock options with an exercise price equal to the closing price of the Company’s common stock on the grant date of \$15.79 per share to the Chief Executive Officer as an employment “inducement award” that is intended to comply with New York Stock Exchange Rule 303A.08. In April 2022, the General Partner granted 250,000 stock options with an exercise price equal to the closing price of the Company’s common stock on the grant date of \$16.33 per share to the Chief Investment Officer as an employment “inducement award” that is intended to comply with New York Stock Exchange Rule 303A.08.

Information regarding the Company’s stock option plans is summarized below:

	Shares Under Options	Weighted Average Exercise Price	Aggregate Intrinsic Value \$(000's)
Outstanding at January 1, 2020 (\$17.31)	800,000	\$ 17.31	\$ 4,656
Granted, Lapsed or Cancelled	172,495	14.39	
Outstanding at December 31, 2020 (\$17.31)	972,495	16.79	—
Granted	1,107,505	16.10	
Outstanding at December 31, 2021 (\$14.39 - \$17.31)	2,080,000	16.42	4,072
Granted	250,000	16.33	
Outstanding at December 31, 2022 (\$14.39 - \$20.00)	2,330,000	16.41	—
Options exercisable at December 31, 2022	1,446,667		
Available for grant at December 31, 2022	1,113,036		

The weighted average fair value of options granted during the year ended December 31, 2022 was \$4.40 per option. The fair value of each option grant is estimated on the date of grant using the Black-Scholes model. The following weighted average assumptions are included in the Company’s fair value calculations of stock options granted during the year ended December 31, 2022:

	2022 April	2021 March	2021 June regular	2021 June premium	2020 stock options
Expected life (in years)	4.0	4.5	4.6	5.3	5.3
Risk-free interest rate	2.77 %	0.79 %	0.71 %	0.94 %	0.41 %
Volatility	38.0 %	35.0 %	35.0 %	34.0 %	31.0 %
Dividend yield	2.6 %	1.6 %	1.5 %	1.4 %	2.7 %

There were no stock options that were exercised under any stock option plans for the years ended December 31, 2022, 2021 and 2020. The Company has a policy of issuing new shares to satisfy stock option exercises.

As of December 31, 2022 and 2021, the stock options outstanding had a weighted average remaining contractual life of approximately 4.6 and 5.5 years, respectively.

The Company recognized stock options expense of \$1.2 million, \$844 thousand and \$446 thousand for the years ended December 31, 2022, 2021 and 2020, respectively.

Appreciation-Only LTIP Units

In March 2019, the Company granted 625,000 Appreciation-Only LTIP Units (“AO LTIP Units”) which are a class of partnership interests in the Operating Partnership that are intended to qualify as “profits interests” for federal income tax

purposes. The value of vested AO LTIP Units is realized through conversion of the AO LTIP Units into common units of limited partnership interests of the Operating Partnership (the “Common Units”). The AO LTIP Units allow the former executive to earn zero to 100% of the AO LTIP Units granted on a graduated basis of 250,000, 250,000 and 125,000 AO LTIP Units if the fair market value of the Company’s common stock exceeds the threshold levels of \$25.00, \$28.00 and \$31.00 for 30 consecutive days prior to March 13, 2023.

Upon conversion of AO LTIP Units to Common Units, a special cash distribution will be granted equal to 10% (or such other percentage specified in the applicable award agreement) of the distributions received by a holder of an equivalent number of Common Units during the period from the grant date of the AO LTIP Units through the date of conversion in respect of each such AO LTIP Unit, on a per unit basis.

As of December 31, 2022, the Company had \$0.2 million of total unrecognized compensation cost related to unvested AO LTIP Units granted under the Company’s stock compensation plans. That cost is expected to be recognized over a remaining weighted average period of 0.3 years. The Company recognized AO LTIP unit expense of \$622 thousand for each of the years ended December 31, 2022, 2021 and 2020.

Time-based Restricted Stock Awards and Restricted Stock Units

The Company has issued restricted stock units and common stock (“Restricted Stock Awards”) to officers, certain other employees and non-employee members of the Board of Directors of the General Partner, which allow the holders to each receive a certain amount of shares of the General Partner’s common stock generally over a one-year to three-year vesting period. On June 15, 2022, the Company issued Restricted Stock Awards to non-employee members of the Board of Directors of the General Partner which vest within one year, of which 49,784 unvested Restricted Stock Awards were outstanding at December 31, 2022. During the years ended December 31, 2022 and 2021, the Company granted restricted stock units to certain non-executive employees of the Company, which will vest after three years, of which 145,002 were still outstanding at December 31, 2022. Restricted Stock Awards allow holders to receive shares of the Company’s common stock upon vesting. Vesting of the Restricted Stock Awards issued is based on time and service. All currently outstanding and unvested Restricted Stock Awards provided to the officers, certain other employees, and members of the Board of Directors of the General Partner were issued under the 2013 Plan and as inducement awards.

Information regarding the Restricted Stock Awards grant activity is summarized below:

	Shares	Weighted-Average Grant – Date Fair Value
Outstanding at January 1, 2020	42,690	\$ 21.08
Granted	52,974	15.29
Vested	(42,690)	21.08
Outstanding at December 31, 2020	52,974	\$ 15.29
Granted	39,529	17.71
Vested	(52,974)	15.29
Outstanding at December 31, 2021	39,529	\$ 17.71
Granted	49,784	14.06
Vested	(39,529)	17.71
Outstanding at December 31, 2022	49,784	\$ 14.06

As of December 31, 2022, the Company had \$0.3 million of total unrecognized compensation cost related to unvested Restricted Stock Awards granted under the Company’s stock compensation plans. That cost is expected to be recognized over a weighted average period of 0.4 years.

Long-Term Incentive Plan Awards

The Company has granted long-term incentive plans awards (“LTIP Awards”) to senior management of the Company, including the General Partner’s executive officers. LTIP Awards generally are granted in the form of restricted stock units (each, an “RSU” and collectively, the “RSU LTIP Awards”) and constitute awards under the 2013 Plan. Prior to 2021,

LTIP Awards were in the form of LTIP Units. LTIP Awards are typically issued from the Company's Outperformance Plan adopted by the General Partner's Board of Directors. Each RSU entitles the holder to one share of the General Partner's common stock upon vesting. LTIP Awards are subject to forfeiture depending on the extent that awards vest. The number of market-based and performance-based LTIP Units that actually vest for each award recipient will be determined at the end of the related measurement period.

For LTIP Awards granted in 2019, approximately 25 percent to 100 percent of the grant date fair value of the LTIP Awards were in the form of time-based awards that vest after three years and the remaining portion of the grant date fair value of the 2019 LTIP Awards and all of the 2020 LTIP Awards consist of multi-year, market-based awards. Participants of performance-based awards will only earn the full awards if, over the three year performance period, the Company achieves a 36 percent absolute total stockholder return ("TSR") and if the Company's TSR is in the 75th percentile of performance as compared to the office REITs in the NAREIT index for awards granted in 2019 and as compared to the REITs in the NAREIT index for awards granted in 2020. The performance period for the 2019 performance-based awards ended in 2022 and the awards were forfeited as they did not vest.

In January 2021, the Company granted LTIP Units (the "J Series 2021 LTIP Awards") under the 2013 Plan. The J Series 2021 LTIP Awards are subject to the achievement of certain sales performance milestones with respect to commercial asset dispositions by the Company over a performance period from August 1, 2020 through December 31, 2022. These sales milestones will be based on the aggregate gross sales prices of the assets, provided that the asset will only be included in the milestone if it is sold for not less than 85 percent of its estimated net asset value, as defined in the agreement. These awards were granted to one executive who was terminated in the first quarter of 2022, and as a result of the termination, the Company has determined that these awards were fully earned based on the achievement of the maximum sales milestones and vested as of the termination date which is April 1, 2022.

In 2021, the Company has adopted an annual LTIP Award grant program in the form of RSUs. A portion of the RSUs are subject to time-based vesting conditions and will vest in three equal, annual installments over a three year period ending on the three year anniversary of the grant date. Currently, there are 507,273 awards outstanding and unvested.

Another portion of the annual LTIP Awards have market-based vesting conditions, and recipients will only earn the full amount of the market-based RSUs if, over the three-year performance period, the General Partner achieves an absolute TSR target and if the General Partner's relative TSR as compared to a group of peer REITs exceeds certain thresholds. The market-based award targets are determined annually by the compensation committee of the Board of Directors. Currently, there are 580,415 awards outstanding and unvested.

In addition, the Company has granted RSUs subject to the achievement of adjusted funds from operations targets. The 2021 and 2022 RSU LTIP Awards are designed to align the interests of senior management to relative and absolute performance of the Company over a three year performance period.

In April 2022, the General Partner granted approximately 60,000 RSUs subject to time-vesting conditions, vesting over three years, to three executive officers as "inducement awards" intended to comply with New York Stock Exchange Rule 303A.08.

Prior to vesting, recipients of LTIP Units will generally be entitled to receive per unit distributions equal to one-tenth of the regular quarterly distributions payable on a common share but will not be entitled to receive any special distributions. Distributions with respect to the other nine-tenths of regular quarterly distributions payable on a common unit will accrue but shall only become payable upon vesting of the LTIP Unit.

As of December 31, 2022, the Company had \$0.9 million of total unrecognized compensation cost related to unvested LTIP awards granted under the Company's stock compensation plans. That cost is expected to be recognized over a weighted average period of 1.5 years.

Deferred Stock Compensation Plan For Directors

The Amended and Restated Deferred Compensation Plan for Directors, which commenced January 1, 1999, allows non-employee directors of the Company to elect to defer up to 100 percent of their annual retainer fee into deferred stock units. The deferred stock units are convertible into an equal number of shares of common stock upon the directors' termination of service from the Board of Directors or a change in control of the Company, as defined in the plan. Deferred stock units are credited to each director quarterly using the closing price of the Company's common stock on the applicable dividend

record date for the respective quarter. Each participating director's account is also credited for an equivalent amount of deferred stock units based on the dividend rate for each quarter.

During the years ended December 31, 2022, 2021 and 2020, 30,899, 17,894 and 22,086 deferred stock units were earned, respectively. As of December 31, 2022 and 2021, there were 6,875 and 37,603 deferred stock units outstanding, respectively.

EARNINGS PER SHARE/UNIT

Basic EPS or EPU excludes dilution and is computed by dividing net income available to common shareholders or unitholders by the weighted average number of shares or units outstanding for the period. Diluted EPS or EPU reflects the potential dilution that could occur if securities or other contracts to issue common stock were exercised or converted into common stock. In the calculation of basic and diluted EPS and EPU, a redemption value adjustment of redeemable noncontrolling interests attributable to common shareholders or unitholders is included in the calculation to arrive at the numerator of net income (loss) available to common shareholders or unitholders.

The following information presents the Company's results for the years ended December 31, 2022, 2021 and 2020 in accordance with ASC 260, Earnings Per Share (*dollars in thousands, except per share amounts*):

Veris Residential, Inc.:

Computation of Basic EPS	Year Ended December 31,		
	2022	2021	2020
Income (loss) from continuing operations	\$ (34,137)	\$ (152,002)	\$ (121,284)
Add (deduct): Noncontrolling interests in consolidated joint ventures	3,079	4,595	2,695
Add (deduct): Noncontrolling interests in Operating Partnership	5,202	15,739	13,831
Add (deduct): Redeemable noncontrolling interests	(25,534)	(25,977)	(25,883)
Add (deduct): Redemption value adjustment of redeemable noncontrolling interests attributable to common shareholders	(5,475)	(7,290)	(11,814)
Income (loss) from continuing operations available to common shareholders	(56,865)	(164,935)	(142,455)
Income (loss) from discontinued operations available to common shareholders	(676)	38,603	79,254
Net income (loss) available to common shareholders for basic earnings per share	\$ (57,541)	\$ (126,332)	\$ (63,201)
Weighted average common shares	91,046	90,839	90,648
Basic EPS:			
Income (loss) from continuing operations available to common shareholders	\$ (0.62)	\$ (1.82)	\$ (1.57)
Income (loss) from discontinued operations available to common shareholders	(0.01)	0.43	0.87
Net income (loss) available to common shareholders	\$ (0.63)	\$ (1.39)	\$ (0.70)

Computation of Diluted EPS	Year Ended December 31,		
	2022	2021	2020
Net income (loss) from continuing operations available to common shareholders	\$ (56,865)	\$ (164,935)	\$ (142,455)
Add (deduct): Noncontrolling interests in Operating Partnership	(5,202)	(15,739)	(13,831)
Add (deduct): Redemption value adjustment of redeemable noncontrolling interests attributable to the Operating Partnership unitholders	(548)	(726)	(1,254)
Income (loss) from continuing operations for diluted earnings per share	(62,615)	(181,400)	(157,540)
Income (loss) from discontinued operations for diluted earnings per share	(748)	42,463	87,686
Net income (loss) available for diluted earnings per share	(63,363)	(138,937)	(69,854)
Weighted average common shares	100,265	99,893	100,260
Diluted EPS:			
Income (loss) from continuing operations available to common shareholders	\$ (0.62)	\$ (1.82)	\$ (1.57)
Income (loss) from discontinued operations available to common shareholders	\$ (0.01)	\$ 0.43	\$ 0.87
Net income (loss) available to common shareholders	\$ (0.63)	\$ (1.39)	\$ (0.70)

The following schedule reconciles the weighted average shares used in the basic EPS calculation to the shares used in the diluted EPS calculation (in thousands):

	Year Ended December 31,		
	2022	2021	2020
Basic EPS shares	91,046	90,839	90,648
Add: Operating Partnership – common and vested LTIP units	9,219	9,054	9,612
Diluted EPS Shares	100,265	99,893	100,260

Contingently issuable shares under Restricted Stock Awards were excluded from the denominator during all periods presented as such securities were anti-dilutive during the periods. Shares issuable under all outstanding stock options were excluded from the denominator during all periods presented as such securities were anti-dilutive during the periods. Also not included in the computations of diluted EPS were the unvested LTIP Units and unvested AO LTIP Units as such securities were anti-dilutive during all periods presented. Unvested LTIP Units outstanding as of December 31, 2022, 2021 and 2020 were 558,084, 1,246,752 and 1,722,929, respectively. Unvested restricted common stock outstanding as of December 31, 2022, 2021 and 2020 were 49,784, 39,529 and 52,974 shares, respectively. Unvested AO LTIP Units outstanding as of each of December 31, 2022, 2021 and 2020 were 625,000.

Dividends declared per common share for the years ended December 31, 2022, 2021 and 2020 were zero, zero and \$0.40 per share, respectively.

Veris Residential, L.P.:

Computation of Basic EPU	Year Ended December 31,		
	2022	2021	2020
Income (loss) from continuing operations	\$ (34,137)	\$ (152,002)	\$ (121,284)
Add (deduct): Noncontrolling interests in consolidated joint ventures	3,079	4,595	2,695
Add (deduct): Redeemable noncontrolling interests	(25,534)	(25,977)	(25,883)
Add (deduct): Redemption value adjustment of redeemable noncontrolling interests	(6,023)	(8,016)	(13,068)
Income (loss) from continuing operations available to unitholders	(62,615)	(181,400)	(157,540)
Income (loss) from discontinued operations available to unitholders	(748)	42,463	87,686
Net income (loss) available to common unitholders for basic earnings per unit	\$ (63,363)	\$ (138,937)	\$ (69,854)
Weighted average common units	100,265	99,893	100,260

Basic EPU:			
Income (loss) from continuing operations available to unitholders	\$ (0.62)	\$ (1.82)	\$ (1.57)
Income (loss) from discontinued operations available to unitholders	(0.01)	0.43	0.87
Net income (loss) available to common unitholders for basic earnings per unit	\$ (0.63)	\$ (1.39)	\$ (0.70)

Computation of Diluted EPU	Year Ended December 31,		
	2022	2021	2020
Net income (loss) from continuing operations available to common unitholders	\$ (62,615)	\$ (181,400)	\$ (157,540)
Income (loss) from discontinued operations for diluted earnings per unit	(748)	42,463	87,686
Net income (loss) available to common unitholders for diluted earnings per unit	\$ (63,363)	\$ (138,937)	\$ (69,854)
Weighted average common unit	100,265	99,893	100,260

Diluted EPU:			
Income (loss) from continuing operations available to common unitholders	\$ (0.62)	\$ (1.82)	\$ (1.57)
Income (loss) from discontinued operations available to common unitholders	(0.01)	0.43	0.87
Net income (loss) available to common unitholders	\$ (0.63)	\$ (1.39)	\$ (0.70)

The following schedule reconciles the weighted average units used in the basic EPU calculation to the units used in the diluted EPU calculation (*in thousands*):

	Year Ended December 31,		
	2022	2021	2020
Basic EPU units	100,265	99,893	100,260
Add: Stock Options	—	—	—
Diluted EPU Units	100,265	99,893	100,260

Contingently issuable shares under Restricted Stock Awards were excluded from the denominator during all periods presented as such securities were anti-dilutive during the periods. Shares issuable under all outstanding stock options were excluded from the denominator during all periods presented as such securities were anti-dilutive during the periods. Also not included in the computations of diluted EPU were the unvested LTIP Units and unvested AO LTIP Units as such securities were anti-dilutive during all periods presented. Unvested LTIP Units outstanding as of December 31, 2022, 2021 and 2020 were 558,084, 1,246,752 and 1,722,929, respectively. Unvested restricted common stock outstanding as of December 31, 2022, 2021 and 2020 were 49,784, 39,529 and 52,974 shares, respectively. Unvested AO LTIP Units outstanding as of each of December 31, 2022, 2021 and 2020 were 625,000.

Distributions declared per common unit for the years ended December 31, 2022, 2021 and 2020 were zero, zero and \$0.40 per unit, respectively.

16. NONCONTROLLING INTERESTS IN SUBSIDIARIES

Noncontrolling interests in subsidiaries in the accompanying consolidated financial statements relate to (i) common units (“Common Units”) and LTIP units in the Operating Partnership, held by parties other than the General Partner (“Limited Partners”), and (ii) interests in consolidated joint ventures for the portion of such ventures not owned by the Company.

Pursuant to ASC 810, Consolidation, on the accounting and reporting for noncontrolling interests and changes in ownership interests of a subsidiary, changes in a parent’s ownership interest (and transactions with noncontrolling interests unitholders in the subsidiary) while the parent retains its controlling interest in its subsidiary should be accounted for as equity transactions. The carrying value of the noncontrolling interests shall be adjusted to reflect the change in its ownership interest in the subsidiary, with the offset to equity attributable to the parent. Accordingly, as a result of equity transactions which caused changes in ownership percentages between Veris Residential, Inc. stockholders’ equity and noncontrolling interests in the Operating Partnership that occurred during the year ended December 31, 2022, the Company has increased noncontrolling interests in the Operating Partnership and decreased additional paid-in capital in Veris Residential, Inc. stockholders’ equity by approximately \$2.4 million as of December 31, 2022.

NONCONTROLLING INTERESTS IN OPERATING PARTNERSHIP (applicable only to General Partner)

Common Units

During the year ended December 31, 2022, the Company redeemed for cash 110,084 common units at their fair value of \$1.8 million.

Certain individuals and entities own common units in the Operating Partnership. A common unit and a share of Common Stock of the General Partner have substantially the same economic characteristics in as much as they effectively share equally in the net income or loss of the Operating Partnership. Common unitholders have the right to redeem their common units, subject to certain restrictions. The redemption is required to be satisfied in shares of Common Stock, cash, or a combination thereof, calculated as follows: one share of the General Partner’s Common Stock, or cash equal to the fair market value of a share of the General Partner’s Common Stock at the time of redemption, for each common unit. The General Partner, in its sole discretion, determines the form of redemption of common units (i.e., whether a common unitholder receives Common Stock, cash, or any combination thereof). If the General Partner elects to satisfy the redemption with shares of Common Stock as opposed to cash, it is obligated to issue shares of its Common Stock to the redeeming unitholder. Regardless of the rights described above, the common unitholders may not put their units for cash to the General Partner or the Operating Partnership under any circumstances. When a unitholder redeems a common unit, noncontrolling interests in the Operating Partnership is reduced and Veris Residential, Inc. Stockholders’ equity is increased.

LTIP Units

From time to time, the Company has granted LTIP awards to executive officers of the Company. All of the LTIP Awards granted through January 2021 are in the form of units in the Operating Partnership. See Note 15: Veris Residential, Inc. Stockholders’ Equity and Veris Residential, L.P.’s Partners’ Capital – Long-Term Incentive Plan Awards.

LTIP Units are designed to qualify as “profits interests” in the Operating Partnership for federal income tax purposes. As a general matter, the profits interests characteristics of the LTIP Units mean that initially they will not be economically equivalent in value to a common unit. If and when events specified by applicable tax regulations occur, LTIP Units can over time increase in value up to the point where they are equivalent to common units on a one-for-one basis. After LTIP Units are fully vested, and to the extent the special tax rules applicable to profits interests have allowed them to become equivalent in value to common units, LTIP Units may be converted on a one-for-one basis into common units. Common units in turn have a one-for-one relationship in value with shares of the General Partner’s common stock, and are

redeemable on a one-for-one basis for cash or, at the election of the Company, shares of the General Partner's common stock.

AO LTIP Units (Appreciation-Only LTIP Units)

On March 13, 2019, the Company granted 625,000 AO LTIP Units pursuant to the AO Long-Term Incentive Plan Award Agreement. See Note 15: Veris Residential, Inc. Stockholders' Equity and Veris Residential, L.P.'s Partners' Capital – AO LTIP Units (Appreciation-Only LTIP Units).

AO LTIP Units are a class of partnership interests in the Operating Partnership that are intended to qualify as "profit interests" for federal income tax purposes and generally only allow the recipient to realize value to the extent the fair market value of a share of Common Stock exceeds the threshold level set at the time the AO LTIP Units are granted, subject to any vesting conditions applicable to the award. The value of vested AO LTIP Units is realized through conversion of the AO LTIP Units into Common Units. The number of Common Units into which vested AO LTIP Units may be converted is determined based on the quotient of (i) the excess of the fair market value of the Common Stock on the conversion date over the threshold level designated at the time the AO LTIP Unit was granted, divided by (ii) the fair market value of the Common Stock on the conversion date. AO LTIP Units, once vested, have a finite term during which they may be converted into Common Units, not in excess of ten years from the grant date of the AO LTIP Units.

Unit Transactions

The following table sets forth the changes in noncontrolling interests in subsidiaries which relate to the common units and LTIP units in the Operating Partnership for the years ended December 31, 2022, 2021 and 2020:

	Common Units/ Vested LTIP Units	Unvested LTIP Units
Balance at January 1, 2020	9,612,064	1,826,331
Redemption of common units	(138,615)	—
Conversion of vested LTIP units to common units	38,626	—
Vested LTIP units	136,957	(175,583)
Issuance of units	—	1,287,568
Cancellation of units	(1)	(1,215,387)
Balance at December 31, 2020	9,649,031	1,722,929
Redemption of common units for shares of common stock	(175,257)	—
Redemption of common units	(730,850)	—
Conversion of vested LTIP units to common units	205,434	—
Vested LTIP units	65,176	(270,610)
Issuance of units	—	334,449
Cancellation of units	—	(540,016)
Balance at December 31, 2021	9,013,534	1,246,752
Redemption of common units for shares of common stock	(11,508)	—
Redemption of common units	(110,084)	—
Conversion of vested LTIP units to common units	228,579	—
Vested LTIP units	181,000	(409,579)
Issuance of units	—	—
Cancellation of units	—	(279,089)
Balance at December 31, 2022	9,301,521	558,084

Noncontrolling Interests Ownership in Operating Partnership

As of December 31, 2022 and 2021, the noncontrolling interests common unitholders owned 9.3 percent and 9.0 percent of the Operating Partnership, respectively.

NONCONTROLLING INTERESTS IN CONSOLIDATED JOINT VENTURES (applicable to General Partner and Operating Partnership)

The Company consolidates certain joint ventures in which it has ownership interests. Various entities and/or individuals hold noncontrolling interests in these ventures.

PARTICIPATION RIGHTS

The Company's interests in a potential future development provides for the initial distributions of net cash flow solely to the Company, and thereafter, other parties have participation rights in 50 percent of the excess net cash flow remaining after the distribution to the Company of the aggregate amount equal to the sum of: (a) the Company's capital contributions, plus (b) an IRR of 10 percent per annum.

17. SEGMENT REPORTING

The Company operates in two business segments: (i) multifamily real estate and services and (ii) commercial and other real estate. The Company provides property management, leasing, acquisition, development, construction and tenant-related

services for its commercial and other real estate and multifamily real estate portfolio. The Company's multifamily services business also provides similar services for third parties. The Company had no revenues from foreign countries recorded for the years ended December 31, 2022, 2021 and 2020. The Company had no long lived assets in foreign locations as of December 31, 2022 and 2021. The accounting policies of the segments are the same as those described in Note 2: Significant Accounting Policies, excluding depreciation and amortization.

The Company evaluates performance based upon net operating income from the combined properties and operations in each of its real estate segments (commercial and other real estate, and multifamily real estate and services). All properties classified as discontinued operations have been excluded.

Selected results of operations for the years ended December 31, 2022, 2021 and 2020, and selected asset information as of December 31, 2022 and 2021 regarding the Company's operating segments are as follows. Amounts for prior periods have been restated to conform to the current period segment reporting presentation (*dollars in thousands*):

	Commercial & Other Real Estate	Multifamily Real Estate & Services (d)	Corporate & Other (e)	Total Company
Total revenues:				
2022	\$ 131,681	\$ 224,732	\$ (1,395)	\$ 355,018
2021	153,605	171,030	(1,245)	323,390
2020	148,959	156,841	1,676	307,476
Total operating and interest expenses (a):				
2022	\$ 55,318	\$ 114,447	\$ 128,515	\$ 298,280
2021	63,044	108,196	108,850	280,090
2020	71,615	95,631	127,184	294,430
Equity in earnings (loss) of unconsolidated joint ventures:				
2022	\$ —	\$ 1,200	\$ —	\$ 1,200
2021	(111)	(4,140)	—	(4,251)
2020	(2,254)	(1,578)	—	(3,832)
Net operating income (loss) (b):				
2022	\$ 76,363	\$ 111,485	\$ (129,910)	\$ 57,938
2021	90,450	58,694	(110,095)	39,049
2020	75,090	59,632	(125,508)	9,214
Total assets:				
2022	\$ 597,459	\$ 3,302,188	\$ 21,121	\$ 3,920,768
2021	1,216,717	3,294,226	16,375	4,527,318
Total long-lived assets (c):				
2022	\$ 547,923	\$ 3,101,286	\$ (1,330)	\$ 3,647,879
2021	1,087,198	3,098,492	(1,309)	4,184,381
Total investments in unconsolidated joint ventures:				
2022	\$ —	\$ 126,158	\$ —	\$ 126,158
2021	—	137,772	—	137,772

- (a) Total operating and interest expenses represent the sum of: real estate taxes; utilities; operating services; real estate services expenses; general and administrative, acquisition-related costs and interest expense (net of interest income). All interest expense, net of interest and other investment income, (including for property-level mortgages) is excluded from segment amounts and classified in Corporate & Other for all periods.
- (b) Net operating income represents total revenues less total operating and interest expenses (as defined and classified in Note "a"), plus equity in earnings (loss) of unconsolidated joint ventures, for the period.
- (c) Long-lived assets are comprised of net investment in rental property and unbilled rents receivable.
- (d) Segment assets and operations were owned through a consolidated and variable interest entity commencing in February 2018, and which also include the Company's consolidated hotel operations.
- (e) Corporate & Other represents all corporate-level items (including interest and other investment income, interest expense, non-property general and administrative expense), as well as intercompany eliminations necessary to reconcile to consolidated Company totals.

Veris Residential, Inc.

The following schedule reconciles net operating income to net income (loss) available to common shareholders(*dollars in thousands*):

	Year Ended December 31,		
	2022	2021	2020
Net operating income	\$ 57,938	\$ 39,049	\$ 9,214
Add (deduct):			
Depreciation and amortization (a)	(111,518)	(110,038)	(120,455)
Land and other impairments, net	(9,368)	(23,719)	(16,817)
Property impairments	(94,811)	(13,467)	(36,582)
Gain on change of control of interests	—	—	—
Realized gains (losses) and unrealized losses on disposition of rental property, net	66,115	3,022	2,657
Gain on disposition of developable land	57,262	2,115	5,787
Gain on sale from unconsolidated joint ventures	7,677	(1,886)	35,184
Gain (loss) from extinguishment of debt, net	(7,432)	(47,078)	(272)
Income (loss) from continuing operations	(34,137)	(152,002)	(121,284)
Discontinued operations			
Income from discontinued operations	3,692	16,911	73,660
Realized gains (losses) and unrealized gains (losses) on disposition of rental property and impairments, net	(4,440)	25,552	14,026
Total discontinued operations, net	(748)	42,463	87,686
Net income (loss)	(34,885)	(109,539)	(33,598)
Noncontrolling interests in consolidated joint ventures	3,079	4,595	2,695
Noncontrolling interests in Operating Partnership	5,202	15,739	13,831
Noncontrolling interest in discontinued operations	72	(3,860)	(8,432)
Redeemable noncontrolling interests	(25,534)	(25,977)	(25,883)
Net income (loss) available to common shareholders	\$ (52,066)	\$ (119,042)	\$ (51,387)

- (a) Depreciation and amortization included in each segment for the years ending December 31, 2022, 2021 and 2020 is \$9,958, \$44,553 and \$52,631 for Commercial & Other Real Estate, \$80,610, \$64,605 and \$66,943 for Multifamily Real Estate & Services, and \$950, \$881 and \$881 for Corporate & Other, respectively.

Veris Residential, L.P.

The following schedule reconciles net operating income to net income (loss) available to common unitholders (dollars in thousands):

	Year Ended December 31,		
	2022	2021	2020
Net operating income	\$ 57,938	\$ 39,049	\$ 9,214
Add (deduct):			
Depreciation and amortization (a)	(111,518)	(110,038)	(120,455)
Land and other impairments, net	(9,368)	(23,719)	(16,817)
Property impairments	(94,811)	(13,467)	(36,582)
Gain on change of control of interests	—	—	—
Realized gains (losses) and unrealized losses on disposition of rental property, net	66,115	3,022	2,657
Gain on disposition of developable land	57,262	2,115	5,787
Gain on sale from unconsolidated joint ventures	7,677	(1,886)	35,184
Gain (loss) from extinguishment of debt, net	(7,432)	(47,078)	(272)
Income (loss) from continuing operations	(34,137)	(152,002)	(121,284)
Discontinued operations			
Income from discontinued operations	3,692	16,911	73,660
Realized gains (losses) and unrealized gains (losses) on disposition of rental property and impairments, net	(4,440)	25,552	14,026
Total discontinued operations, net	(748)	42,463	87,686
Net income (loss)	(34,885)	(109,539)	(33,598)
Noncontrolling interests in consolidated joint ventures	3,079	4,595	2,695
Redeemable noncontrolling interests	(25,534)	(25,977)	(25,883)
Net income (loss) available to common unitholders	\$ (57,340)	\$ (130,921)	\$ (56,786)

(a) Depreciation and amortization included in each segment for the years ending December 31, 2022, 2021 and 2020 is \$9,958, \$44,552 and \$52,631 for Commercial & Other Real Estate, \$80,610, \$64,605 and \$66,943 for Multifamily Real Estate & Services, and \$950, \$881 and \$881 for Corporate & Other, respectively.

18. RELATED PARTY TRANSACTIONS

William L. Mack and David S. Mack, former directors of the General Partner and members of a group that beneficially owns more than 5% of the Company's common stock under Regulation 13D of the Securities Exchange Act of 1934 are the executive officers, directors and stockholders of a corporation that leased 5,930 square feet at one of the Company's office properties, which was scheduled to expire in January 2025 (the Company disposed of this property in March 2020). The Company recognized \$48,000 under this lease for the year ended December 31, 2020 and had no accounts receivable from the corporation as of December 31, 2022 and 2021.

In September 2020, the General Partner's Board of Directors approved a discretionary reimbursement of approximately \$6.1 million in fees and expenses incurred by Bow Street LLC in connection with its proxy solicitations in 2019 and 2020 that resulted in the election of Bow Street's nominees as directors of the General Partner at the 2020 and 2021 annual meetings of stockholders of the General Partner. The Board of Directors determined that the reimbursement was appropriate in light of the benefit to the General Partner and its stockholders of the refreshment of the Board of Directors that resulted from the proxy contests. The Company reimbursed this amount to Bow Street in three substantially equal payments in November 2020, January 2021 and April 2021, which the Company has recorded the \$6.1 million as general and administrative expense for the year ended December 31, 2020. Bow Street is an affiliate of A. Akiva Katz, a director of the General Partner, who is a co-founder and managing partner of Bow Street.

VERIS RESIDENTIAL, INC., VERIS RESIDENTIAL, L.P. AND SUBSIDIARIES
REAL ESTATE INVESTMENTS AND ACCUMULATED DEPRECIATION
December 31, 2022
(dollars in thousands)

SCHEDULE III

Property Location	Property Type	Year Built	Acquired	Related Encumbrances	Initial Costs		Costs Capitalized Subsequent to Acquisition (c)	Gross Amount at Which Carried at Close of Period (a)		Total (d)	Accumulated Depreciation (b)
					Land	Building and Improvements		Land	Building and Improvements		
NEW JERSEY											
Bergen County											
Park Ridge											
The James	Multifamily	2021	—	—	12,047	114,208	18	12,047	114,226	126,273	1,298
Essex County											
Millburn (Short Hills)											
The Upton	Multifamily	2021	—	74,467	2,850	—	91,993	2,850	91,993	94,843	5,531
Hudson County											
Jersey City											
Harborside Plaza 2	Office	1990	1996	—	17,655	101,546	85,609	8,363	196,447	204,810	95,016
Harborside Plaza 3	Office	1990	1996	—	17,655	101,878	85,277	8,363	196,447	204,810	95,016
Harborside Plaza 5	Office	2002	2002	—	6,218	170,682	63,534	5,705	234,729	240,434	125,140
Harborside Plaza 6	Office	2000	2000	—	1,244	56,144	9,338	991	65,735	66,726	26,182
Liberty Towers	Multifamily	2003	2019	264,293	66,670	328,347	7,482	66,670	335,829	402,499	28,980
BLVD 475 N/S	Multifamily	2011	2017	164,929	58,761	240,871	7,645	58,761	248,516	307,277	41,041
Soho Lofts	Multifamily	2017	2019	159,230	27,601	224,039	5,438	27,601	229,477	257,078	25,778
BLVD 425	Multifamily	2003	2018	130,546	48,820	160,740	5,234	48,820	165,974	214,794	21,852
BLVD 401	Multifamily	2016	2019	116,545	36,595	152,440	307	36,595	152,747	189,342	16,272
Haus25	Multifamily	2022	—	295,736	53,421	420,959	—	53,421	420,959	474,380	8,482
Weehawken											
100 Avenue at Port Imperial	Other	2016	2016	—	350	—	30,644	1,958	29,036	30,994	6,183
500 Avenue at Port Imperial	Other	2013	2013	31,974	13,099	56,669	(19,321)	13,099	37,348	50,447	8,895
Riverhouse 9	Multifamily	2021	—	108,998	2,686	—	154,507	2,686	154,507	157,193	6,623
Riverhouse 11	Multifamily	2018	2018	99,875	22,047	—	112,390	22,047	112,390	134,437	15,093
Residence Inn/Envue Autograph Collection	Other	2019	2015	83,964	23,660	—	86,341	15,560	94,441	110,001	16,759
West New York											
Port Imperial North Retail	Other	2008	2020	—	4,305	8,216	1,123	4,305	9,339	13,644	928
Monmouth County											

Holmdel											
23 Main Street	Office	1977	2005	—	4,336	19,544	1,965	4,336	21,509	25,845	12,166
Morris County											
Morris Plains											
Signature Place	Multifamily	2018	2018	42,848	930	—	56,455	930	56,455	57,385	7,808
NEW YORK											
Westchester County											
Eastchester											
Quarry Place at Tuckahoe	Multifamily	2016	2016	40,697	5,585	3,400	48,995	5,585	52,395	57,980	9,426
MASSACHUSETTS											
Middlesex County											
Malden											
The Emery at Overlook Ridge	Multifamily	2020	2014	71,490	4,115	86,093	10,090	9,103	91,195	100,298	8,724
Suffolk County											
East Boston											
Portside at Pier One	Multifamily	2015	2016	58,959	—	73,713	914	—	74,627	74,627	16,546
Portside 5/6	Multifamily	2018	2018	96,721	—	37,114	77,301	—	114,415	114,415	15,988
Worcester County											
Worcester											
145 Front Street	Multifamily	2018	2015	62,705	4,380	—	92,237	4,380	92,237	96,617	13,828
Projects Under Development											
and Developable Land				—	171,107	191,628	—	171,107	191,628	362,735	31,280
Furniture, Fixtures and Equipment											
				—	—	—	99,095	—	99,095	99,095	
TOTALS				1,903,977	606,137	2,548,231	1,114,611	585,283	3,683,696	4,268,979 (e)	660,835

- (a) The aggregate cost for federal income tax purposes at December 31, 2022 was approximately \$2 billion.
- (b) Depreciation of buildings and improvements are calculated over lives ranging from the life of the lease to 40 years.
- (c) These costs are net of impairments and valuation allowances recorded, if any.
- (d) Includes properties classified as held for sale at December 31, 2022. The gross amount includes \$3.1 million of land and \$129.8 million of building improvements related to these held for sale assets at period end.
- (e) Accumulated depreciation includes \$28.9 million from assets classified as held for sale as of December 31, 2022.

VERIS RESIDENTIAL, INC./VERIS RESIDENTIAL, L.P. AND SUBSIDIARIES
NOTE TO SCHEDULE III

Changes in rental properties and accumulated depreciation for the periods ended December 31, 2022, 2021 and 2020 are as follows: *(dollars in thousands)*

	2022	2021	2020
<u>Rental Properties</u>			
Balance at beginning of year	\$ 4,076,866	\$ 4,638,643	\$ 4,256,681
Additions	845,901	1,002,342	1,776,276
Real estate held for sale	(222,857)	(778,184)	(944,082)
Properties sold	(524,550)	(744,810)	(443,755)
Impairments	(129,237)	(27,547)	—
Retirements/disposals	—	(13,578)	(6,477)
Balance at end of year	<u>\$ 4,046,123</u>	<u>\$ 4,076,866</u>	<u>\$ 4,638,643</u>

<u>Accumulated Depreciation</u>			
Balance at beginning of year	\$ 583,416	\$ 656,331	\$ 558,617
Depreciation expense	102,476	102,062	104,421
Real estate held for sale	(28,924)	(159,541)	2,238
Properties sold	—	—	—
Impairments	(25,058)	(1,858)	(2,469)
Retirements/disposals	—	(13,578)	(6,476)
Balance at end of year	<u>\$ 631,910</u>	<u>\$ 583,416</u>	<u>\$ 656,331</u>

**VERIS RESIDENTIAL, INC.
VERIS RESIDENTIAL, L.P.**

EXHIBIT INDEX

Exhibit Number	Exhibit Title
3.1	Articles of Restatement of Veris Residential, Inc. dated September 18, 2009 (filed as Exhibit 3.2 to the Company's Form 8-K dated September 17, 2009 and incorporated herein by reference).
3.2	Articles of Amendment to the Articles of Restatement of Veris Residential, Inc. as filed with the State Department of Assessments and Taxation of Maryland on May 14, 2014 (filed as Exhibit 3.1 to the Company's Form 8-K dated May 12, 2014 and incorporated herein by reference).
3.3	Articles Supplementary of Veris Residential, Inc. dated June 12, 2019 (filed as Exhibit 3.1 to the Company's Current Report on Form 8-K dated June 17, 2019 and incorporated herein by reference).
3.4	Articles of Amendment to the Articles of Restatement of Veris Residential, Inc. as filed with the State Department of Assessments and Taxation of Maryland on December 7, 2021 (filed as Exhibit 3.1 to the Company's Form 8-K dated December 7, 2021 and incorporated herein by reference).
3.5	Third Amended and Restated Bylaws of Veris Residential, Inc. dated December 10, 2021 (filed as Exhibit 3.2 to the Company's Form 8-K dated December 7, 2021 and incorporated herein by reference).
3.6	Second Amended and Restated Agreement of Limited Partnership of Veris Residential, L.P. dated December 11, 1997 (filed as Exhibit 10.110 to the Company's Form 8-K dated December 11, 1997 and incorporated herein by reference).
3.7	Amendment No. 1 to the Second Amended and Restated Agreement of Limited Partnership of Veris Residential, L.P. dated August 21, 1998 (filed as Exhibit 3.1 to the Company's and the Operating Partnership's Registration Statement on Form S-3, Registration No. 333-57103, and incorporated herein by reference).
3.8	Second Amendment to the Second Amended and Restated Agreement of Limited Partnership of Veris Residential, L.P. dated July 6, 1999 (filed as Exhibit 10.1 to the Company's Form 8-K dated July 6, 1999 and incorporated herein by reference).
3.9	Third Amendment to the Second Amended and Restated Agreement of Limited Partnership of Veris Residential, L.P. dated September 30, 2003 (filed as Exhibit 3.7 to the Company's Form 10-Q dated September 30, 2003 and incorporated herein by reference).
3.10	Fourth Amendment dated as of March 8, 2016 to Second Amended and Restated Agreement of Limited Partnership of Veris Residential, L.P. dated as of December 11, 1997 (Filed as Exhibit 3.1 to the Company's Current Report on Form 8-K dated March 8, 2016 and incorporated herein by reference).
3.11	Fifth Amendment dated as of April 4, 2017 to Second Amended and Restated Agreement of Limited Partnership of Veris Residential, L.P. dated as of December 11, 1997 (filed as Exhibit 3.1 to the Company's Current Report on Form 8-K dated April 4, 2017 and incorporated herein by reference).
3.12	Sixth Amendment dated as of April 20, 2018 to Second Amended and Restated Agreement of Limited Partnership of Veris Residential, L.P., dated as of December 11, 1997 (filed as Exhibit 3.1 to the Company's Current Report on Form 8-K dated April 20, 2018 and incorporated herein by reference).
3.13	Seventh Amendment dated as of March 13, 2019 to Second Amended and Restated Agreement of Limited Partnership of Veris Residential, L.P., dated as of December 11, 1997 (filed as Exhibit 3.1 to the Company's Current Report on Form 8-K dated March 19, 2019 and incorporated herein by reference).

3.14	Eighth Amendment dated as of March 28, 2019 to Second Amended and Restated Agreement of Limited Partnership of Veris Residential, L.P., dated as of December 11, 1997 (filed as Exhibit 3.1 to the Company's Current Report on Form 8-K dated March 28, 2019 and incorporated herein by reference).
3.15	Ninth Amendment, dated as of March 24, 2020, to Second Amended and Restated Agreement of Limited Partnership of Veris Residential, L.P., dated as of December 11, 1997 (filed as Exhibit 3.1 to the Company's Current Report on Form 8-K dated March 26, 2020 and incorporated herein by reference).
3.16	Tenth Amendment, dated as of January 4, 2021, to Second Amended and Restated Agreement of Limited Partnership of Veris Residential, L.P., dated as of December 11, 1997 (filed as Exhibit 3.1 to the Company's Current Report on Form 8-K dated January 4, 2021 and incorporated herein by reference).
3.17	Eleventh Amendment, dated as of December 10, 2021, to Second Amended and Restated Agreement of Limited Partnership of Veris Residential, L.P., dated as of December 11, 1997 (filed as Exhibit 3.3 to the Company's Current Report on Form 8-K dated December 7, 2021 and incorporated herein by reference).
3.18	Certificate of Designation of 3.5% Series A Preferred Limited Partnership Units of Veris Residential, L.P. dated February 3, 2017 (filed as Exhibit 3.1 to the Company's Current Report on Form 8-K dated February 3, 2017 and incorporated herein by reference).
3.19	Certificate of Designation of 3.5% Series A-1 Preferred Limited Partnership Units of Veris Residential, L.P. dated February 28, 2017 (filed as Exhibit 3.13 to the Company's Annual Report on Form 10-K for the year ended December 31, 2016 and incorporated herein by reference).
4.1	Indenture dated as of March 16, 1999, by and among Veris Residential, L.P., as issuer, Veris Residential, Inc., as guarantor, and Wilmington Trust Company, as trustee (filed as Exhibit 4.1 to the Operating Partnership's Form 8-K dated March 16, 1999 and incorporated herein by reference).
4.2	Description of Securities Registered Pursuant to Section 12 of the Securities Exchange Act of 1934 (filed as Exhibit 4.19 to the Company's Annual Report on Form 10-K for the year ended December 31, 2019 and incorporated herein by reference).
10.1#	Amended and Restated Veris Residential, Inc. Deferred Compensation Plan for Directors (filed as Exhibit 10.3 to the Company's Form 8-K dated December 9, 2008 and incorporated herein by reference).
10.2#	Veris Residential, Inc. Amended and Restated 2013 Incentive Stock Plan (filed as Exhibit 10.1 to the Company's Registration Statement on Form S-8, File No. 333-256929, and incorporated herein by reference).
10.3	Promissory Note of M-C Plaza V L.L.C., Cal-Harbor V Urban Renewal Associates, L.P., Cal-Harbor V Leasing Associates L.L.C., as Borrowers, in favor of The Northwestern Mutual Life Insurance Company, as Lender, in the principal amount of \$120,000,000, dated October 28, 2008. (filed as Exhibit 10.132 to the Company's Form 10-Q dated September 30, 2008 and incorporated herein by reference).
10.4	Promissory Note of M-C Plaza V L.L.C., Cal-Harbor V Urban Renewal Associates, L.P., Cal-Harbor V Leasing Associates L.L.C., as Borrowers, in favor of New York Life Insurance Company, as Lender, in the principal amount of \$120,000,000, dated October 28, 2008 (filed as Exhibit 10.133 to the Company's Form 10-Q dated September 30, 2008 and incorporated herein by reference).
10.5	Guarantee of Recourse Obligations of Veris Residential, L.P. in favor of The Northwestern Mutual Life Insurance Company and New York Life Insurance Company dated October 28, 2008 (filed as Exhibit 10.134 to the Company's Form 10-Q dated September 30, 2008 and incorporated herein by reference).
10.6	Form of Amended and Restated Limited Liability Company Agreement (filed as Exhibit 10.2 to the Company's Form 8-K dated December 5, 2011 and incorporated herein by reference).

10.7	Preferred Equity Investment Agreement among Veris Residential, Inc., Veris Residential, L.P., Mack-Cali Property Trust, Mack-Cali Texas Property, L.P., Veris Residential Trust, Roseland Residential Holding L.L.C., Veris Residential Partners, L.P., RPIIA-RLA, L.L.C. and RPIIA-RLB, L.L.C. dated as of February 27, 2017 (filed as Exhibit 10.125 to the Company's Annual Report on Form 10-K for the year ended December 31, 2016 and incorporated herein by reference).
10.8	Indemnity Agreement dated March 10, 2017 (filed as Exhibit 10.132 to the Company's Quarterly Report on Form 10-Q for the quarter ended March 31, 2017 and incorporated herein by reference).
10.9#	Class AO Long-Term Incentive Plan Award Agreement dated March 13, 2019 by and between Michael J. DeMarco and Veris Residential, Inc. (filed as Exhibit 10.2 to the Company's Current Report on Form 8-K dated March 19, 2019 and incorporated herein by reference).
10.10	Preferred Equity Investment Agreement, dated as of June 26, 2019, by and among Veris Residential Partners, L.P., Veris Residential, Inc., Veris Residential, L.P., Mack-Cali Property Trust, Mack-Cali Texas Property, L.P., Veris Residential Trust, RPIIA-RLA Aggregator, L.L.C., and RPIIA-RLB, L.L.C. (filed as Exhibit 10.1 to the Company's Current Report on Form 8-K dated July 2, 2019 and incorporated herein by reference).
10.11	Third Amended and Restated Limited Partnership Agreement of Veris Residential Partners, L.P., dated as of June 28, 2019, by and among Veris Residential, Inc., Veris Residential, L.P., Veris Residential Trust, RPIIA-RLA Aggregator, L.L.C., and RPIIA-RLB, L.L.C. (filed as Exhibit 10.2 to the Company's Current Report on Form 8-K dated July 2, 2019 and incorporated herein by reference).
10.12	Amended and Restated Shareholders Agreement, dated as of June 28, 2019, by and between Veris Residential Trust, RPIIA-RLA Aggregator, L.L.C., and RPIIA-RLB, L.L.C. (filed as Exhibit 10.3 to the Company's Current Report on Form 8-K dated July 2, 2019 and incorporated herein by reference).
10.13	Amended and Restated Discretionary Demand Promissory Note, dated as of June 28, 2019, by and between Veris Residential Partners, L.P. and Veris Residential, L.P. (filed as Exhibit 10.4 to the Company's Current Report on Form 8-K dated July 2, 2019 and incorporated herein by reference).
10.14	Amended and Restated Shared Services Agreement, dated as of June 28, 2019, by and between Veris Residential, L.P. and Veris Residential Partners, L.P. (filed as Exhibit 10.5 to the Company's Current Report on Form 8-K dated July 2, 2019 and incorporated herein by reference).
10.15	Amended and Restated Recourse Agreement, dated as of June 28, 2019, by and among Veris Residential Trust, Veris Residential, Inc., and Veris Residential, L.P., in favor of RPIIA-Aggregator, L.L.C. and RPIIA-RLB, L.L.C. (filed as Exhibit 10.6 to the Company's Current Report on Form 8-K dated July 2, 2019 and incorporated herein by reference).
10.16	Amended and Restated Registration Rights Agreement, dated as of June 28, 2019, by and among Veris Residential, Inc., Veris Residential, L.P., Mack-Cali Property Trust, Veris Residential Partners, L.P., Veris Residential Trust, RPIIA-Aggregator, L.L.C. and RPIIA-RLB, L.L.C. (filed as Exhibit 10.7 to the Company's Current Report on Form 8-K dated July 2, 2019 and incorporated herein by reference).
10.17	Form of Indemnity Agreement, by and among Rockpoint Growth and Income Real estate Fund II, L.P., Veris Residential, Inc., Veris Residential, L.P., Mack-Cali Property Trust, Veris Residential Trust, and the Purchaser named therein. (filed as Exhibit 10.8 to the Company's Current Report on Form 8-K dated July 2, 2019 and incorporated herein by reference).
10.18#	Employment Agreement, dated March 2, 2021, by and among Mahbod Nia, Mack-Cali UK Ltd., and Veris Residential, Inc. (filed as Exhibit 10.1 to the Company's Current Report on Form 8-K dated March 2, 2021 and incorporated herein by reference).
10.19#	Stock Option Agreement between Veris Residential, Inc. and Mahbod Nia dated March 10, 2021 (filed as Exhibit 10.50 to the Company's Quarterly Report on Form 10-Q dated March 31, 2021 and incorporated herein by reference).

10.20#	Amended and Restated Employment Agreement dated as of June 9, 2021, by and among Anna Malhari, Mack-Cali UK Ltd. And Veris Residential, Inc. (filed as Exhibit 10.1 to the Company's Current Report on Form 8-K dated June 14, 2021 and incorporated herein by reference).
10.21#	Executive Employment Agreement dated January 11, 2022 by and between Amanda Lombard and Veris Residential, Inc. (filed as Exhibit 10.1 to the Company's Current Report on Form 8-K dated January 11, 2022 and incorporated herein by reference).
10.22#	Executive Employment Agreement dated March 25, 2022 by and between Jeffrey Turkanis and Veris Residential, Inc. (filed as Exhibit 10.6 to the Company's Quarterly Report on Form 10-Q for the quarter ended March 31, 2022 and incorporated herein by reference).
10.23#	Executive Employment Agreement dated March 25, 2022 by and between Taryn Fielder and Veris Residential, Inc. (filed as Exhibit 10.7 to the Company's Quarterly Report on Form 10-Q for the quarter ended March 31, 2022 and incorporated herein by reference).
10.24#	Veris Residential, Inc. Clawback Policy (filed as Exhibit 10.1 to the Company's Current Report on Form 8-K dated April 16, 2021 and incorporated herein by reference).
10.25#	Form of 2021 Restricted Stock Unit Agreement (TRSUs, PRSUs and OPRSUs) (filed as Exhibit 10.52 to the Company's Quarterly Report on Form 10-Q dated March 31, 2021 and incorporated herein by reference).
10.26	Revolving Credit and Term Loan Agreement dated as of May 6, 2021 among Veris Residential, L.P., as borrower, JPMorgan Chase Bank, N.A., as sole bookrunner and joint lead arranger, administrative agent and a lender: Capital One, National Association, as joint leader arranger, syndication agent and a lender, and Bank of America, N.A., Goldman Sachs Bank USA, The Bank of New York Mellon, Associated Bank, National Association, and People's United Bank, N.A., as lenders (filed as Exhibit 10.1 to the Company's Current Report on Form 8-K dated May 12, 2021 and incorporated herein by reference).
10.27	Parent Guaranty of Veris Residential, Inc. dated as of May 6, 2021 (filed as Exhibit 10.2 to the Company's Current Report on Form 8-K dated May 12, 2021 and incorporated herein by reference).
10.28	Subsidiary Guaranty of the subsidiary guarantors a party thereto dated as of May 6, 2021 (filed as Exhibit 10.3 to the Company's Current Report on Form 8-K dated May 12, 2021 and incorporated herein by reference).
10.29	Pledge and Security Agreement dated as of May 6, 2021 among Veris Residential, L.P. and JPMorgan Chase Bank, N.A. (filed as Exhibit 10.4 to the Company's Current Report on Form 8-K dated May 12, 2021 and incorporated herein by reference).
10.30	Pledge and Security Agreement dated as of May 6, 2021 among Veris Residential Trust and JPMorgan Chase Bank, N.A. (filed as Exhibit 10.5 to the Company's Current Report on Form 8-K dated May 12, 2021 and incorporated herein by reference).
21.1*	Subsidiaries of the General Partner.
21.2*	Subsidiaries of the Operating Partnership.
23.1*	Consent of PricewaterhouseCoopers LLP, independent registered public accounting firm, with respect to the General Partner.
23.2*	Consent of PricewaterhouseCoopers LLP, independent registered public accounting firm, with respect to the Operating Partnership.
31.1*	Certification of the General Partner's Chief Executive Officer, Mahbod Nia, pursuant to Section 302 of the Sarbanes-Oxley Act of 2002, with respect to the General Partner.

31.2*	Certification of the General Partner's Chief Financial Officer, Amanda Lombard, pursuant to Section 302 of the Sarbanes-Oxley Act of 2002, with respect to the General Partner.
31.3*	Certification of the General Partner's Chief Executive Officer, Mahbod Nia, pursuant to Section 302 of the Sarbanes-Oxley Act of 2002, with respect to the Operating Partnership.
31.4*	Certification of the General Partner's Chief Financial Officer, Amanda Lombard, pursuant to Section 302 of the Sarbanes-Oxley Act of 2002, with respect to the Operating Partnership.
32.1*	Certification of the General Partner's Chief Executive Officer, Mahbod Nia and the General Partner's Chief Financial Officer, Amanda Lombard, pursuant to Section 906 of the Sarbanes-Oxley Act of 2002, with respect to the General Partner.
32.2*	Certification of the General Partner's Chief Executive Officer, Mahbod Nia and the General Partner's Chief Financial Officer, Amanda Lombard, pursuant to Section 906 of the Sarbanes-Oxley Act of 2002, with respect to the Operating Partnership.
101.1*	The following financial statements from Veris Residential, Inc. and Veris Residential, L.P. from their combined Report on Form 10-K for the year ended December 31, 2022 formatted in Inline XBRL: (i) Consolidated Balance Sheets, (ii) Consolidated Statements of Operations, (iii) Consolidated Statements of Comprehensive Income (Loss), (iv) Consolidated Statements of Changes in Equity, (v) Consolidated Statements of Cash Flows and (vi) Notes to Consolidated Financial Statements.
104.1*	The cover page from this Annual Report on Form 10-K formatted in Inline XBRL.

* filed herewith

management contract or compensatory plan or arrangement

**VERIS RESIDENTIAL, INC.
VERIS RESIDENTIAL, L.P.**

Signatures

Pursuant to the requirements of the Securities Exchange Act of 1934, each Registrant has duly caused this report to be signed on its behalf by the undersigned thereunto duly authorized.

Veris Residential, Inc.

(Registrant)

Date: February 22, 2023

By: /s/ Mahbod Nia

Mahbod Nia

Chief Executive Officer

(principal executive officer)

Date: February 22, 2023

By: /s/ Amanda Lombard

Amanda Lombard

Chief Financial Officer

(principal financial officer and principal accounting officer)

Veris Residential, L.P.

(Registrant)

By: Veris Residential, Inc.
its General Partner

Date: February 22, 2023

By: /s/ Mahbod Nia

Mahbod Nia

Chief Executive Officer

(principal executive officer)

Date: February 22, 2023

By: /s/ Amanda Lombard

Amanda Lombard

Chief Financial Officer

(principal financial officer and principal accounting officer)

Pursuant to the requirements of the Securities Exchange Act of 1934, this report has been signed below by the following persons on behalf of the Registrant and in the capacities and on the dates indicated:

Name	Title	Date
<u>/s/ Tammy K. Jones</u> Tammy K. Jones	Chair of the Board	February 22, 2023
<u>/s/ Mahbod Nia</u> Mahbod Nia	Chief Executive Officer and Director (principal executive officer)	February 22, 2023
<u>/s/ Amanda Lombard</u> Amanda Lombard	Chief Financial Officer (principal financial officer and principal accounting officer)	February 22, 2023
<u>/s/ Alan R. Batkin</u> Alan R. Batkin	Director	February 22, 2023
<u>/s/ Frederic Cumenal</u> Frederic Cumenal	Director	February 22, 2023
<u>/s/ A. Akiva Katz</u> A. Akiva Katz	Director	February 22, 2023
<u>/s/ Nori Gerardo Lietz</u> Nori Gerardo Lietz	Director	February 22, 2023
<u>/s/ Victor MacFarlane</u> Victor MacFarlane	Director	February 22, 2023
<u>/s/ Howard S. Stern</u> Howard S Stern	Director	February 22, 2023

EXHIBIT 21.1

VERIS RESIDENTIAL, INC.

Subsidiary	State of Incorporation or Organization
1 WATER STREET L.L.C.	NY
3 CAMPUS REALTY LLC	DE
6 BECKER URBAN RENEWAL, L.L.C.	NJ
14/16 SKYLINE REALTY L.L.C.	NY
25 CC BONDS, L.L.C.	NJ
55 CORPORATE PARTNERS L.L.C.	DE
55 CORPORATE REALTY L.L.C.	DE
65 LIVINGSTON HOLDING L.L.C.	NJ
65 LIVINGSTON TENANT L.L.C.	NJ
85 LIVINGSTON URBAN RENEWAL, L.L.C.	NJ
101 HUDSON HOLDING L.L.C.	DE
101 HUDSON REALTY L.L.C.	DE
107 MORGAN TIC I, L.L.C.	NJ
107 MORGAN TIC II, L.L.C.	NJ
150 MAIN STREET, L.L.C.	DE
335 WASHINGTON REALTY, L.L.C.	NJ
C.W. ASSOCIATES L.L.C.	NJ
CAL-HARBOR II & III URBAN RENEWAL ASSOCIATES L.P.	NJ
CAL-HARBOR IV URBAN RENEWAL ASSOCIATES L.P.	NJ
CAL-HARBOR V LEASING ASSOCIATES L.L.C.	NJ
CAL-HARBOR V URBAN RENEWAL ASSOCIATES L.P.	NJ
CAL-HARBOR VI URBAN RENEWAL ASSOCIATES L.P.	NJ
CAL-HARBOR VII LEASING ASSOCIATES L.L.C.	NJ
CAL-HARBOR VII URBAN RENEWAL ASSOCIATES L.P.	NJ
CAL-HARBOR SO. PIER URBAN RENEWAL ASSOCIATES L.P.	NJ
CALI HARBORSIDE (FEE) ASSOCIATES L.P.	NJ
COLUMBIA ROAD OWNERS LLC	DE
COLUMBIA ROAD PARTNERS LLC	DE
DISTRICT KITCHEN HOSPITALITY L.L.C.	NJ
EPSTEINS B 40 PARK ROSEWOOD UNIT L.L.C.	NJ
EPSTEINS B METROPOLITAN ROSEWOOD UNIT, L.L.C.	NJ
EPSTEINS B RENTALS, L.L.C.	NJ
EPSTEINS C LOFTS, LLC	NJ
GARDEN STATE CAFÉ LICENSING L.L.C.	NJ
GARDEN STATE VEHICLE LEASING L.L.C.	NJ
GRAND JERSEY WATERFRONT URBAN RENEWAL L.L.C.	NJ
HANOVER 3201 REALTY L.L.C.	NJ
HANOVER HOSPITALITY CORP.	NJ
HARBORSIDE HOSPITALITY CORP.	NJ
HARBORSIDE MANAGEMENT COMPANY L.L.C.	NJ
HARBORSIDE UNIT A URBAN RENEWAL, L.L.C.	NJ
HILLSBOROUGH 206 HOLDINGS L.L.C.	NJ
JAMES URBAN RENEWAL, L.L.C.	NJ
JAMES URBAN RENEWAL 2, L.L.C.	NJ
JAMES URBAN RENEWAL 3, L.L.C.	NJ
LIBERTY TOWERS TIC I, L.L.C.	DE
LIBERTY TOWERS TIC II, L.L.C.	DE

LITTLETON REALTY ASSOCIATES L.L.C.	NJ
M-C 3 CAMPUS, LLC	DE
M-C HARBORSIDE PROMENADE LLC	NJ
M-C HARSIMUS PARTNERS L.L.C.	NJ
M-C HUDSON LLC	NJ
M-C PLAZA II & III LLC	NJ
M-C PLAZA IV LLC	NJ
M-C PLAZA V LLC	NJ
M-C PLAZA VI & VII LLC	NJ
M-C PROPERTIES CO. REALTY L.L.C.	NJ
M-C SO. PIER L.L.C.	DE
MACK-CALI CW REALTY ASSOCIATES L.L.C.	NY
MACK-CALI E-COMMERCE L.L.C.	DE
MACK-CALI EAST LAKEMONT L.L.C.	NJ
MACK-CALI HARBORSIDE UNIT A L.L.C.	NJ
MACK-CALI HOLMDEL L.L.C.	DE
MACK-CALI JOHNSON ROAD L.L.C.	NJ
MACK-CALI PLAZA I L.L.C.	NJ
MACK-CALI PROPERTY TRUST	MD
VERIS RESIDENTIAL ACQUISITION CORP.	DE
MACK-CALI REALTY, L.P.	DE
VERIS RESIDENTIAL SERVICES, INC.	NJ
MACK-CALI SPRING L.L.C.	DE
MACK-CALI SUB X, INC.	DE
MACK-CALI SUB XI, INC.	DE
MACK-CALI SUB XVII, INC.	DE
MACK-CALI TEXAS PROPERTY L.P.	TX
MACK-CALI TRS HOLDING CORPORATION	DE
MARBELLA TOWER ASSOCIATES L.L.C.	NJ
MARBELLA TOWER URBAN RENEWAL ASSOCIATES, L.L.C.	NJ
MARBELLA TOWER URBAN RENEWAL ASSOCIATES SOUTH, L.L.C.	NJ
MARTINE OWNERS L.L.C.	NY
MC 55 CORPORATE DRIVE L.L.C.	DE
MC 55 CORPORATE MANAGER L.L.C.	DE
MC COLUMBIA ROAD LLC	DE
MC SYLVAN/CAMPUS HOSPITALITY L.L.C.	NJ
MC FREE WI-FI L.L.C.	NJ
MC JERSEY CITY HOSPITALITY L.L.C.	NJ
MC MONUMENT APARTMENT L.P.	PA
MC MONUMENT HOLDING L.P.	PA
MC PARSIPPANY HOSPITALITY CORP.	NJ
MC PIGGYBACK HOSPITALITY L.L.C.	NJ
MC PLAZA 8-9 PM L.L.C.	NJ
MC PORT IMPERIAL HOTEL L.L.C.	NJ
MC PORT IMPERIAL HOTEL II, L.L.C.	DE
MC PORT IMPERIAL HOTEL TRS L.L.C.	NJ
MC ROSELAND EPSTEINS L.L.C.	DE
MC ROSELAND JERSEY CITY II L.L.C.	DE
MC ROSELAND MA HOLDINGS L.L.C.	DE
MC ROSELAND MARBELLA SOUTH L.L.C.	DE
MC ROSELAND MONACO L.L.C.	DE
VERIS RESIDENTIAL NJ HOLDINGS L.L.C.	DE
MC ROSELAND NORTH RETAIL L.L.C.	DE

MC ROSELAND NORTH RETAIL II, L.L.C.	DE
MC ROSELAND NY HOLDINGS L.L.C.	DE
MC ROSELAND PARCEL 2 L.L.C.	NJ
MC ROSELAND PORTSIDE AT PIER ONE L.L.C.	DE
MC ROSELAND PORTSIDE L.L.C.	DE
MC ROSELAND RIVERWALK C L.L.C.	NJ
MC ROSELAND TRS OPERATING L.L.C.	DE
MC ROSELAND WASHINGTON STREET, L.P.	DE
MC ROSELAND WATERFRONT PARTNERS L.L.C.	DE
MC ROSELAND WORCESTER L.L.C.	DE
MC SOHO LOFTS TIC I, L.L.C.	DE
MCPT TRS HOLDING CORPORATION	DE
MCPT TRUST	DE
MCRC TRUST	DE
MONACO NORTH URBAN RENEWAL L.L.C.	NJ
MONACO SOUTH URBAN RENEWAL L.L.C.	NJ
MORRISTOWN EPSTEINS, L.L.C.	NJ
ONE CAMPUS ASSOCIATES, L.L.C.	DE
OVERLOOK RIDGE L.L.C.	DE
OVERLOOK RIDGE III L.L.C.	DE
OVERLOOK RIDGE APARTMENTS INVESTORS LLC	DE
PARCEL 1-3 AT PORT IMPERIAL LLC	NJ
PARCEL 2 AT PORT IMPERIAL LLC	NJ
PARCEL 8-9 AT PORT IMPERIAL LLC	NJ
PARCEL 16 AT PORT IMPERIAL LLC	NJ
PARK RIDGE LICENSE SUB LLC	DE
PORT IMPERIAL PARK URBAN RENEWAL LLC	NJ
PARSIPPANY 202 REALTY L.L.C.	NJ
PARSIPPANY HANOVER REALTY II L.L.C.	NJ
PH URBAN RENEWAL LLC	NJ
PLAZA VIII & IX ASSOCIATES L.L.C.	NJ
PORT IMPERIAL MARINA L.L.C.	NJ
PORT IMPERIAL NORTH RETAIL, L.L.C.	NJ
PORT IMPERIAL RRT PARTNER L.L.C.	NJ
PORT IMPERIAL SOUTH 11 URBAN RENEWAL, L.L.C.	NJ
PORT IMPERIAL SOUTH 1/3 GARAGE, L.L.C.	NJ
PORT IMPERIAL SOUTH 1/3 RETAIL L.L.C.	NJ
PORT IMPERIAL SOUTH 4/5 HOLDING, L.L.C.	NJ
PORT IMPERIAL SOUTH, L.L.C.	NJ
PORT IMPERIAL SOUTH 4/5 GARAGE L.L.C.	NJ
PORT IMPERIAL SOUTH 4/5 RETAIL L.L.C.	NJ
PORTSIDE 5/6, L.L.C.	DE
PORTSIDE APARTMENT DEVELOPERS, L.L.C.	DE
PORTSIDE APARTMENT HOLDINGS L.L.C.	DE
PORTSIDE HOLDINGS L.L.C.	DE
PORTSIDE MASTER COMPANY, L.L.C.	NJ
PRUROSE MARBELLA I, L.L.C.	DE
PRUROSE MONACO HOLDINGS, L.L.C.	NJ
PRUROSE RIVERWALK G L.L.C.	NJ
RIVERWALK C. URBAN RENEWAL L.L.C.	NJ
RIVERWALK G URBAN RENEWAL L.L.C.	NJ
ROSEGARDEN MONACO, L.L.C.	NJ
ROSELAND 4/5 HOLDING, L.L.C.	NJ

ROSELAND 40 PARK, L.L.C.	DE
ROSELAND ACQUISITION CORP.	DE
ROSELAND BB HOSPITALITY, L.L.C.	NJ
ROSELAND BB PARTNER, L.L.C.	NJ
ROSELAND FREEHOLD, L.L.C.	NJ
ROSELAND/HARRISON, L.L.C.	NJ
ROSELAND HOSPITALITY CORP.	NJ
ROSELAND HOTEL UNIT, L.L.C.	NJ
VERIS RESIDENTIAL MANAGEMENT COMPANY, L.L.C.	DE
VERIS RESIDENTIAL MANAGEMENT SERVICES, L.P.	NJ
ROSELAND/RBA, L.L.C.	NJ
ROSELAND SERVICES L.L.C.	DE
ROSELAND/EASTCHESTER, L.L.C.	NJ
ROSELAND/OVERLOOK, L.L.C.	NJ
ROSELAND/PORT IMPERIAL SOUTH, L.L.C.	NJ
ROSELAND/PORT IMPERIAL, L.L.C.	NJ
ROSELAND/PORT IMPERIAL PARTNERS, L.P.	DE
VERIS RESIDENTIAL DEVELOPMENT, LLC	NJ
VERIS RESIDENTIAL PARTNERS, L.P.	DE
ROSELAND RESIDENTIAL TRS CORP.	DE
VERIS RESIDENTIAL TRUST	MD
ROSELAND RESIDENTIAL UNIT, L.L.C.	NJ
ROSEWOOD MORRISTOWN, L.L.C.	NJ
RRT 2 CAMPUS L.L.C.	NJ
RRT 95 MORGAN, L.L.C.	NJ
SH HOTEL UNIT, L.L.C.	NJ
SH RESIDENTIAL UNIT, L.L.C.	NJ
SYLVAN/CAMPUS REALTY L.L.C.	NJ
WALL 34 REALTY L.L.C.	NJ
XS HOTEL ASSOCIATES LLC	NJ
XS HOTEL URBAN RENEWAL ASSOCIATES LLC	NJ

EXHIBIT 21.2**VERIS RESIDENTIAL, L.P.**

Subsidiary	State of Incorporation or Organization
1 WATER STREET L.L.C.	NY
3 CAMPUS REALTY LLC	DE
6 BECKER URBAN RENEWAL, L.L.C.	NJ
12 SKYLINE ASSOCIATES L.L.C.	NY
14/16 SKYLINE REALTY L.L.C.	NY
25 CC BONDS, L.L.C.	NJ
55 CORPORATE PARTNERS L.L.C.	DE
55 CORPORATE REALTY L.L.C.	DE
65 LIVINGSTON HOLDING L.L.C.	NJ
65 LIVINGSTON TENANT LLC	NJ
85 LIVINGSTON URBAN RENEWAL, L.L.C.	NJ
101 HUDSON HOLDING L.L.C.	DE
101 HUDSON REALTY L.L.C.	DE
150 MAIN STREET, L.L.C.	DE
335 WASHINGTON REALTY, L.L.C.	NJ
C.W. ASSOCIATES L.L.C.	NJ
CAL-HARBOR II & III URBAN RENEWAL ASSOCIATES L.P.	NJ
CAL-HARBOR IV URBAN RENEWAL ASSOCIATES L.P.	NJ
CAL-HARBOR V LEASING ASSOCIATES L.L.C.	NJ
CAL-HARBOR V URBAN RENEWAL ASSOCIATES L.P.	NJ
CAL-HARBOR VI URBAN RENEWAL ASSOCIATES L.P.	NJ
CAL-HARBOR VII LEASING ASSOCIATES L.L.C.	NJ
CAL-HARBOR VII URBAN RENEWAL ASSOCIATES L.P.	NJ
CAL-HARBOR SO. PIER URBAN RENEWAL ASSOCIATES L.P.	NJ
CALI HARBORSIDE (FEE) ASSOCIATES L.P.	NJ
COLUMBIA ROAD OWNERS LLC	DE
COLUMBIA ROAD PARTNERS LLC	DE
DISTRICT KITCHEN HOSPITALITY L.L.C.	NJ
EPSTEINS B 40 PARK ROSEWOOD UNIT L.L.C.	NJ
EPSTEINS B METROPOLITAN UNIT, L.L.C.	NJ
EPSTEINS B RENTALS, L.L.C.	NJ
EPSTEINS C LOFTS, LLC	NJ
GARDEN STATE CAFÉ LICENSING L.L.C.	NJ
GARDEN STATE VEHICLE LEASING L.L.C.	NJ
GRAND JERSEY WATERFRONT URBAN RENEWAL L.L.C.	NJ
HANOVER 3201 REALTY L.L.C.	NJ
HANOVER HOSPITALITY CORP.	NJ
HARBORSIDE UNIT A URBAN RENEWAL, L.L.C.	NJ
HARBORSIDE HOSPITALITY CORP.	NJ
HARBORSIDE MANAGEMENT COMPANY L.L.C.	NJ
HILLSBOROUGH 206 HOLDINGS L.L.C.	NJ
JAMES URBAN RENEWAL, L.L.C.	NJ
JAMES URBAN RENEWAL 2, L.L.C.	NJ
JAMES URBAN RENEWAL 3, L.L.C.	NJ
LIBERTY TOWERS TIC I, L.L.C.	NJ
LIBERTY TOWERS TIC II, L.L.C.	NJ
LITTLETON REALTY ASSOCIATES L.L.C.	NJ
M-C 3 CAMPUS, LLC	DE

M-C HARBORSIDE PROMENADE LLC	NJ
M-C HARSIMUS PARTNERS L.L.C.	NJ
M-C HUDSON LLC	NJ
M-C PLAZA II & III LLC	NJ
M-C PLAZA IV LLC	NJ
M-C PLAZA V LLC	NJ
M-C PLAZA VI & VII LLC	NJ
M-C PROPERTIES CO. REALTY L.L.C.	NJ
M-C SO. PIER L.L.C.	DE
MACK-CALI CW REALTY ASSOCIATES L.L.C.	NY
MACK-CALI E-COMMERCE L.L.C.	DE
MACK-CALI EAST LAKEMONT L.L.C.	NJ
MACK-CALI HARBORSIDE UNIT A L.L.C.	NJ
MACK-CALI HOLMDEL L.L.C.	DE
MACK-CALI JOHNSON ROAD L.L.C.	NJ
MACK-CALI PLAZA I L.L.C.	NJ
MACK-CALI PROPERTY TRUST	MD
VERIS RESIDENTIAL ACQUISITION CORP.	DE
VERIS RESIDENTIAL SERVICES, INC.	NJ
MACK-CALI SPRING L.L.C.	DE
MACK-CALI TEXAS PROPERTY L.P.	TX
MACK-CALI TRS HOLDING CORPORATION	DE
MAIN-MARTINE MAINTENANCE CORP.	NY
MARBELLA TOWER ASSOCIATES L.L.C.	NJ
MARBELLA TOWER ASSOCIATES SOUTH, L.L.C.	NJ
MARBELLA TOWER URBAN RENEWAL ASSOCIATES, L.L.C.	NJ
MARBELLA TOWER URBAN RENEWAL ASSOCIATES SOUTH, L.L.C.	NJ
MARTINE OWNERS L.L.C.	NY
MC 55 CORPORATE DRIVE L.L.C.	DE
MC 55 CORPORATE MANAGER L.L.C.	DE
MC COLUMBIA ROAD LLC	DE
MC SYLVAN/CAMPUS HOSPITALITY L.L.C.	NJ
MC FREE WI-FI L.L.C.	NJ
MC JERSEY CITY HOSPITALITY L.L.C.	NJ
MC MONUMENT APARTMENT L.P.	PA
MC MONUMENT HOLDING L.P.	PA
MC PARSIPPANY HOSPITALITY CORP.	NJ
MC PIGGYBACK HOSPITALITY L.L.C.	NJ
MC PLAZA 8-9 PM L.L.C.	NJ
MC PORT IMPERIAL HOTEL L.L.C.	NJ
MC PORT IMPERIAL HOTEL II, L.L.C.	DE
MC PORT IMPERIAL HOTEL TRS L.L.C.	NJ
MC ROSELAND EPSTEINS L.L.C.	DE
MC ROSELAND JERSEY CITY II L.L.C.	DE
MC ROSELAND MA HOLDINGS L.L.C.	DE
MC ROSELAND MARBELLA SOUTH L.L.C.	DE
MC ROSELAND MONACO L.L.C.	DE
VERIS RESIDENTIAL NJ HOLDINGS L.L.C.	DE
MC ROSELAND NORTH RETAIL L.L.C.	DE
MC ROSELAND NORTH RETAIL II, L.L.C.	DE
MC ROSELAND NY HOLDINGS L.L.C.	DE
MC ROSELAND PARCEL 2 L.L.C.	NJ
MC ROSELAND PORTSIDE AT PIER ONE L.L.C.	DE
MC ROSELAND PORTSIDE L.L.C.	DE

MC ROSELAND RIVERWALK C L.L.C.	NJ
MC ROSELAND TRS OPERATING L.L.C.	DE
MC ROSELAND WASHINGTON STREET, L.P.	DE
MC ROSELAND WATERFRONT PARTNERS L.L.C.	DE
MC ROSELAND WORCESTER L.L.C.	DE
MC SOHO LOFTS TIC I, L.L.C.	DE
MCPT TRS HOLDING CORPORATION	DE
MCPT TRUST	DE
MCRC TRUST	DE
MONACO NORTH URBAN RENEWAL L.L.C.	NJ
MONACO SOUTH URBAN RENEWAL, L.L.C.	NJ
MORRISTOWN EPSTEINS, L.L.C.	NJ
ONE CAMPUS ASSOCIATES, L.L.C.	DE
OVERLOOK RIDGE L.L.C.	DE
OVERLOOK RIDGE III L.L.C.	DE
OVERLOOK RIDGE APARTMENTS INVESTORS LLC	DE
PARCEL 1-3 AT PORT IMPERIAL LLC	NJ
PARCEL 2 AT PORT IMPERIAL LLC	NJ
PARCEL 8-9 AT PORT IMPERIAL LLC	NJ
PARCEL 16 AT PORT IMPERIAL LLC	NJ
PARK RIDGE LICENSE SUB LLC	DE
PORT IMPERIAL PARK URBAN RENEWAL LLC	NJ
PARSIPPANY 202 REALTY L.L.C.	NJ
PARSIPPANY HANOVER REALTY II L.L.C.	NJ
PH URBAN RENEWAL LLC	NJ
PLAZA VIII & IX ASSOCIATES L.L.C.	NJ
PORT IMPERIAL MARINA L.L.C.	NJ
PORT IMPERIAL NORTH RETAIL, L.L.C.	NJ
PORT IMPERIAL RRT PARTNER L.L.C.	NJ
PORT IMPERIAL SOUTH 11 URBAN RENEWAL, L.L.C.	NJ
PORT IMPERIAL SOUTH 1/3 GARAGE, L.L.C.	NJ
PORT IMPERIAL SOUTH 1/3 RETAIL L.L.C.	NJ
PORT IMPERIAL SOUTH 4/5 HOLDING, L.L.C.	NJ
PORT IMPERIAL SOUTH, L.L.C.	NJ
PORT IMPERIAL SOUTH 4/5 GARAGE L.L.C.	NJ
PORT IMPERIAL SOUTH 4/5 RETAIL L.L.C.	NJ
PORTSIDE 5/6, L.L.C.	DE
PORTSIDE APARTMENT DEVELOPERS, L.L.C.	DE
PORTSIDE APARTMENT HOLDINGS, L.L.C.	DE
PORTSIDE HOLDINGS L.L.C.	DE
PORTSIDE MASTER COMPANY, L.L.C.	NJ
PRUROSE MARBELLA I, L.L.C.	DE
PRUROSE MONACO HOLDINGS, L.L.C.	NJ
PRUROSE RIVERWALK G L.L.C.	NJ
RIVERWALK C. URBAN RENEWAL L.L.C.	NJ
RIVERWALK G URBAN RENEWAL, L.L.C.	NJ
ROSEGARDEN MONACO, L.L.C.	NJ
ROSELAND 4/5 HOLDING, L.L.C.	NJ
ROSELAND 40 PARK, L.L.C.	DE
ROSELAND ACQUISITION CORP.	DE
ROSELAND BB HOSPITALITY, L.L.C.	NJ
ROSELAND BB PARTNER, L.L.C.	NJ
ROSELAND FREEHOLD L.L.C.	NJ
ROSELAND/HARRISON, L.L.C.	NJ

ROSELAND HOSPITALITY CORP.	NJ
ROSELAND HOTEL UNIT, L.L.C.	NJ
VERIS RESIDENTIAL MANAGEMENT COMPANY, L.L.C.	DE
VERIS RESIDENTIAL MANAGEMENT SERVICES, L.P.	NJ
ROSELAND/RBA, L.L.C.	NJ
ROSELAND SERVICES L.L.C.	DE
ROSELAND/EASTCHESTER, L.L.C.	NJ
ROSELAND/OVERLOOK, L.L.C.	NJ
ROSELAND/PORT IMPERIAL PARTNERS, L.P.	DE
ROSELAND/PORT IMPERIAL SOUTH, L.L.C.	NJ
ROSELAND/PORT IMPERIAL, L.L.C.	NJ
VERIS RESIDENTIAL DEVELOPMENT, LLC	NJ
VERIS RESIDENTIAL PARTNERS, L.P.	DE
ROSELAND RESIDENTIAL TRS CORP.	DE
VERIS RESIDENTIAL TRUST	MD
ROSELAND RESIDENTIAL UNIT, L.L.C.	NJ
ROSEWOOD MORRISTOWN, L.L.C.	NJ
RRT 2 CAMPUS L.L.C.	NJ
RRT 95 MORGAN, L.L.C.	NJ
SH HOTEL UNIT, L.L.C.	NJ
SH RESIDENTIAL UNIT, L.L.C.	NJ
SYLVAN/CAMPUS REALTY L.L.C.	NJ
WALL 34 REALTY L.L.C.	NJ
XS HOTEL ASSOCIATES LLC	NJ
XS HOTEL URBAN RENEWAL ASSOCIATES LLC	NJ

CONSENT OF INDEPENDENT REGISTERED PUBLIC ACCOUNTING FIRM

We hereby consent to the incorporation by reference in the Registration Statements on Form S-3 (Nos. 333-236700, 333-236699, 333-236698, 333-230095, 333-96542, 333-25475, 333-4441, 333-69029, 333-09875, 333-57194, and 333-80077) and Form S-8 (Nos. 333-255864, 333-256929, 333-188729, 333-80081, and 333-264348) of Veris Residential, Inc. of our report dated February 21, 2023 relating to the financial statements, financial statement schedule and the effectiveness of internal control over financial reporting, which appears in this Form 10-K.

/s/ PricewaterhouseCoopers LLP
New York, New York
February 21, 2023

CONSENT OF INDEPENDENT REGISTERED PUBLIC ACCOUNTING FIRM

We hereby consent to the incorporation by reference in the Registration Statement on Form S-3 (No. 333-236699-01) of Veris Residential, L.P. of our report dated February 21, 2023 relating to the financial statements, financial statement schedule and the effectiveness of internal control over financial reporting, which appears in this Form 10-K.

/s/ PricewaterhouseCoopers LLP

New York, New York

February 21, 2023

VERIS RESIDENTIAL, INC.
Certification

I, Mahbod Nia, certify that:

1. I have reviewed this annual report on Form 10-K of Veris Residential, Inc.;
2. Based on my knowledge, this report does not contain any untrue statement of a material fact or omit to state a material fact necessary to make the statements made, in light of the circumstances under which such statements were made, not misleading with respect to the period covered by this report;
3. Based on my knowledge, the financial statements, and other financial information included in this report, fairly present in all material respects the financial condition, results of operations and cash flows of the registrant as of, and for, the periods presented in this report;
4. The registrant's other certifying officer and I are responsible for establishing and maintaining disclosure controls and procedures (as defined in Exchange Act Rules 13a-15(e) and 15d-15(e)) and internal control over financial reporting (as defined in Exchange Act Rules 13a-15(f) and 15d-15(f)) for the registrant and have:
 - a) Designed such disclosure controls and procedures, or caused such disclosure controls and procedures to be designed under our supervision, to ensure that material information relating to the registrant, including its consolidated subsidiaries, is made known to us by others within those entities, particularly during the period in which this report is being prepared;
 - b) Designed such internal control over financial reporting, or caused such internal control over financial reporting to be designed under our supervision, to provide reasonable assurance regarding the reliability of financial reporting and the preparation of financial statements for external purposes in accordance with generally accepted accounting principles;
 - c) Evaluated the effectiveness of the registrant's disclosure controls and procedures and presented in this report our conclusions about the effectiveness of the disclosure controls and procedures, as of the end of the period covered by this report based on such evaluation; and
 - d) Disclosed in this report any change in the registrant's internal control over financial reporting that occurred during the registrant's most recent fiscal quarter (the registrant's fourth fiscal quarter in the case of an annual report) that has materially affected, or is reasonably likely to materially affect, the registrant's internal control over financial reporting; and
5. The registrant's other certifying officer and I have disclosed, based on our most recent evaluation of internal control over financial reporting, to the registrant's auditors and the audit committee of the registrant's board of directors (or persons performing the equivalent functions):
 - a) All significant deficiencies and material weaknesses in the design or operation of internal control over financial reporting which are reasonably likely to adversely affect the registrant's ability to record, process, summarize and report financial information; and
 - b) Any fraud, whether or not material, that involves management or other employees who have a significant role in the registrant's internal control over financial reporting.

Date: February 22, 2023

By: /s/ Mahbod Nia
Mahbod Nia
Chief Executive Officer

VERIS RESIDENTIAL, INC.
Certification

I, Amanda Lombard, certify that:

1. I have reviewed this annual report on Form 10-K of Veris Residential, Inc.;
2. Based on my knowledge, this report does not contain any untrue statement of a material fact or omit to state a material fact necessary to make the statements made, in light of the circumstances under which such statements were made, not misleading with respect to the period covered by this report;
3. Based on my knowledge, the financial statements, and other financial information included in this report, fairly present in all material respects the financial condition, results of operations and cash flows of the registrant as of, and for, the periods presented in this report;
4. The registrant's other certifying officer and I are responsible for establishing and maintaining disclosure controls and procedures (as defined in Exchange Act Rules 13a-15(e) and 15d-15(e)) and internal control over financial reporting (as defined in Exchange Act Rules 13a-15(f) and 15d-15(f)) for the registrant and have:
 - a) Designed such disclosure controls and procedures, or caused such disclosure controls and procedures to be designed under our supervision, to ensure that material information relating to the registrant, including its consolidated subsidiaries, is made known to us by others within those entities, particularly during the period in which this report is being prepared;
 - b) Designed such internal control over financial reporting, or caused such internal control over financial reporting to be designed under our supervision, to provide reasonable assurance regarding the reliability of financial reporting and the preparation of financial statements for external purposes in accordance with generally accepted accounting principles;
 - c) Evaluated the effectiveness of the registrant's disclosure controls and procedures and presented in this report our conclusions about the effectiveness of the disclosure controls and procedures, as of the end of the period covered by this report based on such evaluation; and
 - d) Disclosed in this report any change in the registrant's internal control over financial reporting that occurred during the registrant's most recent fiscal quarter (the registrant's fourth fiscal quarter in the case of an annual report) that has materially affected, or is reasonably likely to materially affect, the registrant's internal control over financial reporting; and
5. The registrant's other certifying officer and I have disclosed, based on our most recent evaluation of internal control over financial reporting, to the registrant's auditors and the audit committee of the registrant's board of directors (or persons performing the equivalent functions):
 - a) All significant deficiencies and material weaknesses in the design or operation of internal control over financial reporting which are reasonably likely to adversely affect the registrant's ability to record, process, summarize and report financial information; and
 - b) Any fraud, whether or not material, that involves management or other employees who have a significant role in the registrant's internal control over financial reporting.

Date: February 22, 2023

By: /s/ Amanda Lombard
Amanda Lombard
Chief Financial Officer

VERIS RESIDENTIAL, L.P.
Certification

I, Mahbod Nia, certify that:

1. I have reviewed this annual report on Form 10-K of Veris Residential, L.P.;
2. Based on my knowledge, this report does not contain any untrue statement of a material fact or omit to state a material fact necessary to make the statements made, in light of the circumstances under which such statements were made, not misleading with respect to the period covered by this report;
3. Based on my knowledge, the financial statements, and other financial information included in this report, fairly present in all material respects the financial condition, results of operations and cash flows of the registrant as of, and for, the periods presented in this report;
4. The registrant's other certifying officer and I are responsible for establishing and maintaining disclosure controls and procedures (as defined in Exchange Act Rules 13a-15(e) and 15d-15(e)) and internal control over financial reporting (as defined in Exchange Act Rules 13a-15(f) and 15d-15(f)) for the registrant and have:
 - a) Designed such disclosure controls and procedures, or caused such disclosure controls and procedures to be designed under our supervision, to ensure that material information relating to the registrant, including its consolidated subsidiaries, is made known to us by others within those entities, particularly during the period in which this report is being prepared;
 - b) Designed such internal control over financial reporting, or caused such internal control over financial reporting to be designed under our supervision, to provide reasonable assurance regarding the reliability of financial reporting and the preparation of financial statements for external purposes in accordance with generally accepted accounting principles;
 - c) Evaluated the effectiveness of the registrant's disclosure controls and procedures and presented in this report our conclusions about the effectiveness of the disclosure controls and procedures, as of the end of the period covered by this report based on such evaluation; and
 - d) Disclosed in this report any change in the registrant's internal control over financial reporting that occurred during the registrant's most recent fiscal quarter (the registrant's fourth fiscal quarter in the case of an annual report) that has materially affected, or is reasonably likely to materially affect, the registrant's internal control over financial reporting; and
5. The registrant's other certifying officer and I have disclosed, based on our most recent evaluation of internal control over financial reporting, to the registrant's auditors and the audit committee of the registrant's board of directors (or persons performing the equivalent functions):
 - a) All significant deficiencies and material weaknesses in the design or operation of internal control over financial reporting which are reasonably likely to adversely affect the registrant's ability to record, process, summarize and report financial information; and
 - b) Any fraud, whether or not material, that involves management or other employees who have a significant role in the registrant's internal control over financial reporting.

Date: February 22, 2023

By: /s/ Mahbod Nia
Mahbod Nia
Chief Executive Officer
of Veris Residential, Inc.,
the general partner of Veris Residential, L.P.

VERIS RESIDENTIAL, L.P.
Certification

I, Amanda Lombard, certify that:

1. I have reviewed this annual report on Form 10-K of Veris Residential, L.P.;
2. Based on my knowledge, this report does not contain any untrue statement of a material fact or omit to state a material fact necessary to make the statements made, in light of the circumstances under which such statements were made, not misleading with respect to the period covered by this report;
3. Based on my knowledge, the financial statements, and other financial information included in this report, fairly present in all material respects the financial condition, results of operations and cash flows of the registrant as of, and for, the periods presented in this report;
4. The registrant's other certifying officer and I are responsible for establishing and maintaining disclosure controls and procedures (as defined in Exchange Act Rules 13a-15(e) and 15d-15(e)) and internal control over financial reporting (as defined in Exchange Act Rules 13a-15(f) and 15d-15(f)) for the registrant and have:
 - a) Designed such disclosure controls and procedures, or caused such disclosure controls and procedures to be designed under our supervision, to ensure that material information relating to the registrant, including its consolidated subsidiaries, is made known to us by others within those entities, particularly during the period in which this report is being prepared;
 - b) Designed such internal control over financial reporting, or caused such internal control over financial reporting to be designed under our supervision, to provide reasonable assurance regarding the reliability of financial reporting and the preparation of financial statements for external purposes in accordance with generally accepted accounting principles;
 - c) Evaluated the effectiveness of the registrant's disclosure controls and procedures and presented in this report our conclusions about the effectiveness of the disclosure controls and procedures, as of the end of the period covered by this report based on such evaluation; and
 - d) Disclosed in this report any change in the registrant's internal control over financial reporting that occurred during the registrant's most recent fiscal quarter (the registrant's fourth fiscal quarter in the case of an annual report) that has materially affected, or is reasonably likely to materially affect, the registrant's internal control over financial reporting; and
5. The registrant's other certifying officer and I have disclosed, based on our most recent evaluation of internal control over financial reporting, to the registrant's auditors and the audit committee of the registrant's board of directors (or persons performing the equivalent functions):
 - c) All significant deficiencies and material weaknesses in the design or operation of internal control over financial reporting which are reasonably likely to adversely affect the registrant's ability to record, process, summarize and report financial information; and
 - d) Any fraud, whether or not material, that involves management or other employees who have a significant role in the registrant's internal control over financial reporting.

Date: February 22, 2023

By: /s/ Amanda Lombard
Amanda Lombard
Chief Financial Officer
of Veris Residential, Inc.,
the general partner of Veris Residential, L.P.

**CERTIFICATION PURSUANT TO
18 U.S.C. SECTION 1350,
AS ADOPTED PURSUANT TO
SECTION 906 OF THE SARBANES-OXLEY ACT OF 2002**

In connection with the Annual Report on Form 10-K of Veris Residential, Inc. (the “Company”) for the year ended December 31, 2022, as filed with the Securities and Exchange Commission on the date hereof (the “Report”), Mahbod Nia, as Chief Executive Officer of the Company, and Amanda Lombard, as Chief Financial Officer of the Company, each hereby certifies, pursuant to 18 U.S.C. §1350, as adopted pursuant to §906 of the Sarbanes-Oxley Act of 2002, that:

- (1) The Report fully complies with the requirements of §13(a) or 15(d) of the Securities Exchange Act of 1934; and
- (2) The information contained in the Report fairly presents, in all material respects, the financial condition and results of operations of the Company.

Date: February 22, 2023

By: /s/ Mahbod Nia
Mahbod Nia
Chief Executive Officer

Date: February 22, 2023

By: /s/ Amanda Lombard
Amanda Lombard
Chief Financial Officer

This certification accompanies each Report pursuant to §906 of the Sarbanes-Oxley Act of 2002 and shall not, except to the extent required by the Sarbanes-Oxley Act of 2002, be deemed filed by the Company for purposes of §18 of the Securities Exchange Act of 1934, as amended.

A signed original of this written statement required by §906 has been provided to the Company and will be retained by the Company and furnished to the Securities and Exchange Commission or its staff upon request.

**CERTIFICATION PURSUANT TO
18 U.S.C. SECTION 1350,
AS ADOPTED PURSUANT TO
SECTION 906 OF THE SARBANES-OXLEY ACT OF 2002**

In connection with the Annual Report on Form 10-K of Veris Residential, L.P. (the "Operating Partnership") for the year ended December 31, 2022, as filed with the Securities and Exchange Commission on the date hereof (the "Report"), Mahbod Nia, as Chief Executive Officer of Veris Residential, Inc., its general partner, and Amanda Lombard, as Chief Financial Officer of Veris Residential, Inc., its general partner, each hereby certifies, pursuant to 18 U.S.C. §1350, as adopted pursuant to §906 of the Sarbanes-Oxley Act of 2002, that:

- (1) The Report fully complies with the requirements of §13(a) or 15(d) of the Securities Exchange Act of 1934; and
- (2) The information contained in the Report fairly presents, in all material respects, the financial condition and results of operations of the Operating Partnership.

Date: February 22, 2023

By: /s/ Mahbod Nia
Mahbod Nia
Chief Executive Officer
of Veris Residential, Inc.,
the general partner of Veris Residential, L.P.

Date: February 22, 2023

By: /s/ Amanda Lombard
Amanda Lombard
Chief Financial Officer
of Veris Residential, Inc.,
the general partner of Veris Residential, L.P.

This certification accompanies each Report pursuant to §906 of the Sarbanes-Oxley Act of 2002 and shall not, except to the extent required by the Sarbanes-Oxley Act of 2002, be deemed filed by the Operating Partnership for purposes of §18 of the Securities Exchange Act of 1934, as amended.

A signed original of this written statement required by §906 has been provided to the Operating Partnership and will be retained by the Operating Partnership and furnished to the Securities and Exchange Commission or its staff upon request.

