

Filed Pursuant to Rule 424(b)(2)  
 Registration No. 333-158385  
 Dated January 18, 2011  
**PRICING SUPPLEMENT**  
 (To Prospectus dated April 2, 2009,  
 Prospectus Supplement dated April 9, 2009,  
 Product Supplement dated April 9, 2009,  
 Underlying Supplement no. 3 dated October 22, 2010, and  
 Underlying Supplement no. 4 dated October 22, 2010)

## HSBC USA Inc. Buffered Accelerated Market Participation Securities™ (“AMPS”)

- ▶ This pricing supplement relates to :
  - \$3,079,000 AMPS™ linked to an equally weighted basket consisting of the S&P 500® Index, the Russell 2000® Index and the iShares® MSCI EAFE Index Fund
- ▶ 15 month maturity
- ▶ 2x exposure to any positive return in the reference asset, subject to a maximum return of 12.00%
- ▶ Protection from the first 10% of any losses in the reference asset, subject to the credit risk of HSBC USA Inc.

The Buffered Accelerated Market Participation Securities™ (“AMPS” or, each a “security” and collectively the “securities”) offered hereunder are not deposit liabilities or other obligations of a bank and are not insured by the Federal Deposit Insurance Corporation or any other governmental agency of the United States or any other jurisdiction and include investment risks including possible loss of the Principal Amount invested due to the credit risk of HSBC USA Inc. The AMPS will not be listed on any U.S. securities exchange or automated quotation system.

Neither the U.S. Securities and Exchange Commission (the “SEC”) nor any state securities commission has approved or disapproved of the securities or passed upon the accuracy or the adequacy of this document, the accompanying prospectus, prospectus supplement, product supplement, underlying supplement no. 3 or underlying supplement no. 4. Any representation to the contrary is a criminal offense. We have appointed HSBC Securities (USA) Inc., an affiliate of ours, as the agent for the sale of the securities. HSBC Securities (USA) Inc. will purchase the securities from us for distribution to other registered broker dealers or will offer the securities directly to investors. In addition, HSBC Securities (USA) Inc. or another of its affiliates or agents may use this pricing supplement in market-making transactions in any securities after their initial sale. Unless we or our agent informs you otherwise in the confirmation of sale, this pricing supplement is being used in a market-making transaction. See “Supplemental Plan of Distribution (Conflicts of Interest)” on page PS-13 of this pricing supplement.

Investment in the securities involves certain risks. You should refer to “Risk Factors” beginning on page PS-6 of this document, page PS-4 of the accompanying product supplement, page S-3 of the accompanying prospectus supplement, page US3-1 of the accompanying underlying supplement no. 3, and page US4-2 of the accompanying underlying supplement no. 4.

	Price to Public	Fees and Commissions <sup>1</sup>	Proceeds to Issuer
Per security	\$1,000	\$6.25	\$993.75
Total	\$3,079,000	\$19,243.75	\$3,059,756.25

<sup>1</sup>See “Supplemental Plan of Distribution (Conflicts of Interest)” on page PS-13 of this pricing supplement.

HSBC USA Inc.

## Buffered Accelerated Market Participation Securities™ (AMPS)



**Linked to an equally weighted basket consisting of the S&P 500® Index, the Russell 2000® Index and the iShares® MSCI EAFE Index Fund**

All references to “Enhanced Market Participation Notes” in the accompanying product supplement shall refer to these Buffered Accelerated Market Participation Securities. The offering of securities has the respective terms described in this pricing supplement and the accompanying underlying supplement no. 3, underlying supplement no. 4, product supplement, prospectus supplement and prospectus. If the terms of the securities offered hereby are inconsistent with those described in the accompanying underlying supplement no. 3, underlying supplement no. 4, product supplement, prospectus supplement or prospectus, the terms described in this pricing supplement shall control. **You should be willing to forgo interest and dividend payments during the term of the securities and, if the Reference Return is negative, lose up to 90% of your principal.**

This pricing supplement relates to a single of securities linked to the performance of an equally weighted basket (the “Reference Asset”). The purchaser of a security will acquire a senior unsecured debt security of HSBC USA Inc. linked to the Reference Asset as described below. The following key terms relate to the offering of securities:

**Issuer:** HSBC USA Inc.

**Principal Amount:** \$1,000 per security

**Reference Asset:** The underlying basket consisting of two indices and one index fund (each, a “Reference Asset Component”), as indicated below

Reference Asset	Reference Asset Components	Upside Participation Rate	Maximum Cap	CUSIP/ISIN
SPX/RTY/EFA Basket:	S&P 500® Index (“SPX”) Russell 2000® Index (“RTY”) iShares® MSCI EAFE Index Fund (“EFA”)	200%	12.00%	4042K1CN1 / US4042K1CN10

**Trade Date:** January 18, 2011

**Pricing Date:** January 18, 2011

**Original Issue Date:** January 21, 2011

**Final Valuation Date:** April 18, 2012, subject to adjustment as described below under the caption “Final Valuation Date and Maturity Date.”

**Maturity Date:** 3 business days after the Final Valuation Date, which is expected to be April 23, 2012. The Maturity Date is subject to adjustment as described below under the caption “Final Valuation Date and Maturity Date.”

**Payment at Maturity:** On the Maturity Date, for each security, we will pay you the Final Settlement Value.

**Component Weighting:** With respect to the SPX, 33.33%, with respect to the RTY, 33.33% and with respect to the EFA, 33.33%.

**Final Settlement Value:** **If the Reference Return is greater than or equal to zero**, you will receive a cash payment on the Maturity Date, per \$1,000 Principal Amount of securities, equal to the lesser of:

(a)  $\$1,000 + (\$1,000 \times \text{Reference Return} \times \text{Upside Participation Rate})$

(b)  $\$1,000 + (\$1,000 \times \text{Maximum Cap})$ .

**If the Reference Return is less than zero but greater than or equal to the Buffer Value**, you will receive \$1,000 per \$1,000 Principal Amount of securities (zero return).

**If the Reference Return is less than the Buffer Value**, you will receive a cash payment on the Maturity Date, per \$1,000 Principal Amount of securities, calculated as follows:

$\$1,000 + [\$1,000 \times (\text{Reference Return} + 10\%)]$ .

Under these circumstances, you will lose 1% of the Principal Amount of your securities for each 1% that the Reference Return is below the Buffer Value. For example, if the Reference Return is -30%, you will suffer a 20% loss and receive 80% of the Principal Amount, subject to the credit risk of HSBC. **If the Reference Return is less than the Buffer Value, you may lose up to 90% of your investment.**

<b>Reference Return:</b>	<p>The quotient, expressed as a percentage, calculated as follows:</p> $\frac{\text{Final Value} - \text{Initial Value}}{\text{Initial Value}}$
<b>Buffer Value:</b>	-10%
<b>Initial Value:</b>	Set equal to 100 on the Pricing Date.
<b>Final Value:</b>	The Closing Value on the Final Valuation Date.
<b>Closing Value:</b>	<p>On any scheduled trading day, the Reference Asset Closing Value will be calculated as follows:</p> $100 \times [1 + (\text{sum of the Reference Asset Component Return multiplied by the respective Component Weighting for each Reference Asset Component})]$ <p>Each of the Reference Asset Component Returns set forth in the formula above refers to the return for the Reference Asset Component, which reflects the performance of the Reference Asset Component, expressed as the percentage change from the Initial Component Value of that Reference Asset Component to the Final Component Value of that Reference Asset Component.</p>
<b>Initial Component Value:</b>	With respect to the SPX, 1,295.02, with respect to the RTY, 807.56, and with respect to the EFA, \$59.84, in each case representing the Official Closing Value (as defined below) of the respective Reference Asset Component as determined by the calculation agent on the Pricing Date.
<b>Final Component Value:</b>	With respect to each Reference Asset Component, the Official Closing Value of the respective Reference Asset Component on the Final Valuation Date.
<b>Official Closing Value:</b>	With respect to each Reference Asset Component, the Official Closing Value on any scheduled trading day will be determined by the calculation agent based upon the closing level of such index or closing price of such index fund, as applicable, displayed on the relevant Bloomberg Professional <sup>®</sup> service page (with respect to the SPX, "SPX <INDEX>", with respect to the RTY, "RTY <INDEX>" and with respect to the EFA, "EFA UP <EQUITY>") and with respect to the EFA, adjusted by the calculation agent as described under "Additional Terms of the Notes—Antidilution and Reorganization Adjustments" in the accompanying underlying supplement no. 4 or, for each Reference Asset Component, any successor page on Bloomberg Professional <sup>®</sup> service or any successor service, as applicable.
<b>Form of securities:</b>	Book-Entry
<b>Listing:</b>	The securities will not be listed on any U.S. securities exchange or quotation system.

## GENERAL

This pricing supplement relates to a single security offering linked to the Reference Asset identified on the cover page. The purchaser of a security will acquire a senior unsecured debt security of HSBC USA Inc. linked to the Reference Asset. Although the offering of securities relates to the Reference Asset identified on the cover page, you should not construe that fact as a recommendation as to the merits of acquiring an investment linked to such Reference Asset or any component security included in such Reference Asset or as to the suitability of an investment in the securities.

You should read this document together with the prospectus dated April 2, 2009, the prospectus supplement dated April 9, 2009, the product supplement dated April 9, 2009, underlying supplement no. 3 dated October 22, 2010 and underlying supplement no. 4 dated October 22, 2010. All references to “Enhanced Market Participation Notes” in the accompanying product supplement shall refer to these Buffered Accelerated Market Participation Securities. If the terms of the securities offered hereby are inconsistent with those described in the accompanying underlying supplement no. 3, underlying supplement no. 4, product supplement, prospectus supplement or prospectus, the terms described in this pricing supplement shall control. You should carefully consider, among other things, the matters set forth in “Risk Factors” beginning on page PS-6 of this pricing supplement, page US3-1 of the underlying supplement no. 3, page US4-2 of the underlying supplement no. 4, page PS-4 of the product supplement and page S-3 of the prospectus supplement as the securities involve risks not associated with conventional debt securities. We urge you to consult your investment, legal, tax, accounting and other advisers before you invest in the securities. As used herein, references to the “Issuer”, “HSBC”, “we”, “us” and “our” are to HSBC USA Inc.

HSBC has filed a registration statement (including a prospectus, a prospectus supplement, a product supplement and underlying supplements) with the SEC for the offering to which this pricing supplement relates. Before you invest, you should read the prospectus, prospectus supplement, product supplement, underlying supplement no. 3 and underlying supplement no. 4 in that registration statement and other documents HSBC has filed with the SEC for more complete information about HSBC and this offering. You may get these documents for free by visiting EDGAR on the SEC’s web site at [www.sec.gov](http://www.sec.gov). Alternatively, HSBC Securities (USA) Inc. or any dealer participating in this offering will arrange to send you the prospectus, prospectus supplement, product supplement and underlying supplements if you request them by calling toll-free 1-866-811-8049.

You may also obtain:

- ▶ The underlying supplement no. 3 at: [http://www.sec.gov/Archives/edgar/data/83246/000114420410055205/v198039\\_424b2.htm](http://www.sec.gov/Archives/edgar/data/83246/000114420410055205/v198039_424b2.htm)
- ▶ The underlying supplement no. 4 at: [http://www.sec.gov/Archives/edgar/data/83246/000114420410055207/v199610\\_424b2.htm](http://www.sec.gov/Archives/edgar/data/83246/000114420410055207/v199610_424b2.htm)
- ▶ The product supplement at: [http://www.sec.gov/Archives/edgar/data/83246/000114420409019791/v145840\\_424b2.htm](http://www.sec.gov/Archives/edgar/data/83246/000114420409019791/v145840_424b2.htm)
- ▶ The prospectus supplement at: [http://www.sec.gov/Archives/edgar/data/83246/000114420409019785/v145824\\_424b2.htm](http://www.sec.gov/Archives/edgar/data/83246/000114420409019785/v145824_424b2.htm)
- ▶ The prospectus at: <http://www.sec.gov/Archives/edgar/data/83246/000104746909003736/a2192100zs-3asr.htm>

## PAYMENT AT MATURITY

On the Maturity Date, for each security you hold, we will pay you the Final Settlement Value, which is an amount in cash, as described below:

**If the Reference Return is greater than or equal to zero**, you will receive a cash payment on the Maturity Date, per \$1,000 Principal Amount of securities, equal to the lesser of:

- (a)  $\$1,000 + (\$1,000 \times \text{Reference Return} \times \text{Upside Participation Rate})$
- (b)  $\$1,000 + (\$1,000 \times \text{Maximum Cap})$ .

**If the Reference Return is less than zero but greater than or equal to the Buffer Value**, you will receive \$1,000 per \$1,000 Principal Amount of securities (zero return).

**If the Reference Return is less than the Buffer Value**, you will receive a cash payment on the Maturity Date, per \$1,000 Principal Amount of securities, calculated as follows:

$$\$1,000 + [\$1,000 \times (\text{Reference Return} + 10\%)].$$

Under these circumstances, you will lose 1% of the Principal Amount of your securities for every 1% that the Reference Return is below the Buffer Value. For example, because the buffer protects the first 10% loss, if the Reference Return is -30%, you will suffer a 20% loss and receive 80% of the Principal Amount, subject to the credit risk of HSBC. **You should be aware that if the Reference Return is less than the Buffer Value, you may lose up to 90% of your investment.**

## Interest

The securities will not pay periodic interest.

## Calculation Agent

We or one of our affiliates will act as calculation agent with respect to the securities.

## Trustee

Notwithstanding anything contained in the accompanying prospectus supplement or product supplement to the contrary, the securities will be issued under the senior indenture dated March 31, 2009, between HSBC USA Inc., as Issuer, and Wells Fargo Bank, National Association, as trustee. Such indenture has substantially the same terms as the indenture described in the accompanying prospectus supplement.

## Paying Agent

Notwithstanding anything contained in the accompanying prospectus supplement or product supplement to the contrary, HSBC Bank USA, N.A. will act as paying agent with respect to the securities pursuant to a Paying Agent and Securities Registrar Agreement dated June 1, 2009, between HSBC USA Inc. and HSBC Bank USA, N.A.

## Reference Issuer and Reference Sponsor

With respect to EFA, iShares, Inc. is the reference issuer. With respect to SPX, Standard and Poor's Financial Services LLC, a subsidiary of The McGraw-Hill Companies, Inc. is the reference sponsor. With respect to RTY, Russell Investment Group is the reference sponsor.

## INVESTOR SUITABILITY

### The securities may be suitable for you if:

- ▶ You seek an investment with an enhanced return linked to the potential positive performance of the Reference Asset up to the Maximum Cap and you believe the value of such Reference Asset will increase over the term of the securities.
- ▶ You are willing to invest in the securities based on the Maximum Cap of 12.00%, which may limit your return at maturity.
- ▶ You are willing to make an investment that is exposed to the negative Reference Return on a 1-to-1 basis for each percentage point that the Reference Return is below -10%.
- ▶ You do not prefer the lower risk, and therefore accept the potentially lower returns, of conventional debt securities with comparable maturities issued by HSBC or another issuer with a similar credit rating.
- ▶ You are willing to forego dividends or other distributions paid to holders of stocks comprising the Reference Asset Components, or the Reference Asset Components themselves, as applicable.
- ▶ You do not seek current income from your investment.
- ▶ You do not seek an investment for which there is an active secondary market.
- ▶ You are willing to hold the securities to maturity.
- ▶ You are comfortable with the creditworthiness of HSBC, as issuer of the securities.

### The securities may not be suitable for you if:

- ▶ You believe the Reference Return will be negative on the Final Valuation Date or that the Reference Return will not be sufficiently positive to provide you with your desired return.
- ▶ You are unwilling to invest in the securities based on the Maximum Cap of 12.00%, which may limit your return at maturity.
- ▶ You are unwilling to make an investment that is exposed to the negative Reference Return on a 1-to-1 basis for each percentage point that the Reference Return is below -10%.
- ▶ You seek an investment that provides some level of principal protection.
- ▶ You prefer the lower risk, and therefore accept the potentially lower returns, of conventional debt securities with comparable maturities issued by HSBC or another issuer with a similar credit rating.
- ▶ You prefer to receive the dividends or other distributions paid to holders of stocks comprising the Reference Asset Components, or the Reference Asset Components themselves, as applicable.
- ▶ You seek current income from your investment.
- ▶ You seek an investment for which there will be an active secondary market.
- ▶ You are unable or unwilling to hold the securities to maturity
- ▶ You are not willing or are unable to assume the credit risk associated with HSBC, as issuer of the securities.

## **RISK FACTORS**

We urge you to read the section “Risk Factors” beginning on page S-3 in the accompanying prospectus supplement, page PS-4 of the accompanying product supplement, page US3-1 of underlying supplement no. 3 and page US4-2 of underlying supplement no. 4. Investing in the securities is not equivalent to investing directly in any of the stocks comprising the Reference Asset Components or the Reference Asset Components themselves, as applicable. You should understand the risks of investing in the securities and should reach an investment decision only after careful consideration, with your advisors, of the suitability of the securities in light of your particular financial circumstances and the information set forth in this pricing supplement and the accompanying underlying supplement no. 3, underlying supplement no. 4, product supplement, prospectus supplement and prospectus.

In addition to the risks discussed below, you should review “Risk Factors” in the accompanying underlying supplement no. 3, the accompanying underlying supplement no. 4, the accompanying product supplement and the accompanying prospectus supplement, including the explanation of risks relating to the securities described in the following sections:

- ▶ “— Risks Relating to All Note Issuances” in the prospectus supplement;
- ▶ “— Additional Risks Relating to Notes with an Equity Security or Equity Index as the Reference Asset” in the prospectus supplement;
- ▶ “— Additional Risks Relating to Certain Notes with More than One Instrument Comprising the Reference Asset” in the prospectus supplement;
- ▶ “— Additional Risks Relating to Notes Linked to the Performance of Exchange-Traded Funds” in the product supplement;
- ▶ “— There are Risks Associated with Small Capitalization Stocks” in underlying supplement no. 3;
- ▶ “— Securities Prices Generally are Subject to Political, Economic, Financial, and Social Factors that Apply to the Markets in which they Trade and, to a Lesser Extent, Foreign Markets” in underlying supplement no. 4; and
- ▶ “— The Notes are Subject to Currency Exchange Risk” in underlying supplement no. 4.

You will be subject to significant risks not associated with conventional fixed-rate or floating-rate debt securities.

### **Your investment in the securities may result in a loss.**

You will be exposed to the decline in the Final Value from the Initial Value beyond the Buffer Value of -10%. If the Reference Asset declines by more than the Buffer Value, you will lose 1% of your investment for every 1% decline in the Reference Asset beyond the Buffer Value. Accordingly, if the Reference Return is below -10%, your Payment at Maturity will be less than the Principal Amount of your securities. You may lose up to 90% of your investment at maturity if the Reference Return is negative.

### **The appreciation of the securities is limited by the Maximum Cap.**

You will not participate in any appreciation in the value of the Reference Asset (as magnified by the Upside Participation Rate) beyond the Maximum Cap of 12.00%. You will not receive a return on the securities greater than the Maximum Cap.

### **Credit risk of HSBC USA Inc.**

The securities are senior unsecured debt obligations of the issuer, HSBC, and are not, either directly or indirectly, an obligation of any third party. As further described in the accompanying prospectus supplement and prospectus, the Notes will rank on par with all of the other unsecured and unsubordinated debt obligations of HSBC, except such obligations as may be preferred by operation of law. Any payment to be made on the securities, including any principal protection at maturity, depends on the ability of HSBC to satisfy its obligations as they come due. As a result, the actual and perceived creditworthiness of HSBC may affect the market value of the securities and, in the event HSBC were to default on its obligations, you may not receive the amounts owed to you under the terms of the securities.

### **The securities will not bear interest.**

As a holder of the securities, you will not receive periodic interest payments.

### **No interest or dividend payments or voting rights.**

As a holder of the securities, you will not receive interest payments, and you will not have voting rights or rights to receive cash dividends or other distributions or other rights that holders of the stocks comprising the Reference Asset Components or the Reference Asset Components themselves would have.

**Changes in the values of the Reference Asset Components may offset each other.**

Movements in the values of the Reference Asset Components may not correlate with each other. At a time when the value of one of the Reference Asset Components increases, the values of the other Reference Asset Components may not increase as much or may even decline. Therefore, in calculating the Final Value and therefore the Reference Return and Final Settlement Value, increases in the value of one or more of the Reference Asset Components may be moderated, or more than offset, by lesser increases or declines in the values of the other Reference Asset Components. As a result, the Final Settlement Value may be adversely affected even if the value of some of the Reference Asset Components increase during the term of the securities.

**An index fund and its underlying index are different.**

The performance of an index fund may not exactly replicate the performance of the respective underlying index, because such index fund will reflect transaction costs and fees that are not included in the calculation of the respective underlying index. It is also possible that an index fund may not fully replicate or may in certain circumstances diverge significantly from the performance of the respective underlying index due to the temporary unavailability of certain securities in the secondary market, the performance of any derivative instruments contained in such fund or due to other circumstances. An index fund may use futures contracts, options, swap agreements, currency forwards and repurchase agreements in seeking performance that corresponds to the respective underlying index and in managing cash flows.

**The Reference Asset is subject to management risk.**

The index fund included in the Reference Asset is not managed according to traditional methods of “active” investment management, which involve the buying and selling of securities based on economic, financial and market analysis and investment judgment. Instead, the index fund, utilizing a “passive” or indexing investment approach, attempts to approximate the investment performance of its underlying index by investing in a portfolio of securities that generally replicate the underlying index. Therefore, unless a specific security is removed from the underlying index, the index fund generally would not sell a security because the security’s issuer was in financial trouble. In addition, the index fund is subject to the risk that the investment strategy of the index fund’s investment adviser may not produce the intended results.

**There is limited anti-dilution protection.**

For certain events affecting shares of a Reference Asset Component, such as stock splits or extraordinary dividends, the calculation agent may make adjustments to the relevant Final Component Value that is an index fund which may affect your Final Settlement Value. However, the calculation agent is not required to make an adjustment for every corporate action which affects the shares of the relevant Reference Asset Component. If an event occurs that does not require the calculation agent to adjust the amount of the shares of the relevant Reference Asset Component, the market price of the securities and the Final Settlement Value may be materially and adversely affected.

**The securities are not insured by any governmental agency of the United States or any other jurisdiction.**

The securities are not deposit liabilities or other obligations of a bank and are not insured by the Federal Deposit Insurance Corporation or any other governmental agency or program of the United States or any other jurisdiction. An investment in the securities is subject to the credit risk of HSBC, and in the event that HSBC is unable to pay its obligations as they become due, you may not receive the full Payment at Maturity of the securities.

**Certain built-in costs are likely to adversely affect the value of the securities prior to maturity.**

While the Payment at Maturity described in this pricing supplement is based on the full Principal Amount of your securities, the original issue price of the securities includes the placement agent’s commission and the estimated cost of HSBC hedging its obligations under the securities. As a result, the price, if any, at which HSBC Securities (USA) Inc. will be willing to purchase securities from you in secondary market transactions, if at all, will likely be lower than the original issue price, and any sale prior to the Maturity Date could result in a substantial loss to you. The securities are not designed to be short-term trading instruments. Accordingly, you should be able and willing to hold your securities to maturity.

**The securities lack liquidity.**

The securities will not be listed on any securities exchange. HSBC Securities (USA) Inc. is not required to offer to purchase the securities in the secondary market, if any exists. Even if there is a secondary market, it may not provide enough liquidity to allow you to trade or sell the securities easily. Because other dealers are not likely to make a secondary market for the securities, the price at which you may be able to trade your securities is likely to depend on the price, if any, at which HSBC Securities (USA) Inc. is willing to buy the securities.



### Potential conflicts.

HSBC and its affiliates play a variety of roles in connection with the issuance of the securities, including acting as calculation agent and hedging our obligations under the securities. In performing these duties, the economic interests of the calculation agent and other affiliates of ours are potentially adverse to your interests as an investor in the securities. We will not have any obligation to consider your interests as a holder of the securities in taking any action that might affect the value of your securities.

### Uncertain tax treatment.

For a discussion of certain of the U.S. federal income tax consequences of your investment in a security, please see the discussion under "Certain U.S. Federal Income Tax Considerations" herein, the discussion under "Certain U.S. Federal Income Tax Considerations" in the accompanying product supplement and the discussion under "Certain U.S. Federal Income Tax Considerations" in the accompanying prospectus supplement.

### ILLUSTRATIVE EXAMPLES

The following table and examples are provided for illustrative purposes only and are hypothetical. They do not purport to be representative of every possible scenario concerning increases or decreases in the value of the Reference Asset relative to its Initial Value. We cannot predict the Final Value of the Reference Asset. The assumptions we have made in connection with the illustrations set forth below may not reflect actual events. You should not take this illustration or these examples as an indication or assurance of the expected performance of the Reference Asset to which your securities are linked or the return on your securities. With respect to the securities, the Final Settlement Value may be less than the amount that you would have received from a conventional debt security with the same stated maturity, including those issued by HSBC. The numbers appearing in the table below and following examples have been rounded for ease of analysis.

The table below illustrates the Payment at Maturity on a \$1,000 investment in securities for a hypothetical range of performance for the Reference Return from -100% to +100%. The following results are based solely on the assumptions outlined below. The "Hypothetical Return on the Security" as used below is the number, expressed as a percentage, that results from comparing the Payment at Maturity per \$1,000 Principal Amount of securities to \$1,000. The potential returns described here assume that your securities are held to maturity. You should consider carefully whether the securities are suitable to your investment goals. The following table and examples reflect the following:

- ▶ Principal Amount: \$1,000
- ▶ Upside Participation Rate: 200%
- ▶ Maximum Cap: 12.00%

Hypothetical Reference Return	Hypothetical Payment at Maturity	Hypothetical Return on the Security
100.00%	\$1,120.00	12.00%
80.00%	\$1,120.00	12.00%
60.00%	\$1,120.00	12.00%
40.00%	\$1,120.00	12.00%
20.00%	\$1,120.00	12.00%
15.00%	\$1,120.00	12.00%
10.00%	\$1,120.00	12.00%
6.00%	\$1,120.00	12.00%
5.00%	\$1,100.00	10.00%
2.00%	\$1,040.00	4.00%
1.00%	\$1,020.00	2.00%
<b>0.00%</b>	<b>\$1,000.00</b>	<b>0.00%</b>
-1.00%	\$1,000.00	0.00%
-2.00%	\$1,000.00	0.00%
-5.00%	\$1,000.00	0.00%
-10.00%	\$1,000.00	0.00%
-15.00%	\$950.00	-5.00%
-20.00%	\$900.00	-10.00%
-30.00%	\$800.00	-20.00%
-40.00%	\$700.00	-30.00%
-60.00%	\$500.00	-50.00%
-80.00%	\$300.00	-70.00%
-100.00%	\$0.00	-90.00%



The following examples indicate how the Final Settlement Value would be calculated with respect to a hypothetical \$1,000 investment in the securities.

**Example 1: The Reference Return is 5.00%.**

Reference Return:	5.00%
<b>Final Settlement Value:</b>	<b>\$1,100.00</b>

Because the Reference Return is positive, and such Reference Return multiplied by the Upside Participation Rate is less than the Maximum Cap, the Final Settlement Value would be \$1,100.00 per \$1,000 Principal Amount of securities calculated as follows:

$$\begin{aligned} & \$1,000 + (\$1,000 \times \text{Reference Return} \times \text{Upside Participation Rate}) \\ &= \$1,000 + (\$1,000 \times 5.00\% \times 200\%) \\ &= \$1,100.00 \end{aligned}$$

Example 1 shows that you will receive the return of your principal investment plus a return equal to the Reference Return multiplied by 200% when such Reference Return is positive and if such amount is equal to or less than the Maximum Cap.

**Example 2: The Reference Return is 10.00%.**

Reference Return:	10.00%
<b>Final Settlement Value:</b>	<b>\$1,120.00</b>

Because the Reference Return is positive, and such Reference Return multiplied by the Upside Participation Rate is greater than the Maximum Cap, the Final Settlement Value would be \$1,120.00 per \$1,000 Principal Amount of securities calculated as follows:

$$\begin{aligned} & \$1,000 + (\$1,000 \times \text{Maximum Cap}) \\ &= \$1,000 + (\$1,000 \times 12.00\%) \\ &= \$1,120.00 \end{aligned}$$

Example 2 shows that you will receive the return of your principal investment plus a return equal to the Maximum Cap when the Reference Return is positive and if such Reference Return multiplied by 200% exceeds the Maximum Cap.

**Example 3: The Reference Return is -5.00%.**

Reference Return:	-5.00%
<b>Final Settlement Value:</b>	<b>\$1,000.00</b>

Because the Reference Return is less than zero but greater than the Buffer Value, the Final Settlement Value would be \$1,000.00 per \$1,000 Principal Amount of securities (a zero return).

**Example 4: The Reference Return is -30%.**

Reference Return:	-30.00%
<b>Final Settlement Value:</b>	<b>\$800.00</b>

Here, the Reference Return is -30.00%. Because the Reference Return is less than the Buffer Value of -10%, the Final Settlement Value would be \$800.00 per \$1,000 Principal Amount of securities calculated as follows:

$$\begin{aligned} & \$1,000 + [\$1,000 \times (\text{Reference Return} + 10\%)] \\ &= \$1,000 + [\$1,000 \times (-30.00\% + 10\%)] \\ &= \$800.00 \end{aligned}$$

Example 4 shows that you will lose 1% of the Principal Amount of your securities for every 1% decline in the Reference Asset beyond -10%. YOU MAY LOSE UP TO 90% OF THE PRINCIPAL AMOUNT OF YOUR SECURITIES.

## INFORMATION RELATING TO THE REFERENCE ASSET

### The S&P 500® Index

#### Description of the SPX

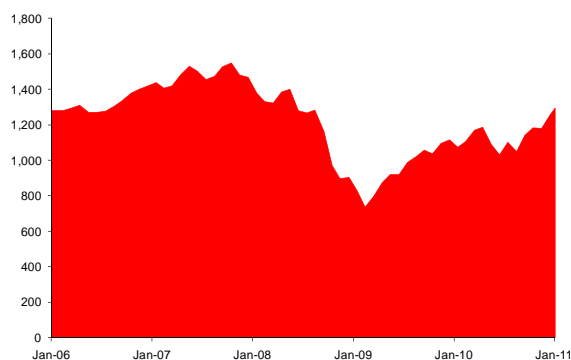
The SPX is a capitalization-weighted index of 500 U.S. stocks. It is designed to measure performance of the broad domestic economy through changes in the aggregate market value of 500 stocks representing all major industries.

The top 5 industry groups by market capitalization as of 1/14/11 were: Information Technology, Financials, Energy, Industrials and Health Care.

***For more information about the SPX, see “The S&P 500® Index” on page US3-4 of the accompanying underlying supplement no. 3.***

#### Historical Performance of the SPX

The following graph sets forth the historical performance of the SPX based on the monthly historical closing levels from January 31, 2006 through January 18, 2011 (using January 18, 2011 as the monthly historical closing level for January 2011). The closing level for the SPX on January 18, 2011 was 1,295.02. We obtained the closing levels below from Bloomberg Professional® service. We make no representation or warranty as to the accuracy or completeness of the information obtained from Bloomberg Professional® service.



The historical levels of the SPX should not be taken as an indication of future performance, and no assurance can be given as to the closing level of the SPX on the Final Valuation Date.

### The Russell 2000® Index

#### Description of the RTY

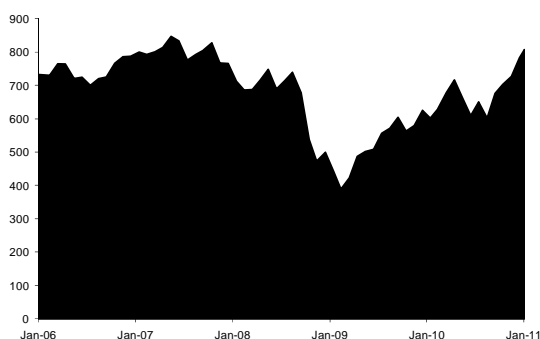
RTY is designed to track the performance of the small capitalization segment of the United States equity market. All 2,000 stocks are traded on the New York Stock Exchange or NASDAQ, and RTY consists of the smallest 2,000 companies included in the Russell 3000® Index. The Russell 3000® Index is composed of the 3,000 largest United States companies as determined by market capitalization and represents approximately 98% of the United States equity market.

The top 5 industry groups by market capitalization as of 12/31/10 were: Financial Services, Technology, Consumer Discretionary, Producer Durables and Health Care.

***For more information about the RTY, see “The Russell 2000® Index” on page US3-8 of the accompanying underlying supplement no. 3.***

#### Historical Performance of the RTY

The following graph sets forth the historical performance of the RTY based on the monthly historical closing levels from January 31, 2006 through January 18, 2011 (using January 18, 2011 as the monthly historical closing level for January 2011). The closing level for the RTY on January 18, 2011 was 807.56. We obtained the closing levels below from Bloomberg Professional® service. We make no representation or warranty as to the accuracy or completeness of the information obtained from Bloomberg Professional® service.



The historical levels of the RTY should not be taken as an indication of future performance, and no assurance can be given as to the closing level of the RTY on the Final Valuation Date.

## The iShares® MSCI EAFE Index Fund

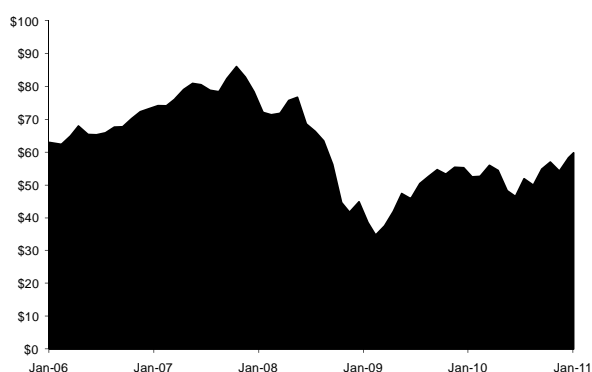
### Description of the EFA

The EFA seeks investment results that correspond generally to the price and yield performance, before fees and expenses, of publicly traded securities in the European, Australasian, and Far Eastern markets, as measured by the MSCI EAFE® Index, which is the Underlying Index of the EFA. As of January 18, 2011, the MSCI EAFE® Index consisted of the following 22 component country indices: Australia, Austria, Belgium, Denmark, Finland, France, Germany, Greece, Hong Kong, Ireland, Israel, Italy, Japan, Netherlands, New Zealand, Norway, Portugal, Singapore, Spain, Sweden, Switzerland, and the United Kingdom.

**For more information about the EFA, see “The iShares® MSCI EAFE Index Fund” on page US4-25 of the accompanying underlying supplement no. 4.**

### Historical Performance of the EFA

The following graph sets forth the historical performance of the EFA based on the monthly historical closing prices from January 31, 2006 through January 18, 2011 (using January 18, 2011 as the monthly historical closing price for January 2011). The closing price for the EFA on January 18, 2011 was \$59.84. We obtained the closing prices below from Bloomberg Professional® service. We make no representation or warranty as to the accuracy or completeness of the information obtained from Bloomberg Professional® service. The historical prices set forth in the graph and table below have been adjusted for a 3-for-1 stock split that went effective on June 9, 2005.



The historical prices of the EFA should not be taken as an indication of future performance, and no assurance can be given as to the closing price of the EFA on the Final Valuation Date.

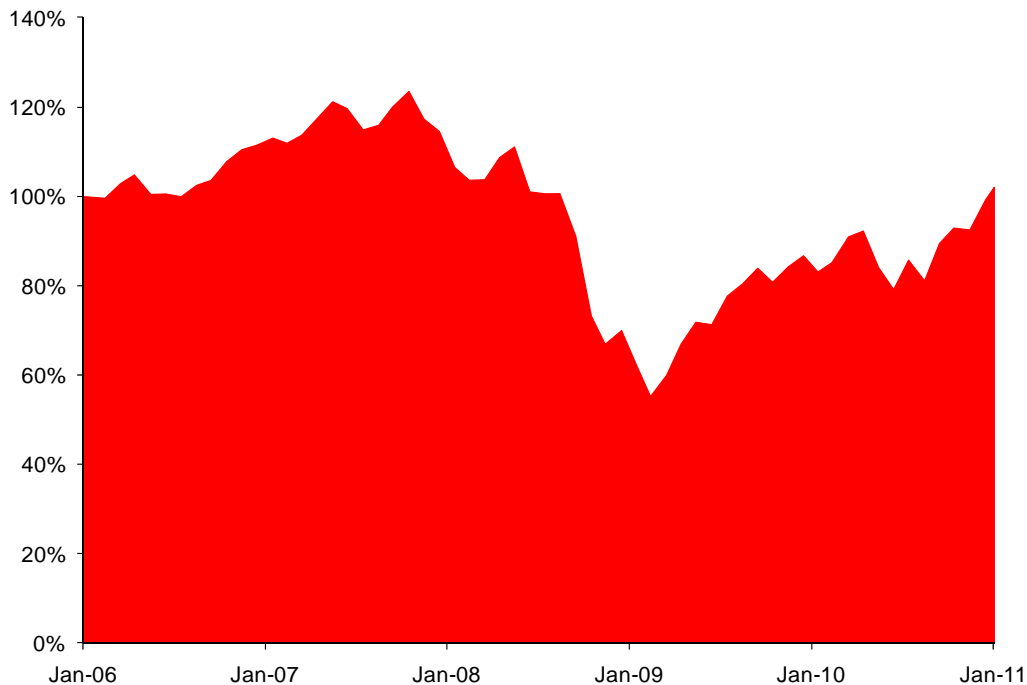
<u>Quarter Begin</u>	<u>Quarter End</u>	<u>Quarterly High</u>	<u>Quarterly Low</u>	<u>Quarterly Close</u>
1/3/2006	3/31/2006	\$65.52	\$60.25	\$64.99
4/3/2006	6/30/2006	\$70.65	\$59.40	\$65.35
7/3/2006	9/29/2006	\$68.52	\$60.94	\$67.78
10/2/2006	12/29/2006	\$74.66	\$67.61	\$73.26
1/3/2007	3/30/2007	\$77.18	\$70.95	\$76.27
4/2/2007	6/29/2007	\$81.79	\$76.05	\$80.63
7/2/2007	9/28/2007	\$85.50	\$67.99	\$82.56
10/1/2007	12/31/2007	\$86.49	\$78.00	\$78.50
1/2/2008	3/31/2008	\$79.22	\$65.63	\$71.90
4/1/2008	6/30/2008	\$78.76	\$68.06	\$68.70
7/1/2008	9/30/2008	\$68.39	\$52.36	\$56.30
10/1/2008	12/31/2008	\$56.42	\$35.53	\$44.87
1/2/2009	3/31/2009	\$45.61	\$31.56	\$37.59
4/1/2009	6/30/2009	\$49.18	\$37.28	\$45.81
7/1/2009	9/30/2009	\$56.31	\$43.49	\$54.70
10/1/2009	12/31/2009	\$57.66	\$52.42	\$55.30
1/4/2010	3/31/2010	\$58.00	\$49.94	\$56.00
4/1/2010	6/30/2010	\$58.08	\$45.86	\$46.51
7/1/2010	9/30/2010	\$55.81	\$46.45	\$54.92
10/1/2010	12/31/2010	\$59.50	\$56.72	\$58.23
1/3/2011*	1/18/2011*	\$59.95	\$56.72	\$59.84

\* As of the date of this pricing supplement available information for the first calendar quarter of 2011 includes data for the period from January 3, 2011 through January 18, 2011. Accordingly, the “Quarterly High,” “Quarterly Low” and “Quarterly Close” data indicated are for this shortened period only and do not reflect complete data for the first calendar quarter of 2011. The closing price of the EFA on January 18, 2011 was \$59.84

## The SPX/RTY/EFA Basket

The following graph illustrates the hypothetical monthly historical performance of the SPX/RTY/EFA Basket from January 31, 2006 through January 18, 2011 (using January 18, 2011 as the monthly historical closing value for January 2011) based on information from Bloomberg Professional® service, if the level of the Basket was made to equal 100 on January 31, 2006. The hypothetical historical performance reflects the performance the Basket would have exhibited based on (i) the actual historical performance of the Reference Asset Components and (ii) the assumption that no Potential Adjustment Event occurred from January 31, 2006 through January 18, 2011 for any Reference Asset Component. Neither the hypothetical historical performance of the Basket nor the actual historical performance of the Reference Asset Components should be taken as indications of future performance.

We cannot give you assurance that the performance of the Basket will result in the return of your initial investment. You may lose up to 90% of your investment.



## FINAL VALUATION DATE AND MATURITY DATE

If the Final Valuation Date is not a scheduled trading day for any Reference Asset Component, then the Final Valuation Date for such Reference Asset Component will be the next succeeding day that is a scheduled trading day (as defined in the relevant underlying supplement with respect to each Reference Asset Component) for such Reference Asset Component. For each Reference Asset Component, the calculation agent will determine whether a market disruption event (as defined in the relevant underlying supplement with respect to each Reference Asset Component) exists on the Final Valuation Date with respect to such Reference Asset Component independent from other Reference Asset Components; therefore a market disruption event may exist for certain Reference Asset Components and not exist for other Reference Asset Components. If a market disruption event exists for a Reference Asset Component on the Final Valuation Date, then the Final Valuation Date for such Reference Asset Component will be the next scheduled trading day for which there is no market disruption event for such Reference Asset Component. If such market disruption event continues for five consecutive scheduled trading days, then that fifth scheduled trading day will nonetheless be the Final Valuation Date for such Reference Asset Component, and the Final Component Value with respect to such Reference Asset Component will be determined (1) with respect to a Reference Asset Component that is an index, by means of the formula for and method of calculating such index which applied just prior to the market disruption event, using the relevant exchange's traded or quoted price of each stock or other security included in such index (or if an event giving rise to a market disruption event has occurred with respect to a stock or other security in such index and is continuing on that fifth scheduled trading day, the calculation agent's good faith estimate of the value for that stock or other security), or (2) with respect to a Reference Asset Component that is an index fund, by the calculation agent, in its sole discretion, using its estimate of the exchange traded prices for such index fund that would have prevailed but for that market disruption event. For the avoidance of doubt, if no market disruption event exists with respect to a Reference Asset Component on the originally scheduled Final Valuation Date, the determination of such Reference Asset Component's Final Component Value will be made on the originally scheduled Final Valuation Date, irrespective of the existence of a market disruption event with respect to any other Reference Asset

Component. If the Final Valuation Date for any Reference Asset Component is postponed, then the Maturity Date will also be postponed to the third business day following the latest of such postponed Final Valuation Dates.

## **EVENTS OF DEFAULT AND ACCELERATION**

If the securities have become immediately due and payable following an Event of Default (as defined in the accompanying prospectus) with respect to the securities, the calculation agent will determine the accelerated Payment at Maturity due and payable in the same general manner as described in “Payment at Maturity” in this pricing supplement. In such a case, the third scheduled trading day for all of the Reference Asset Components immediately preceding the date of acceleration will be used as the Final Valuation Date for purposes of determining the accelerated Reference Asset Component Return for each Reference Asset Component. If a market disruption event exists with respect to a Reference Asset Component on that scheduled trading day, then the accelerated Final Valuation Date will be postponed for up to five scheduled trading days (in the same general manner used for postponing the originally scheduled Final Valuation Date). The accelerated Maturity Date will be the fifth business day following such accelerated postponed Final Valuation Date.

For more information, see “Description of Debt Securities — Events of Default” in the accompanying prospectus.

## **SUPPLEMENTAL PLAN OF DISTRIBUTION (CONFLICTS OF INTEREST)**

We have appointed HSBC Securities (USA) Inc., an affiliate of HSBC, as the agent for the sale of the securities. Pursuant to the terms of a distribution agreement, HSBC Securities (USA) Inc. will purchase the securities from HSBC for distribution to other registered broker dealers or will offer the securities directly to investors. HSBC Securities (USA) Inc. will offer the securities at the offering price set forth on the cover page of this pricing supplement and will receive underwriting discounts and commissions of 0.625%, or \$6.25, per \$1,000 Principal Amount of securities.

An affiliate of HSBC has paid or may pay in the future an amount to broker dealers in connection with the costs of the continuing implementation of systems to support these securities.

In addition, HSBC Securities (USA) Inc. or another of its affiliates or agents may use this pricing supplement in market-making transactions after the initial sale of the securities, but is under no obligation to do so and may discontinue any market-making activities at any time without notice.

See “Supplemental Plan of Distribution” on page S-52 in the prospectus supplement.

## **CERTAIN U.S. FEDERAL INCOME TAX CONSIDERATIONS**

There is no direct legal authority as to the proper tax treatment of the securities, and therefore significant aspects of the tax treatment of the securities are uncertain as to both the timing and character of any inclusion in income in respect of the securities. Under one approach, a security should be treated as a pre-paid forward or other executory contract with respect to the Reference Asset. We intend to treat the securities consistent with this approach. Pursuant to the terms of the securities, you agree to treat the securities under this approach for all U.S. federal income tax purposes. Notwithstanding any disclosure in the accompanying product supplement to the contrary, our special U.S. tax counsel in this transaction is Sidley Austin LLP. Subject to the limitations described therein, and based on certain factual representations received from us, in the opinion of our special U.S. tax counsel, Sidley Austin LLP, it is reasonable to treat a security as a pre-paid forward or other executory contract with respect to the Reference Asset. Pursuant to this approach and subject to the discussion below regarding “constructive ownership transactions,” we do not intend to report any income or gain with respect to the securities prior to their maturity or an earlier sale or exchange and we intend to treat any gain or loss upon maturity or an earlier sale or exchange as long-term capital gain or loss, provided that you have held the security for more than one year at such time for U.S. federal income tax purposes.

Despite the foregoing, U.S. holders (as defined under “Certain U.S. Federal Income Tax Considerations” in the accompanying prospectus supplement) should be aware that the Internal Revenue Code of 1986, as amended (the “Code”) contains a provision, Section 1260 of the Code, which sets forth rules which are applicable to what it refers to as “constructive ownership transactions.” Due to the manner in which it is drafted, the precise applicability of Section 1260 of the Code to any particular transaction is often uncertain. In general, a “constructive ownership transaction” includes a contract under which an investor will receive payment equal to or credit for the future value of any equity interest in a regulated investment company (such as shares of the EFA). Under the “constructive ownership” rules, if an investment in the securities is treated as a “constructive ownership transaction,” any long-term capital gain recognized by a U.S. holder in respect of a security will be recharacterized as ordinary income to the extent such gain exceeds the amount of “net underlying long-term capital gain” (as defined in Section 1260 of the Code) of the U.S. holder (the “Excess Gain”). In addition, an interest charge will also apply to any deemed underpayment of tax in respect of any Excess Gain to the extent such gain would have resulted in gross income inclusion for the U.S. holder in taxable years prior to the taxable year of the sale, exchange or maturity of the security.

(assuming such income accrued at a constant rate equal to the applicable federal rate as of the date of sale, exchange or maturity of the security).

Although the matter is not clear, there exists a risk that an investment in the securities will be treated as a “constructive ownership transaction.” If such treatment applies, it is not entirely clear to what extent any long-term capital gain recognized by a U.S. holder in respect of a security will be recharacterized as ordinary income. Accordingly, U.S. holders should consult their tax advisors regarding the potential application of the “constructive ownership” rules.

We will not attempt to ascertain whether the issuer of any stock included in, or owned by, one or more of the Reference Asset Components would be treated as either a “passive foreign investment company” (“PFIC”) or a United States real property holding corporation (“USRPHC”), both as defined for U.S. federal income tax purposes. In the event that the issuer of any stock included in, or owned by, one or more of the Reference Asset Components were treated as a PFIC or USRPHC, certain adverse U.S. federal income tax consequences might apply. You should refer to information filed with the SEC and other authorities by the issuers of stock included in, or owned by, the Reference Asset Components and consult your tax advisor regarding the possible consequences to you in the event that one or more issuers of stock included in, or owned by, one or more of the Reference Asset Components is or becomes a PFIC or USRPHC.

For a discussion of certain of the U.S. federal income tax consequences of your investment in a security, please see the discussion under “Certain U.S. Federal Income Tax Considerations” in the accompanying product supplement and the discussion under “Certain U.S. Federal Income Tax Considerations” in the accompanying prospectus supplement.

## TABLE OF CONTENTS

### Pricing supplement

General	PS-4
Payment at Maturity	PS-4
Investor Suitability	PS-5
Risk Factors	PS-6
Illustrative Examples	PS-8
Information Relating to the Reference Asset	PS-10
Final Valuation Date and Maturity Date	PS-12
Events of Default and Acceleration	PS-13
Supplemental Plan of Distribution (Conflicts of Interest)	PS-13
Certain U.S. Federal Income Tax Considerations	PS-13

### Underlying Supplement No. 3

Risk Factors	US3-1
The S&P 500 <sup>®</sup> Index	US3-4
The Russell 2000 <sup>®</sup> Index	US3-8
The Dow Jones Industrial Average <sup>SM</sup>	US3-11
The Hang Seng China Enterprises Index <sup>®</sup>	US3-13
The Hang Seng <sup>®</sup> Index	US3-15
The Korea Stock Price Index 200	US3-17
MSCI Indices	US3-20
The Dow Jones EURO STOXX 50 <sup>®</sup> Index	US3-24
The PHLX Housing Sector <sup>SM</sup> Index	US3-26
The TOPIX <sup>®</sup> Index	US3-30
The NASDAQ-100 Index <sup>®</sup>	US3-33
S&P BRIC 40 Index	US3-37
The Nikkei 225 Index	US3-40
The FTSE <sup>TM</sup> 100 Index	US3-42
Other Components	US3-44
Additional Terms of the Notes	US3-44

### Underlying Supplement No. 4

Risk Factors	US4-2
The DIAMONDS <sup>®</sup> Trust, Series 1	US4-9
The POWERSHARES QQQ TRUST <sup>SM</sup> , SERIES 1	US4-12
The iShares <sup>®</sup> MSCI Mexico Investable Market Index Fund	US4-14
The iShares <sup>®</sup> MSCI Brazil Index Fund	US4-19
The iShares <sup>®</sup> MSCI Emerging Markets Index Fund	US4-22
The iShares <sup>®</sup> MSCI EAFE Index Fund	US4-25
The SPDR Trust Series 1	US4-27
The Market Vectors Gold Miners ETF	US4-26
The Oil Service HOLDERS <sup>SM</sup> Trust	US4-30
The iShares <sup>®</sup> Dow Jones U.S. Real Estate Index Fund	US4-32
The iShares <sup>®</sup> FTSE/Xinhua China 25 Index Fund	US4-36
The iShares <sup>®</sup> S&P Latin America 40 Index Fund	US4-39
The Financial Select Sector SPDR <sup>®</sup> Fund	US4-42
The Semiconductor HOLDERS <sup>SM</sup> Trust	US4-46
The iShares <sup>®</sup> Dow Jones Transportation Average Index Fund	US4-48
The Energy Select SPDR <sup>®</sup> Fund	US4-50
The Health Care Select SPDR <sup>®</sup> Fund	US4-53
Other Components	US4-56
Additional Terms of the Notes	US4-56

### Product Supplement

Notice to Investors	PS-1
Product Supplement Summary	PS-1
Risk Factors	PS-4
Pricing Supplement Overview	PS-7
Valuation of the Notes	PS-7
Hypothetical Examples	PS-10
Specific Terms of the Notes	PS-19
Certain U.S. Federal Income Tax Considerations	PS-24
Events of Default and Acceleration	PS-25
Information Regarding the Reference Asset and Reference Issuers	PS-25
Certain ERISA Considerations	PS-25
Validity of the Notes	PS-25

### Prospectus Supplement

Risk Factors	S-3
Pricing Supplement	S-16
Description of Notes	S-16
Sponsors or Issuers and Reference Asset	S-37
Use of Proceeds and Hedging	S-37
Certain ERISA	S-38
Certain U.S. Federal Income Tax Considerations	S-39
Supplemental Plan of Distribution	S-52

### Prospectus

About this Prospectus	2
Special Note Regarding Forward-Looking Statements	2
HSBC USA Inc.	3
Use of Proceeds	3
Description of Debt Securities	4
Description of Preferred Stock	16
Description of Warrants	22
Description of Purchase Contracts	26
Description of Units	29
Book-Entry Procedures	32
Limitations on Issuances in Bearer Form	36
Certain U.S. Federal Income Tax Considerations Relating to Debt Securities	37
Plan of Distribution	52
Notice to Canadian Investors	54
Certain ERISA Matters	58
Where You Can Find More Information	59
Legal Opinions	59
Experts	59

You should only rely on the information contained in this pricing supplement, any accompanying underlying supplement, product supplement, prospectus supplement and prospectus. We have not authorized anyone to provide you with information or to make any representation to you that is not contained in this pricing supplement, any accompanying underlying supplement, product supplement, prospectus supplement and prospectus. If anyone provides you with different or inconsistent information, you should not rely on it. This pricing supplement, any accompanying underlying supplement, product supplement, prospectus supplement and prospectus are not an offer to sell these securities, and these documents are not soliciting an offer to buy these securities, in any jurisdiction where the offer or sale is not permitted. You should not, under any circumstances, assume that the information in this pricing supplement, any accompanying underlying supplement, product supplement, prospectus supplement and prospectus is correct on any date after their respective dates.

## HSBC USA Inc.

## \$3,079,000 Buffered Accelerated Market Participation Securities

## January 18, 2011

## PRICING SUPPLEMENT