



March 28, 2017

Dear Fellow Stockholders:

It is my pleasure to invite you to attend our Annual Meeting of Stockholders. The meeting will be held on May 11, 2017, at 10:00 a.m. local time at Hotel Teatro, 1100 14th Street, Denver, CO 80202.

The business to be conducted at the meeting is set forth in the formal notice of annual meeting of stockholders and proxy statement that accompany this letter. At the meeting we will also report on the Company's performance and respond to questions.

Your vote is important. Whether or not you plan to attend the meeting, we urge you to vote your shares electronically through the Internet, by telephone or, if you have requested and received a paper copy of the proxy statement, by completing, signing and returning the paper proxy card enclosed with the proxy statement. Voting through the Internet or by telephone will eliminate the need to return your proxy card.

Sincerely,
UDR, INC.

A handwritten signature in black ink, reading "James D. Klingbeil". The signature is fluid and cursive, with the first letters of the first and last names being capitalized and prominent.

JAMES D. KLINGBEIL
Chairman of the Board of Directors

UDR, Inc.

1745 Shea Center Drive, Suite 200, Highlands Ranch, Colorado 80129-1540
Tel: 720.283.6120 Fax: 720.283.2451



NOTICE OF 2017 ANNUAL MEETING OF STOCKHOLDERS

MARCH 28, 2017

DATE AND TIME: May 11, 2017, at 10:00 a.m. local time

PLACE: Hotel Teatro, 1100 14th Street, Denver, CO 80202

ITEMS OF BUSINESS:

1. To elect ten directors to serve until the next annual meeting of stockholders or until their successors are elected and qualified.
2. To ratify the appointment of Ernst & Young LLP to serve as independent registered public accounting firm for the year ending December 31, 2017.
3. To vote to approve, on an advisory basis, the compensation of our named executive officers disclosed in this proxy statement.
4. To vote, on an advisory basis, on the frequency of holding an advisory vote to approve the compensation of our named executive officers.
5. To transact such other business as may properly come before the meeting and any adjournment or postponement of the meeting.

RECORD DATE: Monday, March 20, 2017. UDR stockholders of record as of the close of business on that date are entitled to vote at the meeting.

NOTICE: On or about March 28, 2017, we intend to mail to our stockholders of record a notice containing instructions on how to access our 2017 proxy statement and our annual report for the year ended December 31, 2016, and how to vote online. The notice also provides instructions on how you can request a paper copy of these documents if you desire, and how you can enroll in e-delivery. If you received your annual meeting materials via email, the email contains voting instructions and links to our annual report and proxy statement on the Internet.

PROXY VOTING: Your vote is important. Whether or not you plan to attend the meeting, we urge you to vote your shares electronically through the Internet, by telephone or, if you have requested and received a paper copy of the proxy statement, by completing, signing and returning the paper proxy card enclosed with the proxy statement.

By Order of the Board of Directors

A handwritten signature in black ink, appearing to read "Warren L. Troupe".

WARREN L. TROUPE
*Senior Executive Vice President
and Corporate Secretary*

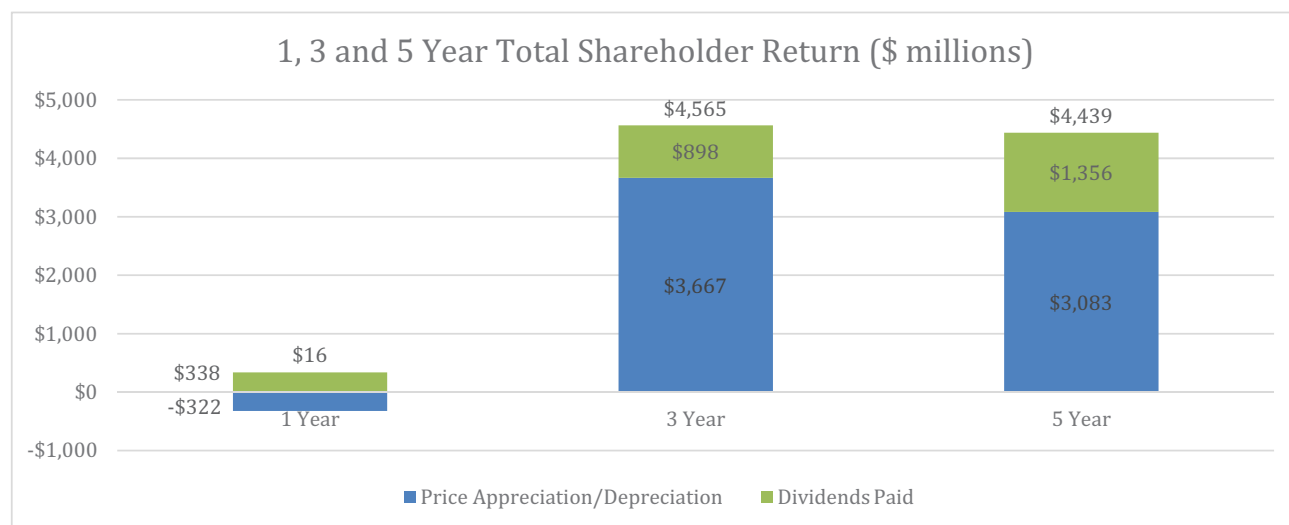
Important Notice Regarding the Availability of Proxy Materials for UDR, Inc.'s Annual Meeting of Stockholders to be held on May 11, 2017. This Notice of Annual Meeting and Proxy Statement and UDR, Inc.'s Annual Report/Form 10-K for the year ended December 31, 2016 are available on the Internet at the following website: www.proxyvote.com.

2017 PROXY STATEMENT HIGHLIGHTS

2016 Performance Highlights

1, 3 and 5 Year Total Shareholder Return as of December 31, 2016

	1-Year	3-Year	5-Year
UDR	0.27%	73.25%	73.26%
FTSE Apartment REIT Index	2.86%	67.24%	67.76%
FTSE NAREIT Equity Index	8.52%	45.74%	76.30%
S&P 500	11.96%	29.57%	98.18%



177th Consecutive Dividend Paid

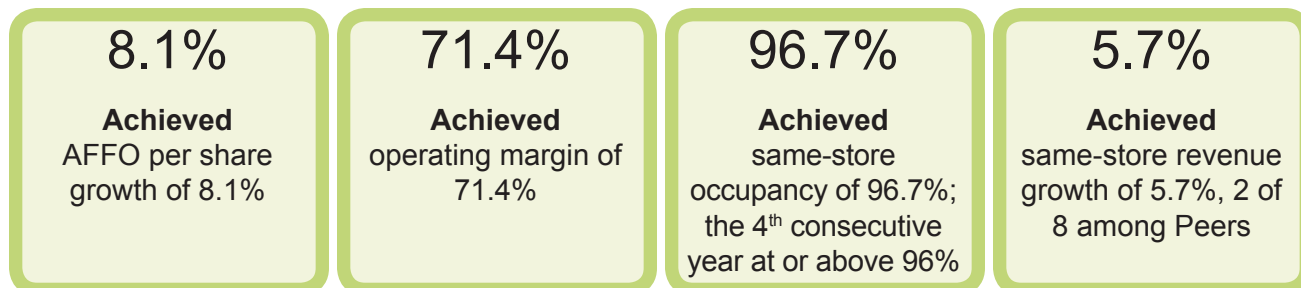
Our January 2017 dividend represented our 177th consecutive quarterly dividend paid. We are committed to returning value to our shareholders and have increased our dividend 7.9% annually over the past 3 years.

177	Consecutive quarterly dividends paid
7.9%	3-year average dividend per share growth
9.7%	3-year average AFFO per share growth

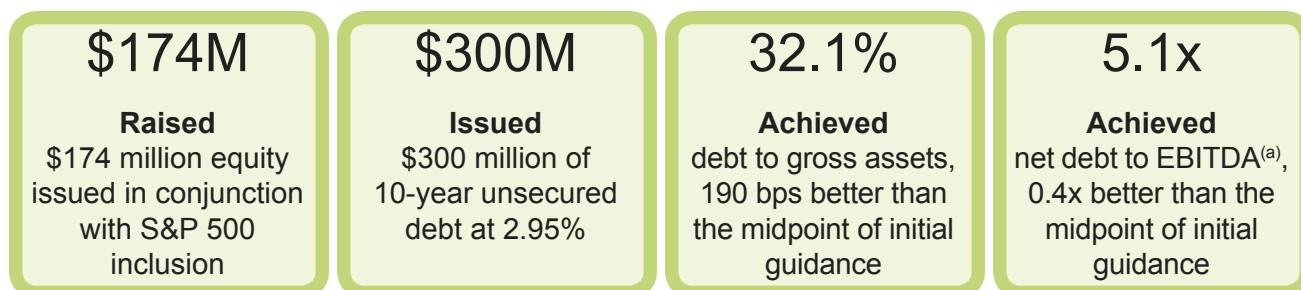
Improvement of our Five Strategic Objectives

- Our 2016 results consisted of improvement across all five of our strategic objectives, which are: 1) increase cash flow to support dividend growth, 2) maintain a flexible / strong balance sheet, 3) strengthen the quality of our portfolio, 4) capital allocation and 5) create a great place to work and live. Below is a summary of our results categorized by objective.

1. Increase Cash Flow to Support Dividend Growth



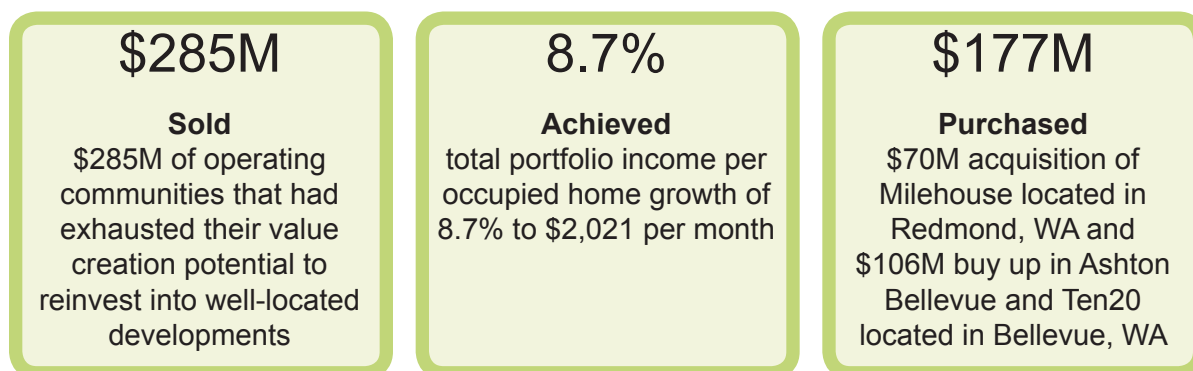
2. Flexible / Strong Balance Sheet



*We present reconciliations of certain non-GAAP financial measures to their most directly comparable US generally accepted accounting principles (GAAP) measures in "Item 7. Management's Discussion and Analysis of Financial Condition and Results of Operations - Apartment Community Operations" in our 2016 Annual Report, including reconciliations of net income/loss reported under GAAP to NOI, FFO, FFO as Adjusted and AFFO, as well as additional information about non-GAAP measures.

^(a) We present reconciliations of these non-GAAP financial measures to their most directly comparable GAAP measures, as well as additional information, in "Definitions" on page 76.

3. Strengthen Quality of Our Portfolio



4. Capital Allocation

\$913M

Advanced
development pipeline
and its \$217M pro-rata
share of the completed,
non-stabilized
development projects.
In total, \$19M of
incremental AFFO

\$445M

Completed
construction on four West
Coast Development JV
communities located
in Anaheim, CA, Los
Angeles, CA and
Seattle, WA

\$217M

Completed
construction on MetLife
Development JV
communities located in
San Francisco, CA and
Los Angeles, CA

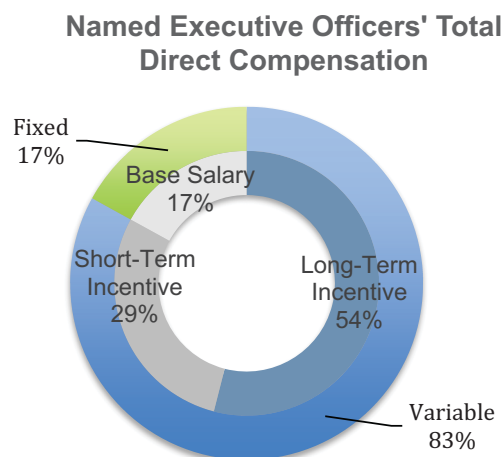
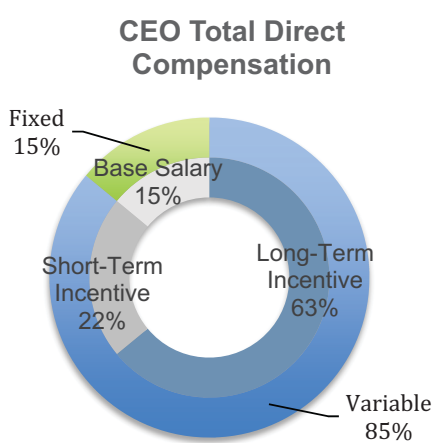
5. A Great Place to Work and Live

- UDR strives to create a great place to both work and live. We measure our success of this strategic objective through associate and resident online surveys. During 2016 we increased both our associate engagement scores and our resident satisfaction scores compared to the previous year.

Executive Compensation Highlights

Say-on-pay approved every year since it was first introduced in 2011; over the last three years, stockholder support for the vote on executive compensation has averaged 91.4%.

Focus on Variable Pay Linked to Performance and Equity-Based Compensation



Focus on Performance Based Compensation

2016 SHORT-TERM INCENTIVE COMPENSATION: PERFORMANCE METRICS	
✓	FFO as Adjusted per share
✓	Same-Store Revenues <i>Percentile ranking of public apartment REITs by market</i>
✓	Development/Redevelopment FFO <i>Calculated as NOI plus capitalized interest</i>
✓	Net Financial Funding Requirements
✓	Total Transactions <i>Acquisitions/Sales/Development/Redevelopment</i>

2016 LONG-TERM INCENTIVE COMPENSATION: PERFORMANCE METRICS	
33.3%	FFO as Adjusted Growth versus Beginning of Year Guidance
66.7%	3-Year Total Shareholder Return <i>UDR TSR relative to Peer Median TSR</i>

Our focus on equity-based compensation together with our robust CEO stock ownership guideline of 6x base salary assists in creating long-term alignment with our stockholders.

Corporate Governance Highlights

Stockholder Engagement

In 2016 we had over 130 meetings with our investors, representing ownership of more than 69% of our actively managed outstanding common stock.

Proxy Access

Effective May 12, 2016, the board adopted amendments to the Company's Amended and Restated Bylaws to implement a proxy access provision, which permits:

1 to 20

A stockholder (or a group of up to 20 stockholders)

3% / 3-years

Owning 3% or more of our outstanding common stock continuously for at least three years

20% of the Board

To nominate and include in our proxy materials director candidates constituting up to 20% of the board, if the nominee(s) satisfy the requirements specified in our Amended and Restated Bylaws

Majority Voting

The Company's Amended and Restated Bylaws specify a majority voting standard in uncontested director elections, which incorporates a director resignation policy for any director who does not receive the requisite vote.

Director Succession Planning

We remain focused on refreshing the membership of the board. Over the last several years, we have added new independent directors to the board, most recently including the addition of Clint D. McDonnough in 2016, Mary Ann King in 2015 and Robert A. McNamara and Mark R. Patterson in 2014.

TABLE OF CONTENTS

	<u>PAGE</u>
PROXY SUMMARY	
PROPOSAL NO. 1 ELECTION OF DIRECTORS	1
Vote Required and Board of Directors' Recommendation	11
CORPORATE GOVERNANCE MATTERS	12
Corporate Governance Overview	12
Identification and Selection of Nominees for Director	13
Director Rotation and Retirement	15
Director Independence	15
Director Responsibilities and Obligations	16
Board Leadership Structure and Committees	17
Role of Compensation Committee and Compensation Consultants	18
Board of Directors and Committee Meetings	18
The Role of the Board in Risk Oversight	19
Communicating with the Board	20
COMPENSATION OF DIRECTORS	21
Director Compensation Table	21
Director Compensation Table Discussion	21
SECURITY OWNERSHIP OF CERTAIN BENEFICIAL OWNERS AND MANAGEMENT	24
EXECUTIVE OFFICERS	26
EXECUTIVE COMPENSATION	27
Compensation Discussion and Analysis	27
Compensation Committee Report	56
Compensation of Executive Officers	57
Employment and Other Agreements	62
Post-Employment Compensation — Severance, Change of Control and Other Arrangements	62
Compensation Risks	63
Transactions with Related Persons	64
Equity Compensation Plan Information	64
AUDIT COMMITTEE REPORT	65
AUDIT MATTERS	66
Audit Fees	66
Pre-Approval Policies and Procedures	66
PROPOSAL NO. 2 RATIFICATION OF APPOINTMENT OF INDEPENDENT AUDITORS	67
Vote Required and Board of Directors' Recommendation	67
PROPOSAL NO. 3 ADVISORY VOTE ON EXECUTIVE COMPENSATION	68
Vote Required and Board of Directors' Recommendation	68
PROPOSAL NO. 4 ADVISORY VOTE ON THE FREQUENCY OF AN ADVISORY VOTE ON EXECUTIVE COMPENSATION	69
Vote Required and Board of Directors' Recommendation	69
FREQUENTLY ASKED QUESTIONS ABOUT THE ANNUAL MEETING	70
Why did you provide this proxy statement to me?	70
Why did I receive a one-page notice in the mail regarding the Internet availability of proxy materials instead of a full set of proxy materials?	70
What constitutes a quorum in order to hold and transact business at the meeting?	70
How do I vote?	71
How will my proxy be voted?	71
Will other matters be voted on at the annual meeting?	72
Can I revoke my proxy and change my vote?	72
What vote is required for the proposals if a quorum is present?	72
What is an abstention, and how will it affect the vote on a proposal?	73
What are broker non-votes, and how will they affect the vote on a proposal?	73
Who will tabulate the votes?	73
Who is soliciting the proxy, and who will pay for the proxy solicitation?	73
Where do I find the voting results of the meeting?	73
OTHER MATTERS	74
Section 16(a) Beneficial Ownership Reporting Compliance	74
Delivery of Voting Materials	74
Annual Report	74
Stockholder Proposals for the 2018 Annual Meeting of Stockholders	74
Advance Notice Procedures for the 2018 Annual Meeting of Stockholders	74
Proxy Access Procedures for the 2018 Annual Meeting of Stockholders	75
Definitions	76

PROXY SUMMARY

The following is a summary which highlights information contained elsewhere in this proxy statement. This summary does not contain all of the information you should consider, and you are urged to read the entire proxy statement carefully before voting.

Information About Our 2017 Annual Meeting Of Stockholders

DATE AND TIME: Thursday, May 11, 2017 at 10:00 a.m. local time
PLACE: Hotel Teatro, 1100 14th Street, Denver, CO 80202
RECORD DATE: Monday, March 20, 2017

Voting Matters And Vote Recommendations

Proposal		Board Vote Recommendation	Page Number
Proposal No. 1	To elect ten directors to serve until the next annual meeting of stockholders or until their successors are elected and qualified	✓	1
Proposal No. 2	Ratification of the appointment of Ernst & Young LLP to serve as independent registered public accounting firm for the year ending December 31, 2017	✓	67
Proposal No. 3	Advisory vote to approve the compensation of our named executive officers as disclosed in this proxy statement	✓	68
Proposal No. 4	Advisory vote on the frequency of an advisory vote on executive compensation	One-Year	69

Our Director Nominees (Page 1)

Name	Age	Director Since	Independent	AC	CC	GC	EC
Katherine A. Cattanach	72	2006	Yes	†		†	
Robert P. Freeman	71	1998	Yes	C		†	
Jon A. Grove	72	1998	Yes		C	†	
Mary Ann King	64	2015	Yes	†		†	
James D. Klingbeil ⁽¹⁾	81	1998	Yes			C	C
Clint D. McDonnough	61	2016	Yes	†		†	
Robert A. McNamara	62	2014	Yes		†	†	
Mark R. Patterson	56	2014	Yes	†	†	†	
Lynne B. Sagalyn ⁽²⁾	69	1996	Yes		†	†	†
Thomas W. Toomey ⁽³⁾	56	2001	No				†

(1) Chairman of the Board and ex-officio member of the Audit and Risk Management Committee and Compensation and Management Development Committee.

(2) Vice Chair of the Board.

(3) Chief Executive Officer, President and Director.

KEY: AC = Audit and Risk Management Committee CC = Compensation and Management Development Committee GC = Governance Committee
 EC = Executive Committee † = Member C = Chair

Information About Our Board And Committees (Page 18)

	Number of Members	Independent	Number of Meetings During 2016
Full Board of Directors	10	90.0%	7
Audit and Risk Management Committee	5	100.0%	10
Compensation and Management Development Committee	4	100.0%	6
Governance Committee	9	100.0%	4
Executive Committee	3	66.7%	0

Our Corporate Governance (Page 12)

Size of the Board of Directors	10
Number of Independent Directors	9
Audit, Compensation and Governance Committees Consist Entirely of Independent Directors	Yes
Separate Chairman of the Board and Chief Executive Officer	Yes
Annual Election of All Directors	Yes
Majority Voting in Uncontested Director Elections	Yes
Proxy Access for Eligible Director Candidates Nominated by Eligible Stockholders	Yes
Annual Advisory Approval of Named Executive Officer Compensation	Yes
All Directors Attended at Least 75% of Meetings Held	Yes
Independent Directors Meet Regularly in Executive Session	Yes
Annual Board and Committee Self-Evaluations	Yes
Code of Business Conduct and Ethics, and Code of Ethics for Senior Financial Officers	Yes
Stock Ownership Guidelines for Executive Officers and Directors	Yes
Prohibition on Hedging Transactions	Yes
Pledging Transactions Prohibited Without Prior Approval	Yes
Policy on Recoupment of Performance-Based Incentives	Yes
Stockholder Rights Plan (Poison Pill)	No

Independent Registered Public Accounting Firm (Page 67)

Ernst & Young LLP, independent registered public accounting firm, served as our auditors for fiscal 2016. Our Audit Committee has selected Ernst & Young LLP to audit our financial statements for fiscal 2017. Although it is not required to do so, the board is submitting the Audit Committee's selection of our independent registered public accounting firm for ratification by the stockholders at the annual meeting in order to ascertain the view of our stockholders regarding such selection. Below is summary information about Ernst & Young's fees for services during fiscal years 2016 and 2015:

Description of Services	2016	2015
Audit Fees	\$ 1,439,755	\$ 1,511,450
Audit-Related Fees	120,000	158,200
Tax Fees	233,850	280,308
All Other Fees	—	—
TOTAL	\$ 1,793,605	\$ 1,949,958

Executive Compensation Matters (Page 27)

We are requesting your non-binding vote to approve the compensation of our named executive officers as described on pages 27 through 64 of this proxy statement. The goals for our executive compensation program are to (i) attract, retain and motivate effective executive officers, (ii) align the interests of our

executive officers with the interests of the Company and our stockholders, (iii) incentivize our executive officers based on clearly defined performance goals and measures of successful achievement, and (iv) align market competitive compensation with our short-term and long-term performance.

Our Compensation and Management Development Committee, which we refer to as the “Compensation Committee,” determines the form and amount of compensation, as well as the overall structure of our executive compensation program. The Compensation Committee has the sole authority to retain and terminate any compensation consultants to be used to assist in establishing compensation for our executive officers and to approve such consultants’ fees and other retention terms. The Compensation Committee has engaged FPL Advisory Group, or “FPL,” as its independent compensation consultant.

The compensation of our “named executive officers,” who are identified in “Executive Compensation,” is comprised of a mix of base salary, short-term incentive compensation and long-term incentive compensation, and is determined based on the consideration of a number of factors described in more detail in “Executive Compensation — Compensation Discussion and Analysis.” Under our executive compensation program, as an executive officer’s level of responsibility increases with his or her relative ability to impact the long-term performance of the Company as a whole, a greater portion of that executive officer’s compensation is based on performance-based incentive compensation, and less is based on base salary, thereby creating the potential for greater variability in the executive officer’s compensation level from year to year. The mix, level and structure of the components of compensation generally reflect the executive officer’s role and relative impact on business results, as well as competitive market practices.

The key components of our named executive officers’ compensation are described in more detail in the following table:

Compensation Component	Objectives Associated with the Compensation Component
Base Salary	<ul style="list-style-type: none">Designed to reward individual effort associated with job-related duties and to attract and retain talented executive officers for our Company.
Short-Term Incentive Compensation	<ul style="list-style-type: none">Designed to encourage outstanding individual and Company performance by motivating the named executive officers to achieve short-term Company and individual goals by rewarding performance measured against key annual strategic objectives and, for the CEO, using the independent directors’ evaluation of his performance towards achieving short-term goals.
Long-Term Incentive Compensation	<ul style="list-style-type: none">Our long-term incentive compensation is designed to foster significant ownership of our common stock by our executive officers, to align the interests of our executive officers with the creation of stockholder value and to motivate our executive officers to achieve long-term growth and success for our Company.

Our stockholders have consistently supported our executive compensation program. At our 2016 Annual Meeting of Stockholders, over 89.3% of the votes cast were voted in favor of our resolution seeking advisory approval of our executive compensation. Over the last three years, stockholder support for our advisory vote on executive compensation has averaged 91.4% (with no year below 89.1%). While we have consistently had strong stockholder support for our executive compensation program, we do continue to engage in a dialogue with stockholders on executive compensation issues. We will continue to consider the outcome of future advisory votes on executive compensation when establishing the Company’s compensation programs and policies and making compensation decisions regarding our named executive officers.

Our Use of Abbreviations: We use a number of abbreviations in this proxy statement. We refer to UDR, Inc. as “UDR,” “the Company,” “we,” “us” or “our” and to our board of directors as the “board.” The term “proxy materials” includes this proxy statement, as well as the enclosed proxy card. References to “fiscal 2016” and “fiscal 2017” mean our 2016 fiscal year, which began on January 1, 2016 and ended on December 31, 2016, and our 2017 fiscal year, which began on January 1, 2017 and will end on December 31, 2017, respectively. We refer to the Audit and Risk Management Committee as the “Audit Committee” and we refer to the Compensation and Management Development Committee as the “Compensation Committee.” We refer to the U.S. Securities and Exchange Commission as the “SEC” and we refer to the New York Stock Exchange as the “NYSE.” Our 2017 Annual Meeting of Stockholders to be held on May 11, 2017 is simply referred to as the “meeting” or the “annual meeting.”

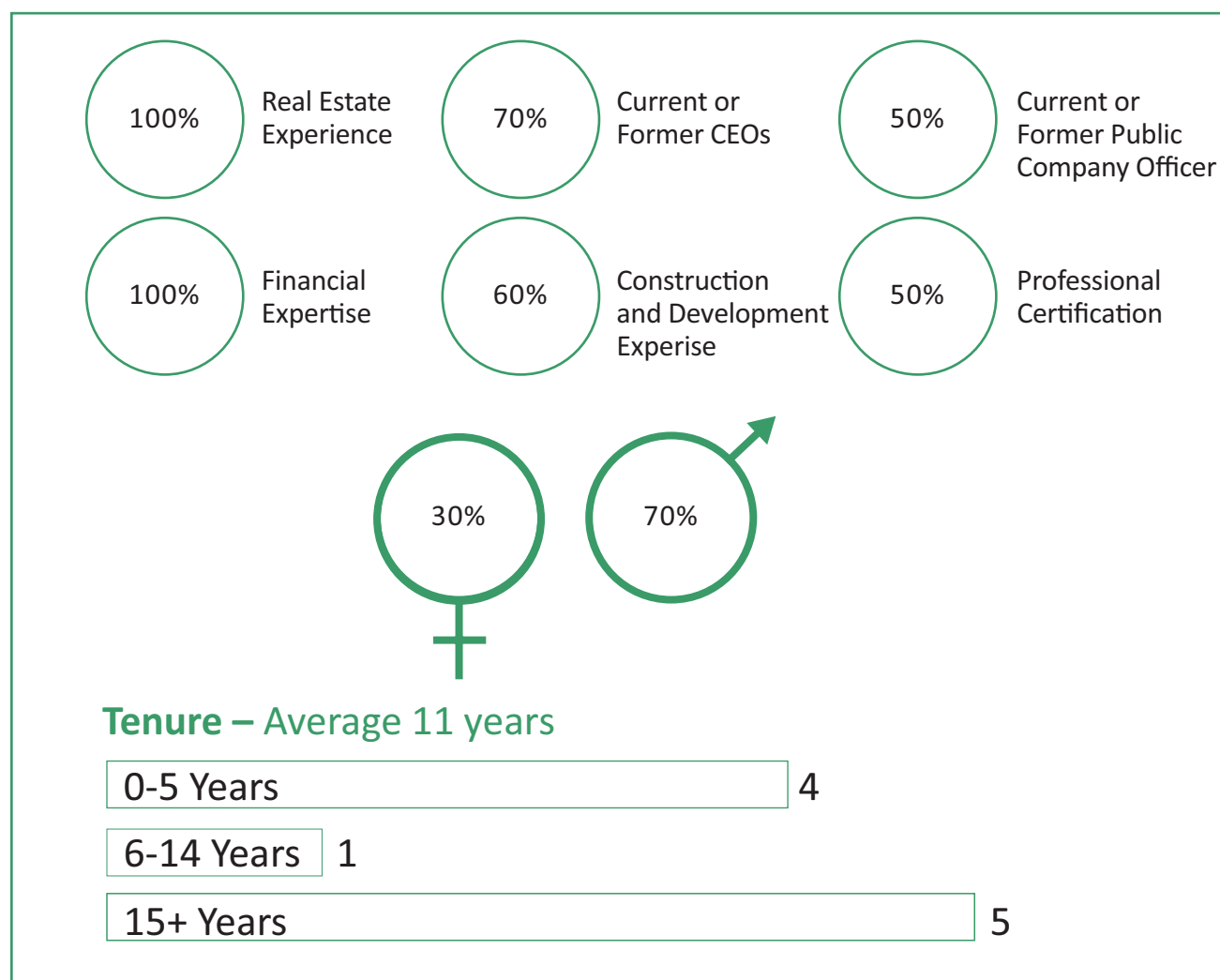
PROPOSAL NO. 1 ELECTION OF DIRECTORS

The ten individuals listed below, each of whom is currently a member of the board, have been nominated for election to the board at the 2017 annual meeting of stockholders. If any of the nominees is unable or declines to serve as a director at the time of the meeting, the proxies will be voted for any nominee who is designated by the present board to fill the vacancy. It is not expected that any nominee will be unable or will decline to serve as a director. The directors elected will hold their respective offices until the next annual meeting of stockholders or until their successors are elected and qualified.

Each nominee brings a strong and unique background and set of skills to our board, giving the board as a whole competence and experience in a wide variety of areas, including corporate governance and board service, executive management, corporate finance and financial markets, real estate investment and the real estate industry and civic leadership. For each of our director nominees, set forth below are the specific experience, qualifications, attributes or skills that led the board to conclude that the person should serve as a director for the Company. There is no family relationship between any of our directors or executive officers.

Board Expertise

At UDR, we believe that diversity is an important attribute of a well-functioning board. Collectively, the members of our board embody a range of viewpoints, backgrounds and expertise:





- **Age:** 72
- **Year in which First Elected a Director:** 2006
- **Committees Served:** A member of the Audit Committee and the Governance Committee
- **Principal Occupation and Other Information:** Dr. Cattanach was a General Partner of INVESCO Private Capital, Inc. (formerly Sovereign Financial Services, Inc.), a company specializing in private equity investments, from 1987 to 2005. From 2005 to March 2006, she served as a director and member of the audit and compensation committees of Collect America, Ltd. She is currently a member of the Institute of Chartered Financial Analysts. Dr. Cattanach is Secretary and a member of the Board of Trustees of Great Outdoors Colorado. She is active in, and serves as a member of, numerous charitable organizations.

High Level of Financial Literacy


Has a strong background in both business and academia, and her expertise in investments and finance is recognized nationally and internationally. Has a Ph.D. in Finance and has served on the faculty of the College of Business at the University of Denver and as an Associate Professor of Finance at the University of Denver's Graduate School of Business.

Relevant Chief Executive Officer/BOD Experience

Has served as a member of several corporate boards and board committees and on several partnership advisory boards. Has executive management experience, having served as Founder and Chief Executive Officer of Sovereign Financial Services, Inc. and as Executive Vice President of Captiva Corporation.

Other

Extensive civic leadership, including the Colorado Commission on Higher Education, the Governing Board for the Colorado State University System, the Foundation for Metropolitan State College, the Board of Trustees for the Colorado Chapter of the Nature Conservancy and the Board of Trustees for the Yellowstone Association.



- **Age:** 71
- **Year in which First Elected a Director:** 1998
- **Committees Served:** Chair of the Audit Committee and a member of the Governance Committee
- **Principal Occupation and Other Information:** Mr. Freeman has served as Senior Managing Director and Principal of Greyfields Investors LLC, a real estate private equity company, since 2007. Mr. Freeman was a Managing Director of Wells Hill Partners, Ltd., a real estate investment banking firm, from 1999-2001 and a Managing Director of Lazard Frères & Co. LLC, a private investment bank and President of Lazard Frères Real Estate Investors, L.L.C., a real estate investment company, from 1992 to 1999. Each of the companies mentioned is based in New York, New York. He is active in and serves as a director of numerous private companies and charitable organizations.

High Level of Financial Literacy

Managing Director of Lazard Frères & Co. LLC, a private investment bank, and President of Lazard Frères Real Estate Investors, L.L.C., a real estate investment company, from 1992 to 1999.

Relevant Chief Executive Officer/BOD Experience

Has served as Senior Managing Director and Principal of Greyfields Investors LLC, a real estate private equity company, since 2007.

Extensive Real Estate Experience

Has been active in real estate related investment, management and development since the 1970s. Currently he is a principal of a real estate private equity company that invests in, restructures and redevelops inefficient real estate and provides turnaround services and capital markets advice, and he founded a privately held real estate merchant bank that sources, structures and invests in real estate assets and securities.



- **Age:** 72
- **Year in which First Elected a Director:** 1998
- **Committees Served:** Chairman of the Compensation Committee and a member of the Governance Committee
- **Principal Occupation and Other Information:** Mr. Grove was the Chairman, President and Chief Executive Officer of ASR Investments Corporation from its organization in 1987 until our acquisition of ASR in 1998 and was Chairman and director of American Southwest Holdings, LLC and SecurNet Mortgage Securities LLC, both located in Phoenix, Arizona.

Extensive Real Estate Experience

From 1987 to 1998, he served as the Chairman, President and Chief Executive Officer of a publicly traded real estate investment trust that owned and operated apartment communities.

Relevant Chief Executive Officer/BOD Experience

From 1987 to 1998, he served as the Chairman, President and Chief Executive Officer of a publicly traded real estate investment trust that owned and operated apartment communities.



- **Age:** 64
- **Year in which First Elected a Director:** 2015
- **Committees Served:** A member of the Audit Committee and the Governance Committee
- **Principal Occupation and Other Information:** Mary Ann King is currently Co-Chairman of Moran & Company, a real estate brokerage firm. She also serves as partner in charge of Moran & Company's Irvine, California office.

Extensive Real Estate Experience

Ms. King has spent 38 years in the apartment industry. She currently serves as a Co-Chairman of Moran & Company, a real estate brokerage firm focusing exclusively on multifamily assets and mixed use assets with significant multifamily components. She has served three terms as a ULI trustee and is currently a member of the National Multifamily Housing Council's Executive Committee. She previously served on the National Multifamily Housing Council's Leadership Team from 2000 to 2008 and chaired that organization from 2006-2008.

High Level of Financial Literacy

Ms. King serves as Co-Chairman of Moran & Company, a real estate brokerage firm. She also serves as partner in charge of Moran & Company's Irvine, California office.



- **Age:** 81
- **Year in which First Elected a Director:** 1998
- **Committees Served:** Chairman of the Board, ex-officio member of the Audit Committee and the Compensation Committee, Chair of the Governance Committee and Chair of the Executive Committee
- **Principal Occupation and Other Information:** Mr. Klingbeil has been the Chairman of the Board of Directors since March 2010, having served as the Vice Chairman of the Board from October 2000 until March 2010. He also serves as Chairman and Chief Executive Officer of Klingbeil Multifamily Fund IV,

Klingbeil Multifamily Fund V (f/k/a American Apartment Communities III), Klingbeil Multifamily Fund VI, Klingbeil Multifamily Fund VII and Klingbeil Multifamily Fund VIII. He was Chairman and Chief Executive Officer of American Apartment Communities II from 1995 until its merger with the Company in December of 1998. He is also Chairman and Chief Executive Officer of Klingbeil Capital Management and The Klingbeil Company. He currently serves as a director of numerous private companies and on the Board of Trustees of The Ohio State University. He is also the past Chairman and a lifetime member of the Board of Trustees of the Urban Land Institute and a member of the ULI Foundation Board.

Extensive Real Estate Experience

Mr. Klingbeil has been active in nearly every aspect of real estate investment, development and management for over 50 years, with a special focus on building, acquiring, managing and/or selling multifamily communities.

Relevant Chief Executive Officer/BOD Experience

He was Chairman and Chief Executive Officer of American Apartment Communities II, which had a value of \$800 million when we acquired it in December 1998, and he has demonstrated exceptional leadership abilities as a member of our board since that acquisition.



- **Age:** 61
- **Year in which First Elected a Director:** 2016
- **Committees Served:** A member of the Audit Committee and the Governance Committee
- **Principal Occupation and Other Information:** Mr. McDonnough served 38 years for Ernst & Young LLP before retiring in June, 2015. In his role as Office Managing Partner for Dallas, Texas, he was responsible for day-to-day practice operations. Prior to serving as the Office Managing Partner, Mr. McDonnough was the firm's Managing Partner of Assurance & Advisory Business Services for the Southwest Area practice. He also served as Ernst & Young's National Director of Real Estate Advisory Services. Mr. McDonnough is active in, and serves on the boards of, several charitable and educational organizations.

High Level of Financial Literacy

Mr. McDonnough has an extensive background in accounting, auditing and advisory services, having worked for 38 years with Ernst & Young LLP, including as the firm's Office Managing Partner for Dallas, Texas, as Managing Partner of Assurance & Advisory Business Services for the Southwest Practice Area and as Director of Real Estate Advisory Services.

Extensive Real Estate Experience

He served as Ernst & Young's National Director of Real Estate Advisory Services, creating a unified national real estate consulting practice.



- **Age:** 62
- **Year in which First Elected a Director:** 2014
- **Committees Served:** A member of the Compensation Committee and the Governance Committee
- **Principal Occupation and Other Information:** Mr. McNamara has been Group Chief Risk Officer of the Lend Lease Corporation (ASX), an international property and infrastructure firm, since August 2014. He is responsible for ensuring Lend Lease achieves world's best practice in risk management and operational excellence. He also oversees Lend Lease's Building, Engineering and Services business in Australia. Prior to this, Mr. McNamara was Chief Executive Officer Americas of Lend Lease since 2010. Prior to these positions, Mr. McNamara served as Chairman and Chief Executive Officer of Penhall/LVI International, an environmental remediation, concrete services and infrastructure repair firm, from 2006 to 2010. Mr. McNamara held various positions at Fluor Corporation, a global engineering and construction company, from 1996 to 2006, including Senior Executive and Group President. Mr. McNamara began his career at Marshall Contractors, Inc., a general contractor, where he held various positions from 1978 to 1996, including President and Chief Operating Officer. Mr. McNamara is a member of the Board of Directors of Jacobs Engineering Group, Inc. (NYSE) and has been a Board member of several privately-held firms. Mr. McNamara has also served on the board of the US China Business Council and as chairman for the Construction Industry Institute's Technology Implementation Task Force.

Extensive Real Estate Experience

Mr. McNamara is an accomplished senior executive with significant expertise in construction, development and real estate investment.

Relevant Chief Executive Officer/BOD Experience

Chief Executive Officer Americas of the Lend Lease Corporation (ASX), an international property and infrastructure firm, from 2010 to August 2014. Prior to this position, Mr. McNamara served as Chairman and Chief Executive Officer of Penhall/LVI International, an environmental remediation, concrete services and infrastructure repair firm, from 2006 to 2010. Mr. McNamara is on the Board of Jacobs Engineering Group, Inc. and has been a board member of several privately-held firms. Mr. McNamara has also served on the Board of the US China Business Council and as chairman for the Construction Industry Institute's Technology Implementation Task Force.

Broad Construction/Development Experience

He brings to the board over 35 years of experience managing global businesses in the development, design and delivery of projects in the government, institutional, infrastructure and industrial sectors in senior management positions.



- **Age:** 56
- **Year in which First Elected a Director:** 2014
- **Committees Served:** A member of the Audit Committee, the Compensation Committee and the Governance Committee
- **Principal Occupation and Other Information:** Mr. Patterson is currently a real estate consultant and financial advisor and is president of MP Realty Advisors, LLC. From September 2010 until March 2016, Mr. Patterson was Chairman, and until January 2015, Chairman and Chief Executive Officer of Boomerang Systems, Inc., a manufacturer of fully automated, robotic parking systems.

Until January 2009, Mr. Patterson was a Managing Director and the Head of Real Estate Global Principal Investments at Merrill Lynch, where he oversaw the real estate principal investing activities of Merrill Lynch. Mr. Patterson joined Merrill Lynch in April 2005 as the Global Head of Real Estate Investment Banking and in 2006 he also became the Co-Head of Global Commercial Real Estate, which encompassed real estate investment banking, principal investing and mortgage debt. Prior to joining Merrill Lynch, Mr. Patterson spent 16 years at Citigroup, where he was the Global Head of Real Estate Investment Banking since 1996. Previously, Mr. Patterson was with Chemical Realty Trust in New York from 1987 to 1989, as an Associate in the Real Estate Investment Banking group and in the Real Estate Group at Arthur Andersen in Houston, Texas from 1982 to 1985. Mr. Patterson is on the Board of Directors of Boomerang Systems, Inc., General Growth Properties (NYSE) and Digital Realty Trust (NYSE).

High Level of Financial Literacy

Mr. Patterson has a strong background in real estate finance and investment banking. As Managing Director and Head of Real Estate Global Principal Investments, Mr. Patterson oversaw both direct investments as well as debt and equity investments for Merrill Lynch and its public and private clients.

Relevant Chief Executive Officer/BOD Experience

Mr. Patterson has served as a member of the board of directors of Boomerang Systems, Inc., a manufacturer of fully automated, robotic parking systems, since September 2010. Mr. Patterson was also the Chief Executive Officer of Boomerang Systems, Inc. from September 2010 to January 2015. Mr. Patterson serves on the board of directors and is a member of the audit committee and nominating and corporate governance committee of General Growth Properties (NYSE), a REIT focused on regional malls, and serves on the board of directors and is a member of the audit committee and compensation committee of Digital Realty Trust (NYSE), a REIT focused on data centers.

Extensive Real Estate Experience

Until January 2009, Mr. Patterson was a Managing Director and the Head of Real Estate Global Principal Investments at Merrill Lynch, where he oversaw the real estate principal investing activities of Merrill Lynch.



- **Age:** 69
- **Year in which First Elected a Director:** 1996
- **Committees Served:** Vice Chair of the Board and a member of the Compensation Committee, the Governance Committee and the Executive Committee
- **Principal Occupation and Other Information:** Dr. Sagalyn has been the Vice Chair of the Board of Directors since March 2010. She is the Earle W. Kazis and Benjamin Schore Professor Emerita of Real Estate at Columbia Business School, where she taught and directed the MBA Real Estate Program for over 20 years.

At other times, she was a Professor of Real Estate Development and Planning at the University of Pennsylvania, with appointments in both the School of Design (City Planning) and the Wharton School (Real Estate), as well as at the Massachusetts Institute of Technology, where she was an Associate Professor of Planning and Real Estate Development.

High Level of Financial Literacy

Dr. Sagalyn has a strong background in business and academia. She is a specialist in real estate finance and urban development and is widely known as an expert in real estate equity securities and public development finance. Her research and writings on real estate investment, securitization, urban development and public policy have been published in both academic and professional journals. Dr. Sagalyn is the author of: *Power at Ground Zero: Politics, Money and the Remaking of Lower Manhattan* (Oxford University Press, 2016); *Times Square Roulette: Remaking the City Icon* (MIT Press, 2001), an analysis of the politics, policy and economics of one of the city's largest and longest redevelopment initiatives; *Cases in Real Estate Finance and Investment Strategy* (ULI, 2000); and co-author of *Downtown, Inc.: How America Rebuilds Cities* (MIT Press, 1989), as well as numerous articles for academic and professional publications.

Relevant Chief Executive Officer/BOD Experience

Dr. Sagalyn is a director and Chair of the audit committee of Blackstone Mortgage Trust, Inc. (NYSE), a public real estate investment trust that specializes in real estate lending.

Other

Dr. Sagalyn also serves on the audit and compliance committee of New York City Planned Parenthood and on the board of the Skyscraper Museum. In addition, she has also served on the New York City Board of Education Chancellor's Commission on the Capital Plan, and the Advisory Board of Goldman Family Enterprises. She also serves on the board of directors of the Regional Plan Association of New York, an independent not-for-profit regional planning organization, and co-chairs its New York Committee.



- **Age:** 56
- **Year in which First Elected a Director:** 2001
- **Committees Served:** A member of the Executive Committee
- **Principal Occupation and Other Information:** Thomas W. Toomey is Chief Executive Officer, President and a Director of UDR, Inc., a \$15 billion, S&P 500 company, having served in these capacities since joining the Company in 2001. Over his tenure, Mr. Toomey has been instrumental in repositioning UDR's portfolio, including the acquisition and disposition of over \$16 billion in multifamily communities and development of \$3 billion in multifamily communities, which has led to above average return of 14% for UDR's shareholders. As of December 2016, UDR owned or had an ownership interest in approximately 49,907 apartment homes in select markets across the U.S.

Extensive Real Estate Experience

Chief Executive Officer of UDR. Prior to heading UDR, Mr. Toomey held various senior positions, including Chief Operating Officer and Chief Financial Officer, with AIMCO (NYSE), a multifamily REIT peer. At AIMCO, Mr. Toomey was instrumental in transforming the company into the largest apartment owner in the U.S., growing its portfolio ten-fold over his tenure. Prior to AIMCO, Mr. Toomey served as a Senior Vice President with Lincoln Property Company, a multifaceted, national real estate firm, for five years.

Relevant Chief Executive Officer/BOD Experience

Chief Executive Officer of UDR. Mr. Toomey served on the board of directors and was a member of the audit committee of The Ryland Group, Inc. (NYSE), a home builder, from December 2013 until its merger with Standard Pacific in October 2015.

Other

As a leader in the real estate industry, Mr. Toomey is Global Chair-Elect, a Trustee, Governor and Board member of the Urban Land Institute (ULI), a member of the Board of Governors of the National Association of Real Estate Investment Trusts (NAREIT), on the Executive Committee of the National Multi Housing Council (NMHC), a member of The Real Estate Roundtable and is Chair-Elect and a Trustee of the Oregon State University Foundation.

Vote Required and Board of Directors' Recommendation

The affirmative vote of a majority of the votes cast is required for the election of a director in an uncontested election. A majority of the votes cast means that the number of shares voted "for" a director's election exceeds fifty percent of the total number of votes cast with respect to that director's election. If an incumbent director does not receive a majority of the votes cast for his or her election, the director is required to tender his or her resignation for the consideration of the board. See "Corporate Governance Matters – Majority Voting Standard for Uncontested Director Elections."

✓ **Our board recommends that the stockholders vote "FOR" the director nominees listed above.**

CORPORATE GOVERNANCE MATTERS

Corporate Governance Overview

We believe that effective and transparent corporate governance is critical to our long-term success and our ability to create value for our stockholders. We frequently review our corporate governance policies, monitor emerging developments in corporate governance and enhance our policies and procedures when our board determines that it would benefit our Company and our stockholders to do so.

We maintain a corporate governance page on our website that includes key information about UDR's corporate governance, including our:

- Statement on Corporate Governance;
- Code of Business Conduct and Ethics;
- Code of Ethics for Senior Financial Officers;
- Related Person Transactions Policy;
- Charter of the Audit Committee;
- Charter of the Compensation Committee; and
- Charter of the Governance Committee.

All of these documents can be found by accessing the "Investor Relations" page at ir.udr.com and then clicking on "Corporate Governance." The documents noted above will also be provided without charge to any stockholder who requests them. Any changes to these documents, and any waivers granted by us with respect to our Code of Business Conduct and Ethics and our Code of Ethics for Senior Financial Officers, will be posted on our website.

We also monitor our corporate governance policies and practices to maintain compliance with the provisions of the Sarbanes-Oxley Act of 2002 (the "Sarbanes-Oxley Act"), the Dodd-Frank Wall Street Reform and Consumer Protection Act of 2010 (the "Dodd-Frank Act"), rules of the SEC and the corporate governance rules of the NYSE. Our policies and practices meet, and in many cases exceed, the listing requirements of the NYSE, applicable SEC rules and the corporate governance requirements of the Sarbanes-Oxley Act and the Dodd-Frank Act, including:

- The board has adopted clear corporate governance policies;
- Nine of our ten board members are independent directors as defined by the NYSE;
- The independent directors meet regularly without the presence of management;
- All members of the Audit Committee, Compensation Committee and Governance Committee are independent directors;
- The Chairman and the Vice-Chairman of the Board are independent directors;
- The charters of the board committees clearly establish their respective roles and responsibilities;

- The board has adopted a Code of Business Conduct and Ethics that applies to all of our directors, officers and employees;
- We have a Code of Ethics for Senior Financial Officers that applies to our senior financial officers; and
- We have a hotline with a 1-800 number and a third-party anonymous reporting system at www.mysafeworkplace.com available to all employees, and our Audit Committee has procedures in place for the anonymous submission of any employee complaint, including those relating to accounting, internal controls or auditing matters. Instructions for making a report are published in the Corporate Governance subsection of the Investor Relations section of the Company's website at ir.udr.com.

Majority Voting Standard for Uncontested Director Elections

The Company's Amended and Restated Bylaws specify a majority voting standard in uncontested director elections, which incorporates a director resignation policy for any director who does not receive the requisite vote. Under this majority voting standard, the affirmative vote of a majority of the votes cast is required for the election of a director in an uncontested election. A majority of the votes cast means that the number of shares voted "for" a director's election exceeds fifty percent of the total number of votes cast with respect to that director's election. If an incumbent director does not receive a majority of the votes cast for his or her election, the director is required to tender his or her resignation to the board. The board would then decide within 90 days following certification of the shareholder vote, through a process managed by the Governance Committee and excluding the nominee in question, whether to accept or reject the tendered resignation, or whether other action is recommended. The board would promptly publicly disclose its decision and rationale. If an incumbent director's resignation is accepted by the board, then the board may fill the resulting vacancy or decrease the size of the board in accordance with the Bylaws. If a director's resignation is not accepted by the board, such director will continue to serve until his or her successor is duly elected and qualified, or his or her earlier death, resignation, retirement or removal. For the purposes of applying this majority voting standard, an election is considered "uncontested" if no stockholder provides notice of intention to nominate one or more candidates to compete with the boards' nominees in the manner required by the Bylaws, or if any such stockholder or stockholders have withdrawn all such nominations at least ten (10) days prior to the filing our definitive proxy statement with the SEC. In any contested election, each director shall be elected by a plurality of votes cast, in which case each share may be voted for as many individuals as there are directors to be elected and for whose election the share is entitled to be voted.

Our Commitment to Stockholder Engagement

The Company has an ongoing proactive practice of meeting with and discussing corporate governance issues with significant stockholders throughout the year. During 2016, we again demonstrated our commitment to stockholder engagement, communication and transparency. During the year, representatives of the Company had over 130 meetings with holders of our common stock, representing more than 69% of the total number of actively managed shares of Common Stock outstanding.

Identification and Selection of Nominees for Directors

The Governance Committee serves as our nominating committee. Our Governance Committee works closely with our Chief Executive Officer ("CEO") and the Chairman of the Board (who currently serves as Chairman of the Governance Committee) in recommending to the board criteria for open board positions, taking into account such factors as the Governance Committee deems important, including, among others, the current composition of the board, the range of talents, experiences, expertise and skills that would complement those already represented on the board and those that would help achieve the Company's goals. In evaluating a nominee, the board, acting through our Governance Committee, will consider,

among other things, whether a potential director nominee has the time available, in light of other business and personal commitments, to perform the responsibilities required for effective service on the board. The Governance Committee considers candidates that are suggested by members of the board, as well as management, our stockholders and any director search firm retained by the board or the Governance Committee, using the same criteria to evaluate all candidates.

The board believes its effectiveness is enhanced by being comprised of individuals with diverse backgrounds, skills and experience that are relevant to the role of the board and the needs of our business. Accordingly, the board, through the Governance Committee and in consultation with our CEO, will regularly review the changing needs of the business and the skills and experience resident in its members, with the intention that the board will be periodically “renewed” as certain directors rotate off and new directors are recruited. The board’s commitment to diversity and renewal will be tempered by the need to balance change with continuity and experience. The board believes that its commitment in this regard has been effective in establishing a board that consists of members with diverse backgrounds, skills and experience that are relevant to the role of the board and the needs of the business, and the board will continue to monitor the effectiveness of these efforts as part of its periodic self-assessment process.

Once a potential director nominee has been identified, the Governance Committee, in consultation with the Chairman of the Board and our CEO, will evaluate the prospective nominee against the specific criteria that have been established, as well as the standards and qualifications contained in our Statement on Corporate Governance. If it is determined based upon a preliminary review that a candidate warrants further consideration, members of the board, as appropriate, will interview the prospective nominee. After completing this evaluation and interview process, the board makes the final determination as to whether to nominate or appoint the new director.

In addition to any other applicable requirements, Section 2.11 of our Amended and Restated Bylaws sets forth the procedures and requirements relating to nominations of directors by stockholders. Any stockholder who wishes to recommend a prospective nominee for consideration at our 2018 annual meeting of stockholders must submit specified information, including the following, no sooner than October 29, 2017 and no later than November 28, 2017:

- Biographical information about the candidate, including the name, age, business address and residence address of the person;
- The principal occupation or employment of the candidate, as well as the candidate’s previous and/or current memberships on all public company boards of directors;
- The class and number of shares of our stock beneficially owned by the candidate, the date such shares were acquired and the investment intent of such acquisition;
- Information concerning bankruptcy filings, criminal convictions, and certain civil actions by the SEC or other regulatory agencies involving the candidate or his or her affiliates;
- Information regarding any agreements, understandings or arrangements between the candidate and any other person or persons with respect to the candidate’s nomination or our capital stock or business;
- Any other information required to be disclosed about the candidate under the SEC’s proxy rules (including the candidate’s written consent to being named in the proxy statement and to serve as a director, if nominated and elected);

- The names and addresses of the stockholder(s) recommending the candidate for consideration and the class and number of shares of our stock beneficially owned by each, as well as certain information regarding hedge transactions, derivative instruments and other arrangements entered into by such stockholder(s) and certain related persons; and
- Information regarding compensation and other material relationships between or among the nominating stockholder(s), certain related persons, and the proposed candidate.

Each proposed candidate also must submit a written questionnaire, representation and agreement specifically addressing agreements, arrangements or understandings that the candidate has with certain other persons, including with respect to voting commitments and compensation, as well as a representation and agreement to comply with our applicable policies, codes and guidelines. Such information should be sent to the attention of our Corporate Secretary at 1745 Shea Center Drive, Suite 200, Highlands Ranch, Colorado 80129-1540.

Proxy Access

Effective May 12, 2016, the board adopted amendments to the Company's Amended and Restated Bylaws to implement a proxy access provision which permits a stockholder, or a group of up to 20 stockholders, owning 3% or more of the Company's outstanding common stock continuously for at least three years, to nominate and include in the Company's proxy materials director candidates constituting up to 20% of the board, provided that the stockholder(s) and the nominee(s) satisfy the requirements specified in the bylaws.

Director Rotation and Retirement

Directors are elected annually to serve for a term until the next annual meeting of stockholders or until their successors are elected and qualified. The board does not impose arbitrary limits on the number of terms a director may serve. However, the Governance Committee will consider various criteria, including a director's contribution to the board, in determining whether or not to recommend a director for re-election. Employee directors are required to resign as a director after ceasing to be an employee, unless the board asks them to continue to serve. The Chairman will refer the resignation to the Governance Committee for review. The board will decide, in light of the circumstances and the recommendation of the Governance Committee, the date at which the resignation will become effective. A vacancy created by a director's retirement may be filled by a majority of the remaining directors in accordance with our bylaws. A director so appointed to fill the vacancy will stand for re-election at the first annual meeting of stockholders following that director's appointment to the board if recommended for re-election by the Governance Committee. In addition, the Company requires that directors tender their resignation when they change employment or other significant organizational affiliations. The board then decides, in light of the circumstances and the recommendation of the Governance Committee, whether to accept such resignation.

Director Independence

The board's policy is that a significant majority of its members should be independent directors (see our Statement on Corporate Governance, which is available on our website at ir.udr.com). Each year the board affirmatively determines whether each director has any material relationship with the Company (directly, or as a partner, stockholder or officer of an organization that has such a relationship with the Company), as defined under the NYSE listing standards and the Company's director independence standards. The board has determined that all directors who served in 2016, and the directors who are standing for election at the annual meeting, are independent under both sets of standards, except Mr. Toomey, who is not independent because he is the Company's Chief Executive Officer and President. Additional information about each of the directors standing for election is set forth under Proposal No. 1 in this proxy statement. In making these independence determinations, the board considered information submitted by the directors in response to directors' questionnaires and information obtained from the Company's internal records.

Succession Planning

One of the primary responsibilities of the board is to ensure that the Company has the necessary senior management talent to pursue our strategies and to be successful. The Company's Statement on Corporate Governance states that the board is responsible for appointing the CEO, and planning for his succession, as well as the executive officers of the Company. The Compensation Committee is responsible for annually reviewing the development and retention plans for the Company's key executive officers, including the CEO, reviewing and approving a succession plan for the CEO, and ensuring succession plans are in place for the Company's key executive officers reporting to the CEO. Consistent with its responsibilities, the Compensation Committee regularly reviews succession plans for the CEO and the key executive officers, and reports to the board regarding those plans. Under the direction of the Compensation Committee, the CEO and SVP of HR have embarked on a concerted effort to develop a strategy to identify, assess and develop successors for the key executive officers. This effort involves potential candidates working with third party consultants and completing a series of leadership assessment programs with the goal of determining skill sets and executive potential as potential successors for key executive officers.

Director Responsibilities and Obligations

Our directors have specific responsibilities and obligations arising from their service on the board and the Committees of the board, as described in the table below:

Responsibilities of the Board of Directors:	In addition to each director's basic duties of care and loyalty, the board has separate and specific obligations under our Statement on Corporate Governance. Among other things, these obligations require directors to effectively monitor management's capabilities, compensation, risk oversight, leadership and performance, without undermining management's ability to successfully operate the business. In addition, the board and the board's committees have the authority to retain outside legal, accounting or other advisors, as necessary, to carry out their responsibilities.
Director Education:	All directors are expected to be knowledgeable about the Company and its industry and to understand their duties and responsibilities as directors. The Company recognizes the importance of continuing education for directors and is committed to supporting continuing director education in order to enhance board and committee performance. We conduct periodic continuing education for directors and, at a director's request, we will arrange for the director's participation in cost-effective continuing education programs offered by third parties that are relevant to the director's role as a board and committee member. All of our independent directors are expected to participate in orientation programs. In addition, orientation sessions are conducted by senior management to familiarize directors with the Company's strategic plans, significant financial, accounting and risk management issues, our compliance programs, our Code of Business Conduct and Ethics, and our principal officers, as well as our internal and external auditors.
Director Evaluations:	The board, acting through the Governance Committee, annually evaluates the effectiveness of the board collectively and of board members individually, and the performance of each standing board committee. The Governance Committee determines the appropriate means for this evaluation.
Committee Evaluations:	Each committee of the board annually evaluates the effectiveness and performance of each respective committee collectively and of the members of each respective committee individually.
Directors' Share Ownership Guidelines:	Our Statement on Corporate Governance provides that each director is expected to develop a meaningful equity stake in our Company over time and that after the fifth anniversary of election to the board, each director is required to own shares of the Company's common stock and/or LTIP Units (as described below) equivalent to not less than 5 times their respective annual cash retainer. Each of our directors is in compliance with our share ownership guidelines.
Board Attendance at Annual Meeting:	The board has adopted the following policy on director attendance at meetings: Absent extenuating circumstances, directors are expected to attend in person our annual meeting of stockholders, all regularly scheduled board and committee meetings and to participate telephonically in regularly scheduled board and committee meetings when they are unable to attend in person. All of our directors, except Mr. McNamara, attended our 2016 annual meeting of stockholders.

Board Leadership Structure and Committees

The leadership structure of the board and information regarding the Audit, Compensation and Governance Committees is provided in the following table:

Board Leadership Structure:	<p>We currently separate the roles of the Chairman of the Board and Chief Executive Officer in recognition of the differences between the two roles. The Chief Executive Officer is responsible for setting the strategic direction for the Company and the day-to-day leadership and performance of the Company, while the Chairman of the Board provides guidance to the Chief Executive Officer, sets the agenda for the board meetings and presides over meetings of the board. The board believes that the Chief Executive Officer offers the Company-specific expertise and extensive industry knowledge that is necessary as we seek to strengthen the quality of our portfolio, grow our cash flow to support dividend growth, increase our balance sheet strength and flexibility and maintain a great place to work and live, while our Chairman of the Board is able at the same time to lead the board's efforts in oversight of the Company and its management.</p> <p>The board periodically evaluates our board leadership structure. As stated in our Statement on Corporate Governance, the board will exercise its discretion in combining or separating the offices of Chairman of the Board and Chief Executive Officer. The determination will be based on the board's judgment of the best interests of the Company from time to time. If the offices of Chairman of the Board and Chief Executive Officer are combined, or if the Chairman does not qualify as an independent director, the board will designate a Lead Independent Director, who will chair the executive sessions of the board and have such other duties as the board deems appropriate. The name of the Lead Independent Director will be disclosed in our annual proxy statement. The board's administration of its risk oversight function has not affected the board's leadership structure.</p>
Independence of the Audit, Compensation and Governance Committees:	The Audit, Compensation and Governance Committees consist entirely of independent directors, as defined in the NYSE listing standards and the Company's director independence standards. Each member of the Audit Committee and the Compensation Committee also satisfies the additional independence requirements set forth in rules under the Securities Exchange Act of 1934 and the NYSE listing standards.
Audit Committee Financial Expert:	Each member of the Audit Committee is financially literate, and the board has determined that each member of the Audit Committee is an "audit committee financial expert" within the meaning of the SEC's regulations.
Executive Sessions of Independent Directors:	Our independent directors hold regularly scheduled executive sessions at which our independent directors meet without the presence of management. These executive sessions generally occur around regularly scheduled meetings of the board. The Chairman of the Board, or the Vice Chair in the Chairman's absence, presides as chairman of these executive sessions. Both the Chairman of the Board and the Vice Chair are independent directors.
Compensation Committee Interlocks and Insider Participation:	The members of the Compensation Committee in fiscal 2016 included Jon A. Grove (Chairman), Robert A. McNamara, Mark A. Patterson and Lynne B. Sagalyn. None of the members of the Compensation Committee during fiscal 2016, or as of the date of this proxy statement, is a former or current officer or employee of the Company or has any interlocking relationships as set forth in applicable SEC rules. In addition, during 2016 and through the date of this proxy statement, none of our executive officers has served as a member of the board or compensation committee of any other entity that has one or more executive officers serving as a member of our board or Compensation Committee.

Role of Compensation Committee and Compensation Consultants

Our Compensation Committee is responsible for developing and administering compensation programs for (1) our directors, (2) our executive officers, including base salaries and short-term and long-term incentive compensation plans, and (3) long-term incentive compensation plans for all of our associates. Annually, the entire board submits an evaluation of the CEO's performance to the Chairman of the Compensation Committee and then the board meets in executive session to discuss and evaluate the performance of our CEO. After that, the members of the Compensation Committee meet in executive session, without the CEO present, to further discuss and evaluate the performance of our CEO.

Our CEO makes recommendations to, and consults with, the Compensation Committee with respect to the compensation for the executive officers who report directly to our CEO.

The Compensation Committee has the sole authority to retain and terminate any compensation consultants to be used to assist in establishing compensation for our executive officers and to approve such consultants' fees and other retention terms. The Compensation Committee engaged FPL Advisory Group as its independent compensation consultant.

FPL reports directly to the Compensation Committee, and the Compensation Committee is free to replace FPL or to hire additional consultants from time to time. FPL does not have any conflict of interest with the Company, the members of the Compensation Committee or our executive officers. For more information regarding the Compensation Committee's compensation consultants, see "Executive Compensation — Compensation Discussion and Analysis — Compensation Consultants."

Board of Directors and Committee Meetings

The board held seven meetings during fiscal 2016, including three meetings that were held by teleconference. No director attended fewer than 75% of the aggregate of (1) the total number of meetings of the board, and (2) the total number of meetings held by all committees of the board on which he or she served during fiscal 2016. The board has standing Audit, Compensation, Governance and Executive Committees to assist it in discharging its duties. Information regarding each committee is set forth below:

Committee	Members on 12/31/2016	Key Functions	Number of Meetings in 2016
Audit	Robert P. Freeman ⁽¹⁾ Katherine A. Cattnach Mary Ann King Clint D. McDonnough Mark R. Patterson	<ul style="list-style-type: none">Assists the board in its general oversight of our accounting financial reporting process, audits of our financial statements, internal controls and internal audit functionsAppointment, compensation and oversight of our independent auditorsRepresents and assists the board in its oversight of:<ul style="list-style-type: none">the quality or integrity of our financial statements;our compliance with legal and regulatory requirements; andthe performance of our internal audit department and independent auditorsDiscusses the adequacy and effectiveness of our internal controls over financial reportingOversees our compliance with procedures and processes pertaining to corporate ethics and standards of business conductEstablishes procedures for the receipt, retention and treatment of complaints received concerning accounting, auditing, internal controls and financial reporting mattersOversees risk management policies and risk assessmentPre-approves all non-audit services to be provided to the Company by the independent auditors	10

Committee	Members on 12/31/2016	Key Functions	Number of Meetings in 2016
Compensation	Jon A. Grove ⁽¹⁾ Robert A. McNamara Mark R. Patterson Lynne B. Sagalyn	<ul style="list-style-type: none"> • Administers and approves general compensation policies applicable to our key executive officers • Reviews and approves compensation for the board and its committees • Reviews and ensures the appropriate administration of our compensation and benefit plans, programs and policies • Determines and approves the compensation of our CEO • Sets annual objectives for, and evaluates the performance of, our CEO, with input from the board • Reviews and recommends to the board short- and long-term compensation for the principal officers of the Company who report directly to our CEO • Approves all employment and severance agreements for senior vice presidents and above • Develops and administers the contributions and awards, if any, under the 401(k) and profit sharing plans and management incentive programs and other management compensation, if any, including the long-term incentive plan • Appoint and provide oversight of independent compensation consultants 	6
Governance	James D. Klingbeil ⁽¹⁾ Katherine A. Cattanaach Robert P. Freeman Jon A. Grove Mary Ann King Clint D. McDonnough Robert A. McNamara Mark R. Patterson Lynne B. Sagalyn	<ul style="list-style-type: none"> • Exercises general oversight of board governance matters • Reviews the size, role, composition and structure of our board and its committees • Reviews and evaluates the board and its members • Serves as the nominating committee for board members • Reviews and updates our Corporate Governance Policies • Considers, develops and makes recommendations to the board regarding matters related to corporate governance • Ensures that each committee conducts an annual assessment 	4
Executive	James D. Klingbeil ⁽¹⁾ Lynne B. Sagalyn Thomas W. Toomey	<ul style="list-style-type: none"> • Performs the duties and exercises the powers delegated to it by the board • Meets only when board action on a significant matter is required and it is impractical or not feasible to convene a full meeting of the board 	0

(1) Committee Chair.

The Chairman of the Board is an ex-officio member of the Audit and Compensation Committees with the right to attend any Audit and Compensation Committee meeting, and has the right to vote on matters before the Audit and Compensation Committees in the case of a tie vote. In the event that the Chair of the Governance Committee is not also the Chairman of the Board, the Chairman of the Board will be an ex-officio member of the Governance Committee with the right to attend any Governance Committee meeting, and shall have voting rights in the case of a tie vote.

The Role of the Board in Risk Oversight

The board has oversight responsibility with respect to risk management and is not responsible for day-to-day management of risk, which is the responsibility of senior management. The board's role in the Company's risk oversight process includes receiving regular reports from members of senior management on areas of material risk to the Company, including operational, financial, legal, strategic, cyber security and reputational risks. The Audit Committee, established in accordance with the applicable provisions of the Securities Exchange Act of 1934, assists the board in fulfilling its oversight responsibility by performing the following:

- reviewing with management the Company's major financial exposures, including risk exposure to floating rate debt and the steps management has taken to monitor and control such exposures, including the Company's risk assessment process and risk management policies and net financial funding requirements, including financial flexibility, balance sheet maturities and financial ratios;

- reviewing and discussing with management, the internal auditors and the independent auditors, the Company's policies with respect to risk assessment and risk management, including operational risks such as cybersecurity risk; and
- establishing procedures for the receipt, retention and treatment of complaints received by the Company regarding accounting, internal accounting controls or auditing matters and the confidential, anonymous submission by Company employees of concerns regarding questionable accounting or auditing matters.

Communicating with the Board

Our board provides a process for stockholders and all other interested parties to send communications to the board. Any stockholder and all other interested parties who wish to communicate with the board or any specific director, including the Chairman, may write to:

UDR, Inc.
Attn: Board of Directors
1745 Shea Center Drive,
Suite 200
Highlands Ranch, Colorado 80129-1540

Depending on the subject matter of the communication, management will:

- forward the communication to the director or directors to whom it is addressed (matters addressed to the Chairman of the Board will be forwarded unopened directly to the Chairman);
- attempt to handle the inquiry directly where the communication does not appear to require direct attention by the board, or an individual member of the board, e.g., the communication is a request for information about the Company or is a stock-related matter; or
- not forward the communication if it is primarily commercial in nature or if it relates to an improper or irrelevant topic.

Stockholders and all other interested parties may submit concerns regarding accounting matters via the Company's third-party anonymous reporting system at www.mysafeworkplace.com or by calling 1-800-461-9330. Instructions for making a report are published in the Corporate Governance subsection of the Investor Relations section of the Company's website at ir.udr.com.

COMPENSATION OF DIRECTORS

The following table provides information concerning the compensation of our directors for fiscal 2016.

Director Compensation Table

Name (a)	Fees Earned or Paid in Cash (\$) (b)	Stock Awards (\$) (c) ⁽¹⁾⁽²⁾	Option Awards (\$) (d)	Non-Equity Incentive Plan Compensation (\$) (e)	Change in Pension Value and Nonqualified Deferred Compensation Earnings (f)	All Other Compensation (\$) (g) ⁽³⁾	Total (\$) (h)
Katherine A. Cattanach ⁽⁴⁾	\$ 80,000	\$ 135,000	-0-	-0-	-0-	\$ 5,479	\$ 220,479
Robert P. Freeman ⁽⁴⁾	80,000	150,000	-0-	-0-	-0-	5,049	235,049
Jon A. Grove ⁽⁴⁾	80,000	150,000	-0-	-0-	-0-	5,049	235,049
Mary Ann King ⁽⁴⁾	80,000	135,000	-0-	-0-	-0-	4,720	219,720
James D. Klingbeil ⁽⁴⁾	120,000	230,000	-0-	-0-	-0-	7,684	357,684
Clint D. McDonnough ⁽⁵⁾	72,548	122,425	-0-	-0-	-0-	2,687	197,660
Robert A. McNamara	80,000	135,000	-0-	-0-	-0-	2,963	217,963
Mark R. Patterson	80,000	135,000	-0-	-0-	-0-	2,963	217,963
Lynne B. Sagalyn	80,000	135,000	-0-	-0-	-0-	3,296	218,296
Thomas W. Toomey ⁽⁶⁾	-0-	-0-	-0-	-0-	-0-	-0-	-0-

- (1) The dollar amount reflected in the "Stock Awards" column reflects the aggregate grant date fair value, computed in accordance with FASB ASC Topic 718, of a grant of shares of restricted stock or Class 1 LTIP Units, which vested on the anniversary date of the grant, as discussed below under "Director Compensation Table Discussion." For those non-employee directors who elected to receive restricted stock, the amount of restricted stock was 3,652 shares (6,221 shares for a non-employee Chairman of the Board), which was priced at \$36.97 per share, which was the closing sales price of our common stock on January 4, 2016, the date of grant. For those non-employee directors who elected to receive Class I LTIP Units, the amount was 3,671 units (6,255 units for a non-employee Chairman of the Board, and the Class I LTIP Units were priced at \$36.77 per unit, the closing sales price of our common stock on February 4, 2016, the date of grant.
- (2) The following table sets forth the restricted stock awards, Class 1 LTIP Unit awards and non-qualified stock option awards outstanding as of December 31, 2016 for each of our non-employee directors. Mr. Toomey's holdings are set forth under the heading "Executive Compensation" in this proxy statement. The restrictions relating to these awards are described in more detail below under the heading "Director Compensation Table Discussion — 2016 Director Compensation Program."

Director	Restricted Stock Awards Outstanding*	LTIP Unit Awards Outstanding*	Non-Qualified Stock Option Awards Outstanding
Katherine A. Cattanach	2,164	3,671	-0-
Robert P. Freeman	-0-	6,255	-0-
Jon A. Grove	-0-	6,255	-0-
Mary Ann King	-0-	5,847	-0-
James D. Klingbeil	-0-	9,519	-0-
Clint D. McDonnough	-0-	3,329	-0-
Robert A. McNamara	-0-	3,671	-0-
Mark R. Patterson	-0-	3,671	-0-
Lynne B. Sagalyn	947	2,720	-0-

* Restricted stock or LTIP Unit awards that were granted on January 3, 2017 pursuant to our 2017 independent director compensation program are not included in this table, but are discussed below under "Director Compensation Table Discussion — 2017 Director Compensation Program."

- (3) The dollar amount in this column includes dividends on all outstanding stock awards.
- (4) These directors elected to receive their fees in restricted stock and/or Class 1 LTIP Units, as follows: Ms. Cattanach: 2,164 shares of restricted stock; Mr. Freeman: 2,176 Class 1 LTIP Units; Mr. Grove: 2,176 Class 1 LTIP Units; Ms. King: 2,176 Class 1 LTIP Units; Mr. Klingbeil: 3,264 Class 1 LTIP Units.
- (5) Mr. McDonnough was appointed to the Board on February 4, 2016, and therefore he received a pro rata portion of the compensation provided for in the 2016 Director Compensation Program.
- (6) Mr. Toomey is our Chief Executive Officer and President. Because he is an employee of the Company, he receives no additional compensation for service as a director of the Company. His total compensation for 2016 is set forth below under the heading "Executive Compensation."

Director Compensation Table Discussion

Our compensation program for independent directors is designed to attract and retain highly qualified board members who can work with senior management to establish key strategic goals in support of long-term stockholder value creation. The program consists of a combination of a cash retainer fee and a grant of equity awards. Total compensation was targeted at the median level of a diversified group of public REITs. The compensation program was set at competitive levels in recognition of the time commitments and responsibility levels associated with serving on public company boards within the current environment.

We review our independent director compensation annually to ensure that we are competitive and to allow us to recruit and retain qualified candidates to serve as directors of the Company.

2016 Director Compensation Program

LTIP Units. On December 4, 2015, the Compensation Committee approved an amendment to the 1999 Long-Term Incentive Plan to provide for awards of LTIP Units of United Dominion Realty, L.P., a Delaware limited partnership, which we refer to as the “Operating Partnership.” The Company is the parent company and sole general partner of the Operating Partnership. As described below, the Company’s non-employee directors may elect to receive Class 1 LTIP Units. Subject to the conditions set forth in the Ninth Amendment to the Amended and Restated Agreement of Limited Partnership and subject to the vesting conditions specified with respect to the Class 1 LTIP Units, each Class 1 LTIP Unit may be converted, at the election of the holder, into a unit of limited partnership of the Operating Partnership (“OP Units”), and a holder of OP Units has the right to require the Operating Partnership to redeem all or a portion of the OP Units held by the holder in exchange for a cash payment based on the market value of our common stock at the time of redemption. However, the Operating Partnership’s obligation to pay the cash amount is subject to the prior right of the Company to acquire such OP Units in exchange for either the cash amount or shares of our common stock.

Retainer. For 2016, each non-employee director then serving on the board received an annual retainer fee of \$80,000 (\$120,000 for a non-employee Chairman of the Board). The chairpersons of each of the Audit and Compensation Committees received an annual retainer fee of \$15,000. These fees were paid in January 2016.

The non-employee directors could elect to receive the cash portion of their 2016 compensation in cash, in all stock, or in a combination of cash, stock or Class 1 LTIP Units.

Equity Grant. Each non-employee director then serving on the board also received a grant of \$135,000 in value of shares of restricted stock and/or Class 1 LTIP Units (\$230,000 for the non-employee Chairman of the Board). For those non-employee directors who elected to receive restricted stock, the restricted stock was priced at \$36.97 per share, which was the closing sales price of our common stock on January 4, 2016, the date of grant. The shares of restricted stock vested on December 31, 2016. The non-employee directors receiving restricted stock are entitled to receive dividends during the vesting period; however, any unvested shares at the end of the one-year vesting period will be returned to us and cancelled.

For those non-employee directors who elected to receive Class 1 LTIP Units, the Class 1 LTIP Units were priced at \$36.77 per unit, the closing sales price of our common stock on February 4, 2016, the date of grant. The Class 1 LTIP Units vested on December 31, 2016.

2017 Director Compensation Program

Retainer. For 2017, there was no change to the director compensation program. Each non-employee director then serving on the board received an annual retainer fee of \$80,000 (\$120,000 for a non-employee Chairman of the Board). The chairpersons of each of the Audit and Compensation Committees received an annual retainer fee of \$15,000. These fees were paid in January 2017.

The non-employee directors could elect to receive the cash portion of their 2017 compensation in cash, in all stock, or in a combination of cash, stock or Class 1 LTIP Units.

Equity Grant. Each non-employee director then serving on the board also received a grant of \$135,000 in value of shares of restricted stock and/or Class 1 LTIP Units (\$230,000 for the non-employee Chairman of the Board). For those non-employee directors who elected to receive restricted stock, the restricted stock was priced at \$35.95 per share, which was the closing sales price of our common stock on January 3, 2017, the date of grant. The shares of restricted stock vest on December 31, 2017. The non-employee

directors receiving restricted stock are entitled to receive dividends during the vesting period; however, any unvested shares at the end of the one-year vesting period will be returned to us and cancelled.

For those non-employee directors who elected to receive Class 1 LTIP Units, the Class 1 LTIP Units were priced at \$35.95 per unit, the closing sales price of our common stock on January 3, 2017, the date of grant. The Class 1 LTIP Units vest on December 31, 2017.

Directors who are also employees of the Company receive no additional compensation for service as a director. All directors are reimbursed for expenses incurred in connection with attending a board meeting or committee meeting in accordance with our Director Expense Reimbursement Policy.

SECURITY OWNERSHIP OF CERTAIN BENEFICIAL OWNERS AND MANAGEMENT

The following table sets forth the shares of our common stock beneficially owned by (1) each of our directors, (2) the named executive officers, (3) all of our directors and executive officers as a group, and (4) all persons known by us to beneficially own more than 5% of our outstanding voting stock. We have determined the beneficial ownership shown on this table in accordance with the rules of the SEC. Under those rules, shares are considered beneficially owned if held by the person indicated, or if such person, directly or indirectly, through any contract, arrangement, understanding, relationship or otherwise has or shares the power to vote, to direct the voting of and/or to dispose of or to direct the disposition of such security. Except as otherwise indicated in the accompanying footnotes, beneficial ownership is shown as of March 20, 2017.

Amount and Nature of Beneficial Ownership

Name of Beneficial Owner	Shares Beneficially Owned ⁽¹⁾	Shares for Which Beneficial Ownership can be Acquired Within 60 Days ⁽²⁾	Shares for Which Beneficial Ownership can be Acquired upon Redemption of Partnership Interests ⁽³⁾	Total Beneficial Ownership	
				Number of Shares ⁽²⁾⁽⁴⁾	Percent of Class ⁽⁴⁾⁽⁵⁾
Thomas W. Toomey	1,161,295 ⁽⁶⁾	1,868,423	504,056	3,533,774	1.31%
James D. Klingbeil	166,303 ⁽⁷⁾	—	2,240,469 ⁽⁷⁾	2,406,772	*
Warren L. Troupe	546,151	366,540	108,349	1,021,040	*
Jon A. Grove	472,308	—	12,653	484,961	*
Jerry A. Davis	217,172	—	104,885	322,057	*
Harry G. Alcock	125,163	—	104,885	230,048	*
Robert P. Freeman	93,404 ⁽⁸⁾	—	12,653	106,057	*
Lynne B. Sagalyn	93,199 ⁽⁹⁾	—	5,502	98,701	*
Katherine A. Cattanaeh	55,836	—	9,652	65,488	*
Joseph D. Fisher	33,379	—	17,330	50,709	*
Mark R. Patterson	8,983	—	7,426	16,409	*
Robert A. McNamara	7,651	—	7,426	15,077	*
Mary Ann King	2,549	—	11,828	14,377	*
Clint D. McDonnough	7,000	—	7,084	14,084	*
All directors and executive officers as a group (14 persons)	2,990,393	2,234,963	3,154,198	8,379,554	3.07%
The Vanguard Group ⁽¹⁰⁾	45,953,841	—	—	45,953,841	17.19%
Vanguard Specialized Funds ⁽¹¹⁾	20,269,429	—	—	20,269,429	7.58%
Cohen & Steers, Inc. ⁽¹²⁾	44,863,607	—	—	44,863,607	16.78%
BlackRock, Inc. ⁽¹³⁾	28,396,700	—	—	28,396,700	10.62%
FMR LLC ⁽¹⁴⁾	20,700,126	—	—	20,700,126	7.74%
Daiwa Asset Management Co. Ltd ⁽¹⁵⁾	17,780,140	—	—	17,780,140	6.65%
State Street Corporation ⁽¹⁶⁾	15,725,877	—	—	15,725,877	5.88%

* Represents beneficial ownership of less than 1%, based on 267,396,821 shares of common stock outstanding as of March 20, 2017. On March 20, 2017, there were 2,796,903 shares of our Series E preferred stock and 16,157,807 shares of our Series F preferred stock outstanding.

- (1) In addition to the shares of common stock beneficially owned, Mr. Klingbeil is deemed to beneficially own indirectly 2,221,214 shares of our Series F preferred stock held by certain trusts, limited partnerships, limited liability companies and other entities, or 13.75% of our outstanding Series F preferred stock.
- (2) Assumes exercise in full of all options exercisable within 60 days of March 20, 2017.
- (3) Includes the number of shares of common stock into which OP Units and granted LTIP Units of the Operating Partnership, beneficially owned by the person, are redeemable if the Company elects to issue shares of common stock rather than pay cash on such redemption. The holder of the OP Units has the right to require the Operating Partnership to redeem all or a portion of the OP Units held by the holder in exchange for a cash payment based on the market value of our common stock at the time of redemption. However, the Operating Partnership's obligation to pay the cash amount is subject to the prior right of the Company to acquire such OP Units in exchange for either the cash amount or shares of our common stock. Granted LTIP Units vest over periods between one and three years and may be converted into OP Units provided that such LTIP Units have been outstanding for at least two years from the date of grant. However, Class 2 LTIP Units are granted at the maximum potential payout and will vest only to the extent that pre-established performance metrics are met for the applicable performance period, subject to continued employment.

- (4) Such beneficial ownership calculations assume that all OP Units beneficially owned by the person indicated and outstanding as of March 20, 2017, are redeemed in exchange for shares of common stock (notwithstanding any holding period requirements or exchange rights). See Notes (3) and (7).
- (5) Based on 267,396,821 shares of common stock outstanding at the close of business on March 20, 2017. Shares issuable pursuant to options which are exercisable within 60 days of March 20, 2017, or upon redemption of the OP Units, are deemed outstanding for computing the percentage of the person holding such options or shares, but are not deemed outstanding for computing the percentage of any other person.
- (6) Includes 178,324 shares of common stock subject to a pledge by Mr. Toomey. Includes 110,000 shares of common stock indirectly held in a trust for Mr. Toomey's children.
- (7) Mr. Klingbeil is deemed to indirectly beneficially own 909,236 shares of common stock into which OP Units directly owned by certain trusts, limited partnerships, limited liability companies and other entities are redeemable if the Company elects to issue shares of common stock rather than pay cash on such redemption. Includes 592,663 OP Units owned directly by Mr. Klingbeil that were pledged as security for a line of credit, as well as 57,730 OP Units that were pledged as security for a line of credit by a company wholly-owned by Mr. Klingbeil.
- (8) Includes 66,940 shares of common stock pledged in a margin account.
- (9) Includes 540 shares of common stock owned in a trust for Dr. Sagalyn's daughter, which shares Dr. Sagalyn may be deemed the beneficial owner of as a result of her shared power to vote and dispose of such shares. Dr. Sagalyn disclaims any beneficial ownership interest in such shares.
- (10) Beneficial ownership is as of December 31, 2016, as reflected in a statement on Schedule 13G filed by The Vanguard Group ("Vanguard") with the SEC on February 13, 2017. Vanguard has its principal business office at 100 Vanguard Blvd., Malvern, Pennsylvania 19355. Vanguard has the sole power to dispose of 45,188,270 shares owned and the sole power to vote or direct the voting of 766,728 shares owned. Vanguard has shared power to dispose of 765,571 shares of common stock owned, and the shared power to vote or direct the voting of 349,041 shares owned. Vanguard Fiduciary Trust Company, a wholly owned subsidiary of Vanguard, is the beneficial owner of 345,130 shares as a result of its serving as investment manager of collective trust accounts. Vanguard Investments Australia, Ltd., a wholly owned subsidiary of Vanguard, is the beneficial owner of 842,039 shares as a result of serving as investment manager or Australian investment offerings.
- (11) Beneficial ownership is as of December 31, 2016, as reflected in the statement on Schedule 13G filed by Vanguard Specialized Funds – Vanguard REIT Index Fund ("Vanguard Specialized") with the SEC on February 14, 2017. Vanguard Specialized has its principal business office at 100 Vanguard Blvd., Malvern, Pennsylvania 19355. Vanguard Specialized has the sole power to vote or direct the voting of 20,269,429 shares of common stock owned.
- (12) Beneficial ownership is as of December 31, 2016, as reflected in a statement on Schedule 13G filed by Cohen & Steers, Inc. ("C&S") with the SEC on February 14, 2017. According to such Schedule 13G, C&S, a parent holding company, reported that it has sole voting power with respect to 24,643,961 shares of common stock and sole dispositive power with respect to 44,863,607 shares of common stock. Cohen & Steers Capital Management, Inc. ("CSCA"), a wholly-owned subsidiary of C&S and an investment adviser registered under Section 203 of the Investment Advisers Act of 1940, reported that it has sole voting power with respect to 24,514,561 shares and sole dispositive power with respect to 44,482,969 shares. Cohen & Steers UK Limited reported that it has sole voting power with respect to 129,400 shares and sole dispositive power with respect to 360,638 shares. The address for each of C&S and CSCA is 280 Park Avenue, 10th Floor, New York, New York 10017. The address for Cohen & Steers UK Limited is 50 Pall Mall, 7th Floor, London, United Kingdom SW1Y 5JH.
- (13) Beneficial ownership is as of December 31, 2016, as reflected in a statement on Schedule 13G filed by BlackRock, Inc. ("BlackRock") with the SEC on January 17, 2017. BlackRock has its principal business office at 55 East 52nd Street, New York, New York 10055. BlackRock has the sole power to dispose of 28,396,700 shares of common stock owned and the sole power to vote or direct the voting of 25,749,948 shares owned. BlackRock is the beneficial owner as a result of being a parent company or control person of the following subsidiaries, each of which holds less than 5% of the outstanding shares of common stock: BlackRock (Luxembourg) S.A.; BlackRock (Netherlands) B.V.; BlackRock (Singapore) Limited; BlackRock Advisors (UK) Limited; BlackRock Advisors, LLC; BlackRock Asset Management Canada Limited; BlackRock Asset Management Ireland Limited; BlackRock Asset Management North Asia Limited; BlackRock Asset Management Schweiz AG; BlackRock Capital Management; BlackRock Financial Management, Inc.; BlackRock Fund Advisors; BlackRock Fund Managers Ltd; BlackRock Institutional Trust Company, N.A.; BlackRock International Limited; BlackRock Investment Management (Australia) Limited; BlackRock Investment Management (UK) Ltd; BlackRock Investment Management, LLC; BlackRock Japan Co Ltd; and BlackRock Life Limited.
- (14) Beneficial ownership is as of December 31, 2016, as reflected in a statement on Schedule 13G filed by FMR LLC with the SEC on February 14, 2017. FMR LLC has its principal business office at 245 Summer Street, Boston, Massachusetts 02210. FMR LLC has sole power to dispose of 20,700,126 shares owned and the sole power to vote or direct the voting of 15,410,277 shares owned. According to the Schedule 13G, FMR LLC is the beneficial owner as a result of being a parent company or control person of the following subsidiaries, each of which holds less than 5% of the outstanding shares of common stock: FIAM LLC; Fidelity Institutional Asset Management Trust Company; and Strategic Advisers, Inc. FMR Co., Inc., a subsidiary of FMR LLC, beneficially owns 5% or greater of the outstanding shares of the security class reported on the Schedule 13G. The Schedule 13G indicates that Abigail P. Johnson is a Director, Chairman and Chief Executive Officer of FMR LLC. Members of the family of Johnson family, including Abigail P. Johnson, are the predominant owners, directly or through trusts, of Series B voting common shares of FMR LLC, representing 49% of the voting power of FMR LLC. The Johnson family group and all other Series B shareholders have entered into a shareholders' voting agreement under which all Series B voting common shares will be voted in accordance with the majority vote of Series B voting common shares. Accordingly, through their ownership of voting common shares and the execution of the shareholders' voting agreement, members of the Johnson family may be deemed, under the Investment Company Act of 1940, to form a controlling group with respect to FMR LLC. Neither FMR LLC nor Abigail P. Johnson has the sole power to vote or direct the voting of the shares owned directly by the various investment companies registered under the Investment Company Act ("Fidelity Funds") advised by Fidelity Management & Research Company ("FMR Co"), a wholly owned subsidiary of FMR LLC, which power resides with the Fidelity Funds' Boards of Trustees. Fidelity Management & Research Company carries out the voting of the shares under written guidelines established by the Fidelity Funds' Boards of Trustees.
- (15) Beneficial ownership is as of December 31, 2016, as reflected in a statement on Schedule 13G filed by Daiwa Asset Management Co. Ltd ("Daiwa") with the SEC on February 7, 2017. Daiwa has its principal business office at GranTokyo North Tower, 9-1 Marunouchi 1-chome, Chiyoda-ku, Tokyo, Japan 100-6753. Daiwa has the sole power to dispose of 42,300 shares of common stock owned, shared power to dispose of 17,737,840 shares owned and the sole power to vote or direct the voting of 17,780,140 shares owned.
- (16) Beneficial ownership is as of December 31, 2016, as reflected in a statement on Schedule 13G filed by State Street Corporation ("State Street") with the SEC on February 10, 2017. State Street has its principal business office at State Street Financial Center, One Lincoln Street, Boston, MA 02111. State Street has shared power to dispose of 15,725,877 shares owned and the shared power to vote or direct the voting of 15,725,877 shares owned. State Street is the beneficial owner as a result of being a parent company or control person of the following subsidiaries, each of which holds less than 5% of the outstanding shares of common stock: State Street Bank and Trust Company; SSGA Funds Management, Inc.; State Street Global Advisors, Ltd; State Street Global Advisors, Australia, Limited; State Street Global Advisors (Asia) Limited; State Street Global Advisors (Japan) Co., Ltd; and State Street Global Advisors France, S.A.

EXECUTIVE OFFICERS

The following table sets forth information about our executive officers. The executive officers listed below serve in their respective capacities at the discretion of our Board of Directors.

Name	Age	Office	Since
Thomas W. Toomey	56	President, Chief Executive Officer, and Director	2001
Warren L. Troupe	63	Senior Executive Vice President	2008
Jerry A. Davis	54	Senior Vice President — Chief Operating Officer	2013
Joseph D. Fisher	37	Senior Vice President — Chief Financial Officer	2017
Harry G. Alcock	54	Senior Vice President — Chief Investment Officer	2017

Set forth below is certain biographical information about our executive officers. Mr. Toomey's biographical information is provided in this proxy statement under the heading "Proposal No. 1 Election of Directors."

Mr. Troupe oversees all financial, treasury, compliance and legal functions of the Company. He joined us in March 2008 as Senior Executive Vice President. In May 2008, he was appointed the Company's Corporate Compliance Officer and in October 2008 he was named the Company's Corporate Secretary. Prior to joining us, Mr. Troupe was a partner with Morrison & Forester LLP from 1997 to 2008. He currently serves as a member of the Executive Committee of the National Multifamily Housing Council (NMHC), and is a member of the Urban Land Institute.

Mr. Davis oversees property operations, human resources and technology. He originally joined us in March 1989 as Controller and subsequently moved into Operations as an Area Director and in 2001 he accepted the position of Chief Operating Officer of JH Management Co., a California-based apartment company. He returned to the Company in August 2002 and, in 2013, Mr. Davis was promoted to Senior Vice President — Chief Operating Officer. He began his career in 1984 as a Staff Accountant for Arthur Young & Co. He currently serves as a member of the Executive Council of the NMHC, and is on the Board of Directors of the National Apartment Association.

Mr. Fisher oversees the areas of accounting, tax, financial planning and analysis, investor relations and SEC reporting. He joined us in January 2017 as Senior Vice President — Chief Financial Officer. Mr. Fisher previously served as Co-Head of the Americas and Co-Lead Portfolio Manager at Deutsche Asset and Wealth Management since 2007. Prior to serving in those positions, he was Associate, Structured Debt Investments from April 2005 to June 2007, and Portfolio Analyst, Portfolio Management Group from May 2004 to June 2006. From June 2003 to May 2004, Mr. Fisher was an Asset Management Analyst at Principal Real Estate Investors.

Mr. Alcock oversees the Company's acquisitions, dispositions, development, redevelopment and asset management. He joined us in December 2010 as Senior Vice President — Asset Management and in February 2017 was promoted to Senior Vice President — Chief Investment Officer. Prior to joining the Company, Mr. Alcock was with AIMCO for over 16 years, serving most recently as Executive Vice President, Co-Head of Transactions and Asset Management. He was appointed Executive Vice President and Chief Investment Officer in 1999, a position he held through 2007. Mr. Alcock established and chaired AIMCO's Investment Committee, established the portfolio management function and at various times led the property debt and redevelopment departments. He currently serves as a member of the Executive Council of the NMHC, and is a member of the Multifamily Gold Council for Urban Land Institute.

EXECUTIVE COMPENSATION

Compensation Discussion and Analysis

In this section, we describe the material components of our executive compensation program for our NEOs, whose compensation is set forth in the 2016 Summary Compensation Table and other compensation tables contained in this Proxy Statement:

NAMED EXECUTIVE OFFICERS (NEOs)

- **Thomas W. Toomey**, Chief Executive Officer and President;
- **Warren L. Troupe**, Senior Executive Vice President;
- **Jerry A. Davis**, Senior Vice President – Chief Operating Officer;
- **Harry G. Alcock**, Senior Vice President – Chief Investment Officer; and
- **Thomas M. Herzog**, former Senior Vice President – Chief Financial Officer.*

*Mr. Herzog resigned effective June 3, 2016.

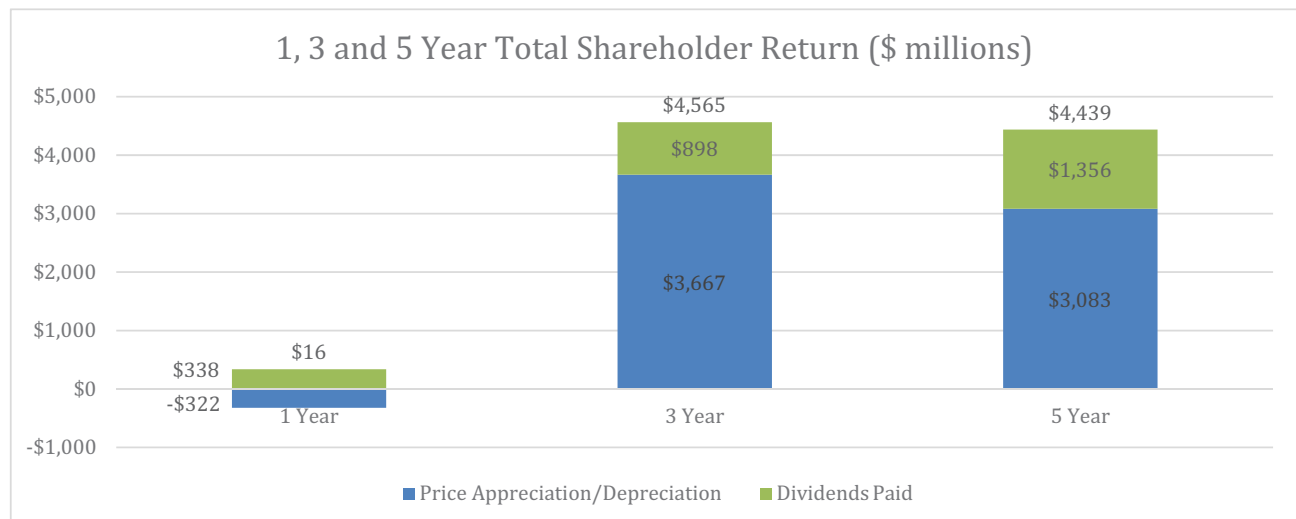
We also provide an overview of our executive compensation philosophy and our executive compensation program. In addition, we explain how and why our Compensation Committee arrived at the specific compensation decisions involving the NEOs for fiscal year 2016.

2016 Financial Performance

UDR delivered a total shareholder return of 0.27% during 2016, and our 3 year total shareholder return exceeded both the FTSE Apartment REIT Index and the FTSE NAREIT Equity Index and our 5 year total shareholder return exceeded the FTSE Apartment REIT Index.

1, 3 and 5 Year Total Shareholder Return as of December 31, 2016

	1-Year	3-Year	5-Year
UDR	0.27%	73.25%	73.26%
FTSE Apartment REIT Index	2.86%	67.24%	67.76%
FTSE NAREIT Equity Index	8.52%	45.74%	76.30%
S&P 500	11.96%	29.57%	98.18%



177th Consecutive Dividend Paid

Our January 2017 dividend represented our 177th consecutive quarterly dividend paid. We are committed to returning value to our shareholders and have increased our dividend 7.9% annually over the past 3 years.

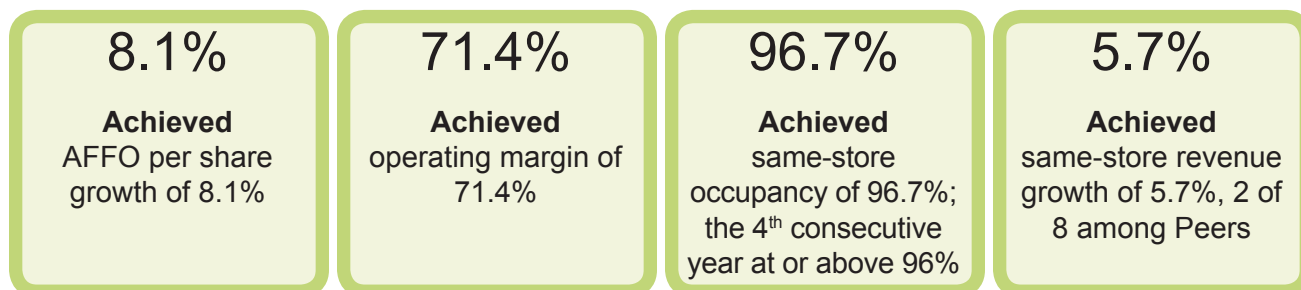
177	Consecutive quarterly dividends paid
7.9%	3-year average dividend per share growth
9.7%	3-year average AFFO per share growth

2016 Operating Performance

Improvement of our Five Strategic Objectives

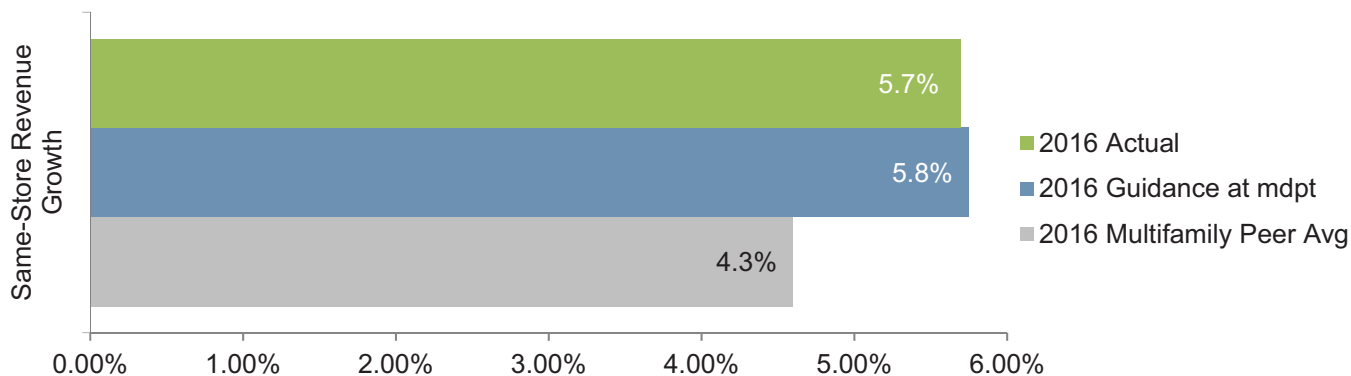
- Our 2016 results consisted of improvement across all five of our strategic objectives, which are; 1) increase cash flow to support dividend growth, 2) maintain a flexible / strong balance sheet, 3) strengthen the quality of our portfolio, 4) capital allocation and 5) create a great place to work and live. Below is a summary of our results categorized by objective.

1. Increase Cash Flow to Support Dividend Growth



Same-Store Revenue Growth

- Second best of the 8 multifamily peers in 2016 (NYSE: AIV, AVB, CPT, EQR, ESS, MAA, and MORE)⁽¹⁾.
- Same-Store Revenue Growth: 5.7%, exceeded the apartment peer average by 140 bps.
- Performed in-line with original 2016 guidance on all same-store metrics.

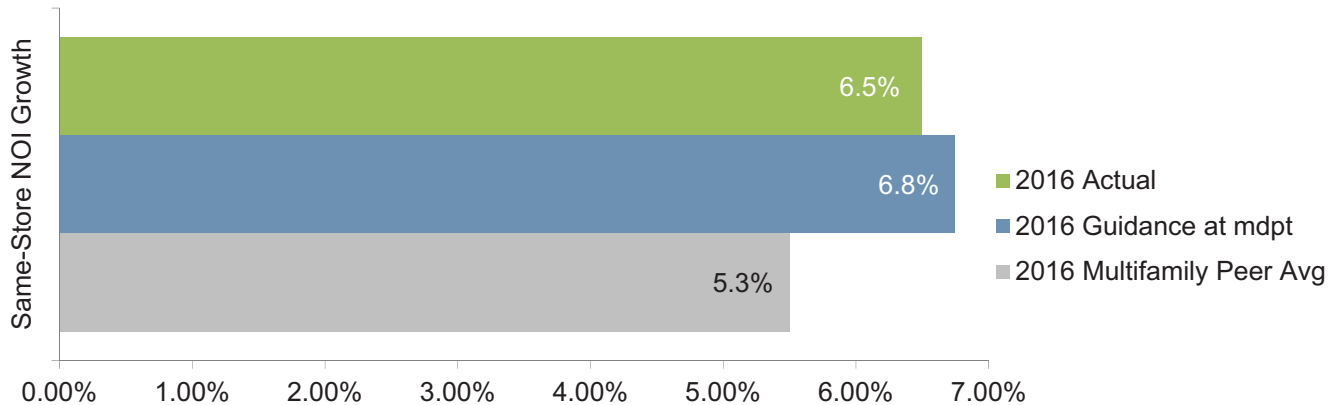


(1) AIV: Apartment Investment and Management Company; AVB: AvalonBay Communities, Inc.; CPT: Camden Property Trust; EQR: Equity Residential; ESS: Essex Property Trust, Inc.; MAA: Mid-America Apartment Communities, Inc.; and MORE: Monogram Residential Trust.

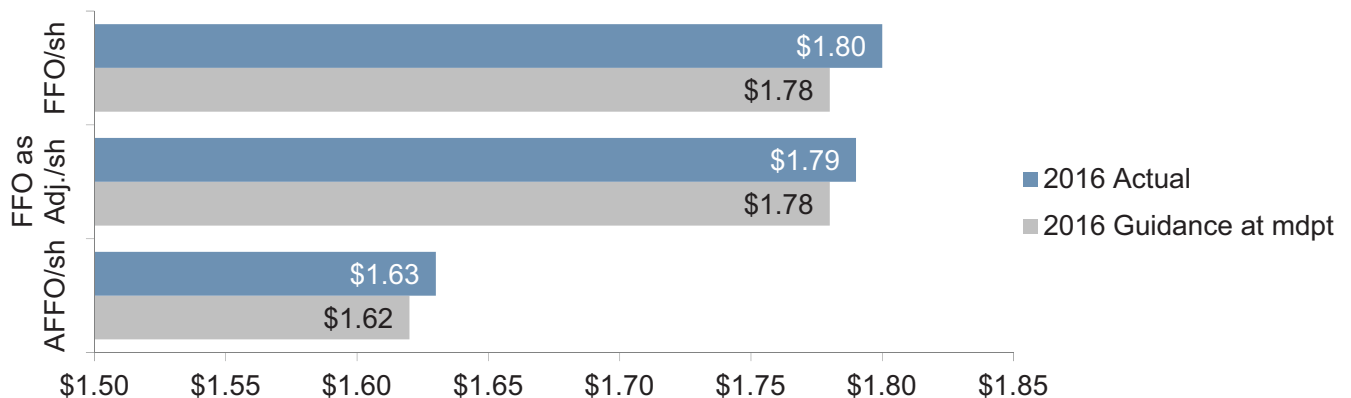
*We present reconciliations of certain non-GAAP financial measures to their most directly comparable US generally accepted accounting principles (GAAP) measures in "Item 7. Management's Discussion and Analysis of Financial Condition and Results of Operations - Apartment Community Operations" in our 2016 Annual Report, including reconciliations of net income/loss reported under GAAP to NOI, FFO, FFO as Adjusted and AFFO, as well as additional information about non-GAAP measures.

Same-store net operating income growth

- Second best of the 8 multifamily peers in 2016.
- Same-store net operating income (“NOI”) growth: 6.5% (see “Item 7. Management’s Discussion and Analysis of Financial Condition and Results of Operations - Apartment Community Operations” in our 2016 Annual Report for a reconciliation of net income/loss reported under US generally accepted accounting principles (GAAP) to NOI, as well as additional information about this non-GAAP measure).
- Exceeded the apartment peer average by 124 bps.



2016 FFO, FFO as Adjusted and AFFO all exceeded the midpoint of beginning of year guidance ranges (see “Item 7. Management’s Discussion and Analysis of Financial Condition and Results of Operations - Funds from Operations, Funds from Operations as Adjusted and Adjusted Funds from Operations” in our 2016 Annual Report for a reconciliation of net income/loss reported under US GAAP to FFO, FFO as Adjusted and AFFO, as well as additional information about these non-GAAP measures).



2. Flexible / Strong Balance Sheet

\$174M

Raised
\$174 million equity
issued in conjunction
with S&P 500
inclusion

\$300M

Issued
\$300 million of
10-year unsecured
debt at 2.95%

32.1%

Achieved
debt to gross assets,
190 bps better than
the midpoint of initial
guidance

5.1x

Achieved
net debt to EBITDA^(a),
0.4x better than the
midpoint of initial
guidance

*We present reconciliations of certain non-GAAP financial measures to their most directly comparable US generally accepted accounting principles (GAAP) measures in "Item 7. Management's Discussion and Analysis of Financial Condition and Results of Operations - Apartment Community Operations" in our 2016 Annual Report, including reconciliations of net income/loss reported under GAAP to NOI, FFO, FFO as Adjusted and AFFO, as well as additional information about non-GAAP measures.

^(a) We present reconciliations of these non-GAAP financial measures to their most directly comparable GAAP measures, as well as additional information, in "Definitions" on page 76.

3. Strengthen Quality of Our Portfolio

\$285M

Sold
\$285M of operating
communities that had
exhausted their value
creation potential to
reinvest into well-located
developments

8.7%

Achieved
total portfolio income per
occupied home growth of
8.7% to \$2,021 per month

\$177M

Purchased
\$70M acquisition of
Milehouse located in
Redmond, WA and
\$106M buy up in Ashton
Bellevue and Ten20
located in Bellevue, WA

4. Capital Allocation

\$913M

Advanced
development pipeline and
its \$217M pro-rata share
of the completed, non-
stabilized development
projects. In total, \$19M of
incremental AFFO

\$445M

Completed
construction on four West
Coast Development JV
communities located
in Anaheim, CA, Los
Angeles, CA and
Seattle, WA

\$217M

Completed
construction on MetLife
Development JV
communities located in
San Francisco, CA and
Los Angeles, CA

Delivered on Transactions

- Delivered the \$163 million (UDR's share) / 447 apartment home 399 Fremont development at a spread of 2.0% to market cap rates. Upon stabilization, \$79 million (UDR's share) of incremental Net Asset Value over construction cost is expected to be produced or 48%.
- Construction was completed on four West Coast Development JV communities located in Anaheim, CA, Los Angeles, CA and Seattle, WA with a total going-in valuation of \$445 million.
- Commenced the construction of 345 Harrison Street, a 585-home development in Boston's South End, with an estimated cost of \$367 million.
- Commenced the construction of Crescent Heights, a 150-home development in a 50% / 50% joint venture with MetLife in Los Angeles, CA, with a total estimated cost of \$126 million and an expected completion of 2018.
- Continued advancing the Company's \$913 million underway development pipeline and its \$217 million pro-rata share of the completed, non-stabilized development projects. In total, \$19 million of incremental AFFO is expected to be produced by the underway development pipeline and the completed, non-stabilized developments.
- Sold \$236 million of non-core assets in 7 communities / 1,402 apartment homes and one core operating property with 380 apartment homes for \$49 million, a gain of \$201 million.
- Simplified the Company's joint venture relationship with MetLife through a variety of strategic transactions.

5. *A Great Place to Work and Live*

- UDR strives to create a great place to both work and live. We measure our success of this strategic objective through associate and resident online surveys. During 2016 we increased both our associate engagement scores and our resident satisfaction scores compared to the previous year.

Compensation Philosophy and Objectives

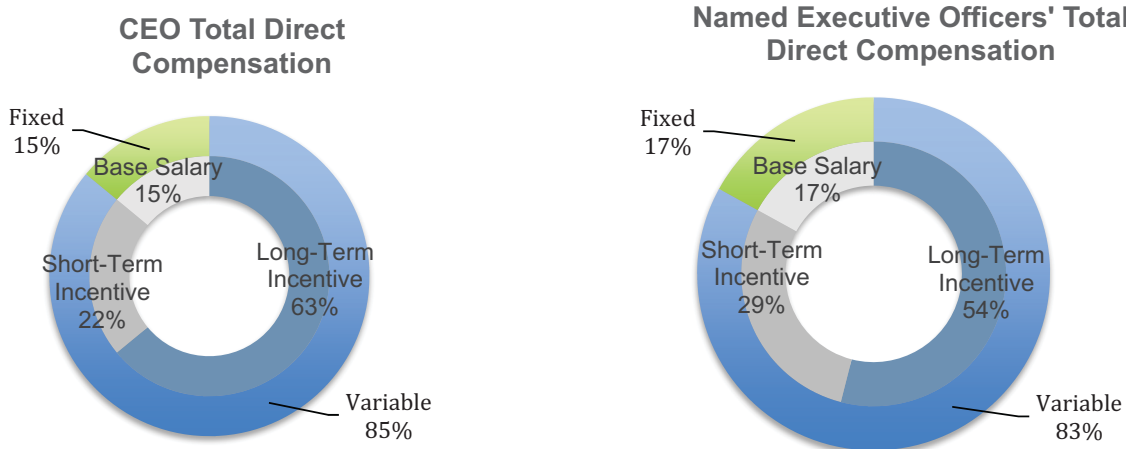
Our executive compensation program has four principal goals:

- attract, retain and motivate effective executive officers;
- align the interests of our executive officers with the interests of the Company and our stockholders;
- incentivize our executive officers based on clearly defined performance goals and measures of successful achievement; and
- align market competitive compensation with our short-term and long-term performance.

Our Compensation Committee determines the form and amount of compensation, as well as the overall structure of our executive compensation program. The compensation of our “named executive officers,” who are identified above, is comprised of a mix of base salary, short-term incentive compensation and long-term incentive compensation. The composition of our named executive officers’ compensation is determined based on the consideration of a number of factors described in more detail below, including a periodic review of relevant comparative market information and alignment of strategic and tactical objectives agreed upon by the board.

Under our executive compensation program, as an executive officer’s level of responsibility increases with his or her relative ability to impact the long-term performance of the Company as a whole, a greater portion of that executive officer’s compensation is based on performance-based incentive compensation, and less is based on base salary, thereby creating the potential for greater variability in the executive officer’s compensation level from year to year. The mix, level and structure of the components of compensation generally reflect the executive officer’s role and relative impact on business results as well as competitive market practices.

Our 2016 performance, including our 2016 performance relative to our peers, along with the individual performance of our named executive officers, including their contributions toward the achievements outlined below, served as key factors in determining compensation for 2016. Consistent with our variable pay-for-performance philosophy, the compensation mix for our CEO and the other named executive officers in 2016 placed a greater emphasis on performance-based incentive compensation, as demonstrated in the graphics below showing the breakdown of our CEO’s Total Direct Compensation for 2016 and our named executive officers’ Total Direct Compensation for 2016. For this purpose, the term “Total Direct Compensation” refers to total cash compensation (including salary and short-term incentive compensation) and the annualized value of target long-term incentive compensation and “Fixed” refers to compensation that was determined at the beginning of 2016 and “Variable” refers to the compensation components that are determined based on the performance of the Company and the executive.



Our 2016 Incentive Compensation Programs

The 2016 incentive compensation programs were focused on providing short-term and long-term compensation based on rigorous performance objectives:

2016 SHORT-TERM INCENTIVE COMPENSATION: PERFORMANCE METRICS (70% based on Company performance; 30% based on individual executive performance)	
✓	FFO as Adjusted per share
✓	Same-Store Revenues <i>Percentile ranking of public apartment REITs by market</i>
✓	Development/Redevelopment FFO <i>Calculated as NOI plus capitalized interest</i>
✓	Net Financial Funding Requirements
✓	Total Transactions <i>Acquisitions/Sales/Development/Redevelopment</i>

2016 LONG-TERM INCENTIVE COMPENSATION: PERFORMANCE METRICS	
33.3%	FFO as Adjusted Growth versus Beginning of Year Guidance
66.7%	3-Year Total Shareholder Return <i>UDR TSR relative to Peer Median TSR</i>

Our short-term incentive compensation awards for 2016 were based on pre-determined weighting between Company performance and individual performance. Company performance (as measured by the applicable metrics set forth in the table above) was weighted equal to or more heavily than individual performance based on the extent to which a particular named executive officer has responsibility for, and influence over, the overall performance of the Company.

The 2016 LTI program award opportunity for the three-year performance period which commenced in 2016 has two separate tranches with different performance periods and vesting schedules, as follows: (i) 33.34% of the award opportunity has a FFO as Adjusted performance period of one year and will vest 50% at the one-year anniversary of the end of such performance period and 50% on the two-year anniversary thereof, and (ii) 66.66% of the award opportunity has a TSR performance period of three years and will vest 100% at the end of such three-year performance period.

In December 2014, when the Compensation Committee decided to change from a one-year to a three-year LTI Program, the Compensation Committee approved a one-time transition award opportunity commencing in 2015. This transition award opportunity was divided into two separate tranches with different performance periods and vesting schedules, as follows: (i) 33.34% of the award opportunity has a FFO as Adjusted performance period of one year and will vest 50% at the one-year anniversary of the end of such performance period and 50% on the two-year anniversary thereof (the performance for this component was measured as of December 31, 2015), and (ii) 66.66% of the award opportunity has a TSR performance period of two years and will vest 100% at the end of such two-year performance period (the performance for this component was measured as of December 31, 2016). The overall effect of this transition program was to ensure consistent award opportunity during the “phase-in” period for the LTI program described above.

Commencing in 2016, the Compensation Committee completed the transition to the standard three-year performance periods and award opportunities described above.

Say on Pay

Our stockholders have consistently supported our executive compensation program. At our 2016 Annual Meeting of Stockholders, over 89.3% of the votes cast were voted in favor of our resolution seeking advisory approval of our executive compensation. Over the last three years, stockholder support for our advisory vote on executive compensation has averaged 91.4% (with no year below 89.1%). While we have consistently had strong stockholder support for our executive compensation program, we do continue to engage in a dialogue with stockholders on executive compensation issues. We will continue to consider the outcome of future advisory votes on executive compensation when establishing the Company's compensation programs and policies and making compensation decisions regarding our named executive officers.

Our Compensation Best Practices

Our compensation policies and programs are built upon a strong foundation of corporate governance and compensation best practices, including:

WE DO:

- ✓ Provide a significant portion of our named executive officers' total compensation in the form of awards tied to our long-term strategy and our performance relative to key business and personal objectives and performance versus our peers.
- ✓ Require compliance with our Executive Stock Ownership Guidelines, which require that our executive officers own a specified number of shares of the Company's common stock.
- ✓ Have a Policy on Recoupment of Performance-Based Incentives, which applies to our executive officers, including our named executive officers, and their performance-based incentive compensation.
- ✓ Have a Compensation Committee comprised entirely of independent directors and the Compensation Committee has retained its own independent compensation advisor.
- ✓ Have a Compensation Committee that reviews external market considerations, as well as internal considerations and the long-term interests of our stockholders, when making compensation decisions.
- ✓ Have the ongoing consideration and oversight by the Compensation Committee with respect to any potential risks associated with our incentive compensation programs.

WE DO NOT:

- ✗ Have any employment agreements with our named executive officers.
- ✗ Permit any Company personnel, including our named executive officers, to engage in any short-term, speculative securities transactions, engage in short sales, buying or selling put or call options, trading in options (other than those granted by the Company) and engaging in hedging transactions.
- ✗ Permit purchasing securities on margin or pledging securities as collateral without prior approval.
- ✗ Provide tax gross-ups for our named executive officers.
- ✗ Grant only time-vested restricted stock, restricted stock units, LTIP Units, options or other equity awards to our named executive officers, other than in limited circumstances such as the appointment of a new executive officer or to recognize extraordinary achievements.
- ✗ Time the grants of restricted stock, restricted stock units, LTIP Units, options or other equity awards to coordinate with the release of material non-public information, or time the release of material non-public information for the purpose of affecting the value of any named executive officer compensation.

Compensation Design and Philosophy

Our compensation philosophy is to attract and retain executive talent and to align the interests of our named executive officers with the interests of our stockholders by providing market competitive compensation that is tied to short-term and long-term performance goals set by the Compensation Committee. The compensation of our named executive officers is comprised of a mix of base salary, short-term incentive compensation and long-term incentive compensation. The Compensation Committee considers a variety of factors, including an executive officer's role and responsibilities and the levels of

compensation necessary to remain competitive, when determining the target amount of compensation for each of the named executive officers.

Consistent with this philosophy, our compensation programs are designed to further our strategic plan and our goal of increasing stockholder value by providing equitable economic motivation to our executive officers and other key employees. The compensation of each of our executive officers is influenced significantly by the executive officer's individual performance as well as the Company's overall performance, taking into account competitive pay practices. More specifically, our compensation program seeks to:

- be grounded in the mission of our business and reflect key strategic imperatives and talent needs,
- become a strategic advantage rather than simply a means for staying competitive,
- provide appropriate incentives for the executive officers while aligning their interests with those of our stockholders,
- provide market competitive compensation in order to attract, retain and reward experienced and highly-motivated executives who can contribute to our long-term growth and profitability,
- focus executive officers on current and long-term business objectives and critical issues,
- mitigate risk by emphasizing long-term compensation and financial performance measures correlated with growing stockholder value, and
- remain consistent with our operating style, shared values, compensation history and overall culture.

The Compensation Committee

Our Compensation Committee is composed of independent directors and is responsible for developing and administering compensation programs for (1) our directors, (2) executive officers, including base salaries and short-term and long-term incentive compensation plans, and (3) all long-term incentive compensation plans for our associates. The board meets each year in executive session to discuss the individual director's evaluation of the CEO. After the board meets, the members of the Compensation Committee meet each year in executive session, without the CEO present, to evaluate the performance of our CEO. When evaluating the performance of our CEO, the Compensation Committee considers, among other materials, evaluations of our CEO that are provided by the members of the board. Our CEO makes recommendations to, and consults with, the Compensation Committee with respect to the compensation for the executive officers who report directly to our CEO. The Compensation Committee, in consultation with our CEO, sets the base salaries for the year for these executive officers and approves salary ranges for other executive officers.

Compensation Consultants

The Compensation Committee has the sole authority to retain and terminate any compensation consultants to be used to assist in establishing compensation for our executive officers and to approve such consultants' fees and other retention terms. The Compensation Committee selected FPL to serve as the Compensation Committee's independent compensation consultant.

FPL reports directly to the Compensation Committee and the Compensation Committee is free to replace FPL or to hire additional consultants from time to time. FPL does not have any conflict of interest with the Company, the members of the Compensation Committee or our executive officers.

As part of its engagement, FPL provided the Compensation Committee and our CEO with, among other things, analyses regarding market pay, which the Compensation Committee considered as part of its analysis of the compensation of our named executive officers. In addition, FPL reviewed the competitiveness of the pay levels of our named executive officers and certain other officers against pay levels for the diversified public REIT peer group, discussed below.

Consideration of Market Data

Consistent with the Company's goal to provide compensation that remains competitive, the Compensation Committee considers the executive compensation practices of companies in a peer group selected by the Company in consultation with FPL as one of several factors used in setting compensation. The Compensation Committee does not target a specific percentile range within the peer group when determining a named executive officer's compensation. Instead, the Compensation Committee uses the market data provided by the peer group as one of several reference points useful for determining the form and amount of compensation.

The Compensation Committee reviews the peer group annually. The companies comprising the peer group must be publicly traded REITs based in the United States and of a size and equity market capitalization that are comparable to UDR.

For 2016, the peer group, which we refer to herein as either the "diversified public REIT peer group" or the "peer group," included the companies listed in the table below. The companies listed below consist of six apartment REITs and eleven comparably-sized REITs in other property sectors, recognizing that UDR competes with all REITs for executive talent and capital.

Peer Group Company ⁽¹⁾	NYSE Symbol	Equity Market Capitalization December 31, 2016 ⁽²⁾	2016 Fiscal Year End Total Assets	NAREIT Property Sector
		(In millions)	(In millions)	
Apartment Investment and Management Company	AIV	\$ 7,131	\$ 6,233	Apartments
AvalonBay Communities Inc.	AVB	\$ 24,327	\$ 17,867	Apartments
Brixmor Property Group, Inc.	BRX	\$ 7,432	\$ 9,320	Retail
Camden Property Trust	CPT	\$ 7,354	\$ 6,028	Apartments
DDR Corp.	DDR	\$ 5,593	\$ 4,391	Retail
Digital Realty Trust	DLR	\$ 15,617	\$ 12,193	Data Center
Equity Residential	EQR	\$ 23,534	\$ 20,704	Apartments
Essex Property Trust, Inc.	ESS	\$ 15,233	\$ 12,217	Apartments
Extra Space Storage	EXR	\$ 9,717	\$ 7,091	Storage
Federal Realty Investment Trust	FRT	\$ 10,202	\$ 5,423	Retail
Host Hotels & Resorts, Inc.	HST	\$ 13,939	\$ 11,408	Lodging
Kimco Realty Corporation	KIM	\$ 10,694	\$ 11,231	Retail
Mid-America Apartment Communities, Inc.	MAA	\$ 11,118	\$ 11,604	Apartments
The Macerich Company	MAC	\$ 10,181	\$ 9,958	Retail
Regency Centers Corporation	REG	\$ 7,205	\$ 4,489	Retail
SL Green Realty	SLG	\$ 10,897	\$ 15,858	Office
Taubman Centers, Inc.	TCO	\$ 4,468	\$ 4,011	Retail
Peer Average		\$ 11,449	\$ 10,002	
Peer Median		\$ 10,202	\$ 9,958	
UDR		\$ 10,820	\$ 7,680	
UDR Rank (out of 18)		8	11	

(1) CBL & Associates Properties and Duke Realty Corp. were replaced in the peer group by Brixmor Property Group, Inc. and Extra Space Storage.

(2) Equity Market Capitalization based upon data from Thomson Reuters as of December 31, 2016.

Use of Judgment

The Committee believes that the application of its collective experiences and judgment is as important to excellence in compensation as the use of data and formulae, and the Company's compensation policies and practices as described herein reflect this belief. Market data provides an important tool for analysis and

decision-making. However, the Committee believes that over-reliance on data can give a false illusion of precision. Consequently, the Committee also gives consideration and emphasis to an individual's personal contributions to the organization, as well as his or her skill sets, qualifications and experience. We also value and seek to reward performance that develops talent within the Company, embraces the sense of urgency that distinguishes the Company and demonstrates the qualities of imagination and drive that enables a Company executive to resolve longer-term challenges, or important new issues. These and similar qualities and attributes are not easily correlated to typical compensation data, but also deserve and are given consideration and weight in reaching compensation decisions.

Components of Compensation

The mix, level and structure of the components of our named executive officers' compensation generally reflect real estate industry practices, as well as the executive's role and relative impact on business results consistent with our variable pay-for-performance philosophy. The mix of compensation elements for our named executive officers places relatively greater emphasis on at-risk incentive compensation, as compared with the median mix of compensation elements for the companies in our peer group. As an executive officer's level of responsibility increases consistent with his or her relative ability to impact the long-term performance of the Company as a whole, a greater portion of the named executive officer's compensation is based on performance-based incentive compensation and less on base salary, thereby creating the potential for greater variability in the individual's compensation level from year to year.

The key components of our named executive officers' compensation, base salary, short-term incentive compensation, and long-term incentive compensation, are described in more detail in the following table:

Compensation Component	Objectives Associated with the Compensation Component	Key Features of the Compensation Component	Additional Information
Base Salary	<ul style="list-style-type: none"> Designed to reward individual effort associated with job-related duties and to attract and retain talented executive officers for our Company. 	<ul style="list-style-type: none"> Paid in cash. The Compensation Committee annually reviews and determines the base salary of our named executive officers in consultation with our CEO. 	<ul style="list-style-type: none"> The considerations in setting base salary include: qualifications, experience level, competitive market for qualified executives and tenure.
Short-Term Incentive Compensation	<ul style="list-style-type: none"> Designed to encourage outstanding individual and Company performance by motivating the named executive officers to achieve short-term Company and individual goals by rewarding performance measured against key annual strategic objectives and, for the CEO, using the independent directors' evaluation of the CEO's performance towards achieving short-term goals. Designed to provide a strong incentive for each named executive officer to maximize Company performance. 	<ul style="list-style-type: none"> Depending on the particular executive officer, short-term incentive compensation may be in the form of cash, restricted stock and/or stock options. The threshold, target and high dollar amounts for short-term incentive compensation are generally established in February of each year, with the value of the award paid in February of the following year based upon an evaluation of achievement of goals established at the time the targets are set. 	<ul style="list-style-type: none"> Short-term incentive compensation is based on pre-determined weighting between Company performance and individual performance with Company performance weighted more heavily or equal to individual performance. The relative weightings are determined based on the extent to which a particular executive officer has responsibility for and influence over overall Company performance. 2016 Performance Metrics: <ul style="list-style-type: none"> Funds from Operations ("FFO") as Adjusted Development/Redevelopment FFO Same-Store Revenues Net Financial Funding Requirements Total Transactions

Performance Metric	Calculation Methodology
Funds From Operations (“FFO”) as Adjusted	The Company defines FFO as Adjusted as FFO as reported, excluding the impact of acquisition-related costs and other non-recurring items including, but not limited to, prepayment costs/benefits associated with early debt retirement, gains on sales of marketable securities and taxable REIT subsidiary property, deferred tax valuation allowance increases and decreases, storm-related expenses, severance costs and legal costs. The Company defines FFO, as reported, as net income (computed in accordance with GAAP), excluding impairment write-downs of depreciable real estate or of investments in non-consolidated investees that are driven by measurable decreases in the fair value of depreciable real estate held by the investee, gains (or losses) from sales of depreciable property, plus real estate depreciation and amortization, and after adjustments for unconsolidated partnerships and joint ventures. This definition conforms with the National Association of Real Estate Investment Trust’s definition issued in April 2002.
Development/Redevelopment FFO	The Company defines Development/Redevelopment FFO as the Net Operating Income, including retail NOI, plus capitalized interest from certain development and redevelopment projects.
Same-Store Revenues	The Company defines “Same-Store” as those communities stabilized as of a specific point in time. These communities were owned and had stabilized occupancy and operating expenses as of the beginning of the prior year, there is no plan to conduct substantial redevelopment activities, and the community is not held for disposition within the current year. Same-Store Revenue is measured by the percentage of markets for which UDR’s Same-Store Revenue is at or above the median relative to its peers.
Net Financial Funding Requirements	The Company defines Net Financial Funding Requirements as projected year-end 2016 credit capacity less 2017-2018 net approved and likely to be approved development spend, and debt maturities with extensions. The benchmark is subsequently modified for changes in approved and likely to be approved development and redevelopment spend.
Total Transactions	The Company defines Total Transactions as the sum of total acquisitions, development spend (including participating debt), redevelopment spend and total dispositions.

Compensation Component	Objectives Associated with the Compensation Component	Key Features of the Compensation Component	Additional Information
Long-Term Incentive Compensation (“LTI”)	<ul style="list-style-type: none"> Our LTI compensation is designed to foster significant ownership of our common stock by our management, to closely align the interests of our management with the creation of stockholder value and to motivate our management to achieve long-term growth and success of our Company. 	<ul style="list-style-type: none"> Our LTI compensation consists of equity awards which vest only if the Company meets pre-determined performance targets over a specific performance period established by the Compensation Committee. Equity awards may consist of one or a combination of any of the following: restricted stock; restricted stock units; LTIP Units; and stock options. 	<ul style="list-style-type: none"> Long-term incentive compensation is the most significant component of the named executive officer’s compensation.

- The threshold, target and maximum dollar values for long-term incentive compensation are generally established at the commencement of the performance period and awarded in the form of restricted stock, restricted stock units, LTIP Units and/or stock options, with the actual dollar value awarded determined at the end of the performance period based upon actual achievement of the goals established at the time the threshold, target and maximum dollar values are set. Each award vests in accordance with the terms established by the Compensation Committee. The 2016 LTI Program awards vest based upon the achievement of two quantitative performance objectives over one- and three-year performance periods.

Retirement Plans. We have a Profit Sharing Plan (the “401(k) Plan”), which is a defined contribution plan covering all eligible full-time employees. Under the 401(k) Plan, the Company makes discretionary profit sharing and matching contributions to the plan as determined by the Compensation Committee. Details regarding matching contributions for our named executive officers are set forth below under the Summary Compensation Table. UDR does not have a pension plan, a SERP or any similar arrangements.

Perquisites and Other Benefits. The primary perquisites that we offer to our named executive officers are Company-paid health insurance (including dental), life insurance, long-term disability insurance and accidental death and disability insurance. Our named executive officers participate in these benefit plans on the same terms as other employees. In addition to the group medical plans that we provide, we reimburse up to a maximum of \$5,000 in expenses for annual physical exams for our named executive officers. To help us attract and retain qualified personnel, we also offer relocation benefits, but these benefits are individually negotiated when they occur.

We review our policies with respect to perquisites on a regular basis to consider whether the perquisites should be maintained and whether, or to what extent, it may be appropriate for us to discontinue particular perquisites or to require repayment of the cost of perquisites. During 2016, we did not change our policies with respect to perquisites that we offer to our CEO and other named executive officers.

The Compensation of Our Named Executive Officers for 2016

Base Salaries

The base salaries for 2016 were determined to be as follows:

		<u>Change from 2015</u>
Mr. Toomey	\$800,000	No Change
Mr. Troupe	\$500,000	No Change
Mr. Davis	\$450,000	No Change
Mr. Herzog*	\$450,000	No Change
Mr. Alcock	\$450,000	No Change

*Mr. Herzog resigned effective June 3, 2016.

Short-Term Incentive Compensation

2016 Results. The Company's 2016 performance, as measured by the performance metrics utilized for determining short-term incentive compensation for the named executive officers, was as follows:

Performance Measure	Threshold	Target	High	2016 Result
FFO as Adjusted per share	\$1.74	\$1.78	\$1.82	\$1.79
Same-Store Revenues (percentage of markets where UDR is at or above the median relative to peer apartment REITs)	50%	60%	70%	79%
Development/Redevelopment FFO (calculated as NOI plus capitalized interest)	\$59 million	\$62 million	\$65 million	\$63 million
Net Financial Funding Requirements	\$(209) million	\$(109) million	\$(9) million	\$200 million
Total Transactions	\$601 million	\$668 million	\$735 million	\$910 million

Short-Term Incentive Compensation of CEO (Mr. Toomey). The Compensation Committee established the following range for Mr. Toomey's 2016 short-term incentive compensation:

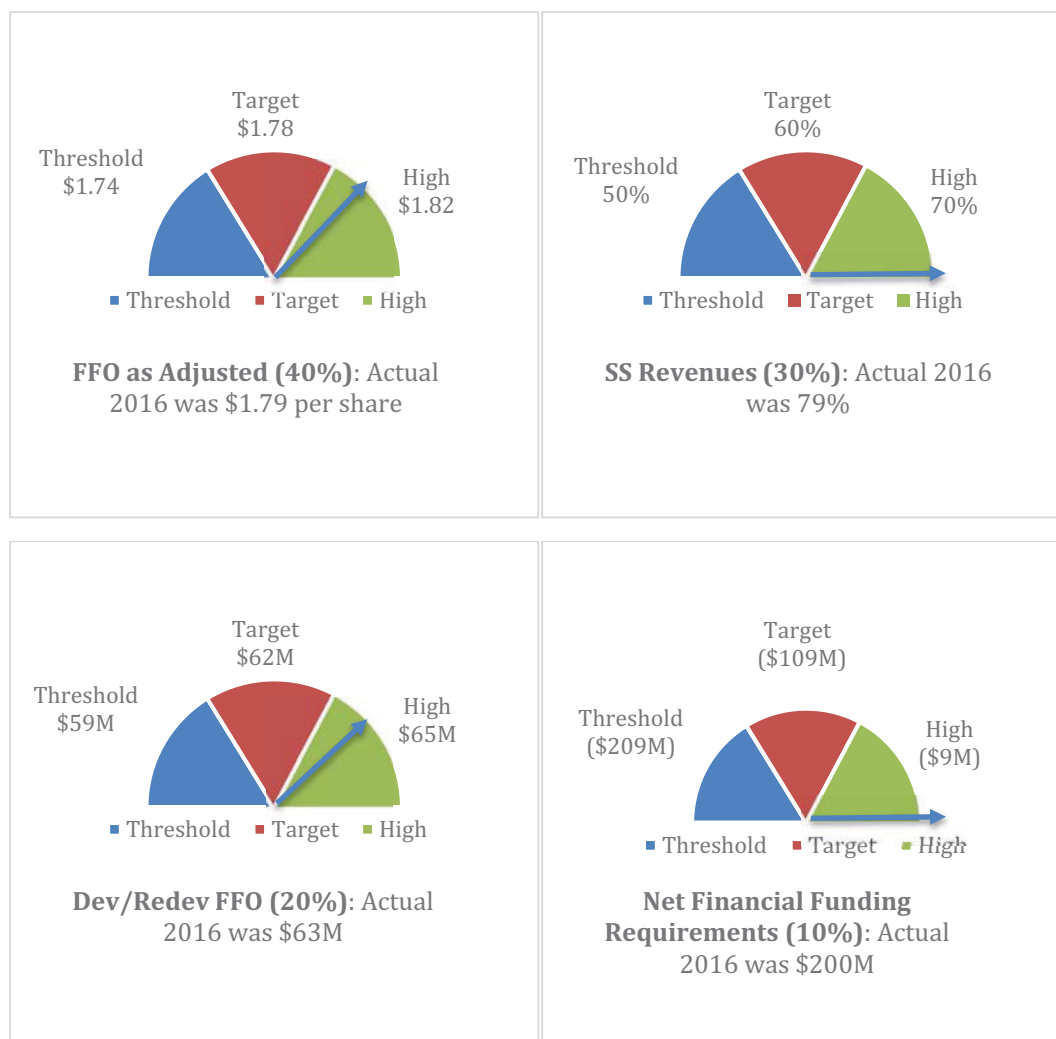
Mr. Toomey			
	Threshold: \$600,000	Target: \$1,200,000	High: \$1,800,000
Components			
Company (70%): \$420,000		\$840,000	\$1,260,000
Individual (30%): \$180,000		\$360,000	\$540,000

- with 70% based on the Company's performance as measured by the four annual performance metrics that were weighted as described below, and
- the remaining 30% based on his individual performance against the Board of Directors-approved leadership competencies and key performance objectives.

The Compensation Committee determined that the above-referenced amounts were consistent with the target short-term incentive compensation as a percentage of overall compensation for the CEO position, and these amounts provide a market competitive level of compensation for the CEO. The Compensation Committee also made a subjective determination that these amounts were appropriate to motivate Mr. Toomey to achieve short-term Company and individual goals and to help ensure Mr. Toomey's continued service with the Company.

The annual performance metrics that were used for determining the 2016 short-term incentive compensation for Mr. Toomey were as follows:

Performance Measure	Weight	Threshold	Target	High	Actual
FFO as Adjusted per share	40%	\$1.74	\$1.78	\$1.82	\$1.79
Same-Store Revenues (percentage of markets where UDR is at or above the median relative to peer apartment REITs)	30%	50%	60%	70%	79%
Development/Redevelopment FFO (calculated as NOI plus capitalized interest)	20%	\$59 million	\$62 million	\$65 million	\$63 million
Net Financial Funding Requirements	10%	\$(209) million	\$(109) million	\$(9) million	\$200 million



Mr. Toomey's individual goals for 2016 were as follows:

- (1) set the vision for the Company,
- (2) strategic planning,
- (3) leadership of the Company,
- (4) execution,
- (5) board relations,
- (6) development of a 2-year Business Plan and strategic vision,
- (7) communication – responding to a changing market,
- (8) resolving areas for which the board requests further discussion and analysis, and
- (9) management team development and succession.

In evaluating Mr. Toomey's 2016 compensation, the Compensation Committee considered Mr. Toomey's accomplishment of these goals.

In February 2017, the Compensation Committee awarded Mr. Toomey short-term incentive compensation in the amount of \$1,617,000 for fiscal 2016, based on the Company's performance against the annual performance metrics and his individual performance. Of the total amount, \$1,077,000 was attributable to the Company's performance against the annual performance metrics and the remainder was attributable to Mr. Toomey's individual performance.

Short-Term Incentive Compensation of Senior Executive Vice President (Mr. Troupe). The Compensation Committee established the following range for Mr. Troupe's 2016 short-term incentive compensation:

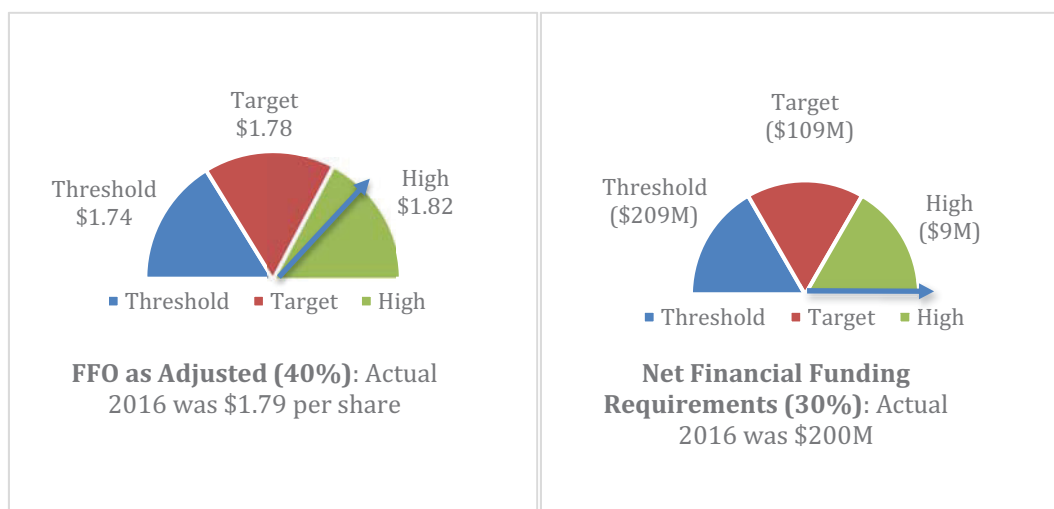
Mr. Troupe		
Threshold: \$450,000	Target: \$900,000	High: \$1,350,000
Components		
Company (70%): \$315,000	\$630,000	\$945,000
Individual (30%): \$135,000	\$270,000	\$405,000

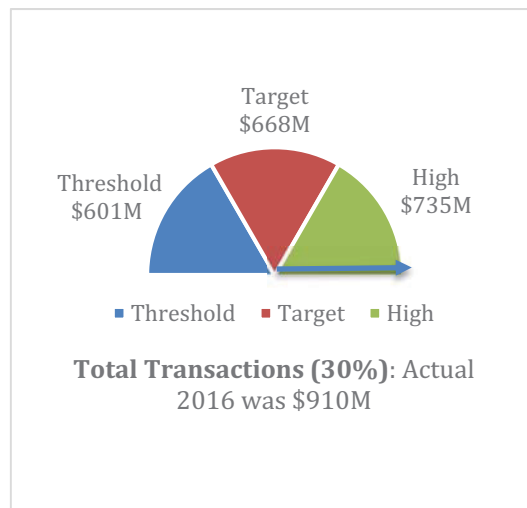
- with 70% based on the Company's performance as measured by the three annual performance metrics that were weighted as described below, and
- the remaining 30% based on his individual performance.

The Compensation Committee determined that these amounts were consistent with the target short-term incentive compensation as a percentage of overall compensation for the Senior Executive Vice President position, and these amounts provide a market competitive level of compensation for the Senior Executive Vice President. The Compensation Committee, in consultation with our CEO, also made a subjective determination that these amounts were appropriate to motivate Mr. Troupe to achieve short-term Company and individual goals and to help ensure Mr. Troupe's continued service with the Company.

The annual performance metrics that were used for determining the 2016 short-term incentive compensation for Mr. Troupe were as follows:

Performance Measure	Weight	Threshold	Target	High	Actual
FFO as Adjusted per share	40%	\$1.74	\$1.78	\$1.82	\$1.79
Net Financial Funding Requirements	30%	\$(209) million	\$(109) million	\$(9) million	\$200 million
Total Transactions	30%	\$601 million	\$668 million	\$735 million	\$910 million





Mr. Troupe's individual goals for 2016 were as follows:

- (1) maintaining a flexible/strong balance sheet,
- (2) transactions – assist in coordination of acquisitions/sales, joint ventures and financings,
- (3) overseeing joint venture relationships,
- (4) compliance – oversee regulatory filings, internal audit, contract policy and corporate governance, and
- (5) legal team – develop and review with the executive team the legal team of the future.

In February 2017, the Compensation Committee awarded Mr. Troupe short-term incentive compensation in the total amount of \$1,202,000 for fiscal 2016, based on the Company's performance against the annual performance metrics, and his individual performance. Of the total amount, \$852,000 was attributable to the Company's performance against the annual performance metrics and the remainder was attributable to Mr. Troupe's individual performance.

Short-Term Incentive Compensation of Senior Vice President – Chief Operating Officer (Mr. Davis). The Compensation Committee established a range for Mr. Davis's 2016 short-term incentive compensation as follows:

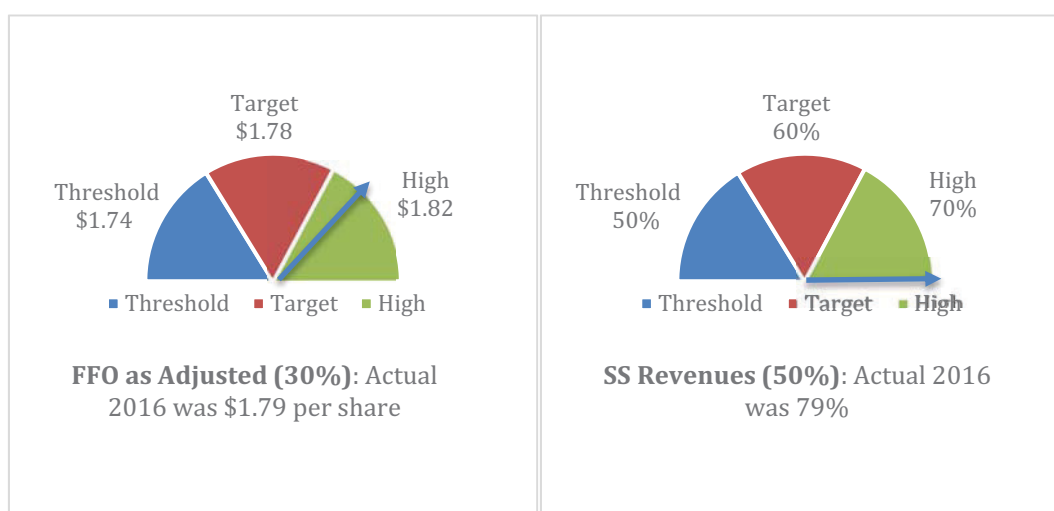
Mr. Davis		
Threshold: \$400,000	Target: \$800,000	High: \$1,200,000
<u>Components</u>		
Company (70%): \$280,000	\$560,000	\$840,000
Individual (30%): \$120,000	\$240,000	\$360,000

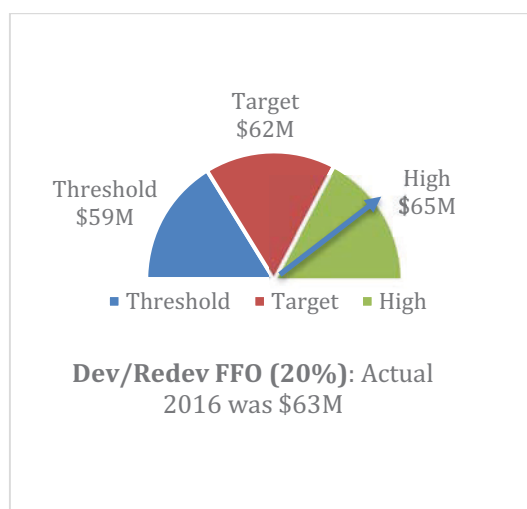
- with 70% based on the Company's performance as measured by the three annual performance metrics that were weighted as described below, and
- 30% based on his individual performance.

The Compensation Committee determined that these amounts were consistent with the target short-term incentive compensation as a percentage of overall compensation for the Senior Vice President – Chief Operating Officer position, and these amounts provide a market competitive level of compensation for the Senior Vice President – Chief Operating Officer. The Compensation Committee, in consultation with our CEO, also made a subjective determination that these amounts were appropriate to motivate Mr. Davis to achieve short-term Company and individual goals and to help ensure Mr. Davis's continued service with the Company.

The annual performance metrics that were used for determining the 2016 short-term incentive compensation for Mr. Davis were as follows:

Performance Measure	Weight	Threshold	Target	High	Actual
FFO as Adjusted per share	30%	\$1.74	\$1.78	\$1.82	\$1.79
Same-Store Revenues	50%	50%	60%	70%	79%
Development/Redevelopment FFO	20%	\$59 million	\$62 million	\$65 million	\$63 million





The Compensation Committee, in consultation with our CEO, considered Mr. Davis's individual performance in 2016 based on the accomplishment of his specific goals that included:

- (1) increasing cash flow to support dividend growth through operations, sales and marketing and personal development, and
- (2) maintaining a great place to work and live, considering human resources and resident satisfaction.

In February 2017, the Compensation Committee awarded Mr. Davis short-term incentive compensation in the total amount of \$1,087,000 for fiscal 2016, based on the Company's performance against the annual performance metrics, and his individual performance. Of the total amount, \$737,000 was attributable to the Company's performance against the annual performance metrics and the remainder was attributable to Mr. Davis' individual performance.

Short-Term Incentive Compensation of Senior Vice President – Chief Investment Officer (Mr. Alcock). The Compensation Committee established a range for Mr. Alcock's 2016 short-term incentive compensation as follows:

Mr. Alcock			
	Minimum: \$400,000	Target: \$800,000	Maximum: \$1,200,000
<u>Components</u>			
Company (70%):	\$280,000	\$560,000	\$840,000
Individual (30%):	\$120,000	\$240,000	\$360,000

- with 70% based on the Company's performance as measured by the three annual performance metrics that were weighted as described below, and
- 30% based on his individual performance.

The Compensation Committee, in consultation with our CEO, determined that these amounts were consistent with the target short-term incentive compensation as a percentage of overall compensation for the Senior Vice President – Chief Investment Officer position, and these amounts provide a market competitive level of compensation for the Senior Vice President – Chief Investment Officer. The Compensation Committee, in consultation with our CEO, also made a subjective determination that these amounts were appropriate to motivate Mr. Alcock to achieve short-term Company and individual goals and to help ensure Mr. Alcock's continued service with the Company.

The annual performance metrics that were used for determining the 2016 short-term incentive compensation for Mr. Alcock were as follows:

Performance Measure	Weight	Threshold	Target	High	Actual
FFO as Adjusted per share	30%	\$1.74	\$1.78	\$1.82	\$1.79
Development/Redevelopment FFO	40%	\$59 million	\$62 million	\$65 million	\$63 million
Total Transactions	30%	\$601 million	\$668 million	\$735 million	\$910 million



The Compensation Committee, in consultation with our CEO, considered Mr. Alcock's individual performance in 2016 based on the accomplishment of his specific goals that included:

- (1) strengthening the portfolio through sales and acquisitions,
- (2) overseeing redevelopment and asset quality initiatives, and
- (3) strengthening the Company's portfolio.

In February 2017, the Compensation Committee awarded Mr. Alcock short-term incentive compensation in the total amount of \$998,000 for fiscal 2016, based on the Company's performance against the annual performance metrics, and his individual performance. Of the total amount, \$698,000 was attributable to the Company's performance against the annual performance metrics and the remainder was attributable to Mr. Alcock's individual performance.

Short-Term Incentive Compensation of Senior Vice President – Chief Financial Officer (Mr. Herzog). Mr. Herzog resigned as the Company's Chief Financial Officer effective June 3, 2016. As a result of his resignation, Mr. Herzog did not receive any short-term incentive compensation for 2016.

2015 LTI Compensation

In December 2014, when the Compensation Committee determined to change from a one year to a three year LTI Program, the Compensation Committee approved a one-time transition award opportunity commencing in 2015. This transition award opportunity was divided into two separate tranches with different performance periods and vesting schedules, as follows: (i) 33.34% of the award opportunity has a FFO as Adjusted performance period of one year and will vest 50% at the one-year anniversary of the end of such performance period and 50% on the two-year anniversary thereof (the performance for this component was measured as of December 31, 2015), and (ii) 66.66% of the award opportunity has a TSR performance period of two years and will vest 100% at the end of such two-year performance period (the performance for this component was measured as of December 31, 2016). The overall effect of this transition program was to ensure consistent award opportunity during the “phase-in” period for the LTI program described above.

Commencing in 2016, the Compensation Committee completed the transition to the standard three-year performance periods and award opportunities described above.

The following table reflects the Company's performance and the plan payout for the 2 year TSR transition grant:

Transition Grants					
Performance Metric		Range	Metric	Payout	Actual Result
2 Year Total Shareholder Return		Below Threshold	Lower than -250	0%	Metric 9.9%
UDR TSR versus Peer Average in BPS		Threshold Target Maximum	-250 Median 400	50% 100% 200%	+110 127.5%

2015-2016 TSR				
	Threshold	Target	Maximum	2016 Actual Amount
Mr. Toomey	\$ 500,000	\$ 1,000,000	\$ 2,000,000	\$ 1,275,000
Mr. Troupe	\$ 183,333	\$ 366,667	\$ 733,333	\$ 467,900
Mr. Davis	\$ 183,333	\$ 366,667	\$ 733,333	\$ 467,900
Mr. Alcock	\$ 183,333	\$ 366,667	\$ 733,333	\$ 467,900

2016 LTI Compensation

Long-Term Incentive Compensation. Long-term incentive compensation, consisting of equity awards including restricted stock, restricted stock units, LTIP Units and/or stock options, constitute the most significant component of our executive officers' compensation, which closely aligns their long-term interests with the long-term interests of our stockholders, while mitigating potential risks related to our compensation programs.

2016 LTI Program. The 2016 LTI Program covers consecutive, rolling three-year tranches (each consisting of 36 months) for an indefinite period.

In November of 2015, the board approved a new class of partnership interests in the Operating Partnership, called “LTIP Units,” as a form of equity-based award for annual long-term incentive equity compensation. LTIP Units are designed to qualify as “profits interests” in the Operating Partnership for federal income tax purposes, meaning that initially they are not economically equivalent in value to a

share of our common stock, but over time can increase in value to one-for-one parity with common stock by operation of special tax rules applicable to profits interests. LTIP Units are designed to offer executives a long-term incentive comparable to restricted stock or restricted stock units, while allowing them to enjoy a potentially more favorable income tax treatment. Each LTIP Unit awarded is deemed equivalent to an award of one share of common stock reserved under our 1999 Long Term Incentive Plan. The key difference between LTIP Units and restricted stock is that, at the time of award, LTIP Units do not have full economic parity with common units, but can achieve such parity over time upon the occurrence of specified events in accordance with partnership tax rules. Until and unless such parity is reached, the value that an executive will realize for a given number of vested LTIP Units is less than the value of an equal number of shares of our common stock.

During the applicable performance period, holders of LTIP Units will receive distributions equal to one-tenth ($\frac{1}{10}$ th) of the amount of regular quarterly distributions paid on a unit, but will not receive any special distributions. After the end of the performance period, holders of earned LTIP Units, both vested and unvested, will be entitled to receive distributions in an amount per LTIP Unit equal to the distributions, both regular and special, payable on a common unit (which equal per share dividends (both regular and special) on our common stock). LTIP Units awarded with time-based vesting conditions only, both vested and unvested, are entitled to receive distributions in an amount per LTIP Unit equal to the distributions, both regular and special, payable on a common unit.

In February 2016, the named executive officers were permitted to elect to receive Class 2 LTIP Units in lieu of performance-based restricted stock units, and upon the elections of the named executive officers, the Compensation Committee awarded Class 2 LTIP Units to all of the named executive officers pursuant to the 2016 LTI Program. Subject to the conditions set forth in the Ninth Amendment to the Amended and Restated Agreement of Limited Partnership of the Operating Partnership and subject to the vesting conditions specified with respect to each Class 2 LTIP Unit (described below), each Class 2 LTIP Unit may be converted, at the election of the holder, into an OP Unit of the Operating Partnership provided that such Class 2 LTIP Unit has been outstanding for at least two years from the date of grant. A holder of OP Units has the right to require the Operating Partnership to redeem all or a portion of the OP Units held by the holder in exchange for a cash payment based on the market value of our common stock at the time of redemption. However, the Operating Partnership's obligation to pay the cash amount is subject the prior right of the Company to acquire such OP Units in exchange for either the cash amount or shares of our common stock.

The Class 2 LTIP Units are granted at maximum, and will vest only to the extent that pre-established performance metrics are met for the applicable performance period, subject to continuing employment. The vesting of one-third of the Class 2 LTIP Units shall be determined based on the achievement of pre-determined FFO as Adjusted goals over a one-year period, with 50% of that portion of the award vesting on the determination date and 50% on the first anniversary of the determination date, while the vesting of two-thirds of the Class 2 LTIP Units will be determined based on the Company's total shareholder return relative to the median total shareholder return of an apartment peer group over a three-year performance period, with that entire portion of the award vesting on the determination date. In this way, the vesting conditions for the Class 2 LTIP Units are comparable to the vesting conditions applicable to our performance-based restricted stock units. Consistent with the treatment of other equity awards under the 1999 Plan, upon a Class 2 LTIP Unit holder's death or disability during his or her employment, or in the event of a change of control, all restrictions on outstanding awards shall lapse; otherwise, vesting shall cease upon the date that employment is terminated for any other reason. Holders of Class 2 LTIP Units have the same voting rights as limited partners holding partnership common units in the Operating Partnership, with the LTIP Units voting together as a single class with the partnership common units and having one vote per LTIP Unit, and holders of LTIP Units shall not be entitled to approve, vote on or consent to any other matter.

The metrics utilized for the 2016 LTI Program awards are as follows:

Performance Metric	Weighting	Range	Metric	Payout	Actual Result
FFO as Adjusted Growth	33.3%	Threshold Target Maximum	\$1.74 \$1.78 \$1.82	50% 100% 200%	\$1.79
3 Year Total Shareholder Return (UDR Average Annual TSR versus Peer Median in BPS)	66.7%	Threshold Target Maximum	-250 Median 400	50% 100% 200%	Because this is a 3 year metric, the result has not yet been determined

The 2016 LTI Program awards were granted to Messrs. Toomey, Troupe, Davis and Alcock, in the following amounts:

Total 2016 LTI Program Awards				
	Threshold	Target	Maximum	Actual Amount
Mr. Toomey	\$ 1,750,000	\$ 3,500,000	\$ 7,000,000	\$ 1,458,333
Mr. Troupe	\$ 550,000	\$ 1,100,000	\$ 2,200,000	\$ 458,333
Mr. Davis	\$ 625,000	\$ 1,250,000	\$ 2,500,000	\$ 520,833
Mr. Alcock	\$ 625,000	\$ 1,250,000	\$ 2,500,000	\$ 520,833

1 Year FFO as Adjusted (33.3% of 2016 LTI Program Award)				
	Threshold	Target	Maximum	Actual Amount
Mr. Toomey	\$ 583,333	\$ 1,166,667	\$ 2,333,333	\$ 1,458,333
Mr. Troupe	\$ 183,333	\$ 366,667	\$ 733,333	\$ 458,333
Mr. Davis	\$ 208,333	\$ 416,667	\$ 833,333	\$ 520,833
Mr. Alcock	\$ 208,333	\$ 416,667	\$ 833,333	\$ 520,833

2016-2018 TSR (66.7% of 2016 LTI Program Award)				
	Threshold	Target	Maximum	Actual Amount
Mr. Toomey	\$ 1,166,667	\$ 2,333,333	\$ 4,666,667	TBD
Mr. Troupe	\$ 366,667	\$ 733,333	\$ 1,466,667	TBD
Mr. Davis	\$ 416,667	\$ 833,333	\$ 1,666,667	TBD
Mr. Alcock	\$ 416,667	\$ 833,333	\$ 1,666,667	TBD

Mr. Herzog was granted \$1,250,000 of awards at target under the 2016 LTI Program, of which \$416,667 were 1 year FFO as Adjusted and \$833,333 were 2016-2018 TSR. Mr. Herzog resigned as the Company's Chief Financial Officer effective June 3, 2016. As a result of his resignation, Mr. Herzog forfeited his 2016 LTI Program grant and did not receive any long-term incentive compensation for 2016.

2017 LTI Compensation

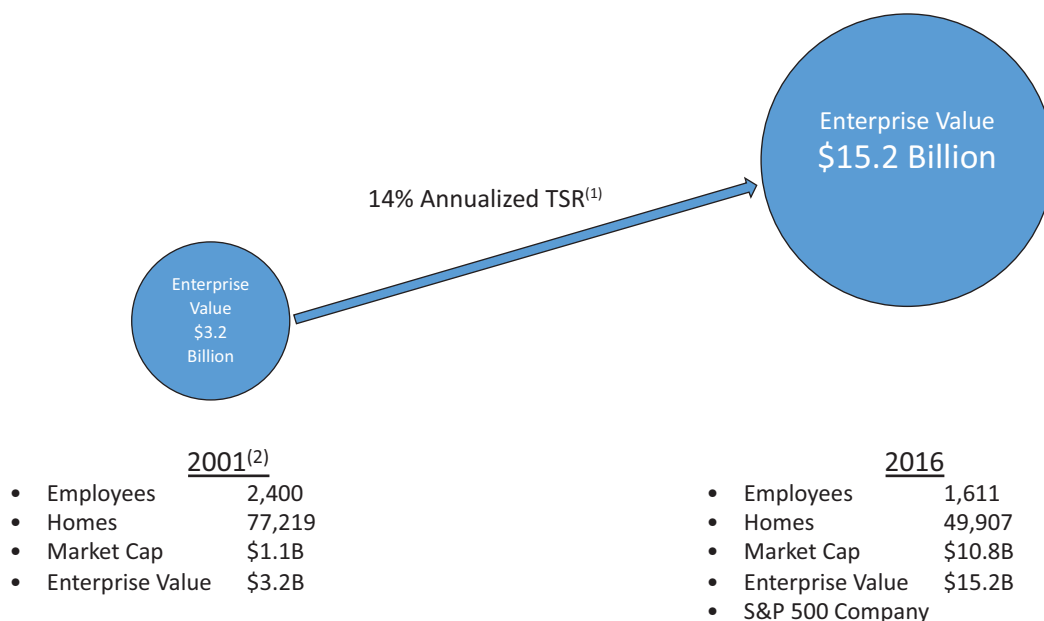
In December 2016, the Compensation Committee approved a new long-term incentive program for 2017. Because the number of multifamily companies in the UDR defined peer group has continued to shrink due to industry consolidation, the Compensation Committee decided to revise the apartment peer group for the relative TSR performance metric to be the NAREIT Apartment Index companies for the 2017 program, as well as add additional performance metrics.

The metrics used for the 2017 LTI Program are as follows:

<u>Performance Metrics</u>	<u>Weighting</u>	<u>Range</u>	<u>Metric</u>	<u>Payout</u>
FFO as Adjusted	30%	Threshold	\$ 1.81	50%
		Target	\$ 1.85	100%
		Maximum	\$ 1.89	200%
3-Year Cumulative FFO as Adjusted	10%	Threshold	\$ 5.69	50%
		Target	\$ 5.91	100%
		Maximum	\$ 6.12	200%
3-Year Total Shareholder Return Percentile Rank vs. NAREIT Equity Index	30%	Threshold	30 th	50%
		Target	50 th	100%
		Maximum	75 th	200%
Cumulative 3-Year Absolute Total Shareholder Return	30%	Threshold	15%	50%
		Target	25%	100%
		Maximum	45%	200%

In recognition of Mr. Toomey's accomplishments in leading the Company as set forth below, and of the significant milestone that the Company achieved by being the 26th REIT added to the S&P 500 Index, the Committee granted Mr. Toomey a special bonus in February 2017 which consisted of \$2,000,000 in Class 1 LTIP Units that vest over four years from the date of grant.

UDR, Inc. – Company Growth From 2001 to 2016



(1) TSR is calculated from 2/13/01 through 12/31/16.

(2) Mr. Toomey began his tenure with UDR in February 2001. Balances shown are as of 1/1/2001.

Chief Financial Officer Resignation

On May 9, 2016, Mr. Herzog informed the Company of his resignation as the Company's Senior Vice President – Chief Financial Officer, effective June 3, 2016. In connection with his resignation, on May 12, 2016, Mr. Herzog entered into a Letter Agreement with the Company which specifies that: (i) he would be paid his accrued but unused vacation up to his resignation date; (ii) subject to the conditions set forth in the letter agreement, he may continue to participate in the Company's group health insurance plans for a specified transition period, and thereafter may continue his coverage at his own expense; and (iii) subject to the conditions set forth in the letter agreement, an outstanding restricted stock award dated February 6, 2014 for 16,286 shares of the Company's common stock and an outstanding restricted stock award dated January 1, 2015 for 12,165 shares of the Company's common stock would fully vest on the resignation date, while all other outstanding awards, 87,236 shares, would be automatically forfeited and re-conveyed to the Company, in accordance with the terms of each award agreement. Mr. Herzog is subject to certain non-disparagement, non-solicitation, confidentiality and other customary obligations pursuant to the Letter Agreement. The benefits specified in the letter agreement were conditioned on Mr. Herzog's execution and non-revocation of a release of claims against the Company and its affiliates.

Chief Financial Officer Appointment

Joseph Fisher was appointed to serve as the Company's Senior Vice President - Chief Financial Officer effective as of January 1, 2017. In connection with his appointment, Mr. Fisher will receive an annual base salary of \$400,000, which will be subject to annual review and will be eligible for a bonus of up to \$400,000, at target. Mr. Fisher also participated in the 2017 LTI Program in an amount equal to \$500,000, at target,

and he participates in the Company's employee benefit programs and 401(k) plan. Mr. Fisher was paid \$200,000 in shares of the Company's common stock as compensation for equity that Mr. Fisher forfeited at his prior employer. He was granted restricted shares of the Company's common stock equal to \$1,000,000, which consisted of 27,816 shares based on the closing sales price of the Company's common stock on the date of grant of \$35.95. The shares shall vest and become exercisable pro-rata over four years from the date of grant, January 3, 2017, and all vesting is contingent upon Mr. Fisher being an employee in good standing of the Company on the vesting dates.

Severance, Change of Control and Other Arrangements

We provide a description of the change of control provisions and the death, disability and retirement provisions in our 1999 Long Term Incentive Plan and our policy with respect to severance benefits, below under "*Post-Employment Compensation – Severance, Change of Control and Other Arrangements.*"

Advisory Vote on Executive Compensation

At the 2016 annual meeting of stockholders, the stockholders approved, on an advisory basis, the compensation of our named executive officers, as disclosed pursuant to the compensation disclosure rules of the SEC, with over 89.3% of votes cast in favor of the resolution. The Compensation Committee reviewed the final vote results for that resolution, and we have not made any changes to our executive compensation policies or decisions as a result of the vote. While the vote on the compensation of our named executive officers is advisory, and therefore not binding on the Company, the Compensation Committee or our board, our board and our Compensation Committee value the opinions of our stockholders and, to the extent there is any significant vote against the named executive officer compensation, we will consider our stockholders' concerns and the Compensation Committee will evaluate whether any actions are necessary to address those concerns. We have determined that our stockholders should cast an advisory vote on the compensation of our named executive officers on an annual basis. Accordingly, our board recommends that you vote "FOR" Proposal No. 3 at the annual meeting. For more information, see "Proposal No. 3 Advisory Vote on Executive Compensation" in this proxy statement.

Accounting and Tax Effects

The impact of accounting treatment is considered in developing and implementing our compensation programs generally, including the accounting treatment as it applies to amounts awarded or paid to our executives. The impact of federal tax laws on our compensation programs is also considered, including the deductibility of compensation paid to our named executive officers, as regulated by Section 162(m) of the Code.

Under Section 162(m) of the Code, we may not receive a federal income tax deduction for compensation paid to our CEO or any of the three other most highly compensated executive officers (other than the CFO) employed on the last day of the fiscal year to the extent that any of such persons receive more than \$1,000,000 in compensation in the fiscal year. However, if we pay compensation that is "performance-based" under Section 162(m), we can receive a federal income tax deduction for the compensation paid even if such compensation exceeds \$1,000,000 in a single year.

Our 1999 Long Term Incentive Plan has been designed to permit awards under the plan to qualify as "performance-based" and, therefore, compensation realized in connection with options and grants of restricted stock that qualify as performance-based are fully tax deductible on our federal income tax return. To maintain flexibility in compensating executive officers in a manner designed to promote varying corporate goals, the Compensation Committee has not adopted a policy that all compensation must be deductible on our federal income tax returns.

The foregoing policy is subject to change as the Compensation Committee deems necessary from time to time to respond to economic conditions, meet competitive standards and to serve our objectives and our stockholders.

The impact of Section 409A of the Code is also taken into account. The 1999 Long Term Incentive Plan has been designed to comply with the requirements of Section 409A of the Code so as to avoid possible adverse tax consequences that may result from noncompliance.

Equity Granting Process

Grants of stock options, restricted stock, restricted stock units, LTIP Units and other equity awards to our executive officers and other employees are approved by the Compensation Committee at regularly scheduled meetings, or occasionally by unanimous written consent. If approval is made at a meeting, the grant date of the award is the date of the meeting; if approval is by unanimous written consent, the grant date of the award is the day the last Compensation Committee member signs the written consent.

We have no practice of timing grants of stock options, restricted stock, restricted stock units, LTIP Units and other equity awards to coordinate with the release of material non-public information, nor have we timed the release of material non-public information for the purpose of affecting the value of any named executive officer compensation.

Stock Ownership Guidelines

To align the interests of our executive officers with the interests of our stockholders, each of our executive officers is required to comply with our Executive Stock Ownership Guidelines. These guidelines require our executive officers to own a specified number of shares of the Company's common stock as determined by the executive officer's position within four years of the date of the executive officer's appointment. The individual guidelines are as follows:

- 110,000 shares for the CEO and President,
- 50,000 shares for any Executive Vice President (or equivalent), and
- 20,000 shares for any Senior Vice President (or equivalent).

All of our named executive officers serving as of the end of 2016 are in compliance with the Executive Stock Ownership Guideline applicable to their position. The Governance Committee may, from time to time, re-evaluate and revise these guidelines to give effect to changes in the price of our common stock or our capitalization.

Stock that counts towards satisfaction of the ownership guidelines include:

- shares owned outright by the participant or his or her immediate family members residing in the same household,
- vested restricted stock, and
- vested LTIP Units.

A copy of our Executive Stock Ownership Guidelines may be found on our corporate governance page on our website at ir.udr.com. To access the guidelines on our website, click on "Investor Relations" and then click on "Corporate Governance."

Hedging, Pledging and Short-Term Speculative Transactions

We prohibit any Company personnel, including our named executive officers, from engaging in any short-term, speculative securities transactions, engaging in short sales, buying or selling put or call options, trading in options (other than those granted by the Company) and engaging in hedging transactions. We also prohibit purchasing securities on margin or pledging securities as collateral without prior approval.

Policy on Recoupment of Performance-Based Incentives

Our Compensation Committee adopted the Policy on Recoupment of Performance-Based Incentives, which applies to our executive officers, including our named executive officers, and their performance-based incentive compensation beginning with their compensation for the 2010 fiscal year. This policy provides that if the board determines that the Company's financial statements are required to be restated as a result of fraud committed by an executive officer, the board may seek to recoup any portion of the performance-based awards that the executive officer would not have received if the Company's financial results had been reported properly. The board administers the policy and determines, in its sole discretion, the amount of the performance-based award to be recouped. To access the guidelines on our website, click on "Investor Relations" and then click on "Corporate Governance."

Consideration of Risk

The Compensation Committee is aware of the consequences to companies that have not appropriately balanced risk and reward in executive compensation. The Compensation Committee believes that the emphasis on long-term performance in the 1999 Long Term Incentive Plan results in an overall compensation program that does not reward excessive risk-taking for the Company. The Company's compensation strategy is intended to mitigate risk by emphasizing long-term compensation and financial performance measures correlated with growing stockholder value rather than rewarding shorter performance and payout periods.

Our Compensation Committee believes that our executive incentive compensation arrangements do not encourage our executives to take unnecessary or excessive risks that could threaten the value of our Company. While performance-based compensation constitutes a significant percentage of our executives' overall total compensation and thereby the Compensation Committee believes motivates our executives to help fulfill our corporate mission and vision, including specific and focused Company performance objectives, the non-performance based compensation, for most executives for most years, is also a sufficiently high percentage of overall total compensation that the Compensation Committee does not believe that unnecessary or excessive risk taking is encouraged by the performance-based compensation. In addition, a significant portion of executive's performance-based compensation is in the form of long-term equity incentives, which do not encourage unnecessary or excessive risk because they generally are performance-based and vest over a multiple-year period of time, thereby focusing the executives on our Company's long-term interests. In order to align the interests of our executive officers with the interests of our stockholders, each of our executive officers is required to comply with our Executive Stock Ownership Guidelines. Further, the Compensation Committee has adopted the Policy on Recoupment of Performance-Based Incentives as a means of discouraging unnecessary or excessive risk taking.

Compensation Committee Report

Notwithstanding anything to the contrary set forth in any of our previous or future filings under the Securities Act of 1933 or the Securities Exchange Act of 1934 that might incorporate this proxy statement or future filings with the Securities and Exchange Commission, in whole or part, the following report shall not be deemed to be incorporated by reference into any such filing.

The Compensation Committee has reviewed and discussed with our management the Compensation Discussion and Analysis beginning on page 27 of this proxy statement. Based on such review and discussions, the Compensation Committee recommended to the board that the Compensation Discussion and Analysis be included in this proxy statement.

COMPENSATION AND MANAGEMENT DEVELOPMENT COMMITTEE

Jon A. Grove, Chair

Robert A. McNamara

Mark R. Patterson

Lynne B. Sagalyn

Compensation of Executive Officers

The executive officers named in the table below are referred to in this proxy statement as the “named executive officers.” The table below summarizes for each of the named executive officers the compensation amounts paid or earned for the fiscal years ended December 31, 2014, December 31, 2015 and December 31, 2016.

Summary Compensation Table

Name and Principal Position (a)	Year (b)	Salary (\$) (c)	Bonus (\$) (d)	Stock Awards ⁽¹⁾ (\$) (e)	Option Awards ⁽¹⁾ (\$) (f)	Non-Equity Incentive Plan Compensation (\$) (g)	Change In Pension Value and Nonqualified Deferred Compensation Earnings (h)	All Other Compensation (\$) (i)	Total (\$) (j)
Thomas W. Toomey ⁽²⁾ Chief Executive Officer and President	2016	\$ 800,000	-0-	\$ 3,486,357	-0-	\$ 1,617,000	-0-	\$ 27,343	\$ 5,930,700
	2015	\$ 800,000	-0-	\$ 4,750,239	-0-	\$ 1,800,000	-0-	\$ 16,485	\$ 7,366,724
	2014	\$ 750,000	-0-	\$ 3,674,581	-0-	\$ 1,975,000	-0-	\$ 15,511	\$ 6,415,092
Warren L. Troupe ⁽³⁾ Senior Executive Vice President	2016	\$ 500,000	-0-	\$ 1,143,228	-0-	\$ 1,202,000	-0-	\$ 15,672	\$ 2,860,900
	2015	\$ 500,000	-0-	\$ 1,741,754	-0-	\$ 2,350,000	-0-	\$ 19,293	\$ 4,611,047
	2014	\$ 475,000	-0-	\$ 1,377,959	-0-	\$ 1,272,000	-0-	\$ 22,336	\$ 3,147,295
Jerry A. Davis ⁽⁴⁾ Senior Vice President and Chief Operating Officer	2016	\$ 450,000	-0-	\$ 1,326,121	-0-	\$ 1,087,000	-0-	\$ 18,818	\$ 2,881,939
	2015	\$ 450,000	-0-	\$ 1,741,754	-0-	\$ 2,200,000	-0-	\$ 22,233	\$ 4,413,987
	2014	\$ 400,000	-0-	\$ 1,377,959	-0-	\$ 1,173,000	-0-	\$ 21,340	\$ 2,972,299
Thomas M. Herzog ⁽⁵⁾ Senior Vice President and Chief Financial Officer	2016	\$ 219,678	-0-	\$ 1,326,121	-0-	\$ -0-	-0-	\$ 35,340	\$ 1,581,139
	2015	\$ 450,000	-0-	\$ 1,841,759	-0-	\$ 2,050,000	-0-	\$ 19,293	\$ 4,361,052
	2014	\$ 400,000	-0-	\$ 1,102,377	-0-	\$ 1,106,000	-0-	\$ 20,478	\$ 2,628,855
Harry G. Alcock ⁽⁶⁾ Senior Vice President and Chief Investment Officer	2016	\$ 450,000	-0-	\$ 1,326,121	-0-	\$ 998,000	-0-	\$ 16,168	\$ 2,790,289
	2015	\$ 450,000	-0-	\$ 1,741,754	-0-	\$ 2,125,000	-0-	\$ 18,695	\$ 4,335,449
	2014	\$ 400,000	-0-	\$ 1,286,114	-0-	\$ 1,000,000	-0-	\$ 16,542	\$ 2,702,656

- (1) The dollar amounts reflected in the “Stock Awards” column represent the aggregate grant date fair value, computed in accordance with FASB ASC Topic 718, of grants of shares and units that vest over multiple years. The dollar amounts reflected in the “Option Awards” column represent the aggregate grant date fair value of the option awards, computed in accordance with FASB ASC Topic 718. For information regarding the valuation assumptions used in computing grant date fair value, refer to the note entitled “Employee Benefit Plans” in the Notes to our Consolidated Financial Statements included in our Annual Reports on Form 10-K for the fiscal years ended December 31, 2016, 2015 and 2014, as applicable.
- (2) “Stock Awards” for 2016 includes the aggregate grant date fair value of LTIP Units awarded under the Company’s long-term incentive program. The threshold, target and maximum for this award were determined in February 2016, and the amount of the award was determined in February 2016 based upon the achievement of the performance metrics. The maximum amount of the award was \$7,000,000. “All Other Compensation” includes \$6,287 for Company paid health insurance (including dental) in 2016, \$817 for Company paid life insurance, accidental death and disability insurance and disability insurance in 2016, \$5,650 for the Company funded non-discretionary 401(k) Plan matching contribution and \$14,589 for rent discount.
- (3) “Stock Awards” for 2016 includes the aggregate grant date fair value of restricted shares of our common stock and LTIP Units awarded under the Company’s long-term incentive program. The threshold, target and maximum for this award were determined in February 2016, and the amount of the award was determined in February 2016 based upon the achievement of the performance metrics. The maximum amount of the award was \$2,200,000. “All Other Compensation” includes \$6,905 for Company paid health insurance (including dental) in 2016, \$817 for Company paid life insurance, accidental death and disability insurance and disability insurance in 2016 and \$7,950 for the Company funded non-discretionary 401(k) Plan matching contribution.
- (4) “Stock Awards” for 2016 includes the aggregate grant date fair value of restricted shares of our common stock and LTIP Units awarded under the Company’s long-term incentive program. The threshold, target and maximum for this award were determined in February 2016, and the amount of the award was determined in February 2016 based upon the achievement of the performance metrics. The maximum amount of the award was \$2,500,000. “All Other Compensation” includes \$10,051 for Company paid health insurance (including dental) in 2016, \$817 for Company paid life insurance, accidental death and disability insurance and disability insurance in 2016 and \$7,950 for the Company funded non-discretionary 401(k) Plan matching contribution.
- (5) Mr. Herzog was granted “Stock Awards” under the 2016 LTI Program. Mr. Herzog resigned as the Company’s Chief Financial Officer effective June 3, 2016. As a result of his resignation, Mr. Herzog forfeited his 2016 “Stock Awards” and was paid a pro rata amount of his annual \$450,000 salary. “Stock Awards” for 2016 includes the aggregate grant date fair value of restricted shares of our common stock and LTIP Units awarded under the Company’s long-term incentive program. The threshold, target and maximum for this award were determined in February 2016, and the amount of the award was determined in February 2016 based upon the achievement of the performance metrics. The maximum amount of the award was \$2,500,000. “All Other Compensation” includes \$6,342 for Company paid health insurance (including dental) in 2016, \$409 for Company paid life insurance, accidental death and disability insurance and disability insurance in 2016, \$7,950 for the Company funded non-discretionary 401(k) Plan matching contribution and \$20,639 in accrued and unused vacation pay provided to Mr. Herzog upon his separation.
- (6) “Stock Awards” for 2016 includes the aggregate grant date fair value of restricted shares of our common stock and LTIP Units awarded under the Company’s long-term incentive program. The threshold, target and maximum for this award were determined in February 2016, and the amount of the award was determined in February 2016 based upon the achievement of the performance metrics. The maximum amount of the award was \$2,500,000. “All Other Compensation” includes \$10,051 for Company paid health insurance (including dental) in 2016, \$817 for Company paid life insurance, accidental death and disability insurance and disability insurance in 2016 and \$5,300 for the Company funded non-discretionary 401(k) Plan matching contribution.

Grants of Plan-Based Awards Table

The following table provides information concerning each grant of a plan-based award made to a named executive officer in the 2016 fiscal year.

Name (a)	Award Type (b)	Grant Date (c)	Estimated Possible Payouts Under Non-Equity Incentive Plan Awards			Estimated Future Payouts Under Equity Incentive Plan Awards			All Other Stock Awards: Number of Shares of Stock or Units (j)	All Other Option Awards: Number of Securities Underlying Options (#) (k)	Exercise or Base Price of Option Awards (\$/Sh) (l)	Grant Date Fair Value of Stock and Option Awards (m)
			Threshold (\$) (d)	Target (\$) (e)	Maximum (\$) (f)	Threshold (#) (g)	Target (#) (h)	Maximum (#) (i)				
Thomas W. Toomey	STI	2/5/2016	\$600,000	\$1,200,000	\$1,800,000				—	—	—	
	LTI	2/5/2016				47,593	95,186	190,373	—	—	—	\$3,486,357
Warren L. Troupe	STI	2/5/2016	\$450,000	\$900,000	\$1,350,000				—	—	—	
	LTI	2/5/2016				14,958	29,916	59,831	—	—	—	\$1,143,228
Jerry A. Davis	STI	2/5/2016	\$400,000	\$800,000	\$1,200,000				—	—	—	
	LTI	2/5/2016				16,998	33,995	67,990	—	—	—	\$1,326,121
Harry G. Alcock	STI	2/5/2016	\$400,000	\$800,000	\$1,200,000				—	—	—	
	LTI	2/5/2016				16,998	33,995	67,990	—	—	—	\$1,326,121

Narrative Disclosure to Summary Compensation Table and Grants of Plan-Based Awards Table

Long Term Incentive Compensation

The 2016 LTI Program covers consecutive, rolling three-year tranches (each consisting of 36 months) for an indefinite period. In November of 2015, the board approved a new class of partnership interests in the Operating Partnership, called “LTIP Units,” as a form of equity-based award for annual long-term incentive equity compensation. LTIP Units are designed to qualify as “profits interests” in the Operating Partnership for federal income tax purposes, meaning that initially they are not economically equivalent in value to a share of our common stock, but over time can increase in value to one-for-one parity with common stock by operation of special tax rules applicable to profits interests. LTIP Units are designed to offer executives a long-term incentive comparable to restricted stock or restricted stock units, while allowing them to enjoy a potentially more favorable income tax treatment. Each LTIP Unit awarded is deemed equivalent to an award of one share of common stock reserved under our 1999 Long Term Incentive Plan. The key difference between LTIP Units and restricted stock is that, at the time of award, LTIP Units do not have full economic parity with common units, but can achieve such parity over time upon the occurrence of specified events in accordance with partnership tax rules. Until and unless such parity is reached, the value that an executive will realize for a given number of vested LTIP Units is less than the value of an equal number of shares of our common stock.

During the applicable performance period, holders of LTIP Units will receive distributions equal to one-tenth (1/10th) of the amount of regular quarterly distributions paid on a unit, but will not receive any special distributions. After the end of the performance period, holders of earned LTIP Units, both vested and unvested, will be entitled to receive distributions in an amount per LTIP Unit equal to the distributions, both regular and special, payable on a common unit (which equal per share dividends (both regular and special) on our common stock). LTIP Units awarded with time-based vesting conditions only, both vested and unvested, are entitled to receive distributions in an amount per LTIP Unit equal to the distributions, both regular and special, payable on a common unit.

In February 2016, the named executive officers were permitted to elect to receive Class 2 LTIP Units in lieu of performance-based restricted stock units, and upon the elections of the named executive officers, the Compensation Committee awarded Class 2 LTIP Units to all of the named executive officers pursuant to the 2016 LTI Program. Subject to the conditions set forth in the Ninth Amendment to the Amended and Restated Agreement of Limited Partnership of the Operating Partnership and subject to the vesting conditions specified with respect to each Class 2 LTIP Unit (described below), each Class 2 LTIP Unit

may be converted, at the election of the holder, into an OP Unit of the Operating Partnership provided that such Class 2 LTIP Unit has been outstanding for at least two years from the date of grant. A holder of OP Units has the right to require the Operating Partnership to redeem all or a portion of the OP Units held by the holder in exchange for a cash payment based on the market value of our common stock at the time of redemption. However, the Operating Partnership's obligation to pay the cash amount is subject the prior right of the Company to acquire such OP Units in exchange for either the cash amount or shares of our common stock.

The Class 2 LTIP Units are granted at maximum, and will vest only to the extent that pre-established performance metrics are met for the applicable performance period, subject to continuing employment. The vesting of one-third of the Class 2 LTIP Units shall be determined based on the achievement of pre-determined FFO as Adjusted goals over a one-year period, with 50% of that portion of the award vesting on the determination date and 50% on the first anniversary of the determination date, while the vesting of two-thirds of the Class 2 LTIP Units will be determined based on the Company's total shareholder return relative to the median total shareholder return of an apartment peer group over a three-year performance period, with that entire portion of the award vesting on the determination date. In this way, the vesting conditions for the Class 2 LTIP Units are comparable to the vesting conditions applicable to our performance-based restricted stock units. Consistent with the treatment of other equity awards under the 1999 Plan, upon a Class 2 LTIP Unit holder's death or disability during his or her employment, or in the event of a change of control, all restrictions on outstanding awards shall lapse; otherwise, vesting shall cease upon the date that employment is terminated for any other reason. Holders of Class 2 LTIP Units have the same voting rights as limited partners holding partnership common units in the Operating Partnership, with the LTIP Units voting together as a single class with the partnership common units and having one vote per LTIP Unit, and holders of LTIP Units shall not be entitled to approve, vote on or consent to any other matter.

The metrics utilized for the 2016 LTI Program awards are as follows:

Performance Metric	Weighting	Range	Metric	Payout	Actual Result
FFO as Adjusted Growth	33.3%	Threshold Target Maximum	\$1.74 \$1.78 \$1.82	50% 100% 200%	\$1.79
3 Year Total Shareholder Return (UDR Average Annual TSR versus Peer Median in BPS)	66.7%	Threshold Target Maximum	-250 Median 400	50% 100% 200%	Because this is a 3 year metric, the result has not yet been determined

The 2016 LTI Program awards were granted to Messrs. Toomey, Troupe, Davis and Alcock, in the following amounts:

Total 2016 LTI Program Awards				
	Threshold	Target	Maximum	Actual Amount
Mr. Toomey	\$ 1,750,000	\$ 3,500,000	\$ 7,000,000	\$ 1,458,333
Mr. Troupe	\$ 550,000	\$ 1,100,000	\$ 2,200,000	\$ 458,333
Mr. Davis	\$ 625,000	\$ 1,250,000	\$ 2,500,000	\$ 520,833
Mr. Alcock	\$ 625,000	\$ 1,250,000	\$ 2,500,000	\$ 520,833

1 Year FFO as Adjusted (33.3% of 2016 LTI Program Award)				
	Threshold	Target	Maximum	Actual Amount
Mr. Toomey	\$ 583,333	\$ 1,166,667	\$ 2,333,333	\$ 1,458,333
Mr. Troupe	\$ 183,333	\$ 366,667	\$ 733,333	\$ 458,333
Mr. Davis	\$ 208,333	\$ 416,667	\$ 833,333	\$ 520,833
Mr. Alcock	\$ 208,333	\$ 416,667	\$ 833,333	\$ 520,833

2016-2018 TSR (66.7% of 2016 LTI Program Award)				
	Threshold	Target	Maximum	Actual Amount
Mr. Toomey	\$ 1,166,667	\$ 2,333,333	\$ 4,666,667	TBD
Mr. Troupe	\$ 366,667	\$ 733,333	\$ 1,466,667	TBD
Mr. Davis	\$ 416,667	\$ 833,333	\$ 1,666,667	TBD
Mr. Alcock	\$ 416,667	\$ 833,333	\$ 1,666,667	TBD

Mr. Herzog was granted \$1,250,000 of awards at target under the 2016 LTI Program, of which \$416,667 were 1 year FFO as Adjusted and \$833,333 were 2016-2018 TSR. Mr. Herzog resigned as the Company's Chief Financial Officer effective June 3, 2016. As a result of his resignation, Mr. Herzog forfeited his 2016 LTI Program grant and did not receive any long-term incentive compensation for 2016.

See "Compensation Discussion and Analysis — *The Compensation of Our Named Executive Officers for 2016 — LTI Compensation.*"

Matching 401(k) Contributions

In 2016, Messrs. Toomey, Troupe, Davis, Herzog and Alcock each received a non-discretionary 401(k) matching contribution made by us in the amount of \$5,650, \$7,950, \$7,950, \$7,950 and \$5,300, respectively. In 2015, Messrs. Toomey, Troupe, Davis, Herzog and Alcock each received a non-discretionary 401(k) matching contribution made by us in the amount of \$5,650, \$7,950, \$7,950, \$7,950 and \$4,441, respectively. In 2014, Messrs. Toomey, Troupe, Davis and Herzog each received a non-discretionary 401(k) matching contribution made by us in the amount of \$3,238, \$9,358, \$4,760 and \$7,500, respectively.

Outstanding Equity Awards at 2016 Fiscal Year-End

The following table provides information concerning unexercised options, stock that has not vested and equity incentive plan awards for each named executive officer outstanding as of the end of the 2016 fiscal year:

Name (a)	Option Awards					Stock Awards				
	Number of Securities Underlying Unexercised Option (#) Exercisable (b)	Number of Securities Underlying Unexercised Option (#) Unexercisable (c)	Equity Incentive Plan Awards: Number of Securities Underlying Unexercised Options (#) (d)	Option Exercise Price (\$) (e)	Option Expiration Date (f)	Number of Shares or Units of Stock That Have Not Vested (#) (g)	Market Value of Shares or Units of Stock That Have Not Vested (\$) (h)	Equity Incentive Plan Awards:	Equity Incentive Plan Awards:	
								Number of Unearned Shares, Units or Other Rights That Have Not Vested (#) (i)	Market or Payout Value of Unearned Shares, Units or Other Rights That Have Not Vested (#) (j)	
Thomas W. Toomey	187,751	—	—	\$ 24.38	2/7/18	33,181	\$ 1,210,443	—	—	
	1,680,672	—	—	10.06	2/12/19	—	—	34,012	1,240,743	
						—	—	68,020	2,481,376	
						—	—	70,074	2,556,285 ⁽¹⁾	
						—	—	163,394	5,960,611 ⁽¹⁾	
Warren L. Troupe	216,540	—	—	\$ 24.38	3/3/18	12,167	\$ 443,852	—	—	
	150,000	—	—	10.06	2/12/19	—	—	12,471	454,958	
						—	—	24,942	909,880	
						—	—	5,110	186,411	
						—	—	11,012	401,702 ⁽¹⁾	
Jerry A. Davis						—	—	10,222	372,895	
						—	—	25,676	936,667 ⁽¹⁾	
						2,119	\$ 77,301	—	—	
						12,167	443,852	—	—	
						8,567	312,524	—	—	
						—	—	12,471	454,958	
						—	—	24,942	909,880	
						—	—	8,712	317,806	
						—	—	6,257	228,240 ⁽¹⁾	
						—	—	17,423	635,575	
Harry G. Alcock						—	—	14,589	532,197 ⁽¹⁾	
						12,167	\$ 443,852	—	—	
						—	—	12,471	454,958	
						—	—	24,942	909,880	
						—	—	8,712	317,806	
						—	—	6,257	228,240 ⁽¹⁾	
						—	—	17,423	635,575	

(1) LTIP Units granted at maximum including estimated dividend equivalent shares, subject to forfeiture based upon final performance.

The following table provides grant and vesting dates as of December 31, 2016 for each of the unvested stock awards listed in the table above:

	Grant Date	Unvested Shares	Vesting Date
Thomas W. Toomey	1/2/2015	33,181	vests on 2/2017
	1/2/2015	34,012	vests on 2/2017
	1/2/2015	68,020	vests on 2/2018
	2/5/2016	70,074	1/2 vests on 2/2017 and 2/2018
	2/5/2016	163,394	vests on 2/2019
Warren L. Troupe	1/2/2015	12,167	vests on 2/2017
	1/2/2015	12,471	vests on 2/2017
	1/2/2015	24,942	vests on 2/2018
	2/5/2016	16,122	1/2 vests on 2/2017 and 2/2018
	2/5/2016	35,898	vests on 2/2019
Jerry A. Davis	2/8/2013	2,119	vests on 2/2017
	1/2/2015	12,167	vests on 2/2017
	1/2/2015	12,471	vests on 2/2017
	1/2/2015	24,942	vests on 2/2018
	2/5/2016	8,567	1/4 vests on 2/2017, 2/2018, 2/2019 and 2/2020
Harry G. Alcock	2/5/2016	14,968	1/2 vests on 2/2017 and 2/2018
	2/5/2016	32,011	vests on 2/2019
	1/2/2015	12,167	vests on 2/2017
	1/2/2015	12,471	vests on 2/2017
	2/5/2016	14,968	1/2 vests on 2/2017 and 2/2018
	2/5/2016	32,011	vests on 2/2019

Option Exercises and Stock Vested

The following table provides information concerning exercise of stock options and vesting of stock during the 2016 fiscal year for each of the named executive officers:

Name (a)	Option Awards		Stock Awards	
	Number of Shares Acquired on Exercise (#) (b)	Value Realized on Exercise (\$) (c)	Number of Shares Acquired on Vesting (#) (d)	Value Realized on Vesting (\$) (e)
Thomas W. Toomey	—	—	120,643	\$ 4,227,191
Warren L. Troupe	—	—	44,691	\$ 1,566,565
Jerry A. Davis	—	—	46,810	\$ 1,638,399
Thomas M. Herzog	—	—	55,685	\$ 1,902,729
Harry G. Alcock	—	—	51,810	\$ 1,804,400

Pension Benefits Table

We do not have any pension plans for our associates. We do have a 401(k) plan and our matching contributions are included in the Summary Compensation Table under the heading “All Other Compensation.”

Nonqualified Deferred Compensation Table

We do not have any nonqualified deferred compensation plans for our associates.

Employment and Other Agreements

We do not have employment agreements or arrangements with any of our other named executive officers other than the agreements and compensation programs described elsewhere in this proxy statement.

In November 2016, we entered into an aircraft time-share agreement with each of Messrs. Toomey and Troupe, which replaced prior agreements entered into in December 2011. Under each aircraft time-share agreement, we have agreed to lease an aircraft, including crew and flight services, to Messrs. Toomey and Troupe for personal flights from time to time upon their request. Messrs. Toomey and Troupe will pay us a lease fee as may be set by the board from time to time for the flight expenses that may be charged under applicable regulations. We will invoice Mr. Toomey and Mr. Troupe on the last day of the month in which any respective flight occurs. Each aircraft time-share agreement will remain in effect until terminated by either party upon ten days' prior written notice. Each agreement automatically terminates upon the date either Mr. Toomey or Mr. Troupe, respectively, are no longer employed by us.

In 2016, Mr. Toomey paid us \$125,264, Mr. Troupe paid us \$6,000, and Mr. Alcock paid us \$4,000 for aircraft lease payments as contemplated by these agreements. (Mr. Alcock leased the aircraft under the same terms as are contained in the aircraft time-share agreements with Messrs. Toomey and Troupe.)

Post-Employment Compensation — Severance, Change of Control and Other Arrangements

Change of Control. Under the provisions of our 1999 Long-Term Incentive Plan, all outstanding options, stock appreciation rights and other awards that may be exercised generally become fully exercisable and all restrictions on outstanding awards will lapse upon the occurrence of a change of control unless otherwise provided in the award agreement. “Change of control” is defined in the Plan as (1) a merger or consolidation in which we are not the surviving entity, except for a transaction the principal purpose of which is to change the state in which we are incorporated; (2) the transfer or sale of all or substantially all of our assets other than to an affiliate or subsidiary of ours; (3) the liquidation of our Company; (4) the acquisition by any person, or by a group of persons acting in concert, of more than 50% of our outstanding voting securities, which results in the resignation or addition of 50% or more independent members of

our board; (5) certain reverse mergers in which the Company is the surviving entity or (6) a change in the composition of the board over a period of 12 months or less such that a majority of the board ceases, by reason of one or more contested elections, to be comprised of individuals who are “continuing directors” (as defined in the Plan). The Plan also provides an exception to the rule that the Compensation Committee may provide that unexercised awards will expire in the event of a change in control if the change in control results from a change in the composition of the board, including a change in the composition of the board resulting from the acquisition of more than 50% of the Company’s outstanding voting securities.

If a change in control occurred effective as of December 31, 2016, the value of the cash payments and the benefits provided (based on the exercise of options and the release of restrictions on previously granted stock awards) to each of the named executive officers would have been as follows:

Name	Cash Payments	Value of Outstanding Options	Value of Outstanding Restricted Stock Awards	Value of Unused Vacation	Total
Thomas W. Toomey	—	\$ 46,675,141	\$ 13,449,457	\$ 92,308	\$ 60,216,906
Warren L. Troupe	—	\$ 6,583,134	\$ 3,706,366	\$ 57,692	\$ 10,347,192
Jerry A. Davis	—	—	\$ 3,912,334	\$ 51,923	\$ 3,964,257
Harry G. Alcock	—	—	\$ 3,522,508	\$ 51,923	\$ 3,574,431

Death, Disability or Retirement. Our 1999 Long-Term Incentive Plan provides that, unless otherwise provided in the award agreement, upon a participant’s death, disability or retirement, all outstanding options, stock appreciation rights and other awards that may be exercised shall become fully exercisable, and all restrictions on outstanding stock awards shall lapse. If the death, disability or retirement of each of our named executive officers occurred as of December 31, 2016, the benefits provided (based upon the exercise of options and the release of restrictions on previously granted stock awards) would have been as follows:

Name	Value of Outstanding Options	Value of Outstanding Restricted Stock Awards	Total
Thomas W. Toomey	\$ 46,675,141	\$ 13,449,457	\$ 60,124,598
Warren L. Troupe	\$ 6,583,134	\$ 3,706,366	\$ 10,289,500
Jerry A. Davis	--	\$ 3,912,334	\$ 3,912,334
Harry G. Alcock	--	\$ 3,522,508	\$ 3,522,508

Severance Benefits. We believe that, in order to attract and retain the best management talent, companies should provide reasonable severance benefits to employees. We believe these severance benefits should reflect the fact that it may be difficult for employees to find comparable employment within a short period of time. They also should disentangle the Company from the former employee as soon as practicable. With respect to our senior management, severance benefits are individually negotiated.

We currently do not have any contractual severance arrangements with our named executive officers.

Compensation Risks

We have reviewed our overall compensation programs and practices for our employees, and we believe that any risks arising from those compensation policies and practices are not reasonably likely to have a material adverse effect on the Company. In reaching this conclusion, we reviewed the incentives created by our compensation policies and practices, how those incentives may create risks, and the mitigating factors or controls that addressed the potential adverse effect of any such risks. As with the compensation programs and practices in place for our executive officers, we do not believe that any of our incentive compensation arrangements for employees encourage them to take unnecessary or excessive risks that could threaten the value of our Company.

Transactions with Related Persons

Our board has adopted a policy relating to the review, approval and ratification of transactions with related persons. The Company recognizes that there are situations where related person transactions may be in, or not inconsistent with, the best interest of the Company and therefore the board adopted a written policy to provide a procedure for the review, approval or ratification of related person transactions. The policy applies to any transaction, the amount of which exceeds \$120,000, between the Company and any person who is a director, executive officer or the beneficial owner of more than 5% of any class of the Company's voting securities, and in which such related person had, has or will have a direct or indirect interest. Any related person transaction is subject to approval by the board or the executive committee of the board. To access the guidelines on our website, click on "Investor Relations" and then click on "Corporate Governance."

Equity Compensation Plan Information

The following table provides information about shares of our common stock that we may issue upon the exercise of options, warrants and rights under our existing equity compensation plans. All information is provided as of December 31, 2016. Our 1999 Long-Term Incentive Plan is our only stockholder approved equity compensation plan.

Plan Category	Number of Securities to be Issued upon Exercise of Outstanding Options, Warrants and Rights (a)	Weighted-Average Exercise Price of Outstanding Options, Warrants and Rights (b)	Number of Securities Remaining Available for Future Issuance Under Equity Compensation Plans (Excluding Securities Reflected in Column (a)) (c)
Equity compensation plans approved by the security holders	2,234,963	\$ 12.65	9,192,402
Equity compensation plans not approved by the security holders	—	—	—
Total	2,234,963	\$ 12.65	9,192,402

The weighted average remaining term of the outstanding options is 1.9 years and we have no unvested full value awards outstanding as of December 31, 2016.

AUDIT COMMITTEE REPORT

Notwithstanding anything to the contrary set forth in any of our previous or future filings under the Securities Act of 1933 or the Securities Exchange Act of 1934 that might incorporate this proxy statement or future filings with the Securities and Exchange Commission, in whole or part, the following report shall not be deemed to be incorporated by reference into any such filing.

The Audit Committee has reviewed and discussed our unaudited financial statements for the quarters ended March 31, June 30 and September 30, 2016 and our December 31, 2016 audited financial statements with management and with Ernst & Young LLP, our independent accountants. Each member of the Audit Committee is “independent” in accordance with the applicable corporate governance listing standards of the NYSE.

The Audit Committee has also discussed with Ernst & Young LLP the matters required to be discussed by Auditing Standard No. 1301, *Communications with Audit Committees*, as adopted by the Public Company Accounting Oversight Board.

In addition, the Audit Committee has received from Ernst & Young LLP the written disclosures required by Rule 3526 of the Public Company Accounting Oversight Board, *Communication with Audit Committees Concerning Independence*, regarding their independence, and has discussed with Ernst & Young LLP their independence relative to us, including whether the provision of their services is compatible with maintaining Ernst & Young LLP’s independence.

Based on the review and discussions referred to above, the Audit Committee recommended to the board that the December 31, 2016 audited financial statements be included in our Annual Report on Form 10-K filed with the Securities and Exchange Commission.

AUDIT COMMITTEE
Robert P. Freeman, Chair
Katherine A. Cattanach
Mary Ann King
Clint D. McDonnough
Mark R. Patterson

AUDIT MATTERS

Audit Fees

In connection with the audit of the 2016 financial statements, we entered into an engagement agreement with Ernst & Young LLP which set forth the terms by which Ernst & Young LLP will perform audit services for us. That agreement is subject to alternative dispute resolution procedures.

The following table sets forth the aggregate fees billed or to be billed by Ernst & Young LLP for the following services during fiscal 2016 and fiscal 2015:

Description of Services	2016	2015
Audit Fees ⁽¹⁾	\$ 1,439,755	\$ 1,511,450
Audit-Related Fees ⁽²⁾	120,000	158,200
Tax Fees ⁽³⁾	233,850	280,308
All Other Fees	—	—
Total	<u>\$ 1,793,605</u>	<u>\$ 1,949,958</u>

(1) Audit fees consist of fees for the audit and review of the Company's consolidated financial statements, acquisition audits, statutory audits, comfort letters, consents, debt covenant letters and assistance with and review of documents filed with the SEC.

(2) Audit-related fees consist of fees for audit-related services for partnership and benefit plan audits, review of proxy materials, accounting advice in connection with specific transactions, internal control reviews and various attestation engagements.

(3) Tax fees consist of fees for tax compliance, tax advisory services (1031 and state planning) and tax planning.

Pre-Approval Policies and Procedures

The charter of the Audit Committee provides that the Audit Committee is responsible for the pre-approval of all audit and permitted non-audit services to be performed for the Company by the independent auditors. All of the fees paid to the independent auditors that are shown in the chart above for 2016 were approved by the Audit Committee in accordance with the procedures described below.

The Audit Committee reviews at its meetings audit and non-audit services proposed to be provided by the independent registered public accounting firm. The Committee has delegated to the Chair, or an alternate member of the Audit Committee, the authority to grant pre-approvals if either deems it necessary or appropriate to consider a pre-approval request without a meeting of the full Audit Committee. Pre-approvals by the Chair or alternate member are reviewed with the Audit Committee at its next regularly scheduled meeting.

In considering the pre-approval of proposed audit or non-audit services by the independent auditors, management reviews with the Audit Committee or its delegate, a description of and the budget for the proposed service and the reasons that the independent auditors are being requested to provide the services, including any possible impact on the independence of the independent auditors. Additional Audit Committee approval is required if the pre-approved services exceed the pre-approved budgeted amount for the services.


PROPOSAL NO. 2

RATIFICATION OF APPOINTMENTS OF INDEPENDENT AUDITORS

Ernst & Young LLP, independent registered public accounting firm, served as our auditors for fiscal 2016. Our Audit Committee has selected Ernst & Young LLP to audit our financial statements for fiscal 2017. We expect that a representative of Ernst & Young LLP will be present at the meeting, will have the opportunity to make a statement if he or she desires to do so and will be available to answer any appropriate questions from stockholders.

Vote Required and Board of Directors' Recommendation

Although it is not required to do so, the board is submitting the Audit Committee's selection of our independent registered public accounting firm for ratification by the stockholders at the meeting in order to ascertain the view of our stockholders regarding such selection. The affirmative vote of a majority of the votes cast at the meeting will be required to approve this proposal. In the event the stockholders do not ratify this appointment, the Audit Committee will reconsider its selection, but still may determine that the appointment of our independent registered public accounting firm is in the best interests of the Company and its stockholders. Even if the appointment is ratified by the stockholders, the Audit Committee, in its discretion, may appoint a different independent registered public accounting firm at any time during the year if the Audit Committee determines that such a change would be in the best interests of the Company and its stockholders.

 **Our board recommends that the stockholders vote “FOR”
the ratification of the appointment of Ernst & Young LLP
as our independent registered public accounting firm for fiscal 2017.**

PROPOSAL NO. 3

ADVISORY VOTE ON EXECUTIVE COMPENSATION

Section 14A of the Exchange Act enables our stockholders to vote to approve, on an advisory basis, the compensation of our named executive officers as disclosed in this proxy statement in accordance with the SEC's rules.

As described in detail under the heading *"Executive Compensation — Compensation Discussion and Analysis,"* our executive compensation programs are designed to attract and retain executive talent and to align the interests of our named executive officers with the interests of the Company and our stockholders by providing market competitive compensation that is closely tied to short-term and long-term performance goals set by our Compensation Committee. The compensation of our named executive officers is comprised of a mix of base salary, short-term incentive compensation and long-term incentive compensation. Please read the "Executive Compensation" section beginning on page 27, which includes the Compensation Discussion and Analysis, the tabular disclosure regarding the compensation of our named executive officers and the accompanying narrative disclosure set forth in this proxy statement for additional details about our executive compensation programs, including information about the fiscal year 2016 compensation of our named executive officers.

We are asking our stockholders to indicate their support for our named executive officer compensation as described in this proxy statement. Accordingly, our board is asking our stockholders to cast a non-binding advisory vote "FOR" the following resolution at the annual meeting:

"RESOLVED, that the Company's stockholders approve, on an advisory basis, the compensation of the named executive officers, as disclosed in the Company's Proxy Statement for the 2017 Annual Meeting of Stockholders pursuant to the compensation disclosure rules of the Securities and Exchange Commission, including the Compensation Discussion and Analysis, the Summary Compensation Table and the other related tables and disclosure."

Vote Required and Board of Directors' Recommendation

The vote on the compensation of our named executive officers as disclosed in this proxy statement is advisory, and therefore not binding on the Company, the Compensation Committee or our board. Our board and our Compensation Committee value the opinions of our stockholders and to the extent there is any significant vote against the named executive officer compensation as disclosed in this proxy statement, we will consider our stockholders' concerns and the Compensation Committee will evaluate whether any actions are necessary to address those concerns. We have determined that our stockholders should cast an advisory vote on the compensation of our named executive officers on an annual basis. Unless this policy changes, the next advisory vote on the compensation of our named executive officers will be at the 2018 annual meeting of stockholders. The affirmative vote of a majority of votes cast is required to approve, on an advisory basis, the compensation of the named executive officers, as disclosed in the Company's proxy statement pursuant to the compensation disclosure rules of the Securities and Exchange Commission, including the Compensation Discussion and Analysis, the Summary Compensation Table and the other related tables and disclosure.

✓ **Our board recommends that the stockholders vote "FOR" the approval of the compensation of our named executive officers, as disclosed in this proxy statement pursuant to the compensation disclosure rules of the Securities and Exchange Commission.**

PROPOSAL NO. 4

ADVISORY VOTE ON THE FREQUENCY OF AN ADVISORY VOTE ON EXECUTIVE COMPENSATION

Section 14A of the Exchange Act requires that we must provide our stockholders with an opportunity to indicate how frequently we should seek an advisory vote on the compensation of our named executive officers, as disclosed pursuant to the SEC's compensation disclosure rules. In this Proposal No. 4, our board is asking stockholders to cast a non-binding, advisory vote indicating whether they would prefer an advisory vote on executive compensation, such as that set forth in Proposal No. 3, once every one, two, or three years. We last conducted a non-binding advisory vote on the frequency of an advisory vote on executive compensation at the 2011 Annual Meeting of Stockholders, and since that time we have conducted an annual advisory vote on named executive officer compensation.

Vote Required and Board of Directors' Recommendation

Our board has determined that an advisory vote on executive compensation that occurs every year is the most appropriate alternative for the Company, and therefore our board recommends that you vote for a one-year interval for the advisory vote on executive compensation. As in the past six years, the board believes that an annual advisory vote on executive compensation facilitates input from our stockholders on our compensation philosophy, policies and practices that are disclosed in the proxy statement. We recognize that our stockholders may have differing views on the appropriate frequency for an advisory vote on executive compensation.

The proxy card provides stockholders with the opportunity to choose among four options (holding the advisory vote on executive compensation every one, two or three years, or abstain from voting) and, therefore, stockholders will not be voting to approve or disapprove the recommendation of the board.

The option of one year, two years, or three years that receives the highest number of votes cast by stockholders will be considered the frequency for the advisory vote on executive compensation that is preferred by our stockholders. However, because this vote is advisory and not binding on the board or the Company in any way, the board may decide that it is in the best interests of our stockholders and the company to hold an advisory vote on executive compensation more or less frequently than the option preferred by our stockholders.

✓ **Our board recommends that the stockholders vote for the option of once every year as the preferred frequency with which stockholders are provided an advisory vote on executive compensation.**

FREQUENTLY ASKED QUESTIONS ABOUT THE ANNUAL MEETING

Why did you provide this proxy statement to me?

We are providing this proxy statement and proxy card to you on the Internet or, upon your request, we are sending printed versions of this proxy statement and proxy card to you by mail, because you owned shares of our common stock and/or our Series E preferred stock or our Series F preferred stock at the close of business on March 20, 2017, which is the record date for the meeting. This proxy statement describes matters on which we would like you, as a stockholder, to vote. It also gives you information on these matters so that you can make an informed decision.

The holders of shares of our common stock and our Series E and Series F preferred stock outstanding at the close of business on the record date are entitled to receive notice of the meeting and are entitled to one vote for each share held on each proposal presented at the meeting. Cumulative voting is not permitted. At the record date of March 20, 2017, we had 267,396,821 shares of common stock, 2,796,903 shares of our Series E preferred stock and 16,157,807 shares of Series F preferred stock issued and outstanding.

When you vote, you appoint James D. Klingbeil and Thomas W. Toomey, or either of them, as your representatives at the meeting. Messrs. Klingbeil and Toomey will vote your shares at the meeting as you instructed them when you voted. This way, your shares will be voted whether or not you attend the meeting. Even if you plan to attend the meeting, you should vote by telephone, through the Internet or, if you have requested and received a paper copy of the proxy statement, by completing, signing and returning the paper proxy card enclosed with this proxy statement in advance of the meeting, in case your plans change.

Why did I receive a one-page notice in the mail regarding the Internet availability of proxy materials instead of a full set of proxy materials?

In accordance with rules and regulations adopted by the SEC, instead of mailing a printed copy of our proxy materials to each stockholder of record, we may furnish proxy materials, including this proxy statement and our 2016 Annual Report, by providing access to such documents on the Internet. Most stockholders will not receive printed copies of the proxy materials unless they request them, in which case printed copies of the proxy materials will be provided at no charge.

Instead of mailing a printed copy of our proxy materials to each stockholder of record, a Notice of Internet Availability of Proxy Materials (the “Notice of Internet Availability”) was mailed to such stockholders on or about March 28, 2017 that instructs you as to how you may access and review all of the proxy materials on the Internet. The Notice of Internet Availability also instructs you as to how you may submit your proxy on the Internet or by telephone.

Any stockholder may request to receive proxy materials in printed form by mail or electronically by e-mail on an ongoing basis by following the instructions set forth in the Notice of Internet Availability. Choosing to receive future proxy materials by e-mail will save us the cost of printing and delivering documents to stockholders and will reduce the environmental impact of our annual meetings. A stockholder’s election to receive proxy materials by e-mail will remain in effect until the stockholder terminates the election.

What constitutes a quorum in order to hold and transact business at the meeting?

The presence, in person or by proxy, of holders of at least a majority of the total number of shares of our outstanding common stock, Series E preferred stock and Series F preferred stock, taken together, as of the record date, constitutes a quorum that is required to hold the meeting and to conduct business. If a quorum is not present at the meeting, the meeting may be adjourned from time to time until a quorum is obtained. Your shares will be counted as being present at the meeting if you vote your shares in person at the

meeting, if you vote your shares by telephone or through the Internet, or if you submit a properly executed proxy card. Votes against a particular proposal will be counted to determine the presence of a quorum. Abstentions, broker non-votes, which are explained below, and shares as to which authority to vote on any proposal is withheld, are each included in the determination of the number of shares present at the meeting for purposes of obtaining a quorum. Each will be tabulated separately.

How do I vote?

For Shares Directly Registered in Your Name:

If you hold your shares in your own name as holder of record with Wells Fargo Shareowner Services, there are four different ways to vote:

- *Internet:* You can go to www.proxyvote.com and vote through the Internet.
- *Telephone:* You can submit your vote by proxy over the telephone by following the instructions provided on the separate proxy card if you received a printed set of the proxy materials.
- *Mail:* If you have requested and received a paper copy of the proxy statement, you can mark, sign, date and return the paper proxy card enclosed with the proxy statement in the postage-paid envelope that we have provided to you. Please note that if you vote through the Internet or by telephone, you do not need to return your proxy card.
- *In person:* If you are a stockholder as of the record date, you may vote in person at the meeting. Submitting a proxy prior to the meeting will not prevent a stockholder from attending the meeting and voting in person.

All valid proxies received and not revoked prior to the meeting will be voted in accordance with each stockholder's instructions.

For Shares Held in "Street Name:"

If your shares are held by a brokerage firm, bank or other nominee (i.e., in "street name"), you will receive instructions from your nominee that you must follow in order to have your shares voted. "Street name" stockholders who wish to vote in person at the meeting will need to obtain a proxy form from the brokerage firm, bank or other nominee that holds their shares of record.

In addition, a number of brokers and banks are participating in a program provided through Broadridge Financial Solutions, Inc. ("Broadridge") that offers telephone and Internet voting options. This program is different from the program provided by Wells Fargo Shareowner Services for shares registered directly in the name of the stockholder. If your shares are held in an account with a broker or a bank participating in the Broadridge program, you may vote those shares telephonically by calling the telephone number shown on the voting form received from your broker or bank, or via the Internet at the Broadridge voting website (www.proxyvote.com).

How will my proxy be voted?

All shares represented by properly executed proxies received in time for the meeting will be voted at the meeting in accordance with the instructions marked thereon or otherwise as provided therein, unless such

proxies have previously been revoked. Unless instructions to the contrary are marked, or if no instructions are specified, shares represented by proxies will be voted:

- FOR the election of all nominees for director.
- FOR the ratification of the appointment of Ernst & Young LLP as our independent registered public accounting firm for fiscal 2017.
- FOR the approval, on an advisory basis, of the compensation of our named executive officers disclosed in this proxy statement.
- FOR the selection, on an advisory basis, of an annual advisory vote on executive compensation.

Will other matters be voted on at the annual meeting?

We have not received notice of any other matters that may properly be presented at the meeting. However, if a matter comes up for vote at the meeting that is not described in this proxy statement or listed on the proxy card, Messrs. Klingbeil and Toomey will vote your shares, under your proxy, in their discretion. It is the intention of Messrs. Klingbeil and Toomey to vote the shares they represent as directed by the board.

Can I revoke my proxy and change my vote?

Yes. If you are a record holder of your shares, you may revoke your proxy at any time prior to the date of the meeting by:

- submitting a later-dated vote in person at the meeting, through the Internet, by telephone or, if you originally voted by returning a paper proxy card to us, by mail; or
- delivering instructions to the attention of the Corporate Secretary at 1745 Shea Center Drive, Suite 200, Highlands Ranch, Colorado 80129-1540. Any notice of revocation sent to us must include the stockholder's name and must be received prior to the date of the meeting to be effective.

If you hold your shares in "street name," you should follow the directions provided by your broker or other nominee regarding how to revoke your proxy.

What vote is required for the proposals if a quorum is present?

- The affirmative vote of a majority of the votes cast is required for the election of a director in Proposal 1.
- The affirmative vote of a majority of the votes cast is required to approve Proposal No. 2, the ratification of the appointment of Ernst & Young LLP as our independent registered public accounting firm for fiscal 2017.
- The affirmative vote of a majority of the votes cast is required to approve, on an advisory basis, the compensation of our named executive officers disclosed in this proxy statement, as specified in Proposal No. 3.
- A plurality of the votes cast is required for our stockholders to recommend, on an advisory basis, a preferred frequency of an advisory vote on executive compensation, as specified in Proposal No. 4.

What is an abstention, and how will it affect the vote on a proposal?

An “abstention” occurs when the beneficial owner of shares is present, in person or by proxy, and entitled to vote at the meeting (or when a nominee holding shares for a beneficial owner is present and entitled to vote at the meeting), but such person does not vote on the particular proposal. For purposes of Proposal Nos. 1, 2, 3 and 4, abstentions will not be counted as votes cast and will have no effect on the results of the vote with respect to such proposals. Abstentions will be considered present for the purpose of determining the presence of a quorum.

What are broker non-votes, and how will they affect the vote on a proposal?

A “broker non-vote” occurs when a broker or other nominee holding shares for a beneficial owner does not vote on a particular proposal because the nominee does not have the discretionary voting power with respect to that proposal and has not received instructions from the beneficial owner. Under applicable rules, brokers or other nominees have discretionary voting power with respect to matters that are considered routine, but not with respect to non-routine matters. A broker or other nominee cannot vote without instructions on non-routine matters, therefore there may be broker non-votes on any such proposals. Broker non-votes will have no effect on the voting results for the Proposals, although they will be considered present for the purpose of determining the presence of a quorum.

The effect of broker non-votes is summarized in the table below:

	Proposal No. 1: Election of Directors	Proposal No. 2: Ratification of Independent Registered Public Accounting Firm	Proposal No. 3: Advisory Vote on Executive Compensation	Proposal No. 4: Advisory Vote on Frequency of Advisory Vote on Executive Compensation
Status of the matter	Non-routine	Routine	Non-Routine	Non-Routine
Possibility of broker non-votes on the Proposal	Yes	No	Yes	Yes
Status of broker non-votes for purposes of determining whether stockholder approval has been obtained for the Proposal	Broker non-votes are not deemed to be votes cast	N/A	Broker non-votes are not deemed to be votes cast	Broker non-votes are not deemed to be votes cast
Status of broker non-votes for quorum purposes	Considered present	N/A	Considered present	Considered present

Who will tabulate the votes?

Broadridge will tabulate votes cast by proxy by an automated system. Votes cast by proxy or in person at the meeting will be counted by the persons appointed by us to act as election inspectors for the meeting.

Who is soliciting the proxy, and who will pay for the proxy solicitation?

This solicitation is being made on behalf of our board, but may also be made without additional remuneration by our officers or employees by telephone, telegraph, facsimile transmission, e-mail or personal interview. We will bear the expense of the preparation, printing and delivery of the enclosed form of proxy, notice of annual meeting of stockholders and this proxy statement and any additional materials relating to the meeting that may be furnished to our stockholders by our board subsequent to the furnishing of this proxy statement. We will reimburse banks and brokers who hold shares in their name or custody, or in the name of nominees for others, for their out-of-pocket expenses incurred in forwarding copies of the proxy materials to those persons for whom they hold such shares. To obtain the necessary representation of stockholders at the meeting, supplementary solicitations may be made by mail, telephone or interview by our officers or employees, without additional compensation.

Where do I find the voting results of the meeting?

We will announce the preliminary voting results at the meeting and publish the final results in a Current Report on Form 8-K filed with the SEC within four business days following the meeting.

OTHER MATTERS

Section 16(a) Beneficial Ownership Reporting Compliance

Section 16(a) of the Securities Exchange Act of 1934 requires our executive officers and directors and persons who own more than 10% of a registered class of our equity securities to file reports of ownership on Form 3 and changes in ownership on Form 4 or 5 with the SEC. Such executive officers, directors and 10% stockholders are also required by SEC rules to furnish us with copies of all Section 16(a) reports they file.

To our knowledge, based solely on our review of the copies of such forms received by us or written representations from certain reporting persons that no other reports were required for such persons, we believe that, during fiscal 2016, our executive officers, directors and 10% stockholders complied with all applicable Section 16(a) filing requirements.

Delivery of Voting Materials

To reduce the expenses of delivering duplicate materials to our stockholders, we are delivering one copy of the Notice of Internet Availability to stockholders who share the same address unless otherwise requested. The Notice of Internet Availability will instruct you as to how you may access and review all of the proxy materials on the Internet. The Notice of Internet Availability also instructs you as to how you may submit your proxy through the Internet. If you would like to receive a paper or e-mail copy of the proxy materials, you should follow the instructions for requesting such materials in the Notice of Internet Availability.

If you share an address with another stockholder and have received only one copy of the Notice of Internet Availability, and would like to request a separate copy of the Notice of Internet Availability, you may write or call us to request a separate copy of the Notice of Internet Availability at no cost to you. For future annual meetings, you may request a separate copy of the Notice of Internet Availability or request that we only send one copy of the Notice of Internet Availability to you if you are receiving multiple copies by calling us at (720) 283-6120 or by writing to us to the attention of Investor Relations, 1745 Shea Center Drive, Suite 200, Highlands Ranch, Colorado 80129-1540.

Annual Report

We will, upon written request and without charge, provide to any person solicited hereunder, a copy of our Annual Report on Form 10-K for the year ended December 31, 2016, including financial statements and financial statement schedules, as filed with the SEC. Requests should be addressed to the attention of Investor Relations, 1745 Shea Center Drive, Suite 200, Highlands Ranch, Colorado 80129-1540.

Stockholder Proposals for the 2018 Annual Meeting of Stockholders

The submission deadline for stockholder proposals to be included in our proxy materials for the 2018 annual meeting of stockholders pursuant to Rule 14a-8 under the Exchange Act is November 28, 2017, except as may otherwise be provided in Rule 14a-8. All such proposals must be in writing and should be sent to our Corporate Secretary at 1745 Shea Center Drive, Suite 200, Highlands Ranch, Colorado 80129-1540.

Advance Notice Procedures for the 2018 Annual Meeting of Stockholders

In accordance with our Amended and Restated Bylaws, any stockholder who intends to submit a proposal at our 2018 annual meeting of stockholders, or bring a director nominee before the meeting, must, in addition to complying with applicable laws and regulations and the requirements of our Amended and Restated Bylaws, provide written notice to us for consideration no sooner than October 29, 2017 and no later than November 28, 2017. Such notice should be sent to our Corporate Secretary at 1745 Shea Center

Drive, Suite 200, Highlands Ranch, Colorado 80129-1540. Please refer to the full text of our advance notice Bylaw provisions for additional information and requirements. A copy of our Amended and Restated Bylaws may be obtained by writing to our Corporate Secretary at the address listed above or by visiting the Investor Relations page of our website at ir.udr.com and then clicking on “Corporate Governance.”

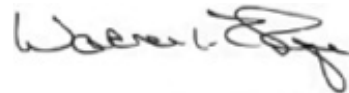
Proxy Access Procedures for the 2018 Annual Meeting of Stockholders

In order to be eligible to require that the Company include an eligible stockholder nominee in the proxy materials for the 2018 annual meeting of stockholders pursuant to Section 2.15 of the Company’s Amended and Restated Bylaws, an eligible stockholder must provide to the Company, in proper form and within the times specified, (i) a written notice expressly electing to have such stockholder nominee included in the Company’s proxy materials pursuant to Section 2.15 (a “Notice of Proxy Access Nomination”) and (ii) any updates or supplements to such Notice of Proxy Access Nomination. To be timely, the Notice of Proxy Access Nomination must be so delivered or mailed to and received at the principal executive offices of the corporation not less than one hundred twenty (120) days (November 28, 2017) nor more than one hundred fifty (150) days (October 29, 2017) prior to the one-year anniversary of the date on which the Company first mailed its proxy materials for the 2017 annual meeting of stockholders. Such notice should be sent to our Corporate Secretary at 1745 Shea Center Drive, Suite 200, Highlands Ranch, Colorado 80129-1540. Please refer to the full text of our advance notice Bylaw provisions for additional information and requirements. A copy of our Amended and Restated Bylaws may be obtained by writing to our Corporate Secretary at the address listed above or by visiting the Investor Relations page of our website at ir.udr.com and then clicking on “Corporate Governance.”

It is important that proxies be returned promptly. We depend upon all stockholders promptly signing and returning the enclosed proxy to avoid costly solicitation. You can save us considerable expense by signing and returning your proxy at once. You may also vote electronically through the Internet or by telephone as shown on the enclosed proxy card and as discussed above.

Dated: March 28, 2017

For the Board of Directors
UDR, INC.



WARREN L. TROUPE
Senior Executive Vice President
and Corporate Secretary

DEFINITIONS

Net Debt-to-EBITDA: The Company defines net debt to EBITDA as total debt net of cash and cash equivalents divided by EBITDA. EBITDA is defined as net income, excluding the impact of interest expense, real estate depreciation and amortization of wholly owned and other joint venture communities, other depreciation and amortization, noncontrolling interests, net gain/(loss) on the sale of real estate owned, and TRS income tax.

Management considers net debt to EBITDA a useful metric for investors as it provides ratings agencies, investors and lending partners with a widely-used measure of the Company's ability to service its debt obligations as well as compare leverage against that of its peer REITs. A reconciliation between net income and EBITDA is provided below (*dollars in thousands*):

Fixed Charge Coverage Ratio: The Company defines Fixed Charge Coverage Ratio as net income, excluding the impact of interest expense, real estate depreciation and amortization of wholly owned and other joint venture communities, other depreciation and amortization, noncontrolling interests, net gain/(loss) on the sale of real estate owned, TRS income tax, divided by total interest plus preferred dividends.

Management considers fixed charge coverage a useful metric for investors as it provides ratings agencies, investors and lending partners with a widely-used measure of the Company's ability to service its debt obligations as well as compare leverage against that of its peer REITs. A reconciliation of the components that comprise fixed charge coverage is provided on Attachment 4(C) of the Company's quarterly supplemental disclosure.

A reconciliation between net income and EBITDA and a reconciliation of the components that comprise fixed charge coverage is provided below (*dollars in thousands*):

	Quarter Ended December 31, 2016
Net income/(loss) attributable to UDR, Inc.	\$ 237,617
Adjustments:	
Interest expense	29,295
Real estate depreciation and amortization	102,537
Real estate depreciation and amortization on unconsolidated joint ventures	13,055
Other depreciation and amortization	1,458
Noncontrolling interests	22,129
Income tax provision/(benefit)	(3,063)
EBITDA	\$ 403,028
Net gain on the sale of depreciable real estate owned	(200,466)
Net gain on the sale of unconsolidated depreciable property	(36,385)
Long-term incentive plan transition costs	274
Acquisition-related costs/(fees)	152
Severance costs and other restructuring expense	871
Casualty-related (recoveries)/charges, net	(1,102)
Casualty-related (recoveries)/charges on unconsolidated joint ventures, net	(251)
EBITDA - adjusted for non-recurring items	\$ 166,121
Annualized EBITDA - adjusted for non-recurring items	\$ 664,484
Interest expense	\$ 29,295
Capitalized interest expense	4,361
Total interest	\$ 33,656
Preferred dividends	\$ 930
Total debt	\$ 3,401,478
Cash	2,112
Net debt	\$ 3,399,366
Fixed Charge Coverage Ratio - adjusted for non-recurring items	4.8x
Net Debt-to-EBITDA - adjusted for non-recurring items	5.1x