

Exhibit 99.1

William Blair & Company 30th Annual Growth Stock Conference

Frederick H. Waddell, Chairman and Chief Executive Officer

Northern Trust Corporation

June 16, 2010



Northern Trust

Forward Looking Statement

This presentation may include forward-looking statements such as statements that relate to Northern Trust's financial goals, capital adequacy, dividend policy, expansion and business development plans, risk management policies, anticipated expense levels and projected profit improvements, business prospects and positioning with respect to market, demographic and pricing trends, strategic initiatives, re-engineering and outsourcing activities, new business results and outlook, changes in securities market prices, credit quality including reserve levels, planned capital expenditures and technology spending, anticipated tax benefits and expenses, and the effects of any extraordinary events and various other matters (including developments with respect to litigation, other contingent liabilities and obligations, and regulation involving Northern Trust and changes in accounting policies, standards and interpretations) on Northern Trust's business and results. These statements speak of Northern Trust's plans, goals, targets, strategies, beliefs, and expectations, and refer to estimates or use similar terms. Actual results could differ materially from those indicated by these statements because the realization of those results is subject to many risks and uncertainties.

Our 2009 annual report and periodic reports to the SEC contain information about specific factors that could cause actual results to differ, and you are urged to read them. Northern Trust disclaims any continuing accuracy of the information provided in this presentation after today.

Today's Agenda

- **Strategic and Competitive Positioning**
- **Outstanding and Consistent Financial Strength**
- **Current Topics of Interest**
- **Summary and Q&A**

Client Centric, Highly Focused Business Model

Founded in 1889, Northern Trust Corporation is a global leader in asset management and asset servicing for institutional and personal clients.

PFS: Leading advisor to affluent market

- \$149 billion AUM
- \$341 billion AUC

C&IS: Leading global custodian

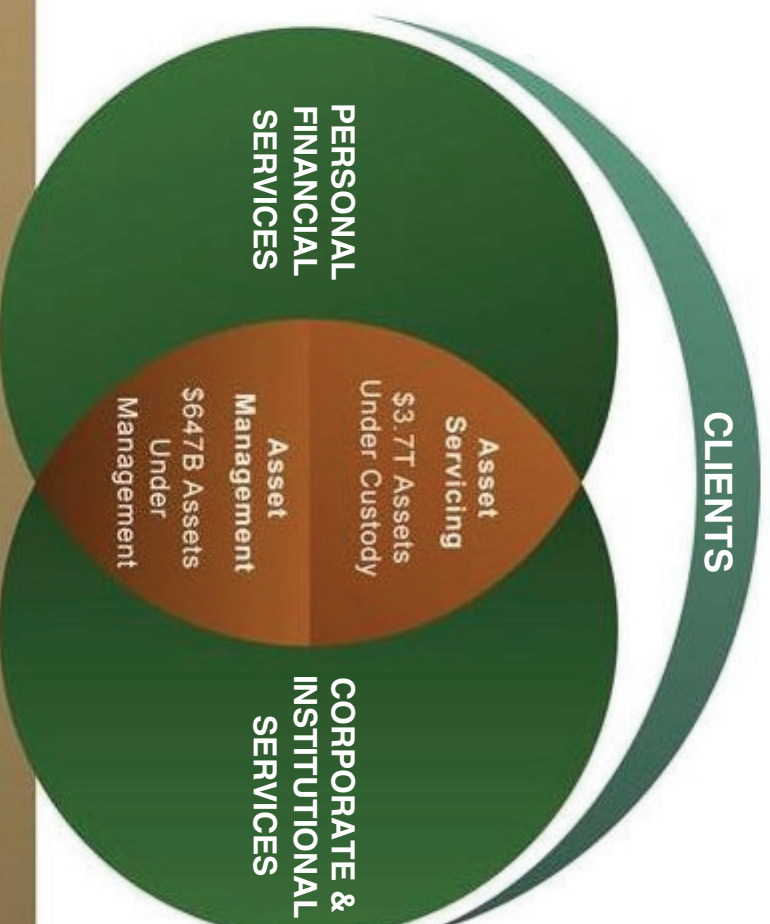
- \$3.4 trillion AUC
- \$498 billion AUM

NTGI: Leading asset manager for personal & institutional clients

- \$647 billion AUM

O&T: Integrated global operating platform

- Serving personal and institutional clients
- \$1.3 billion in technology spending, 2007-2009

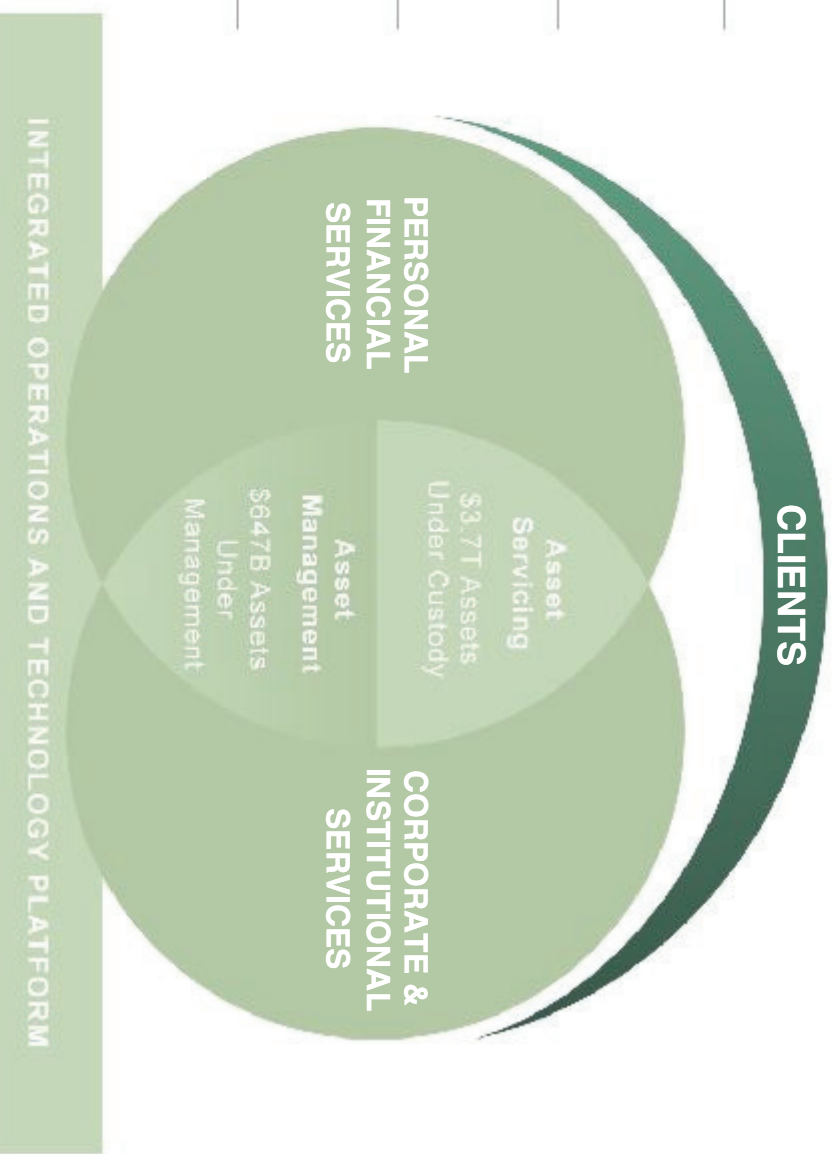


INTEGRATED OPERATIONS AND TECHNOLOGY PLATFORM

Client Centric, Highly Focused Business Model

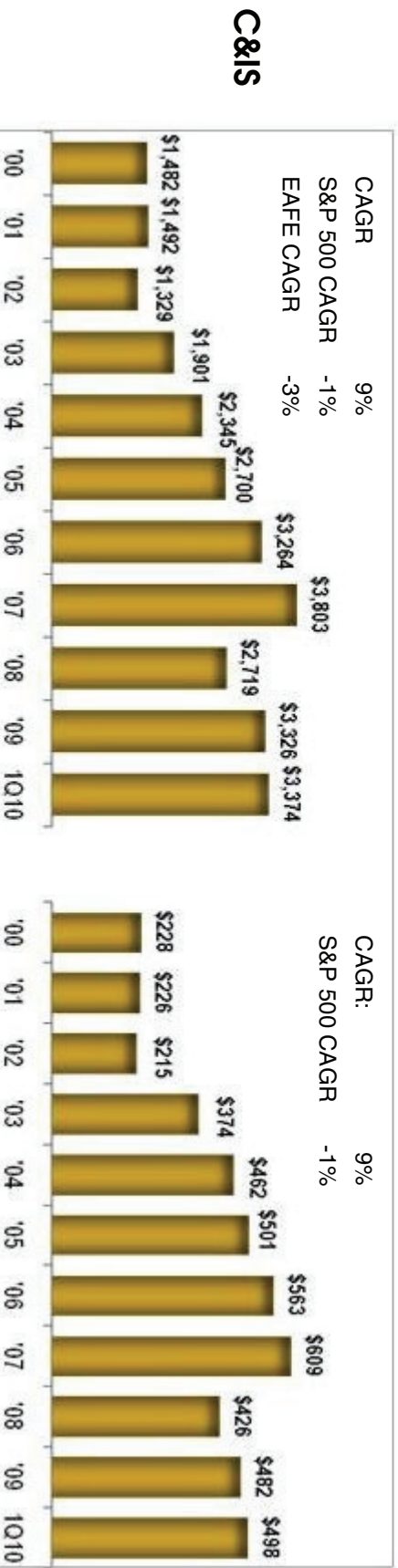
The strategic businesses that Northern Trust has focused on – consistently for many years – continue to offer compelling and attractive growth opportunities

- Outstanding client base
- Strong and supportive demographic trends
- Continued globalization fueling international growth
- Excellent strategic positioning
- Attractive profitability dynamics

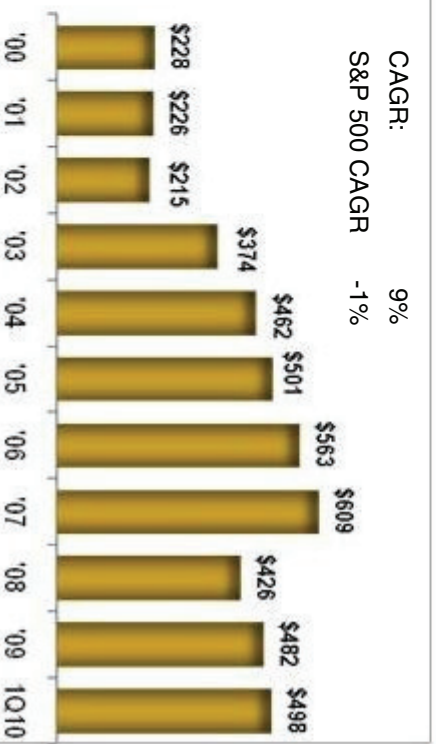


Strong Asset Accumulation Across the “Lost” Decade

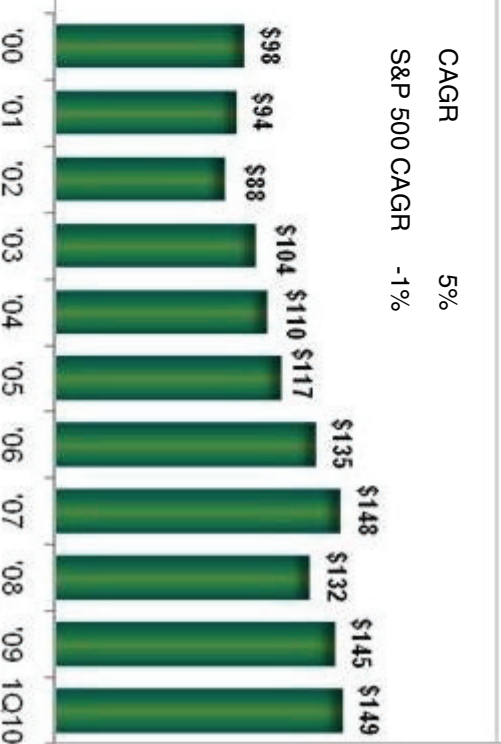
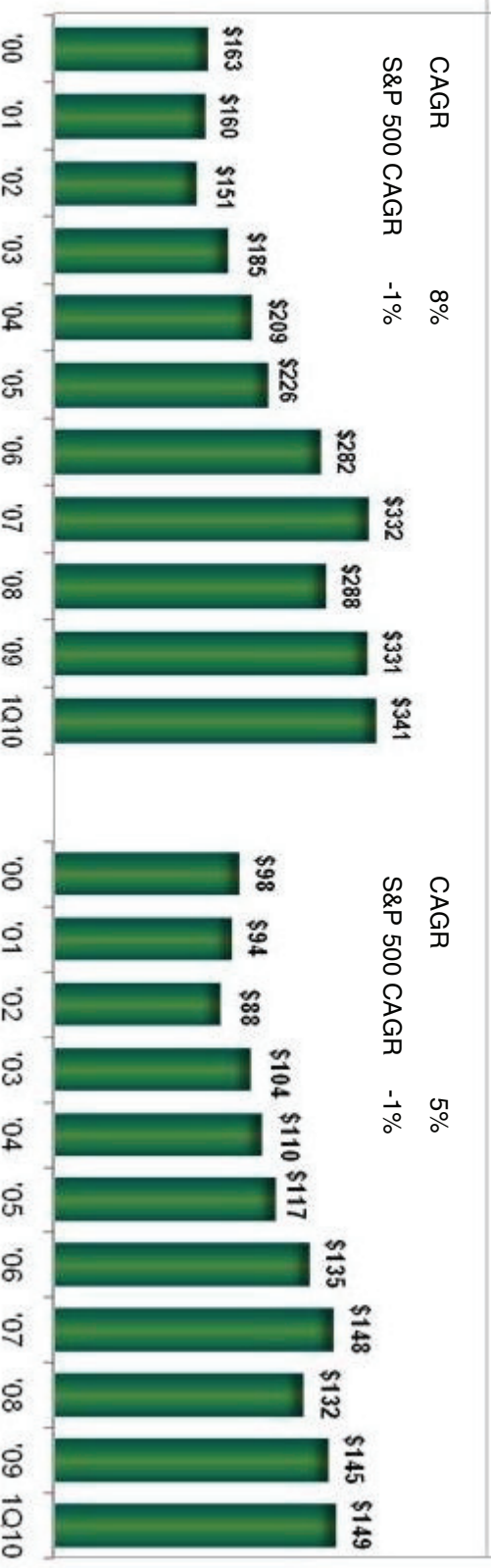
Assets Under Custody \$BN



Assets Under Management \$BN



PFS



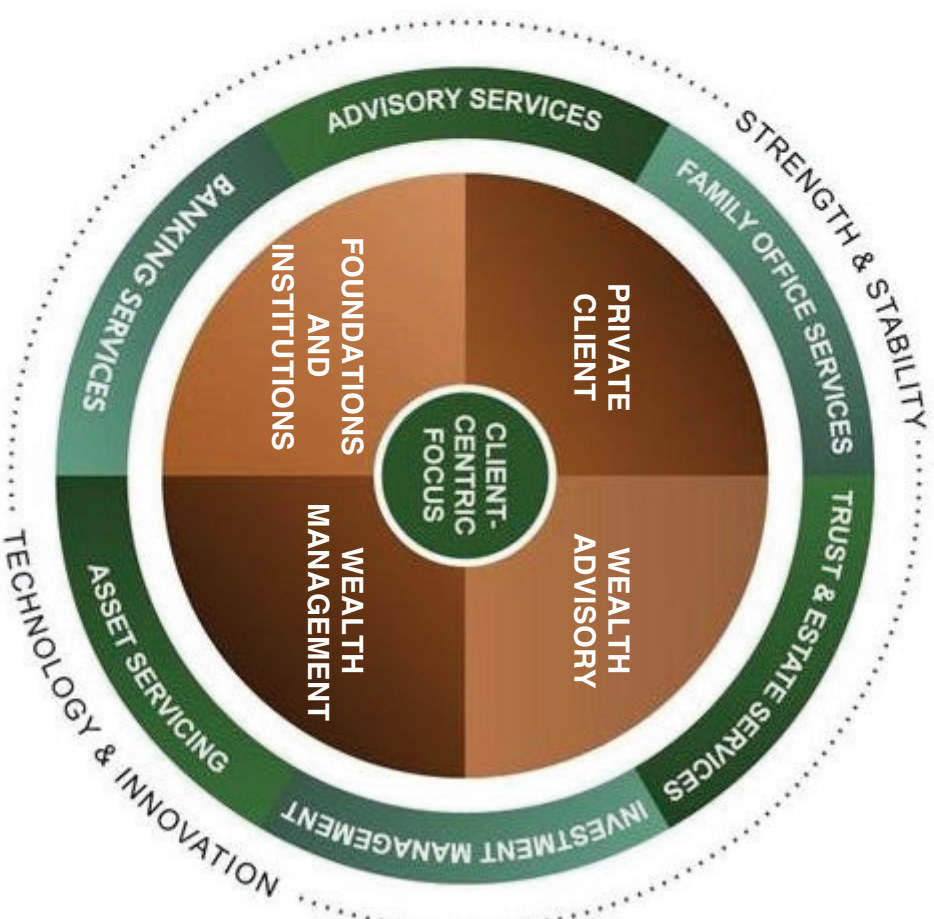
Personal Financial Services



Northern Trust

Industry Leading Provider of Integrated Financial Solutions

Our value proposition has never been stronger – the strength of our comprehensive array of solutions, and our focus on clients, technology and financial discipline will drive future growth.



Opportunities Abound

- Trusted brand
- Outstanding financial strength
- Not distracted
- Clients need holistic advice
- Robust product offering
- Leveraging client segmentation
- Investing in talent and technology
- Well positioned and enviable U.S. office network
- Going global



Serving More than 20% of Forbes 400

– *Forbes* (September 2009)



Best-in-Class Performance

– *BusinessWeek* (April 2009)



Best Private Bank in North America

– *FT Group* (November 2009)



Best Private Bank in North America...



Ranked among the Top 10 Wealth Managers

– *Barron's* (September 2009)

- For Family Office Services
- For Trust Services
- For Inheritance and Succession Planning

– *Euromoney Magazine* (February 2010)

Corporate & Institutional Services



Northern Trust

Strong Strategic and Competitive Positioning

Offering a comprehensive array of asset servicing, administration, investment management and banking services to institutional investors of many types.

Services

Asset Servicing

Administration

Investment
Management

Banking Services

Clients

■ Multi-strategy Asset Managers

■ Hedge Funds

■ Private Equity Funds

■ Property Funds

■ Sovereign Wealth Funds

■ Central Banks

■ Multinational, State, and
Local Government Entities

■ Insurance Companies

■ Corporate Pensions

■ Corporations

■ Foundations

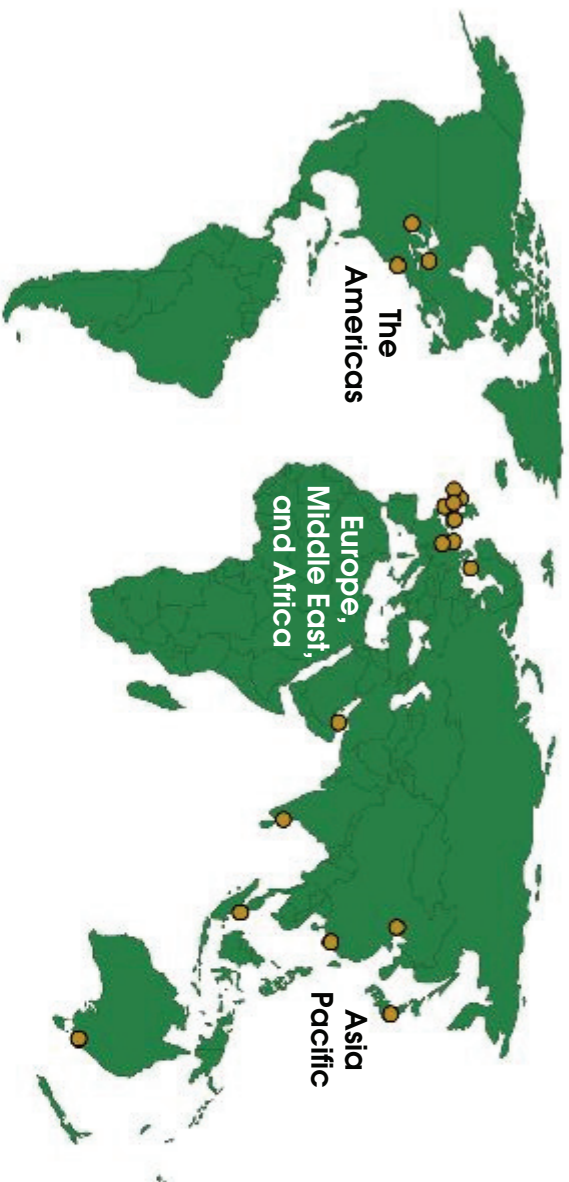
■ Endowments

■ Financial Institutions

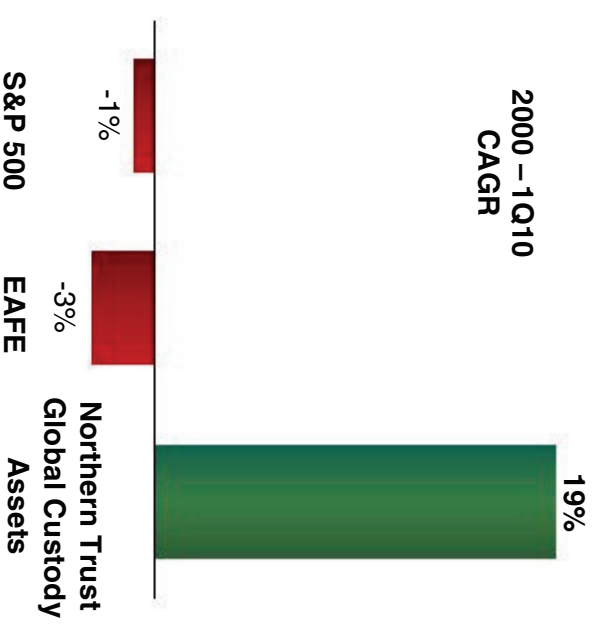
Growth Opportunities Continue to Be Significant

Successfully serving clients all around the world has led to a distinctive record of global growth.

Global Presence



A Distinctive Record of Global Growth



Northern Trust Global Investments



Northern Trust

Providing Customized Investment Solutions

Focused on global index management, short and long duration fixed income, and access to active management via manager of manager and proprietary strategies.

	Equities										Fixed Income						Alternatives			
	Large-Cap	Mid-Cap	Small-Cap	International	Global	Emerging Markets	Socially Responsible	Emerging Frontier	Custom	Core / Plus	International	Governments	Cash	Enhanced Cash	High Yield	Muni	Private Equity	Hedge Funds	Global Real Estate	
Products	Active	<input checked="" type="checkbox"/>		<input checked="" type="checkbox"/>	<input checked="" type="checkbox"/>	<input checked="" type="checkbox"/>				<input checked="" type="checkbox"/>	<input checked="" type="checkbox"/>	<input checked="" type="checkbox"/>	<input checked="" type="checkbox"/>	<input checked="" type="checkbox"/>	<input checked="" type="checkbox"/>	<input checked="" type="checkbox"/>				
	Global Index Management	<input checked="" type="checkbox"/>	<input checked="" type="checkbox"/>	<input checked="" type="checkbox"/>	<input checked="" type="checkbox"/>	<input checked="" type="checkbox"/>	<input checked="" type="checkbox"/>	<input checked="" type="checkbox"/>		<input checked="" type="checkbox"/>	<input checked="" type="checkbox"/>	<input checked="" type="checkbox"/>						<input checked="" type="checkbox"/>		
	Manager of Managers	<input checked="" type="checkbox"/>	<input checked="" type="checkbox"/>	<input checked="" type="checkbox"/>	<input checked="" type="checkbox"/>	<input checked="" type="checkbox"/>		<input checked="" type="checkbox"/>		<input checked="" type="checkbox"/>			<input checked="" type="checkbox"/>				<input checked="" type="checkbox"/>	<input checked="" type="checkbox"/>	<input checked="" type="checkbox"/>	
Services	Securities Lending																			
	Transition Management																			
	Commission Recapture																			
	Securities Brokerage																			
	Cash Overlay																			

Pensions & Investments

10th Largest Manager of Worldwide Institutional Assets

13th Largest Asset Manager Worldwide

– *Pensions & Investments* (May 2009;
based on Dec. 31, 2008 AUM)



Best Money Market Fund – North America
– *Treasury Management International* (December 2009)



Investment Management Firm of the Year
– *ACQ Finance Magazine* (August 2009)



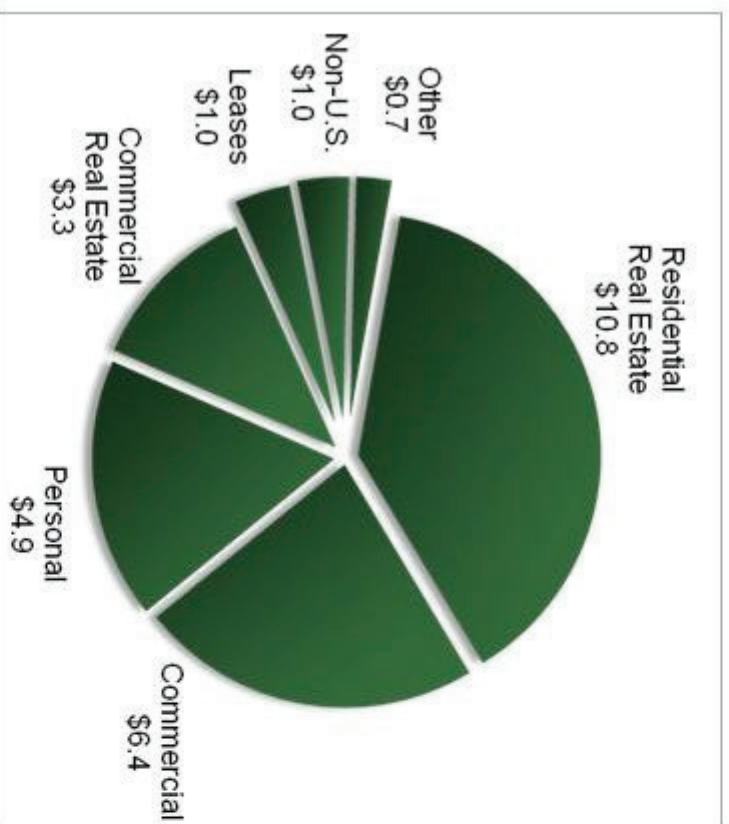
Outstanding and Consistent Financial Strength Across Cycles



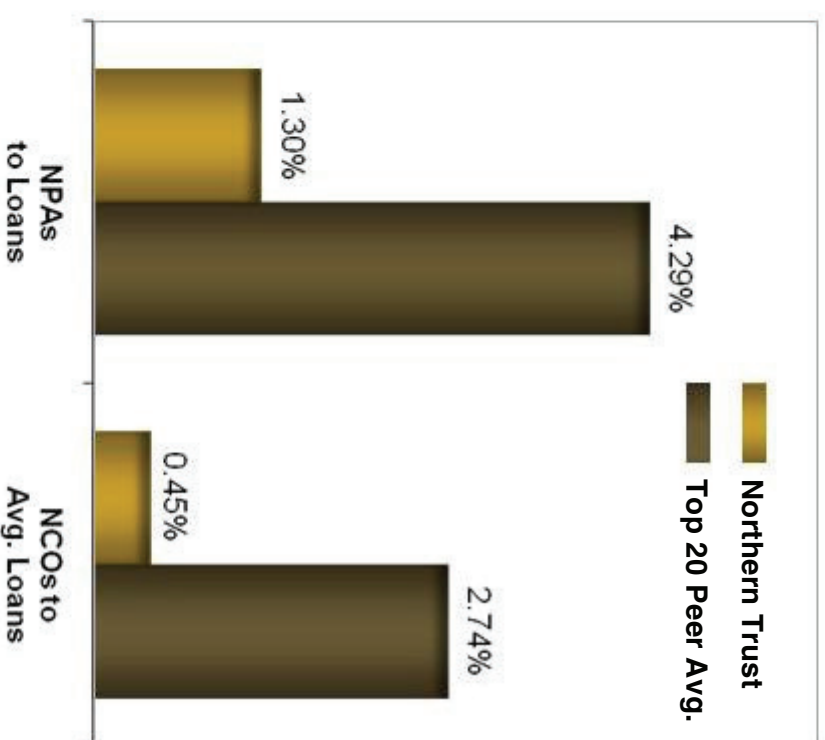
Northern Trust

Diversified and High Quality Loan Portfolio

\$28 Billion Loan Portfolio \$BN



Loan Quality Notably Better than Industry Averages

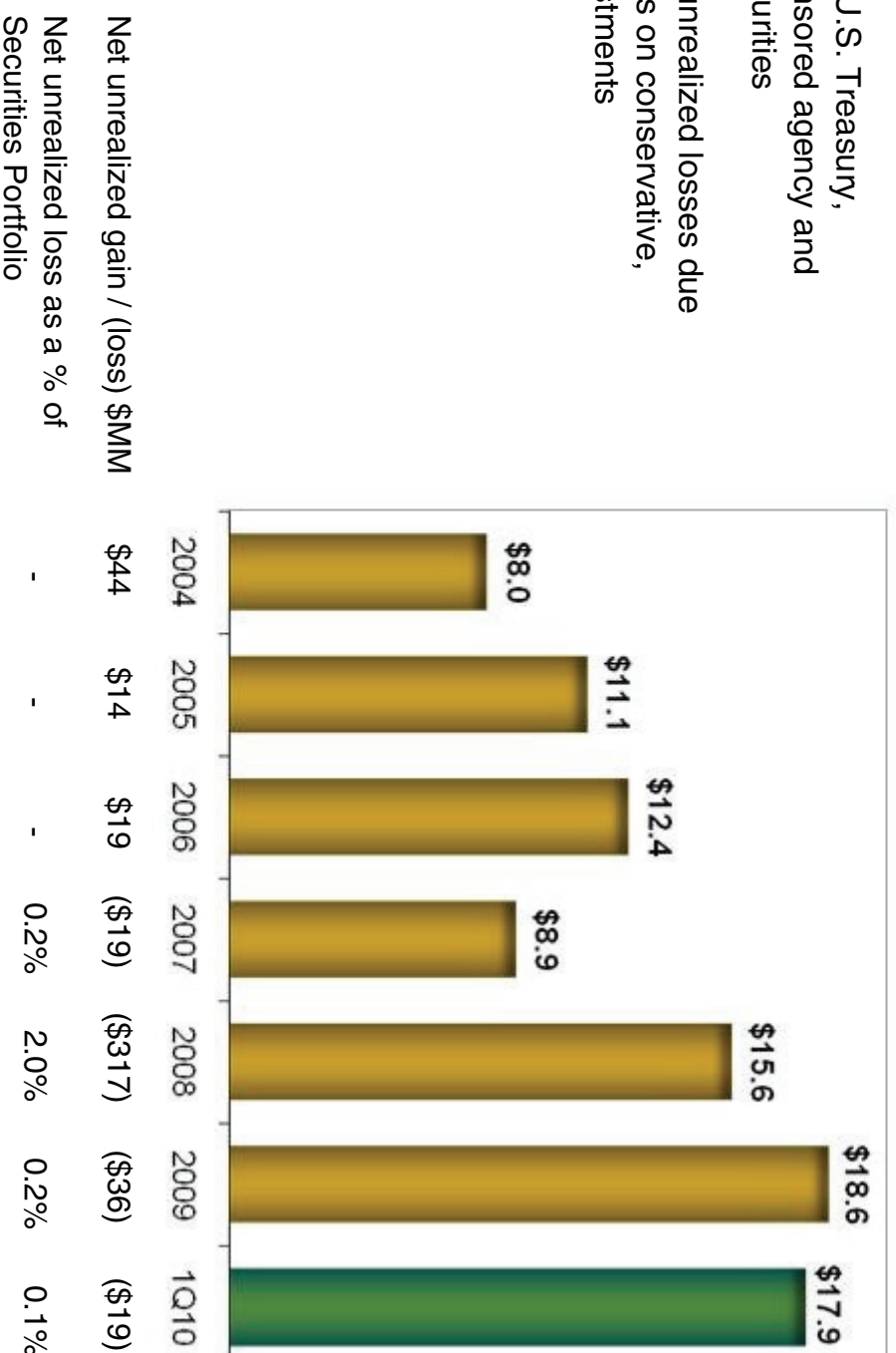


All data is as of 3/31/10. NPAs = Nonperforming Assets. NCOs = Net Charge-offs

High Quality Securities Portfolio

- High quality, short duration securities portfolio
- 90% invested in U.S. Treasury, government sponsored agency and triple-A rated securities
- Minimal level of unrealized losses due to long-term focus on conservative, high quality investments

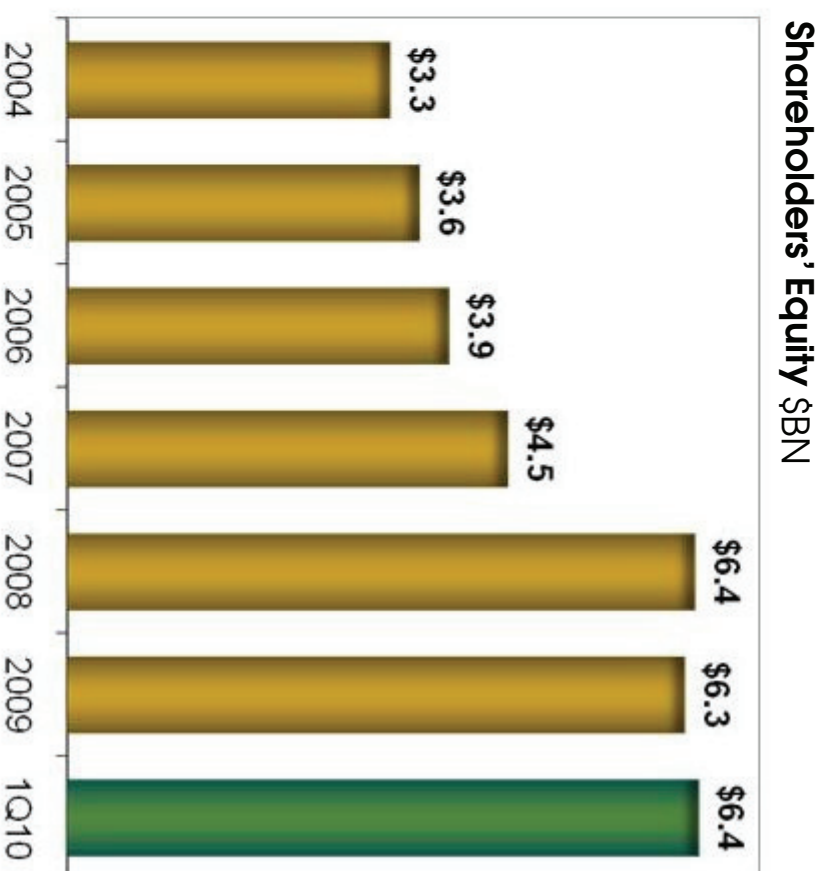
Securities Portfolio \$BN



Consistently Strong Capital Ratios

- Capital ratios well above “well capitalized” guidelines
- High percentage of common equity

Capital Ratios	3/31/09	3/31/10
Tier 1 Capital	13.0%	13.4%
Total Risk-Based	15.2%	15.5%
Leverage	8.9%	8.9%
Tier 1 Common Equity	9.6%	12.8%
Tangible Common Equity	5.9%	7.9%



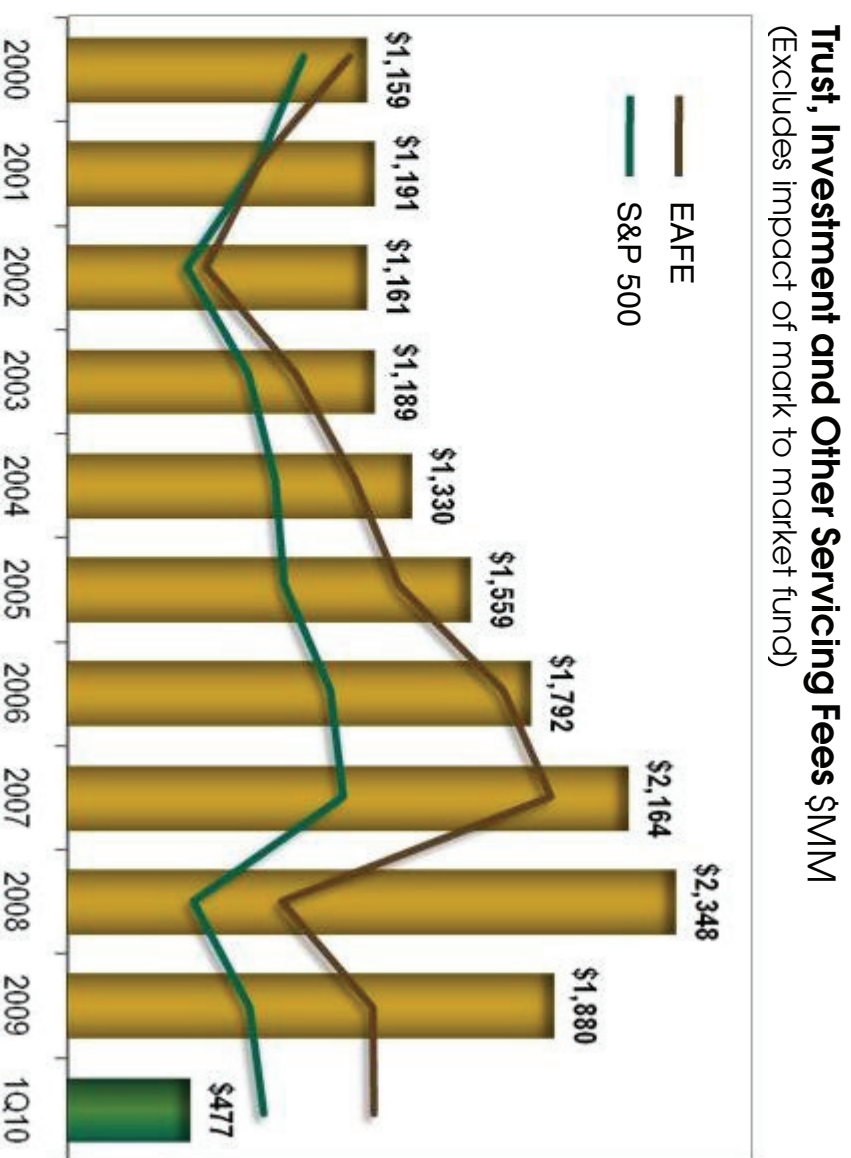
Financial Implications of the Current Environment



Northern Trust

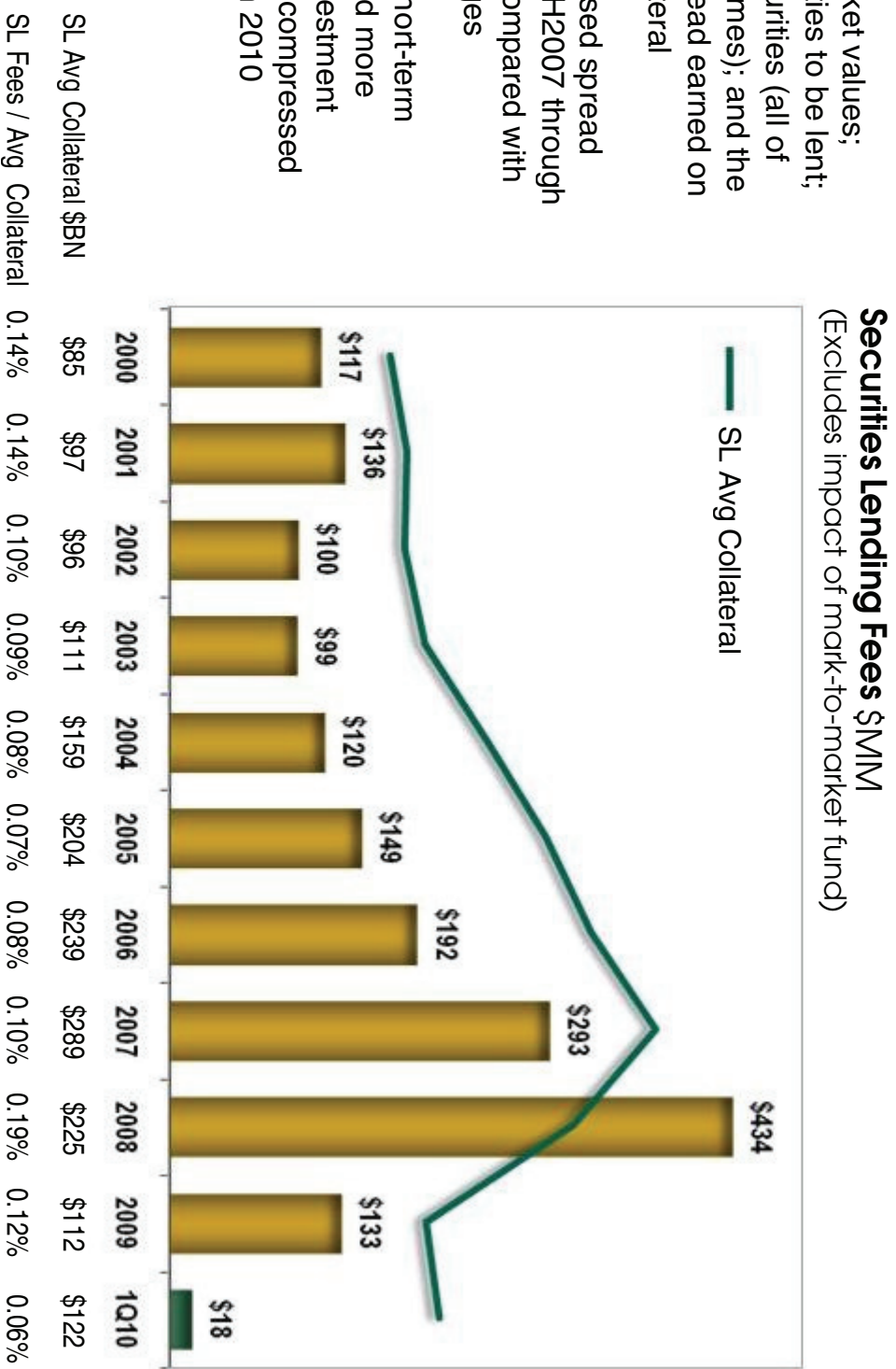
Trust, Investment and Other Servicing Fees

- 52% of FY2009 revenue
- Based generally on market value of client assets, volume of transactions and fees for other services rendered
- Extremely low short term interest rates have resulted in waived fees in money market mutual funds, which equaled \$20 million in 1Q 2010 (\$80 million annualized)



Securities Lending Fees

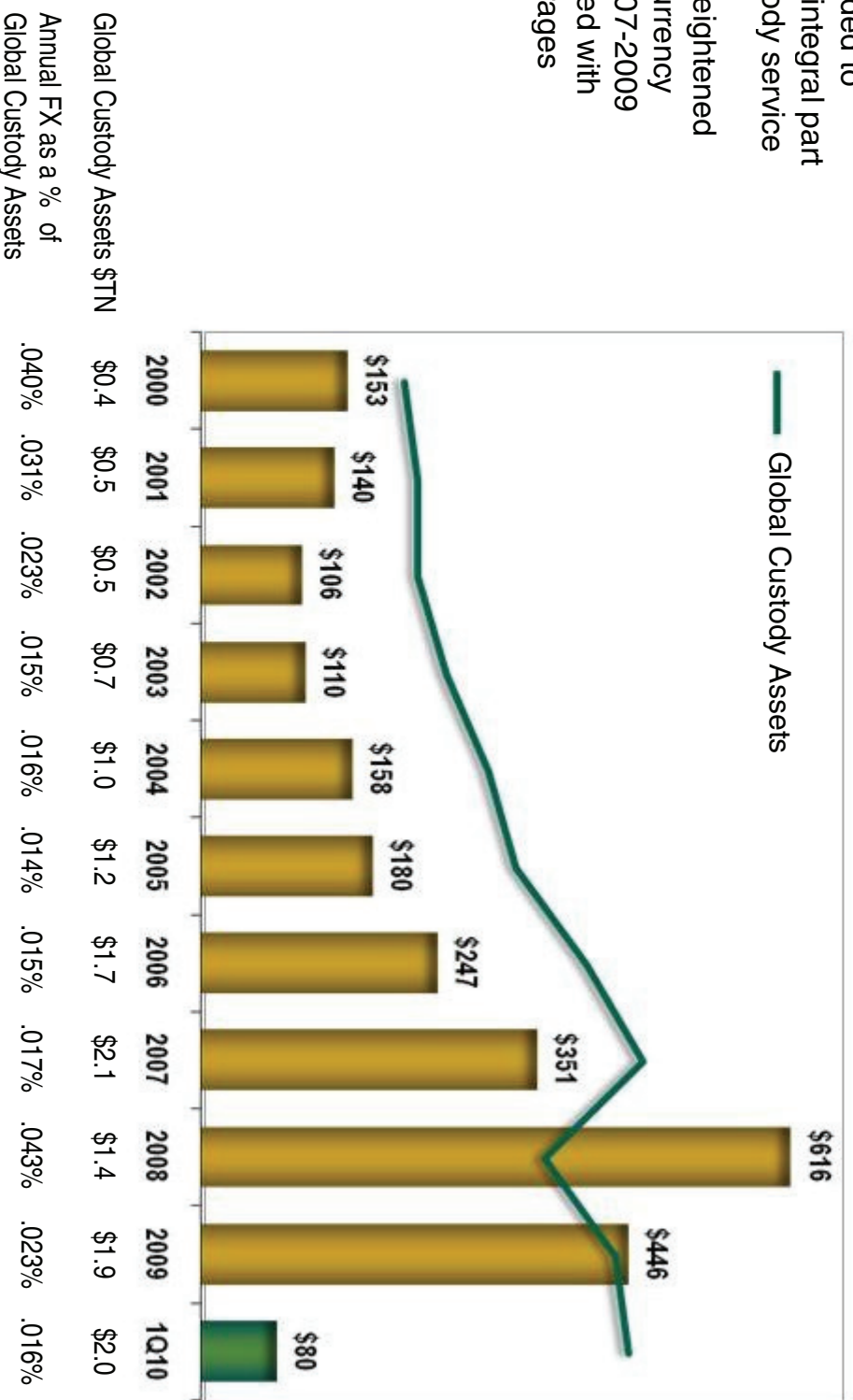
- 4% of FY2009 revenue
- Affected by market values; supply of securities to be lent; demand for securities (all of which drive volumes); and the interest rate spread earned on reinvested collateral
- Credit crisis caused spread widening from 2H2007 through 1H2009 when compared with historical averages
- Extremely low short-term interest rates and more conservative investment guidelines have compressed fee realization in 2010



Foreign Exchange Trading Income

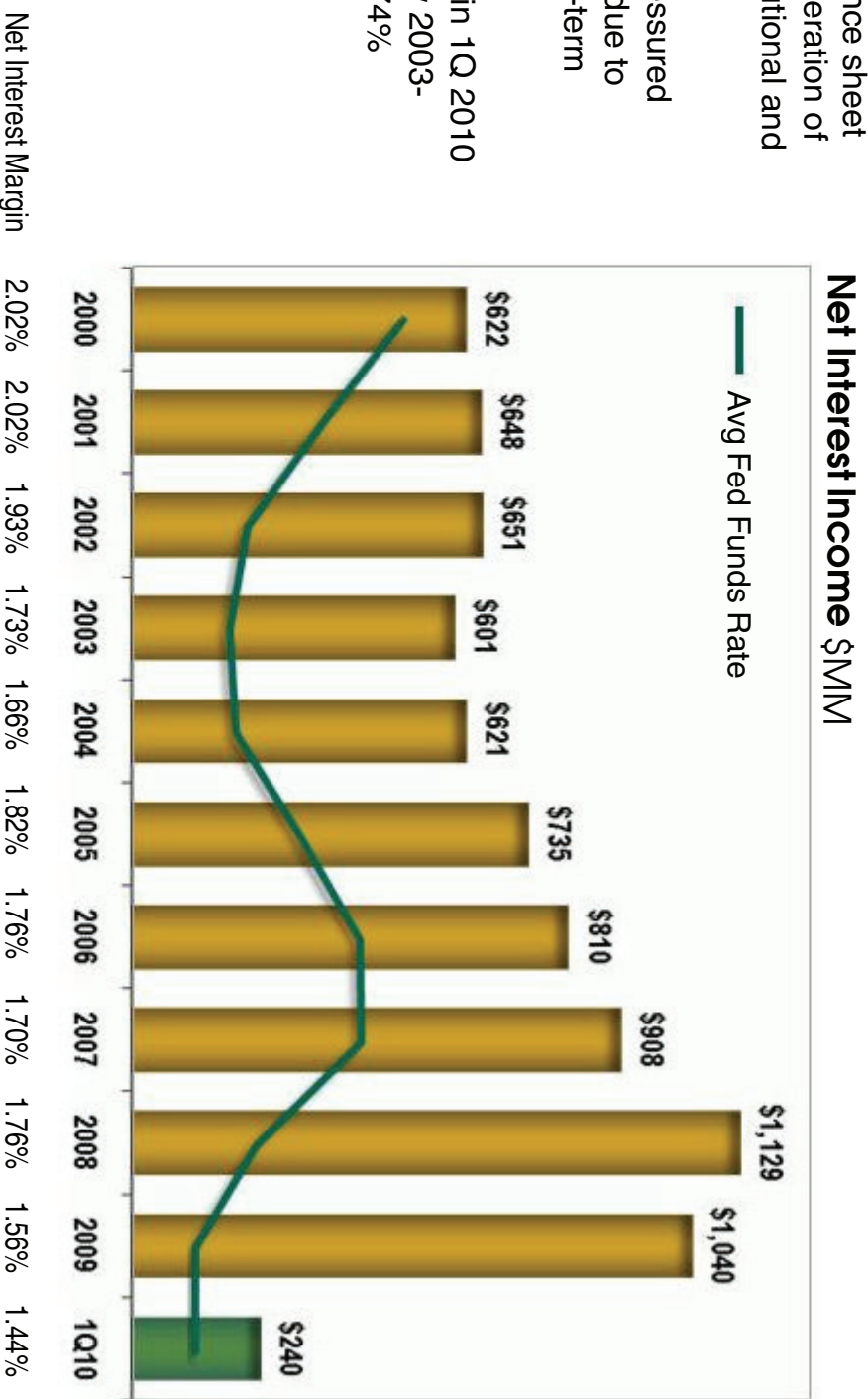
- 12% of FY2009 revenue
- Foreign exchange services provided to clients as an integral part of global custody service
- Credit crisis heightened market and currency volatility in 2007-2009 when compared with historical averages

Foreign Exchange Trading Income \$MM



Net Interest Income

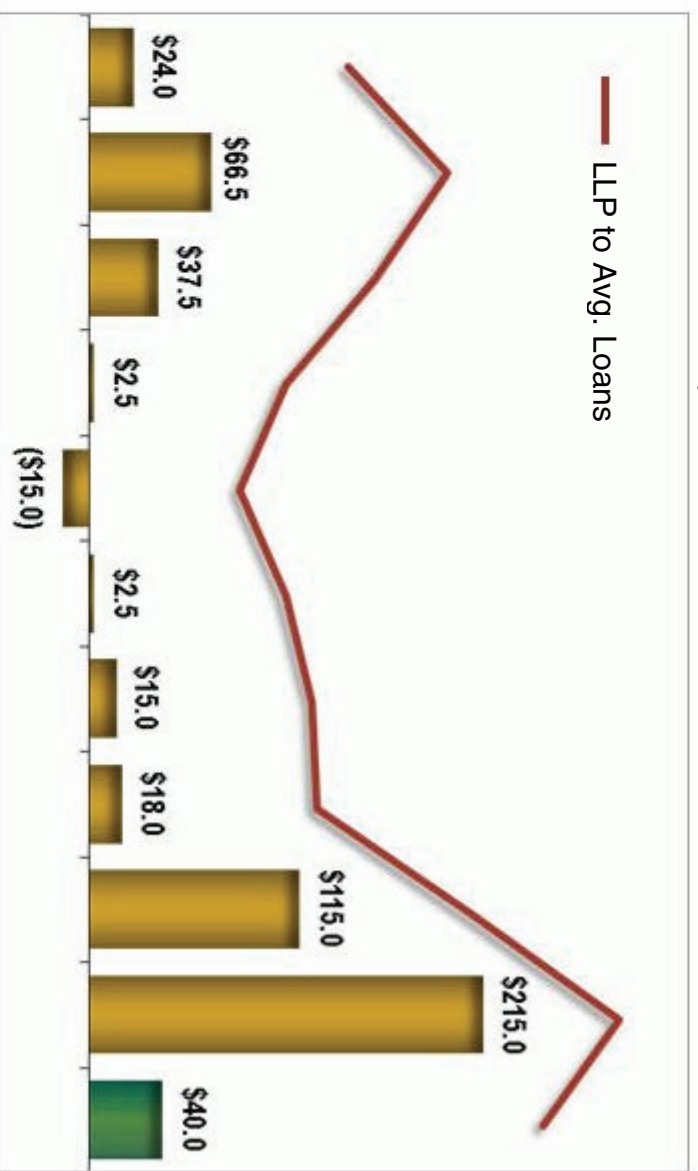
- 27% of FY2009 revenue
- Liability driven balance sheet fuels significant generation of deposits from institutional and personal clients
- Credit crisis has pressured net interest margin due to extremely low short-term interest rates
- Net interest margin in 1Q 2010 of 1.44% well below 2003-2008 average of 1.74%



Loan Loss Provision

- Lending strategy focuses on personal and institutional clients who are looking to establish a full range of financial services with Northern Trust
- Long-standing adherence to conservative lending standards
- Centralized credit policy function assures uniform application of credit risk management policies and practices
- Elevated loan loss provision in current cycle reflects ongoing weakness in the broader economic environment

Loan Loss Provision \$MM



	2000	2001	2002	2003	2004	2005	2006	2007	2008	2009	1Q10
LLP to Avg. Loans	0.15%	0.37%	0.21%	0.01%	-0.09%	0.01%	0.07%	0.08%	0.42%	0.75%	0.58%
Avg. Loans \$BN	\$16.5	\$17.9	\$17.6	\$17.5	\$17.5	\$18.8	\$20.5	\$22.8	\$27.4	\$28.7	\$27.5

Addressing Today's Challenges. Positioned for Tomorrow's Growth.

- Leadership positions in excellent client-focused businesses
- Attractive client, geographic and demographic growth opportunities
- Long track record of serving clients and successfully aggregating assets
- Distinctive balance sheet and capital strength
- Proven record of managing the business for long-term growth and profitability

William Blair & Company

30th Annual Growth Stock Conference

Questions?



Northern Trust