HESS CORPORATION 2018 PROXY STATEMENT





April 27, 2018

Dear Stockholder:

You are cordially invited to attend our annual meeting of stockholders, which will be held at Hess Corporation, 1501 McKinney Street, Houston, Texas 77010, on Wednesday, June 6, 2018, at 9:00 a.m. local time.

Reflecting on key highlights from 2017, we made substantial progress in executing our strategy to grow our resource base in a capital disciplined manner, to move down the cost curve so we are resilient in a low oil price environment, and to be cash generative at a \$50 per barrel Brent oil price post 2020.

We high graded and focused our portfolio to deliver significant long-term value to stockholders by investing in lower-cost growth assets and divesting higher-cost mature assets. Our 2017 asset monetizations resulted in total proceeds of \$3.4 billion and the release of \$1.3 billion of asset retirement obligations. Proceeds from these asset sales will first be used to prefund our investment opportunity in Guyana, where Hess has a 30 percent interest in the Stabroek Block, home to one of the industry's largest oil discoveries in a decade, and to support our growth in the Bakken, our largest operated asset where we have more than 500,000 net acres in the core of the play.

Our high graded portfolio – along with a meaningful \$150 million annual cost reduction program – is expected to **drive down our cash unit production costs significantly** by 2020 while delivering capital efficient production growth.

Our board values the feedback and insights gained from **ongoing engagement with our stockholders**. In 2017, in addition to regular discussions with stockholders regarding our financial results, we proactively engaged with stockholders representing approximately 70 percent of shares outstanding on matters relating to our strategy, corporate governance, executive compensation and sustainability. We participated as independent chairman and CEO along with other members of management and communicated the feedback received during these discussions to the full board.

Sustainability is a strategic priority at Hess. Our company is committed to helping meet the world's growing energy needs in a safe, environmentally responsible, socially sensitive and profitable way, which is reflected in executive compensation metrics set by our board. We are proud to have been recognized once again in 2017 by a number of third-party organizations for the quality of our environmental, social and governance performance and disclosure.

We are excited about the future and look forward to sharing more about our company at our annual meeting. In addition to the business to be transacted and described in the accompanying Notice of Annual Meeting of Stockholders and proxy statement, we will discuss recent developments in our strategy to deliver significant value for our stockholders and respond to your comments and questions.

On behalf of the board of directors, we thank you for your participation and investment in Hess Corporation. We look forward to seeing you on June 6.

Sincerely,

Independent Chairman of the Board of Directors

Chief Executive Officer

TABLE OF CONTENTS

OTOOKUOL DEDO	
STOCKHOLDERS	i
PROXY SUMMARY	ii
2018 Annual Meeting Information Corporate Governance Highlights Business and Strategy Overview Corporate Performance Highlights Director Nominees Executive Compensation Sustainability PROXY STATEMENT	ii iii iv v vi viii
PROPOSAL 1: ELECTION OF DIRECTORS	2
Majority Voting Standard Nominees for Director Director Nominations Board Evaluation Board Leadership Structure / Independent Chairman Director and Nominee Independence Meeting Attendance Corporate Governance Guidelines Stockholder and Interested Party Communications Related Party Transactions Committees of the Board Report of the Audit Committee Stockholder Engagement Risk Oversight Section 16(a) Beneficial Ownership Reporting	2 2 2 6 7 8 8 8 9 9 10 12 14 14 14 15

EXECUTIVE COMPENSATION	20
Compensation Discussion and Analysis	20
Executive Summary	20
2017 Stockholder Engagement and Response to Low	
Oil Price Environment	25
Compensation Program Key Practices Promote	
Alignment with Stockholder Interests	25
Compensation Objective and Philosophy	26
2017 Total Direct Compensation	26
Peer Group	33
Process for Determining Compensation and Role	00
of Compensation Consultants	33
Additional Information	33 36
Compensation Committee Interlocks and	30
Insider Participation	36
Summary Compensation Table	37
Grants of Plan-Based Awards	38
Outstanding Equity Awards at Fiscal Year End	39
Option Exercises and Stock Vested	41
Pension Benefits	41
Nonqualified Deferred Compensation	42
Employment Agreements and Termination	
Agreements	42
Potential Payments upon Termination or	
Change in Control	43
CEO Pay Ratio	46
Compensation and Risk	47
PROPOSAL 2: ADVISORY VOTE TO	
APPROVE THE COMPENSATION OF THE	
NAMED EXECUTIVE OFFICERS	48
PROPOSAL 3: RATIFICATION OF THE	
SELECTION OF ERNST & YOUNG LLP AS	
OUR INDEPENDENT REGISTERED PUBLIC	
ACCOUNTANTS	49
OUEOTIONO AND ANOMERO ABOUT THE	
QUESTIONS AND ANSWERS ABOUT THE	
ANNUAL MEETING AND VOTING	51
ADDITIONAL INFORMATION	55
ADDITIONAL INFORMATION	55

OTHER MATTERS

CAUTIONARY NOTE REGARDING FORWARD-LOOKING STATEMENTS

This document contains "forward-looking" statements, as defined under the Private Securities Litigation Reform Act of 1995. Generally, the words "anticipate," "expect," "forecast," "guidance," "could," "may," "should," "would," "believe," "intend," "project," "plan," "predict," "will," "target," and similar expressions identify forward-looking statements, which generally are not historical in nature. Forward-looking statements related to our operations are based on our current understanding, assessments, estimates and projections of relevant factors and reasonable assumptions about the future. Forward-looking statements are subject to certain known and unknown risks and uncertainties that could cause actual results to differ materially from our historical experience and our current projections or expectations of future results expressed or implied by these forward-looking statements. As and when made, we believe that these forward-looking statements are reasonable. However, given these uncertainties, caution should be taken not to place undue reliance on any such forward-looking statements since such statements speak only as of the date when made and there can be no assurance that such forward-looking statements will occur and actual results may differ materially from those contained in any forward-looking statement we make. Except as required by law, we undertake no obligation to publicly update or revise any forward-looking statements, whether as a result of new information, future events or otherwise. Risk factors that could materially impact future actual results are discussed in our Annual Report on Form 10-K, Quarterly Reports on Form 10-Q, and other filings with the Securities and Exchange Commission.



HESS CORPORATION

NOTICE OF ANNUAL MEETING OF STOCKHOLDERS Wednesday, June 6, 2018, at 9:00 a.m.

To the Stockholders:

The annual meeting of stockholders of Hess Corporation will be held at our offices, 1501 McKinney Street, Houston, Texas 77010, on Wednesday, June 6, 2018, at 9:00 a.m., local time, for the following purposes:

- 1. To elect twelve directors for the ensuing one-year term (pages 2 to 15 of the accompanying proxy statement);
- 2. To conduct a non-binding advisory vote to approve the compensation of our named executive officers (page 48);
- 3. To act upon the ratification of the selection by the audit committee of Ernst & Young LLP as our independent registered public accountants (pages 49 to 50); and
- 4. To transact any other business which properly may be brought before the meeting.

All stockholders are cordially invited to attend, although only stockholders of record at the close of business on April 16, 2018, the record date for the annual meeting, will be entitled to vote at the meeting.

By order of the board of directors,

Timothy B. Goodell Secretary

April 27, 2018

YOUR VOTE IS IMPORTANT

You are urged to date, sign and promptly return the proxy card in the envelope provided to you, or to use the telephone or internet method of voting described in your proxy card, so that if you are unable to attend the meeting your shares can be voted.

Important Notice Regarding the Availability of Proxy Materials for the Annual Meeting of Stockholders to be held on June 6, 2018:

Hess Corporation's notice of meeting, proxy statement and 2017 annual report are available at http://www.envisionreports.com/HES.

The attached proxy statement is dated April 27, 2018 and is first being mailed to stockholders on or about April 27, 2018.

PROXY SUMMARY

The following section is only a summary of key elements of the proxy statement. This summary is intended to assist you in reviewing the proxy statement in advance of the annual meeting of stockholders. It does not contain all of the information you should consider, and we encourage you to read this entire proxy statement before submitting your vote.

2018 Annual Meeting Information

Date & Time

Wednesday, June 6, 2018 at 9:00 a.m. Central Time

Place

Hess Tower 1501 McKinney Street Houston, Texas 77010

Record Date

April 16, 2018

Voting Matters

Proposals	Board Vote Recommendation	Page Reference
1. Election of twelve director nominees for one-year term expiring in 2019	FOR each nominee	2
2. Advisory approval of the compensation of our named executive officers	FOR	48
3. Ratification of the selection of Ernst & Young LLP as our independent registered public accountants for the year ending December 31, 2018	FOR	49

Your vote is important to us. Please exercise your right to vote.

How to Vote



Over the Internet

Visit the website listed on your Notice of Internet Availability of Proxy Materials or proxy card or voting instruction form



By Telephone

Call the toll-free telephone number listed on your proxy card or voting instruction form



By Mail

Follow the instructions on your proxy card or voting instruction form



In Person at the Meeting

Stockholders are invited to attend the annual meeting and vote in person. If you are a beneficial owner of shares you must obtain a legal proxy from the holder of record to vote those shares in person at the meeting. See page 52 for more information.

Corporate Governance Highlights

- ✓ Independent directors (11 of 12 nominees)
- ✓ Independent chairman
- Refreshed board (75% of the board in last 5 years)
- Annual election of directors
- ✓ Majority vote standard for director elections
- Independent audit, compensation and governance committees

- Robust stockholder engagement
- Anti-hedging and anti-pledging policies
- ✓ Annual board and committee evaluations
- Stockholder proxy access
- Compensation clawback policy
- Stock ownership policy for executives and directors
- ✓ No poison pill



Business and Strategy Overview

* Gross barrels of oil per day

Hess Corporation is a global Exploration and Production (E&P) company engaged in the exploration, development, production, transportation, purchase and sale of crude oil, natural gas liquids, and natural gas.

Our strategy is to grow our resource base in a capital disciplined manner, to move down the cost curve so we are resilient in a low oil price environment, and to be cash generative at a \$50 per barrel Brent oil price post-2020. To achieve this strategy, we moved aggressively in 2017 to focus our portfolio and divest higher-cost mature assets, resulting in total sales proceeds of \$3.4 billion. The proceeds from these asset sales have been earmarked for funding investments in our higher return, lower-cost growth assets in Guyana and the Bakken and returning value to stockholders.

Our balanced portfolio benefits from low-cost, cash generating assets primarily in the Gulf of Mexico and Malaysia that provide a stable base of support to fund our long-term growth investments in Guyana and the Bakken. We will continue to evaluate our portfolio asset mix to deliver on our strategy and create value for our stockholders.



Growth Assets Cash Flow Assets Gulf of Mexico Guyana Bakken Malaysia **Emerging Basin Leading Acreage** Stable Production, **Position Cash Flow** Hess owns a 30% interest in the 6.6 million acre Our largest operated asset 2018 Estimated 2018 Estimated Stabroek Block, home to with over 500,000 net acres Average Production of Average Production of one of the industry's largest in the core of the play 50,000 boepd** 62,000 boepd** oil discoveries in a decade **World Class** Increasing **Recent Significant Development Projects Rig Count** 7 discoveries Stampede North Malay Basin through first oil in Announced plans to Full-field Development February 2018 increase to 6 rigs in 2018 January 2018 completed in 2017 **Multi-Phase Productivity Provide Funding to Support** Long-term Investment in **Development** Increased well productivity through application of lean **Growth Assets** Phase 1: Sanctioned; principles, geosteering, 120,000 bopd*; First oil 2020 optimized spacing and Phase 2: Pre-Sanction; higher stage counts and 220,000 bopd*; First oil 2022 proppant loading Phase 3: Planning stages

^{**} Barrels of oil equivalent per day

Corporate Performance Highlights

During 2017 we took significant steps to execute our strategy by divesting mature assets, sanctioning the first phase of the Liza development project in Guyana and increasing our resource base while keeping our capital and exploratory spending under budget, and maintaining a strong balance sheet. Our financial results continued to be impacted by lower crude oil and natural gas selling prices and we posted a net loss in 2017, the majority of which was non-cash impairments due to the lower oil price and asset sales. However, we pre-funded our highest return investments and remain committed to deliver on our strategy to be cash generative at a \$50 per barrel Brent oil price post-2020.

\$3.4 Billion

2017 asset sale proceeds and release of \$1.3 Billion in asset retirement obligations

Strategy

Hess Midstream Partners LP

Completed upsized IPO of common units in Hess Midstream Partners LP

Liza Phase 1

Sanctioned 120,000 bopd (gross) development in Stabroek Block in Guyana

Finance

\$8.9 Billion

Total liquidity at 12/31/2017 including committed facilities

\$1.5 Billion

Announced Share Repurchase Program

\$500 Million

Announced Debt Reduction Plan

\$150 Million

Annual Cost Reduction Program

Exploration and Reserves

351%

Reserve Replacement Ratio at a Finding and Development cost of just over \$5 per boe

5

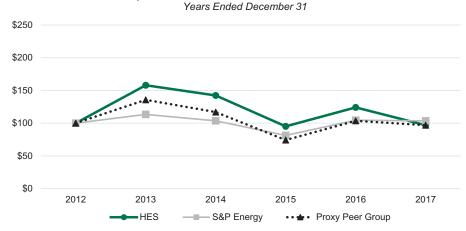
Successful exploration and appraisal wells in Guyana in 2017

Nearly 3X

Guyana gross discovered recoverable resources nearly triple the estimate at year-end 2016

Stockholder Return. We continue to focus on long-term value creation for our stockholders. The following chart compares the five-year stockholder returns on a \$100 investment in our common stock assuming reinvestment of dividends, against the cumulative total returns for the S&P Energy Sector Index and our proxy peer group.

Comparison of Five-Year Stockholder Returns



	2012	2013	2014	2015	2016	2017
Hess Corporation	\$100.00	\$158.16	\$142.30	\$95.11	\$124.36	\$96.83
S&P Energy	\$100.00	\$113.46	\$103.83	\$81.45	\$104.45	\$103.55
Proxy Peer Group	\$100.00	\$135.72	\$117.20	\$74.47	\$103.92	\$97.02



Director Nominees

		Director	Committee Memberships			
	Age	Since	Audit	Compensation	Governance	EHS**
Rodney F. Chase* Former Deputy Group Chief Executive, BP	74	2013	•		•	•
Terrence J. Checki* Former EVP, Federal Reserve Bank of NY	72	2014		•	•	
Leonard S. Coleman, Jr.* Former President of the National League of Major League Baseball; Former Commissioner of the New Jersey Department of Energy	68	2016			•	•
John B. Hess Chief Executive Officer	63	1978				
Edith E. Holiday* Corporate Director and Trustee	65	1993			Chair	
Risa Lavizzo-Mourey* Penn Integrates Knowledge Professor, University of Pennsylvania; Former President and CEO, Robert Wood Johnson Foundation	63	2004		Chair		
Marc S. Lipschultz* Co-founder and President of Owl Rock Capital Partners and Co-Chief Investment Officer of Owl Rock Capital Advisors	49	2016		•		
David McManus* Former EVP, Pioneer Natural Resources	64	2013		•		•
Kevin O. Meyers* Former SVP of Americas E&P, ConocoPhillips	64	2013	•			Chair
James H. Quigley* Independent Chairman of the Board	65	2013		•		
Fredric G. Reynolds* Former EVP & CFO, CBS Corporation	67	2013	Chair		•	•
William G. Schrader* Former COO, TNK-BP Russia	60	2013	•			•

^{*} Independent Director

Independent Director Characteristics



^{**} Subcommittee of Audit Committee

Executive Compensation

Compensation Objective

The objective of our executive compensation program is to attract and retain talented executives and motivate them to achieve our business goals through a combination of cash and stock-based compensation, which includes a base salary, annual incentive, and long-term incentives. We are focused on building long-term value in an industry where a significant portion of financial and stock price performance, especially over shorter time periods, is driven by oil price and other macroeconomic factors over which management has limited, if any, control. The board believes that our compensation program should set short-term targets that lead to long-term success and long-term targets based on total shareholder return, which we believe to be the most effective measure of long-term value creation currently available.

Key 2017 Compensation Actions

Component	Action	Rationale
Salary	NEO salaries held flat since 2014 with one exception in 2017 for an increase in job responsibilities	Reviewed annually and considers: external
AIP Targets	NEO annual incentive plan ("AIP") target percentages held flat	market, internal equity, compensation philosophy, job responsibilities, experience level, and individual performance
2017 LTI Grants	CEO long-term incentive ("LTI") grant reduced by 10% from target	,,
2017 AIP Payout	119.7%	Final enterprise performance results of annual goals; no adjustments for individual performance, which met or exceeded expectations
2015-17 PSU Payout	63%	Final 3 year relative Total Shareholder Return ("TSR") versus peers

Compensation Actions in 2018 for the CEO

In early 2018, after a review of market reference pay levels and considering the actions taken to streamline the company through the sale of certain assets and cost reductions, the committee determined to reset our CEO's target LTI award beginning in 2018, reducing it by 21% to \$7.5 million. Based on the board's assessment of our CEO's performance versus his key performance initiatives, which met or exceeded expectations, the committee awarded him an LTI award in 2018 at target of \$7.5 million.

Compensation Program Key Practices Promote Alignment with Stockholder Interests

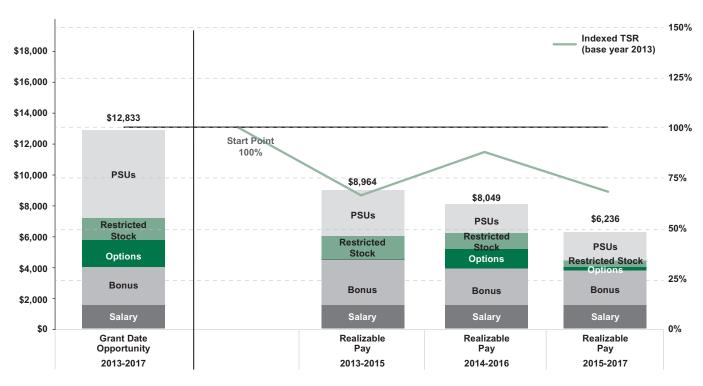
What We Do What We Don't Do Directly link pay to performance and stockholder NO hedging or pledging by executives returns Target total direct compensation within range of NO employment contracts for NEOs market median Impose cap on CEO incentive compensation NO dividends or equivalents on unearned LTI payments awards ✓ Design compensation plans to mitigate undue NO excise tax gross-ups in new change-incontrol agreements ✓ Double-trigger change-in-control severance NO re-pricing of stock options without benefits stockholder approval Maintain a compensation clawback policy NO excessive severance or change-in-control ✔ Provide de minimis perquisites for executives benefits Retain an independent compensation consultant



Pay vs. Performance Alignment - Realizable Compensation

A comparison of realizable pay to target pay, based on the grant date opportunity, and TSR illustrates how performance outcomes have impacted pay over time. The graph below shows that our CEO's average realizable pay for the last three years has been less than half of the grant-date value and is sensitive to TSR, illustrating meaningful alignment with stockholder interests.

Average CEO Pay vs Indexed TSR (\$000s)



- (1) Grant date opportunity reflects the average of salary, target cash bonus, and grant date fair market value of equity awards, as reported in the Grants of Plan-Based Awards table on page 38, for each respective year.
- (2) Realizable pay reflects the average of salary, actual cash bonus, and the intrinsic value of stock options, the market value of restricted stock, and the market value of PSUs (tracking actual performance), in each case awarded in each of these three-year periods. Stock options, restricted stock, and PSUs are valued at year end 2015, 2016 and 2017 closing prices of common stock.
- (3) For more information on total compensation as calculated under SEC rules, see the narrative and notes accompanying the Summary Compensation Table on page 37. The amounts reported as realizable compensation differs substantially from the amounts reported as total compensation in the Summary Compensation Table and is not a substitute for those amounts.

Sustainability

Sustainability practices and values are integrated into our company's strategy and operations. We believe our focus on sustainability creates value for our stockholders and helps position us to continuously improve business performance. Our strategy focuses our efforts on the areas most significant to our business, including health and safety, climate change, community and stakeholder engagement, human rights, and transparency.

Board Oversight of Sustainability Practices

As part of our commitment, the board is actively engaged in overseeing Hess' sustainability practices and works alongside senior management to ensure focus on these topics. The environmental, health and safety subcommittee of the board's audit committee provides oversight and makes recommendations to the full board of directors with respect to Hess' policies, positions and systems for environmental, health, safety and social responsibility, compliance and risk management. Our board is climate change literate, and these and other environmental risks are discussed at the board level and taken into account in strategic decisions. Furthermore, the board's compensation and management development committee has tied executive compensation to advancing the environmental, health and safety goals of the company.

Safety

Enterprise-wide focus on continuous improvement to ensure "everyone, everywhere, every day, home safe"

- Reduced workforce recordable incident rate by 38% in 2017 (vs 2016)
- Reduced workforce lost time incident rate by 38% in 2017 (vs 2016)
- Employees and contractors share common goal of zero safety incidents

Climate Change & Environment

Board evaluates sustainability risks and global scenarios in making strategic decisions

- Set 2020 targets to reduce flaring intensity by 50% and greenhouse gas (GHG) emissions intensity by 25% compared to 2014 levels
- Reduced our equity GHG emissions by more than 6 million tonnes between 2008 and 2017
- Account for cost of carbon in all significant new investments

Social Responsibility

Fundamental to the way we do business is to have a positive impact on the communities where we operate

- Guided by commitments to international voluntary initiatives including the U.N. Global Compact
- Took immediate steps to support Hurricane Harvey recovery and rebuilding efforts including a \$1 million donation
- Integrate social responsibility into enterprise business processes

Disclosure and Transparency

Hess is recognized as a leader in environmental, social and governance transparency and disclosure:



Leadership Status



A top ranking oil & gas company

10 consecutive years



8 consecutive years on North America Index



Only U.S. energy producer



Leading energy company

2 consecutive years



PROXY STATEMENT

The enclosed proxy is solicited by the board of directors of Hess Corporation for use at the annual meeting of stockholders to be held on Wednesday, June 6, 2018, at 9:00 a.m., local time, in our office at 1501 McKinney Street, Houston, Texas 77010.

On or about April 27, 2018, we commenced mailing this proxy statement, the notice of annual meeting and the proxy card to stockholders. Holders of record of common stock of the company at the close of business on April 16, 2018 will be entitled to vote at the annual meeting. Each share of common stock will be entitled to one vote. As of April 16, 2018, there were 300,112,892 shares of common stock outstanding and entitled to vote at the annual meeting. There are no other voting securities of the company outstanding. A majority of the outstanding shares of common stock, present in person or represented by proxy, will constitute a quorum at the annual meeting. Abstentions and broker non-votes will be counted as shares present for purposes of determining the presence of a quorum for the transaction of business.

In accordance with Securities and Exchange Commission ("SEC") rules, we are making our proxy materials available to stockholders over the internet. On or about April 27, 2018, we mailed a Notice of Internet Availability of Proxy Materials to our stockholders (the "Notice"). The Notice contains instructions on how to access this proxy statement and our annual report and submit a proxy over the internet. If you received a Notice by mail, you will not receive a paper copy of the proxy materials unless you request such materials by following the instructions contained in the Notice.

If at the close of business on April 16, 2018 your shares were held in an account at a brokerage firm, bank, dealer, or other similar organization, then you are the beneficial owner of shares held in "street name" and the proxy materials, as applicable, are being forwarded to you by that organization. The organization holding your account is considered the stockholder of record for purposes of voting at the annual meeting. As a beneficial owner, you have the right to direct that organization on how to vote the shares in your account. If that organization is not given specific direction, shares held in the name of that organization may not be voted and will not be considered as present and entitled to vote on any matter to be considered at the annual meeting, except with respect to the ratification of the company's independent auditors. Brokers are not permitted to vote your shares with respect to Proposal 1, the election of directors, or Proposal 2, the advisory vote on executive compensation, without your instructions as to how to vote. Please instruct your broker how to vote your shares using the voting instruction form provided by your broker so that your vote can be counted.

If you are a stockholder of record, you can vote by using the internet or calling a toll-free telephone number. Internet and telephone voting information is provided on the proxy card or Notice. A control number, located on the instruction sheet attached to the proxy card or Notice, is designated to verify your identity and allow you to vote your shares and confirm that your voting instructions have been recorded properly. If you vote via the internet or by telephone, there is no need to return a signed proxy card. However, you may still vote by proxy by using the proxy card.

Proxies will be voted at the annual meeting in accordance with the specifications you make on the proxy. If you sign the proxy card or submit a proxy by telephone or over the internet and do not specify how your shares are to be voted, your shares will be voted in accordance with the recommendations of the board of directors. For more information, see "Questions and Answers About the Annual Meeting and Voting," beginning on page 51.

PROPOSAL 1: ELECTION OF DIRECTORS

Majority Voting Standard

It is intended that proxies will be voted for the nominees set forth herein. The company's by-laws provide for majority voting in uncontested elections of directors, which is the case for the election of directors at the 2018 annual meeting. Accordingly, to be elected as a director of the company at the 2018 annual meeting, nominees must receive a majority of the votes cast. A majority of votes cast means that the number of shares voted "for" a director's election exceeds 50% of the number of votes cast with respect to that director's election. Abstentions and broker non-votes are not counted as votes cast.

If a director is not elected at the 2018 annual meeting and no successor has been elected at the annual meeting, the director is required to promptly tender his or her resignation to the board. The corporate governance and nominating committee is then required to make a recommendation to the board as to whether to accept or reject the tendered resignation, or whether other action should be taken. The board will act on the tendered resignation and will publicly disclose its decision and rationale within 90 days following certification of the election results. These procedures are described in full in our by-laws, which may be found on the company's website at www.hess.com.

It is expected that all candidates will be able to serve. However, if before the annual meeting any nominee in this proxy statement is unable to serve, or for good cause will not serve as a director, the proxy holders will vote the proxies for the remaining nominees and for substitute nominees chosen by the board of directors to fill the vacancy unless the board reduces the number of directors to be elected at the annual meeting.

Nominees for Director

The following table presents information as of February 1, 2018 about the nominees for election as directors of the company, including the specific experience, qualifications, attributes and skills that led the board to conclude that such person should serve as a director. All of the directors on the board are elected for a one-year term expiring in 2019.



Rodney F. Chase

Independent Director

Age: 74

Director Since: 2013

Committees Served: Audit, Governance, EHS

Principal Occupation: Former Deputy Group Chief Executive of BP plc.

Other Directorships: Andeavor (formerly known as Tesoro Corporation). *Former Director*, Genel Energy, plc (Chairman), Computer Sciences Corporation (Chairman).

Skills and Experience

Mr. Chase's experience in the oil and gas industry, corporate management and finance, international operations, public company governance and board practices provides the Hess board with valuable industry knowledge and strategic planning experience.



Terrence J. Checki

Independent Director

Age: 72

Director Since: 2014

Committees Served: Compensation, Governance

Principal Occupation: Former Executive Vice President and Head, Emerging Markets and International Affairs, Federal Reserve Bank of New York. Mr. Checki retired from the Federal

Reserve Bank of New York in March 2014.

Other Directorships: Director or trustee of various Franklin Templeton funds.

Skills and Experience

Mr. Checki brings decades of experience in management, international relations, government and public policy to the Hess board. He has had key roles in the resolution of numerous economic and financial challenges in the U.S. and abroad during his tenure at the Federal Reserve Bank of New York.





Leonard S. Coleman, Jr.

Independent Director

Age: 68

Director Since: 2016

Committees Served: Governance, EHS

Principal Occupation: Former President of the National League of Major League Baseball and

Former Commissioner of the New Jersey Department of Energy.

Other Directorships: Avis Budget Group, Inc., Electronic Arts Inc., and Omnicom Group Inc. *Former Director*, Aramark, H.J. Heinz Company, Churchill Downs, Inc.

Skills and Experience

Mr. Coleman has acquired diverse business experience over his career, including more than a decade of senior management experience in Major League Baseball, significant financial experience through his years of working as a municipal finance banker at Kidder Peabody and extensive government experience, including serving as Commissioner of the New Jersey Department of Energy.



John B. Hess

Age: 63

Director Since: 1978

Principal Occupation: Chief Executive Officer of Hess Corporation and Hess Midstream

Partners GP LLC, the General Partner of Hess Midstream Partners, L.P.

Other Directorships: Hess Midstream Partners GP LLC and KKR Management LLC, the General Partner of KKR & Co. L.P. *Former Director*, Dow Chemical Company.

Skills and Experience

Mr. Hess has almost 40 years of experience with the company. During his career, Mr. Hess has acquired in-depth knowledge of the company's strategy and operations and the history of the company's development, and he and his family have had a long-standing commitment to the company.



Edith E. Holiday

Independent Director

Age: 65

Director Since: 1993

Committees Served: Governance (Chair)

Principal Occupation: Corporate Director and Trustee. Former Assistant to the President of the United States and Secretary of the Cabinet and Former General Counsel, United States

Department of the Treasury.

Other Directorships: Canadian National Railway Company, White Mountains Insurance Group Ltd., Santander Consumer USA and director or trustee of various Franklin Templeton mutual funds. *Former Director*, RTI International, H.J. Heinz Company.

Skills and Experience

Ms. Holiday brings deep public policy and governance expertise to the Hess board. The first woman to serve as General Counsel of the Treasury Department, Ms. Holiday possesses strong corporate governance and regulatory expertise, as well as legal and managerial experience in both the private and public sectors. She has also served in a directorship capacity across a diverse range of industries throughout her career. Ms. Holiday currently chairs our corporate governance and nominating committee.



Risa Lavizzo-Mourey, MD

Independent Director

Age: 63

Director Since: 2004

Committees Served: Compensation (Chair)

Principal Occupation: Penn Integrates Knowledge Professor, University of Pennsylvania; Former

President and Chief Executive Officer, The Robert Wood Johnson Foundation.

Other Directorships: General Electric Company and Intel Corporation.

Skills and Experience

Dr. Lavizzo-Mourey has decades of leadership and technical experience and has significant experience in the government, nonprofit and health care sectors. She also has significant experience as a director for several large public companies, including service on various committees. Dr. Lavizzo-Mourey currently chairs our compensation and management development committee.



Marc S. Lipschultz

Independent Director

Age: 49

Director Since: 2016

Committees Served: Compensation

Principal Occupation: Co-founder and President of Owl Rock Capital Partners and Co-Chief Investment Officer of Owl Rock Capital Advisors. Mr. Lipschultz served as Global Head of Energy

and Infrastructure at KKR & Co. LP, from 1995 to 2016 prior to founding Owl Rock.

Skills and Experience

Mr. Lipschultz brings significant energy, infrastructure, investment, finance and management experience to the Hess board after two decades at KKR & Co., L.P. including as the Global Head of Energy and Infrastructure, as well as his current leadership position at Owl Rock, the investment firm that he co-founded.



David McManus

Independent Director

Age: 64

Director Since: 2013

Committees Served: Compensation, EHS

Principal Occupation: Former Executive Vice President and Head of International Operations,

Pioneer Natural Resources Co.

Other Directorships: FLEX LNG Limited, Rockhopper Exploration plc and Costain Group plc. Former Director, Caza Oil &

Gas Inc.

Skills and Experience

Mr. McManus is an experienced international business leader in the energy industry and provides the Hess board with oil and gas project management and commercial expertise.



Kevin O. Meyers, Ph.D.

Independent Director

Age: 64

Director Since: 2013

Committees Served: EHS (Chair), Audit

Principal Occupation: Independent Energy Consultant. Former Senior Vice President of E&P for

the Americas, ConocoPhillips.

Other Directorships: Denbury Resources Inc., Hornbeck Offshore Services, Inc. and Precision Drilling Corporation, *Former Director*, Bill Barrett Corporation.

Skills and Experience

Dr. Meyers has over 30 years of experience in exploration and production, both domestic and international. Based on this experience, Dr. Meyers brings to the Hess board decades of managing E&P operations in geographies directly relevant to Hess' focused E&P portfolio. Dr. Meyers serves as the chair of the environmental, health and safety subcommittee of the audit committee.





James H. Quigley

Independent Chair

Age: 65

Director Since: 2013

Committees Served: Compensation

Principal Occupation: Chairman of the Board of Hess Corporation; Former Chief Executive

Officer, Deloitte, Touche Tohmatsu Limited.

Other Directorships: Merrimack Pharmaceuticals Inc. and Wells Fargo & Company.

Skills and Experience

Mr. Quigley led Deloitte, Touche Tohmatsu Limited, one of the world's largest accounting and consulting firms. During his 38 years at Deloitte, he was a trusted consultant on strategic leadership and operating matters to senior management teams of multinational companies across multiple industries. He brings to the Hess board significant leadership and governance experience, on a global scale, and knowledge of financial, tax and regulatory matters that are relevant to Hess' operations.



Fredric G. Reynolds

Independent Director

Age: 67

Age. or

Director Since: 2013

Committees Served: Audit (Chair), Governance, EHS

Principal Occupation: Former Executive Vice President and Chief Financial Officer, CBS

Corporation.

Other Directorships: Mondelez International Inc. and United Technologies Corp. Former Director, AOL, Inc.

Skills and Experience

During his tenure as chief financial officer of CBS Corporation, shareholders experienced substantial share price appreciation and return of capital. Mr. Reynolds brings to the Hess board his significant experience as a chief financial officer with a successful track record of financial oversight, leading a successful transformation, returning capital, and delivering long-term returns. Mr. Reynolds currently chairs our audit committee.



William G. Schrader

Independent Director

Age: 60

Director Since: 2013

Committees Served: Audit. EHS

Principal Occupation: Former Chief Operating Officer, TNK-BP Russia.

Other Directorships: Ophir Energy plc (African oil and gas exploration company) (Chairman), Bahamas Petroleum Company Ltd. (Chairman). *Former Director*, CHC Group Ltd.

Skills and Experience

Mr. Schrader is an experienced international E&P executive responsible for transforming BP's significant E&P assets, and brings to the Hess board his experience as a disciplined E&P operator with expertise in production sharing structures, government relations and delivering returns.



The board of directors unanimously recommends that stockholders vote FOR the election of each of the twelve director nominees named above.



Director Nominations

The corporate governance and nominating committee is responsible for recommending to the board qualified candidates for election as directors. In advance of each annual meeting, the committee meets to recommend nominees for election at the annual meeting. From time to time throughout the year, members of the committee are furnished names of new potential directors and may from time to time meet with the potential candidates.

The corporate governance and nominating committee and the board believe that the board collectively should encompass a broad range of skills, expertise, general industry knowledge and diversity of opinion. New perspectives and ideas are essential to the proper functioning of the board as is the experience and institutional knowledge of longer-tenured directors. The board has undergone significant refreshment over the last several years, replacing 75% of the board since 2013. The corporate governance and nominating committee seeks to ensure that board nominees reflect an appropriate balance of tenure, experience, skills and diversity.

In accordance with the company's corporate governance guidelines approved by the board of directors, nominees are reviewed and recommended based on a variety of criteria including:

- personal qualities and characteristics, education, background, accomplishments and reputation in the business community;
- current knowledge of the energy industry or industries relevant to the company's business and relationships with individuals or organizations affecting the domestic and international areas in which the company does business;
- ability and willingness to commit adequate time to board and committee matters;
- the fit of the individual's skills and personality with those of other directors and potential directors in building a board that is effective, collegial and responsive to the needs of the company;
- diversity of viewpoints, background and experience; and
- compatibility with independence and other qualifications established by applicable law and rules.

As noted above, among the criteria used to evaluate nominees for the board is diversity of viewpoints, background and experience, including diversity of race, gender, ethnicity, age and cultural background. The board believes that such diversity provides varied perspectives which promote active and constructive dialogue among board members and between the board and management, resulting in more effective oversight. The board believes this diversity is amply demonstrated in the varied backgrounds, experience, qualifications and skills of the current and proposed members of the board. In the board's executive sessions and in annual performance evaluations conducted by the board and its committees, the board from time to time considers whether the members of the board reflect such diversity and whether such diversity contributes to a constructive and collegial environment.

The corporate governance and nominating committee has retained Russell Reynolds Associates, a director and executive search and recruiting firm, to identify and review potential independent director candidates and assist the committee and the board in assessing the qualifications of candidates. The committee has not paid fees to any other third parties to assist in identifying or evaluating potential nominees. Each of the nominees for election at the 2018 annual meeting were recommended by the non-management directors of the corporate governance and nominating committee, with the input of senior management, the committee's consultants and advisors.

In addition, the company has adopted a director retirement policy, which provides that no person may be nominated to stand for election or re-election to the board of directors as a non-management director if the election would take place after such person has attained the age of 75, unless otherwise approved by the board. Upon the recommendation of the corporate governance and nominating committee, the board determined to nominate Mr. Chase to stand for re-election at the 2018 annual meeting based on his extensive experience in senior management roles in the oil and gas industry and his significant contributions to the board's collective knowledge and capabilities.



Stockholder Recommendations and Proxy Access

Stockholders may suggest candidates by writing to the corporate governance and nominating committee, in care of the corporate secretary of the company at the address set forth on page 55. Stockholder suggestions should include a summary of the candidate's qualifications, the information required by SEC rules for director nominees and contact information for the candidate. Stockholder suggestions should be submitted no later than December 1 for consideration as nominees for election at the next annual meeting and otherwise in accordance with the company's policy and by-laws. The committee follows the same process of identifying and evaluating nominees recommended by stockholders as that for candidates recommended by any other source.

In 2015, our board adopted a proxy access by-law that permits a stockholder, or group of up to 20 stockholders, owning at least 3% of our outstanding common stock continuously for at least three years to nominate and include in our proxy materials up to the greater of two directors or 20% of our board of directors. Stockholders and nominees must satisfy the requirements set forth in the by-laws in connection with such nominations. We believe that this by-law provision provides meaningful and effective proxy access rights to our stockholders, and balances those benefits against the risk of misuse by stockholders with interests that are not shared by a significant percentage of our stockholders.

Board Evaluation

Our board is committed to continuous improvement and recognizes the importance of a rigorous evaluation process to enhance board performance and effectiveness. Our corporate governance and nominating committee oversees the annual performance evaluation of the board and ensures that each of the board's committees conducts an annual self-evaluation. The chair of the corporate governance and nominating committee also oversees the evaluation of our board chairman.

Governance Committee Reviews Process

· Corporate governance

the design and format

· Ensure directors have

opportunity to provide

constructive feedback

director performance.

and nominating

committee reviews

of the evaluation

about board and

process.

Board and Committees Complete Evaluation

· Directors complete

Complete Evaluation

- written questionnaire.

 Option to request one-on-one calls with the board chairman or the committee chair to provide further feedback.
- Each committee conducts annual self-evaluation.

Governance Committee Reviews Results

- Corporate Secretary summarizes director responses to board and chairman evaluation.
- Responses are not attributed to individual directors.
- Summary is shared with the committee.

Board and Committee Discussion

- Corporate governance and nominating committee chair reviews the results of the board and chairman evaluation with the full board.
- Each committee chairperson reviews the results of the committee evaluation with the full hoard.

Feedback Implemented

- Feedback informs changes to policies, practices and procedures, as appropriate.
- Results requiring further consideration are addressed at subsequent board or committee meetings.

Our board evaluations are designed to solicit input and perspective on various topics, including:

- board structure, size and composition, including director skills and experience;
- committee structure and allocation of responsibilities;
- conduct of meetings, including cadence, length and ability for director input and meaningful discussion;
- materials and information, including quality, timeliness and relevance;
- · director orientation and education:
- director performance, including attendance, preparation and participation;

- access to management and internal and external experts, resources and support;
- key areas of focus for the board, including strategy, crisis management and stockholder engagement;
- committee structure and process, member and chair performance, duties and functions and management support; and
- performance of the board chair, including communication, relationship with management, availability, focus on appropriate issues and inclusiveness.



Board Leadership Structure / Independent Chairman

Our by-laws provide for a non-executive chairman of the board and a separate position of chief executive officer. Mr. Quigley serves as the independent chairman of the board and Mr. Hess serves as chief executive officer and a director of the board.

The board currently believes that separating the roles of chairman and chief executive officer allows for better alignment of corporate governance with stockholder interests and aids in the board's oversight of management and the board's ability to carry out its roles and responsibilities on behalf of the stockholders. The board also believes that the separation of the roles of chairman and chief executive officer allows the chief executive officer to focus more of his time and energy on operating and managing the company and leverages the chairman's leadership and financial, governance and regulatory experience.

The chairman, an independent member of the board who has not previously served as an executive officer of the company, is appointed by the board annually.

As set forth in the company's corporate governance guidelines, the responsibilities of the chairman include:

- acting as chair of regular and special meetings of the board;
- acting as chair of executive sessions or other meetings of the independent directors and leading such executive sessions and meetings;
- determining if special meetings of the board should be called (but without prejudice to any rights of others to call special board meetings);
- acting as a liaison between the chief executive officer and the board and facilitating communication between meetings, including discussing action items with the chief executive officer following executive sessions;
- consulting with the chief executive officer regarding agenda items and appropriate materials for board meetings, and the allocation of time to each discussion topic on the agenda and coordinating with committee chairpersons to facilitate their meetings;
- · presiding over the annual stockholders meeting;
- being available to participate in or facilitating appropriate meetings with stockholders; and
- partnering with the chairman of the compensation and management development committee to provide annual performance evaluation feedback to the chief executive officer.

Director and Nominee Independence

The board of directors has affirmatively determined that eleven of the twelve current directors on the board and nominees for election at the 2018 meeting, namely, Mr. Chase, Mr. Checki, Mr. Coleman, Ms. Holiday, Dr. Lavizzo-Mourey, Mr. Lipschultz, Mr. McManus, Dr. Meyers, Mr. Quigley, Mr. Reynolds, and Mr. Schrader, are independent within the meaning of the rules and standards of the NYSE. The board determined that these directors and nominees not only met all "bright-line" criteria under these rules, but also that, based on all known relevant facts and circumstances, there did not exist any relationship that would compromise the independence of these directors.

Meeting Attendance

The board of directors met 9 times in 2017. Each director attended at least 75% of the aggregate of all board of directors meetings and all meetings of the committees of the board of directors on which he or she served during 2017.

Non-management directors meet without members of management present after each regularly scheduled board meeting. The chairman of the board of directors presides at these meetings.

All of the current directors who were serving as a director at the time of last year's annual meeting attended that meeting, other than Mr. Lipschultz, who had a prior commitment.



Corporate Governance Guidelines

The board has approved a set of corporate governance guidelines in accordance with the rules of the NYSE. These guidelines set forth the key policies relating to corporate governance, including director qualification standards, director responsibilities and director compensation. The board has also approved a code of business conduct and ethics in accordance with rules of the NYSE and the SEC applicable to all directors, officers and employees, including the chief executive officer, the principal financial and accounting officer and other senior financial officers. The code is intended to provide guidance to directors and management to assure compliance with law and promote ethical behavior. Copies of the company's corporate governance guidelines and its code of business conduct and ethics may be found on the company's website at www.hess.com and are also available without charge upon request to the company's corporate secretary at the address set forth on page 55.

Stockholder and Interested Party Communications

Any stockholder or interested party who wishes to communicate or request a meeting with members of the board of directors or with only non-management directors or any specified individual director may do so by writing to them in care of the chairman of the board of directors, Hess Corporation, at the address set forth on page 55. Stockholders may also communicate directly to the chairman by e-mail to **BoardChairman@hess.com**. Communications sent by mail or e-mail will be reviewed by the chairman and will be referred for resolution and response as deemed appropriate by the chairman. If a stockholder requests a meeting, the corporate governance and nominating committee will decide whether the subject matter is a proper one to be addressed by the board and, if so, whether a meeting is warranted. The corporate governance and nominating committee will meet periodically to review all stockholder communications received.

Related Party Transactions

The company expects all directors and executive officers to bring to the company's attention any related party transactions, including transactions which may be required to be disclosed under Item 404 of Regulation S-K promulgated by the SEC. The company's policies provide that if any company representative, including a director or officer, considers conducting any transaction that reasonably would be expected to give rise to a conflict of interest between the representative and the company, such representative must disclose such transaction in advance to the company's legal department for review. In addition, the company annually sends each director and executive officer a questionnaire requiring such person to describe any transaction contemplated under Item 404 or in the case of independent directors, any transaction that might compromise their independence. The company also annually conducts a review of its accounting records to determine whether any such related party transaction occurred in the prior fiscal year. If any proposed or existing related party transaction is identified, the transaction is brought to the general counsel for review. If the general counsel determines the transaction poses a conflict of interest, or would compromise the independence of a non-management director, the general counsel will advise the audit committee of the transaction and the disinterested members of the audit committee will determine whether the transaction serves the best interest of the company and its stockholders and whether if proposed, it may proceed and if existing, it may continue to exist. The general counsel and the disinterested members of the audit committee will determine the appropriate scope of, and process for, the review of any such transaction based on the then existing facts and circumstances of the transaction in view of applicable listing standards of the NYSE.

Committees of the Board

The board has three standing committees: the compensation and management development committee, the corporate governance and nominating committee and the audit committee. Each committee's written charter is available on our website at www.hess.com and also available without charge upon request to the company's corporate secretary at the address set forth on page 55. The board receives regular reports from each committee and discusses matters of particular concern or importance.

Compensation and Management Development Committee



Dr. Lavizzo-Mourey (Chair) Mr. Checki Mr. Lipschultz Mr. McManus

All committee members are independent

Mr. Quigley

6 meetings in 2017

The committee's principal responsibilities are to:

- review and approve the company's overall compensation philosophy;
- establish performance goals and objectives for the company's chief executive officer and reviews the goals set by the company's chief executive officer for the other named executive officers;
- · review the performance and approve the compensation of the company's chief executive officer and other named executive officers;
- · provide oversight and monitor the company's compensation and benefit programs, including the company's pension, savings, bonus, medical, health and wellness plans;
- administer and make awards of stock-based compensation under the company's longterm incentive plans;
- review management development and succession programs;
- oversee the assessment of potential risks to the company from its compensation programs and policies;
- approve the retention and review the performance and independence of compensation consultants to the committee: and
- prepare an annual report on executive compensation for the company's proxy statement.

Executive Compensation. The committee's processes for determining executive compensation are described in "Compensation Discussion and Analysis" on page 20.

Corporate Governance and Nominating Committee



Ms. Holiday (Chair) Mr. Chase

Mr. Checki

Mr. Coleman

Mr. Reynolds

All committee members are independent

6 meetings in 2017

The committee's principal responsibilities are to:

- develop and recommend to the board the criteria for board membership;
- identify and recommend individuals to the board for nomination as members of the board and its committees consistent with criteria approved by the board;
- · review and make recommendations to the board regarding the size and composition of the board of directors and the establishment and composition of committees;
- oversee board and committee performance evaluations;
- · identify and recommend to the board potential continuing education opportunities for directors:
- · periodically review and, if appropriate, make recommendations to the board relating to board practices and corporate governance; and
- · develop, recommend to the board and periodically review a set of corporate governance principles applicable to the company.

Director Candidates. This committee recommends for election as directors qualified, diverse candidates identified through a variety of sources, as described on page 6.



Audit Committee



Mr. Reynolds* (Chair) Mr. Chase* Dr. Meyers Mr. Schrader

*Audit committee financial expert

All committee members are independent and financially literate.

7 meetings in 2017, plus 4 reviews of quarterly financial results

The audit committee's principal responsibility is to provide assistance to the board of directors in fulfilling its oversight responsibility to the stockholders, the investment community and others, including to:

- review and discuss with management, internal audit and the independent registered public accountants matters relating to the company's financial statements, earnings releases and annual and quarterly reports;
- meet with management, internal audit and the independent registered public accountants to review and discuss the company's financial reporting practices and accounting policies and systems, including the appropriateness of management's application of those policies;
- review and discuss with management, internal audit and the independent registered public accountants the adequacy and effectiveness of the company's internal controls over financial reporting and disclosure controls and procedures;
- appoint and oversee the independent registered public accountants, determine their compensation and review their qualifications, performance and independence from management when deciding whether to retain the independent registered public accountants;
- review the scope and results of the internal audit program and the performance of the internal audit function;
- review and discuss with management the company's policies with respect to risk assessment and risk management, including cyber-security and the company's overall insurance coverage;
- review compliance with legal and regulatory requirements and company policies and procedures and discuss the effectiveness of the company's legal, regulatory and ethical compliance programs; and
- discuss policies with respect to environment, health, safety and social responsibility programs and compliance.

No member of the audit committee serves on the audit committees of more than three public companies, including ours.

Environmental, Health and Safety Subcommittee



Dr. Meyers (Chair) Mr. Chase Mr. Coleman Mr. McManus Mr. Reynolds Mr. Schrader

4 meetings in 2017

In 2013, the audit committee established a subcommittee to focus the committee's oversight of environmental, health and safety ("EHS") matters. This subcommittee's principal responsibilities are to:

- develop recommendations to the audit committee and the board for the formulation and adoption of policies, programs and practices to address EHS issues and risks including climate change;
- periodically review and make recommendations to the board on, and monitor the company's compliance with, the company's policies, programs and practices concerning EHS issues;
- identify, evaluate and monitor EHS risks, domestic and international, which affect or could affect the company's business activities, performance and reputation;
- periodically review EHS legislative and regulatory issues affecting the company's business and operations; and
- review emergency response planning procedures for EHS areas.



Report of the Audit Committee

The audit committee of the board of directors oversees the company's financial reporting on behalf of the board. Management is responsible for the system of internal controls and for preparing financial statements. Ernst & Young LLP, the company's independent registered public accountants, are responsible for expressing an opinion on the effectiveness of internal controls over financial reporting and the fair presentation of the financial statements in conformity with generally accepted accounting principles. The audit committee operates in accordance with a charter approved by the board of directors, which is available at **www.hess.com**. The charter sets forth the audit committee's responsibilities, which are summarized under "Committees of the Board" on page 11. The committee reviews its charter annually and, when appropriate, makes recommendations for changes to the board.

2017 Actions of the Audit Committee

The audit committee met 7 times during 2017 and met in executive session after each of those meetings. Additionally, the audit committee met 4 times to review quarterly financial results.

During 2017, the audit committee met with management, Ernst & Young LLP and internal auditors and among other things:

- reviewed and discussed with management and Ernst & Young LLP our audited financial statements included in our annual report on Form 10-K and quarterly unaudited financial statements included in quarterly reports on Form 10-Q prior to filing with the SEC;
- discussed with management and Ernst & Young LLP accounting policies and management's application of those
 policies as they relate to the company's financial results, significant judgments inherent in the financial statements,
 disclosures and other matters required by generally accepted auditing standards;
- discussed with Ernst & Young LLP all matters and communications required to be discussed by applicable Public Company Accounting Oversight Board ("PCAOB") standards, including matters related to independence, and received the written disclosures and the letter from Ernst & Young LLP required by the PCAOB regarding their independence;
- reviewed and discussed with management the processes undertaken to evaluate the accuracy and fair presentation of our consolidated financial statements and the effectiveness of our systems of disclosure controls and procedures and internal control over financial reporting;
- reviewed and discussed with management, the internal auditor, and Ernst & Young LLP, management's assessment of the effectiveness of our internal control over financial reporting and Ernst & Young LLP's opinion about the effectiveness of our internal control over financial reporting;
- reviewed and discussed matters related to risk, risk controls and compliance and inquired about significant financial risk exposures, assessed the steps management is taking to mitigate these risks, and reviewed our policies for risk assessment and risk management, including the company's overall insurance coverage;
- met with management regarding our technology systems and cyber-security incident detection, defense and response;
- reviewed and assessed the overall adequacy and effectiveness of our legal, regulatory and ethical compliance programs and discussed issues raised on the company's whistleblower reporting system for financial reporting and other compliance concerns;
- reviewed our tax strategies and the implications of tax law changes; and
- reviewed with the general counsel legal and regulatory matters that may have a material impact on the consolidated financial statements or internal control over financial reporting.

The audit committee also met separately with Ernst & Young LLP and the internal auditors without management present.



Assessment of Independent Registered Public Accountants

The audit committee reviews the scope of and overall plans for the annual audit and negotiates fees and approves the other terms of Ernst & Young LLP's engagement letter. The audit committee also oversees the periodic required rotation of the lead audit partner, as required by SEC rules, and is directly involved in the selection of such partner.

The audit committee discussed with Ernst & Young LLP their independence from management and the company and considered the compatibility of all non-audit services with the auditors' independence. The audit committee also assessed the qualifications and performance of Ernst & Young LLP in determining whether to retain them. In conducting this assessment, the audit committee considered, among other things: information relating to audit effectiveness, including the results of PCAOB inspection reports; the depth and expertise of the audit team, including their demonstrated understanding of the company's businesses, significant accounting practices, and system of internal control over financial reporting; the quality and candor of Ernst & Young LLP's communications with the audit committee and management; the accessibility, responsiveness, technical competence, and professionalism of the lead audit partner and other members of the audit team assigned to our account; the impact to the company of changing auditors; the appropriateness of Ernst & Young LLP's fees; and Ernst & Young LLP's ability to employ professional skepticism, objectivity, integrity, and trustworthiness.

The audit committee reviewed the audited December 31, 2017 financial statements of the company with management and the independent registered public accountants. Management represented to the committee that the financial statements were prepared in accordance with generally accepted accounting principles. In reliance on the reviews and discussions with management and the independent registered public accountants, the audit committee recommended to the board of directors, and the board approved, the inclusion of the audited financial statements in the annual report on Form 10-K for the year ended December 31, 2017 filed with the SEC. The audit committee has also selected Ernst & Young LLP as independent registered public accountants for 2018. The board has unanimously proposed that the stockholders ratify this selection at the annual meeting.

Committee Members:

Fredric G. Reynolds, Chair Rodney F. Chase Kevin O. Meyers William G. Schrader

The Report of the Audit Committee does not constitute soliciting material, and shall not be deemed to be filed or incorporated by reference into any other company filing under the Securities Act of 1933, as amended, or the Securities Exchange Act of 1934, as amended (the "Exchange Act"), except to the extent that the company specifically incorporates the Report of the Audit Committee by reference therein.

Stockholder Engagement

We engage with our stockholders on a regular basis to ensure we fully understand the factors they consider to be most important when evaluating our company. During 2017, our CEO and other members of senior management, at times accompanied by our independent chairman, conducted a broad outreach effort which included meetings with more than 300 institutional investors representing, in the aggregate, approximately 70% of our outstanding shares.

CEO and Senior Management

Robust stockholder engagement program throughout the year

2017 Highlights

- · Participated in 16 major investor conferences
- Presented at CERAWeek, a premier energy conference attended by institutional investors and industry leaders
- Participated in conferences hosted by Council of Institutional Investors (CII), including Investor Engagement Exchange program
- Held investor meetings with more than 300 institutional investors in 19 cities in the United States and internationally

Board Chairman

Participated in meetings with several of our largest stockholders

2017 Highlights

 Met with stockholders who collectively beneficially own almost 30% of our outstanding shares

Topics Covered









Management and the chairman provide feedback from these meetings to the full board on a regular basis.

Risk Oversight

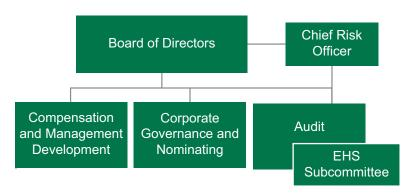
The board of directors has oversight of the company's risk management policies with an emphasis on understanding the key enterprise risks affecting the company's business and the ways in which the company attempts to prudently mitigate such risks, to the extent reasonably practicable and consistent with the company's long-term strategies. Additionally, each of the board's committees is assigned with overseeing risk management specific to their scope of responsibilities, as illustrated below. Management applies a comprehensive, standardized approach to identifying and managing risks of all types across our operations. Our enterprise risk management (ERM) process is used to develop a holistic risk profile for each asset and major project, drawing input from subject matter experts, performance data, incident investigations, lessons learned and recent internal audits. In these risk assessments, we identify each risk and assess its likelihood and potential impact to people, the environment, our reputation and our business, as well as other risks as appropriate.

Periodically, the chief risk officer presents a comprehensive review of the company's enterprise levels risks, the status of the enterprise risk program and risk management strategies utilized by the company under its corporate risk policy to the audit committee, which has been delegated primary responsibility for oversight of the company's risk management practices. The audit committee and the board will also receive updates at meetings during the year on any particular matters relating to specific risks that management believes needs to be brought to the attention of the committee or the board. In addition, the company conducts an annual risk assessment to determine the extent, if any, to which the company's compensation programs and practices may create incentives for excessive risk-taking. For a discussion of this assessment, see "Compensation and Risk" on page 47.



Finally, cyber-security is an integral part of risk management at Hess. The board appreciates the rapidly evolving nature of threats presented by cyber-security incidents and is committed to the prevention, timely detection, and mitigation of the effects of any such incidents on the company. The audit committee receives regular updates from management regarding cyber-security, including the nature of threats, defense and detection capabilities, incident response plans and training activities.

Risk Oversight Framework



Full Board

Enterprise-level strategic, financial and execution risks and exposures associated with Hess' business strategy including commodity price exposure, project risk, reserve estimation, political risk and catastrophic events.

Audit Committee

Policy and process related to Hess' ERM program as well as risks related to financial statements, cyber-security and compliance matters.

EHS Subcommittee

Risks related to environmental, safety and social matters including catastrophic, process safety events, regulatory risks and environmental impacts.

Compensation and Management Development Committee

Risks related to employee compensation policies and practices including the risk that our compensation program encourages excessive risk taking.

Corporate Governance and Nominating Committee

Risks related to our governance structures, including board succession planning, director qualifications and skills, stockholder proposals and activism and overall corporate governance.

Section 16(a) Beneficial Ownership Reporting Compliance

Section 16(a) of the Exchange Act requires the company's directors, certain of its officers and persons who beneficially own more than 10% of the company's common stock to file initial reports of ownership and reports of changes in ownership with the SEC. Based solely on the company's review of copies of such reports, and on written representations from such reporting persons, the company believes that in 2017 all such reporting persons filed the required reports on a timely basis in accordance with Section 16(a).

Ownership of Voting Securities by Certain Beneficial Owners

The following table sets forth, as of March 8, 2018, for Messrs. Hess, Brady, Kean and Goodwillie, and as of December 31, 2017 for the other beneficial owners identified in the table, information as to the ownership of more than 5% of any class of the company's voting securities by beneficial owners known by the company to hold more than 5% of any such class:

Name and address of beneficial owner	Amount and nature of beneficial ownership(a)	Percent of class
Common Stock		
John B. Hess	35,909,537(b)(c)(d)(e)	11.50
Nicholas F. Brady	19,014,070(b)(c)(f)	6.11
Thomas H. Kean	25,373,178(b)(c)(d)(g)	8.16
Eugene W. Goodwillie, Jr. c/o Hess Corporation 1185 Avenue of the Americas New York, NY 10036	29,419,797(b)(c)(d)(e)	9.46
The Vanguard Group 100 Vanguard Blvd. Malvern, PA 19355	30,235,574(h)	9.51
BlackRock, Inc. 55 East 52 nd Street New York, NY 10055	27,149,855(i)	8.50
T. Rowe Price Associates, Inc. 100 E. Pratt Street Baltimore, MD 21202	22,895,223(j)	7.10
Elliott Associates, L.P. 40 West 57 th Street, 30 th Floor New York, NY 10019	21,420,000(k)	6.70
Wellington Management Group LLP 280 Congress Street Boston, MA 02210	17,577,770(I)	5.53

- (a) The individual amounts and percentages shown for Messrs. Hess, Brady, Kean and Goodwillie should not be added because they reflect shared beneficial ownership. Information with respect to T. Rowe Price Associates, Inc. and Elliott Associates, L.P. was obtained from Schedule 13G/As filed by such persons with the SEC on February 14, 2018. Information with respect to The Vanguard Group was obtained from a Schedule 13G/A filed by such person with the SEC on February 9, 2018. Information with respect to BlackRock, Inc. and Wellington Management Group LLP was obtained from a Schedule 13G/A and a Schedule 13G, respectively, filed by such persons with the SEC on February 8, 2018. Mr. Hess may be deemed to be a control person of the company by virtue of his beneficial ownership of common stock as described below.
- (b) This amount includes 10,079,037 shares held by a charitable lead annuity trust established under the will of Leon Hess. Mr. John B. Hess has sole voting power over the stock held by this trust and shares dispositive power over such stock with Messrs. Brady, Kean and Goodwillie.
- (c) This amount includes 8,817,802 shares held by a limited partnership. Messrs. Hess, Brady, Kean and Goodwillie serve on the management committee of the general partner of this limited partnership and share, inter alia, voting and dispositive power with respect to shares held by the limited partnership.
- (d) This amount includes 6,436,881 shares held by the Hess Foundation, Inc. of which Messrs. Hess, Kean and Goodwillie are directors and as to which Mr. Hess has sole voting power and shares dispositive power with Messrs. Kean and Goodwillie.
- (e) This amount includes:
 - 1,788,041 shares owned directly by Mr. Hess, as to which he has sole voting and dispositive power;



- 28,753 shares held by a family liability company controlled by Mr. Hess, as to which Mr. Hess has sole voting power and dispositive power;
- 951,186 shares underlying options to purchase common stock, as to which Mr. Hess has no voting or dispositive power until they are acquired upon exercise of the options;
- 62,479 shares vested in the name of Mr. Hess under the employees' savings plan as to which he has sole voting and dispositive power;
- 1,008,401 shares held by a trust for the benefit of Mr. Hess, of which he and Mr. Goodwillie are co-trustees, as to which Mr. Hess has sole voting power and shares dispositive power with Mr. Goodwillie;
- 252,509 shares held by six trusts of which Mr. Hess is co-trustee. 121,383 shares of these shares as to which
 Mr. Hess has sole voting and shares dispositive power with Mr. Goodwillie; 65,466 shares representing shares of
 common stock issuable upon conversion of the company's mandatory convertible preferred stock, as to which upon
 conversion of the preferred stock, Mr. Hess will have sole voting power and share dispositive power with Mr. Goodwillie;
 and the remaining 65,660 shares as to which he shares voting and dispositive power;
- 2,371,878 shares held by Mr. Hess' siblings or their children, or by trusts for the benefit of Mr. Hess' siblings or their children, as to which Mr. Hess has sole voting power pursuant to shareholders agreements among Mr. Hess and his siblings or their children and as to 973,319 shares of which he shares dispositive power pursuant to a shareholder's agreement among Mr. Hess and a sibling and others. 100,000 of these shares (representing less than 0.1% of Hess common stock outstanding) have been pledged by certain of the trusts. Mr. Hess is not a trustee of these trusts and has no financial or economic interest in the shares pledged by the trusts;
- 1,008,402 shares held by a trust for the benefit of Mr. Hess' sibling, of which Mr. Hess has sole voting and shared dispositive power;
- 2,885,946 shares held by trusts as to which Mr. Hess has sole voting power. 1,674,237 of these shares (representing 0.5% of Hess common stock outstanding) have been pledged by certain of the trusts. Mr. Hess is not a trustee of these trusts and has no financial or economic interest in the shares pledged by the trusts; and
- 218,222 shares beneficially owned by Mr. Hess, which represent shares of common stock issuable upon conversion of the company's mandatory convertible preferred stock; as to which Mr. Hess will have sole voting and dispositive power upon conversion.
- (f) This amount includes 112,248 shares held directly by Mr. Brady, as to which he has sole voting and dispositive power. This amount also includes 4,983 shares held by a trust of which Mr. Brady is a co-trustee as to which Mr. Brady shares voting and dispositive power.
- (g) This amount includes 39,458 shares held directly by Mr. Kean, as to which he has sole voting and dispositive power.
- (h) This amount includes (w) 392,220 shares over which The Vanguard Group has sole voting power, (x) 29,803,153 shares over which The Vanguard Group. has sole dispositive power, (y) 57,903 shares over which The Vanguard Group has shared voting power and (z) 432,421 shares over which The Vanguard Group has shared dispositive power.
- (i) This amount includes (y) 24,513,681 shares over which Blackrock, Inc. has sole voting power and (z) 27,149,855 shares over which BlackRock, Inc. has sole dispositive power. The shares are held by subsidiaries of Blackrock, Inc.
- (j) This amount includes (y) 8,382,502 shares over which T. Rowe Price Associates, Inc. has sole voting power and (z) 22,865,123 shares over which T. Rowe Price Associates, Inc. has sole dispositive power.
- (k) This amount includes (y) 8,862,279 shares, including 96,000 shares issuable upon exercise of options, held by Elliott Associates, L.P., which has sole voting and dispositive power with respect to such shares and (z) 12,557,021 shares, including 204,000 shares issuable upon exercise of options, collectively held by Elliott International, L.P. and Elliott International Capital Advisors, Inc., both of which share voting and dispositive power of such shares.
- (I) This amount includes (y) 7,858,839 shares, collectively held by Wellington Management Group LLP, Wellington Group Holdings LLP, Wellington Investments Advisors Holdings LLP, all of which have shared voting power and (z) 17,577,770 shares, collectively held by Wellington Management Group LLP, Wellington Group Holdings LLP and Wellington Investment Advisors Holdings LLP, all of which have shared dispositive power.

Ownership of Equity Securities by Management

The table below sets forth as to each director, nominee and named executive officer, and all directors, nominees and executive officers as a group, information regarding their ownership of equity securities of the company on March 8, 2018. The persons listed below have sole voting and investment power as to all shares indicated except as set forth in the footnotes to the table. Where no information appears in the column "Percent of outstanding shares of common stock owned," the securities held represent less than 1% of the common stock outstanding.

Name	Total number of shares beneficially owned and nature of beneficial ownership(a)	Percent of outstanding shares of common stock owned	Of total number of shares beneficially owned, number of option shares
Rodney F. Chase	52,101	_	_
Terrence J. Checki	14,639	_	_
Leonard S. Coleman	8,096	_	_
Timothy B. Goodell	319,931	_	216,873
John B. Hess	35,909,537(b)	11.50	951,186
Gregory P. Hill	337,629	_	254,451
Edith E. Holiday	51,004	_	_
Risa Lavizzo-Mourey	39,803	_	_
Marc S. Lipschultz	7,247	_	_
David McManus	26,593	_	_
Kevin O. Meyers	24,534	_	_
James H. Quigley	18,054	_	_
Fredric G. Reynolds	32,101	_	_
John P. Rielly	543,335	_	205,473
William G. Schrader	19,101	_	_
Michael R. Turner	227,085		124,790
All directors and executive officers as a group (19 persons)	37,837,733	12.09	1,836,827

⁽a) These figures include 62,479 shares vested in the name of Mr. Hess, 4,525 shares vested in the name of Mr. Rielly and 67,004 shares vested for all executive officers and directors as a group under the employees' savings plan as to which these individuals and the group have voting and dispositive power. These amounts also include 21,150 shares held in escrow under Hess Corporation's long-term incentive plans for Mr. Goodell, 49,967 shares held in escrow under these plans for Mr. Hill, 21,150 shares held in escrow under these plans for Mr. Rielly, 33,803 shares held in escrow under these plans for Mr. Turner, and 194,743 shares held in escrow under these plans for all executive officers and directors as a group. As to these shares, these individuals and the group have voting power but not dispositive power. Holders of stock options do not have the right to vote or any other right of a stockholder with respect to shares of common stock underlying such options until they are exercised. These amounts also include 1,901 shares beneficially owned by Ms. Holiday, 218,222 shares beneficially owned by Mr. Hess, 4,364 shares beneficially owned by Mr. McManus and 1,901 shares beneficially owned by Dr. Meyers, which represent shares of common stock issuable upon conversion of the company's mandatory convertible preferred stock.



⁽b) See footnotes (b), (c), (d) and (e) to the table under the caption "Ownership of Voting Securities by Certain Beneficial Owners."

Director Compensation

The following table shows compensation for services rendered by our non-employee directors during 2017.

Name	Fees Earned or Paid in Cash (\$)	Stock Awards(a) (\$)	All Other Compensation(b) (\$)	Total (\$)
Chase, Rodney F	150,000	175,050	1,115	326,165
Checki, Terrence J.	130,000	175,050	132	305,182
Coleman, Leonard S.	118,489	175,050	10,941	304,480
Holiday, Edith E.	130,000	175,050	132	305,182
Lavizzo-Mourey, Risa	130,000	175,050	132	305,182
Lipschultz, Marc S.	115,659	175,050	10,941	301,650
McManus, David	125,000	175,050	132	300,182
Meyers, Kevin O.	145,000	175,050	1,115	321,165
Mullin III, John H.	56,428	58,693	557	115,679
Quigley, James H.	310,000	175,050	21,750	506,800
Reynolds, Fredric G.	160,000	175,050	1,115	336,165
Schrader, William G.	140,000	175,050	1,115	316,165

- (a) Stock awards consist of 3,403 common shares granted to non-employee directors on February 28, 2017, which were fully vested on the grant date. The aggregate grant date value for 2017 stock awards was computed in accordance with Financial Accounting Standards Board Accounting Standards Codification Topic 718 ("ASC 718"). Mr. Mullin received pro-rated awards based on his departure on June 7, 2017 as director, which equaled 1,141 common shares.
- (b) Amounts in this column consist of annual life insurance premiums for each director and, (i) medical and dental benefits of \$10,809 for Messrs. Coleman and Lipschultz and \$21,618 for Mr. Quigley and, (ii) dental benefits of \$984 for Messrs. Chase, Meyers, Reynolds and Schrader and \$492 for Mr. Mullin.

Each director who was not an employee of the company or any of its subsidiaries receives an annual cash retainer of \$110,000 for membership on the board of directors and the independent chairman of the board receives an additional annual cash retainer of \$185,000. Directors receive an additional annual cash fee of \$25,000 for service on the audit committee and \$10,000 for service on each of the other committees of the board of directors on which such director serves. The chairperson of the audit committee receives an annual cash fee of \$30,000 and the chairperson of each of the other board committees receives an annual cash fee of \$15,000. Directors serving on the EHS subcommittee receive an additional annual cash fee of \$5,000 and the chairperson of the EHS subcommittee receives an annual cash fee of \$10,000. In addition, each non-employee director receives shares of fully vested common stock constituting approximately \$175,000 in value on the date of award. These awards are made from shares purchased by the company in the open market. For 2017, Messrs. Mullin, Coleman and Lipschultz received pro-rated board and committee retainers based on their length of service on the board and committees in 2017.

EXECUTIVE COMPENSATION

Compensation Discussion and Analysis

This Compensation Discussion and Analysis ("CD&A") explains the key elements of our executive compensation program and 2017 compensation decisions for our named executive officers ("NEOs"). The compensation and management development committee of our board of directors (the "compensation committee" or the "committee"), with input from its independent compensation consultant, oversees these programs and determines compensation for our NEOs.

For fiscal year 2017, our NEOs were:

- John B. Hess, Chief Executive Officer ("CEO")
- Gregory P. Hill, Chief Operating Officer and President of Exploration and Production ("COO")
- Timothy B. Goodell, Senior Vice President, General Counsel and Corporate Secretary
- John P. Rielly, Senior Vice President and Chief Financial Officer ("CFO")
- Michael R. Turner, Senior Vice President, Global Production

CD&A Table of Contents

Executive Summary	20
Compensation Actions in 2017	21
Compensation Actions in 2018 for the CEO	21
Summary of Business and Strategy	21
Corporate Performance	22
Summary of Hess' 2017 Executive Compensation Program	23
Pay Mix	23
Pay vs. Performance Alignment - Realizable Compensation	24
2017 Stockholder Engagement and Response to Low Oil Price Environment	25
Compensation Program Key Practices Promote Alignment with Stockholder Interests	25
Compensation Objective and Philosophy	26
2017 Total Direct Compensation	26
Peer Group	33
Process for Determining Compensation and Role of Compensation Consultants	33
Additional Information	33
Compensation Committee Report	36

Executive Summary

Our compensation program is focused on building long-term value in an industry where oil and gas reserves are depleted annually and a significant portion of financial and stock price performance, especially over shorter time periods, is driven by oil price and other macroeconomic factors over which management has limited, if any, control. It is critical we maintain and grow our resource base in a capital disciplined manner while ensuring our cost of production is low enough to generate returns for our stockholders in the current oil price environment. The board believes that our compensation program should set short-term targets that lead to long-term success and long-term targets based on shareholder returns, which we believe is the most effective measure of long-term value creation currently available. As a result, our annual incentive plan is designed to maintain an annual focus on management's day-to-day efforts on outcomes largely within its control, with a strong emphasis on formulaic enterprise results. Our long-term incentive plan focuses on longer term objectives, including stockholder value creation and alignment of management with stockholder interests.



Compensation Actions in 2017. In light of the commodity price environment, the compensation and management development committee took the following compensation actions:

Key Compensation Action	ns	Rationale
Salary	NEO salaries held flat since 2014 with one exception in 2017 for an increase in job responsibilities	Reviewed annually and consider: external
AIP Targets	NEO annual incentive plan ("AIP") target percentages held flat	market, internal equity, compensation philosophy, job responsibilities, experience level, and individual performance
2017 LTI Grants	CEO long-term incentive ("LTI") grant reduced by 10% from target	•
2017 AIP Payout	119.7%	Final enterprise performance results of annual goals; no adjustments for individual performance, which met or exceeded expectations
2015-17 PSU Payout	63%	Final 3 year relative Total Shareholder Return ("TSR") versus peers

The committee follows a rigorous target setting process each year to ensure the enterprise performance metrics of our annual incentive plan include challenging, yet attainable, targets for executives. The committee also considers a number of factors when determining appropriate individual AIP target percentages, including the executive's position within the company, his or her corresponding responsibilities, and the competitive annual incentive opportunity for similar positions in other companies in our industry. The committee will also assess the outcomes of the prior year in making its decision on the targets for the current year.

Compensation Actions in 2018 for the CEO. In early 2018, after a review of market reference pay levels and considering the actions taken to streamline the company through the sale of certain assets and cost reductions, the committee determined to reset our CEO's target LTI award beginning in 2018, reducing it by 21% to \$7.5 million. Based on the board's assessment of our CEO's performance versus his key performance initiatives, which met or exceeded expectations, the committee awarded him an LTI award at target of \$7.5 million.

Summary of Business and Strategy. Hess Corporation is a global Exploration and Production (E&P) company engaged in the exploration, development, production, transportation, purchase and sale of crude oil, natural gas liquids, and natural gas.

Our strategy is to grow our resource base in a capital disciplined manner, to move down the cost curve so we are resilient in a low oil price environment, and to be cash generative at a \$50 per barrel Brent oil price post-2020. To achieve this strategy, we moved aggressively in 2017 to focus our portfolio and divest higher-cost mature assets, resulting in total sales proceeds of \$3.4 billion. The proceeds from these asset sales have been earmarked for funding investments in our higher return, lower-cost growth assets in Guyana and the Bakken and returning value to stockholders.

As a result, our balanced portfolio benefits from low-cost, cash generating assets primarily in the Gulf of Mexico and Malaysia that provide a stable base of support to fund our long-term growth investments in Guyana and the Bakken. We will continue to evaluate our portfolio asset mix to deliver on our strategy and create value for our stockholders.

Corporate Performance. During 2017 we took significant steps to execute our strategy by divesting mature assets, sanctioning the first phase of the Liza development project in Guyana and increasing our resource base while keeping our capital and exploratory spending under budget, and maintaining a strong balance sheet. Our financial results continued to be impacted by lower crude oil and natural gas selling prices and we posted a net loss in 2017, the majority of which was non-cash impairments due to the lower oil price and asset sales. However, we pre-funded our highest return investments and remain committed to deliver on our strategy to be cash generative at a \$50 per barrel Brent oil price post-2020.

The enterprise performance metrics of our annual incentive program are designed to reward management for progress made against measurable goals that align with our overall company strategy. In 2017, the committee considered the progress made against each of these six metrics in determining executive compensation payouts:

Our Strategy

Our strategy is to:

- Grow our resource base in a capital disciplined manner
- Move down the cost curve so we are resilient in a low oil price environment
- Be cash generative at a \$50 per barrel Brent oil price post-2020

Production

Brought North Malay Basin online safely, on time and under budget; maintained strong production in Bakken

Capital and Exploratory Spend

Managed down capital while still delivering key milestone projects and achieving exploration success

Cash Return on Capital Employed

Net cash provided by operating activities increased 19% compared to 2016

Environment, Health & Safety

Bolstered asset integrity, reduced Severe Environment Incident Rate by 38% and achieved lowest Total Recordable Incident Rate in a decade

Exploration Resource Additions

5 successful wells on the Stabroek Block in Guyana nearly tripled gross recoverable resources compared to year-end 2016

Controllable Operated Cash Costs

Reduced cash operating costs by approximately \$1.30 per barrel

	Production	Controllable Operated Cash Costs	Cash Return on Capital Employed	Capital and Exploratory Spend	Exploration Resource Additions	Environment, Health and Safety
Grow our resource base in a capital disciplined manner			✓	✓	✓	We believe that EHS practices
Move down the cost curve so we are resilient in a low oil price environment		✓	✓		✓	create value for our stockholders and help position
Be cash generative at a \$50 per barrel Brent oil price post-2020	✓	√	√	✓	✓	us to continuously improve business performance



Summary of Hess' 2017 Executive Compensation Program

Compensation Philosophy

Competitive Pay Levels. Generally, we target total direct compensation (salary, annual incentive and long-term incentives) within a competitive range of market median.

Individual Performance Rewarded. Sustained performance may be recognized in individual pay components, and pay will vary above or below target based primarily on enterprise and, to a lesser degree, individual performance outcomes.

Balanced Focus on Controllable Outcomes and Value Creation. In our industry, the macroeconomic environment and oil prices have a significant impact on our financial results and stock price performance. As a result, our annual incentive plan (AIP) is designed to maintain an annual focus on management's day-to-day efforts on outcomes largely within its control, with a strong emphasis on formulaic enterprise results. Our long-term incentive (LTI) plan focuses on longer term objectives, including stockholder value creation and alignment of management with stockholder interests.

Long-term Orientation. LTI are delivered using different types of awards to balance both absolute stock price performance and stock price performance relative to peers, over varying time horizons and retention considerations.

Stockholder Alignment. Mix of long-term awards is heavily performance-contingent (80% to 100%), based on grant date target value, aligning management with the long-term stockholder experience.

Compensation Element

2017 Result Base salaries for our NEOs held flat since 2014, with

Base salary

Fixed rate of pay

one exception in 2017 for increased job responsibilities

AIP

- Payout from 0%-200% of target
- Payout based on enterprise performance factor (0%-175% of target) and an individual performance modifier of 0% to +25% of target

LTI

- 60% Performance Share Units ("PSUs") (70% for CEO); payout from 0%-200% of target
- 20% Stock Options (30% for CEO); stock price must appreciate for any value to be realized
- 20% Restricted Stock (0% for CEO); vesting occurs ratably over three years

Enterprise result was 119.7% of target

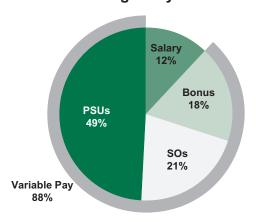
 Individual modifiers for all NEOs resulted in no adjustment to enterprise results, as described on pages 28 to 31

Reduced CEO's 2017 LTI award by 10% from target; other NEOs received target-level LTI awards

- PSUs at-risk based on three-year relative TSR performance compared to peers
- Payout of PSUs for the 2015-17 performance period was 63% of target, given our relative TSR performance

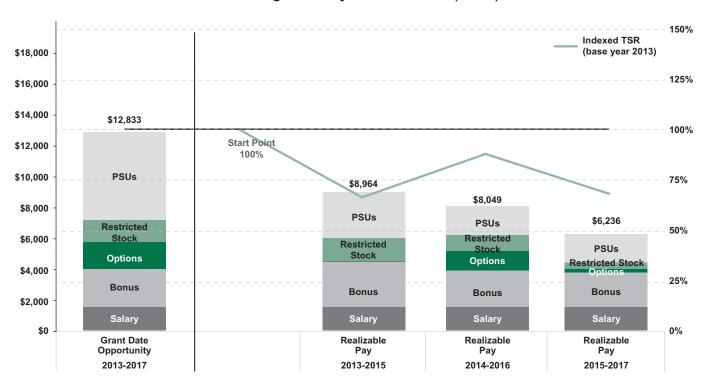
Pay Mix. The majority of NEO compensation is variable and performance-based. For our CEO and other NEOs, approximately 90% and 80%, respectively, on average, of 2017 target total direct compensation was variable. Variable pay directly ties each NEO's pay to company performance outcomes, including financial results, operational results, strategic initiatives, and stock price performance. Beginning in 2016, the committee focused Mr. Hess' long-term incentive mix on a combination of PSUs and stock options, making 100% of his long-term incentive compensation performance-contingent and further aligning Mr. Hess' total compensation to the company's long-term performance.

CEO Target Pay Mix 2017



Pay vs. Performance Alignment - Realizable Compensation. A comparison of realizable pay to target pay, based on the grant date opportunity, and TSR illustrates how performance outcomes have impacted pay over time. The graph below shows the average realizable pay of the CEO for each of the three-year periods ending December 31, 2015, 2016 and 2017 and the correlation with the indexed TSR of Hess common stock. As shown below, realizable CEO compensation is sensitive to TSR, thereby illustrating meaningful alignment with stockholder interests.

Average CEO Pay vs Indexed TSR (\$000s)



- (1) Grant date opportunity reflects the average of salary, target cash bonus, and grant date fair market value of equity awards, as reported in the Grants of Plan-Based Awards table on page 38, for each respective year.
- (2) Realizable pay reflects the average of salary, actual cash bonus, and the intrinsic value of stock options, the market value of restricted stock, and the market value of PSUs (tracking actual performance), in each case awarded in each of these three-year periods. Stock options, restricted stock, and PSUs are valued at year end 2015, 2016 and 2017 closing prices of common stock.
- (3) For more information on total compensation as calculated under SEC rules, see the narrative and notes accompanying the Summary Compensation Table on page 37. The amounts reported as realizable compensation differs substantially from the amounts reported as total compensation in the Summary Compensation Table and is not a substitute for those amounts.



2017 Stockholder Engagement and Response to Low Oil Price Environment

At our 2017 annual meeting of stockholders, over 96% of votes present and entitled to vote supported Hess' executive compensation program, in-line with stockholder support for the three prior years. In addition, we regularly engage stockholders to ensure we fully understand the factors they consider to be the most important when evaluating our executive compensation program. During 2017, our CEO and other members of senior management, at times accompanied by our independent chairman, conducted a broad outreach effort which included meetings with more than 300 institutional investors representing, in the aggregate, approximately 70% of our outstanding shares. The purpose of our stockholders engagement is to discuss and solicit stockholder views on our strategy, business plan, corporate governance and other matters of concern, including executive compensation.

Over the last several years, the committee implemented a number of changes to our compensation program based on feedback we received and to align with the low oil price environment and our stockholders' interests:

2014

Increased performancecontingent component of NEOs' LTI awards from 50% to 80% and added cash return on capital employed as an AIP performance metric

2015

Eliminated restricted stock from CEO's LTI mix, making 100% of CEO LTI performance-contingent

2016

Applied negative discretion on AIP payouts of 26% and reduced grant date values of LTI awards for NEOs by 15% from 2015 levels

2017

Reduced the size of CEO's LTI grant by 10% from target

2018

Reset CEO LTI target award going forward to reflect portfolio changes - reduced by \$2 million (-21%)

Compensation Program Key Practices Promote Alignment with Stockholder Interests

Key executive compensation practices are summarized below. We believe these practices promote close alignment with the interests of our stockholders.

What We Do

- Directly link pay to performance outcomes, operational results and stockholder returns
- Engage in ongoing dialogue with stockholders to incorporate feedback into our compensation programs
- Target total direct compensation (base salary / annual incentive / long-term incentives) within a competitive range of market median
- Use a structured approach to CEO performance evaluation and related compensation decisions
- Maintain a cap on CEO incentive compensation payments
- Emphasize a culture of safety (a weighted metric in the bonus program for all employees)
- Maintain stock ownership guidelines for senior executives

- Design compensation plans with provisions to mitigate undue risk
- Double-trigger change-in-control severance benefits
- Maintain a compensation clawback policy, which includes recoupment and forfeiture provisions
- Have an anti-hedging policy and an anti-pledging policy for all executives
- Employ best-practice share counting and review share utilization annually
- ✔ Provide de minimis perquisites for executives
- Offer executives the same health and welfare benefit and savings plans as other salaried employees
- Devote significant time to management succession and leadership development efforts
- Retain an independent compensation consultant to advise the committee

What We Don't Do

- No employment contracts for NEOs
- No payment of dividends or dividend equivalents on unearned restricted stock or PSUs
- No excise tax gross-ups in new change-in-control agreements since 2010
- No re-pricing of underwater stock options without stockholder approval
- No excessive severance or change-in-control benefits



Compensation Objective and Philosophy

Compensation Objective. The objective of our executive compensation program is to attract and retain talented executives and motivate them to achieve our business goals through a combination of cash and stock-based compensation. The principal elements of an executive's total compensation consist of base salary, annual incentive, and long-term incentives.

We are focused on building long-term value in an industry where a significant portion of financial and stock price performance, especially over shorter time periods, is driven by oil price and other macroeconomic factors over which management has limited, if any, control. The board believes that the compensation program should set short-term targets that lead to long-term success and long-term targets based on total shareholder returns, which we believe to be the most effective measure of long-term value creation currently available.

We also review other elements of compensation, including retirement benefits, health and welfare plans and other benefits offered to employees generally in order to evaluate the entire compensation package offered to executives.

Compensation Philosophy. Our compensation program is designed to provide competitive pay to executives, reward for individual and company performance, and maintain a long-term orientation that aligns with stockholder interests. The annual incentive plan emphasizes formulaic enterprise results with a focus on measures largely within management's control that reflect the core operating functions throughout the business cycle. The long-term incentives balance absolute stock price performance and stock price performance relative to peers, and is designed to support our long-term business strategy, serve as a retention tool and align employees with stockholder interests.

Generally, we target total direct compensation (salary, annual incentive and long-term incentives) within a competitive range of market median. Sustained performance may be recognized in individual pay components, and pay will vary above or below target based primarily on actual enterprise performance and, to a lesser degree, individual performance. Variations in total direct compensation among the NEOs reflect differences in competitive pay for their respective positions as well as the size and complexity of the groups or functions they oversee, the performance of those groups or functions, and individual performance. The committee also considers market conditions in our industry when making compensation decisions.

2017 Total Direct Compensation

We structure NEO total direct compensation so that the majority is delivered in the form of long-term incentive awards in order to provide incentives to work toward growth of long-term profitability that will enhance stockholder returns. We also structure NEOs' cash compensation so that a significant portion is at risk under the company's annual incentive plan, payable primarily based on enterprise results, and to a lesser degree individual performance. We further detail each component of total direct compensation below.

Base Salary. We review base salaries annually, but we do not necessarily make adjustments to NEO salaries each year. In determining base salary levels for executive officers, the committee considers the following qualitative and quantitative factors: job level and responsibilities, relevant experience, individual performance, recent corporate and business unit performance, internal equity and our objective of paying competitive total direct compensation if performance is met.

From time to time base salaries may be adjusted other than as a result of an annual review in order to address competitive pressures or in connection with a promotion. Given the difficult oil price environment, we have held salaries flat for our NEOs since 2014, other than Mr. Turner. In 2017, we increased Mr. Turner's salary to recognize the increased scope of his job responsibilities from Senior Vice President, Onshore to Senior Vice President, Global Production.



		Salary		
Name	2017	2016	% Increase 2016-2017	
Hess, John B. CEO	\$1,500,000	\$1,500,000	0.0%	
Hill, Gregory P. COO & President of E&P	\$1,100,000	\$1,100,000	0.0%	
Goodell, Timothy B. SVP, General Counsel & Corporate Secretary	\$ 750,000	\$ 750,000	0.0%	
Rielly, John P SVP & Chief Financial Officer	\$ 775,000	\$ 775,000	0.0%	
Turner, Michael R. SVP, Global Production	\$ 625,000	\$ 575,000	8.7%	

Annual Incentive Plan. We establish an annual incentive target for each executive officer based upon his or her position within the company, corresponding responsibilities and competitive annual incentive opportunity for similar positions in other companies in our industry. Payouts are in cash and may range from 0% to 200% of the target annual incentive opportunity based on actual enterprise and individual performance outcomes. Annual incentive target percentages for our NEOs and other senior executives have generally been held flat over the last three years. In 2016, we increased Mr. Turner's annual incentive target percentage from 50% to 60% due to the increased scope of his job responsibilities.

	2017 Annual Incentive Plan Opportunity (\$)					
Name	Minimum (0% of target)	Target (100% of target)	Maximum (200% of target)			
Hess, John B. CEO	\$0	\$2,250,000 (150% of salary)	\$4,500,000			
Hill, Gregory P. COO & President of E&P	\$0	\$1,430,000 (130% of salary)	\$2,860,000			
Goodell, Timothy B. SVP, General Counsel & Corporate Secretary	\$0	\$700,000 (93% of salary)	\$1,400,000			
Rielly, John P. SVP & Chief Financial Officer	\$0	\$700,000 (90% of salary)	\$1,400,000			
Turner, Michael R. SVP, Global Production	\$0	\$375,000 (60% of salary)	\$ 750,000			

2017 AIP Design. Our annual incentive program is designed to motivate and reward executives for achieving the key business objectives that drive Hess' long-term value creation. In our industry, the macroeconomic environment and oil prices have a significant impact on our financial results and stock price performance. As a result, our AIP is designed to focus management's day-to-day efforts on outcomes largely within its control. The AIP payout for executive officers is primarily determined based on enterprise performance results that align with the company's business strategy.

2017 Enterprise Metrics	Weighting
Environment, Health & Safety ("EHS")	20%
Production	20%
Capital and Exploratory Spend	20%
Controllable Operated Cash Costs	20%
Cash Return on Capital Employed	10%
Exploration Resource Additions	10%
Total	100%

Payouts under the AIP depend on enterprise performance results, and payouts can range from 0% to 175% of target. An individual performance multiplier can reduce the annual incentive payout down to zero or increase it by up to 25% of target based on actual individual performance results measured against pre-defined individual performance goals. There will be no payout associated with an enterprise metric if the threshold level for the metric is not achieved. The payout is capped at 200% of the target award.

The enterprise performance metrics are selected each year to reflect the core operating functions of our management team through the business cycle, and are approved by the committee. The metrics provide a balance of annual and long-term objectives for the business, as described below:

- Environment, Health and Safety: Direct inclusion in our AIP underscores the importance of sustainability, health and safety and its integration into our strategy and operations.
- **Production and Operated Cash Costs** tie to our annual financial results. The management team is incentivized to hit or exceed production goals but not at the expense of profitability or safety.
- Capital Spend, Exploration Resource Additions and Cash Return on Capital Employed primarily tie to our
 future results. In the offshore industry, it takes several years from the exploration of a resource to the generation of
 revenue. The board believes combining incentives for growing the resource base while also requiring adherence to
 a set capital budget with an emphasis on Cash Return on Capital Employed, properly incentivizes management to
 grow our resource base without over-spending to achieve a short-term target.

ILLUSTRATION OF 2017 AIP DESIGN

Target Cash Incentive Opportunity
(\$)

Enterprise Performance Payout Range:

0%-175% of target

X

Individual Performance Modifier
(0% - 114%)

Enterprise Performance (\$)

Actual Cash Incentive Awards. The following table shows actual performance as a percent of target based on the 2017 results for each component of the AIP, and the actual cash incentive award for each NEO. The following discussion explains how the payouts for each component were determined.

Name	2017 Target Cash Incentive Opportunity	X 2017 Enterprise Performance as % of Target	X 2017 Individual Performance Modifier	= Combined	2017 Actual Cash Incentive Award
Hess, John B. CEO	\$2,250,000	119.7%	No adjustment		\$2,693,300
Hill, Gregory P. COO & President of E&P	\$1,430,000	119.7%	No adjustment		\$1,711,700
Goodell, Timothy B. SVP, General Counsel & Corporate Secretary	\$ 700,000	119.7%	No adjustment		\$ 837,900
Rielly, John P. SVP & Chief Financial Officer	\$ 700,000	119.7%	No adjustment		\$ 837,900
Turner, Michael R. SVP, Global Production	\$ 375,000	119.7%	No adjustment		\$ 448,900

Rigorous Target Setting for Enterprise Performance Metrics. The committee follows a rigorous target setting process each year to ensure the annual incentive plan includes challenging, yet attainable targets for executives. The enterprise metrics are selected each year to reflect the core operating functions of our management team through the business cycle.

The transformation of our portfolio over the last several years, and more recently our significant divestments, are considered among other factors when setting targets. Given the challenges of the broader industry environment and the evolution of our portfolio, comparing changes in target levels on a year-over-year basis is not representative of the level of difficulty in achieving these targets. The committee relied on a thorough process and believes that targets for 2017 were set with sufficient rigor to create the proper incentives for the executive team for each of the enterprise performance metrics.



2017 Enterprise Performance Metrics. The following table details our 2017 goals for enterprise performance metrics and actual results.

2017 Metric	Rationale for Use	2017 Threshold /Target/ Maximum	2017 Result	Metric Payout
Environment, Health & Safety (4 measures)	 Protects employees, contractors, communities, reputation and ensures safe operations 	Varies by measure ⁽¹⁾		131%
Production	Aligned to growthPrimary output of E&P investments	294/299/304 (MBOEPD)	295	46%
Capital and Exploratory Spend	Aligned to sustainability and profitability	\$2,449/\$2,332/\$2,216 (\$MM)	\$2,168	175%
Controllable Operated Cash Costs	Management of expenses to maximize cash marginControllable component of cash margin	\$1,321/\$1,258/\$1,195 (\$MM)	\$1,253	107%
Cash Return on Capital Employed	Measure company's use of capital	5.2/8.1/11.0 (%)	8.3%	104%
Exploration Resource Additions	 Aligned to sustainability Aligned to growth	67%/Budget/133% ⁽²⁾	Maximum	175%
(1) Includes 4 measures (e	Total:	119.7%		

high potential incident rate for safety and environmental, and asset integrity assessments.

2) Accounting for a target weighting of 10% of the overall enterprise metrics, target performance goal reflects risked in

2017 Enterprise Performance Summary. Production in 2017 was below target due in part to the unplanned shutdown of the non-operated Enchilada platform in the Gulf of Mexico in the fourth quarter, which shut-in 30,000 barrels of oil equivalent per day and had a net annual impact of approximately 4,000 barrels of oil equivalent per day for 2017. The operator of the Enchilada platform continues to work to bring the asset back online. In 2017, we also completed the sale of assets with average production of approximately 60,000 barrels of oil equivalent per day.

The company's Controllable Operated Cash Costs and Cash Return on Capital Employed continued to perform in-line with expectations as the cost cutting program and efficient operations delivered in-line margins. Environment, Health and Safety, which includes 4 equally weighted measures, remain a core focus of management and we delivered ahead of expectations on three of the four measures. We reduced our severe environmental incident rate by 38% compared to 2016, completed all remaining asset integrity assessments and implemented all outstanding Integrity Critical Equipment (ICE) performance standards. Although the severe safety incident rate was higher than target due to incidents in early 2017, management's response measures were effective and performance improved in the second half of the vear.

Exploration Resource Additions far exceeded the target goal and paid out at the maximum level, driven by our exploration success in Guyana, where we drilled five successful exploration and appraisal wells and nearly tripled the estimated resource size since year-end 2016. The company was able to achieve this higher than expected resource growth in an efficient manner, as Capital and Exploratory Spend came in well below budget. Our targets for Capital and Exploratory Spend were higher in 2017 reflecting our increased budget for additional planned activity at our growth assets in the Bakken and Guyana.

The committee maintains discretion to reduce the AIP payouts below achievement levels and recognizes that the company's stock price performance during 2017 was below expectations. However, the committee believes that management performed above expectations with respect to the aspects of the business that are most under their control and that a payout in-line with the formulaic AIP determination was appropriate. Further, the PSUs covering the 2015 to 2017 performance period under our LTIP, which comprise a much greater portion of our NEOs' total compensation than the AIP, paid out at 63% of target. As a result, the committee believes the AIP payout was appropriate as management was rewarded for achieving the one-year milestones that will deliver value over the long-term, but received below target total compensation in-line with stock price performance.

Assessment of Individual Performance. We assess individual performance-based on goals set at the beginning of each year, specific to each NEO. Following year-end, achievement of these pre-defined performance goals is assessed. The CEO conducts performance reviews for his direct reporting NEOs and makes compensation recommendations to the committee based on these reviews, with the committee making the final award determination. The cumulative assessment against these objectives for each NEO determines the modifier used (if any) to influence

⁽²⁾ Accounting for a target weighting of 10% of the overall enterprise metrics, target performance goal reflects risked, net entitlement volumes for wells drilled in 2017. Performance above target required exceptional results and caused a payout above target.

the final payout of their annual incentive award. The target LTI value for any NEO can be adjusted down to zero or increased by up to 25%, given the result of each individual performance assessment. This review can also influence the grant date dollar value of LTI compensation and base salary adjustments for the subsequent year.

The committee chairperson and chairman of the board facilitate a process with the full board of directors to review the CEO self-assessment of prior year performance and discuss specific feedback on that performance against pre-established operational, financial and organizational performance objectives. Upon review of this collective feedback, the committee makes CEO award determinations for base salary increases, annual incentive awards and long-term incentive award dollar values. Other considerations by the committee in the compensation determinations include external market reference points and overall enterprise and share price performance.

In March 2017, the committee approved the performance objectives for our CEO and other NEOs. None of the objectives had specific weighting. Each objective is intended to be used together with other information the committee determines relevant to develop a holistic evaluation of individual performance. In the first quarter of 2018, the committee evaluated 2017 performance for each NEO against the approved performance objectives and in light of external market trends and enterprise performance. For Mr. Hess, the committee conducted the process described above, reviewed and considered his 2017 performance self-assessment, collectively discussed feedback on the performance objectives outlined below and concluded that his 2017 performance met or exceeded expectations.

Performance vs. Goals for our Chief Executive Officer

Strategic Initiatives

- · High-graded the portfolio, completing asset sales of \$3.4 billion that exceeded timing and value expectations
- Sanctioned the first phase of a planned multiphase development of the Liza Field
- Drilled 5 successful exploration and appraisal wells on the Stabroek Block in Guyana, nearly tripling estimated resource size compared to year-end 2016; Acquired interests in additional exploration prospects in the Guyana Basin
- · Successfully completed upsized initial public offering of Hess Midstream Partners LP common units
- Brought North Malay Basin online on schedule and under budget; progressed Stampede towards first oil in Jan. 2018
- · Initiated organizational restructuring to drive efficiency and reduce costs

Annual Operations and Financial Goals

- · Significantly exceeded reserve replacement and exploration resource addition goals
- · Delivered capital and exploratory spend and cash cost under budget
- Bakken production of 105,000 boepd was at upper end of target; total production was at low end of range due to a fire at a non-operated platform in the Gulf of Mexico

Environment, Health, Safety & Sustainability

- Environment, Health and Safety results generally exceeded expectations, with significantly lower severe environmental incident and total recordable incident rates compared to prior years; severe safety incidents were higher than target but mitigations were effective and performance improved in the second half of 2017
- Hess's sustainability practices continue to be recognized by third-party organizations; Hess earned leadership status in CDP's 2017 Global Climate Analysis, the only U.S. oil and gas producer to do so

Corporate Reputation and Relationship Building

- Advanced Hess' interests as a spokesperson for the industry, including speaking at CERAWeek and PIRA's Executive Energy Conference and conducted numerous interviews with trade media about industry challenges
- · Maintained robust dialogue with investors and participated in over 100 investor meetings
- · Maintained strong relationships with key industry CEOs and government officials on corporate and industry issues

Messrs. Hill, Goodell, Rielly and Turner contributed to the positive outcomes listed above. In addition, specific to each individual, the committee considered, among other things, the items listed below for each individual, as well as input from the CEO and other members of the board of directors.

Mr. Hill delivered key business targets and major milestones set forth in his performance goals. He completed the strategic portfolio review process, stewarded the sale of specific assets, restructured the organization to fit the newly designed portfolio, achieved our lowest TRIR rate in a decade and delivered significant cost reductions across multiple areas. Mr. Hill was also instrumental in orchestrating our reported exploration successes in Guyana and represented the company at various investor and industry conferences.



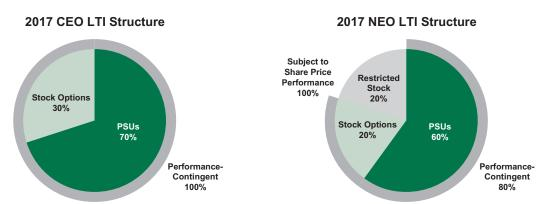
Mr. Goodell delivered key business targets as set forth in his performance goals. He was instrumental in negotiating the asset sales during the year and oversaw the legal function's activities in the successful initial public offering of Hess Midstream Partners LP. Mr. Goodell is also responsible for our legal strategy regarding global compliance, governance and litigation matters.

Mr. Rielly delivered key business targets as set forth in his performance goals. He played a critical role in the portfolio changes and ensuring long-term financial prudence in regard to risk, balance sheet and operational and financial efficiencies. He worked extensively on our cost reduction efforts, stockholder engagement activities and the announced share repurchase program.

Mr. Turner assumed the role of Senior Vice President, Global Production in early 2017 and delivered on the key business targets as set forth in his performance goals. He achieved milestone performance in the areas of global safety, environment and other key operational measures related to our offshore and onshore operations.

After reviewing the 2017 pre-defined individual performance goals in light of the overall enterprise financial performance, the committee made no individual adjustment to annual incentive payments for any of the NEOs. The committee determined this action was appropriate considering the company having a strong year of value creating portfolio and organizational changes and each individual exceeding individual performance expectations.

LTI Program Structure. Long-term incentive compensation is an important tool to drive behavior that supports our long-term business strategy. LTI compensation is also an important retention tool and aligns employee interests with stockholder interests. As a result, LTI compensation represents the largest portion of each executive officer's target total direct compensation package. When determining the appropriate mix of LTI awards, the committee considers the typical time horizons of investment decisions for Hess' business and industry, the current commodity price environment, the current performance metric for PSUs and market practice. For 2017, the committee determined to maintain the long-term incentive mix for Mr. Hess, which links 100% of his target LTI compensation to performance. As a result, 70% of Mr. Hess' target LTI award was in the form of PSUs and 30% in the form of stock options. The committee also maintained the LTI mix for the company's other NEOs for 2017. For such NEOs, 80% of the target LTI compensation was performance-contingent, with 60% in the form of PSUs, 20% in the form of stock options and the remaining 20% in the form of restricted stock.



Payout of PSUs is contingent upon the company's TSR compared with that of our peer companies, identified on page 33, over a three-year period. In addition, our TSR must be positive during the three-year performance period for payout to exceed target, even if the company outperforms peers. Use of stock options, which remain exercisable for ten years, is supported by the company's capital intensive industry, where the time horizon for investment decisions often extends over many years. Stock options, which only provide value upon absolute stock price appreciation, also reinforce a balance between relative and absolute stock price performance goals, given that the PSU payout is primarily based on relative TSR. Use of restricted stock promotes retention and aligns long-term interests of employees and stockholders.

2017 Grant Levels. The committee reduced the CEO's aggregate grant date value of LTI awards by 10% from target and approved grants at target for the other NEOs.

2018 Grant Level for CEO. In early 2018, after a review of market reference pay levels and considering the actions taken to streamline the company through the sale of certain assets and cost reductions, the committee determined to

reset our CEO's target LTI award beginning in 2018, reducing it by 21% to \$7.5 million. Based on the board's assessment of our CEO's performance versus his key performance initiatives, which met or exceeded expectations, the committee awarded him an LTI award in 2018 at target of \$7.5 million.

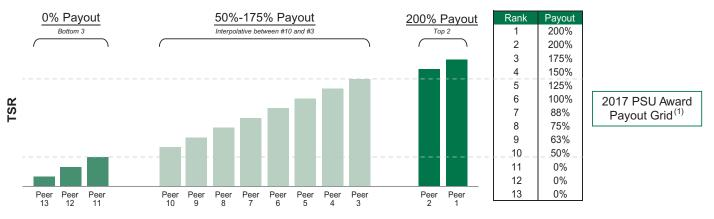
Timing of LTI Awards. In general, awards of restricted stock, stock options and PSUs to the NEOs are made in early March after our financial statements have been audited by our independent public accountants. However, the committee retains discretion to vary the timing of awards as it deems appropriate.

Terms of LTI Awards. Restricted stock awards and stock options vest ratably over a three-year period from the date of grant and stock options remain exercisable until ten years after the date of grant. PSUs, if earned, vest after the three-year performance period. We believe these vesting periods are appropriate and are generally consistent with market practice. Generally, all our awards are subject to continued employment.

Shares of restricted stock are entitled to dividend equivalents if and when paid on shares of common stock. Dividends accrued on shares of restricted stock are paid upon vesting. To the extent earned, performance share units will be paid in shares of common stock which will vest and be issued following the end of the performance period. Dividend equivalents for PSUs will only be paid out on earned PSUs, after the performance period.

Value of LTI Awards. We aim to provide long-term incentive awards such that together with total cash compensation, target total direct compensation is within a competitive range of market median. Compensation is intended to vary based on company and individual performance outcomes. The committee bases individual award levels on comparative market data for the executive's position, award levels of comparably-situated executives, and an assessment of individual potential and sustained performance. In making awards to any individual, the committee does not consider his or her gains made, or failure to achieve gains, on prior restricted stock, stock option or performance share unit awards.

The chart below reflects the payout matrix for the 2017 PSU awards. In defining the PSU payout schedule, the following guiding principles were used: for maximum payout, performance must be approximately top 15% versus our peers; for target payout, performance must exceed median; for threshold payout, approximately 25th percentile must be achieved and no payout is earned for performance below 25th percentile. In addition, as described above, payout can only exceed target if our TSR during the performance measurement period is positive.



(1) Includes Hess Corporation

2015 PSU Award Payout. The committee certified performance results with respect to the 2015 to 2017 performance period in February 2018 and determined that 63% of PSUs were earned with respect to the 2015 award to be paid out in 2018, illustrating close alignment with the company's stock performance relative to peers.

Peer Group

The committee reviews compensation data from a comparative group of oil and gas companies to ensure our compensation and benefit programs are competitive within our industry. For 2017, our peer group remained the same as 2016 and consisted of 12 companies, and were considered in relation to Hess' size and business strategy.

	2017 Peer Group – 12 Companies	
Anadarko Petroleum Corporation	Continental Resources, Inc.	Murphy Oil Corporation
Apache Corporation	Devon Energy Corporation	Noble Energy, Inc.
Chesapeake Energy Corporation	EOG Resources, Inc.	Occidental Petroleum Corporation
ConocoPhillips	Marathon Oil Corporation	Pioneer Natural Resources Co.

As discussed above, we generally target total direct compensation (salary, annual incentive and long-term incentives) within a competitive range of market median. Overall, our review found that target total direct compensation of our NEOs was aligned with our executive compensation philosophy.

Process for Determining Compensation and Role of Compensation Consultants

The committee has exclusive authority for approving the compensation of the CEO and the other NEOs. Human resources management, acting under the supervision of the CEO, develops compensation recommendations for all officers and employees, including the NEOs, in accordance with the compensation philosophy and policies more fully described elsewhere in this CD&A.

To assist in its review of the compensation recommendations, the committee directly engaged the firm Semler Brossy Consulting Group LLC ("Semler Brossy") as its independent compensation consultant. Semler Brossy reported exclusively to the committee, which has sole authority to engage, dismiss and approve the terms of engagement of its consultant. During 2017, Semler Brossy did not provide any additional services to the company. The committee assessed the independence of Semler Brossy pursuant to SEC and NYSE rules, and concluded that no conflict of interest concerns exist.

The compensation consultant's principal responsibility is to advise the committee on compensation recommendations for the NEOs, as well as on general matters relating to executive compensation strategy and programs. The CEO meets with the committee and the compensation consultant to discuss performance objectives and review compensation recommendations for executive officers directly reporting to him, including the other NEOs. Thereafter, the committee meets privately with the independent compensation consultant to review the compensation recommendations. Final decisions on compensation for the NEOs are made solely by the committee.

Additional Information

Other Benefits. We have adopted certain broad-based employee benefit plans in which executive officers are permitted to participate on the same terms as other eligible employees of the company, subject to applicable limits imposed on contributions and benefits under applicable law. Our objective is that the value of these benefits be competitive with what is offered by companies in our peer group. In addition to group life insurance and health and welfare plans, we have a savings plan under which participants can elect to invest (subject to contribution limits imposed by law) up to 50% of pre-tax or after-tax salary in a variety of funds, one of which invests in our common stock, and the company provides matching contributions up to approximately 8% of pre-tax salary for each participant, which are invested at the discretion of the participant.

Pension Benefits. As explained elsewhere in this proxy statement, all of our employees hired prior to January 1, 2017 are eligible for both a qualified defined benefit pension plan and a non-qualified supplemental plan (the restoration plan referred to in the Pension Benefits table) that provides only the benefits that would otherwise be paid to participants under the qualified pension plan but for limitations imposed by the Internal Revenue Code (the "Code"). On January 1, 2017, we closed the existing final average pay formula pension plan to new employees, and introduced a cash balance pension plan for new hires which has a restoration component. Employees are eligible to participate in our pension plans after one year of service and vest in the final average pay retirement benefit after five years of service. The vesting requirement for the cash balance plan is three years. All of our NEOs are participants in the final average pay formula pension plan are

payable as monthly annuities beginning at retirement, benefits from the restoration plan are payable in a single lump sum at first retirement eligibility, but no earlier than six months following termination of employment. The value of the lump sum payment is determined by the benefit formula and various assumptions, including the interest rate which is used to determine the equivalent present value of the amount that would be payable monthly if the restoration plan paid annuities. Benefits from the cash balance pension plan are payable as a lump sum or annuity, per the employee's election.

Prior to 2010, the committee granted additional years of credited service under our pension restoration plan to Messrs. Hill and Rielly as part of the compensation packages necessary to recruit them. In 2009, the committee gave Mr. Hill credit for ten years of service with his prior employer, upon completion of five years of service with the company. Mr. Hill worked for over 25 years with Royal Dutch Shell plc and its affiliates, most recently in senior executive positions. This agreement was intended to compensate Mr. Hill for the difference between the pension benefits he would have received from his prior employer had he retired from his prior employment at age 60 and the pension benefits he would have received, absent such credited service, under the company's pension plans for his retirement at the same age. The additional years of service for Mr. Rielly are equal to his service with his prior employer, and his supplemental benefits are offset by his pension benefits from his prior employer. Mr. Rielly had more than 16 years of experience with Ernst & Young LLP. He had a successful career at his prior employer and would have continued to accrue years of service under the pension plan of his prior employer. Again, the committee believed that an award of credited service was necessary to compensate this executive for the loss of pension benefits and to induce him to join the company. In addition, Mr. Turner was granted an additional \$1,850,000 lump sum in the pension restoration plan conditional on his reaching age 60 at retirement. This agreement was intended to compensate Mr. Turner for the difference in pension benefits at retirement under the plans of his prior employer, Royal Dutch Shell, and the company's plans. In the event that the company initiates a termination of employment (other than for cause) prior to that time, a prorated portion of the payment would be due.

Perquisites. The company did not provide perquisites or personal benefits valued at \$10,000 or more to any of our NEOs in 2017. While we offer a very limited amount of perquisites and other personal benefits to our NEOs, perquisites are not a material part of our compensation program. The committee periodically reviews the levels of perquisites and other personal benefits provided to our NEOs.

Management Stock Ownership Guidelines. In order to further align the interests of senior management and stockholders, we maintain stock ownership guidelines for corporate officers. The guidelines provide that each corporate officer should attain a specified level of ownership of shares of the company's common stock equal in value to a multiple of the their base salary within five years of the later of the date of adoption of the guidelines and the officer's first election to his or her role.

Role	Requirement (multiple of base salary)
Chief Executive Officer	6x
Chief Operating Officer	4x
Senior Vice Presidents	3x
Vice Presidents	1x

Our NEOs maintain significant ownership in Hess stock. Mr. Hess, our CEO, beneficially owns approximately 11.5% of our outstanding shares, and among the other NEOs, on average, ownership exceeds seven times base salary. This reflects significant alignment of interests between our NEOs and our stockholders. Currently, shares owned outright by an executive, restricted stock and stock held in an executive's savings plan account are counted for purposes of determining stock ownership levels. Stock options and unvested performance share units are not counted.

Anti-hedging and Anti-pledging Policies. We do not permit directors or executive officers to trade in equity derivative instruments in order to hedge the economic risks of holding the company's stock. The purpose of these policies is to align the interests, including the economic risk of ownership, of directors, management and stockholders. In addition, we do not permit our executives to pledge shares of company stock in which they have a financial interest.



Recoupment ("Clawback") Policy. In the event that the company is required to prepare an accounting restatement due to the material noncompliance of the company with any financial reporting requirement under U.S. securities laws, the company has the right to recover from any current or former executive officer (not only NEOs) of the company who received incentive-based compensation (including stock options awarded as compensation) during the three-year period preceding the date on which the company is required to prepare an accounting restatement, based on the erroneous data, in excess of what would have been paid to the executive officer under the accounting restatement. The committee has full authority and discretion to administer this policy and all determinations of the committee are final and binding. This policy operates in addition to any compensation recoupment provided for by law or by the company's long-term incentive plans. Once final rules are effective regarding clawback requirements under the Dodd-Frank Act, the company intends to review its compensation recoupment policy and, if necessary, amend such policy to comply with the new mandates.

In addition, in the event of misconduct by an employee that results in material noncompliance with financial reporting requirements, we reserve the right to take all appropriate action to remedy the misconduct, discipline such officer or employee and prevent its recurrence, including (i) termination of employment of such officer or employee and forfeiture of outstanding equity awards, (ii) commencing an action for breach of fiduciary duty and/or (iii) seeking reimbursement of any compensation paid in excess of that which would have been paid in the absence of such noncompliance, either by legal action or by offsetting other amounts owed by the company to such officer or employee to the extent permissible.

Change-in-Control Agreements. As explained in greater detail elsewhere in this proxy statement, we have change-in-control agreements with certain executives, including our NEOs, that provide for a lump sum cash payment equal to a multiple of the executive's compensation, as well as other benefits, if (1) there is a change in control, as defined in the agreements, and (2) the executive is actually or constructively terminated within 24 months following a change in control ("double-trigger"). In view of continuing consolidation within the oil and gas industry, we believe these agreements are necessary to remain competitive with the overall compensation packages afforded by companies in our peer group. We also believe these agreements work to provide security to our executives, many of whom would have key roles in negotiating and implementing a potential change-in-control transaction, and further align their interests with the best long-term interests of stockholders. In 2010, the committee decided to eliminate "golden parachute" excise tax gross-up provisions from any such agreements entered into in the future. As a result, our change-in-control agreement with Mr. Turner, which was entered into during 2015, does not contain a tax gross up provision.

Tax Deductibility of Compensation. Section 162(m) of the Internal Revenue Code places a limit of \$1 million per year on the amount of compensation paid to certain of our executive officers that the company may deduct from our federal income tax return for any single taxable year. There was an exception to the \$1 million limitation for performance-based compensation meeting certain requirements. The material terms of our incentive plans that were previously approved by stockholders allowed us to grant certain cash incentive compensation and LTI awards that were designed to meet the definition of performance-based compensation which qualified for the exception to the \$1 million deduction limit. However, on December 22, 2017 the Tax Cuts and Jobs Act of 2017 was enacted, which, among other things, repealed the performance-based compensation exception described in this paragraph. Following enactment of the Tax Cuts and Jobs Act of 2017, we generally expect that compensation paid to our CEO, CFO and other applicable named executives in excess of \$1 million will not be deductible, subject to a transition rule for compensation provided pursuant to a binding written contract in effect as of November 2, 2017 that is not materially modified after such date. To the extent applicable to our existing plans and previously granted awards, the company may avail itself of this transition rule. However, because of uncertainties as to the application and interpretation of the transition rule, no assurances can be given at this time that our existing plans and previously granted awards, even if in place on November 2, 2017, will meet the requirements of the transition rule. To maintain flexibility in compensating executive officers in a manner designed to promote varying corporate goals in the best interest of the company, the Committee does not limit its actions with respect to executive compensation to preserve deductibility under Section 162(m) if the Committee determines that doing so is in the best interests of the company.

Accounting Implications. In designing our compensation and benefit programs, the committee reviews and considers the accounting implications of its decisions, including the accounting treatment of amounts awarded or paid to our executives.

Compensation Committee Report

The compensation and management development committee of the board of directors of the company has reviewed and discussed the Compensation Discussion and Analysis section with management, and based on this review and discussion, the compensation and management development committee recommended to the board of directors that the Compensation Discussion and Analysis section be included in this proxy statement and incorporated by reference into the 2017 annual report on Form 10-K.

Compensation Committee Members:

Risa Lavizzo-Mourey, Chair Terrence Checki Marc Lipschultz David McManus James H. Quigley

Compensation Committee Interlocks and Insider Participation

None of the current members of the compensation and management committee (whose names appear under "Compensation Committee Report") is, or has ever been, an officer or employee of the company or any of its subsidiaries. In addition, during the last fiscal year, no executive officer of the company served as a member of the board of directors or the compensation committee of any other entity that has one or more executive officers serving on our board of directors or our compensation and management committee.



SUMMARY COMPENSATION TABLE

The following table sets forth information regarding compensation paid to or accrued for the last three fiscal years to the CEO, the chief financial officer and the three other most highly compensated executive officers, for services in all capacities to the company and its subsidiaries.

Name & Principal Position (a)	Year (b)	Salary (\$) (c)	Bonus(1) (\$) (d)	Stock Awards(2) (\$) (e)	Option Awards(3) (\$) (f)	Non-Equity Incentive Plan Compensation(1) (\$) (g)	Change in Pension Value & Nonqualified Deferred Compensation Earnings(4) (\$) (h)	All Other Compensation(6) (\$) (i)	Total (\$) (j)	Total without Change in Pension Value and Nonqualified Deferred Compensation Earnings* (\$)
Hess, John B	2017	1,500,000	_	5,985,021	2,565,005	2,693,300	1,807,034	21,546	14,571,906	12,764,872
Chief Executive Officer	2016	1,500,000	_	5,655,989	2,423,997	2,103,800	— (5)	21,546	11,705,332	11,705,332
	2015	1,500,000	_	7,600,040	1,899,996	1,912,500	— (5)	21,147	12,933,683	12,933,683
Hill, Gregory P	2017	1,100,000	_	3,780,012	944,993	1,711,700	2,029,095	21,546	9,587,346	7,558,251
Chief Operating Officer and President of E&P	2016	1,100,000	_	3,213,021	803,252	1,337,100	1,312,091	21,546	7,787,009	6,474,918
and i rooldont of Ear	2015	1,100,000	_	3,779,970	945,000	1,215,500	1,928,690	21,147	8,990,307	7,061,617
Goodell, Timothy B	2017	750,000	_	1,599,999	399,997	837,900	660,228	21,546	4,269,670	3,609,442
Senior Vice President, General Counsel &	2016	750,000	_	1,359,989	340,002	654,500	477,910	21,546	3,603,947	3,126,037
Corporate Secretary	2015	750,000	_	1,600,040	400,008	595,000	460,055	21,147	3,826,250	3,366,195
Rielly, John P	2017	775,000	_	1,599,999	399,997	837,900	1,551,307	21,546	5,185,749	3,634,442
Senior Vice President & Chief Financial Officer	2016	775,000	_	1,359,989	340,002	654,500	915,589	21,546	4,066,626	3,151,037
Offici i mariciai Officei	2015	775,000	_	1,600,040	400,008	595,000	1,386,029	21,147	4,777,224	3,391,195
Turner, Michael R	2017	611,538	_	1,240,026	310,006	448,900	505,742	21,546	3,137,758	2,632,016
Senior Vice President, Global	2016	575,000	_	1,849,986	212,505	322,600	362,085	21,546	3,343,722	2,981,637
Production	2015	575,000	_	1,240,054	310,002	242,300	333,969	21,147	2,722,472	2,388,503

- * Amounts in this column show total compensation, as determined under applicable SEC rules and reported in column (j), minus the change in pension value reported in column (h). This is provided to illustrate the effect that the year-over-year change in pension value had on total compensation as determined under applicable SEC rules. The change in pension value is subject to external variables that are not related to the company's performance or the committee's decisions relating to total direct compensation year-over-year. Refer to the Compensation Discussion and Analysis beginning on page 20 for a discussion of the committee's compensation decisions for 2017. The amounts reported in the Total without Change in Pension Value and Nonqualified Deferred Compensation Earnings column differ from the amounts reported in the Total column (column (j)) and are not a substitute for total compensation calculated in accordance with SEC rules.
- (1) The amounts shown in column (d) represent the discretionary component of the cash bonuses, reflecting individual performance, as discussed more fully under "Assessment of Individual Performance" in the Compensation Discussion and Analysis, and the amounts shown in column (g) represent the components of the cash bonuses relating to the attainment of enterprise performance metrics, paid to the NEOs under our Annual Incentive Plan, as discussed more fully in Compensation Discussion and Analysis.
- (2) Represents the aggregate grant date fair value of PSUs and restricted stock computed in accordance with ASC 718. A discussion of the valuation assumptions is in Note 11, Share-Based Compensation, to our consolidated financial statements included in our annual report on Form 10-K for the year ended December 31, 2017.
- (3) Represents the aggregate grant date fair value for stock options granted in 2017 computed in accordance with ASC 718. A discussion of the valuation assumptions is in Note 11, Share-Based Compensation, to our consolidated financial statements included in our annual report on Form 10-K for the year ended December 31, 2017.
- (4) In 2017, pension values increased primarily due to a decrease in the assumed discount rate which is tied directly to the 30-year Treasury rate in accordance with the PRP Plan document rules. As described in the Compensation Discussion and Analysis, Hess offers pension benefits to all U.S. employees consisting of the Employee's Pension Plan ("EPP") and the Pension Restoration Plan ("PRP"). No change was made to either plan in 2017.
- (5) The Pension Value for Mr. Hess decreased by \$199,196 and \$1,952,623 during 2016 and 2015, respectively, primarily due to the (i) increase in the assumed discount rate used to value lump sums under the Hess Pension Restoration Plan and (ii) the fact that Mr. Hess had previously met the age and service requirements for unreduced early retirement benefits and remained in employment at Hess. The value of the unreduced early retirement benefits decreases with age due to the decrease in life expectancy. The effect of these decreases exceeded the value of benefits earned under the EPP and PRP during 2016 and 2015, respectively.
- (6) Represents matching contributions by the company credited to the NEOs under the company's employees' savings plan.



GRANTS OF PLAN-BASED AWARDS

On February 28, 2017, the committee established target bonuses and approved awards of performance shares, stock options and restricted stock to the NEOs, effective March 6, 2017. The following table sets forth information concerning possible payouts under the AIP and possible payouts under the performance share program made under the incentive plan for 2017 and individual grants of restricted stock and stock options made under the incentive plan for 2017 to each of the NEOs:

	Under	Under No	Estimated Future Payouts Jnder Non-Equity Incentive Plan Awards(1)		Estimated Future Payouts Under Equity Incentive Plan Awards(2)		All Other Stock Awards: Number of Shares of Stock	tock Option vards: Awards: mber Number of Shares Securities Stock Underlying		Grant Date Fair Value of Stock &		
Name (a)	Award Type (b)	Grant Date (c)	Threshold (\$) (d)	Target (\$) (e)	Maximum (\$) (f)	Threshold (#) (g)	Target (#) (h)	Maximum (#) (i)		Options (#) (k)	Awards (\$ / Sh) (I)	Option Awards(3)(\$) (m)
Hess, John B.	Performance Shares	06-Mar-17				56,612	113,224	226,448				5,985,021
	Stock Options AIP	06-Mar-17	1,125,000	2,250,000	3,937,500					176,775	51.03	2,565,005
Hill, Gregory P.	Performance Shares	06-Mar-17				26,816	53,632	95,342				2,834,988
	Restricted Stock	06-Mar-17							18,519			945,025
	Stock Options	06-Mar-17								65,127	51.03	944,993
	AIP		715,000	1,430,000	2,502,500							
Goodell, Timothy B.	Performance Shares	06-Mar-17				11,351	22,701	45,402				1,199,975
	Restricted Stock	06-Mar-17							7,839			400,024
	Stock Options	06-Mar-17								27,567	51.03	399,997
	AIP		350,000	700,000	1,225,000							
Rielly, John P.	Performance Shares	06-Mar-17				11,351	22,701	45,402				1,199,975
	Restricted Stock	06-Mar-17							7,839			400,024
	Stock Options	06-Mar-17								27,567	51.03	399,997
	AIP		350,000	700,000	1,225,000							
Turner, Michael R.	Performance Shares	06-Mar-17				8,797	17,594	35,188				930,019
	Restricted Stock	06-Mar-17							6,075			310,007
	Stock Options	06-Mar-17								21,365	51.03	310,006
	AIP		187,500	375,000	656,250							

- (1) The amount shown in columns (d), (e) and (f) above represent the threshold, target and maximum payouts for the components of the 2017 Annual Incentive Plan (AIP) relating to the attainment of enterprise performance metrics. "Threshold" represents the lowest payout if the threshold level of performance is achieved for every performance metric. "Maximum" represents a payout at 175% of target. The actual amounts paid for 2017 relating to these components are shown in column (g) of the Summary Compensation Table.
- (2) Relates to PSU awards issued under the Amended and Restated 2008 Long-Term Incentive Plan. Actual payout of shares earned will range from 0 to 200% of the units granted based on the relative performance of the company's TSR over the three-year performance period ending December 31, 2019, compared with that of 12 peer companies in the company's peer group on page 33 and payouts, if any, will occur following the three-year performance period. "Target" is the number of PSUs awarded in 2017. "Threshold" represents the lowest possible payout if a payout is made (50% of the units grant).
- (3) The grant date fair value of restricted stock awards is determined by multiplying the number of shares of stock awarded as shown in column (j) by the closing price of the company's common stock on the date of grant. A discussion of the valuation assumptions is in Note 11, Share-Based Compensation, to our consolidated financial statements included in our annual report on Form 10-K for the year ended December 31, 2017. The grant date fair value of PSUs granted is determined by multiplying the number of units granted as shown in column (h) by the fair value of the award as determined by a Monte Carlo valuation model (\$52.86). The grant date fair value of Stock Options granted is determined by multiplying the number of options granted by the Black-Scholes Value. A discussion of the valuation assumptions is in Note 11, Share-Based Compensation, to our consolidated financial statements included in our annual report on Form 10-K for the year ended December 31, 2017.

Equity awards under our long-term incentive plans are discussed in the "Compensation Discussion and Analysis" under the heading "LTI Program Structure." Non-equity incentive plan awards are discussed in the "Compensation Discussion and Analysis" under the heading "Annual Incentive Plan."



OUTSTANDING EQUITY AWARDS AT FISCAL YEAR END

The following table shows outstanding equity awards held by the NEOs at the end of the last fiscal year.

					Stock Awards				
		Option Awar	ds		Restrict	ed Stock	Performance	Share Units	
Name (a)	Number of Securities Underlying Unexercised Options Exercisable (#) (b)	Number of Securities Underlying Unexercised Options Unexercisable(4) (#) (c)	Option Exercise Price (\$) (d)	Option Expiration Date (e)	Number of Shares or Units of Stock That Have Not Vested (#)(9) (f)	Market Value of Shares or Units of Stock That Have Not Vested (\$)(10) (g)	Number of Unearned Shares, Units or Other Rights That Have Not Vested (#) (h)	Market Value of Shares or Units of Stock That Have Not Vested (\$)(15) (i)	
Hess, John B	186,000	_	81.85	06-Feb-18	25,507(5)	1,210,817	299,487(11)	14,216,648	
	225,450	_	56.43	04-Feb-19					
	208,890	_	60.07	03-Feb-20					
	150,930	_	83.88	02-Feb-21					
	73,885	_	80.35	04-Mar-24					
	60,317	30,159(1)	74.49	03-Mar-25					
	71,315	142,630(2)	44,31	01-Mar-26					
	_	176,775(3)	51.03	06-Mar-27					
Hill, Gregory P	37,305	_	60.07	03-Feb-20	49,333(6)	2,341,838	138,294(12)	6,564,816	
	62,145	_	83.88	02-Feb-21					
	41,028	_	80.35	04-Mar-24					
	30,000	15,000(1)	74.49	03-Mar-25					
	23,632	47,264(2)	44.31	01-Mar-26					
	_	65,127(3)	51.03	06-Mar-27					
Goodell, Timothy B	66,000	_	56.43	04-Feb-19	20,882(7)	991,269	58,537(13)	2,778,751	
	49,740	_	60.07	03-Feb-20					
	35,505	_	83.88	02-Feb-21					
	17,385	_	80.35	04-Mar-24					
	12,698	6,350(1)	74.49	03-Mar-25					
	10,003	20,006(2)	44.31	01-Mar-26					
	_	27,567(3)	51.03	06-Mar-27					
Rielly, John P	45,000	_	81.85	06-Feb-18	20,882(7)	991,269	58,537(13)	2,778,751	
	54,600	_	56.43	04-Feb-19					
	49,740	_	60.07	03-Feb-20					
	35,505	_	83.88	02-Feb-21					
	17,385	_	80.35	04-Mar-24					
	12,698	6,350(1)	74.49	03-Mar-25					
	10,003	20,006(2)	44.31	01-Mar-26					
	_	27,567(3)	51.03	06-Mar-27					
Turner, Michael R	25,170	_	59.17	05-Jun-19	33,596(8)	1,594,802	42,340(14)	2,009,880	
	30,345	_	60.07	03-Feb-20					
	21,660	_	83.88	02-Feb-21					
	13,228	_	80.35	04-Mar-24					
	9,841	4,921(1)	74.49	03-Mar-25					
	6,252	12,504(3)	44.31	01-Mar-26					
	_	21,365(3)	51.03	06-Mar-27					

⁽¹⁾ Options vest in equal installments annually over a three year period from the date of grant of March 3, 2015 if the NEO continues to be employed.

⁽²⁾ Options vest in equal installments annually over a three year period from the date of grant of March 1, 2016 if the NEO continues to be employed.

⁽³⁾ Options vest in equal installments annually over a three year period from the date of grant of March 6, 2017 if the NEO continues to be employed.

- (4) Options may become exercisable earlier in full upon death, disability, normal retirement or a change in control. At the discretion of the committee, upon early retirement of an awardee, options not then exercisable may become exercisable in proportion to the calendar days elapsed in the vesting period up to the early retirement date. The options remain exercisable until the tenth anniversary of the date of grant, except in cases of termination of employment for reasons other than death, disability or normal retirement, in which case options remain exercisable only for specified periods. If a grantee's employment terminates (other than by reason of death, disability or retirement) before these options become exercisable, they will be forfeited.
- (5) Shares of restricted stock vest provided the NEO continues to be employed as follows: 25,507 on March 3, 2018.
- (6) Shares of restricted stock vest provided the NEO continues to be employed as follows: 18,859 in March 2018, 24,301 in March 2019 and 6,173 in March 2020.
- (7) Shares of restricted stock vest provided the NEO continues to be employed as follows: 7,983 in March 2018, and 10,286 in March 2019, and 2,613 in March 2020.
- (8) Shares of restricted stock vest provided the NEO continues to be employed as follows: 6,187 in March 2018, 6,821 in March 2019, and 18,563 in August 2019, and 2,025 in March 2020.
- (9) Shares of restricted stock may vest earlier in full upon normal retirement, death, permanent total disability or a change in control, with proportional vesting at the discretion of the committee in the case of early retirement.
- (10) The amount listed in this column represents the product of the closing market price of the company's stock as of December 31, 2017 (\$47.47) multiplied by the number of shares of stock subject to the award.
- (11) Number of shares shown in the table is based on achieving target performance goals for PSUs granted in 2015 (74,374 shares), 2016 (111,889 shares), and 2017 (113,224 shares). Actual payout of shares earned will range from zero to 200 percent of the units granted and will occur following the three-year performance periods ending December 31, 2017, December 31, 2018 and December 31, 2019 for the 2015, 2016 and 2017 grants respectively. The performance period for the 2015 grants concluded on December 31, 2017, but the award remained unearned and unvested, subject to the committee's certification of performance results. In February 2018, the committee certified payout on the 2015 PSUs at 63%.
- (12) Number of shares shown in the table is based on achieving target performance goals for PSUs granted in 2015 (36,991 shares), 2016 (47,671 shares), and 2017 (53,632 shares). Actual payout of shares earned will range from zero to 200 percent of the units granted and will occur following the three-year performance periods ending December 31, 2017, December 31, 2018 and December 31, 2019 for the 2015, 2016 and 2017 grants respectively. The performance period for the 2015 grants concluded on December 31, 2017, but the award remained unearned and unvested, subject to the committee's certification of performance results. In February 2018, the committee certified payout on the 2015 PSUs at 63%.
- (13) Number of shares shown in the table is based on achieving target performance goals for PSUs granted in 2015 (15,658 shares), 2016 (20,178 shares), and 2017 (22,701 shares). Actual payout of shares earned will range from zero to 200 percent of the units granted and will occur following the three-year performance periods ending December 31, 2017, December 31, 2018 and December 31, 2019 for the 2015, 2016 and 2017 grants respectively. The performance period for the 2015 grants concluded on December 31, 2017, but the award remained unearned and unvested, subject to the committee's certification of performance results. In February 2018, the committee certified payout on the 2015 PSUs at 63%.
- (14) Number of shares shown in the table is based on achieving target performance goals for PSUs granted in 2015 (12,135 shares), 2016 (12,611 shares), and 2017 (17,594 shares). Actual payout of shares earned will range from zero to 200 percent of the units granted and will occur following the three-year performance periods ending December 31, 2017, December 31, 2018 and December 31, 2019 for the 2015, 2016 and 2017 grants respectively. The performance period for the 2015 grants concluded on December 31, 2017, but the award remained unearned and unvested, subject to the committee's certification of performance results. In February 2018, the committee certified payout on the 2015 PSUs at 63%.
- (15) Value of PSUs reflects target performance level for PSUs granted in 2015, 2016, and 2017 based on the closing price of \$47.47 on December 31, 2017 as required by the SEC disclosure requirements. Performance attained as of December 31, 2017 was below target for PSUs granted in 2015, 2016, and 2017. Actual payments at vesting of the 2015, 2016, and 2017 grants could be different based on final performance results. The performance period for the 2015 grants concluded on December 31, 2017, but the award remained unearned and unvested, subject to the committee's certification of performance results. In February 2018, the committee certified payout on the 2015 PSUs at 63%.



OPTION EXERCISES AND STOCK VESTED

The following table sets forth information as to the NEOs regarding the exercise of stock options and the vesting of restricted stock and performance share units under the incentive plan during the last fiscal year:

			Stock Awards						
	Option A	wards	Restricted	l Stock	Performance Share Units				
Name (a)	Number of Shares Acquired on Exercise (#) (b)	Value Realized on Exercise (\$) (c)	Number of Shares Acquired on Vesting (#) (d)	Value Realized on Vesting (\$) (e)(1)	Number of Shares Acquired on Vesting (#) (f)	Value Realized on Vesting (\$) (g)(2)			
Hess, John B	_	_	24,331	1,241,611	43,711	2,368,262			
Hill, Gregory P	_	_	13,511	689,466	24,273	1,315,111			
Goodell, Timothy B	_	_	5,725	292,147	10,285	557,241			
Rielly, John P	_	_	5,725	292,147	10,285	557,241			
Turner, Michael R	_	_	4,356	222,287	7,826	424,013			

⁽¹⁾ Represents the aggregate dollar amount realized upon vesting computed by multiplying the number of shares of stock by the closing market value of the underlying share of \$51.03 on March 6, 2017 (the stock market was closed on the vesting date of March 4, 2017).

PENSION BENEFITS

The following table sets forth information as to the NEOs regarding payments or other benefits at, following or in connection with retirement:

Name	Plan Name	Number of Years Credited Service (#)	Present Value of Accumulated Benefit (\$)	Payments During Last Fiscal Year (\$)
Hess, John B	Employees' Pension Plan	40.58	2,265,474	_
	Restoration Plan	40.58	52,055,510	_
Hill, Gregory P	Employees' Pension Plan	9.00	495,480	_
	Restoration Plan	19.00	12,335,445(1)	_
Goodell, Timothy B	Employees' Pension Plan	9.00	502,022	_
	Restoration Plan	9.00	3,172,822	_
Rielly, John P	Employees' Pension Plan	16.75	863,923	_
	Restoration Plan	33.25	10,823,173(2)	_
Turner, Michael R	Employees' Pension Plan	8.58	486,201	_
	Restoration Plan	8.58	3,311,023(3)	_

⁽¹⁾ Credited years of service includes 10 years for service with prior employer. Additional years of credited service result in an increase of \$6,788,255 under the restoration plan.

We maintain an employees' pension plan, a qualified defined benefit plan under the Code, and a non-qualified supplemental plan, called the pension restoration plan, that provides benefits that would otherwise be payable to participants under the employees' pension plan but for limitations imposed by the Code, with certain modifications discussed below. On January 1, 2017, we closed the existing final average pay formula pension plan to new employees, and introduced a cash balance pension plan for new hires which has a restoration component as well. Employees participate after one year of service in the employees' pension plans and vest in the final average pay retirement benefit after five years of service, though the vesting requirement for the cash balance plan is three years. All of our NEOs are in the final average pay formula pension plan. Annual retirement benefits for a participant at normal retirement age are determined by multiplying 1.6% of the participant's final average compensation by his or

⁽²⁾ Represents the aggregate dollar amount realized upon vesting computed by multiplying the number of shares of units that vested by the payout multiple of 67% and by the closing market value of the underlying share of \$54.18 on January 31, 2017.

⁽²⁾ Credited years of service include 16.5 years for service with prior employer. Benefits shown are net amounts offset by amounts due from prior employer of \$18,060 per year. Additional years of credited service result in an increase of \$5,718,706 under the restoration plan.

⁽³⁾ Reflects present value of additional \$1,850,000 payable under the restoration plan contingent upon continued employment until age 60.

her years of service and are then reduced by an offset for social security benefits. Under the employees' pension plan, final average compensation is the average of any three years of highest annual compensation (consisting of salary and cash bonus as shown in columns (c), (d) and (g) of the Summary Compensation Table) paid to the participant during the ten years immediately preceding his or her retirement date. Under the restoration plan, final average compensation is the average of any three years of highest annual salary (as shown in column (c) of the Summary Compensation Table) plus the average of any three years of highest cash bonus (as shown in columns (d) and (g) of the Summary Compensation Table) paid to the participant during the ten years immediately preceding his or her retirement date.

Normal retirement under the plans means retirement at age 65, but a participant retiring from active service is entitled to an unreduced benefit at age 60. A participant may elect early retirement if the participant is at least 55 years old and has ten years of service. Messrs. Hess and Rielly were the only NEOs eligible for early retirement under the employees' pension plan and restoration plan at December 31, 2017. The company awarded credit service for prior employment under the restoration plan for Messrs. Hill and Rielly for the reasons discussed in "Compensation Discussion and Analysis". Under both plans, retirement benefits paid upon early retirement from active service at the age of 55 are reduced by 25% of the retirement benefit otherwise payable, with proportionately lower reductions for early retirement between ages 55 and 60. Early retirement reductions are greater if employment terminates prior to age 55. Retirement benefits under the employees' pension plan are payable as a straight life annuity or in other forms of annuities actuarially equivalent to a straight life annuity. Retirement benefits under the restoration plan for employees with at least 10 years of service are payable as a lump sum six months after retirement. For employees with fewer than 10 years of service, benefits are payable on the date the employee attains age 65. A participant's right to payment under the restoration plan constitutes a general unsecured claim against the company.

The valuation method and material assumptions used in quantifying the present value of the accumulated benefit shown in the table are explained in Note 12, Retirement Plans, to our consolidated financial statements in our annual report on Form 10-K for the year ended December 31, 2017. Retirement benefits payable to Mr. Rielly under the restoration plan are offset by retirement benefits payable by his former employer.

Nonqualified Deferred Compensation

We maintain a deferred compensation plan for certain highly-paid employees selected by us as eligible to participate under which a participant may elect in advance of any year to defer payment of up to 50% of salary and 100% of cash bonus payable for that year to a date no earlier than three years from the date of election, except that payments may be made earlier in the case of termination, death, disability, retirement or a change in control. Amounts deferred are deemed invested in investment vehicles identical to those offered under our qualified employees' savings plan as the participant elects, except that the deferred compensation plan does not offer a fund for investing in the company's stock, and earnings thereon are payable together with the deferred compensation. Payments may be made in a lump sum or in annual installments over a five year period, as the participant elects. The right of any participant to receive a payment constitutes a general unsecured claim against the company. None of our NEOs participate in the deferred compensation plan.

Employment Agreements and Termination Agreements

We have no employment agreements with our NEOs other than agreements relating to credited service discussed under "Pension Benefits" and change-in-control agreements discussed under "Potential Payments upon Termination or Change in Control" and the initial terms of employment described below for Mr. Hill.

Under the terms of employment negotiated with Mr. Hill upon joining the company in 2009, the company agreed that if the company terminates Mr. Hill's employment without cause, he will be entitled to severance benefits equal to two times his annual base salary and target bonus for the year in which the termination occurs. The company also agreed to award credited service to Mr. Hill under the company's pension restoration plan for the reasons described under "Compensation Discussion and Analysis", provided Mr. Hill remains employed by the company for five years.



Potential Payments upon Termination or Change in Control

Termination

In the event any of the NEOs' employment terminated at the end of the last fiscal year, the officer would be entitled to the officer's accumulated retirement benefits in accordance with the provisions of our retirement plans as described under "Pension Benefits" on page 41. Retirement benefits under the employees' pension plan are payable only in the form of an annuity. Retirement benefits under the restoration plan are payable only in the form of a lump sum.

In addition, because each of Messrs. Hess and Rielly were eligible for early retirement under the employees' pension plan at December 31, 2017, a pro rata portion of their unvested equity awards would become vested at the discretion of the committee based on the number of calendar days elapsed in the applicable vesting period and they would be entitled to exercise all vested stock options until the option expiration date shown in the "Outstanding Equity Awards at Fiscal Year End" table on page 39.

Each NEO other than Messrs. Hess and Rielly would also be entitled to exercise the stock options shown in the "Option Awards—Exercisable" column of the "Outstanding Equity Awards at Fiscal Year End" table on page 39 for a period of 60 days from the date of termination. If any of the NEOs' employment terminated due to death or disability (i) stock options in the "Option Awards—Unexercisable" column of the "Outstanding Equity Awards at Fiscal Year End" table would have become fully exercisable, (ii) all stock options in the "Option Awards" columns of that table would remain exercisable until the option expiration date shown in the table, (iii) all restricted stock awards listed in that table would have become fully vested and (iv) PSUs would vest, to the extent earned, at the end of the applicable performance period. See that table for the market value of the unvested shares of restricted stock at the end of the last fiscal year.

In the event the company had terminated the employment of Mr. Hill without cause at the end of the last fiscal year, Mr. Hill would have been entitled to receive a cash severance payment of \$5,060,000.

Change in Control

Equity Awards Under the 2008 LTIP. In the event of a change in control of the company, pursuant to the Amended and Restated 2008 Long-Term Incentive Plan, unexercisable stock options and unvested shares of restricted stock awarded to the NEOs will not vest solely by reason of the change in control. However, upon the occurrence of a change in control, the committee has discretion to deem all applicable performance goals fully achieved and all awards fully vested, but the committee has no current intention to exercise such discretion. In addition, except as otherwise provided in any applicable award agreement, if the surviving or successor corporation to the company, or any other corporate party to the change-in-control transaction, does not assume, or substitute equivalent awards for, options or other awards outstanding under the plan, or in the event of a liquidation of the company, or if the employment of a holder of an outstanding option or award is terminated involuntarily without "cause" or by the holder for "good reason" (as those terms are defined in the Amended and Restated 2008 Long-Term Incentive Plan) then, in general: (1) any applicable target performance goals will be deemed fully achieved and those awards and restricted stock will be fully earned and vested; (2) affected options and other awards will become fully exercisable and vested; and (3) all restrictions, deferral limitations and forfeiture conditions applicable to affected awards will lapse and those awards will be deemed fully vested. In the event of a change in control, PSUs will be paid out with respect to a pro-rated portion of PSUs awarded representing the number of days lapsed in the performance cycle through the date immediately prior to the change in control based on the company's TSR and TSR ranking through such date and will be paid at target with respect to a pro-rata portion of the PSUs representing the number of days lapsed from the change in control through the end of the performance cycle. Such amount is payable only if the NEO remains employed until the end of the three-year performance period or, if within 24 months following a change in control, the employment of the NEO is terminated by the NEO for good reason, by the company without cause, on account of death or permanent total disability or retirement under the pension plan after five years of service. See the "Outstanding Equity Awards at Fiscal Year End" table on page 39 for the number of unexercisable options and unvested shares of restricted stock held by each NEO at the end of the last fiscal year. The NEOs would also be able to exercise the stock options shown in the "Option Awards—Exercisable" column of that table.

For purposes of the incentive plan, "change in control" means (i) acquisition by a person or group of 20% or more of the company's common stock or voting securities, (ii) the persons serving as directors of the company as of the effective date of the Amended and Restated 2008 Long-Term Incentive Plan, and those replacements or additions subsequently approved by a majority vote of the board, ceasing to make up at least a majority of the board; (iii) consummation of a reorganization, merger or consolidation in which the owners of the company's common stock and voting securities immediately prior to the transaction do not own more than 51%, respectively, of the common stock and voting securities of the surviving entity, or (iv) consummation of a liquidation, dissolution or sale of all or substantially all of the company's assets in which the owners of the company's common stock and voting securities immediately prior to the transaction do not own more than 51%, respectively, of the common stock and voting securities of the surviving entity.

Equity Awards Under the 2017 LTIP. The 2017 Incentive Plan provides for potential acceleration of vesting or exercisability of awards, and other potential changes to awards, upon the occurrence of a change in control. A change in control will generally be deemed to occur in the following circumstances:

- the acquisition of 20% or more of the outstanding voting stock of the company by any person or entity, other than acquisitions by Hess family members or Hess family-related entities;
- the persons serving as directors of the company as of the effective date of the 2017 Incentive Plan, and those replacements or additions subsequently approved by a majority vote of the board, ceasing to make up at least a majority of the board;
- consummation of a merger, consolidation or reorganization in which the stockholders of the company prior to the merger own 51% or less of the surviving corporation; or
- consummation of a complete liquidation or dissolution of the company or sale of all or substantially all of the assets
 of the company, other than to a corporation more than 51% of which is owned after such sale by stockholders of
 the company prior to the sale.

Under the 2017 Incentive Plan, unless otherwise determined by the committee (or unless otherwise set forth in a change-in-control, employment or similar agreement or an award agreement), if a participant's employment is terminated without cause or on account of good reason within 2 years following a change in control, each award will become fully vested. Unless otherwise set forth in a change-in-control, employment or similar agreement or an award agreement, the committee, in its discretion, may provide that performance-based awards shall be (x) considered to be earned and payable based on achievement of performance goals or based on target performance (either in full or pro rata based on the portion of performance period completed as of the date of the change in control) or (y) converted into time-vesting restricted stock or restricted stock unit awards). In the event of a change in control, unless otherwise set forth in an employment, change-in-control or similar agreement or an award agreement, the committee may in its sole discretion provide: (i) for the cancelation of such awards for fair value; (ii) for the assumption or replacement of awards; (iii) for a period of at least 20 days prior to the change in control to exercise options or SARs whether vested or unvested or (iv) that any shares of restricted stock become fully vested.

Severance Payments. The company has entered into change-in-control termination benefit agreements with the NEOs and certain other officers of the company. These agreements provide for lump sum cash payments equal to a multiple of an executive's annual compensation if within 24 months following a change in control the employment of the executive is terminated by the executive for good reason or by the company without cause. For these purposes, annual compensation consists of the executive's base pay at the date of his termination or immediately before the change in control, whichever is higher, plus the greater of his or her target bonus for the year in which the change in control occurs or the highest bonus earned in the three fiscal years preceding the change in control. The multiple of annual compensation received is three times for Mr. Hess and two times for Messrs. Hill, Goodell, Rielly and Turner and all other officers with whom such agreements were made.



In addition, the executive is entitled to receive a pro rata portion of his or her target bonus for the fiscal year in which termination occurs, and continuation of medical, dental and other welfare benefits. The benefits continuation period is 36 months following termination for Mr. Hess and 24 months following termination for Messrs. Hill, Goodell, Rielly and Turner and all other officers with whom such agreements were entered into. The agreements provide for immediate vesting of retirement benefits upon termination, deemed age and service credit in determining retirement benefits for the number of years equal to the severance multiple, and deemed compensation in determining retirement benefits equal to the salary and bonus taken into account in determining the lump sum severance payment. The NEOs, other than Mr. Turner, are also entitled to a "gross-up" payment from the company for any excise tax imposed by the Code on "excess parachute payments" resulting from a change in control. However, the compensation and management development committee decided in 2010 to eliminate tax gross-up provisions in any change-in-control termination benefit agreements to be entered into thereafter. As a result, our change-in-control agreement with Mr. Turner, which was entered into during 2015, does not contain a tax gross up provision.

Potential Change-in-Control Payments and Benefits. Set forth below is the total estimated value, assuming that a change in control occurred on December 31, 2017 and the employment of each NEO terminated on that date under circumstances entitling them to severance payments and benefits under the change-in-control termination benefit agreements, as well as the value of their unvested equity awards as of December 31, 2017.

Named Executive Officer	Cash Severance Payment (\$)	Stock Options (\$)(1)	Restricted Stock (\$)	Performance Share Units (\$)(2)	Welfare Benefits (\$)	Outplacement Benefits (\$)	Additional Pension Benefits (\$)(3)	Excise Tax Gross-Up (\$)	Total (\$)
Hess, John B	13,612,500	450,711	1,210,817	8,266,010	58,920	30,000	1,981,370	_	25,610,328
Hill, Gregory P	6,200,000	149,354	2,341,838	3,841,652	28,507	30,000	9,575,744	7,110,454	29,277,549
Goodell, Timothy B	3,390,000	63,219	991,269	1,626,093	39,280	30,000	1,923,889	_	8,063,750
Rielly, John P	3,440,000	63,219	991,269	1,626,093	39,280	30,000	4,401,088	_	10,590,949
Turner, Michael R(4)	2,050,000	39,513	1,594,802	1,188,401	38,620	30,000	1,432,735	_	6,374,071

- (1) Reflects the in-the-money value of unvested stock options on December 31, 2017 that would become vested and exercisable upon a change in control.
- (2) Upon a change in control, performance share units pay out a pro-rata portion based on the actual performance level to date and the remainder at target. Values of the pro-rata portion of performance share units reflect a 63%, 50%, and 63% performance level on December 31, 2017 for 2015, 2016 and 2017 performance awards, respectively. The value was based on the closing price of \$47.47 on December 31, 2017 as required by SEC disclosure requirements. Performance attained as of December 31, 2017 was at these levels, but actual payments at vesting could be different based on the compensation committee's certification of the final performance results.
- (3) All of the NEOs would also be entitled to his accumulated retirement benefits in accordance with the provisions of the employees' pension plan and pension restoration plan described under "Pension Benefits" on page 41.
- (4) Mr. Turner entered into a Change-in-Control Agreement in 2015 with generally the same terms as the other NEOs, except his agreement does not allow for an excise tax gross-up.

The amounts in the table above were calculated: assuming a change in control occurred on December 31, 2017; using the closing price of our common stock on December 29, 2017 (the last trading day of our fiscal year) of \$47.47 per share; using the intrinsic value of stock options (i.e., the result of multiplying the number of unvested options by the difference between the December 29, 2017 closing price of our common stock and the exercise price) and for the purpose of determining any potential excise tax gross-up (i) assuming each of the NEOs is subject to the maximum federal and state income tax rates, (ii) using the applicable federal rates for December 2017 to calculate the present values of accelerated payments and (iii) assuming that the five-year period for determining the average total compensation of each NEO (i.e., the base amount under the golden parachute rules) ended on December 31, 2016.

The definition of "change in control" under the termination benefits agreements is substantially similar to the definition of change in control in the incentive plans, except that (i) the change in a majority of board of directors must occur within a 24-month period and (ii) the exception for reorganization, merger, consolidation, liquidation, dissolution and asset sale is 60% rather than 51%.

For purposes of these agreements, "good reason" is defined as a failure to maintain the executive in the office or position held immediately prior to the change in control (or a substantially equivalent position), the removal of the executive as a director if the executive was a director immediately prior to the change in control, a material adverse change in the nature or scope of the executive's authorities, responsibilities or duties, a reduction in base salary or target annual bonus, termination of the ability of the executive to participate in the company's welfare benefit plans or retirement plans as in effect immediately prior to the change in control or a material reduction in the scope or value of those welfare or retirement benefits, a relocation of the executive's principal work location of more than 30 miles from the executive's location immediately prior to the change in control, or an increase in the executive's required business travel of more than 20% (based on days in any calendar quarter or year) than required in any of the three full years immediately prior to the change in control. "Cause" for purposes of these agreements is defined as conviction of a felony, gross and willful misconduct by the executive in performing the executive's duties, or willful and continued failure of the executive to substantially perform the executive's duties after written demand.

CEO Pay Ratio

As of December 31, 2017, we had approximately 2,075 employees, of which 1,767 were located in the United States. Regardless of an employee's role in the organization or their location, the process for determining compensation is the same: local market competitive data is reviewed to set compensation guidelines. Individual compensation decisions are then adjusted to reflect the individual's role and responsibilities as well as his or her experience, education, specialized training and overall performance.

We identified our median employee as of December 31, 2017, which was our measurement date for determining our median employee, by using a two-step process described below. First, we reviewed compensation data reflected in our payroll records for all active full-time and part-time employees consisting of:

- · base salary, including overtime pay if applicable,
- · compensation received under the annual incentive program, and
- the grant date fair value of long-term incentive grants, if applicable.

Next, we calculated each such employee's total compensation as set forth above on December 31, 2017. For our employees who are not paid in United States dollars, we converted their compensation data using the spot conversion rate on December 31, 2017. These results were then ranked, excluding the Chief Executive Officer, from lowest to highest, and a median sub-group of 14 employees were identified. Once we identified these median employees, we collected additional compensation data for this sub-group in a manner consistent with how our NEOs' compensation is presented in the "Summary Compensation Table," including:

- employer contributions to the company's 401(k) plan,
- · change in pension values, and
- · company allowances.

The single individual who represented the median of this sub-group was identified and this individual's total annual compensation was then compared to the total annual compensation value reported in the "Summary Compensation Table" for our Chief Executive Officer.

The total annual compensation for the year ended December 31, 2017 was \$161,039 for our median employee and \$14,571,906 for our Chief Executive Officer. The ratio of our Chief Executive Officer's pay to that of our median employee for 2017 was approximately 90 times.



Compensation and Risk

The company performed a risk assessment to determine whether the amount and composition of compensation for the company's employees and the design of compensation programs may create incentives for excessive risk-taking by its employees. The risk assessment focused on the following areas and the results were reviewed with and approved by the company's chief risk officer:

- assessment of residual risk associated with certain elements and design features of the company's compensation program;
- calculation of approximate exposure values of each business unit by aggregating the value of material risks into a single "at risk" dollar figure ("Exposure");
- assignment of a compensation risk score for major business units to attribute the level of compensation risk arising from potential for risk-taking and compensation mix ("Compensation Risk"); and
- review of higher risk areas by Exposure and Compensation Risk and appropriate mitigation plans.

The risk assessment placed particular emphasis on identifying employees who have both significant compensation risk in the variability of their compensation and also the ability to expose the company to significant business risk. The company concluded that for the substantial majority of its employees, their compensation risk and their ability to take business risks is low, because their compensation consists largely of fixed cash salary and a cash bonus that has a capped payout, and they do not have the authority to take action on behalf of the company that could expose the company to significant business risks. The company focused on the compensation programs for its senior executives, as these are the employees whose actions may expose the company to significant business risk. The company reviewed the cash and equity incentive programs for these executives and concluded that the following factors tend to mitigate the likelihood of excessive risk-taking:

- the compensation mix for these executives is designed to deliver a substantial portion of compensation in the form
 of long-term equity awards, and in the case of senior executives, such awards constitute the majority of their
 compensation;
- payouts on annual cash bonuses are capped, reducing the incentive to take excessive risk for short-term gains;
- LTI awards are made at the discretion of the compensation and management development committee with the goal of creating incentives for these employees to work for growth in the long-term profitability of the company;
- the compensation and management development committee has the discretion to reduce the cash incentive awards as well as LTI awards as it deems appropriate;
- senior executives are subject to stock ownership guidelines requiring them to hold specified levels of the company's stock during the term of their employment, the economic risk of which may not be hedged by equity derivative instruments, in order to align their interests with the long-term interests of all stockholders;
- incentive based compensation of any current or former executive officer may be subject to recoupment in certain circumstances involving financial restatement due to material noncompliance;
- compliance with the company's code of business conduct and ethics is considered in compensation determinations;
- the company has an environmental, health and safety function which oversees and monitors compliance in these
 areas for the company;
- the company's variable compensation programs include a variety of environmental, health and safety performance metrics; and
- the compensation and management development committee continually monitors the company's compensation programs and practices to assure that they appropriately balance the interests of employees and stockholders.

For these reasons, we do not believe that our compensation policies and practices create risks that are reasonably likely to have a material adverse effect on the company.

PROPOSAL 2: ADVISORY VOTE TO APPROVE THE COMPENSATION OF THE NAMED EXECUTIVE OFFICERS

In accordance with the Dodd-Frank Act enacted in 2010 and pursuant to Section 14A of the Exchange Act, an advisory vote on the frequency of stockholder votes on executive compensation was conducted in connection with the 2017 annual meeting of stockholders. At that meeting our stockholders agreed, and the board subsequently approved, that the advisory vote on executive compensation be held on an annual basis.

Accordingly, and pursuant to Section 14A of the Exchange Act, we are asking stockholders for an advisory approval of the compensation of our named executive officers as described in the Compensation Discussion and Analysis, the compensation tables and related narrative discussion included in this proxy statement. This proposal, commonly known as a "say on pay" proposal, gives stockholders an opportunity to approve, reject or abstain from voting with respect to our overall fiscal 2017 executive compensation programs and policies and the compensation paid to our named executive officers.

Please read the Compensation Discussion and Analysis section beginning on page 20 for additional details about our executive compensation program, including information about the fiscal year 2017 compensation of our named executive officers, our outreach to stockholders and the continued enhancements we seek to make to our executive compensation programs to further align pay and performance.

This proposal allows our stockholders to express their opinions regarding the decisions of the committee on the prior year's annual compensation to the named executive officers. Because your vote on this proposal is advisory, it will not affect existing compensation or be binding on the company, the board or the committee. However, the board and the committee will carefully consider the voting results on this proposal in future decisions on executive compensation. Your advisory vote will serve as an additional tool to guide the board and the committee in continuing to improve the alignment of the company's executive compensation programs with the long-term interests of the company and its stockholders and is consistent with our commitment to high standards of corporate governance.

Hess' 2017 advisory vote on executive compensation received the approval of over 96% of shares present and entitled to vote at the 2017 annual meeting. Following the 2017 vote, we continued the outreach program we undertook with our stockholders and other stakeholders to discuss and solicit their views on matters of interest to them relating to our executive compensation program. For the reasons stated in the Compensation Discussion and Analysis, we believe that our executive compensation program is tailored to our strategic plans, appropriately aligns executive pay with company performance and incentivizes management to work for the long-term growth of stockholder value.

The board of directors unanimously recommends stockholders vote FOR, on an advisory basis, the following resolution:

"RESOLVED, that the compensation paid to the company's named executive officers, as disclosed pursuant to Item 402 of Regulation S-K, including the Compensation Discussion and Analysis, compensation tables and narrative discussion, is hereby APPROVED."

Adoption of the resolution requires the affirmative vote of a majority of the shares present in person or represented by proxy and entitled to vote at the 2018 annual meeting. Abstentions will have the same effect as a vote against this proposal. Broker non-votes will not be counted as present and are not entitled to vote on the proposal.



The board of directors unanimously recommends that stockholders vote FOR the approval of the compensation of our named executive officers.



PROPOSAL 3: RATIFICATION OF THE SELECTION OF ERNST & YOUNG LLP AS OUR INDEPENDENT REGISTERED PUBLIC ACCOUNTANTS

The audit committee is directly responsible for the appointment, compensation, retention and oversight of the independent registered public accountants retained to audit the company's financial statements. Accordingly, the audit committee has selected the firm of Ernst & Young LLP as the independent registered public accountants of the company for the fiscal year ending December 31, 2018. Ernst & Young LLP has acted for the company in this capacity for many years. During this time, Ernst & Young LLP has gained significant knowledge about our operations and business, accounting policies and practices, and internal control over financial reporting.

The audit committee evaluated Ernst & Young LLP's qualifications, performance and independence, as described on pages 12 to 13, and the audit committee and the board believe that the continued retention of Ernst & Young LLP as the company's independent registered public accountants is in the best interest of the company and its stockholders. Therefore, the board proposes that the stockholders ratify this selection at the annual meeting. Ratification of the appointment of Ernst & Young LLP as the independent registered public accountants of the company for the fiscal year ending December 31, 2018 requires the affirmative vote of a majority of the shares present in person or represented by proxy and entitled to vote at the annual meeting. Abstentions and broker non-votes will be counted as present for purposes of this vote and will have the effect of a vote against the proposal.

If the stockholders do not ratify the selection of Ernst & Young LLP, the selection of independent registered public accountants will be reconsidered by the audit committee.

Representatives of Ernst & Young LLP are expected to be present at the annual meeting and will be afforded the opportunity to make a statement if they desire and will be available to respond to appropriate questions.

Fee Information

Ernst & Young LLP's fees, by category of professional service in each of the last two fiscal years, were (in thousands):

	2017	2016
Audit Fees	\$ 8,066	\$ 8,362
Audit-Related Fees	1,066	1,458
Tax Fees	1,882	1,831
All Other Fees	0	0
Total	\$11,014	\$11,651

Audit fees include fees associated with the last annual audit, the reviews of the company's quarterly reports on Form 10-Q, reporting on the effectiveness of internal controls over financial reporting, SEC registration statements, the audit for our midstream joint venture and statutory audits required internationally. This amount also includes \$1.050 million for audit fees associated with the audit of Hess Midstream Partners LP.

Fees for audit-related services include pension and savings plan audits, attest services not required by statute or regulation, accounting consultations, acquisition and disposition reviews and consultations on internal accounting controls.

Tax fees include tax compliance services and United States and international tax advice and planning.

As part of its responsibility for oversight of the independent registered public accountants, the audit committee has established a pre-approval policy for the provision of engaging audit and permitted non-audit services provided by the company's independent registered public accountants. In accordance with this policy, each type of audit, audit-related, tax and other permitted service to be provided by the independent registered public accountants is specifically described and each such service, together with a fee level or budgeted amount for such service, is pre-approved annually by the audit committee. Each such service and budgeted amount is thereafter updated quarterly. Any type of

permitted service not previously approved by the audit committee must be specifically pre-approved before the service can be provided. For each fiscal year, the audit committee may determine appropriate ratios between categories of services and the total fees paid to the independent registered public accountants. The audit committee has delegated authority to the chairman of the audit committee to approve additional services or an increase in fees for a previously approved service in excess of the budgeted amount for that service. However, any increased fees or additional services so approved must be reported to the audit committee at its next scheduled meeting. In 2017 and 2016, all audit, audit-related, tax and other fees were pre-approved by the audit committee or the chairman of the audit committee. The audit committee has determined that the provision of all services approved in accordance with this policy is not incompatible with the independence of the independent registered public accountants.



The board of directors unanimously recommends that stockholders vote FOR the ratification of the selection of Ernst & Young LLP as independent registered public accountants for the year ending December 31, 2018.



QUESTIONS AND ANSWERS ABOUT THE ANNUAL MEETING AND VOTING

Why did I receive these proxy materials?

You have received these proxy materials because you are a Hess Corporation stockholder, and our board of directors is soliciting your authority, or proxy, to vote your shares at the 2018 annual meeting of stockholders. The proxy materials include our notice of annual meeting of stockholders, proxy statement and 2017 annual report. If you requested printed versions of these materials by mail, these materials also include the proxy card or voting instruction form for the annual meeting. Proxy cards are being solicited on behalf of our board of directors. The proxy materials include detailed information about the matters that will be discussed and voted on at the meeting, and provide updated information about our company that you should consider in order to make an informed decision when voting your shares. The proxy materials are first being furnished to stockholders on or about April 27, 2018.

The following proposals are scheduled to be voted on at the annual meeting:

- Proposal 1: Election of twelve director nominees;
- · Proposal 2: Advisory approval of the compensation of our named executive officers; and
- Proposal 3: Ratification of the selection of Ernst & Young LLP as our independent registered accountants for the fiscal year ending December 31, 2018.

Can I access the proxy materials on the internet?

Yes. The company's notice of annual meeting, proxy statement and 2017 annual report are available at http://www.envisionreports.com/HES.

In accordance with SEC rules, we are making our proxy materials available to stockholders over the internet. On or about April 27, 2018, we mailed a Notice of Internet Availability of Proxy Materials to our stockholders. The Notice contains instructions on how to access this proxy statement and our 2017 annual report and submit a proxy over the internet. If you received a Notice by mail, you will not receive a paper copy of the proxy materials unless you request such materials by following the instructions contained in the Notice.

The Notice also includes instructions about how to request delivery of future proxy materials electronically by e-mail, and we encourage you to do so. Choosing to receive future proxy materials by e-mail will save us the cost of printing and mailing the materials to you and will reduce the impact of our annual meeting on the environment. If you choose to receive future proxy materials by e-mail, you will receive an e-mail prior to the next stockholder meeting containing links to the proxy materials and the proxy voting website. Your election to receive proxy materials by e-mail will remain in effect until you change it.

How do I attend the annual meeting?

The annual meeting will be held at Hess Corporation, 1501 McKinney Street, Houston, Texas 77010 on Wednesday, June 6, 2018 at 9:00 a.m., local time. When you arrive, signs will direct you to the appropriate room. Please note that the doors to the meeting room will not be open until 8:00 a.m. You should be prepared to present valid government-issued photo identification, such as a driver's license or passport, for admittance. In addition, if you are a stockholder of record, your name will be verified against the list of stockholders of record prior to admittance to the annual meeting. If you are a beneficial owner, you must provide proof of beneficial ownership, such as your account statement showing that you own our stock, a copy of the voting instruction form provided by your broker, trustee or nominee, or other similar evidence of ownership. If you do not provide valid government-issued photo identification and comply with the other procedures outlined above, you will not be admitted to the annual meeting. Directions to attend the annual meeting can be found at www.hess.com/company/hess-offices. You do not need to attend the annual meeting to vote. Even if you plan to attend the annual meeting, please submit your vote in advance as instructed herein.

What is the quorum requirement for holding the 2018 annual meeting?

A majority of the outstanding shares of common stock, present in person or represented by proxy, will constitute a quorum at the annual meeting. Abstentions and broker non-votes will be counted as shares present for purposes of determining the presence of a quorum for the transaction of business.

Who can vote?

Holders of record of common stock at the close of business on April 16, 2018 will be entitled to vote at the annual meeting. Each share of common stock will be entitled to one vote on all matters properly brought before the meeting. As of April 16, 2018, there were 300,112,892 shares of common stock outstanding and entitled to vote at the annual meeting. There are no other voting securities of the company outstanding.

What is the difference between holding shares as a holder of record and as a beneficial owner?

If at the close of business on April 16, 2018, the record date for the annual meeting, your shares were held in an account at a brokerage firm, bank, dealer, or other similar organization or other nominee, then you are the beneficial owner of shares held in "street name" and the proxy materials, as applicable, are being forwarded to you by that organization. The organization holding your account is considered the stockholder of record for purposes of voting at the annual meeting. As a beneficial owner, you have the right to direct that organization on how to vote the shares in your account. If that organization is not given specific direction, shares held in the name of that organization may not be voted and will not be considered as present and entitled to vote on any matter to be considered at the annual meeting, except with respect to the ratification of the company's independent auditors. Brokers are not permitted to vote your shares for the election of directors or for the advisory vote on executive compensation without your instructions as to how to vote. Please instruct your broker how to vote your shares using the voting instruction form provided by your broker. The voting instruction forms provided by your bank, broker or other nominee will also include information about how to vote your shares over the internet or telephonically, if such options are available. Please return your completed voting instruction form to your broker and contact the person responsible for your account or vote by internet or telephone so that your vote can be counted.

How do I vote my shares?

You may vote your shares using one of the following methods (please also see the information provided above concerning the difference between holding shares as a holder of record and holding shares beneficially through a bank, broker or other nominee—beneficial holders should follow the voting instructions provided by such nominee):



Over the Internet

If you have access to the internet, you can submit your proxy online by following the instructions included on your proxy card or Notice (or voting instruction form in the case of beneficial holders for whom internet voting is available) for voting over the internet.



By Telephone

You can vote by calling a toll-free telephone number listed on the proxy card (or voting instruction form in the case of beneficial holders for whom telephone voting is available). Please refer to your proxy card or voting instruction form for instructions on voting by phone.



By Mail

You may vote your shares by completing, signing and mailing the proxy card included with your proxy materials (or voting instruction form in the case of beneficial holders). Please refer to your proxy card or voting instruction form for instructions on voting by mail.



In Person at the Annual Meeting

Stockholders are invited to attend the annual meeting and vote in person at the annual meeting. If you are a beneficial owner of shares you must obtain a legal proxy from the bank, broker or other holder of record of your shares to be entitled to vote those shares in person at the meeting.



A control number, located on the instruction sheet attached to the proxy card or Notice, is designated to verify your identity and allow you to vote your shares and confirm that your voting instructions have been recorded properly. If you vote via the internet or by telephone, there is no need to return a signed proxy card. However, you may still vote by proxy by using the proxy card.

As noted above, if you hold shares beneficially in street name through a bank, broker or other nominee, you may vote by submitting the enclosed voting instruction form. Telephone and internet voting may be also available—please refer to the voting instruction form provided by your bank, broker or other nominee for more information.

Can I change my vote?

Yes. You may revoke the proxy at any time prior to its use by:

- delivering a written notice to the secretary of the company, mailed to Hess Corporation, 1185 Avenue of the Americas, New York, New York 10036;
- · executing and submitting a later-dated proxy;
- · re-voting your shares by telephone or on the internet; or
- · attending the annual meeting and voting in person.

What vote is required to approve each of the proposals?

- Proposal 1: Election of directors: Directors will be elected by a majority of votes cast, which means that the number of shares voted "for" a director's election exceeds 50% of the number of votes cast with respect to that director's election. Abstentions and broker non-votes are not counted as votes cast.
- Proposal 2: Advisory vote to approve the compensation of the named executive officers: Approval of this proposal
 requires the affirmative vote of a majority of the shares present in person or represented by proxy and entitled to
 vote at the annual meeting. Abstentions will be counted as present for the purposes of this vote and will have the
 effect of a vote against the proposal. Broker non-votes will not be counted as present and are not entitled to vote
 on the proposal.
- Proposal 3: Ratification of the selection of Ernst & Young LLP as our independent registered public accountants:
 Approval of this proposal requires the affirmative vote of a majority of the shares present in person or represented by proxy and entitled to vote at the annual meeting. Abstentions and broker non-votes will be counted as present for purposes of this vote and will have the effect of a vote against the proposal.

What are the recommendations of the board of directors?

The board of directors unanimously recommends that you vote your shares on your proxy card:

- FOR the election of directors nominated herein;
- FOR the advisory approval of the compensation of our named executive officers; and
- FOR the proposal to ratify the selection of Ernst & Young LLP as independent auditors for the fiscal year ending December 31, 2018.

What does it mean if I receive more than one proxy card on or about the same time?

It generally means you hold shares registered in more than one account. In order to vote all of your shares, please sign and return each proxy card or, if you vote via the internet or telephone, vote once for each proxy card you receive.

What if I do not specify how I want my shares to be voted?

If you are the record holder of your shares and do not specify on your proxy card (or when giving your proxy by telephone or the internet) how you want to vote your shares, your shares will be voted:

- FOR the election of directors nominated herein;
- · FOR the advisory approval of the compensation of our named executive officers; and
- FOR the proposal to ratify the selection of Ernst & Young LLP as independent auditors for the fiscal year ending December 31, 2018.

If you are a beneficial owner of shares and do not specify how you want to vote, your shares may not be voted by the record holder and will not be considered as present and entitled to vote on any matter to be considered at the annual meeting, except with respect to the ratification of the company's independent auditors. If your shares are held of record by a bank, broker, or other nominee, we urge you to give instructions to your bank, broker, or other nominee as to how you wish your shares to be voted so you may participate in the stockholder voting on these important matters.

What is the effect of an "abstain" vote?

Abstentions are considered to be present and entitled to vote with respect to each relevant proposal, but will not be considered a vote cast with respect to that proposal. Therefore, an abstention will effectively be a vote against each of the proposals, except for the election of directors.

What is a "broker non-vote"?

A "broker non-vote" occurs when a beneficial owner of shares held by a broker, bank or other nominee fails to provide the record holder with voting instructions on any "non-routine" matters brought to a vote at a stockholder meeting.

Under the rules of the New York Stock Exchange ("NYSE"), "non-routine" matters include, among others, the election of directors and the advisory vote to approve the compensation of named executive officers. As such, a broker may not vote your shares with respect to such matters without your instructions.

If your shares are held of record by a bank, broker, or other nominee, we urge you to give instructions to your bank, broker, or other nominee as to how you wish your shares to be voted so you may participate in the stockholder voting on these important matters.

What should I do if I have other questions?

If you have any questions or require any assistance with voting your shares, please contact our proxy solicitor, MacKenzie Partners Inc., toll free at (800) 322-2885 or directly at (212) 929-5500.



ADDITIONAL INFORMATION

Availability of additional materials

The company will provide to any person whose proxy is solicited by this proxy statement, without charge, upon written request to the company's corporate secretary at our principal executive offices at Hess Corporation, 1185 Avenue of the Americas, New York, New York 10036, a copy of the company's annual report on Form 10-K for the fiscal year ended December 31, 2017, or the company's proxy statement. The company's proxy statement and annual report are also available on our website at www.hess.com.

The information provided on the company's website is referenced in this proxy statement for information purposes only. Neither the information on the company's website, nor the information in the company's sustainability report, shall be deemed to be a part of or incorporated by reference into this proxy statement or any other filings we make with the SEC.

Proxy solicitation expenses

The cost of preparing and mailing the Notice of Internet Availability of Proxy Materials, this proxy statement and the accompanying proxy and the cost of solicitation of proxies on behalf of the board of directors will be borne by the company. Solicitation will be made by mail and internet. Some personal solicitation may be made by directors, officers and employees without special compensation, other than reimbursement for expenses. In addition, we have retained MacKenzie Partners Inc. to aid in the solicitation. Its fees for this solicitation are not expected to exceed \$25,000, exclusive of expenses.

Brokers and other nominees will be requested to solicit proxies or authorizations from beneficial owners and will be reimbursed for their reasonable and documented expenses in connection therewith.

Submission of stockholder proposals and nominations for the 2019 annual meeting

Proposals and Director Nominees for Inclusion in Proxy Materials

Proposals which stockholders wish to include in the company's proxy materials relating to the 2019 annual meeting of stockholders must be received by the corporate secretary at the address below no later than December 28, 2018 (120 days prior to the one-year anniversary of this proxy statement). Such proposals must meet the requirements of the applicable SEC rules and regulations to be eligible for inclusion in the company's proxy materials. Proposals must be addressed to:

Hess Corporation 1185 Avenue of the Americas New York, N.Y. 10036 Attn: Corporate Secretary

Stockholder nominations for candidates for election at the 2019 annual meeting of stockholders which the stockholders wish to include in the company's proxy materials relating to the 2019 annual meeting of stockholders pursuant to the company's proxy access by-law must be received by the company at the above address on or prior to March 8, 2019 (90 days prior to the one-year anniversary of the 2018 annual meeting) together with the information required by the proxy access provision in the company's by-laws.

Proposals and Director Nominees for Presentation at the Annual Meeting

Any stockholder proposal for, or nominations for candidates for election at, the 2019 annual meeting of stockholders which the proponent does not wish to include in the company's proxy materials for that meeting must be received on or prior to March 8, 2019 (90 days prior to the one-year anniversary of the 2018 annual meeting) together with the information required by the company's by-laws. If the notice of such proposal or nomination is received by the company at the above address after March 8, 2019, the proposal or nomination will be considered untimely, and if voted at the annual meeting, will be subject to the discretionary authority of proxies solicited by the board of directors.

OTHER MATTERS

The board of directors knows of no other matters to come before the meeting. Should any unanticipated business properly come before the meeting, the persons named in the enclosed proxy will vote in accordance with their best judgment. The accompanying proxy confers discretionary authority to such persons to vote on any unanticipated matters.

It is important that proxies be returned promptly. Stockholders are urged to date and sign the proxy and return it promptly in the accompanying envelope, or to vote via the internet or by calling the toll-free number as instructed on the proxy card.

By order of the Board of Directors,

Timothy B. Goodell Secretary

April 27, 2018



