

# JPMORGAN CHASE & CO.

## Structured Investments

## \$ Upside Auto Callable Single Observation Reverse Exchangeable Notes due July 19, 2012 Each Linked to the Common Stock of a Different Single Reference Stock Issuer

### General

- This term sheet relates to four (4) separate note offerings. Each issue of offered notes is linked to one, and only one, Reference Stock. You may participate in any of the four (4) note offerings or, at your election, in two or more of the offerings. This term sheet does not, however, allow you to purchase a note linked to a basket of some or all of the Reference Stocks described below.
- The notes are designed for investors who seek a higher interest rate than either the current dividend yield on the applicable Reference Stock or the yield on a conventional debt security with the same maturity issued by us or an issuer with a comparable credit rating. Investors should be willing to forgo the potential to participate in the appreciation of the applicable Reference Stock, to accept the risks of owning equities in general and the applicable Reference Stock, in particular, to assume the risk that the notes will be automatically called and the investors will receive less interest than if the notes are not automatically called and, if the notes are not automatically called, to lose some or all of their principal at maturity.
- Each issue of offered notes will pay interest monthly at the fixed rate specified for that issue below. **However, the notes do not guarantee any return of principal at maturity. Instead, if the notes are not automatically called, the payment at maturity will be based on whether the Final Share Price of the applicable Reference Stock is less than the applicable Initial Share Price by more than the applicable Buffer Amount as described below. If the notes are automatically called, you will receive, for each \$1,000 principal amount note, \$1,000 plus accrued and unpaid interest. Any payment on the notes is subject to the credit risk of JPMorgan Chase & Co.**
- If the notes are not automatically called, payment at maturity for each \$1,000 principal amount note will be either a cash payment of \$1,000 or delivery of shares of the applicable Reference Stock (or, at our election, the Cash Value thereof), in each case, together with any accrued and unpaid interest, as described below. **Any payment on the notes is subject to the credit risk of JPMorgan Chase & Co.**
- Senior unsecured obligations of JPMorgan Chase & Co. maturing July 19, 2012\*
- Minimum denominations of \$1,000 and integral multiples thereof

### Key Terms

Automatic Call:	If on the Call Date, the closing price of the applicable Reference Stock is greater than the applicable Initial Share Price, the notes will be automatically called on the Call Date.								
Payment if Called:	If the notes are automatically called, on the Call Settlement Date, for each \$1,000 principal amount note, you will receive \$1,000 plus any accrued and unpaid interest to but excluding the Call Settlement Date.								
Pricing Date:	On or about January 13, 2012								
Settlement Date:	On or about January 19, 2012								
Call Date*:	April 16, 2012								
Call Settlement Date*:	The first Interest Payment Date after the Call Date								
Observation Date*:	July 16, 2012*								
Maturity Date*:	July 19, 2012*								
Payment at Maturity:	If the notes are not automatically called, the payment at maturity, in excess of any accrued and unpaid interest, will be based on the performance of the applicable Reference Stock. If the notes are not automatically called, for each \$1,000 principal amount note, you will receive \$1,000 plus any accrued and unpaid interest at maturity, unless the applicable Final Share Price is less than the applicable Initial Share Price by more than the applicable Buffer Amount. If the notes are not automatically called and the applicable Final Share Price is less than the applicable Initial Share Price by more than the applicable Buffer Amount, at maturity you will receive, in addition to any accrued and unpaid interest, instead of the principal amount of your notes, the number of shares of the applicable Reference Stock equal to the applicable Physical Delivery Amount (or, at our election, the Cash Value thereof). Fractional shares will be paid in cash. <b>The market value of the Physical Delivery Amount or the Cash Value thereof will most likely be substantially less than the principal amount of your notes, and may be zero.</b>								
Other Key Terms:	See "Additional Key Terms" on page TS-1 of this term sheet.								

Reference Stock Issuer	Page Number	Ticker Symbol	Interest Rate <sup>†</sup>		Buffer Amount	Initial Share Price	CUSIP	Approximate Monthly Coupon	Hypothetical Tax Allocation of Monthly Coupon <sup>††</sup>	
			If Not Automatically Called	If Automatically Called					Interest on Deposit	Put Premium
Bank of America Corporation	TS-6	BAC	At least 5.50% (in each case equivalent to at least 11.00% per annum, payable at a rate of at least 0.9167% per month)	At least 2.75% (in each case equivalent to at least 11.00% per annum, payable at a rate of at least 0.9167% per month)	35.00% of the Initial Share Price		48125VHM5	\$9.17	6.45%	93.55%
The Goodyear Tire & Rubber Company	TS-8	GT	At least 6.25% (in each case equivalent to at least 12.50% per annum, payable at a rate of at least 1.0417% per month)	At least 3.125% (in each case equivalent to at least 12.50% per annum, payable at a rate of at least 1.0417% per month)	25.00% of the Initial Share Price		48125VHN3	\$10.42	5.68%	94.32%
CBS Corporation	TS-10	CBS	At least 5.00% (in each case equivalent to at least 10.00% per annum, payable at a rate of at least 0.8333% per month)	At least 2.50% (in each case equivalent to at least 10.00% per annum, payable at a rate of at least 0.8333% per month)	20.00% of the Initial Share Price		48125VHP8	\$8.33	7.10%	92.90%
Freeport-McMoRan Copper & Gold Inc.	TS-12	FCX	At least 6.25% (in each case equivalent to at least 12.50% per annum, payable at a rate of at least 1.0417% per month)	At least 3.125% (in each case equivalent to at least 12.50% per annum, payable at a rate of at least 1.0417% per month)	25.00% of the Initial Share Price		48125VHQ6	\$10.42	5.68%	94.32%

\* Subject to postponement in the event of a market disruption event and as described under "Description of Notes — Payment at Maturity," "Description of Notes — Interest Payments" and "Description of Notes — Postponement of a Determination Date" in the accompanying product supplement no. 7-II

<sup>†</sup> The actual interest rate will be determined on the pricing date.

<sup>††</sup> Based on one reasonable treatment of the notes, as described herein under "Selected Purchase Considerations — Tax Treatment as a Unit Comprising a Put Option and a Deposit" and in the accompanying product supplement no. 7-II under "Material U.S. Federal Income Tax Consequences" on page PS-36. The allocations presented herein were determined as of January 3, 2012; the actual allocations will be determined as of the Pricing Date and may differ.

**Investing in the Upside Auto Callable Single Observation Reverse Exchangeable Notes involves a number of risks. See "Risk Factors" beginning on page PS-8 of the accompanying product supplement no. 7-II and "Selected Risk Considerations" beginning on page TS-2 of this term sheet.**

Neither the Securities and Exchange Commission nor any state securities commission has approved or disapproved of the notes or passed upon the accuracy or the adequacy of this term sheet or the accompanying product supplement, prospectus supplement and prospectus. Any representation to the contrary is a criminal offense.

	Price to Public (1)	Fees and Commissions (2)	Proceeds to Us
Per note	\$	\$	\$
Total	\$	\$	\$

(1) The price to the public includes the estimated cost of hedging our obligations under the notes through one or more of our affiliates.

(2) In no event will the fees and commissions received by J.P. Morgan Securities LLC, which we refer to as JPMS, which include concessions to be allowed to other affiliated or unaffiliated dealers, exceed \$60.00 per \$1,000 principal amount note for any of the four (4) offerings listed above. For more detailed information about fees, commissions and concessions, please see "Supplemental Plan of Distribution" on the last page of this term sheet.

*The notes are not bank deposits and are not insured by the Federal Deposit Insurance Corporation or any other governmental agency, nor are they obligations of, or guaranteed by, a bank.*

J.P.Morgan

## Additional Terms Specific to Each Note Offering

JPMorgan Chase & Co. has filed a registration statement (including a prospectus) with the Securities and Exchange Commission, or SEC, for the offering to which this term sheet relates. Before you invest, you should read the prospectus in that registration statement and the other documents relating to this offering that JPMorgan Chase & Co. has filed with the SEC for more complete information about JPMorgan Chase & Co. and this offering. You may get these documents without cost by visiting EDGAR on the SEC website at [www.sec.gov](http://www.sec.gov). Alternatively, JPMorgan Chase & Co., any agent or any dealer participating in this offering will arrange to send you the prospectus, the prospectus supplement, product supplement no. 7-II and this term sheet if you so request by calling toll-free 866-535-9248.

This term sheet relates to four (4) separate note offerings. Each issue of offered notes is linked to one, and only one, Reference Stock. The purchaser of a note will acquire a security linked to a single Reference Stock (not to a basket or index that includes another Reference Stock). You may participate in any of the four (4) note offerings or, at your election, in two or more of the offerings. You may revoke your offer to purchase the notes at any time prior to the time at which we accept such offer by notifying the applicable agent. We reserve the right to withdraw, cancel or modify either offering and to reject orders in whole or in part. In the event of any changes to the terms of the notes, we will notify you and you will be asked to accept such changes in connection with your purchase. You may also choose to reject such changes in which case we may reject your offer to purchase. While each note offering relates only to a single Reference Stock identified on the cover page, you should not construe that fact as a recommendation of the merits of acquiring an investment linked to that Reference Stock (or any other Reference Stock) or as to the suitability of an investment in the notes.

You should read this term sheet together with the prospectus dated November 14, 2011, as supplemented by the prospectus supplement dated November 14, 2011 relating to our Series E medium-term notes of which these notes are a part, and the more detailed information contained in product supplement no. 7-II dated November 16, 2011. **This term sheet, together with the documents listed below, contains the terms of the notes and supersedes all other prior or contemporaneous oral statements as well as any other written materials including preliminary or indicative pricing terms, correspondence, trade ideas, structures for implementation, sample structures, fact sheets, brochures or other educational materials of ours.** You should carefully consider, among other things, the matters set forth in “Risk Factors” in the accompanying product supplement no. 7-II, as the notes involve risks not associated with conventional debt securities. We urge you to consult your investment, legal, tax, accounting and other advisers before you invest in the notes.

You may access these documents on the SEC website at [www.sec.gov](http://www.sec.gov) as follows (or if such address has changed, by reviewing our filings for the relevant date on the SEC website):

- Product supplement no. 7-II dated November 16, 2011:  
[http://www.sec.gov/Archives/edgar/data/19617/000089109211007680/e46240\\_424b2.pdf](http://www.sec.gov/Archives/edgar/data/19617/000089109211007680/e46240_424b2.pdf)
- Prospectus supplement dated November 14, 2011:  
[http://www.sec.gov/Archives/edgar/data/19617/000089109211007578/e46180\\_424b2.pdf](http://www.sec.gov/Archives/edgar/data/19617/000089109211007578/e46180_424b2.pdf)
- Prospectus dated November 14, 2011:  
[http://www.sec.gov/Archives/edgar/data/19617/000089109211007568/e46179\\_424b2.pdf](http://www.sec.gov/Archives/edgar/data/19617/000089109211007568/e46179_424b2.pdf)

Our Central Index Key, or CIK, on the SEC website is 19617. As used in this term sheet, the “Company,” “we,” “us” and “our” refer to JPMorgan Chase & Co.

## Additional Key Terms

Interest Payment Dates*:	Interest on the notes will be payable monthly in arrears on the 19th calendar day of each month, up to and including the final monthly interest payment, which will be payable on the Maturity Date or the Call Settlement Date, as applicable (each such day, an “Interest Payment Date”), commencing February 19, 2012. See “Selected Purchase Considerations — Monthly Interest Payments” in this term sheet for more information.
Physical Delivery Amount:	The number of shares of the applicable Reference Stock, per \$1,000 principal amount note, equal to \$1,000 divided by the applicable Initial Share Price, subject to adjustments
Cash Value:	The product of (1) \$1,000 divided by the applicable Initial Share Price and (2) the applicable Final Share Price, subject to adjustments
Initial Share Price:	The closing price of the applicable Reference Stock on the Pricing Date, divided by the applicable Stock Adjustment Factor. The Initial Share Price is subject to adjustments in certain circumstances. See “General Terms of Notes — Anti-Dilution Adjustments” and “General Terms of Notes — Reorganization Events” in the accompanying product supplement no. 7-II for further information about these adjustments.
Final Share Price:	The closing price of the applicable Reference Stock on the Observation Date
Stock Adjustment Factor:	For each Reference Stock, set equal to 1.0 on the Pricing Date, subject to adjustment under certain circumstances. See “General Terms of Notes — Anti-Dilution Adjustments” in the accompanying product supplement no. 7-II.

## Selected Purchase Considerations

- **THE NOTES OFFER A HIGHER INTEREST RATE THAN THE YIELD ON DEBT SECURITIES OF COMPARABLE MATURITY ISSUED BY US OR AN ISSUER WITH A COMPARABLE CREDIT RATING** — The notes will pay interest at the applicable Interest Rate specified on the cover of this term sheet, which is higher than the yield currently available on debt securities of comparable maturity issued by us or an issuer with a comparable credit rating. Because the notes are our senior unsecured obligations, payment of any amount on the notes is subject to our ability to pay our obligations as they become due.
- **MONTHLY INTEREST PAYMENTS** — The notes offer monthly interest payments as specified on the cover of this term sheet. Interest will be payable monthly in arrears on the 19th calendar day of each month, up to and including the final monthly interest payment, which will be payable on the Maturity Date or the Call Settlement Date, as applicable (each such day, an “Interest Payment Date”). Interest will be payable to the holders of record at the close of business on the business day immediately preceding the applicable Interest Payment Date. If an Interest Payment Date is not a business day, payment will be made on the next business day immediately following such day, but no additional interest will accrue as a result of the delayed payment. For example, the monthly Interest Payment Date for February 2012 is February 19, 2012, but because that day is not a business day, payment of interest with respect to that Interest Payment Date will be made on February 21, 2012, the next succeeding business day.
- **POTENTIAL EARLY EXIT AS A RESULT OF THE AUTOMATIC CALL FEATURE** — If the closing price of the applicable



Reference Stock is greater than the applicable Initial Share Price on the Call Date, your notes will be automatically called prior to the maturity date. Under these circumstances, on the Call Settlement Date, for each \$1,000 principal amount note, you will receive \$1,000 plus accrued and unpaid interest to but excluding the Call Settlement Date.

- **THE NOTES DO NOT GUARANTEE THE RETURN OF YOUR PRINCIPAL IF THE NOTES ARE NOT AUTOMATICALLY CALLED** — If the notes are not automatically called, we will pay you your principal back at maturity so long as the applicable Final Share Price is not less than the applicable Initial Share Price by more than the applicable Buffer Amount on the Observation Date. **However, if the notes are not automatically called and if the applicable Final Share Price is less than the applicable Initial Share Price by more than the applicable Buffer Amount, you could lose the entire principal amount of your notes.**
- **TAX TREATMENT AS A UNIT COMPRISING A PUT OPTION AND A DEPOSIT** — You should review carefully the section entitled “Material U.S. Federal Income Tax Consequences” in the accompanying product supplement no. 7-II. Based on the advice of Davis Polk & Wardwell LLP, our special tax counsel, and on current market conditions, in determining our reporting responsibilities we intend to treat the notes for U.S. federal income tax purposes as units each comprising: (x) a Put Option written by you that is automatically terminated if an Automatic Call occurs and that, if not terminated, requires you to purchase the Reference Stock (or, at our option, receive the Cash Value thereof) from us at maturity under circumstances where the payment due at maturity is the Physical Delivery Amount and (y) a Deposit of \$1,000 per \$1,000 principal amount note to secure your potential obligation under the Put Option. By purchasing the notes, you agree (in the absence of an administrative determination or judicial ruling to the contrary) to follow this treatment and the allocations described in the following paragraph. However, there are other reasonable treatments that the Internal Revenue Service (the “IRS”) or a court may adopt, in which case the timing and character of any income or loss on the notes could be significantly and adversely affected. In addition, in 2007 Treasury and the IRS released a notice requesting comments on the U.S. federal income tax treatment of “prepaid forward contracts” and similar instruments. While it is not clear whether the notes would be viewed as similar to the typical prepaid forward contract described in the notice, it is possible that any Treasury regulations or other guidance promulgated after consideration of these issues could materially and adversely affect the tax consequences of an investment in the notes, possibly with retroactive effect. The notice focuses on a number of issues, the most relevant of which for holders of the notes are the character of income or loss (including whether the Put Premium might be currently included as ordinary income) and the degree, if any, to which income realized by Non-U.S. Holders should be subject to withholding tax.

We will determine the portion of each interest payment on the notes that we will allocate to interest on the Deposit and to Put Premium, respectively, and will provide that allocation in the pricing supplement for the notes. If the notes had priced on January 3, 2012, the interest payments and the percentages thereof that we would have allocated to interest on the Deposit and to Put Premium would have been as specified on the cover of this term sheet. The actual allocations that we will determine for the notes may differ from these hypothetical allocations, and will depend upon a variety of factors, including actual market conditions and our borrowing costs for debt instruments of comparable maturities on the Pricing Date. Assuming that the treatment of the notes as units each comprising a Put Option and a Deposit is respected, amounts treated as interest on the Deposit will be taxed as ordinary income, while the Put Premium will not be taken into account prior to maturity or sale, including as a result of an Automatic Call.

Both U.S. and Non-U.S. Holders should consult their tax advisers regarding all aspects of the U.S. federal income tax consequences of an investment in the notes, including possible alternative treatments and the issues presented by the 2007 notice. Purchasers who are not initial purchasers of notes at the issue price should also consult their tax advisers with respect to the tax consequences of an investment in the notes, including possible alternative treatments, as well as the allocation of the purchase price of the notes between the Deposit and the Put Option.

### Selected Risk Considerations

An investment in the notes involves significant risks. Investing in the notes is not equivalent to investing directly in either of the Reference Stocks. These risks are explained in more detail in the “Risk Factors” section of the accompanying product supplement no. 7-II dated November 16, 2011.

- **YOUR INVESTMENT IN THE NOTES MAY RESULT IN A LOSS** — The notes do not guarantee any return of principal. If the notes are not automatically called, the payment at maturity will be based on whether the applicable Final Share Price is less than the applicable Initial Share Price by more than the applicable Buffer Amount. Under certain circumstances, you will receive at maturity a predetermined number of shares of the applicable Reference Stock (or, at our election, the Cash Value thereof). The market value of those shares of the applicable Reference Stock or the Cash Value thereof will most likely be less than the principal amount of each note and may be zero. **Accordingly, you could lose up to the entire principal amount of your notes.**
- **THE AUTOMATIC CALL FEATURE MAY FORCE A POTENTIAL EARLY EXIT** — The notes will be automatically called before maturity if the closing price of the applicable Reference Stock is greater than the applicable Initial Share Price on the Call Date. Under these circumstances, the amount of interest payable on the notes will be less than the full amount of interest that would have been payable if the notes were held to maturity, and, for each \$1,000 principal amount note, you will receive \$1,000 plus accrued and unpaid interest to but excluding the Call Settlement Date.
- **THE BENEFIT PROVIDED BY THE BUFFER AMOUNT MAY TERMINATE ON THE OBSERVATION DATE** — If the notes are not automatically called and the closing price of the applicable Reference Stock on the Observation Date (*i.e.*, the applicable Final Share Price) is less than the applicable Initial Share Price minus the applicable Buffer Amount, you will be fully exposed to any depreciation in the applicable Reference Stock. Because the applicable Final Share Price will be determined based on the applicable closing price on a single trading day near the end of the term of the notes, the price of the applicable Reference Stock at the maturity date or at other times during the term of the notes could be at a level above the applicable Initial Share Price minus the applicable Buffer Amount. This difference could be

particularly large if there is a significant decrease in the price of the applicable Reference Stock during the later portion of the term of the notes or if there is significant volatility in the price of the applicable Reference Stock during the term of the notes, especially on dates near the Observation Date.

- **CREDIT RISK OF JPMORGAN CHASE & CO.** — The notes are subject to the credit risk of JPMorgan Chase & Co. and our credit ratings and credit spreads may adversely affect the market value of the notes. Investors are dependent on JPMorgan Chase & Co.'s ability to pay all amounts due on the notes, and therefore investors are subject to our credit risk and to changes in the market's view of our creditworthiness. Any decline in our credit ratings or increase in the credit spreads charged by the market for taking our credit risk is likely to affect adversely the value of the notes. If we were to default on our payment obligations, you may not receive any amounts owed to you under the notes and you could lose your entire investment.
- **POTENTIAL CONFLICTS** — We and our affiliates play a variety of roles in connection with the issuance of the notes, including acting as calculation agent. In performing these duties, the economic interests of the calculation agent and other affiliates of ours are potentially adverse to your interests as an investor in the notes. We and/or our affiliates may also currently or from time to time engage in business with the Reference Stock issuers, including extending loans to, or making equity investments in, the Reference Stock issuers or providing advisory services to the Reference Stock issuers. In addition, one or more of our affiliates may publish research reports or otherwise express opinions with respect to the Reference Stock issuers, and these reports may or may not recommend that investors buy or hold the Reference Stocks. As a prospective purchaser of the notes, you should undertake an independent investigation of the applicable Reference Stock as in your judgment is appropriate to make an informed decision with respect to an investment in the notes.
- **REINVESTMENT RISK** — If your notes are automatically called early, the term of the notes may be reduced to as short as three months and you will not receive interest payments after the Call Settlement Date. There is no guarantee that you would be able to reinvest the proceeds from an investment in the notes at a comparable return and/or with a comparable interest rate for a similar level of risk in the event the notes are automatically called prior to the Maturity Date.
- **SINGLE STOCK RISK** — The price of the applicable Reference Stock can fall sharply due to factors specific to such Reference Stock and its issuer, such as stock price volatility, earnings, financial conditions, corporate, industry and regulatory developments, management changes and decisions and other events, as well as general market factors, such as general stock market volatility and levels, interest rates and economic and political conditions.
- **CERTAIN BUILT-IN COSTS ARE LIKELY TO AFFECT ADVERSELY THE VALUE OF THE NOTES PRIOR TO MATURITY** — While the payment at maturity, if any, or upon an automatic call described in this term sheet is based on the full principal amount of your notes, the original issue price of the notes includes the agent's commission and the estimated cost of hedging our obligations under the notes. As a result, and as a general matter, the price, if any, at which JPMS will be willing to purchase notes from you in secondary market transactions, if at all, will likely be lower than the original issue price and any sale prior to the maturity date could result in a substantial loss to you. This secondary market price will also be affected by a number of factors aside from the agent's commission and hedging costs, including those referred to under "Many Economic and Market Factors Will Influence the Value of the Notes" below. The notes are not designed to be short-term trading instruments. Accordingly, you should be able and willing to hold your notes to maturity.
- **BUFFER AMOUNT APPLIES ONLY IF YOU HOLD THE NOTES TO MATURITY** — Assuming the notes are not automatically called, we will pay you your principal back at maturity only if the applicable Final Share Price is not below the applicable Initial Share Price by more than the applicable Buffer Amount and the notes are held to maturity. If the notes are not automatically called and the applicable Final Share Price is less than the applicable Initial Share Price by more than the applicable Buffer Amount, the benefit provided by the applicable Buffer Amount will be eliminated and you will be fully exposed at maturity to any decline in the market price of the applicable Reference Stock.
- **VOLATILITY RISK** — Greater expected volatility with respect to the applicable Reference Stock indicates a greater likelihood as of the Pricing Date that the applicable Reference Stock could close below the applicable Initial Share Price by more than the applicable Buffer Amount on the Observation Date. The applicable Reference Stock's volatility, however, can change significantly over the term of the notes. The closing price of the applicable Reference Stock could fall sharply on the Observation Date, which could result in a significant loss of principal.
- **YOUR RETURN ON THE NOTES IS LIMITED TO THE PRINCIPAL AMOUNT PLUS ACCRUED INTEREST REGARDLESS OF ANY APPRECIATION IN THE VALUE OF THE APPLICABLE REFERENCE STOCK** — If the notes are not automatically called and the applicable Final Share Price is not below the applicable Initial Share Price by more than the applicable Buffer Amount, for each \$1,000 principal amount note, you will receive \$1,000 at maturity plus any accrued and unpaid interest, regardless of any appreciation in the value of the applicable Reference Stock, which may be significant. If the notes are automatically called, for each \$1,000 principal amount note, you will receive \$1,000 on the applicable Call Settlement Date plus any accrued and unpaid interest, regardless of the appreciation in the value of the applicable Reference Stock, which may be significant. Accordingly, the return on the notes may be significantly less than the return on a direct investment in the applicable Reference Stock during the term of the notes.
- **NO OWNERSHIP RIGHTS IN THE APPLICABLE REFERENCE STOCK** — As a holder of the notes, you will not have any ownership interest or rights in the applicable Reference Stock, such as voting rights or dividend payments. In addition, the applicable Reference Stock issuer will not have any obligation to consider your interests as a holder of

the notes in taking any corporate action that might affect the value of the applicable Reference Stock and the notes.

- **NO AFFILIATION WITH THE REFERENCE STOCK ISSUERS** — We are not affiliated with the issuers of the Reference Stocks. We assume no responsibility for the adequacy of the information about the Reference Stock issuers contained in this term sheet or in product supplement no. 7-II. You should undertake your own investigation into the Reference Stocks and their issuers. We are not responsible for the Reference Stock issuers' public disclosure of information, whether contained in SEC filings or otherwise.
- **LACK OF LIQUIDITY** — The notes will not be listed on any securities exchange. JPMS intends to offer to purchase the notes in the secondary market but is not required to do so. Even if there is a secondary market, it may not provide enough liquidity to allow you to trade or sell the notes easily. Because other dealers are not likely to make a secondary market for the notes, the price at which you may be able to trade your notes is likely to depend on the price, if any, at which JPMS is willing to buy the notes.
- **HEDGING AND TRADING IN THE REFERENCE STOCKS** — While the notes are outstanding, we or any of our affiliates may carry out hedging activities related to the notes, including in the Reference Stocks or instruments related to such Reference Stocks. We or our affiliates may also trade in the Reference Stocks or instruments related to the Reference Stocks from time to time. Any of these hedging or trading activities as of the Pricing Date and during the term of the notes could adversely affect the likelihood of an automatic call or our payment to you at maturity. It is possible that these hedging or trading activities could result in substantial returns for us or our affiliates while the value of the notes declines.
- **THE ANTI-DILUTION PROTECTION FOR THE REFERENCE STOCKS IS LIMITED AND MAY BE DISCRETIONARY** — The calculation agent will make adjustments to a Stock Adjustment Factor for certain corporate events affecting the applicable Reference Stock. However, the calculation agent will not make an adjustment in response to all events that could affect the applicable Reference Stock. If an event occurs that does not require the calculation agent to make an adjustment, the value of the notes may be materially and adversely affected. You should also be aware that the calculation agent may make adjustments in response to events that are not described in the accompanying product supplement to account for any diluting or concentrative effect, but the calculation agent is under no obligation to do so or to consider your interests as a holder of the notes in making these determinations.
- **MANY ECONOMIC AND MARKET FACTORS WILL INFLUENCE THE VALUE OF THE NOTES** — In addition to the value of the applicable Reference Stock and interest rates on any day, the value of the notes will be affected by a number of economic and market factors that may either offset or magnify each other and which are set out in more detail in product supplement no. 7-II.



## The Reference Stocks

### Public Information

All information contained herein on the Reference Stocks and on the Reference Stock Issuers is derived from publicly available sources and is provided for informational purposes only. Companies with securities registered under the Securities Exchange Act of 1934, as amended, which we refer to as the Exchange Act, are required to periodically file certain financial and other information specified by the SEC. Information provided to or filed with the SEC by a Reference stock issuer pursuant to the Exchange Act can be located by reference to SEC file number provided below, and can be accessed through [www.sec.gov](http://www.sec.gov). We do not make any representation that these publicly available documents are accurate or complete. See “The Reference Stock” beginning on page PS-22 of the accompanying product supplement no. 7-II for more information.

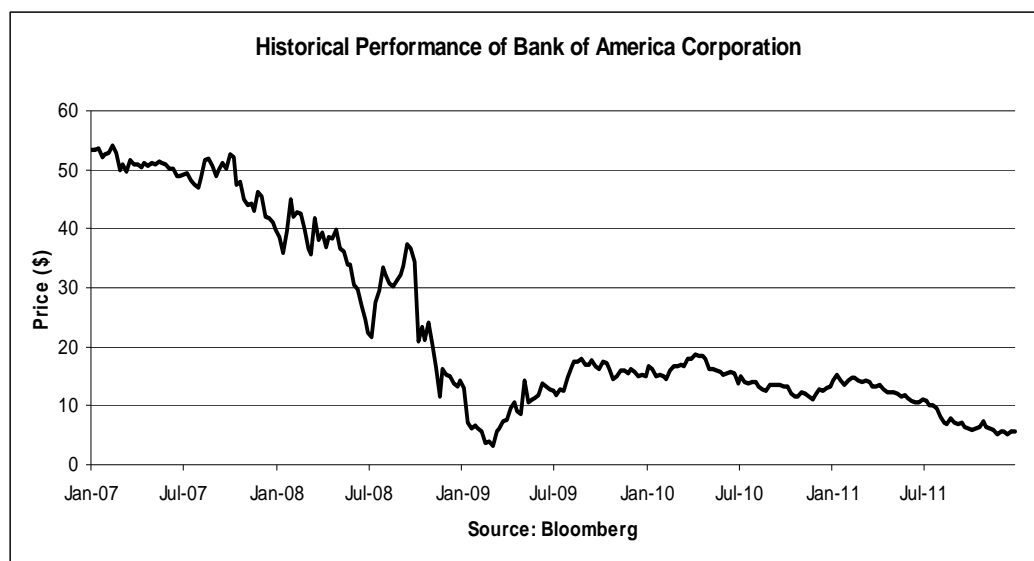
### *Bank of America Corporation (“Bank of America”)*

According to its publicly available filings with the SEC, Bank of America is a financial institution that serves individual consumers, small- and middle-market businesses, large corporations and governments with banking, investing, asset management and other financial and risk management products and services. The common stock of Bank of America, par value \$0.01 per share, is listed on the New York Stock Exchange, which we refer to as the relevant exchange for purposes of Bank of America in the accompanying product supplement no. 7-II. Bank of America’s SEC file number is 001-06523.

### Historical Information Regarding the Common Stock of Bank of America

The following graph sets forth the historical performance of the common stock of Bank of America based on the weekly closing price (in U.S. dollars) of the common stock of Bank of America from January 5, 2007 through December 30, 2011. The closing price of the common stock of Bank of America on January 3, 2012 was \$5.80. We obtained the closing prices below from Bloomberg Financial Markets, without independent verification. The closing prices may be adjusted by Bloomberg Financial Markets for corporate actions such as stock splits, public offerings, mergers and acquisitions, spin-offs, delistings and bankruptcy. We make no representation or warranty as to the accuracy or completeness of the information obtained from Bloomberg Financial Markets.

Since its inception, the closing price of the common stock of Bank of America has experienced significant fluctuations. The historical performance of the common stock of Bank of America should not be taken as an indication of future performance, and no assurance can be given as to the closing prices of the common stock of Bank of America on the pricing date, the Call Date or the Observation Date. We cannot give you assurance that the performance of the common stock of Bank of America will result in the return of any of your initial investment. We make no representation as to the amount of dividends, if any, that Bank of America will pay in the future. In any event, as an investor in the notes, you will not be entitled to receive dividends, if any, that may be payable on the common stock of Bank of America.



## Examples of Hypothetical Payments at Maturity or Upon Automatic Call for Each \$1,000 Principal Amount Note Linked to the Common Stock of Bank of America

The following table illustrates hypothetical payments at maturity or upon an automatic call on a \$1,000 principal amount note linked to the common stock of Bank of America, based on a range of hypothetical Final Share Prices and closing prices on the Call Date. The numbers appearing in the following table and examples have been rounded for ease of analysis. For this table of hypothetical payments at maturity, we have also assumed the following:

- the Initial Share Price: \$5.80
- the Buffer Amount (in U.S. dollars): \$2.03
- the Interest Rate: 5.50% (equivalent to 11.00% per annum) if the note is held to maturity  
2.75% (equivalent to 11.00% per annum) if the note is automatically called on the Call Date

Hypothetical Closing Price on the Call Date	Hypothetical Final Share Price	Hypothetical Final Share Price expressed as a percentage of Initial Share Price	Payment at Maturity**	Payment on the Call Settlement Date**	Total Value of Payment Received at Maturity or on the Call Settlement Date**
\$11.60	N/A	N/A	N/A	\$1,000.00	\$1,000.00
\$8.70	N/A	N/A	N/A	\$1,000.00	\$1,000.00
\$7.25	N/A	N/A	N/A	\$1,000.00	\$1,000.00
\$6.09	N/A	N/A	N/A	\$1,000.00	\$1,000.00
<b>\$5.80</b>	<b>\$5.80</b>	<b>100.00%</b>	<b>\$1,000.00</b>	<b>N/A</b>	<b>\$1,000.00</b>
\$5.80	\$5.51	95.00%	\$1,000.00	N/A	\$1,000.00
\$5.22	\$3.77	65.00%	\$1,000.00	N/A	\$1,000.00
\$4.93	\$2.90	50.00%	172 shares of the Reference Stock or the Cash Value thereof	N/A	\$500.00
\$2.90	\$2.32	40.00%	172 shares of the Reference Stock or the Cash Value thereof	N/A	\$400.00
\$2.32	\$1.45	25.00%	172 shares of the Reference Stock or the Cash Value thereof	N/A	\$250.00
\$1.74	\$0.00	0.00%	172 shares of the Reference Stock or the Cash Value thereof	N/A	\$0.00

**\*\*Note** that you will receive at maturity or on the Call Settlement Date, as applicable, accrued and unpaid interest in cash, in addition to (1) at maturity, either shares of the Reference Stock (or, at our election, the Cash Value thereof) or the principal amount of your note in cash or (2) on the Call Settlement Date, \$1,000 in cash. Also note that if you receive the Physical Delivery Amount at maturity, the total value of payment received at maturity shown in the table above includes the value of any fractional shares, which will be paid in cash.

The following examples illustrate how the total value of payments received at maturity or on the Call Settlement Date, as applicable, set forth in the table above are calculated.

**Example 1: The closing price of the Reference Stock on the Call Date is \$6.09.** Because the closing price of the Reference Stock of \$6.09 on the Call Date is greater than the Initial Share Price of \$5.80, the notes are automatically called and you will receive a payment on the Call Settlement Date of \$1,000 per \$1,000 principal amount note.

**Example 2: The closing price of the Reference Stock on the Call Date was \$5.80, and the Final Share Price is \$5.51.** Because the closing price of the Reference Stock of \$5.80 on the Call Date is not greater than the Initial Share Price of \$5.80, the notes are not automatically called. Because the Final Share Price of \$5.51 is less than the Initial Share Price of \$5.80 by not more than the Buffer Amount, you will receive at maturity a payment of \$1,000 per \$1,000 principal amount note.

**Example 3: The closing price of the Reference Stock on the Call Date was \$4.93 and the Final Share Price is \$2.90, a decline of more than the Buffer Amount from the Initial Share Price.** Because the closing price of the Reference Stock of \$4.93 on the Call Date is not greater than the Initial Share Price of \$5.80, the notes are not automatically called. Because the Final Share Price of \$2.90 is less than the Initial Share Price of \$5.80 by more than the Buffer Amount, you will receive the Physical Delivery Amount, or, at our election, the Cash Value thereof, at maturity. Because the Final Share Price of the Reference Stock is \$2.90, the total value of your final payment at maturity, whether in cash or shares of the Reference Stock, is \$500.00.

Regardless of the performance of the Reference Stock, you will receive interest payments, for each \$1,000 principal amount note, in the aggregate amount of (1), if the notes are held to maturity, at least \$55.00 over the term of the notes or (2) if the notes are automatically called on the Call Date, at least \$27.50 from the issue date to but excluding the Call Settlement Date. The actual interest rate will be determined on the Pricing Date and will not be less than 5.50% (equivalent to 11.00% per annum). If the notes are held to maturity, the actual number of shares of the Reference Stock, or the Cash Value thereof, you may receive at maturity and the actual Buffer Amount applicable to your notes may be more or less than the amounts displayed in this hypothetical and will depend in part on the Initial Share Price.

The hypothetical payouts on the notes shown above do not reflect fees or expenses that would be associated with any sale in the secondary market. If these fees and expenses were included, the hypothetical payouts shown above would likely be lower.

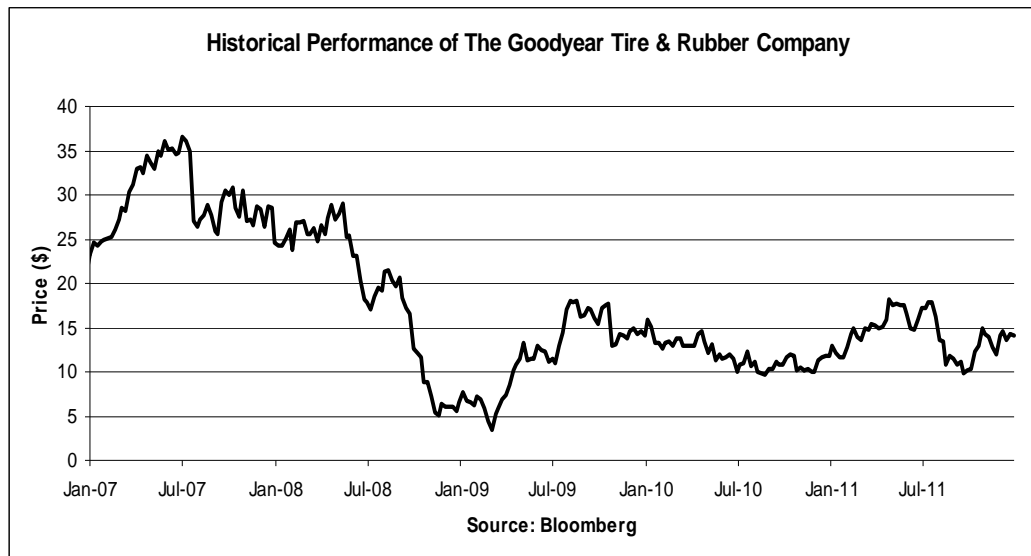
### *The Goodyear Tire & Rubber Company ("Goodyear")*

According to its publicly available filings with the SEC, Goodyear develops, manufactures, markets and distributes tires for most applications and manufactures and markets rubber-related chemicals for various applications. Goodyear also operates commercial track service and tire retreading centers and tire and auto service center outlets. The common stock of Goodyear, no par value, is listed on the New York Stock Exchange, which we refer to as the Relevant Exchange for purposes of Goodyear in the accompanying product supplement no. 7-II. Goodyear's SEC file number is 001-01927.

#### **Historical Information Regarding the Common Stock of Goodyear**

The following graph sets forth the historical performance of the common stock of Goodyear based on the weekly closing price (in U.S. dollars) of the common stock of Goodyear from January 5, 2007 through December 30, 2011. The closing price of the common stock of Goodyear on January 3, 2012 was \$14.57. We obtained the closing prices below from Bloomberg Financial Markets, without independent verification. The closing prices may be adjusted by Bloomberg Financial Markets for corporate actions such as stock splits, public offerings, mergers and acquisitions, spin-offs, delistings and bankruptcy. We make no representation or warranty as to the accuracy or completeness of the information obtained from Bloomberg Financial Markets.

Since its inception, the closing price of the common stock of Goodyear has experienced significant fluctuations. The historical performance of the common stock of Goodyear should not be taken as an indication of future performance, and no assurance can be given as to the closing prices of the common stock of Goodyear on the pricing date, the Call Date or the Observation Date. We cannot give you assurance that the performance of the common stock of Goodyear will result in the return of any of your initial investment. We make no representation as to the amount of dividends, if any, that Goodyear will pay in the future. In any event, as an investor in the notes, you will not be entitled to receive dividends, if any, that may be payable on the common stock of Goodyear.





## Examples of Hypothetical Payments at Maturity or Upon Automatic Call for Each \$1,000 Principal Amount Note Linked to the Common Stock of Goodyear

The following table illustrates hypothetical payments at maturity or upon an automatic call on a \$1,000 principal amount note in the notes linked to the common stock of Goodyear, based on a range of hypothetical Final Share Prices and closing prices on the Call Date. The numbers appearing in the following table and examples have been rounded for ease of analysis. For this table of hypothetical payments at maturity, we have also assumed the following:

- the Initial Share Price: \$14.60
- the Buffer Amount (in U.S. dollars): \$3.65
- the Interest Rate: 6.25% (equivalent to 12.50% per annum) if the note is held to maturity  
3.125% (equivalent to 12.50% per annum) if the note is automatically called on the Call Date

Hypothetical Closing Price on the Call Date	Hypothetical Final Share Price	Hypothetical Final Share Price expressed as a percentage of Initial Share Price	Payment at Maturity**	Payment on the Call Settlement Date**	Total Value of Payment Received at Maturity or on the Call Settlement Date**
\$29.20	N/A	N/A	N/A	\$1,000.00	\$1,000.00
\$21.90	N/A	N/A	N/A	\$1,000.00	\$1,000.00
\$18.25	N/A	N/A	N/A	\$1,000.00	\$1,000.00
\$15.33	N/A	N/A	N/A	\$1,000.00	\$1,000.00
<b>\$14.60</b>	<b>\$14.60</b>	<b>100.00%</b>	<b>\$1,000.00</b>	<b>N/A</b>	<b>\$1,000.00</b>
\$14.60	\$13.87	95.00%	\$1,000.00	N/A	\$1,000.00
\$13.14	\$10.95	75.00%	\$1,000.00	N/A	\$1,000.00
\$12.41	\$9.49	65.00%	68 shares of the Reference Stock or the Cash Value thereof	N/A	\$650.00
\$9.49	\$7.30	50.00%	68 shares of the Reference Stock or the Cash Value thereof	N/A	\$500.00
\$7.30	\$3.65	25.00%	68 shares of the Reference Stock or the Cash Value thereof	N/A	\$250.00
\$4.38	\$0.00	0.00%	68 shares of the Reference Stock or the Cash Value thereof	N/A	\$0.00

**\*\*Note that you will receive at maturity or on the Call Settlement Date, as applicable, accrued and unpaid interest in cash, in addition to (1) at maturity, either shares of the Reference Stock (or, at our election, the Cash Value thereof) or the principal amount of your note in cash or (2) on the Call Settlement Date, \$1,000 in cash. Also note that if you receive the Physical Delivery Amount at maturity, the total value of payment received at maturity shown in the table above includes the value of any fractional shares, which will be paid in cash.**

The following examples illustrate how the total value of payments received at maturity or on the Call Settlement Date, as applicable, set forth in the table above are calculated.

**Example 1: The closing price of the Reference Stock on the Call Date is \$15.33.** Because the closing price of the Reference Stock of \$15.33 on the Call Date is greater than the Initial Share Price of \$14.60, the notes are automatically called and you will receive a payment on the Call Settlement Date of \$1,000 per \$1,000 principal amount note.

**Example 2: The closing price of the Reference Stock on the Call Date was \$14.60, and the Final Share Price is \$13.87.** Because the closing price of the Reference Stock of \$14.60 on the Call Date is not greater than the Initial Share Price of \$14.60, the notes are not automatically called. Because the Final Share Price of \$13.87 is less than the Initial Share Price of \$14.60 by not more than the Buffer Amount, you will receive at maturity a payment of \$1,000 per \$1,000 principal amount note.

**Example 3: The closing price of the Reference Stock on the Call Date was \$9.49, and the Final Share Price is \$7.30, a decline of more than the Buffer Amount from the Initial Share Price.** Because the closing price of the Reference Stock of \$9.49 on the Call Date is not greater than the Initial Share Price of \$14.60, the notes are not automatically called. Because the Final Share Price of \$7.30 is less than the Initial Share Price of \$14.60 by more than the Buffer Amount, you will receive the Physical Delivery Amount, or, at our election, the Cash Value thereof, at maturity. Because the Final Share Price of the Reference Stock is \$7.30 the total value of your final payment at maturity, whether in cash or shares of the Reference Stock, is \$500.00.

Regardless of the performance of the Reference Stock, you will receive interest payments, for each \$1,000 principal amount note, in the aggregate amount of (1), if the notes are held to maturity, at least \$62.50 over the term of the notes or (2) if the notes are automatically called on the Call Date, at least \$31.25 from the issue date to but excluding the Call Settlement Date. The actual interest rate will be determined on the Pricing Date and will not be less than 6.25% (equivalent to 12.50% per annum). If the notes are held to maturity, the actual number of shares of the Reference Stock, or the Cash Value thereof, you may receive at maturity and the actual Buffer Amount applicable to your notes may be more or less than the amounts displayed in this hypothetical and will depend in part on the Initial Share Price.

The hypothetical payouts on the notes shown above do not reflect fees or expenses that would be associated with any sale in the secondary market. If these fees and expenses were included, the hypothetical payouts shown above would likely be lower.

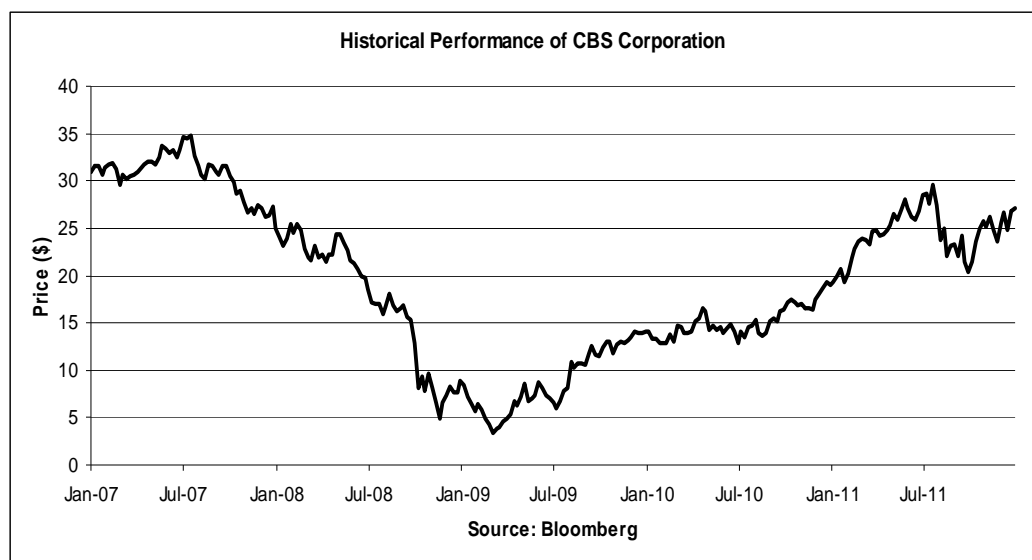
### ***CBS Corporation (“CBS”)***

According to its publicly available filings with the SEC, CBS is a mass media company with operations in entertainment, cable networks, publishing, local broadcasting and outdoor advertising. The Class B common stock of CBS, par value \$0.001 per share (which we refer to as the “common stock of CBS”), is listed on the New York Stock Exchange, which we refer to as the relevant exchange for purposes of Bank of America in the accompanying product supplement no. 7-II. CBS’s SEC file number is 001-09553.

### **Historical Information Regarding the Common Stock of CBS**

The following graph sets forth the historical performance of the common stock of CBS based on the weekly closing price (in U.S. dollars) of the common stock of CBS from January 5, 2007 through December 30, 2011. The closing price of the common stock of CBS on January 3, 2012 was \$27.27. We obtained the closing prices below from Bloomberg Financial Markets, without independent verification. The closing prices may be adjusted by Bloomberg Financial Markets for corporate actions such as stock splits, public offerings, mergers and acquisitions, spin-offs, delistings and bankruptcy. We make no representation or warranty as to the accuracy or completeness of the information obtained from Bloomberg Financial Markets.

Since its inception, the closing price of the common stock of CBS has experienced significant fluctuations. The historical performance of the common stock of CBS should not be taken as an indication of future performance, and no assurance can be given as to the closing prices of the common stock of CBS on the pricing date, the Call Date or the Observation Date. We cannot give you assurance that the performance of the common stock of CBS will result in the return of any of your initial investment. We make no representation as to the amount of dividends, if any, that CBS will pay in the future. In any event, as an investor in the notes, you will not be entitled to receive dividends, if any, that may be payable on the common stock of CBS.



## Examples of Hypothetical Payments at Maturity or Upon Automatic Call for Each \$1,000 Principal Amount Note Linked to the Class B common stock of CBS

The following table illustrates hypothetical payments at maturity or upon an automatic call on a \$1,000 principal amount note linked to the class B common stock of CBS, based on a range of hypothetical Final Share Prices and closing prices on the Call Date. The numbers appearing in the following table and examples have been rounded for ease of analysis. For this table of hypothetical payments at maturity, we have also assumed the following:

- the Initial Share Price: \$27.20
- the Buffer Amount (in U.S. dollars): \$5.44
- the Interest Rate: 5.00% (equivalent to 10.00% per annum) if the note is held to maturity  
2.50% (equivalent to 10.00% per annum) if the note is automatically called on the Call Date

Hypothetical Closing Price on the Call Date	Hypothetical Final Share Price	Hypothetical Final Share Price expressed as a percentage of Initial Share Price	Payment at Maturity**	Payment on the Call Settlement Date**	Total Value of Payment Received at Maturity or on the Call Settlement Date**
\$54.40	N/A	N/A	N/A	\$1,000.00	\$1,000.00
\$40.80	N/A	N/A	N/A	\$1,000.00	\$1,000.00
\$34.00	N/A	N/A	N/A	\$1,000.00	\$1,000.00
\$28.56	N/A	N/A	N/A	\$1,000.00	\$1,000.00
<b>\$27.20</b>	<b>\$27.20</b>	<b>100.00%</b>	<b>\$1,000.00</b>	<b>N/A</b>	<b>\$1,000.00</b>
\$27.20	\$25.84	95.00%	\$1,000.00	N/A	\$1,000.00
\$24.48	\$21.76	80.00%	\$1,000.00	N/A	\$1,000.00
\$23.12	\$17.68	65.00%	36 shares of the Reference Stock or the Cash Value thereof	N/A	\$650.00
\$17.68	\$13.60	50.00%	36 shares of the Reference Stock or the Cash Value thereof	N/A	\$500.00
\$13.60	\$6.80	25.00%	36 shares of the Reference Stock or the Cash Value thereof	N/A	\$250.00
\$8.16	\$0.00	0.00%	36 shares of the Reference Stock or the Cash Value thereof	N/A	\$0.00

\*\*Note that you will receive at maturity or on the Call Settlement Date, as applicable, accrued and unpaid interest in cash, in addition to (1) at maturity, either shares of the Reference Stock (or, at our election, the Cash Value thereof) or the principal amount of your note in cash or (2) on the Call Settlement Date, \$1,000 in cash. Also note that if you receive the Physical Delivery Amount at maturity, the total value of payment received at maturity shown in the table above includes the value of any fractional shares, which will be paid in cash.

The following examples illustrate how the total value of payments received at maturity or on the Call Settlement Date, as applicable, set forth in the table above are calculated.

**Example 1: The closing price of the Reference Stock on the Call Date is \$28.56.** Because the closing price of the Reference Stock of \$28.56 on the Call Date is greater than the Initial Share Price of \$27.20, the notes are automatically called and you will receive a payment on the Call Settlement Date of \$1,000 per \$1,000 principal amount note.

**Example 2: The closing price of the Reference Stock on the Call Date was \$27.20, and the Final Share Price is \$25.84.** Because the closing price of the Reference Stock of \$27.20 on the Call Date is not greater than the Initial Share Price of \$27.20, the notes are not automatically called. Because the Final Share Price of \$25.84 is less than the Initial Share Price of \$27.20 by not more than the Buffer Amount, you will receive at maturity a payment of \$1,000 per \$1,000 principal amount note.

**Example 3: The closing price of the Reference Stock on the Call Date was \$17.68 and the Final Share Price is \$13.60, a decline of more than the Buffer Amount from the Initial Share Price.** Because the closing price of the Reference Stock of \$17.68 on the Call Date is not greater than the Initial Share Price of \$27.20, the notes are not automatically called. Because the Final Share Price of \$13.60 is less than the Initial Share Price of \$27.20 by more than the Buffer Amount, you will receive the Physical Delivery Amount, or, at our election, the Cash Value thereof, at maturity. Because the Final Share Price of the Reference Stock is \$13.60, the total value of your final payment at maturity, whether in cash or shares of the Reference Stock, is \$500.00.

Regardless of the performance of the Reference Stock, you will receive interest payments, for each \$1,000 principal amount note, in the aggregate amount of (1), if the notes are held to maturity, at least \$50.00 over the term of the notes or (2) if the notes are automatically called on the Call Date, at least \$25.00 from the issue date to but excluding the Call Settlement Date. The actual interest rate will be determined on the Pricing Date and will not be less than 5.00% (equivalent to 10.00% per annum). If the notes are held to maturity, the actual number of shares of the Reference Stock, or the Cash Value thereof, you may receive at maturity and the actual Buffer Amount applicable to your notes may be more or less than the amounts displayed in this hypothetical and will depend in part on the Initial Share Price.

The hypothetical payouts on the notes shown above do not reflect fees or expenses that would be associated with any sale in the secondary market. If these fees and expenses were included, the hypothetical payouts shown above would likely be lower.



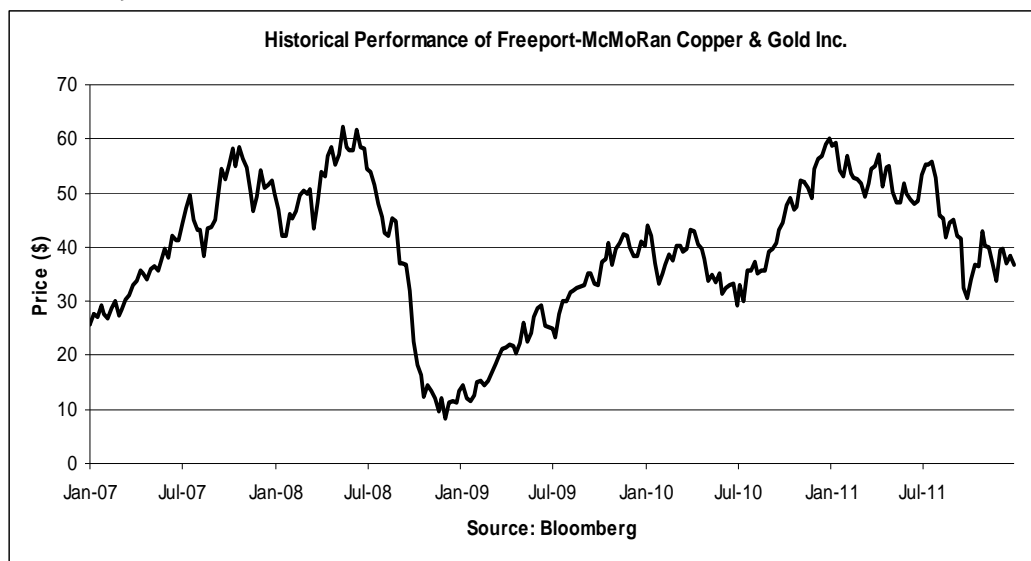
### ***Freeport-McMoRan Copper & Gold Inc. ("Freeport-McMoRan")***

According to its publicly available filings with the SEC, Freeport-McMoRan is an international copper, gold and molybdenum mining company, with reserves and operations in Indonesia, North and South America and the Democratic Republic of Congo. The common stock of Freeport-McMoRan, par value \$0.10 per share, is listed on the New York Stock Exchange, which we refer to as the relevant exchange for purposes of Freeport-McMoRan in the accompanying product supplement no. 7-II. Freeport-McMoRan's SEC file number is 001-11307-01.

#### **Historical Information Regarding the Common Stock of Freeport-McMoRan**

The following graph sets forth the historical performance of the common stock of Freeport-McMoRan based on the weekly closing price (in U.S. dollars) of the common stock of Freeport-McMoRan from January 5, 2007 through December 30, 2011. The closing price of the common stock of Freeport-McMoRan on January 3, 2012 was \$39.50. The historical prices of Freeport-McMoRan set forth in the graph below have been adjusted for a 2-for-1 stock split that began trading ex-dividend on February 2, 2011. We obtained the closing prices below from Bloomberg Financial Markets, without independent verification. The closing prices may be adjusted by Bloomberg Financial Markets for corporate actions such as stock splits, public offerings, mergers and acquisitions, spin-offs, delistings and bankruptcy. We make no representation or warranty as to the accuracy or completeness of the information obtained from Bloomberg Financial Markets.

Since its inception, the closing price of the common stock of Freeport-McMoRan has experienced significant fluctuations. The historical performance of the common stock of Freeport-McMoRan should not be taken as an indication of future performance, and no assurance can be given as to the closing prices of the common stock of Freeport-McMoRan on the pricing date, the Call Date or the Observation Date. We cannot give you assurance that the performance of the common stock of Freeport-McMoRan will result in the return of any of your initial investment. We make no representation as to the amount of dividends, if any, that Freeport-McMoRan will pay in the future. In any event, as an investor in the notes, you will not be entitled to receive dividends, if any, that may be payable on the common stock of Freeport-McMoRan.



## Examples of Hypothetical Payments at Maturity or Upon Automatic Call for Each \$1,000 Principal Amount Note Linked to the Common Stock of Freeport-McMoRan

The following table illustrates hypothetical payments at maturity or upon an automatic call on a \$1,000 principal amount note in the notes linked to the common stock of Freeport-McMoRan, based on a range of hypothetical Final Share Prices and closing prices on the Call Date. The numbers appearing in the following table and examples have been rounded for ease of analysis. For this table of hypothetical payments at maturity, we have also assumed the following:

- the Initial Share Price: \$40.00
- the Interest Rate: 6.25% (equivalent to 12.50% per annum) if the note is held to maturity  
3.125% (equivalent to 12.50% per annum) if the note is automatically called on the Call Date
- the Buffer Amount (in U.S. dollars): \$10.00

Hypothetical Closing Price on the Call Date	Hypothetical Final Share Price	Hypothetical Final Share Price expressed as a percentage of Initial Share Price	Payment at Maturity**	Payment on the Call Settlement Date**	Total Value of Payment Received at Maturity or on the Call Settlement Date**
\$80.00	N/A	N/A	N/A	\$1,000.00	\$1,000.00
\$60.00	N/A	N/A	N/A	\$1,000.00	\$1,000.00
\$50.00	N/A	N/A	N/A	\$1,000.00	\$1,000.00
\$42.00	N/A	N/A	N/A	\$1,000.00	\$1,000.00
<b>\$40.00</b>	<b>\$40.00</b>	<b>100.00%</b>	<b>\$1,000.00</b>	<b>N/A</b>	<b>\$1,000.00</b>
\$40.00	\$38.00	95.00%	\$1,000.00	N/A	\$1,000.00
\$36.00	\$30.00	75.00%	\$1,000.00	N/A	\$1,000.00
\$34.00	\$26.00	65.00%	25 shares of the Reference Stock or the Cash Value thereof	N/A	\$650.00
\$26.00	\$20.00	50.00%	25 shares of the Reference Stock or the Cash Value thereof	N/A	\$500.00
\$20.00	\$10.00	25.00%	25 shares of the Reference Stock or the Cash Value thereof	N/A	\$250.00
\$12.00	\$0.00	0.00%	25 shares of the Reference Stock or the Cash Value thereof	N/A	\$0.00

**\*\*Note that you will receive at maturity or on the Call Settlement Date, as applicable, accrued and unpaid interest in cash, in addition to (1) at maturity, either shares of the Reference Stock (or, at our election, the Cash Value thereof) or the principal amount of your note in cash or (2) on the Call Settlement Date, \$1,000 in cash. Also note that if you receive the Physical Delivery Amount at maturity, the total value of payment received at maturity shown in the table above includes the value of any fractional shares, which will be paid in cash.**

The following examples illustrate how the total value of payments received at maturity or on the Call Settlement Date, as applicable, set forth in the table above are calculated.

**Example 1: The closing price of the Reference Stock on the Call Date is \$42.00.** Because the closing price of the Reference Stock of \$42.00 on the Call Date is greater than the Initial Share Price of \$40.00, the notes are automatically called and you will receive a payment on the Call Settlement Date of \$1,000 per \$1,000 principal amount note.

**Example 2: The closing price of the Reference Stock on the Call Date was \$40.00, and the Final Share Price is \$38.00.** Because the closing price of the Reference Stock of \$40.00 on the Call Date is not greater than the Initial Share Price of \$40.00, the notes are not automatically called. Because the Final Share Price of \$38.00 is less than the Initial Share Price of \$40.00 by not more than the Buffer Amount, you will receive at maturity a payment of \$1,000 per \$1,000 principal amount note.

**Example 3: The closing price of the Reference Stock on the Call Date was \$26.00, and the Final Share Price is \$20.00, a decline of more than the Buffer Amount from the Initial Share Price.** Because the closing price of the Reference Stock of \$26.00 on the Call Date is not greater than the Initial Share Price of \$40.00, the notes are not automatically called. Because the Final Share Price of \$20.00 is less than the Initial Share Price of \$40.00 by more than the Buffer Amount, you will receive the Physical Delivery Amount, or, at our election, the Cash Value thereof, at maturity. Because the Final Share Price of the Reference Stock is \$20.00 the total value of your final payment at maturity, whether in cash or shares of the Reference Stock, is \$500.00.

Regardless of the performance of the Reference Stock, you will receive interest payments, for each \$1,000 principal amount note, in the aggregate amount of (1), if the notes are held to maturity, at least \$62.50 over the term of the notes or (2) if the notes are automatically called on the Call Date, at least \$31.25 from the issue date to but excluding the Call Settlement Date. The actual interest rate will be determined on the Pricing Date and will not be less than 6.25% (equivalent to 12.50% per annum). If the notes are held to maturity, the actual number of shares of the Reference Stock, or the Cash Value thereof, you may receive at maturity and the actual Buffer Amount applicable to your notes may be more or less than the amounts displayed in this hypothetical and will depend in part on the Initial Share Price.

The hypothetical payouts on the notes shown above do not reflect fees or expenses that would be associated with any sale in the secondary market. If these fees and expenses were included, the hypothetical payouts shown above would likely be lower.

## Supplemental Plan of Distribution

If the notes linked to the common stock of Bank of America priced today, JPMS, acting as agent for JPMorgan Chase & Co., would receive a commission of approximately \$35.50 per \$1,000 principal amount note and would use a portion of that commission to allow selling concessions to other affiliated or unaffiliated dealers of approximately \$25.30 per \$1,000 principal amount note. This commission will include the projected profits that our affiliates expect to realize, some of which may be allowed to other unaffiliated dealers, for assuming risks inherent in hedging our obligations under the notes. The concessions of approximately \$25.30 include concessions to be allowed to selling dealers and concessions to be allowed to any arranging dealer. The actual commission received by JPMS may be more or less than \$35.50 and will depend on market conditions on the Pricing Date. In no event will the commission received by JPMS, which includes concessions and other amounts that may be paid to other dealers, exceed \$60.00 per \$1,000 principal amount note.

If the notes linked to the common stock of Goodyear priced today, JPMS, acting as agent for JPMorgan Chase & Co., would receive a commission of approximately \$35.00 per \$1,000 principal amount note and would use a portion of that commission to allow selling concessions to other affiliated or unaffiliated dealers of approximately \$25.00 per \$1,000 principal amount note. This commission will include the projected profits that our affiliates expect to realize, some of which may be allowed to other unaffiliated dealers, for assuming risks inherent in hedging our obligations under the notes. The concessions of approximately \$25.00 include concessions to be allowed to selling dealers and concessions to be allowed to any arranging dealer. The actual commission received by JPMS may be more or less than \$35.00 and will depend on market conditions on the Pricing Date. In no event will the commission received by JPMS, which includes concessions and other amounts that may be paid to other dealers, exceed \$60.00 per \$1,000 principal amount note.

If the notes linked to the common stock of CBS priced today, JPMS, acting as agent for JPMorgan Chase & Co., would receive a commission of approximately \$35.50 per \$1,000 principal amount note and would use a portion of that commission to allow selling concessions to other affiliated or unaffiliated dealers of approximately \$25.30 per \$1,000 principal amount note. This commission will include the projected profits that our affiliates expect to realize, some of which may be allowed to other unaffiliated dealers, for assuming risks inherent in hedging our obligations under the notes. The concessions of approximately \$25.30 include concessions to be allowed to selling dealers and concessions to be allowed to any arranging dealer. The actual commission received by JPMS may be more or less than \$35.50 and will depend on market conditions on the Pricing Date. In no event will the commission received by JPMS, which includes concessions and other amounts that may be paid to other dealers, exceed \$60.00 per \$1,000 principal amount note.

If the notes linked to the common stock of Freeport-McMoRan priced today, JPMS, acting as agent for JPMorgan Chase & Co., would receive a commission of approximately \$34.50 per \$1,000 principal amount note and would use a portion of that commission to allow selling concessions to other affiliated or unaffiliated dealers of approximately \$24.80 per \$1,000 principal amount note. This commission will include the projected profits that our affiliates expect to realize, some of which may be allowed to other unaffiliated dealers, for assuming risks inherent in hedging our obligations under the notes. The concessions of approximately \$24.80 include concessions to be allowed to selling dealers and concessions to be allowed to any arranging dealer. The actual commission received by JPMS may be more or less than \$34.50 and will depend on market conditions on the Pricing Date. In no event will the commission received by JPMS, which includes concessions and other amounts that may be paid to other dealers, exceed \$60.00 per \$1,000 principal amount note.

***The total aggregate principal amount of any series of notes being offered by this term sheet may not be purchased by investors in the applicable offering. Under these circumstances, JPMS will retain the unsold portion of the applicable offering and has agreed to hold such notes for investment for a period of at least 30 days. The unsold portion of any series of notes will not exceed 15% of the aggregate principal amount of those notes. Any unsold portion may affect the supply of applicable notes available for secondary trading and, therefore, could adversely affect the price of the applicable notes in the secondary market. Circumstances may occur in which our interests or those of our affiliates could be in conflict with your interests.***

See “Plan of Distribution (Conflicts of Interest)” beginning on page PS-42 of the accompanying product supplement no. 7-II.