

# **DEAR ARISTA NETWORKS STOCKHOLDERS:**

As we wrapped up another fantastic year in 2023, I was so proud of the team's execution across multiple dimensions. Simply put, we outpaced the industry in quality, support and innovation. We continue to set the direction for the future of networking, including the next era of AI, working intimately with our strategic customers. I am delighted to share Arista's 2023 milestones and innovations.

#### 2023 MILESTONES:

- Revenue for our fiscal year 2023 was \$5.86 billion, an increase of 33.8% compared to fiscal year 2022.
- Arista announced the next generation 7130 Series for ultra-low latency switching that accelerates 25G networking and addresses the need for 25G market data distribution and High-Frequency Trading (HFT) environments.
- Arista announced the expansion of its Zero Trust Networking Architecture that uses the
  underlying network infrastructure to break down security silos, streamline workflows and
  enable an integrated zero trust program. Through Arista developed technologies and
  alliances with key partners, Arista's approach uses the network to compensate for
  harder-to-implement zero trust controls across the domains of devices, workloads, identity,
  and data
- Arista and the founding members of the Ultra Ethernet Consortium have set out on a mission to enhance the capabilities of Ethernet for Al and HPC through the arrival of Open Al Networking.
- Arista introduced Al-Driven Network Identity, a cloud-delivered, Al-driven network identity service for enterprise security and IT operations.
- Arista expanded its Cognitive Campus with the introduction of Arista CUE™ (Cognitive Unified Edge) to enable commercial customers to accelerate new services and technology innovations by consolidating multiple security and networking functions into an "edge as a service" cloud-managed solution.
- Arista introduced the Arista WAN Routing System which combines three new networking
  offerings: enterprise-class routing platforms, carrier/cloud-neutral internet transit capabilities,
  and CloudVision Pathfinder Service to simplify and improve customer wide area networks.
- Arista announced its range of products and solutions, along with perspectives on petascale
  era of cloud networking and the systems and optics required to meet the demands of new
  Al/ML-driven network architectures.
- Arista named a leader in the Forrester Wave: Network Analysis and Visibility which noted "Arista Networks' deployment flexibility is second to none."

We are pleased with Arista's continued innovation in bringing new and differentiated products to market, supporting our customers to meet the needs and business challenges of an increasingly data-centric and connected world.

I thank Arista stockholders, customers, partners and our employees for your continued support.



Jaylen V. alle


Jayshree Ullal Chief Executive Officer and Chairperson Arista Networks, Inc. April 24, 2024











# NOTICE OF ANNUAL MEETING OF STOCKHOLDERS

To Be Held at 11:00 a.m. Pacific Time on Friday, June 7, 2024

Dear Stockholders of Arista Networks, Inc.:

The 2024 annual meeting of stockholders of Arista Networks, Inc. (the "Company"), a Delaware corporation, and any postponements, adjournments or continuations thereof (the "Annual Meeting"), will be held on Friday, June 7, 2024 at 11:00 a.m. Pacific Time. The Annual Meeting will be conducted in a virtual format to provide convenience to our stockholders and enable increased stockholder participation. You will be able to attend the Annual Meeting online and submit your questions during the meeting at www.virtualshareholdermeeting.com/ANET2024. To access the virtual meeting, you will need to enter the control number included in your Notice of Internet Availability of Proxy Materials (the "Notice"), on your proxy card or on the instructions that accompanied your proxy materials.

Our board of directors has fixed the close of business on April 9, 2024 as the record date for the Annual Meeting. Only stockholders of record on April 9, 2024 are entitled to notice of and to vote at the Annual Meeting. Further information regarding voting rights and the matters to be voted upon is presented in the accompanying proxy statement. If you plan on attending this year's annual meeting as a stockholder, you must follow the instructions set forth on page 10 of the accompanying proxy statement.

On or about April 24, 2024, we expect to mail to our stockholders the Notice, which provides instructions on how to access our proxy statement for the Annual Meeting and our annual report to stockholders, how to vote online or by telephone, and how to receive a paper copy of the proxy materials by mail. The accompanying proxy statement and our annual report can be accessed directly at the following Internet address: www.proxyvote.com. All you have to do is enter the control number located on your proxy card.

YOUR VOTE IS IMPORTANT. We urge you to submit your vote via the Internet, telephone or mail.


We appreciate your continued support of Arista Networks, Inc. and look forward to either greeting you virtually at the Annual Meeting or receiving your proxy.

By order of the Board of Directors,

**JAYSHREE ULLAL** 

Chief Executive Officer, Chairperson and President Santa Clara, California April 24, 2024

byle V. alle



# **TABLE OF CONTENTS**

2024 PROXY STATEMENT SUMMARY	1	Auditor Independence	36
CORPORATE RESPONSIBILITY	4	Audit Committee Policy on Pre-Approval of Audit and Permissible Non-Audit Services of Independent Registered Public Accounting Firm	3(
QUESTIONS AND ANSWERS	10	Vote Required	36
BOARD OF DIRECTORS AND CORPORATE GOVERNANCE	14	PROPOSAL NO. 4 APPROVAL OF THE AMENDED, RESTATED AND EXTENDED 2014 EQUITY	
Nominees for Director	18	INCETIVE PLAN	37
Continuing Directors	19	Summary of the Restated Plan	39
Key Elements of Board Independence at Arista	22	Summary of U.S. Federal Income Tax Consequences  New Plan Benefit	4 <sup>-</sup>
Director Commitments	22	Vote Required	44
Board Leadership Structure	22	EXECUTIVE OFFICERS	46
Lead Independent Director	23		
Board Evaluation Process	23	EXECUTIVE COMPENSATION	48
Board Meetings and Committees	24	Compensation Discussion and Analysis	48
Compensation Committee Interlocks and Insider		Overview	49
Participation	27	Effect of Most Recent Stockholder Advisory Vote on Executive Compensation	5 <sup>-</sup>
Considerations in Evaluating Director Nominees	27		5 <sup>-</sup>
Stockholder Recommendations for Nominations to the Board of Directors	28	Executive Compensation Philosophy and Objectives  Executive Compensation Program Components	54
Stockholder Outreach	29	Executive Officer Employment Arrangements	59
Communications with the Board of Directors	29	Fiscal 2023 Summary Compensation Table	62
Role of Board of Directors in Risk Oversight	29	Outstanding Equity Awards at 2023 Fiscal Year-End	60
Executive Talent Management and Succession Planning	31	Fiscal 2023 Grants of Plan-Based Awards	66
Director Compensation	31	Fiscal 2023 Option Exercises and Stock Vested	67
2 Tools Comparisation	01	Pension Benefits	67
PROPOSAL NO. 1 ELECTION OF DIRECTORS	33	Nonqualified Deferred Compensation	6
Nominees	33	Potential Payments Upon Termination or Change in	
Vote Required	33	Control	68
PROPOSAL NO. 2 ADVISORY VOTE ON		Risk Assessment and Compensation Practices	69
EXECUTIVE COMPENSATION	34	Other Compensation Policies	69
Vote Required	34	Tax and Accounting Considerations	69
·		CEO Pay Ratio	70
PROPOSAL NO. 3 RATIFICATION OF INDEPENDENT REGISTERED PUBLIC ACCOUTING FIRM	25	Pay Versus Performance	7
	35	Equity Compensation Plan Information	76
Fees Paid to the Independent Registered Public Accounting Firm	35	SECURITY OWNERSHIP OF CERTAIN BENEFICIAL OWNERS AND MANAGEMENT	7

RELATED PERSON TRANSACTIONS	80
Policies and Procedures for Related Person Transactions	80
OTHER MATTERS	81
Householding	81
Stockholder Proposals	81
Availability of Bylaws	82
Fiscal Year 2023 Annual Report and SEC Filings	82

## **APPENDICES**

Appendix A - 2014 Equity Incentive Plan	Α
Appendix B – Reconciliation of GAAP to Non-GAAP Financial Measures	В

# **2024 PROXY STATEMENT SUMMARY**

This proxy statement and the enclosed form of proxy are furnished in connection with the solicitation of proxies by our board of directors for use at the 2024 annual meeting of stockholders of Arista Networks, Inc. (the "Company" or "Arista"), a Delaware corporation, and any postponements, adjournments or continuations thereof (the "Annual Meeting"). Our principal executive offices are located at 5453 Great America Parkway, Santa Clara, California 95054. This summary highlights information contained in this proxy statement. We encourage you to read the entire proxy statement for more information prior to voting.

# Annual Meeting



#### DATE AND TIME

Friday, June 7, 2024 at 11:00 a.m. Pacific Time





#### VIRTUAL MEETING

www.virtualshareholdermeeting.com/ANET2024

YOUR VOTE IS IMPORTANT. We urge you to submit your vote via the Internet, telephone or mail.

**RECORD DATE** April 9, 2024

7 (0111 0 , 202 1

# **Proposals and Board Recommendations**

Proposal for your Vote: Page 33

Elect three Class I directors to serve until the 2027 annual meeting of stockholders

**Board Voting Recommendation:** 

FOR the election of Kelly Battles, Kenneth Duda and Jayshree Ullal

Proposal for your Vote: Page 34

Advisory vote to approve named executive officer compensation

**Board Voting Recommendation: FOR** 

Proposal for your Vote: Page 35

Ratification of Ernst & Young LLP as our independent registered public accounting firm

**Board Voting Recommendation: FOR** 

Proposal for your Vote: Page 37

Approval of the Amended, Restated and Extended 2014 Equity Incentive Plan

**Board Voting Recommendation: FOR** 

## **Director Nominees**

Name and Occupation	Age	Director Since	Independent	Committees
Kelly Battles, Director	57	2020	♦	Audit
Kenneth Duda, Director and Chief Technology Officer	52	2023*		
Jayshree Ullal, Chairperson & Chief Executive Officer	63	2008		

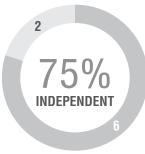
<sup>\*</sup> Joined the Board of Directors effective as of December 1, 2023

# **2023 Business Highlights**

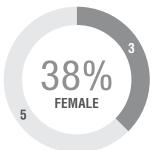
REVENUE \$5.86B

GAAP GROSS MARGIN

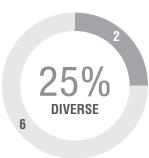
# **Board of Directors Snapshot**



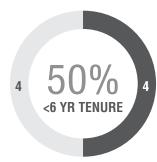
6/8 of our directors are independent



3/8 of our directors are women



2/8 of our directors are from underrepresented communities



4/8 of our directors have served for less than 6 years







# **Corporate Governance Highlights**

We are committed to having sound corporate governance principles that we believe serve the best interest of all our stockholders. Some highlights of our corporate governance practices are listed below. In addition, we regularly evaluate our practices against prevailing best practices and emerging and evolving topics identified through stockholder outreach, current literature and corporate governance organizations.

## Board Oversight

- Oversees the Company's strategy, annual business plans, Enterprise Risk Management (ERM) framework, cybersecurity and culture, values and conduct
- Regularly reviews succession plans for CEO and other key executives

## Independent Board

- Executive sessions of independent directors at each regularly scheduled board meeting
- Strong Lead Independent Director facilitates independent board oversight of management and has expansive duties including setting agendas for the board meetings

# Annual Evaluations

- Annual board and committee self-assessments enhance performance
- Encompasses board and committee structure and composition, culture, process and relationship with management

## Shareholder Engagement

- Active, year-round shareholder engagement process where we meet with our stockholders and other key stakeholders
- Host Investor Day
- Present at investor conferences

## Corporate Governance Policies

- Stock Ownership Guidelines for directors and CEO
- Clawback Policy for executive officers
- Proxy access for director nominees not exceeding the greater of 2 or 20% of directors in office
- Corporate Governance Guidelines
- Insider Trading Policy prohibits, among other things, hedging

# **Executive Compensation Highlights**

- Annual review of our executive compensation program
- Performance-based equity for CEO and other senior officers
- ✓ Independent compensation consultant

- ⋄ No executive-only retirement programs
- ⋄ No excise tax gross-ups

# **OUR COMMITMENT TO CORPORATE RESPONSIBILITY**

## THE ARISTA WAY

- Drive for customer success in every aspect: support, quality, innovation and experience
- 2 Do the right thing, be it for products, quality, customers and daily interactions
- Challenge status quo, question traditional habits and be costeffective
- Develop alternative ways of achieving disruptive innovation in every function, preserving quality
- Develop agile and mobile teams that can respond to priorities (as opposed to fixed or top-down organizations)
- Maintain the highest level of integrity in conduct
- Discuss, debate but quickly align to priorities
- Treat your peers, vendors, customers with respect and develop a win-win partnership
- Mentor individuals and develop teams for overall success, not personal, success
- 10 Cultivate Arista pride but never ego or arrogance in our culture

Arista is committed to transparency, engagement and consistent communication of our environmental, social & governance strategies and programs. While our core competency is designing, manufacturing and delivering leading software driven cloud networking solutions, Arista is dedicated to delivering a superior client experience, increasing shareholder value, serving our communities and creating a workplace where talent can thrive. We believe that sustainability and business growth are closely linked and delivering products that are sustainable truly enables our customers' success. To maximize our efforts, we focus our corporate responsibility and sustainability programs around environmental, social and governance programs, including:









# **Oversight**

Our executive leadership team and Board recognized the importance of these responsibilities, and our internal committee is tasked with driving additional progress in initiatives that promote sustainability, diversity, inclusion, equity and further transparency. Our sustainable governance structure begins at the very top. The core values of Arista reflect what is truly important to us as an organization. Arista was founded on the principle of doing things the "Arista Way," which is to drive for customer success in every aspect of what we do. We build and deliver innovative, high-quality products and services through commitment, innovation and uncompromising focus on customer needs. This includes a commitment to designing, manufacturing and delivering leading software driven cloud networking solutions in an environmentally and socially sustainable manner.



Arista is dedicated to responsible environmental practices that include climate change resilience, conservation of natural resources, pollution prevention and reduction of waste. We foster environmental awareness in our employees and partners, engaging them to reduce their footprint and waste, while collaborating to innovate powerfully efficient sustainable data technology solutions.

Arista is proactively working to produce ever more efficient and sustainable products, and taking leadership on measuring, reporting and reducing our third-party verified greenhouse gas (GHG) emissions.

Arista's Environmental Policy, ethos, and culture of efficiency and innovation drive our pragmatic but passionate approach to environmental sustainability. Through our Environmental Management System (EMS), Arista implements our objectives for achieving pollution prevention, environmental protection and monitoring, and continual improvements in the environmental performance of our operations.

Arista's Audit Committee continues to review and discuss Arista's policies and practices relating to environmental and social responsibility with Arista's senior management team, including Arista's climate change risk management and leadership. The Audit Committee periodically meets with management to discuss environmental and social responsibility matters. This committee in partnership with our Sustainability Committee oversees execution of initiatives including:

- Greenhouse gas (GHG) emissions measurement, reporting and reduction through the annual externally verified GHG inventory, energy efficiency and renewable energy initiatives, and related supplier engagement through the CDP Supply Chain program and Responsible Business Alliance (RBA).
- Our Santa Clara global headquarters and San Francisco office are both LEED Gold certified, and our Bangalore office premises
  were built to LEED Gold standards. In 2024, Arista is focused on procuring additional renewable energy to substantially
  decrease its reliance on non-renewable energy.
- Each new generation of our products demonstrates improved network capacity, and energy efficiency, which reduces overall greenhouse gas emissions ("GHG") and power consumption for our customers. In addition, our new products use power supplies that are rated 80-Plus Platinum or better, which helps reduce the total product power consumption and heat generated from the power supplies.

We are committed to integrating sustainability in every aspect of our products' life cycles, from the materials that make up our
products, all the way to the end of life of the product, while meeting our customers' requirements. For example, we implement
Design for Environment principles in our development process with the goal of minimizing the overall adverse environmental
impact of our products, with a focus on the reduction of material diversity and weight, selection of more environmentally friendly
materials, ease of disassembly and recycling, energy efficiency, design for longevity and upgradeability, and design for efficient
packaging.



Arista focuses on collaboration and innovation to meet our objective of reducing costs and improving operational sustainability and extending these benefits up and down our supply chain. We develop and implement highly efficient and powerful new technologies, quickly responding to changes in customer requirements, global regulations and industry demands. We continue to look for opportunities to minimize our environmental impact through our environmental stewardship and sustainability initiatives.





Providing an amazing customer and product experience all starts with a great team. We are focused on growing our team of employees and prioritize providing resources that enrich their professional development and personal total wellness. We believe that our ongoing success depends upon a skilled, satisfied, and valued workforce.

As such, Arista provides opportunities for our employees to gain necessary and desired skills and knowledge via a library of on-demand classes, webinars as well as in-person training.

Arista's employees participate in incentive plans that support our organizational philosophy of allowing employees to share in our performance and success. Our executive compensation program is designed to attract, retain, and reward performance and align incentives with achievement of the Arista's strategic plan and both short- and long-term operating objectives. In accordance with our compensation philosophy established by the Compensation Committee Charter and the board, we believe our executive pay is well aligned with performance, creating a positive relationship between our operational performance and shareholder returns.

Arista has never experienced a strike or similar work stoppage and we believe our employee relations are strong. We conduct employee engagement surveys globally on a regular basis to gather information and feedback from our team members. We use a holistic organization-wide approach to respond to the results of the survey, analyzing the data for potential actions that can be taken in the areas of leadership, communication, culture, inclusion, professional development and other areas. Beyond the workplace, the health and wellbeing of our colleagues is our top priority and in recognition of this, Arista offers ongoing wellness webinars and quarterly wellness weeks focused on mental, physical, financial health, social activity and professional development that also highlight themes such as sustainability and diversity.

Arista is all about respect, integrity, innovation, passion, pride, and trust. We strive to build an inclusive culture that encourages, supports and celebrates the diverse voices of our employees. It fuels our innovation and connects us closer to the customers and communities we serve. We believe that the voices of our employees are the ultimate barometer in evaluating the success of our Diversity and Inclusion efforts. In 2023, Arista was extremely honored and humbled to receive external recognitions primarily based on enthusiastic employee feedback. These recognitions include:

From Comparably as a Best/Top 50 Large Company for Diversity; a Best/Top 100 Company for Work Life/ Balance and Happiness as well as Engineering Team, Compensation and for Women; a Bay Area Best Place To Work by the Silicon Valley Business Journal/San Francisco Business Times; and as a Best Workplace in British Columbia by Great Place To Work Canada; a Top Greenest Company by Newsweek Magazine.

We are committed to developing a qualified and motivated workforce to power our continued evolution. The health and safety of our employees is the highest priority. Our policy is to maintain our facilities and run our business operations in a manner that does not jeopardize the occupational health and safety of our employees. We provide necessary and legally required training to employees on safety standards and protocols. Our Global Facilities team continues to proactively work to reduce and eliminate potential risks and ensures compliance with local laws and regulations. To evaluate performance, we regularly measure and monitor workplace safety and implement continuous improvements.







We are aware of how our presence and partnership can positively impact others. Therefore, we are consciously and continuously working to systemically create positive social change by partnering with impactful non-profits through fundraising and sponsorship activities as well as volunteer events. The Arista Foundation's giving priorities are aligned with the United Nations SDGs and are generally focused on education, hunger, health, environmental sustainability, and disaster relief. In 2023, Arista is proud to have:

- Hosted an on-site giving event at our headquarters that raised over \$50,000 for the Heart
  to Heart Foundation to provide free rural medical education/colleges in India as well as an
  event with Helping Hands Silicon Valley to build hygiene kits for those with housing
  insecurity.
- Partnered with LISC and JP Morgan to support their Diverse Supplier Grant Initiative, a
  program aimed at providing diverse owned businesses, with an emphasis on Black,
  Hispanic and Latino businesses, access to growth capital to help them more effectively
  compete and earn corporate contracts.
- Provided a grant to Greater Vancouver Food Bank in Canada to help them serve their clients in need of food.
- Continued its multi-year partnership with HelpAge India. In 2023, the Arista Foundation
  enthusiastically granted the necessary funds to provide cataract surgeries free of cost to
  senior citizens in India who had no significant means of support.
- Recognized as the champion company at the Children's Health Foundation (Dublin, Ireland) Clash of the Companies fundraiser for employee fundraising, engagement, and volunteer activities.
- Planted trees through partnerships with a variety of non-profits.
- Provided meals to people in need through a combination of employee donations and matching Arista Foundation funds through our partners, Second Harvest of Silicon Valley, Feeding America, New Hampshire Food Bank, Central Texas Food Bank, Greater Vancouver Food Bank, and Foodbank Australia.

Through strategic nonprofit partnerships, pro bono work, volunteerism and philanthropy, our corporate responsibility efforts are focused on contributing to the creation of a better world. Going forward, Arista will continue to partner with nonprofit organizations that work to increase the number of individuals having access to education, decrease the number of individuals facing economic barriers and make our communities reflections of our commitments and values.



Manufacturing our products creates environmental and social impacts that extend far beyond the walls of Arista.

Manufacturing our products creates environmental and social impacts that extend far beyond the walls of Arista. We engage with suppliers throughout our global supply chain to manage and improve these impacts to conserve resources, save costs, and promote ethical social practices. Our Supply Chain Sustainability Expectations Policy initially sets forth the requirement to align with industry expectations. As a member of the Responsible Business Alliance (RBA) and CDP's Supply Chain Program, we support the vision and mission of both, which strives to develop a global electronics industry supply chain that consistently operates with social, environmental and economic responsibility.

Arista takes steps to validate the absence of slavery, human trafficking and forced labor in our supply chain and therefore ensure compliance with the California Transparency in Supply Chains Act and the UK Modern Slavery Act. We perform supplier risk assessments of our suppliers and encourage them to adhere to the RBA Code of Conduct. Furthermore, we are a member of the Responsible Minerals Initiative (RMI) and have management systems in place to ensure that the components of our products are sourced responsibly.

Arista's website contains information on our environmental and social programs. We routinely engage with our stockholders to better understand their views, carefully considering the feedback we receive and acting when appropriate. Arista reviews the results of the annual advisory vote on executive compensation in making determinations about the structure of our pay programs. For more information, please visit our corporate website: arista.com.



Arista is committed to achieving excellence in our governance practices and to establishing a strong foundation for our long-term success. We emphasize a culture of accountability and conduct our business in a manner that is fair, ethical, and responsible to earn the trust of our stakeholders, including customers, employees, investors, partners, and regulators.

Arista's Code of Ethics and Business Conduct emphasizes the importance of honest business conduct and solid business ethics. Our Code of Ethics and Business Conduct applies to all personnel employed by or engaged to provide services to Arista including, but not limited to, our employees, officers and directors, including our Chief Executive Officer, Chief Financial Officer, and other executive and senior financial officers. Arista provides periodic training on our Code of Ethics and Business Conduct. Our Code of Ethics and Business Conduct addresses, among other things, conflicts of interest, business practices, compliance with laws and

regulations, and interacting fairly and respectfully with each other, our customers, partners, suppliers and host communities. The full text of our Code of Ethics and Business Conduct is available in the Governance section of our website at http://investors.arista.com. Furthermore:

- We are committed to complying with applicable international and domestic anti-corruption laws, including the U.S. Foreign Corrupt Practices Act, the U.K. Bribery Act and applicable local laws. Our Anti-Corruption Compliance Policy & Guidelines outline the parameters of what is acceptable and what is not acceptable from an anti-corruption view. We have established procedures for conducting due diligence on our partners, manufacturers, suppliers, logistics providers and other third parties that may interact with foreign officials on our behalf.
- Our Whistleblower Policy further supports our stated goals with our governance structure while encouraging transparency, facilitating confidentiality, and providing multiple avenues for employees and non-employees to submit concerns about accounting, auditing or other matters.

 We are committed to maintaining the highest level of professional and ethical standards in the conduct of our business around the world. We believe our reputation for integrity and fair dealing is an important component of our success and the personal satisfaction of our employees.

Our board of directors, consisting of 8 directors (6 of whom are independent), is responsible for oversight of the management of the company for the long-term benefit of our stakeholders. Our corporate governance policies and practices include evaluations of the board and its committees and continuing director education. Our Nominating and Corporate Governance Committee oversees corporate governance matters. Our Audit Committee reviews our policies and practices relating to financial, environmental and social responsibility, and monitors certain key risks including cybersecurity risks.

We believe that diversity with respect to tenure is important in order to provide for both fresh perspectives and deep experience and knowledge. Our Nominating and Corporate Governance Committee considers diversity and a broad range of backgrounds and experiences in making determinations regarding nominations of directors.

Our internal risk management teams oversee compliance with applicable laws and regulations and coordinate with subject matter experts throughout our business to identify, monitor and mitigate risk including information security risk management and cybersecurity programs. Arista performs an enterprise risk assessment that is reviewed by the Audit Committee on an annual basis and monitored on a quarterly basis by the Audit Committee. The enterprise risk assessment is an assessment of key risks, including cybersecurity risks, data privacy, supply chain, human capital, and others.





# **QUESTIONS AND ANSWERS**

The information provided in the "question and answer" format below is for your convenience only and is merely a summary of the information contained in this proxy statement. You should read this entire proxy statement carefully. Information contained on, or that can be accessed through, our website is not intended to be incorporated by reference into this proxy statement and references to our website address in this proxy statement are inactive textual references only.

# Now do I vote?

If you are a stockholder of record, you can vote in one of the following ways:

- by Internet at http://www.proxyvote.com, 24 hours a day, seven days a week, until 11:59 p.m. EST on June 6, 2024 (have your proxy card in hand when you visit the website);
- by toll-free telephone at 1-800-690-6903 until 11:59 p.m. EST on June 6, 2024 (have your proxy card in hand when you call);
- by signing, dating, and returning your proxy card (if you received printed proxy materials); or
- by attending and voting at the Annual Meeting at www.virtualshareholdermeeting.com/ANET2024. To attend and participate in the Annual Meeting, you will need the control number included in your Notice of Internet Availability of Proxy Materials (the "Notice"), on your proxy card or on the instructions that accompanied your proxy materials.

If you are a street name stockholder, you will receive voting instructions from your broker, bank or other nominee. You must follow the voting instructions provided by your broker, bank or other nominee in order to instruct your broker, bank or other nominee on how to vote your shares. Street name stockholders should generally be able to vote by returning an instruction card, or by telephone or on the Internet. However, the availability of telephone and Internet voting will depend on the voting process of your broker, bank or other nominee. If you are a street name stockholder, you may not vote your shares at the Annual Meeting unless you obtain a legal proxy from your broker, bank or other nominee.

Whether or not you plan to attend the Annual Meeting, we urge you to vote by proxy to ensure your vote is counted.

# Can I change my vote?

Yes. Subject to the voting deadlines noted above, if you are a stockholder of record, you can change your vote or revoke your proxy any time before the Annual Meeting by:

- entering a new vote by Internet or by telephone;
- returning a later-dated proxy card;
- notifying the Secretary of Arista Networks, Inc., in writing, at Arista Networks, Inc., 5453 Great America Parkway, Santa Clara, California 95054; or
- attending and voting at the Annual Meeting at www.virtualshareholdermeeting.com/ANET2024.

If you are a street name stockholder, your broker, bank or other nominee can provide you with instructions on how to change your vote.

# Who is entitled to vote?

Holders of our common stock as of the close of business on April 9, 2024, the record date,

may vote at the Annual Meeting. As of the record date, there were 313,608,626 shares of our common stock outstanding. In deciding all matters at the Annual Meeting, each stockholder will be entitled to one vote for each share of our common stock held by them on the record date. We do not have cumulative voting rights for the election of directors.

**Stockholders of Record.** If shares of our common stock are registered directly in your name with our transfer agent, you are considered the stockholder of record with respect to those shares, and the Notice was provided to you directly by us. As the stockholder of record, you have the right to grant your voting proxy directly to the individuals listed on the proxy card or to vote on your own behalf at the Annual Meeting.

Street Name Stockholders. If shares of our common stock are held on your behalf in a stock brokerage account or by a bank or other nominee, you are considered the beneficial owner of those shares held in "street name," and the Notice was forwarded to you by vour broker or nominee, who is considered the stockholder of record with respect to those shares. As the beneficial owner, you have the right to direct your broker or nominee how to vote your shares. Beneficial owners are also invited to attend the Annual Meeting. However, since a beneficial owner is not the stockholder of record, you may not vote your shares of our common stock at the Annual Meeting unless you follow your broker's procedures for obtaining a legal proxy. Throughout this proxy, we refer to stockholders who hold their shares through a broker, bank or other nominee as "street name stockholders."

# What is a quorum?

A quorum is the minimum number of shares required to be present at the Annual Meeting for the Annual Meeting to be properly held under our amended and restated bylaws and Delaware law. The presence (including by proxy) of a majority of all issued and outstanding shares of our common stock entitled to vote at the Annual Meeting will constitute a quorum at the Annual Meeting. Abstentions, withhold votes and broker nonvotes are counted as shares present and entitled to vote for purposes of determining a quorum.

# Do I have to do anything in advance if I plan to attend the Annual Meeting?

The Annual Meeting will be a completely virtual meeting, which will be conducted via a live webcast. You are entitled to participate in the Annual Meeting only if you were a stockholder of record as of the close of business on April 9, 2024 or if you hold a valid proxy for the Annual Meeting.

You will be able to attend the Annual Meeting online and submit your questions during the meeting at <a href="https://www.virtualshareholdermeeting.com/ANET2024">www.virtualshareholdermeeting.com/ANET2024</a>. To access the virtual meeting, you will need to enter the control number included in the Notice, on your proxy card or on the instructions that accompanied your proxy materials.

We encourage you to access the meeting prior to the start time. Online check-in will begin at 10:45 a.m. Pacific Time, and you should allow ample time for the check-in procedures.

# How do I ask questions during the Annual Meeting?

You will be able to attend the Annual Meeting online and submit your questions during the meeting at

www.virtualshareholdermeeting.com/ANET2024. To access the virtual meeting, you will need to enter the control number included in the Notice, on your proxy card or on the instructions that accompanied your proxy materials.

Questions pertinent to meeting matters will be answered during the meeting, subject to time constraints.

Questions regarding personal matters are not pertinent to meeting matters and, therefore, will not be answered. If we receive substantially similar questions, we may group such questions together and provide a single response to avoid repetition.

# How can I get help if I have trouble checking in or listening to the meeting online?

If you encounter any difficulties accessing the virtual meeting during the check-in or meeting time, please call the technical support number that will be posted on the Virtual Shareholder Meeting log-in page.

# What is the effect of giving a proxy?

Proxies are solicited by and on behalf of our board of directors. Jayshree Ullal, Chantelle Breithaupt and Marc Taxay have been designated as proxies by our board of directors. When a proxy is properly dated, signed and returned, the shares represented by such proxy will be voted at the Annual Meeting in accordance with the instructions of the stockholder contained on such proxy. If no specific instructions are given, however, the shares will be voted in accordance with the recommendations of our board of directors as described above. If any matters not described in this proxy statement are properly presented at the Annual Meeting, the proxy holders will use their own judgment to determine how to vote the shares.

# Why did I receive a Notice of Internet Availability of Proxy Materials instead of a full set of proxy materials?

In accordance with the rules of the Securities and Exchange Commission ("SEC"), we have elected to furnish our proxy materials, including this proxy statement and our annual report, primarily via the Internet. The Notice containing instructions on how to access our proxy materials is first being mailed on or about April 24, 2024 to all stockholders entitled to vote at the Annual Meeting. Stockholders may request to receive all future proxy materials in printed form by mail or electronically by e-mail by following the instructions contained in the Notice. We encourage stockholders to take advantage of the availability of our proxy materials on the Internet to help reduce the environmental impact of our annual meetings of stockholders.

# How are proxies solicited for the Annual Meeting?

Our board of directors is soliciting proxies for use at the Annual Meeting. All expenses associated with this solicitation will be borne by us. Copies of solicitation materials will also be made available upon request to brokers, banks and other nominees to forward to the beneficial owners of the shares held of record by such brokers, banks or other nominees. The original solicitation of proxies may be supplemented by solicitation by telephone, electronic communication, or other means by our directors, officers and employees.

No additional compensation will be paid to these individuals for any such services, although we may reimburse such individuals for their reasonable out-of-pocket expenses in connection with such solicitation. We may also reimburse brokerage firms, banks and other agents for the cost of forwarding proxy materials to beneficial owners. We will reimburse brokers or other nominees for reasonable expenses that they incur in sending our proxy materials to you if a broker or other nominee holds shares of our common stock on your behalf.

# How may my brokerage firm or other intermediary vote my shares if I fail to provide timely directions?

Brokerage firms and other intermediaries holding shares of our common stock in street name for customers are generally required to vote such shares in the manner directed by their customers. In the absence of timely directions, your broker will have discretion to vote your shares on our sole "routine" matter: the proposal to ratify the appointment of Ernst & Young LLP. Absent direction from you, your broker will not have discretion to vote on the election of directors, on the approval, on an advisory basis, of executive compensation of our named executive officers, or on the frequency of future stockholder advisory votes on the compensation of our named executive officers, which are "non-routine" matters.

# Where can I find the voting results of the Annual Meeting?

We will announce preliminary voting results at the Annual Meeting. We will also disclose voting results on a Current Report on Form 8-K that we will file with the SEC within four business days after the Annual Meeting. If final voting results are not available to us in time to file a Current Report on Form 8-K within four business days after the Annual Meeting, we will file a Current Report on Form 8-K to publish preliminary results and will provide the final results in an amendment to this Current Report on Form 8-K as soon as they become available.

# How many votes are needed for approval of each proposal?

Proposal One: The election of directors requires a plurality of the voting power of the shares of our common stock present in person or represented by proxy at the Annual Meeting and entitled to vote thereon to be approved. "Plurality" means that the nominees who receive the largest number of votes cast "FOR" such nominees are elected as directors. As a result, any shares not voted "FOR" a particular nominee, whether as a result of stockholder abstention or a broker non-vote (in other words, where a broker has not received voting instructions from the beneficial owner and for which the broker does not have discretionary power to vote on a particular matter), will not be counted in such nominee's favor and will have no effect on the outcome of the election. You may vote "FOR" or "WITHHOLD" on each of the nominees for election as a director.

Proposal Two: The approval, on an advisory basis, of the compensation of our named executive officers requires the affirmative vote of a majority of the voting power of the shares of our common stock present in person or represented by proxy at the Annual Meeting and entitled to vote on the subject matter to be approved. You may vote "FOR," "AGAINST," or "ABSTAIN" with respect to this proposal. Abstentions are considered shares present and entitled to vote on the subject matter, and thus, will have the same effect as a vote "AGAINST" this proposal. Broker non-votes will have no effect on the outcome of this proposal.

Proposal Three: The ratification of the appointment of Ernst & Young LLP as our independent registered public accounting firm for our fiscal year ending December 31, 2023 requires the affirmative vote of a majority of the voting power of the shares of our common stock present in person or represented by proxy at the Annual Meeting and entitled to vote on the subject matter to be approved. You may vote "FOR," "AGAINST," or "ABSTAIN" with respect to this proposal. Abstentions are considered shares present and entitled to vote on the subject matter, and thus, will have the same effect as a vote "AGAINST" this proposal. Broker non-votes will have no effect on the outcome of this proposal.

Proposal Four: The approval an amendment, restatement and extension of our 2014 Equity Incentive Plan requires the affirmative vote of a majority of the voting power of the shares of our common stock present in person or represented by proxy at the Annual Meeting and entitled to vote on the subject matter to be approved. You may vote "FOR," "AGAINST," or "ABSTAIN" with respect to this proposal. Abstentions are considered shares present and entitled to vote on the subject matter, and thus, will have the same effect as a vote "AGAINST" this proposal. Broker non-votes will have no effect on the outcome of this proposal.

# **BOARD OF DIRECTORS & CORPORATE GOVERNANCE**

Our business affairs are managed under the direction of our board of directors. Our board of directors is divided into three staggered classes of directors. At each annual meeting of stockholders, a class of directors will be elected for a three-year term to succeed the same class whose term is then expiring. Our board of directors is committed to good corporate governance practices. These practices provide an important framework within which our board of directors and management can pursue our strategic objectives for the benefit of our stockholders. Our board of directors has adopted Corporate Governance Guidelines that address items such as the qualifications and responsibilities of our directors and director candidates and corporate governance policies and standards applicable to us in general. The full text of our Corporate Governance Guidelines is available in the Governance section of our website at http://investors.arista.com. We believe that good governance leads to high board effectiveness, promotes the long-term interests of our stockholders, strengthens the accountability of the board of directors and management, and improves our standing as a trusted member of the communities we serve.

## **BOARD EFFECTIVENESS**

#### **WORKING DYNAMICS**

- Candid discussions
- · Open access to management and information
- · Established processes for director feedback
- Regular non-executive directors' meetings

## **BOARD STRUCTURE**

- Strong lead independent director
- · 3 standing committees

## **GOVERNANCE PRACTICES**

- Oversight of CEO/management performance
- Board/management succession planning
- Code of Ethics and Business Conduct for our directors and employees
- Stock ownership requirements for our directors and CEO
- Clawback policy for our executives
- Corporate Governance Guidelines

## **BOARD COMPOSITION**

- Broad range of skills and experiences
- 6/8 directors are independent
- Our Chairperson and Chief Technology Officer are the only non-independent directors
- 3/8 directors are women
- 2/8 directors are from underrepresented communities

# **Board Composition Overview**

Consistent with the Company's Corporate Governance Guidelines, the Nominating and Corporate Governance Committee considers, among other factors, issues of character, professional ethics and integrity, judgment, business acumen, diversity of experience, independence, area of expertise such as appropriate financial and other expertise relevant to our business, corporate experience, length of service, potential conflicts of interest and other commitments when reviewing and making recommendations to the board of directors regarding the composition and size of the board.

We believe that diversity with respect to tenure is important in order to provide for both fresh perspectives and deep experience and knowledge of the Company. Although we do not maintain a specific policy with respect to board diversity, our board of directors believes that it should be a diverse body and our Nominating and Corporate Governance Committee considers a broad range of backgrounds and experiences in making determinations regarding nominations of directors and in overseeing the annual board and committee evaluations.







4/8 DIRECTORS HAVE SERVED LESS THAN 6 YEARS

2/8 DIRECTORS ARE FROM UNDERREPRESENTED COMMUNITIES

The following table sets forth information as of April 9, 2024, for each of our directors with terms expiring at the Annual Meeting:

## DIRECTORS WITH TERMS EXPIRING AT THE ANNUAL MEETING/DIRECTOR NOMINEES

**BOARD COMMITTEES** 

Name	Class	Age	Director Since	Current Term Expires	Expiration of Term for Which Nominated	Audit	Comp.	Nom. & Gov.	Independent
Kelly Battles (Director Nominee)	1	57	2020	2024	2027	+			✓
Kenneth Duda (Director Nominee)	I	52	2023	2024	2027				
Jayshree Ullal (Director Nominee)	I	63	2008	2024	2027				

The following table sets forth information, as of April 9, 2024, for each of the continuing members of our board of directors:

## **CONTINUING DIRECTORS**

<b>BOARD</b>	COMN	<b>JITTEES</b>
	OCIVIII	

Name	Class	Age	Director Since	Current Term Expires	Audit	Comp.	Nom. & Gov.	Independent
Lewis Chew	III	61	2021	2026	CHAIR			✓
Charles Giancarlo	II	66	2013	2025		CHAIR		<b>√</b>
Daniel Scheinman	II	61	2011	2025		+	CHAIR	✓
Mark B. Templeton	III	71	2017	2026		+		✓
Yvonne Wassenaar	II	55	2022	2025	+		+	✓

# **Board Diversity**

Our board of directors believes that it should be a diverse body and our Nominating and Corporate Governance Committee considers diversity in making determinations regarding the composition and size of the Board and in overseeing the annual board and committee evaluations.





## **BOARD SKILLS MATRIX**

The following table summarizes the key qualifications, skills and attributes of our director nominees and the continuing members of our board of directors. A mark indicates a specific area of focus or expertise on which our board of directors particularly relies. Not having a mark does not mean the director does not possess that qualification or skill. Our directors' biographies describe each director's background and relevant experience in greater detail.

	Balles	Chem	Dings	Gialicatio	scheinhall	<b>Telifera</b>	Illa	Wasselaat
Industry Expertise Insight in the cloud and software industry to oversee our business and the risks we face.	+	+	+	+	+	+	+	+
Senior Leadership Experience in senior leadership positions to analyze, advise and oversee management in decision making, operations and policies.	+	+	+	+	+	+	+	+
Financial Knowledge and Expertise Knowledge of financial markets, financing and accounting and financial reporting processes.	+	+		+	+	+	+	+
Diverse Backgrounds and Experiences Diverse backgrounds and experiences that provide unique perspectives and enhance decision-making.	+	+					+	
Cybersecurity/Information Security/Security Expertise to oversee cybersecurity, privacy, and information security management.		+	+	+				+
Sales, Marketing and Brand Management Sales, marketing and brand management experience to provide expertise and guidance to grow sales and enhance our brand.				+		+	+	+
Global/International Experience and Knowledge Experience and knowledge of global operations, business conditions and culture to advise and oversee our global business.	+	+		+	+	+	+	+
Governance, Risk Oversight and Compliance Experience in public company corporate governance, risk oversight and management, compliance, policy and creating long term sustainable value.	+	+		+	+	+	+	+
Emerging Technologies and Business Models Experience identifying and developing emerging technologies and business models to advise, analyze and strategize regarding emerging technologies, business models and potential acquisitions disrupting our industry, business and company.	+	+	+	+	+	+	+	+
Human Capital Management Experience attracting and retaining top talent to advise and oversee our people and compensation policies.	+	+	+	+	+	+	+	+
Public Company Board Experience Experience to understand the dynamics and operation of a public company and the applicable legal and regulatory landscape and risks.	+	+		+	+	+	+	+
ESG Experience Experience addressing environmental, social and governance issues, including climate change.	+			+	+	+	+	+

Set forth below is biographical information for the nominees and for each of the continuing members of our board of directors. This includes information regarding each director's experience, qualifications, attributes or skills that led our board of directors to recommend them for board service.

### NOMINEES FOR DIRECTOR



# Kelly Battles

Independent Director Age: 57 Director Since: 2020 Committee(s):

**Audit** 

### **Experience**

Ms. Battles has served as a member of our board of directors since July 2020. Ms. Battles has over 30 years of finance, strategy and operational leadership experience. From July 2020 to January 2022, Ms. Battles served as chief financial officer of Alpha Medical Group, a telemedicine provider, where she has also served as a member of the board of directors since January 2022. From November 2016 to March 2020, Ms. Battles served as chief financial officer of Quora, a knowledge platform. Ms. Battles also previously served as chief financial officer of Bracket Computing, a cloud computing company, and Host Analytics, Inc., a cloud-based enterprise performance management solutions company. She served as vice president of finance of IronPort Systems, an email and web security company (since acquired by Cisco Systems, Inc.), director of strategy and corporate development group of Hewlett-Packard Company, an information technology company, and as an associate at both McKinsey and Company and JPMorgan Chase and Company earlier in her career. Ms. Battles currently serves as an independent board member and audit committee chair of DataStax, Inc., a data company, Genesys Cloud Services, Inc., a software company, and Clari, Inc., a revenue platform. Ms. Battles holds a B.S.E. degree in Operations Research / Systems Management from Princeton University and an M.B.A. from Harvard University.

#### **Qualifications**

We believe Ms. Battles possesses specific attributes that qualify her to serve as a member of our board of directors, including her extensive experience as a chief financial officer and as a board member of companies in the technology industry.

## Experience

Mr. Duda is one of our founders and has served in various roles with us from 2004 to present. Mr. Duda has served as a member of our board of directors since December 2023. Since September 2011, Mr. Duda has served as our Chief Technology Officer and Senior Vice President of Software Engineering. From April 1999 to October 2004, Mr. Duda served as chief technology officer of There, Inc., a virtual worlds company. From September 1996 to April 1999, Mr. Duda was leading the software development of the switch kernel for the Gigabit System Business Unit with Cisco Systems, Inc. Mr. Duda holds B.S. and M.S. degrees in Computer Science and Electrical Engineering from the Massachusetts Institute of Technology and a Ph.D. degree in Computer Science from Stanford University.

#### Qualifications

We believe Mr. Duda possesses specific attributes that qualify him to serve as a member of our board of directors, including his extensive experience in the networking industry and the operational insight and expertise he has accumulated as one of our founders and as our Chief Technology Officer and Senior Vice President, Software Engineering.



# Kenneth Duda

Director Age: 52

Director Since: 2023

Committee(s):

N/A



# Jayshree Ullal

Director Age: 63

**Director Since: 2008** 

Committee(s):

N/A

**Other Current Public Company Boards:** 

Snowflake Inc.

## **Experience**

Ms. Ullal has served as our Chief Executive Officer. President and a member of our board of directors since October 2008 and as our Chairperson of the Board since December 2023. From September 1993 to May 2008, Ms. Ullal served in various positions at Cisco Systems, Inc., with her last position as senior vice president of data center, switching and services group. Prior to that, Ms. Ullal was a vice president of marketing at Crescendo Communications, Inc., Cisco's first acquisition in 1993. She has also held various product and engineering positions at Ungermann-Bass, a computer networking company, Advanced Micro Devices, Inc., a semiconductor company, and Fairchild Semiconductor, a semiconductor company. Ms. Ullal has served as a member of the board of directors of Snowflake Inc., a cloud-based datawarehousing company since June 2020. Ms. Ullal holds a B.S. degree in Engineering (Electrical) from San Francisco State University and an M.S. degree in Engineering Management from Santa Clara University. She is a 2013 recipient of the Santa Clara University School of Engineering Distinguished Engineering Alumni Award.

#### Qualifications

We believe that Ms. Ullal possesses specific attributes that qualify her to serve as a member of our board of directors, including her extensive experience in the networking industry and the operational insight and expertise she has accumulated as our President and Chief Executive Officer.

## **CONTINUING DIRECTORS**



# Lewis Chew

**Independent Director** 

Age: 61

**Director Since: 2021** 

Committee(s):
Audit (Chair)

**Other Current Public Company Boards:** 

Cadence Design Systems, Inc. Intuitive Surgical, Inc. (nominated)

### Experience

Mr. Chew has served as a member of our board of directors since July 2021. From June 2012 to October 2021, Mr. Chew served as executive vice president and chief financial officer of Dolby Laboratories, Inc., an audio, voice and imaging technology company. From April 2001 to September 2011, Mr. Chew served as senior vice president and chief financial officer of National Semiconductor Corporation, a designer and manufacturer of semiconductor components. Prior to joining National Semiconductor Corporation, Mr. Chew was a partner at KPMG LLP, an accounting firm. Since March 2020, Mr. Chew has served on the board of directors of Cadence Design Systems, Inc., a multinational computational software company, where he is chair of the audit committee. From September 2009 to April 2019, Mr. Chew served as a director of PG&E Corporation, an energy-based holding company, where he served as chair of both the public policy committee and the audit committee. In 2024, Mr. Chew was nominated to serve on the board of directors of Intuitive Surgical, Inc., a publicly traded leading surgical robotics company. Mr. Chew holds a B.S. degree in Accounting from the Leavey School of Business at Santa Clara University.

## Qualifications

We believe Mr. Chew possesses specific attributes that qualify him to serve as a member of our board of directors, including his extensive experience as a senior executive officer and board member of companies in the technology industry.



# Charles Giancarlo

**Independent Director** 

Age: 66

**Director Since: 2013** 

Committee(s):

Compensation (Chair)

**Other Current Public Company Boards:** 

Pure Storage, Inc.

Zscaler, Inc.



# Daniel Scheinman

**Independent Director** 

Aae: 61

**Director Since: 2011** 

Committee(s):

Compensation

Nominating and Corporate Governance

(Chair)

Lead independent director

Other Current Public Company Boards:

Zoom Video Communications, Inc.

SentinelOne. Inc.

### **Experience**

Mr. Giancarlo has served as a member of our board of directors since April 2013. Mr. Giancarlo has been chief executive officer and a member of the board of directors of Pure Storage, Inc., a data storage solutions company, since August 2017, and Chairman of the board of directors of Pure Storage since September 2018. From January 2008 to October 2015, Mr. Giancarlo served as a managing director of Silver Lake Partners, a private investment firm and served as a senior advisor to the firm until 2015. From May 1993 to December 2007, Mr. Giancarlo served in various positions with Cisco Systems, Inc., most recently as executive vice president and chief development officer. Mr. Giancarlo has also served on the board of directors of Zscaler, Inc., a cloud-based information security company, since November 2016. He previously served as a director of Accenture plc, from November 2008 to February 2019. Mr. Giancarlo holds a B.S. degree in Electrical Engineering from Brown University, an M.S. degree in Electrical Engineering from the University of California at Berkeley and an M.B.A. from Harvard University.

#### **Qualifications**

We believe Mr. Giancarlo possesses specific attributes that qualify him to serve as a member of our board of directors, including his extensive experience as a venture capital investor and as an executive and board member of companies in the technology industry.

## **Experience**

Mr. Scheinman has served as a member of our board of directors since October 2011. Since April 2011, Mr. Scheinman has been an angel investor. From January 1997 to April 2011, Mr. Scheinman served in various capacities with Cisco Systems, Inc., most recently as senior vice president, Cisco Media Solutions Group. Mr. Scheinman has served as a member of the board of directors of Zoom Video Communications, Inc., a cloud-based video communications company, since October 2011, where he is lead director, chair of the audit committee and a member of the compensation committee and SentinelOne, Inc., an autonomous Al endpoint security platform since September 2015, where he is lead independent director, chair of the nominating and corporate governance committee and a member of the compensation committee. He also currently serves on the board of directors of several private companies. Mr. Scheinman holds a B.A. degree in Politics from Brandeis University and a J.D. from the Duke University School of Law.

#### Qualifications

We believe Mr. Scheinman possesses specific attributes that qualify him to serve as a member of our board of directors, including his extensive experience in the legal industry and as an executive of companies in the technology industry.



# Mark B. Templeton

**Independent Director** 

Age: 71

**Director Since: 2017** 

Committee(s): Compensation

**Other Current Public Company Boards:** 

Nutanix, Inc.



# Yvonne Wassenaar

**Independent Director** 

Age: 55

**Director Since: 2022** 

Committee(s):

Audit

Nominating and Corporate Governance

**Other Current Public Company Boards:** 

Forrester Research, Inc.

JFrog, Inc.

Rubrik, Inc. (announced a potential initial

public offering)

#### **Experience**

Mr. Templeton has served as a member of our board of directors since June 2017. Mr. Templeton served as the chief executive officer and a member of the board of directors of DigitalOcean, Inc., a cloud computing company from June 2018 to August 2019. Previously, he served as the president and chief executive officer and a member of the board of directors of Citrix Systems, Inc., a global provider of virtualization, mobility management, networking and software as service solutions, from January 1998 until his retirement in October 2015. Since July 2023, Mr. Templeton has served on the board of directors of Nutanix, Inc., a hybrid multicloud virtual software company. Mr. Templeton served on the board of directors of Health Catalyst, Inc., a provider of data and analytics technology and services to health care organizations, from July 2020 to March 2024. Mr. Templeton served on the board of directors of Equifax, Inc., a consumer credit reporting agency, from February 2008 to November 2018 and Keysight Technologies, Inc., an electronics test and measurement equipment company, from November 2015 to July 2018. Mr. Templeton holds a B.A. degree in product design from North Carolina State University and an M.B.A. from the Darden School of Business at the University of Virginia.

#### Qualifications

We believe Mr. Templeton possesses specific attributes that qualify him to serve as a member of our board of directors, including his extensive experience in the networking industry and as chief executive officer and board member of companies in the technology industry.

## Experience

Ms. Wassenaar has served as a member of our board of directors since July 2022. From January 2019 to May 2022, Ms. Wassenaar served as chief executive officer of Puppet, Inc., an information technology company. From June 2017 to September 2018, Ms. Wassenaar served as chief executive officer of Airware Inc., an enterprise drone analytics company. From August 2014 to May 2017, Ms. Wassenaar served as chief information officer of New Relic Inc., an information technology company. Ms. Wassenaar has served as a member of the board of directors and audit committee of Rubrik, Inc. since November 2021, a member of the board of directors and audit committee of Forrester Research, Inc., a research company, since June 2017, and as a member of the board of directors and compensation committee of JFrog, Inc., a software development company, since September 2022. She previously served as a member of the board of directors and audit committee of Anaplan, Inc., Inc., a cloud-based business planning software company, from November 2019 to June 2022, and as a member of the board of directors and audit committee of Mulesoft, LLC, an integration platform for SOA, SaaS, and APIs, from December 2017 to May 2018. She also currently serves on the board of directors of several private companies. Ms. Wassenaar holds a B.A. degree in economics with a specialization in computing from the University of California, Los Angeles, and an M.B.A. from UCLA Anderson School of Business.

### Qualifications

We believe Ms. Wassenaar possesses specific attributes that qualify her to serve as a member of our board of directors, including her extensive experience as a chief executive officer and board member of companies in the technology industry.

# **Key Elements of Board Independence at Arista**

Our board of directors' independence enables it to be objective and critical in carrying out its oversight responsibilities. Our Corporate Governance Guidelines provide that a substantial majority of our directors will be independent.

Our board of directors has undertaken a review of the independence of each director. Based on information provided by each director concerning his or her background, employment and affiliations, our board of directors has made the following determinations:

- 6/8 of the directors are independent: We are committed to maintaining a substantial majority of directors who are independent of the Company and management. Except for our employee directors, all directors are independent.
- Committee independence: Only independent directors are members of board committees.
- Executive sessions: Our independent directors meet in executive session at each board and Audit Committee meeting.
- Lead independent director: Our lead independent director provides leadership to the board of directors and particularly to the independent directors.
- Independent compensation consultant: The compensation consultant retained by the Compensation Committee is independent of the Company and management.

In making the determination that Mr. Giancarlo is independent, the board of directors considered the fact that Mr. Giancarlo is chief executive officer and a member of the board of directors of Pure Storage, Inc., and we sell products to and purchase products from Pure Storage, Inc. in the ordinary course of business. The board of directors determined that Mr. Giancarlo did not have a direct or indirect material interest in these transactions. Furthermore, payments made to us by Pure Storage, Inc. pursuant to such transactions did not exceed the greater of \$1 million or 2% of Pure Storage, Inc.'s consolidated gross revenues in any of the last three fiscal years. As a result, the board of directors concluded that these transactions would not affect Mr. Giancarlo's independence.

## **Director Commitments**

Our board of directors recognizes that all members of our board of directors should dedicate sufficient time and attention to fulfill the responsibilities required of directors. In assessing whether directors and nominees for director have sufficient time and attention to devote to board duties, our board of directors considers, among other things, whether directors may be "overboarded," which refers to the situation where a director serves on an excessive number of boards. In addition, prior to recommending a candidate as a nominee for director, the Nominating and Corporate Governance Committee reviews the number of boards that the candidate serves on and considers whether those outside commitments may limit the ability of the candidate to devote sufficient time and attention to board duties.

Our board of directors believes that each of our directors, including each of our director nominees, has demonstrated the ability to devote sufficient time and attention to board duties and to otherwise fulfill the responsibilities required of directors.

# **Board Leadership Structure**

We believe that the structure of our board of directors and its committees provides strong overall management of our Company and supports the risk oversight function of the board. Our current Chairperson, Jayshree Ullal, is not independent under the listing standards of the New York Stock Exchange ("NYSE") as a result of her employment with us. Our board of directors believes that, given the perspective and experience Ms. Ullal brings, Ms. Ullal's service as our Chairperson is appropriate and is in the best interests of our board of directors, our Company and our stockholders.

Our Chief Executive Officer is responsible for setting the strategic direction of our Company, the general management and operation of the business and the guidance and oversight of senior management. The Chairperson of our board of directors monitors the content, quality and timeliness of information sent to our board of directors and is available for consultation with our board of directors regarding the oversight of our business affairs.

## **Lead Independent Director**

Recognizing the importance of strong independent oversight, our board of directors has appointed Mr. Scheinman to serve as our lead independent director.

While the Chairperson directs the operations of the board of directors and is responsible for the overall management and effective functioning of the board of directors, the lead independent director provides leadership to the board of directors and particularly to the independent directors.

The lead independent director communicates with the Chief Executive Officer, disseminates information to the rest of the board of directors in a timely manner, and raises issues with management on behalf of the outside directors when appropriate. In addition, the lead independent director's responsibilities include the following:

- calling meetings of independent directors when necessary and appropriate;
- being available, when appropriate, for consultation and direct communication with the Company's stockholders;
- building a productive relationship between the board of directors and the CEO;
- ensuring that the board of directors fulfills its oversight responsibilities in Company strategy, risk oversight and succession planning; and
- performing such other duties as the board of directors may from time to time designate.

## **Board Evaluation Process**

Our board of directors seeks to operate with the highest degree of effectiveness, supporting a dynamic boardroom culture of independent thought and intelligent debate on critical matters. The Nominating and Corporate Governance Committee oversees this process, which is led by the chair of the committee. Our board and committee evaluation process allows for annual assessment of our board practices and the opportunity to identify areas for improvement.

The annual assessment includes an evaluation of:

- Board structure and composition
- Board culture and relationship with management
- Information received by the board
- Quality of board meetings, board responsibilities and performance
- Current topics
- Each Committee of the Board

The following is an overview of the board evaluation process.

#### **BOARD EVALUATION PROCESS**

- Evaluation process discussed at Nominating and Corporate Governance Committee meeting
- Each board member assesses performance and effectiveness of the board, and as applicable, the committees
- Board members meet one-on-one with outside counsel to discuss their assessments and to provide feedback
- Outside counsel shares feedback received with the General Counsel, Nominating and Corporate Governance Committee and the full board
- The full board reviews and develops plans to take actions based on the results, as appropriate

#### **HOW RESULTS ARE USED:**

By the board, to identify skills or expertise that may be used as criteria when the board considers new board candidates

By the board, to identify strengths and areas of opportunity of each board member and to provide insight into how each board member can be most valuable to Arista

By the board, to improve their agenda topics so that the information they receive enables them to effectively address the issues they consider most critical

By the Nominating and Corporate Governance Committee, as part of its annual review of each director's performance when considering whether to nominate the director for re-election to the board

# **Board Meetings and Committees**

During our fiscal year ended December 31, 2023, each director attended at least 75% of the aggregate of (i) the total number of meetings of our board of directors held during the period for which he or she has been a director and (ii) the total number of meetings held by all committees of our board of directors on which he or she served during the periods that he or she served.

Our Corporate Governance Guidelines set out that the Company encourages, but does not require, our directors to attend the annual meeting of stockholders. All of our board members, except Kenneth Duda, who was not yet a member of our board of directors, attended our 2023 annual meeting.

## NUMBER OF BOARD AND COMMITTEE MEETINGS HELD IN 2023



Our board of directors has three standing committees. Charters describing the responsibilities of each of the Audit Committee, Compensation Committee and Nominating and Corporate Governance Committee are available on the Governance section of our website at http://investors.arista.com. The composition and responsibilities of each of the committees of our board of directors is described below. Members will serve on these committees until their resignation or until as otherwise determined by our board of directors.

#### **AUDIT COMMITTEE**

## **NUMBER OF MEETINGS: 4**







Lewis Chew (Chair)

Kelly Battles

Yvonne Wassenaar(1)

(1) Mr. Theodosopoulos served as an Audit Committee member until the end of his term in office in June 2023. Ms. Wassenaar began serving as an Audit Committee member in June 2023 upon the expiration of Mr. Theodosopoulos' term in office.

#### **KEY RESPONSIBILITIES**

- Providing oversight of our accounting and financial reporting processes and the audit of our financial statements
- Assisting our board of directors in oversight of (i) the integrity of our financial statements, (ii) our compliance with legal and
  regulatory requirements, (iii) the independent auditor's qualifications, independence, and performance, (iv) our internal
  accounting and financial controls, and (v) the organization and performance of our internal audit function
- Providing to our board of directors such information and materials as it may deem necessary to make our board of directors aware of significant financial matters that require the attention of our board of directors
- Preparing the report required by the SEC rules to be included in our proxy statement for the annual meeting of stockholders
- Reviewing and discussing with management, including our internal audit function, if applicable, and our independent auditor guidelines and policies to identify, monitor, and address enterprises risks, including our investment policies
- Reviewing and discussing with management the adequacy and monitoring of our compliance programs with respect to legal, ethical, and regulatory requirements, including our Code of Ethics and Business Conduct, compliance with antibribery and anti-corruption laws, and compliance with export laws
- Reviewing periodic reports from management on our internal compliance policies and procedures
- Reviewing and discussing with management our policies and practices relating to environmental and social responsibility matters
- Reviewing and discussing with management the adequacy and effectiveness of our cybersecurity and information security policies, controls and procedures.

#### INDEPENDENCE/QUALIFICATIONS:

- All committee members are independent under the NYSE listing standards and the heightened independence requirements applicable to Audit Committee members under SEC rules
- All current committee members are financially literate in accordance with NYSE listing standards and qualify as Audit
  Committee financial experts under SEC rules. Ms. Wassenaar has accounting or related financial management expertise in
  accordance with NYSE listing standards.

## **COMPENSATION COMMITTEE**



Charles Giancarlo (Chair)



Daniel Scheinman



**NUMBER OF MEETINGS: 4** 

Mark B. Templeton

## **KEY RESPONSIBILITIES:**

- · Providing oversight of our compensation policies, plans, benefits programs, and overall compensation philosophy
- Assisting our board of directors in discharging its responsibilities relating to (i) oversight of the compensation of our Chief Executive Officer, and other executive officers, and (ii) approving and evaluating our executive officer compensation plans, policies, and programs
- Administering our equity compensation plans for our employees
- Reviewing and approving corporate goals and objectives relevant to the compensation of our Chief Executive Officer, and
  other executive officers, evaluating performance in light thereof, and considering factors related to our performance,
  including accomplishment of our long-term business and financial goals
- Evaluating, at least annually, our compensation policies and practices with management to review the relationship between
  risk management policies and compensation and evaluating compensation policies and practices that could mitigate any
  such risk
- Monitoring compliance with our stock ownership guidelines and recommending to our board of directors any changes to such guidelines
- Monitoring compliance with our clawback policy and approving any changes to such policy

## INDEPENDENCE/QUALIFICATIONS:

All committee members are independent under the NYSE listing standards and the independence requirements applicable
to Compensation Committee members under NYSE rules and the heightened independence requirements under SEC
rules

**NUMBER OF MEETINGS: 5** 

### NOMINATING AND CORPORATE GOVERNANCE COMMITTEE(1)







Yvonne Wassenaar

(1) Mr. Nikos Theodosopoulos served as a Nominating and Corporate Governance Committee member until the end of his term in office in June 2023.

#### **KEY RESPONSIBILITIES**

- · Reviewing and making recommendations regarding corporate governance
- Reviewing and making recommendations to our board of directors regarding the composition and size of our board of directors and determining the relevant criteria (including any minimum qualifications) for board membership, including issues of character, professional ethics and integrity, judgment, business acumen, diversity of experience, independence, area of expertise, corporate experience, length of service, potential conflicts of interest, an understanding of the our business, an understanding of the responsibilities that are required of a member of our board of directors, other time commitments, diversity with respect to professional background, education, race, ethnicity, gender, age and geography, as well as other individual qualities and attributes that contribute to the total mix of viewpoints and experience represented on our board of directors
- · Identifying, considering and recommending candidates to fill new positions or vacancies on our board of directors
- · Reviewing actual and potential conflicts of interest of our board of directors and corporate officers
- Making recommendations for continuing education of our board of directors
- · Leading the annual performance review of our board of directors, its committees and management
- Reviewing succession planning for our executive officers

#### INDEPENDENCE/QUALIFICATIONS:

• All committee members are independent under the NYSE listing standards and SEC rules

# **Compensation Committee Interlocks and Insider Participation**

None of the members of our Compensation Committee is or has been an officer or employee of our Company. None of our executive officers currently serves, or in the past year has served, as a member of the board of directors or Compensation Committee (or other board committee performing equivalent functions or, in the absence of any such committee, the entire board) of any entity that has one or more of its executive officers serving on our board of directors or Compensation Committee.

# **Considerations in Evaluating Director Nominees**

Our Nominating and Corporate Governance Committee uses a variety of methods for identifying and evaluating potential director nominees. In accordance with the Company's Corporate Governance Guidelines, in its evaluation of director candidates, including the members of the board of directors eligible for re-election, the Nominating and Corporate Governance Committee will consider: (a) the current size and composition of the board of directors, (b) the needs of the board of directors and the respective committees of the board of directors, (c) such factors as character, professional ethics and integrity, judgment, business acumen, diversity of experience, independence, area of expertise, corporate experience, length of service, potential conflicts of interest, an

understanding of the Company's business, an understanding of the responsibilities that are required of a member of the board of directors, other time commitments, diversity with respect to professional background, education, race, ethnicity, gender, age and geography, as well as other individual qualities and attributes that contribute to the total mix of viewpoints and experience represented on the board of directors, and (d) other factors that the Nominating and Corporate Governance Committee may consider appropriate. The Nominating and Corporate Governance Committee shall also consider composition requirements imposed by applicable law. The Nominating and Corporate Governance Committee evaluates these factors, among others, and does not assign any particular weighting or priority to any of these factors.

The Nominating and Corporate Governance Committee requires the following minimum qualifications to be satisfied by any nominee for a position on the board of directors: (a) the highest personal and professional ethics and integrity, (b) proven achievement and competence in the nominee's field and the ability to exercise sound business judgment, (c) skills that are complementary to those of the existing board of directors, (d) the ability to assist and support management and make significant contributions to the Company's success, and (e) an understanding of the fiduciary responsibilities that is required of a member of the board of directors and the commitment of time and energy necessary to diligently carry out those responsibilities.

Below is a graphic summarizing the process for our board of directors to identify and review director candidates to join our board:



Mr. Duda, who was appointed to the board by our other directors in December 2023, was initially suggested to the Nominating and Corporate Governance Committee of the board for consideration as a potential director by our Chief Executive Officer.

# Stockholder Recommendations for Nominations to the Board of Directors

The Nominating and Corporate Governance Committee will evaluate any recommendation for nominations to our board of directors in accordance with its charter, our amended and restated bylaws, our policies and procedures for director candidates, as well as the regular director nominee criteria described above. Under our Corporate Governance Guidelines, the Nominating and Corporate Governance Committee will consider candidates for our board of directors recommended by stockholders holding at least the minimum amount in market value of the Company's securities entitled to vote on the election of directors as set forth in applicable SEC rules and regulations prior to the date of the submission of the recommendation so long as such recommendations and nominations comply with the certificate of incorporation and bylaws of the Company and applicable laws, including SEC rules and regulations. Such recommendations must include information about the candidate, including but not limited to, a statement of support by the recommending stockholder, evidence of the recommending stockholder's ownership of our common stock and a signed letter from the candidate acknowledging that as a member of our board of directors, the candidate will owe fiduciary duties to us and the stockholders. Our Nominating and Corporate Governance Committee has discretion to decide which individuals to recommend for nomination as directors.

Any nomination should be sent in writing to our General Counsel or our Legal Department at Arista Networks, Inc., 5453 Great America Parkway, Santa Clara, California 95054. To be timely for our 2025 annual meeting of stockholders, our General Counsel or Legal Department must receive the nomination no earlier than February 7, 2025 and no later than March 9, 2025.

### Stockholder Outreach

We believe that effective corporate governance should include regular, constructive conversations with our stockholders. Over the past year, our board of directors engaged with stockholders, including seeking and encouraging feedback from stockholders about our corporate governance practices by conducting stockholder outreach and engagement throughout the year.

Who Participates

- Lead independent director
- Senior management
- Investor relations

How We Engage

- One-on-one and group meetings in-person and virtually
- Written and electronic communications

Other Ways We Engage

- Quarterly earnings calls
- Industry presentations and conferences
- Company-hosted events and presentations
- Securities analyst meetings

### **Communications with the Board of Directors**

Stockholders and other interested parties wishing to communicate directly with our independent or non-management directors may do so by writing and mailing the correspondence to our General Counsel and Corporate Secretary at Arista Networks, Inc., 5453 Great America Parkway, Santa Clara, California 95054. Each communication should set forth (i) the name and address of the stockholder, as it appears on our books, and if the shares of our common stock are held by a nominee, the name and address of the beneficial owner of such shares, and (ii) the number of shares of our common stock that are owned of record by the record holder and beneficially by the beneficial owner.

Our General Counsel, in consultation with appropriate members of our board of directors as necessary, will review all incoming communications and, if appropriate, all such communications will be forwarded to the appropriate member or members of our board of directors, or if none is specified, to the Chairperson of our board of directors.

### Role of Board of Directors in Risk Oversight

Risk is inherent with every business and we face a number of risks, including strategic, financial, business and operational, legal and compliance, and reputational. We have designed and implemented processes to manage risk in our operations. Management is responsible for the day-to-day management of risks the Company faces while our board of directors has responsibility for the oversight of risk management. Our board committees assist our board of directors in fulfilling its oversight responsibilities in certain areas of risk.

Our Audit Committee reviews the Company's risk management processes and procedures, including our internal controls and procedures on financial reporting, our investment policies, and our compliance programs with respect to legal, ethical and regulatory requirements. The management and internal audit teams provide periodic updates on cybersecurity risks and other risks to the Audit Committee. Further, the Audit Committee receives reports and presentations from management on the Company's risk assessment and mitigation programs, compliance matters, and cybersecurity activities, and the results of various internal audit projects. Our Audit Committee receives quarterly reports from our Vice President and Chief Information Security Officer ("CISO"), in conjunction with other senior managers, on cybersecurity risks. In addition, these managers update the Audit Committee, as necessary, regarding any material cybersecurity incidents, as well as incidents with lesser impact potential.

The chart below illustrates the responsibilities of our board and board committees in overseeing risk in our operations.

### **BOARD OF DIRECTORS**

- Meets with CEO, CISO and other members of the senior management team at quarterly meetings of our board of directors where they discuss strategy and risks facing the Company
- Confirms that the risk management processes designed and implemented by management are appropriate and functioning as designed
- Reviews strategic and operational risk in the context of reports from the management team, receives reports on all significant committee activities at each regular meeting, evaluates the risks inherent in significant transactions, and provides guidance to management

#### **AUDIT COMMITTEE**

- Assists in the areas of internal control over financial reporting and disclosure controls and procedures, legal and regulatory compliance
- Discusses with management and the independent auditor guidelines and policies with respect to risk assessment and risk management
- Reviews our major financial risk exposures and the steps management has taken to monitor and control these exposures
- Monitors certain key risks on a regular basis throughout the fiscal year, such as cybersecurity risk and risk associated with internal control over financial reporting and liquidity risk
- Reviews the adequacy and monitoring of our compliance programs for legal, ethical and regulatory requirements
- Reviews our risk management policies, including our investment policies
- Reviews management reports on internal compliance policies and procedures
- Reviews and discusses with management our policies and practices relating to environmental and social responsibility matters
- Reviews and discusses with management our information security policies and internal controls regarding information security
- Oversees management's implementation of our cybersecurity risk management program

#### NOMINATING AND CORPORATE GOVERNANCE COMMITTEE

- Manages risks associated with board organization, membership and structure, corporate governance and succession planning
- Reviews any conflicts of interest

### **COMPENSATION COMMITTEE**

- Assesses risks created by the incentives inherent in our compensation policies
- Evaluates compensation policies and practices that could mitigate risks



### **Executive Talent Management and Succession Planning**

Our board of directors places a high priority on senior management development and succession planning and recognizes that thoughtful succession planning is critical to creating long-term shareholder value.

Pursuant to our Corporate Governance Guidelines, the Nominating and Corporate Governance Committee, in consultation with the full board of directors, is primarily responsible for succession planning for the role of chief executive officer. In addition, the Nominating and Corporate Governance Committee monitors management's succession plans for other key executives.

The Nominating and Corporate Governance Committee evaluates our key executives, discusses their development and develops succession plans with the view of ensuring that a strong pipeline of talent is being developed for planned or unplanned events. In addition, our lead independent director facilitates discussions among independent directors about succession planning at executive sessions.

### **Director Compensation**

The following table provides information regarding the total compensation of each of our non-employee directors in 2023. Directors who are also our employees do not receive additional compensation for their service as directors. In particular, Jayshree Ullal, a named executive officer, Kenneth Duda, a named executive officer, and Andreas Bechtolsheim, a former executive officer, did not receive additional compensation for their service as directors.

Director	Fees Earned or Paid in Cash (\$) <sup>(1)</sup>	Stock Awards (\$) <sup>(2)</sup>	Option Awards (\$)	Total (\$)
Kelly Battles	85,000	251,929	_	336,929
Lewis Chew	100,000	251,929	_	351,929
Charles Giancarlo	87,000	251,929	_	338,929
Daniel Scheinman	142,000	251,929	_	393,929
Mark B. Templeton	85,000	251,929	_	336,929
Nikos Theodosopoulos <sup>(3)</sup>	48,982	_	_	48,982
Yvonne Wassenaar	90,000	251,929	_	341,929

- (1) The amounts reported represent the fees earned for service on our board of directors and committees of our board of directors for 2023.
- (2) In accordance with SEC rules, the amounts shown reflect the aggregate grant date fair value of restricted stock units granted to non-employee directors during 2023, computed in accordance with Financial Accounting Standards Board Accounting Standards Codification Topic 718 ("FASB ASC 718"). The grant date fair value for restricted stock units is measured based on the closing price of Arista's common stock on the date of grant. Each of Mses. Battles and Wassenaar and Messrs. Chew, Giancarlo, Scheinman and Templeton received an award of 1,490 restricted stock units on June 14, 2023.
- (3) Board retainer and committee fees for Mr. Theodosopoulos are prorated as he ceased to be a director effective June 14, 2023.

The following table lists all outstanding equity awards held by our non-employee directors as of December 31, 2023.

Director	Stock Awards (#) <sup>(1)</sup>	Option Awards (#)
Kelly Battles	745	_
Lewis Chew	745	_
Charles Giancarlo	745	_
Daniel Scheinman	745	_
Mark B. Templeton	745	_
Yvonne Wassenaar	745	_

(1) Represents the number of restricted stock units unvested as of December 31, 2023.

With respect to 2023 board service, consistent with 2022 board service, our board of directors approved compensation to each of our non-employee directors as follows:

- a \$75,000 cash retainer for general board service, except that our lead independent director received a \$120,000 cash retainer;
- a \$25,000 cash retainer for chairing the Audit Committee;
- a \$12,000 cash retainer for chairing the Compensation Committee;
- a \$12,000 cash retainer for chairing the Nominating and Corporate Governance Committee;
- a \$10,000 cash retainer for non-chair service on each committee.

In April 2024, our Compensation Committee recommended, and our board of directors approved, a revised policy for annual equity grants to outside board members of restricted stock units with a total value of \$250,000 (based on the average closing stock price for the 30 trading day period ending on the grant date) that vest quarterly (on each Company standard quarterly vesting date following the grant date) over one year and are subject to continued service on the board (the "Revised Director Equity Policy"). Grants under the Revised Director Equity Policy shall be automatic immediately following an applicable annual meeting.

#### STOCK OWNERSHIP GUIDELINES

In April 2019, our board of directors adopted stock ownership guidelines that are designed to encourage our directors and our Chief Executive Officer to achieve and maintain a meaningful equity stake in our Company and more closely align their interests with those of our stockholders. The guidelines provide that our non-employee directors should accumulate and hold investment levels of three times the annual cash base retainer for service on the board of directors within five years from the later of the date of the adoption of the stock ownership guidelines or the date such director is appointed or elected.

All of our directors and our Chief Executive Officer are on track to meet these guidelines based on their current rate of stock accumulations in the time frames set out in the guidelines.

### **ELECTION OF DIRECTORS**

Our board of directors is currently composed of eight members. In accordance with our amended and restated certificate of incorporation, our board of directors is divided into three staggered classes of directors. At the Annual Meeting, three Class I directors will be elected for a three-year term to succeed the same class whose term is then expiring.

Each director's term continues until the election and qualification of his or her successor, or such director's earlier death, resignation, or removal. Any increase or decrease in the number of directors will be distributed among the three classes so that, as nearly as possible, each class will consist of one-third of our directors. This classification of our board of directors may have the effect of delaying or preventing changes in control of our Company.

### **Nominees**

Our Nominating and Corporate Governance Committee has recommended, and our board of directors has approved, Kelly Battles, Kenneth Duda and Jayshree Ullal, as nominees for election as Class I directors at the Annual Meeting. If elected, each of Kelly Battles, Kenneth Duda and Jayshree Ullal will serve as Class I directors until the 2027 annual meeting of stockholders and until their successors are duly elected and qualified. Each of the nominees is currently a director of our Company.

For information concerning the nominees, please see the section titled "Board of Directors and Corporate Governance."

If you are a stockholder of record and you sign your proxy card or vote by telephone or over the Internet but do not give instructions with respect to the voting of directors, your shares will be voted "FOR" the election of:

- Kelly Battles
- Kenneth Duda
- Jayshree Ullal

Kelly Battles, Kenneth Duda and Jayshree Ullal have each consented to being a nominee and to serving as a director, if elected; however, in the event that a director nominee is unable to serve as a director at the time of the Annual Meeting, the proxies will be voted for any nominee who shall be designated by our board of directors to fill such vacancy. If you are a street name stockholder and you do not give voting instructions to your broker or nominee, your broker will leave your shares unvoted on this matter.

### **Vote Required**

The election of directors is by a plurality of the voting power of the shares of our common stock present in person or represented by proxy at the Annual Meeting and entitled to vote on the election of directors. Abstentions and broker non-votes will have no effect on the outcome of the vote. "Plurality" means that the nominees who receive the largest number of votes cast "for" are elected as directors. As a result, any shares not voted "for" a particular nominee (whether as a result of a withheld vote or a broker non-vote) will not be counted in such nominee's favor and will have no effect on the outcome of the election. You may vote "for" or "withhold" on each of the nominees for election as a director.



THE BOARD OF DIRECTORS RECOMMENDS A VOTE "FOR" EACH OF THE NOMINEES NAMED ABOVE.



## ADVISORY VOTE ON EXECUTIVE COMPENSATION

The Dodd-Frank Wall Street Reform and Consumer Protection Act of 2010, or the Dodd-Frank Act, enables stockholders to approve, on an advisory or non-binding basis, the compensation of our named executive officers as disclosed pursuant to Section 14A of the Securities Exchange Act of 1934, as amended (the "Exchange Act"). This proposal, commonly known as a "say-on-pay" proposal, gives our stockholders the opportunity to express their views on our named executive officers' compensation as a whole. This vote is not intended to address any specific item of compensation or any specific named executive officer, but rather the overall compensation of all of our named executive officers and the philosophy, policies and practices described in this proxy statement.

The say-on-pay vote is advisory, and therefore not binding on us, the Compensation Committee or our board of directors. The say-on-pay vote will, however, provide information to us regarding investor sentiment about our executive compensation philosophy, policies and practices, which the Compensation Committee will be able to consider when determining executive compensation for the remainder of the current fiscal year and beyond. Our board of directors and our Compensation Committee value the opinions of our stockholders and to the extent there is any significant vote against the named executive officer compensation as disclosed in this proxy statement, we will communicate directly with stockholders to better understand the concerns that influenced the vote, consider our stockholders' concerns and the Compensation Committee will evaluate whether any actions are necessary to address those concerns.

We believe that the information provided in the "Executive Compensation" section of this proxy statement, and in particular the information discussed in "Executive Compensation—Compensation Discussion and Analysis—Executive Compensation Philosophy and Objectives" beginning on page 51 below, demonstrates that our executive compensation program was designed appropriately and is working to ensure management's interests are aligned with our stockholders' interests to support long-term value creation. Accordingly, we ask our stockholders to vote "FOR" the following resolution at the Annual Meeting:

"RESOLVED, that the stockholders approve, on an advisory basis, the compensation paid to the named executive officers, as disclosed in the proxy statement for the Annual Meeting pursuant to the compensation disclosure rules of the SEC, including the compensation tables and narrative discussion, and other related disclosure."

### **Vote Required**

The advisory vote on executive compensation requires the affirmative vote of a majority of the voting power of the shares of our common stock present in person or represented by proxy at the Annual Meeting and entitled to vote on the subject matter. Abstentions will have the effect of a vote AGAINST the proposal and broker non-votes will have no effect.



THE BOARD OF DIRECTORS RECOMMENDS A VOTE "FOR" THE APPROVAL OF THE ADVISORY RESOLUTION ON EXECUTIVE COMPENSATION.



# RATIFICATION OF INDEPENDENT REGISTERED PUBLIC ACCOUNTING FIRM

Our Audit Committee has appointed Ernst & Young LLP ("EY"), an independent registered public accounting firm, to audit our consolidated financial statements for our fiscal year ending December 31, 2024. During our fiscal years ended December 31, 2023, and December 31, 2022, EY served as our independent registered public accounting firm.

Notwithstanding the appointment of EY and even if our stockholders ratify the appointment, our Audit Committee, in its discretion, may appoint another independent registered public accounting firm at any time during our fiscal year if our Audit Committee believes that such a change would be in the best interests of our Company and stockholders. At the Annual Meeting, our stockholders are being asked to ratify the appointment of EY as our independent registered public accounting firm for our fiscal year ending December 31, 2024. Our Audit Committee is submitting the appointment of EY to our stockholders because we value our stockholders' views on our independent registered public accounting firm and as a matter of good corporate governance. Representatives of EY are expected to attend the Annual Meeting virtually and they will have an opportunity to make a statement and will be available to respond to appropriate questions from our stockholders.

If our stockholders do not ratify the appointment of EY, our Audit Committee may reconsider the appointment of EY.

### Fees Paid to the Independent Registered Public Accounting Firm

The following table presents fees for professional audit services and other services rendered to our Company by EY for our fiscal years ended December 31, 2022 and 2023.

	2022	2023
	(in tho	usands)
Audit Fees <sup>(1)</sup>	\$3,076	\$3,130
Audit-Related Fees <sup>(2)</sup>	_	_
Tax Compliance Fees <sup>(3)</sup>	\$ 875	\$1,178
Tax Advice and Planning Fees <sup>(4)</sup>	\$ 488	\$ 268
All Other Fees <sup>(5)</sup>	_	_
Total Fees	\$4,439	\$4,576

- (1) Audit Fees consist of professional services rendered in connection with the audit of our annual consolidated financial statements, including audited financial statements presented in our Annual Report on Form 10-K and services that are normally provided by the independent registered public accountants in connection with statutory and regulatory filings or engagements for those fiscal years.
- (2) Audit-Related Fees consist of fees for professional services for assurance and related services that are reasonably related to the performance of the audit or review of our consolidated financial statements and are not reported under "Audit Fees." These services include accounting consultations concerning financial accounting and reporting standards.
- (3) Tax Compliance Fees consist of fees for tax compliance and the preparation of original and amended tax returns and refund claims.
- (4) Tax Advice and Planning Fees consist of fees for tax advice and tax planning assistance, including non-recurring tax assistance in connection with acquisitions and intellectual property alignment.
- (5) All Other Fees consist of fees billed for products and services provided by the independent registered public accountants other than those that meet the criteria above.

### **Auditor Independence**

In our fiscal year ended December 31, 2023, there were no other professional services provided by EY, other than those listed above, that would have required our Audit Committee to consider their compatibility with maintaining the independence of EY.

# Audit Committee Policy on Pre-Approval of Audit and Permissible Non-Audit Services of Independent Registered Public Accounting Firm

Our Audit Committee has established a policy governing our use of the services of our independent registered public accounting firm. Under the policy, our Audit Committee is required to pre-approve all audit and non-audit services performed by our independent registered public accounting firm in order to ensure that the provision of such services does not impair the public accountants' independence. All services and fees paid to EY for our fiscal years ended December 31, 2022 and 2023 were pre-approved by our Audit Committee.

### **Vote Required**

The ratification of the appointment of EY requires the affirmative vote of a majority of the voting power of the shares of our common stock present in person or represented by proxy at the Annual Meeting and entitled to vote on the subject matter. Abstentions will have the effect of a vote AGAINST the proposal and broker non-votes will have no effect.



THE BOARD OF DIRECTORS RECOMMENDS A VOTE "FOR" THE RATIFICATION OF THE APPOINTMENT OF ERNST & YOUNG LLP.



### APPROVE THE AMENDED, RESTATED AND EXTENDED 2014 EQUITY INCENTIVE PLAN

We are asking stockholders to approve an amendment, restatement and extension of our 2014 Equity Incentive Plan (the "2014 Plan"). Our board of directors has adopted the amended and restated 2014 Plan (the "Restated Plan"), based on the Compensation Committee's recommendation and subject to the approval of our stockholders at the Annual Meeting.

The current version of our 2014 Plan (the "Existing Plan") was extinguished on April 17, 2024, and, if the Restated Plan is not approved by our stockholders, then we will be unable to continue providing equity awards as part of our compensation program and may be compelled to significantly increase the cash component of employee compensation in order to achieve our future incentive, recruiting and retention objectives. Consequently, without stockholder approval of our Restated Plan, we believe our operating cash flow and/or our ability to attract and retain the individuals necessary to drive our performance and increase long-term stockholder value will be impaired. Additionally, any awards granted on or after the Restated Plan Effective Date (as defined below) will be forfeited. We therefore believe that the stockholder approval of our Restated Plan is important to our continued success.

If stockholders approve the Restated Plan, then the Restated Plan will become effective as of April 17, 2024 (the "Restated Plan Effective Date") and will have the following material differences from the Existing Plan:

- The pool of shares reserved for issuance under the Existing Plan is extinguished. As of the Restated Plan Effective Date, the entirety of the Existing Plan's available pool was cancelled. The only pool available will be a new pool under the Restated Plan as described below.
- Under the Restated Plan, the number of shares available for issuance as of the Restated Plan Effective Date will be (i) 13,200,000 shares, plus (ii) shares subject to awards under the Existing Plan that, on or after the Restated Plan Effective Date, expire or otherwise terminate without having been exercised in full, or that are forfeited to or repurchased by us, including net settlement of shares subject to restricted stock units (the most shares that can roll into the Restated Plan as a result of forfeitures is 10,039,657 shares).
- The annual automatic share increase provision in the Existing Plan (the "Evergreen Provision") will be eliminated;
- We will not be able to, without stockholder approval, implement an exchange program to (i) exchange outstanding awards for new awards or cash, (ii) allow participants to transfer awards to financial institutions, or (iii) reduce the exercise price of an outstanding award;
- No dividends or other distributions will be paid with respect to shares underlying any unvested portion of an award;
- It is clarified that Awards granted under the Restated Plan will be expressly subject to our Compensation Recovery Policy and any clawback policy that we are required to implement under the listing standards of any national securities exchange or association on which our securities are listed or under applicable law; and
- The Restated Plan will have a new 10-year term (from the date our board of directors approved the Restated Plan).

The Restated Plan is consistent with what we believe are best corporate governance practices:

- Non-Employee Director Limits. Under the Restated Plan, in any fiscal year no non-employee member of our board of directors may be granted, for his or her services on our board of directors, cash-settled equity awards with an aggregate grant date fair value and any other compensation (including any cash retainers or fees) that in the aggregate exceed \$1,500,000, with such amount increased to \$3,000,000 in the fiscal year of his or her initial service as a non-employee member of our board of directors, or stock-settled equity awards with an aggregate grant date fair value and any other compensation (including any cash retainers or fees) that in the aggregate exceed \$1,500,000, with such amount increased to \$3,000,000 in the fiscal year of his or her initial service as a non-employee member of our board of directors.
- Limited Dividend Rights. Under the Restated Plan and except for adjustments due to certain corporate transactions specified in the Restated Plan, no dividends or other distributions shall be paid with respect to any shares underlying any unvested portion of an award granted under the Restated Plan.

- Clawback Policy. The Restated Plan provides that awards granted under the Restated Plan will be subject to our Clawback Policy as may be established and/or amended from time to time to comply with the listing standards of any national securities exchange or association on which the Company's securities are listed or as is otherwise required by the Dodd-Frank Wall Street Reform and Consumer Protection Act or other applicable laws. The administrator of the Restated Plan also may impose forfeiture, return or reimbursement of awards granted under the Restated Plan pursuant to such terms specified by the administrator in an award agreement. We maintain a Clawback Policy, as discussed further in the section of this Proxy Statement entitled "Compensation Discussion and Analysis."
- No Tax Gross-Up for Golden Parachute Payments. The Rested Plan does not provide for, and the Company has no obligations to provide, any gross-up for excise taxes that may be imposed on a participant in connection with the golden parachute payment provisions of Internal Revenue Code Section 280G.

In determining and recommending the increase to the share reserve under the Restated Plan, our board of directors considered the effect of the elimination of the Evergreen Provision and the following factors.

Historical Grant Practices. Our board of directors considered the historical numbers of time-based stock options, time-based restricted stock units ("RSUs"), and performance-based restricted stock units ("PSUs") that we have granted in the past three years. The annual share usage, or burn rate, under our equity compensation program for the last three years was as follows:

Annual Share Usage <sup>(1)</sup>	Fiscal Year 2021	Fiscal Year 2022	Fiscal Year 2023	Three-Year Average
RSUs Granted	3,181,428	3,205,837	2,448,310	2,945,192
PSUs Granted	305,240	462,272	215,975	327,829
Total Equity Awards Granted	3,486,668	3,668,109	2,664,285	3,273,021
Basic Weighted Average Shares of Common Stock Outstanding	306,512,000	306,473,000	309,354,000	307,446,333
Annual Share Usage	1.149	6 1.20%	% 0.86%	% 1.06%

<sup>(1)</sup> No stock option awards or other appreciation awards were granted in the last three years.

Our three-year burn rate, which we define as the number of shares subject to equity awards granted in a year divided by the weighted average shares of common stock outstanding for that fiscal year, is 1.06%. Our senior management, compensation committee, and AON, the independent consultants to our compensation committee, reviewed our burn rate as compared to our industry peer companies.

Forecasted Grant Practices. We used our forecasted grant practices to determine the number of shares of our common stock that should be added to the Restated Plan so as to set appropriate limits on the awards to be granted under the Restated Plan. We currently forecast granting equity awards covering approximately 6,500,000 shares over the next two-year period, which is equal to 2.1% of the fully diluted number of shares of our common stock outstanding as of April 17, 2024. We also estimate cancellation or forfeiture of equity awards covering approximately 1,115,000 shares over this period, based on our historic rates. If our expectation for cancellations is accurate, our net grants (grants less cancellations) over the next two-year period would cover approximately 5,400,000 shares, or approximately 1.7% of the fully diluted number of shares our common stock outstanding as of April 17, 2024. In light of this forecast and the elimination of the Evergreen Provision, we believe, and our board of directors considered, that the number of shares that will be added to the share reserve under Restated Plan will provide a sufficient number of shares to allow us to grant equity awards for the purpose of our expected new hires, focal awards, any special retention needs and employee growth through any opportunistic acquisitions or hiring for the next two years. However, circumstances could alter this projection, such as a change in business conditions, our stock price, competitive pressures for attracting and retaining employees, or our company strategy.

Awards Outstanding Under Existing Grants and Dilutive Impact. We have outstanding, as of the Restated Plan Effective Date, time-based stock options covering approximately 1,715,498 shares with a weighted average price and term of \$21.36 and 1.8 years, respectively, 8,834,685 unvested RSUs and PRSUs (at target achievement without respect to PSUs subject to outstanding performance vesting conditions). Any additional grants from the Restated Plan Effective Date until the Annual Meeting will reduce the available 13,200,000 share pool under the Restated Plan and will be subject to stockholder approval of the Restated Plan. Accordingly, the 10,550,183 shares subject to outstanding equity awards as of the Restated Plan Effective Date (commonly referred

to as the "overhang") represent approximately 3.3% of the fully diluted number of shares of our common stock and the dilutive impact of the additional 13,200,000 shares that would be available for issuance under the Restated Plan would increase the overhang percentage by an additional 4.0% to approximately 7.1%, each based on 313,368,752 shares of our common stock outstanding as of the Restated Plan Effective Date.

#### SUMMARY OF THE RESTATED PLAN

Our Restated Plan was approved by our board of directors effective as of April 17, 2024, subject to stockholder approval. The following general description of material features of the Restated Plan is qualified in its entirety by reference to the provisions of the Restated Plan set forth in Appendix A of this proxy statement.

Eligibility. Our Restated Plan provides for the grant of incentive stock options, within the meaning of Section 422 of the Internal Revenue Code of 1986, as amended (the "Code"), to our employees and any parent and subsidiary corporations' employees, and for the grant of nonstatutory stock options, restricted stock, restricted stock units, stock appreciation rights, performance units and performance shares to our employees, directors and consultants and our parent and subsidiary corporations' employees and consultants. As of December 31, 2023, we had 6 non-employee directors and approximately 4,023 employees (including our employee directors). Any additional grants from Restated Plan Effective Date until the Annual Meeting will reduce the available 13,200,000 share pool under the Restated Plan and will be subject to stockholder approval of the Restated Plan.

Share Reserve. If approved by our stockholders, the total number of shares of our common stock reserved for issuance under our Restated Plan from the Restated Plan Effective Date will be (i) 13,200,000 shares, plus (ii) any shares subject to awards under the Existing Plan that, on or after the Restated Plan Effective Date, expire or otherwise terminate without having been exercised in full, or that are forfeited to or repurchased by us, including net settlement of shares subject to restricted stock units, with the maximum number of shares to be added to the Restated Plan as a result of clause (ii) equal to 10,039,657. The shares may be authorized, but unissued, or reacquired common stock.

For the avoidance of doubt, the available share reserve under the Existing Plan will no longer be available for grant and the only shares available for grant on the Restated Plan Effective Date shall be the pool set forth above.

Generally, if an award expires or becomes unexercisable without having been exercised in full, is surrendered pursuant to an exchange program, or, with respect to restricted stock, restricted stock units, performance units or performance shares, is forfeited to or repurchased by us due to failure to vest, the unpurchased shares (or for awards other than options or stock appreciation rights, the forfeited or repurchased shares) that were subject to such awards will become available for future grant or sale under the Restated Plan (unless it has terminated). With respect to stock appreciation rights, only shares actually issued (i.e., the net shares issued) will cease to be available; all remaining shares under stock appreciation rights will remain available for future grant or sale under the Restated Plan (unless the Restated Plan has been terminated). Shares used to pay the exercise price of an award or to satisfy the tax withholding obligations related to an award will become available for future grant or sale. To the extent an award is paid out in cash rather than shares, such cash payment will not reduce the number of shares available for issuance.

As of Restated Plan Effective Date, options to purchase 1,715,498 shares of our common stock and 8,834,685 restricted stock units and PSUs were outstanding under the Existing Plan. As of April 17, 2024, no awards were outstanding under the Restated Plan, but we may make certain grants prior to the date of the Annual Meeting, provided that any additional grants will reduce the available 13,200,000 share pool under the Restated Plan and that, if stockholder approval of the Restated Plan is not obtained at the Annual Meeting, then any award granted under our Restated Plan will be forfeited. As of April 17, 2024, the closing price of a share of our common stock as reported on The New York Stock Exchange was \$260.13.

Administration. Our board of directors or a committee appointed by our board of directors administers our Restated Plan. Currently, our compensation committee administers our Restated Plan. Different committees may administer our Restated Plan with respect to different groups of service providers. To make grants to certain officers and key employees, the members of the committee must qualify as "non-employee directors" under Rule 16b-3 of the Exchange Act.

Subject to the provisions of our Restated Plan, the administrator generally has the power to make all determinations deemed necessary or advisable for administering the Restated Plan. The administrator has the power to select the eligible employees, consultants, and directors to whom awards may be granted and to determine the terms of awards, including the exercise price (if any), the number of shares subject to each such award, the time when awards may vest or be exercised (including the ability to accelerate the vesting and exercisability of awards), and the form of consideration payable upon exercise, if applicable. The administrator also has the power to determine the fair market value of our common stock; approve forms of award agreements for use under the Restated Plan; to construe and interpret the terms of the Restated Plan and awards granted under the Restated Plan; prescribe, amend, and rescind rules and regulations relating to the Restated Plan; and modify or amend each award, subject to the provisions of our Restated Plan. The administrator may not institute an exchange program under which (i) outstanding

awards are surrendered or cancelled in exchange for awards of the same type (which may have higher or lower exercise prices and different terms), awards of a different type, and/or cash, (ii) participants have the opportunity to transfer any outstanding awards to a financial institution or other person or entity selected by the administrator, (iii) and/or the exercise price of an outstanding award is increased or reduced. No dividends or other distributions shall be paid with respect to any shares underlying any unvested portion of an award. The administrator's decisions, determinations, and interpretations are final and binding on all participants and any other holders of awards.

Stock Options. Options may be granted under our Restated Plan. Subject to the provisions of our Restated Plan, the administrator determines the terms and conditions of options, including when such options vest and become exercisable (and the administrator has the discretion to accelerate the time at which such options will vest or become exercisable). The per share exercise price of any option generally must be at least 100% of the fair market value of a share of our common stock on the date of grant, and the term of an incentive stock option may not be more than 10 years. However, with respect to any incentive stock option granted to an individual who owns 10% of the voting power of all classes of stock of our company or any of its parent or subsidiary corporations, the term of such option must not exceed 5 years, and the per share exercise price of such incentive stock option must be at least 110% of the fair market value of a share of our common stock on the grant date. After a participant's service terminates, he or she generally may exercise the vested portion of his or her option for the period of time stated in his or her option agreement. Generally, our option agreements provide that (i) if termination is due to death or disability, the option will remain exercisable for 12 months, and (ii) in all other cases, the option will remain exercisable for 3 months following the termination of service. However, in no event may an option be exercised later than the expiration of its term.

Stock Appreciation Rights. Stock appreciation rights may be granted under our Restated Plan. Stock appreciation rights allow the recipient to receive the appreciation in the fair market value of our common stock between the exercise date and the date of grant. Subject to the provisions of our Restated Plan, the administrator determines the terms and conditions of stock appreciation rights, including when such rights vest and become exercisable (and the administrator has the discretion to accelerate the time at which such rights will vest or become exercisable) and whether to pay any increased appreciation in cash, shares of our common stock, or a combination of both. The per share exercise price of a stock appreciation right must be at least 100% of the fair market value per share on the date of grant. After a participant's service terminates, he or she generally may exercise the vested portion of his or her stock appreciation right for the period of time stated in his or her option agreement. However, in no event may a stock appreciation right be exercised later than the expiration of its term.

Restricted Stock. Restricted stock may be granted under our Restated Plan. Restricted stock awards are grants of shares of our common stock that vest in accordance with terms and conditions established by the administrator. The administrator will determine the number of shares of restricted stock granted to any employee, director or consultant. The administrator may impose whatever conditions to vesting it determines to be appropriate (for example, the administrator may set restrictions based on the achievement of specific performance goals or continued service to us), and the administrator has the discretion to accelerate the time at which any restrictions will lapse or be removed. Shares of restricted stock that do not vest are subject to our right of repurchase or forfeiture.

Restricted Stock Units. Restricted stock units may be granted under our Restated Plan. Restricted stock units are bookkeeping entries representing an amount equal to the fair market value of one share of our common stock. The administrator determines the terms and conditions of restricted stock units including the vesting criteria (which may include accomplishing specified performance criteria or continued service to us) and the form and timing of payment. The administrator has the discretion to accelerate the time at which any restrictions will lapse or be removed.

Performance Units and Shares. Performance units and performance shares may be granted under our Restated Plan. Performance units and performance shares are awards that will result in a payment to a participant only if performance objectives established by the administrator are achieved or the awards otherwise vest. The administrator will establish organizational or individual performance objectives in its discretion, which, depending on the extent to which they are met, will determine the number and/or the value of performance units and performance shares to be paid out to participants. The administrator has the discretion to reduce or waive any performance objectives or other vesting provisions for performance units or performance shares. Performance units will have an initial dollar value established by the administrator on or before to the grant date. Performance shares will have an initial value equal to the fair market value of our common stock on the grant date. The administrator has the discretion to pay earned performance units or performance shares in the form of cash, shares, or in some combination of both.

*Transferability of Awards*. Unless the administrator provides otherwise, our Restated Plan generally does not allow for the transfer of awards and only the recipient of an award may exercise an award during his or her lifetime.

Outside Directors. Our Restated Plan provides that any outside (non-employee) director, in any fiscal year, may not be granted (i) cash-settled awards with an aggregate value (determined in accordance with GAAP) of more than \$1,500,000, except that this limit will be increased to \$3,000,000 in our fiscal year of an individual's initial service as an outside director, and (ii) stock-settled

awards with a grant date fair value (determined in accordance with GAAP) of more than \$1,500,000, except that this limit will be increased to \$3,000,000 in our fiscal year of an individual's initial service as an outside director. This limit does not reflect the intended size of any potential compensation or equity awards to our outside (non-employee) directors.

Certain Adjustments. If there are certain changes in our capitalization, the administrator will adjust the number and class of shares that may be delivered under the Restated Plan; the number, class, and price of shares covered by each outstanding award; and the numerical share limits contained in the Restated Plan.

Dissolution or Liquidation. If there is a proposed liquidation or dissolution of our company, the administrator will notify participants as soon as practicable before the effective date of such event and all awards, to the extent that they have not been previously exercised, will terminate immediately before the consummation of such event.

Merger or Change in Control. Our Restated Plan provides that if there is a merger of the company with or into another company or entity or a change in control of our company, each outstanding award will be treated as the administrator determines. The administrator is not required to treat all awards similarly. If the successor corporation does not assume or substitute an equivalent award for any outstanding award, then such award will fully vest, all restrictions on such award will lapse, all performance goals or other vesting criteria applicable to such award will be deemed achieved at 100% of target levels, and the administrator will notify the participant that such award will become fully exercisable, if applicable, for a specified period before the transaction. The award will then terminate upon the expiration of the specified period of time.

With respect to awards held by a non-employee director that are assumed or substituted for, if such non-employee director's service as a director of ours or a successor corporation is terminated on or after the date of such merger or change in control (except for a voluntary resignation that is not at the request of the acquirer), then the non-employee director will fully vest in and have the right to exercise his or her options and/or stock appreciation rights, all restrictions on his or her restricted stock and restricted stock units will lapse, and, with respect to awards with performance-based vesting, all performance goals or other vesting criteria will be deemed achieved at 100% of target levels and all other terms and conditions met in the event.

Forfeiture Events. Awards granted under the Restated Plan will be subject to recoupment under our current clawback policy and any clawback policy that we are required to adopt under the listing standards of any national securities exchange or association on which our securities are listed or under applicable laws. In addition, the administrator may impose such other clawback, recovery or recoupment provisions in an award agreement as the administrator determines necessary or appropriate. The administrator may specify in an award agreement that the participant's rights, payments and benefits with respect to an award will be subject to reduction, cancellation, forfeiture, recoupment, reimbursement, or reacquisition upon the occurrence of certain specified events in addition to any otherwise applicable vesting or performance conditions.

Plan Amendments and Termination. Our Restated Plan will automatically terminate in 2034, unless we terminate it sooner. In addition, our board of directors has the authority to amend, suspend, or terminate the Restated Plan, but such action will not impair the rights of any participant without his or her written consent.

Stockholder Approval. Our Restated Plan is subject to approval by our stockholders of at the Annual Meeting. If stockholder approval of the Restated Plan is not obtained at the Annual Meeting, then any Award granted on or following the Restated Plan Effective Date will be forfeited. In accordance with New York Stock Exchange Listing Rule 303A.08, no shares underlying awards granted on or after the Restated Plan Effective Date will be issued until stockholder approval is obtained to the degree required under applicable laws.

### SUMMARY OF U.S. FEDERAL INCOME TAX CONSEQUENCES

The following summary is intended only as a general guide to the material U.S. federal income tax consequences of participation in the Restated Plan. The summary is based on existing U.S. laws and regulations, and there can be no assurance that those laws and regulations will not change in the future. The summary does not purport to be complete and does not discuss the tax consequences upon a participant's death, or the provisions of the income tax laws of any municipality, state or non-U.S. country in which the participant may reside. As a result, tax consequences for any particular participant may vary based on individual circumstances.

### Incentive Stock Options

An optionee recognizes no taxable income for regular income tax purposes as a result of the grant or exercise of an incentive stock option qualifying under Section 422 of the Code. Optionees who neither dispose of their shares within two years following the date the option was granted nor within one year following the exercise of the option normally will recognize a capital gain or loss equal to the difference, if any, between the sale price and the purchase price of the shares. If an optionee satisfies such holding periods

upon a sale of the shares, we will not be entitled to any deduction for federal income tax purposes. If an optionee disposes of shares within two years after the date of grant or within one year after the date of exercise (a "disqualifying disposition"), the difference between the fair market value of the shares on the exercise date and the option exercise price (not to exceed the gain realized on the sale if the disposition is a transaction with respect to which a loss, if sustained, would be recognized) will be taxed as ordinary income at the time of disposition. Any gain in excess of that amount will be a capital gain. If a loss is recognized, there will be no ordinary income, and such loss will be a capital loss. Any ordinary income recognized by the optionee upon the disqualifying disposition of the shares generally should be deductible by us for federal income tax purposes, except to the extent such deduction is limited by applicable provisions of the Code.

The difference between the option exercise price and the fair market value of the shares on the exercise date is treated as an adjustment in computing the optionee's alternative minimum taxable income and may be subject to an alternative minimum tax which is paid if such tax exceeds the regular tax for the year. Special rules may apply with respect to certain subsequent sales of the shares in a disqualifying disposition, certain basis adjustments for purposes of computing the alternative minimum taxable income on a subsequent sale of the shares and certain tax credits which may arise with respect to optionees subject to the alternative minimum tax.

### Nonstatutory Stock Options

Options not designated or qualifying as incentive stock options will be nonstatutory stock options having no special U.S. tax status. An optionee generally recognizes no taxable income as the result of the grant of such an option. Upon exercise of a nonstatutory stock option, the optionee normally recognizes ordinary income equal to the amount that the fair market value of the shares on such date exceeds the exercise price. If the optionee is an employee, such ordinary income generally is subject to withholding of income and employment taxes. Upon the sale of stock acquired by the exercise of a nonstatutory stock option, any gain or loss, based on the difference between the sale price and the fair market value on the exercise date, will be taxed as capital gain or loss. No tax deduction is available to us with respect to the grant of a nonstatutory stock option or the sale of the stock acquired through such grant.

### Stock Appreciation Rights

In general, no taxable income is reportable when a stock appreciation right is granted to a participant. Upon exercise, the participant generally will recognize ordinary income in an amount equal to the fair market value of any shares of our common stock received. If the participant is an employee, such ordinary income generally is subject to withholding of income and employment taxes. Any additional gain or loss recognized upon any later disposition of the shares would be capital gain or loss.

### Restricted Stock Awards

A participant acquiring restricted stock generally will recognize ordinary income equal to the fair market value of the shares on the vesting date. If the participant is an employee, such ordinary income generally is subject to withholding of income and employment taxes. The participant may elect, under Section 83(b) of the Code, to accelerate the ordinary income tax event to the date of acquisition by filing an election with the Internal Revenue Service no later than 30 days after the date the shares are acquired. Upon the sale of shares acquired through a restricted stock award, any gain or loss, based on the difference between the sale price and the fair market value on the date the ordinary income tax event occurs, will be taxed as capital gain or loss.

#### Restricted Stock Units

There generally are no immediate tax consequences of receiving an award of restricted stock units. A participant who is awarded restricted stock units generally will be required to recognize ordinary income in an amount equal to the fair market value of shares issued to such participant at the end of the applicable vesting period or, if later, the settlement date elected by the administrator or a participant. If the participant is an employee, such ordinary income generally is subject to withholding of income and employment taxes. Any additional gain or loss recognized upon any later disposition of any shares received would be capital gain or loss.

#### Performance Units and Performance Shares

A participant generally will recognize no income upon the grant of a performance share or a performance unit award. Upon the settlement of such awards, participants normally will recognize ordinary income in the year of receipt in an amount equal to the cash received and the fair market value of any cash or nonrestricted shares received. If the participant is an employee, such ordinary income generally is subject to withholding of income and employment taxes. Upon the sale of any shares received, any gain or loss, based on the difference between the sale price and the fair market value on the date the ordinary income tax event occurs, will be taxed as capital gain or loss.

#### Section 409A

Section 409A of the Code provides certain requirements for non-qualified deferred compensation arrangements with respect to an individual's deferral and distribution elections and permissible distribution events. Awards granted under the Restated Plan with a deferral feature will be subject to the requirements of Section 409A of the Code. If an award is subject to and fails to satisfy the requirements of Section 409A of the Code, the recipient of that award may recognize ordinary income on the amounts deferred under the award, to the extent vested, which may be before the compensation is actually or constructively received. Also, if an award that is subject to Section 409A fails to comply with Section 409A's provisions, Section 409A imposes an additional 20% federal income tax on compensation recognized as ordinary income, as well as interest on such deferred compensation. Certain states have enacted laws similar to Section 409A which impose additional taxes, interest and penalties on non-qualified deferred compensation arrangements. We will also have withholding and reporting requirements with respect to such amounts.

#### Medicare Surtax

A participant's annual "net investment income," as defined in Section 1411 of the Internal Revenue Code, may be subject to a 3.8% federal surtax (generally referred to as the "Medicare Surtax"). Net investment income may include capital gain and/or loss arising from the disposition of shares subject to a participant's awards under the Restated Plan. Whether a participant's net investment income will be subject to the Medicare Surtax will depend on the participant's level of annual income and other factors.

### Tax Effect for the Company

We generally will be entitled to a tax deduction in connection with an award under the Restated Plan in an amount equal to the ordinary income realized by a participant and at the time the participant recognizes such income (for example, the exercise of a nonstatutory stock option). Special rules limit the deductibility of compensation paid to our chief executive officer and other "covered employees" as determined under Section 162(m) and applicable guidance. Under Section 162(m), the annual compensation paid to any of these specified executives will be deductible only to the extent that it does not exceed \$1,000,000.

#### **NEW PLAN BENEFITS**

The number of awards that an employee, director, or consultant may receive under the Restated Plan is in the discretion of the administrator and therefore cannot be determined in advance. For (i) each of our named executive officers, (ii) our executive officers, as a group, (iii) our directors who are not executive officers, as a group, and (iv) all of our employees who are not executive officers, as a group, the following table sets forth the following information: (A) the aggregate number of shares subject to stock options (including performance-based stock options at target levels) granted under the Existing Plan during fiscal year 2023, (B) the average per share exercise price of such options, (C) the aggregate number of restricted stock units (including RSUs and PRSUs at target levels) granted under the Existing Plan during fiscal year 2023, and (E) the dollar value of such RSUs and PRSUs.

	Number of Shares Subject to Options	Average Per Share Exercise Price of Options	Number of RSUs and PRSUs	Dollar Value of RSUs and PRSUs (1)
Jayshree Ullal Chairperson and Chief Executive Officer	_	\$—	95,390	\$ 15,051,588
Ita Brennan Former Chief Financial Officer	_	\$-	27,297	\$ 3,900,407
Kenneth Duda Chief Technology Officer and Director	_	\$-	27,297	\$ 3,900,407
Anshul Sadana Chief Operating Officer	_	\$-	47,766	\$ 6,825,182
Marc Taxay Senior Vice President, General Counsel	_	\$-	20,484	\$ 2,926,896
All executive officers, as a group	_	\$-	218,234	\$ 32,604,480
All directors who are not executive officers, as a group	_	\$-	8,940	\$ 1,511,575
All employees who are not executive officers, as a group	_	\$-	2,437,111	\$386,676,589

<sup>(1)</sup> Reflects the aggregate grant date fair value of the equity awards computed in accordance with ASC 718.

### **Vote Required**

The affirmative vote of the holders of a majority of the voting power of the shares of our common stock present in person or represented by proxy represented and voting at the Annual Meeting (and entitled to vote on the subject matter to be approved provided that that vote also constitutes the affirmative vote of a majority of the required quorum) will be required for approval of the Restated Plan.



THE BOARD OF DIRECTORS RECOMMENDS A VOTE "FOR" THE APPROVAL OF THE RESTATED PLAN.



### REPORT OF THE AUDIT COMMITTEE

The Audit Committee is a committee of the board of directors comprised solely of independent directors as required by the NYSE listing standards and rules and regulations of the SEC. The Audit Committee operates under a written charter approved by the board of directors, which is available on the Governance section of our website at http://investors.arista.com. The composition of the Audit Committee, the attributes of its members and the responsibilities of the Audit Committee, as reflected in its charter, are intended to be in accordance with applicable requirements for corporate audit committees. The Audit Committee reviews and assesses the adequacy of its charter and the Audit Committee's performance on an annual basis.

With respect to the Company's financial reporting process, the management of the Company is responsible for (1) establishing and maintaining internal controls and (2) preparing the Company's consolidated financial statements. Our independent registered public accounting firm, Ernst & Young LLP ("EY"), is responsible for auditing these financial statements. It is the responsibility of the Audit Committee to oversee these activities. It is not the responsibility of the Audit Committee to prepare our financial statements. These are the fundamental responsibilities of management. In the performance of its oversight function, the Audit Committee has:

- reviewed and discussed the audited financial statements with management and EY;
- discussed with EY the matters required to be discussed by the applicable requirements of the Public Company Accounting Oversight Board and the SEC; and
- received the written disclosures and the letter from EY required by applicable requirements of the Public Company Accounting Oversight Board regarding the independent accountant's communications with the Audit Committee concerning independence, and has discussed with EY its independence.

Based on the Audit Committee's review and discussions with management and EY, the Audit Committee recommended to the board of directors that the audited financial statements be included in the Annual Report on Form 10-K for the fiscal year ended December 31, 2023 for filing with the SEC.

Respectfully submitted by the members of the Audit Committee of the board of directors:

Lewis Chew (Chair) Kelly Battles Yvonne Wassenaar

This report of the Audit Committee is required by the SEC and, in accordance with the SEC's rules, will not be deemed to be part of or incorporated by reference by any general statement incorporating by reference this proxy statement into any filing under the Securities Act of 1933, as amended ("Securities Act"), or under the Exchange Act, except to the extent that we specifically incorporate this information by reference, and will not otherwise be deemed "soliciting material" or "filed" under either the Securities Act or the Exchange Act.

### **EXECUTIVE OFFICERS**

The following table identifies certain information about our executive officers as of April 9, 2024. Officers are appointed by our board of directors to hold office until their successors are appointed. There are no family relationships among any of our directors or executive officers.

Name	Age	Position
Jayshree Ullal	63	Chief Executive Officer, President and Chairperson
Chantelle Breithaupt	52	Senior Vice President, Chief Financial Officer
Kenneth Duda	52	Founder, Chief Technology Officer and Senior Vice President, Software Engineering and Director
John McCool	64	Chief Platform Officer, Senior Vice President of Engineering and Operations
Anshul Sadana	47	Chief Operating Officer
Marc Taxay	55	Senior Vice President, General Counsel

Ms. Brennan served as our Chief Financial Officer during 2023 and for a portion of fiscal 2024, until February 12, 2024, at which time Ms. Breithaupt assumed that role. On that same date, Ms. Brennan transitioned to a part-time advisor role through March 1, 2024 to enable a smooth transition. Given her service as our Chief Financial Officer for fiscal 2023, Ms. Brennan is included as a NEO for the purposes of this Proxy Statement in compliance with applicable disclosure requirements; however, any references to "NEOs" that relate to events, actions, decisions, or other matters that occurred after Ms. Brennan's service as our Chief Financial Officer ceased should be read to exclude Ms. Brennan unless specifically noted.

For biographical information about Ms. Ullal and Mr. Duda, please see "Board of Directors and Corporate Governance- Nominees for Director."



### Chantelle Breithaupt

Senior Vice President, Chief Financial Officer

Ms. Breithaupt joined Arista Networks, Inc. in January 2024 and was appointed as the Company's Senior Vice President, Chief Financial Officer effective as of February 12, 2024. Ms. Breithaupt served as Senior Vice President and Chief Financial Officer of Aspen Technology from March 2021 to December 2023. Prior to Aspen Technology, Ms. Breithaupt spent seven years with Cisco Systems Inc. She held multiple leadership positions at Cisco, most recently as Senior Vice President, Finance from January 2021 to March 2021, Vice President of Finance – Customer Experience/Services from August 2018 to January 2021, Vice President – Finance, Americas from October 2017 to August 2018 and Senior Director -Operational Finance from April 2014 to August 2015. Before Cisco, Ms. Breithaupt worked with GE for 15 years, where she held progressive, executive global finance roles. Ms. Breithaupt holds an Honors Business Administration degree from Wilfrid Laurier University (Canada).



### John McCool

Chief Platform Officer, Senior Vice President of Engineering and Operations



### Anshul Sadana

**Chief Operating Officer** 



### Marc Taxay

Senior Vice President, General Counsel

Mr. McCool joined Arista Networks, Inc. in March 2017 as Chief Platform Officer and Senior Vice President of Engineering and Operations. From 2014 to 2017, Mr. McCool served as senior vice president and general manager of DSDD, a DellEMC business, a products, services and solutions provider for information management and storage. From 2013 to 2014, Mr. McCool served as president and chief executive officer of Firetide, Inc., a provider of wireless mesh networks. From 1996 to 2013, Mr. McCool served in various positions at Cisco Systems, Inc., including senior vice president and general manager for the data center switching and services group with his last position as senior vice president—global sales, enterprise segment. Mr. McCool holds a B.S. degree in Electrical Engineering from Drexel University and an M.S. degree in Computer Engineering from Santa Clara University.

Mr. Sadana has served as our Chief Operating Officer since March 2019. He served as our Chief Customer Officer from October 2016 through February 2019. From January 2012 to September 2016, Mr. Sadana served as our Senior Vice President of Customer Engineering. From July 2007 to December 2011, Mr. Sadana served in various other positions with us including Vice President of Customer Engineering. From November 1999 to July 2007, Mr. Sadana was the senior engineering manager of Gigabit Switching Business Unit at Cisco Systems, Inc. Mr. Sadana holds a B.E. degree in Electronics from the University of Mumbai, an M.S. degree in Computer Science from the University of Illinois at Chicago and an executive M.B.A. degree from the Wharton School of Business. As previously announced, Mr. Sadana is currently on a leave of absence for personal reasons and has notified us of his intention to resign effective May 21, 2024.

Mr. Taxay has served as our Senior Vice President, General Counsel since March 2016 and as our General Counsel since February 2013. From 2007 to 2013, Mr. Taxay served as the senior vice president and general counsel of MedeAnalytics, Inc., a healthcare analytics company. From 2006 to 2007, Mr. Taxay served as the assistant general counsel of Coremetrics, Inc. a digital marketing company. From 2002 to 2006, Mr. Taxay worked as a partner at Cohen & Grigsby, a law firm. Mr. Taxay holds a B.A. degree in Political Science and a J.D. from The University of Michigan.

### **EXECUTIVE COMPENSATION**

### **Compensation Discussion and Analysis**

The compensation provided to those individuals who are our named executive officers for our fiscal year ended December 31, 2023 (our "Named Executive Officers") is set forth in detail in the Fiscal 2023 Summary Compensation Table and the other tables that follow this Compensation Discussion and Analysis. The following discussion provides an overview of our executive compensation philosophy, the overall objectives of our executive compensation program, and each component of compensation that we provide to our Named Executive Officers. In addition, we explain how and why the Compensation Committee of our board of directors arrived at the specific compensation policies and decisions for our Named Executive Officers. The following are the individuals who served as our Named Executive Officers for fiscal 2023:

- Jayshree Ullal, our Chief Executive Officer and President;
- Ita Brennan, our former Senior Vice President, Chief Financial Officer;
- Kenneth Duda, our Chief Technology Officer and Senior Vice President of Software Engineering;
- Anshul Sadana, our Chief Operating Officer; and
- Marc Taxay, our Senior Vice President, General Counsel

Our board of directors has delegated to the Compensation Committee authority and responsibility for establishing and overseeing salaries, incentive compensation programs, and other forms of compensation for our executive officers, general remuneration policies for the balance of our employee population, and for overseeing and administering our equity incentive and benefits plans.

The following compensation governance standards in our executive compensation policies and practices are currently in effect:

#### What We Do

- Annual Review. We perform annual reviews of our executive compensation program.
- Performance-Based Equity. In 2023, we continued to use performance-based equity as a significant part of our compensation program for our Named Executive Officers.
- Independence. Our Compensation Committee is made up solely of independent directors and makes all executive compensation decisions.
- Compensation Consultant. Our Compensation Committee engages its own independent compensation consultant to assist with its compensation reviews.
- Stock Ownership Guidelines. To align our Chief Executive Officer's long-term interests with those of our stockholders, our Chief Executive Officer is required to own specified minimum levels of Company stock.
- Clawback Policy. We may seek the recovery of cash incentive compensation and performancebased equity compensation paid to our executive officers.

#### What We Do Not Do

- No Executive-Only Retirement Programs.

  We do not offer pension arrangements, retirement plans, or nonqualified deferred compensation plans or arrangements to our executive officers, other than the plans generally available to all employees.
- No Excise Tax Gross-Ups. We do not offer golden parachute tax gross-ups to any of our Named Executive Officers or other executive officers.
- No "Single-Trigger" Benefits and Limited 
  "Double-Trigger" Benefits. Potential change 
  in control payments and benefits are limited in 
  nature and are received only in connection with 
  the termination of employment without cause or 
  for good reason in connection with or following 
  a change in control.

### **Overview**

### **FISCAL 2023 BUSINESS HIGHLIGHTS**

Our executive compensation program is designed to align the compensation of our executives with our operating and financial performance and create value for our stockholders. Accordingly, you should consider our executive compensation decisions in the context of our financial and operational performance during fiscal 2023, including:

#### Revenue

\$5.86B

Revenue for our fiscal 2023 was \$5.86 billion, representing an increase of 33.8% compared to fiscal 2022. Product revenue increased by \$1.3 billion, or 35.3%, for the year ended December 31, 2023 compared to 2022. These increases reflect increased shipments of our switching and routing products across our customer base, including improved supply availability for our enterprise customers. In addition, service revenue increased by \$165.4 million, or 24.9%, in the year ended December 31, 2023 compared to 2022, as a result of continued growth in initial and renewal support contracts as our customer installed base has continued to expand. International revenues as a percentage of our total revenues decreased from 21.0% in 2022 to 20.6% in 2023, which was primarily driven by changes in the geographic mix of sales to our large global customers.

### **Operating Income**

\$2.3B

FY2023 GAAP OPERATING INCOME

\$2.6B

FY2023 NON-GAAP OPERATING INCOME

44%


**OF REVENUE** 

Our GAAP operating income for fiscal 2023 was \$2.3 billion or 38.5% of revenue, representing a 47.8% increase compared to fiscal 2022.

Our non-GAAP operating income for fiscal 2023 was \$2.6 billion or 44.4% of revenue, representing a 44.9% increase compared to fiscal 2022 and 5% above our internal targets set at the beginning of the year. This outperformance reflected the benefit of increased revenue growth and careful expense management throughout the year. The ratio of non-GAAP operating income to revenue is a key metric for our stockholders as it provides a consistent measure of the profitability of our business and as a result we used non-GAAP operating income as a metric in our 2023 Bonus Plan (as defined below).

See Appendix B for reconciliation of GAAP to non-GAAP financial measures.

#### **Product Innovations**



The Arrival of Open Al Networking: Arista and the founding members of the Ultra Ethernet Consortium (UEC) have set out on the mission to enhance the capabilities of Ethernet for Al and HPC.

Arista Networks Introduces Al-Driven Network Identity: Arista introduced a clouddelivered, Al-driven network identity service for enterprise security and IT operations.

In the first half of 2023, Arista surpassed 75 million cloud network ports shipped cumulatively.

Arista Named a Leader in The Forrester Wave™: Network Analysis and Visibility, Q2 2023 which notes that "Arista Networks' deployment flexibility is second to none."

Arista Modernizes Routing in the Wide Area Network: Arista introduced the Arista WAN Routing System, which combines three new networking offerings: enterprise-class routing platforms, carrier/cloud-neutral internet transit capabilities, and the CloudVision®Pathfinder Service to simplify and improve customer wide area networks.

Arista Showcases Next Generation Systems and Optics for Cloud, Internet Service Provider, and Enterprise Networks: Arista announced its range of products and solutions, along with perspectives on the petascale era of cloud networking and the systems and optics required to meet the demands of new Al/ML-driven network architectures.

### FISCAL 2023 EXECUTIVE COMPENSATION HIGHLIGHTS

As reflected in our general compensation philosophy and objectives, our executive compensation program is intended to reward performance, attract and retain key personnel and increase stockholder value. In light of our financial performance as described in the "Fiscal 2023 Business Highlights" section above, our fiscal 2023 executive compensation program was intended to reward performance against our financial and key business objectives and incentivize successful performance in these areas. Accordingly, our key executive compensation actions in fiscal 2023 advanced these objectives:

- Limited Base Salary Increases-We provided limited base salary increases of less than 1% to two of our Named Executive Officers.
- Annual Bonuses Reflecting Pay for Performance-As noted above, in fiscal 2023, we achieved revenue of approximately \$5.86 billion representing an increase of 33.8% compared to fiscal 2022, combined with Operating Income of \$2.6 billion an increase of 44.9% from 2022 and 5% above our internal targets. In addition to this financial performance, we made significant progress on our business diversification goals with strong growth in our enterprise and provider businesses. We demonstrated continued excellence in product quality, innovation and support as demonstrated by healthy new product qualification and order activity with our cloud titan customers. Performance across all of these metrics resulted in payments to our Named Executive Officers under the 2023 Bonus Plan.
- Equity Awards Promoting Our Stockholders' Interests-Long-term equity incentives constitute a significant majority of compensation paid to Named Executive Officers in 2023. Long-term equity incentives align the interests of executives with those of our stockholders. For fiscal 2023, we continued to provide long-term equity compensation to our Chief Executive Officer in performance equity awards only, and a mix of PRSUs and RSUs to our Named Executive Officers other than our Chief Executive Officer.
- Equity Awards Subject to Achievement-Performance-based equity was continued as an important portion of our executive compensation program for our Named Executive Officers.

## Effect of Most Recent Stockholder Advisory Vote on Executive Compensation

Our Compensation Committee considers the results of the annual stockholder advisory vote on the compensation of our Named Executive Officers and stockholder feedback on our executive compensation program as part of its annual executive compensation review. At our 2023 annual meeting of stockholders, approximately 94% of the votes cast approved the compensation program for our Named Executive Officers as described in our 2023 proxy statement. Based on this strong stockholder support, our Compensation Committee determined not to make significant changes to our existing executive compensation program and policies. Our Compensation Committee continues to evaluate the executive compensation program and policies to determine the most appropriate ways of effecting our executive compensation philosophy and objectives. Our Compensation Committee currently intends to continue to consider the results of the annual advisory vote on executive compensation and stockholder feedback as data points in making executive compensation decisions.

### **Executive Compensation Philosophy and Objectives**

We operate in a highly competitive business environment, which is characterized by frequent technological advances. To successfully grow our business in this dynamic environment, we must continually develop and refine our products and services to stay ahead of our competitors. To achieve these objectives, we need a highly talented and seasoned team of technical, sales, marketing, operations, and other business professionals. We compete with other companies in our industry and other technology companies in the Silicon Valley to attract and retain a skilled management team. To attract and retain qualified executive candidates, our Compensation Committee recognizes that it needs to develop competitive compensation packages. At the same time, our Compensation Committee is sensitive to the need to integrate new Named Executive Officers into our executive compensation structure that we were seeking to develop, balancing both competitive and internal equity considerations. To meet this challenge, we have embraced a compensation philosophy of offering our Named Executive Officers a competitive total compensation program, which we view as the sum of base salary, cash performance-based incentives, equity compensation and employee benefits, each of which recognizes and rewards individual performance and contributions to our success, allowing us to attract, retain, and motivate talented executives with the skills and abilities needed to drive our desired business results.

The specific objectives of our executive compensation program are to:

- reward the successful achievement of our financial growth objectives;
- drive the development of a successful and profitable business;
- attract, motivate, reward, and retain highly qualified executives who are important to our success;
- recognize strong performers by offering cash performance-based incentive compensation and equity awards that have the potential to reward individual achievement as well as contributions to our overall success; and
- create value for our stockholders.

#### COMPENSATION PROGRAM DESIGN

Our executive compensation program for fiscal 2023 reflected our stage of development as a growing publicly traded company. Accordingly, the compensation of our Named Executive Officers consisted of base salary, a short-term cash incentive compensation opportunity, long-term equity compensation in the form of performance-based restricted stock units ("PRSUs") for our Chief Executive Officer and both PRSUs and time-based restricted stock units ("RSUs") for our other Named Executive Officers, and certain employee health and welfare benefits.

We offer cash compensation in the form of base salaries and cash incentive compensation opportunities with an annual payment component. Typically, we have structured our annual cash incentive compensation opportunities to focus on the achievement of specific short-term financial and operational objectives that will further our longer-term growth objectives.

Additionally, equity awards for shares of our common stock serve as a key component of our executive compensation program. For 2023, we granted (i) PRSUs (which become eligible to vest only if the threshold performance is achieved) to all of our Named Executive Officers and (ii) RSUs (which provide certain value to recipients and limit dilution to our stockholders) to our Named Executive Officers other than our Chief Executive Officer. In the future, we may introduce other forms of equity awards, as we deem appropriate, into our executive compensation program to offer our Named Executive Officers additional types of long-term incentive compensation that further the objective of aligning the recipient's interests with those of our stockholders.

Finally, we offer executives standard health and welfare benefits that are generally available to our other employees, including medical, dental, vision, flexible spending accounts, life insurance and 401(k) plans.

We have not adopted any formal policies or guidelines for allocating compensation between current and long-term compensation or between cash and non-cash compensation, although we use competitive market data to understand the competitive market framework for pay mix. Within this overall framework, our Compensation Committee reviews each component of executive compensation separately and also takes into consideration the value of each Named Executive Officer's compensation package as a whole and its relative value in comparison to our other Named Executive Officers.

Our Compensation Committee evaluates our compensation philosophy and executive compensation program as circumstances require, and reviews executive compensation annually. As part of this review, we expect that our Compensation Committee will apply our philosophy and the objectives outlined above, together with consideration for the levels of compensation that we would be willing to pay to ensure that our executive compensation remains competitive and that we meet our retention objectives, as well as the cost to us if we were required to find a replacement for a key executive officer.

### **COMPENSATION-SETTING PROCESS**

#### **Role of our Compensation Committee**

Compensation decisions for our executives are made by our Compensation Committee. Currently, our Compensation Committee is responsible for reviewing, evaluating and approving the compensation arrangements, plans, policies, and practices for our Named Executive Officers and overseeing and administering our cash-based and equity-based compensation plans.

Each fiscal year, our Compensation Committee, after consulting with our management team and its compensation consultant, establishes our corporate performance objectives and makes decisions with respect to any base salary adjustment, and approves the corporate performance objectives and target annual cash incentive compensation opportunities and equity awards for our executive officers, including our Named Executive Officers, for the upcoming fiscal year. With respect to (i) our cash incentive compensation plan and (ii) the performance-based equity grant to our Named Executive Officers in 2023, our Compensation Committee determines the applicable goals for each corporate performance objective used for the applicable year.

Our Compensation Committee reviews our executive compensation program from time to time, including any incentive compensation plans, to determine whether they are appropriate, properly coordinated, and achieve their intended purposes, and to make any modifications to existing plans and arrangements or to adopt new plans or arrangements.

#### **Role of Management**

In carrying out its responsibilities, our Compensation Committee works with members of our management team, including our Chief Executive Officer and our Vice President, Global Human Resources. Typically, our management team (together with our compensation consultant) assists our Compensation Committee in the execution of its responsibilities by providing information on corporate and individual performance, market data, and management's perspective and recommendations on compensation matters.

Typically, except with respect to her own compensation, our Chief Executive Officer will make recommendations to our Compensation Committee regarding compensation matters, including the compensation of our executive officers. Our Chief Executive Officer also participates in meetings of our Compensation Committee, except with respect to discussions involving her own compensation in which case she leaves the meeting.

While our Compensation Committee solicits the recommendations and proposals of our Chief Executive Officer with respect to compensation-related matters, these recommendations and proposals are only one factor in our Compensation Committee's decision-making process.

#### **Role of Compensation Consultant**

Our Compensation Committee is authorized to retain the services of one or more executive compensation advisors from time to time, as it sees fit, in connection with carrying out its duties.

In fiscal 2023, our Compensation Committee continued to engage AON, a national compensation consulting firm, to assist us in executing our executive compensation strategy and guiding principles, assessing current executive total compensation levels against competitive market practices, developing a compensation peer group and advising on potential executive compensation decisions for fiscal 2023. Our Compensation Committee provided AON with instructions regarding the goals of our executive

compensation program and the parameters of the competitive review of executive officer compensation packages that it was to conduct. In particular, the Compensation Committee instructed AON to analyze whether the compensation packages of our executive officers were consistent with our compensation philosophy and competitive relative to market comparables. The Compensation Committee further instructed AON to evaluate the following components to assist the Compensation Committee in establishing fiscal 2023 compensation: base salary; target and actual annual incentive compensation; target and actual total cash compensation (base salary and annual incentive compensation); long-term incentive compensation (equity awards); target and actual total direct compensation (base salary, annual incentive compensation and long-term incentive compensation); and beneficial ownership of our common stock.

AON does not provide any services to us other than the services provided to our Compensation Committee. Our Compensation Committee has assessed the independence of AON taking into account, among other things, the factors set forth in Exchange Act Rule 10C-1 and the NYSE listing standards, and has concluded that no conflict of interest exists with respect to the work that AON performs for our Compensation Committee.

#### **Use of Competitive Data**

To assess the competitiveness of our executive compensation program and to assist in setting compensation levels, AON provided market data for the compensation peer group approved by our Compensation Committee.

#### **Competitive Positioning**

In fiscal 2023, our Compensation Committee continued to compare and analyze our executive compensation program with that of a formal compensation peer group of companies.

In fiscal 2023, our Compensation Committee reviewed our executive compensation peer group, highlighting potential outliers in the existing group and adjusting for changes in our market capitalization. In considering an updated peer group, our Compensation Committee considered the following criteria: (i) companies in the computer networking, communication products/services and software sectors with a focus on growing technology companies; (ii) companies with revenues between \$1.5 billion to \$8.0 billion (approximately 0.5x to 2.5x of our then-current trailing 12-month revenue); (iii) companies with market capitalization generally between \$10 and \$60 billion (approximately 0.3x to 2x of our then-current market capitalization); and (iv) companies with positive revenue growth, with a preference for companies at or above 10% revenue growth. As a result, the following group was our executive compensation peer group for fiscal 2023 compensatory decisions for fiscal year 2023:

#### Executive Compensation Peer Group for Fiscal 2023

Akamai Technologies	F5	Nutanix	Twitter
Autodesk	Fortinet	Palo Alto Networks	Workday
Ciena	Juniper Networks	ServiceNow	Zscaler
Dropbox	NetApp	Splunk	

With respect to fiscal 2024 executive compensation decisions our Compensation Committee reconsidered the peer group, highlighting potential outliers in the existing group and adjusting for changes in our market capitalization. In considering an updated peer group, our Compensation Committee considered the following criteria: (i) companies in the computer networking, communication products/ services and software sectors with a focus on growing technology companies; (ii) companies with revenues between \$2.5 billion to \$12.5 billion (approximately 0.5x to 2.5x of our then-current trailing 12-month revenue); (iii) companies with market capitalization generally between \$14.0 and \$100.0 billion (approximately 0.3x to 2x of our then-current market capitalization); and (iv) companies with positive revenue growth, with a preference for companies at or above 10% revenue growth. As a result, the following group was our executive compensation peer group for fiscal 2024 compensatory decisions for fiscal 2024:

#### Executive Compensation Peer Group for Fiscal 2024

Akamai Technologies	F5	Palo Alto Networks	Workday
Autodesk	Fortinet	ServiceNow	Zscaler
Cadence Design Systems*	Juniper Networks	Splunk	
Ciena	NetApp	Synopsys	

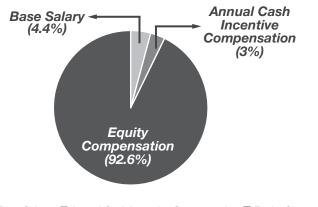
<sup>\*</sup> Company added to peer group for fiscal 2024.

As a result of changes in our compensation peer group, we positioned at the 49th percentile in terms of revenue and the 58th percentile in terms of market capitalization.

AON provides our Compensation Committee with market data from our compensation peer group regarding each element of our executive compensation program. However, our Compensation Committee does not benchmark in our compensation peer group with respect to any particular element of compensation.

### **Executive Compensation Program Components**

For fiscal 2023, the portion of our Named Executive Officers' actual total direct compensation (which consists of the base salaries and annual cash incentive plan compensation paid to our Named Executive Officers with respect to fiscal 2023 and the grant-date fair values of the equity awards granted to our Named Executive Officers in fiscal 2023, with each such value calculated in the same manner as set forth in our Fiscal 2023 Summary Compensation Table below) represented by each material component of our executive compensation program was as follows:



■ Base Salary ■ Annual Cash Incentive Compensation ■ Equity Compensation

The following describes each component of our executive compensation program, the rationale for each, and how the compensation amounts and awards were determined for fiscal 2023.

**Base Salary**. Base salary is the primary fixed component of our executive compensation program. We use base salary to compensate our Named Executive Officers for services rendered during the fiscal year and to ensure that we remain competitive in attracting and retaining executive talent.

Our Compensation Committee reviews the base salaries of each Named Executive Officer annually and makes adjustments as it determines to be reasonable and necessary to reflect the scope of a Named Executive Officer's performance, contributions, responsibilities, experience, prior salary level, position (in the case of a promotion), and market conditions. We typically establish the initial base salary of a Named Executive Officer through arm's-length negotiation at the time, after taking into consideration his or her position, qualifications, experience, salary expectations, and the base salaries of our other executives.

For fiscal 2023, our Compensation Committee determined to implement minor increases of less than 1% to the base salaries of Ms. Brennan and Mr. Taxay, but determined not to make any changes to the base salaries of our other Named Executive Officers (which were generally around or below the market 25th percentile in our compensation peer group) as it thought the base salary levels continued to be appropriate.

Our Named Executive Officers' base salaries for fiscal 2023 were as follows:

Named Executive Officer	through 2023
Jayshree Ullal	\$300,000
Ita Brennan	\$315,000
Kenneth Duda	\$300,000
Anshul Sadana	\$300,000
Marc Taxay	\$315,000

#### **Annual Cash Incentive Compensation; 2023 Bonus Plan**

We use cash incentive compensation under our omnibus Employee Incentive Plan to motivate our executive officers, including our Named Executive Officers, to achieve our annual financial and key operational objectives, while making progress towards our longer-term strategic goals. Each fiscal year, our Compensation Committee sets the terms and conditions of the Employee Incentive Plan for that fiscal year, which identifies the plan participants and establishes the target cash incentive opportunity for each participant, the performance measures to be used to determine whether to make payouts related to the fiscal year and the associated target levels for each measure, and the potential payouts based on actual performance for the fiscal year. Typically, cash incentive payouts have been determined after the end of the applicable performance period based on our performance against one or more financial and operational performance objectives for the performance period as set forth in our annual operating plan.

In February 2023, our Compensation Committee set the terms and conditions of the Employee Incentive Plan for fiscal 2023 (the "2023 Bonus Plan"). The 2023 Bonus Plan included financial performance metrics for revenue and non-GAAP operating income for the year. These two financial metrics determine the funding of the overall bonus pool available for distribution. No payout would be made under the plan if achievement of the revenue metric was below 85% of target.

Once the overall funding level of the 2023 Bonus Plan was determined as outlined above, our Compensation Committee would evaluate performance for each of our Named Executive Officers. In determining the payout for each Named Executive Officer, our Compensation Committee would consider factors including: (A) contribution of the individual to the achievement of the quantitative financial measures set forth above regarding the funding of the overall bonus pool; (B) achievement against additional objectives related to the future growth of our business, including ability to diversify and deliver in new markets; (C) consistent execution on product quality, innovation and support; and (D) overall individual performance. The 2023 Bonus Plan provided for a single annual payout to each participant following the end of fiscal 2023 after our Compensation Committee evaluated corporate and individual performance as outlined above.

For purposes of our 2023 Bonus Plan, we define revenue in accordance with GAAP, and non-GAAP operating income as GAAP operating income, less stock-based compensation expenses, other non-recurring items, one time acquisition related costs and the amortization of intangible assets. A reconciliation of the non-GAAP financial metrics to the related GAAP financial measure is set forth in Appendix B.

Our Compensation Committee approved the following preliminary targets for the 2023 annual cash incentive compensation of our Named Executive Officers (which provided each of our Named Executive Officers with target total cash compensation around or below the market 25th percentile in our compensation peer group). Consistent with fiscal 2022, for our Chief Executive Officer, this target was 100% of base salary, while the targets for our other Named Executive Officers was 60% of base salary. These targets are not strict targets and merely inform the aggregate of bonuses that will be accrued for financial accounting purposes. Once a total incentive pool is accrued for all participants in the 2023 Bonus Plan, our Compensation Committee looks at the performance for the year across the key metrics discussed above and factors in individual performance and market comparable compensation in our peer group in determining a total incentive paid to each Named Executive Officer.

For fiscal 2023, we achieved revenue of approximately \$5.86 billion (an increase of 33.8% from 2022, and below our plan target by 0.7%). In addition, we achieved non-GAAP operating income of approximately \$2.6 billion (an increase of 44.9% from 2022, and above our plan target by 5%). Our Compensation Committee considered our overall achievement against these key metrics and determined it was appropriate to fund the 2023 Bonus Plan at a level of 73.4%, the accrual of which is included in the above financial results.

Following the funding of the 2023 Bonus Plan based on the financial metrics outlined above, our Compensation Committee looked at performance with respect to the other key metrics including gross margin, operating margin, growth in non-cloud revenue, diversification and delivery into new markets, product quality, innovation and support, and individual performance. Our Compensation Committee considered that we made significant progress against our business diversification goals during the year with strong growth in our enterprise and provider businesses. We also demonstrated continued excellence in product quality, innovation and support as demonstrated by healthy new product qualification and order activity with our cloud titan customers in the second half of 2023.

Given our overall financial performance for the year and the significant progress made against our non-financial objectives for the year combined with our Compensation Committee's determination of individual performance for each of our Named Executive Officers and including consideration of our total cash compensation being around or below the 25th percentile of compensation of our peer group, the total payouts to our Named Executive Officers under the 2023 Bonus Plan were made as set forth below.

Named Executive Officer	Actual Incentive Compensation
Jayshree Ullal	\$200,000
Ita Brennan	\$205,000
Kenneth Duda	\$205,000
Anshul Sadana	\$250,000
Marc Taxay	\$200,000

#### **Equity Compensation**

We use equity awards to incentivize and reward our executives (including our Named Executive Officers) for long-term corporate performance based on the value of our common stock and, thereby, to align the interests of our executives with those of our stockholders. We grant stock options covering shares of our common stock and full value awards for shares of our common stock, or awards without a purchase price, such as RSU awards.

New hire, or initial, equity awards for our executives are established through arm's-length negotiations at the time the individual executive is hired. In making these awards, we consider, among other things, the prospective role and responsibility of the individual executive, competitive factors, the expectations concerning the size of the equity award, the cash compensation to be received by the executive, and the need to create a meaningful opportunity for reward predicated on the creation of long-term stockholder value.

In addition, we grant equity awards to our executives when our Compensation Committee determines that such awards are necessary or appropriate to recognize corporate and individual performance, in recognition of a promotion, or to achieve our retention objectives. To date, we have not applied a rigid formula in determining the size of these equity awards. Instead, our Compensation Committee has determined the size of such equity awards for an individual executive after taking into consideration market data compiled from our compensation peer group, a compensation analysis performed by AON, the equity award recommendations of our Chief Executive Officer, the scope of an executive's performance, contributions, responsibilities, and experience, and the amount of equity compensation held by the executive, including the current economic value of his outstanding unvested equity awards and the ability of this equity to satisfy our retention objectives, market conditions, and internal equity considerations. In making its award decisions, our Compensation Committee has exercised its judgment and discretion to set the size of each award at a level it considered appropriate to create a meaningful opportunity for reward predicated on the creation of long-term stockholder value. Equity awards to our named executive officers typically have multi-year vesting periods of four or more years.

For fiscal 2023, our Compensation Committee continued to provide equity compensation to our Chief Executive Officer in PRSUs only, and a mix of PRSUs and RSUs to our Named Executive Officers other than our Chief Executive Officer.

1. For our Chief Executive Officer, our Compensation Committee granted two PRSU awards, one subject to performance against revenue and operating income goals that would be measured in fiscal 2023 (the "AOP PRSUs"), and one subject to performance against a non-GAAP gross margin goal for the period of fiscal 2023 through fiscal 2024 (the "Gross Margin PRSUs"). 80% of the PRSUs granted in fiscal 2023 were AOP PRSUs, and 20% of the PRSUs granted in fiscal 2023 were Gross Margin PRSUs.

2. For our Named Executive Officers other than our Chief Executive Officer, our Compensation Committee granted PRSU awards intended to cover fiscal 2023, 2024, and 2025. One-third would be eligible to be earned each fiscal year, with the performance conditions for each fiscal year determined as soon as practicable during the applicable fiscal year. The mix between PRSUs and RSUs was approximately 50% PRSUs and 50% RSUs. 100% of the PRSUs granted to our Named Executive Officers other than our Chief Executive Officer that were eligible to be earned in fiscal 2023 were AOP PRSUs.

Our Compensation Committee determined that the mix of performance goals for our Chief Executive Officer and the proportion of performance-and service-based awards for our other Named Executive Officer provided appropriate incentives to retain and motivate our Named Executive Officers and help to achieve success in our business, and that this mix would best incentivize our Named Executive Officers to drive stockholder value creation, while also satisfying the need to deliver certain value to our Named Executive Officers other than our Chief Executive Officer.

In determining the size of awards to our Named Executive Officers, our Compensation Committee considered market compensation data from our peer group, the unvested equity held by each of these Named Executive Officers and the Named Executive Officer's expected future contributions to the Company and towards growing stockholder value.

Additionally, in 2022, our Compensation Committee granted PRSU awards to our Chief Executive Officer that are subject to performance against a 2-year compound annual growth rate goal end on December 31, 2024 ("CAGR PRSUs"). For our Named Executive Officers other than our Chief Executive Officer, in 2022, our Compensation Committee granted PRSU awards intended to cover fiscal 2022, 2023, and 2024. One-third of those PRSU awards were eligible to be earned in fiscal year 2023. 100% of the PRSUs granted to our Named Executive Officers other than our Chief Executive Officer that were eligible to be earned in fiscal 2023 were AOP PRSUs.

#### 2023 Performance-Based Awards Grant and Achievement

In February 2023, we granted performance-based awards of PRSUs to our Named Executive Officers to incentivize our Named Executive Officers and drive stockholder value creation. The table below describes the PRSUs granted to our Named Executive Officers. The intended value was converted into a target number of PRSUs using a 30-day average trading price in accordance with our standard practices.

Named Executive Officer	Target Number of PRSUs	Intended Value
Jayshree Ullal	95,390(1)	\$12,500,000
Ita Brennan	16,590(2)	\$ 2,000,000
Kenneth Duda	16,590(2)	\$ 2,000,000
Anshul Sadana	29,030(2)	\$ 3,500,000
Marc Taxay	12,450(2)	\$ 1,500,000

- (1) As discussed above, 76,310 fiscal 2023 PRSUs were AOP PRSUs and 19,080 were Gross Margin PRSUs.
- (2) As discussed above, one-third of the total award amount was eligible to be earned with respect to performance in fiscal 2023, and one-third of the total award amount will be eligible to be earned with respect to performance in each of fiscal 2024 and 2025. The performance conditions for each fiscal 2024 and 2025 will determined as soon as practicable during the applicable fiscal year. These awards are in addition to awards granted in 2022, one-third of the total of which was eligible to be earned with respect to performance in fiscal 2023.

The metrics and targets for Chief Executive Officer's fiscal 2023 Gross Margin PRSUs are shown in the following table:

### Performance Period: January 1, 2023 - December 31, 2024

Metrics	Weight	Performar	Payout	
		Minimum:	62.5%	50%
Non-GAAP Gross Margin	100%	Target:	63.2%	100%
		Maximum:	64.0%	200%

The number of Gross Margin PRSUs determined based on actual achievement as described above will become eligible to vest upon determination of achievement. 50% of Gross Margin PRSUs that become eligible to vest will vest on the first quarterly vesting date after the date the level of achievement of the performance goal is determined, which is expected to be February 20, 2025, and 50% will vest on February 20, 2026, subject to our Chief Executive Officer's continued service through those dates.

The metrics, targets, and actual performance and resulting payout for our Named Executive Officers' fiscal 2023 AOP PRSUs (including AOP PRSUs granted in 2022 granted to our Named Executive Officers other than our CEO) are shown in the following table:

### Performance Period: January 1, 2023 – December 31, 2023

Metrics	Weight	Performa	ance Range	Payout	Results
		Minimum:	\$ 5.7 billion	50%	
Revenue	50%	Target:	\$ 5.9 billion	100%	\$ 5.86 billion
		Maximum:	\$ 6.0 billion	200%	
Non-GAAP Operating Income		Minimum:	\$ 2.4 million	50%	- \$2.603 billion
	50%	Target:	\$2.479 billion	100%	
		Maximum:	\$ 2.6 billion	200%	_

The number of AOP PRSUs determined based on actual achievement as described above became eligible to vest upon determination of achievement. The number of AOP PRSUs that were earned for performance between performance range levels would be determined by linear interpolation, rounded up to the nearest whole share. In the case of our Chief Executive Officer, 25% of AOP PRSUs that became eligible to vest vested on the first quarterly vesting date after the date the level of achievement of the performance goals was determined, and the remainder of the PRSUs that became eligible to vest will vest in equal quarterly installments over an additional 3 years. In the case of our other Named Executive Officers, 100% of the AOP PRSUs that became eligible to vest vested on the first quarterly vesting date after the date the level of achievement of the performance goals was determined.

For fiscal 2023, our revenue was \$5.86 billion, slightly below the target goal and below the maximum goal. Our non-GAAP operating income was \$2.603 billion, above the maximum goal. As a result of this achievement, AOP PRSUs became eligible to vest as set forth in the table below. As noted above, our Chief Executive Officer remains eligible to earn additional PRSUs that were granted in 2022 and 2023 in accordance with the terms of the CAGR PRSUs Gross margin PRSUs (based on performance measured as of the end of 2024), and our other named executive officers remain eligible to earn two-thirds of their PRSUs granted in 2023 (based on performance in fiscal years 2024 and 2025).

#### Number of PRSUs Eligible to Vest(1)

Named Executive Officer	Revenue PRSUs	Non-GAAP Operating Income PRSUs				
Jayshree Ullal	8,583	19,078				
Ita Brennan	4,817	10,707				
Kenneth Duda	4,817	10,707				
Anshul Sadana	8,431	18,736				
Marc Taxay	3,614	8,034				

<sup>(1)</sup> Includes PRSU Awards granted in 2022 and earned and eligible to vest pursuant to performance in fiscal 2023.

2023 Time-Based Awards Grant

In February 2023, we also granted RSUs to our Named Executive Officers other than our Chief Executive Officer. To promote retention, the awards vest in equal quarterly installments over a period of approximately 4 years from the date of grant, with the first vesting day occurring February 2024.

The numbers of shares of our common stock covered by each RSU award granted to our Named Executive Officers in 2023 were as set forth in the chart below. The intended value was converted into RSUs using a 30-day average trading price in accordance with our standard practices.

Named Executive Officer	RSUs	Intended Value
Ita Brennan	16,590	\$2,000,000
Kenneth Duda	16,590	\$2,000,000
Anshul Sadana	29,030	\$3,500,000
Marc Taxay	12,450	\$1,500,000

#### WELFARE AND OTHER EMPLOYEE BENEFITS

We have established a tax-qualified Section 401(k) retirement plan for all employees who satisfy certain eligibility requirements, including requirements relating to age and length of service. In 2023, we made matching contributions for the contributions made to the 401(k) plan by our employees, including our Named Executive Officers. We intend for the plan to qualify under Section 401(a) of the Internal Revenue Code (the "Code"), so that contributions by employees to the plan, and income earned on plan contributions, are not taxable to employees until withdrawn from the plan.

In addition, we provide other benefits to our Named Executive Officers on the same basis as all of our full-time employees. These benefits include standard health, vacation and other benefits offered to our employees.

#### PERQUISITES AND OTHER PERSONAL BENEFITS

We generally do not provide perquisites to our Named Executive Officers or other personal benefits beyond what is provided to employees on a broad basis.

### **Named Executive Officer Employment Arrangements**

#### JAYSHREE ULLAL OFFER LETTER

We have entered into an offer letter with Jayshree Ullal, our Chief Executive Officer and President, pursuant to which Ms. Ullal is an at-will employee. Ms. Ullal's current annual base salary is \$300,000 per year, and her target annual bonus is targeted at \$300,000. Ms. Ullal is also eligible to participate in all of our standard health, vacation and other benefits offered to our employees.

### ITA BRENNAN OFFER LETTER & SEVERANCE AGREEMENT

We have entered into an offer letter with Ms. Brennan, our Chief Financial Officer, that provides that she is an at-will employee. Ms. Brennan currently receives a base salary of \$315,000 per year, and her annual bonus is targeted at \$189,000. Ms. Brennan is also eligible to participate in all of our standard health, vacation and other benefits offered to our employees.

In addition, we entered into a severance agreement with Ms. Brennan. The severance agreement provided that if Ms. Brennan's employment was involuntarily terminated other than for "cause" (as generally defined below) or if Ms. Brennan resigned for "good reason" (as generally defined below) then, subject to her execution of a release of claims, Ms. Brennan would receive continuing payments of her base salary for 12 months and accelerated vesting of time-based equity awards that would have vested had Ms. Brennan remained employed with us for 12 months following her termination of employment date. If the qualified termination of employment occurred during the period beginning on, and for 12 months following a change in control, then the equity

acceleration benefit would be 50% of the then-unvested equity awards (and for any equity awards that vest based on the achievement of performance criteria, assuming the performance criteria had been achieved at target levels for the relevant performance periods), if greater than the acceleration benefit described in the previous sentence.

For purposes of the severance agreement with Ms. Brennan, "cause" means generally:

- an act of dishonesty made by her in connection with her responsibilities as an employee;
- her conviction of, or plea of nolo contendere to, a felony or any crime involving fraud, embezzlement or any other act of moral turpitude;
- her gross misconduct;
- her unauthorized use or disclosure of any proprietary information or trade secrets of ours or any other party to

- whom she owes a duty of non-disclosure as a result of her relationship with us;
- her willful breach of any obligations under any written agreement or covenant with us; or
- her continued failure to perform her duties after a demand from us setting the basis of our belief and failure to cure within 10 business days after receiving such notice.

For purposes of the severance agreement with Ms. Brennan, "good reason" means generally a resignation within 30 days following the expiration of any cure period following the occurrence of one or more of the following, without her consent:

- a material diminution of her authority, duties or responsibilities (which includes a reduction in authority, duties or responsibilities in connection with our being acquired and made part of a larger entity);
- a material reduction of her base salary (which excludes a reduction in her base salary of 15% or less in any one
- year) other than a reduction applied to management generally; or
- a material change in the geographic location of her primary work facility or location (which excludes a relocation of less than 50 miles from her then-present location).

In order to receive the benefits described above, Ms. Brennan was required to provide written notice within 90 days of the initial existence of good reason and provide a cure period of 30 days following the date of such notice.

Ms. Brennan voluntarily resigned her employment with the Company, effective in 2024, and is no longer eligible to receive severance benefits under her severance agreement. Ms. Brennan served as an advisor to the Company through March 1, 2024.

#### CHANTELLE BREITHAUPT OFFER LETTER & SEVERANCE AGREEMENT

We have entered into an offer letter with Chantelle Breithaupt, our Senior Vice President, Chief Financial Officer, pursuant to which Ms. Breithaupt is an at-will employee. Ms. Breithaupt's current annual base salary is \$315,000. Ms. Breithaupt is also eligible to participate in all of our standard health, vacation and other benefits offered to our employees.

In addition, we entered into a severance agreement with Ms. Breithaupt. The severance agreement provides that if Ms. Breithaupt's employment is involuntarily terminated other than for "cause" (as generally defined below) or if Ms. Breithaupt resigns for "good reason" (as generally defined below) then, subject to her execution of a release of claims, Ms. Breithaupt will receive continuing payments of her base salary for 12 months and accelerated vesting of time-based equity awards that would have vested had Ms. Breithaupt remained employment with us for 12 months following her termination of employment date. If the qualified termination of employment occurred during the period beginning on, and for 12 months following a change in control, then the equity acceleration benefit would be 50% of the then-unvested equity awards, if greater than the acceleration benefit described in the previous sentence.

For purposes of the severance agreement with Ms. Breithaupt, "cause" and "good reason" have the same general meanings as set forth in Ms. Brennan's severance agreement.

#### **ANSHUL SADANA OFFER LETTER**

We have entered into an offer letter with Anshul Sadana, our Chief Operating Officer, pursuant to which Mr. Sadana is an at-will employee. Mr. Sadana's current annual base salary is \$300,000 per year, and his annual bonus is targeted at \$180,000, which does not consider the over-performance pool. Mr. Sadana is also eligible to participate in all of our standard health, vacation and other benefits offered to our employees.

#### KENNETH DUDA OFFER LETTER

We have entered into an offer letter with Kenneth Duda, our Chief Technology Officer and Senior Vice President, Software Engineering, pursuant to which Mr. Duda is an at-will employee. Mr. Duda's current annual base salary is \$300,000 per year, and his annual bonus is targeted at \$180,000. Mr. Duda is also eligible to participate in all of our standard health, vacation and other benefits offered to our employees.

#### MARC TAXAY OFFER LETTER & SEVERANCE AGREEMENT

We have entered into an offer letter with Marc Taxay, our Senior Vice President, General Counsel, pursuant to which Mr. Taxay is an at-will employee. Mr. Taxay's current annual base salary is \$315,000 per year and he is eligible for an annual bonus targeted at \$189,000. Mr. Taxay is also eligible to participate in all of our standard health, vacation and other benefits offered to our employees.

In addition, we entered into a severance agreement with Mr. Taxay. The severance agreement provides that if Mr. Taxay's employment is involuntarily terminated other than for "cause" (as generally defined below) or if Mr. Taxay resigns for "good reason" (as generally defined below) then, subject to his execution of a release of claims, Mr. Taxay will receive continuing payments of his base salary for 12 months and accelerated vesting of time-based equity awards that would have vested had Mr. Taxay remained employed with us for 12 months following his termination of employment date. If the qualified termination of employment occurred during the period beginning on, and for 12 months following a change in control, then the equity acceleration benefit would be 50% of the then-unvested equity awards, if greater than the acceleration benefit described in the previous sentence.

For purposes of the severance agreement with Mr. Taxay, "cause" and "good reason" have the same general meanings as set forth in Ms. Brennan's severance agreement.

### Fiscal 2023 Summary Compensation Table

The following table provides information regarding the total compensation for services rendered in all capacities that was earned by our Named Executive Officers.

Non Fauity

Name and Principal Position	Year	Salary (\$)	Bonus (\$)	Stock Awards (\$) <sup>(1)</sup>	Non-Equity Incentive Plan Compensation (\$)	All Other Compensation (\$)	Total (\$)
Jayshree Ullal	2023	300,000	_	15,051,588	200,000	10,399(2)	15,561,987
Chief Executive Officer	2022	300,000	_	10,165,988	255,000	14,899	10,735,887
	2021	300,000	_	15,384,500	300,000	9,132	15,993,632
Ita Brennan	2023	315,000	_	3,900,407	205,000	10,826(2)	4,431,233
Chief Financial Officer	2022	308,077	_	2,420,074	225,000	13,895	2,967,046
	2021	300,000	_	3,379,242	250,000	9,132	3,938,374
Kenneth Duda	2023	300,000	_	3,900,407	205,000	10,399(2)	4,415,806
Chief Technology Officer	2022	300,000	3,430	2,420,074	202,500	14,899	2,940,903
	2021	300,000	_	2,550,710	225,000	9,132	3,084,842
Anshul Sadana	2023	300,000	_	6,825,182	250,000	10,399(2)	7,385,581
Chief Operating Officer	2022	300,000	_	4,235,641	360,000	14,899	4,910,540
	2021	300,000	600	5,976,105	400,000	9,132	6,685,837
Marc Taxay	2023	315,000	_	2,926,896	200,000	378(2)	3,442,274
Senior Vice President, General Counsel	2022	308,077	_	1,815,462	200,000	360	2,323,899
33.13141 33411001	2021	300,000	_	2,392,288	220,000	6,905	2,919,193

- (1) The amounts reported include the aggregate grant-date fair value of restricted stock units or stock options awarded to the Named Executive Officer, calculated in accordance with Financial Accounting Standards Board ("FASB") Accounting Standards Codification Topic 718 ("ASC Topic 718"). The assumptions used in calculating the grant-date fair value of these awards are set forth in the notes to our audited consolidated financial statements included in our Annual Report on Form 10-K, as filed with the SEC on February 13, 2024. For performance-based restricted stock units, the amount reported represents the grant-date fair value based upon the probable outcome of the performance conditions for such awards, consistent with the estimate of aggregate compensation cost to be recognized over the service period determined as of the grant date under FASB ASC Topic 718, excluding the effect of estimated forfeitures. In the case of Ms. Brenna and Messrs. Duda, Sadana and Taxay, the amount disclosed includes a portion of performance-based restricted stock units granted in 2022 and a portion of performance-based restricted stock units granted in 2023, with respect to each of which performance conditions were set in 2023. Performance conditions have not been established with respect to portions of such awards, and as a result those portions of the performance-based restricted stock units do not have a grant-date fair value and are not included above. If maximum performance were deemed achieved for the performance-based restricted stock unit awards for which the performance conditions were established during 2023, the grant-date fair value of such awards would be \$30,103,176 for Ms. Ullal, \$3,378,915 for Ms. Brennan, \$3,378,915 for Mr. Duda, \$5,912,707 for Mr. Sadana, and \$2,535,370 for Mr. Taxay. Based on actual achievement for fiscal 2023, 145% of the performance-based restricted stock units awards granted in 2022 that were eligible to be earned in fiscal 2023 became eligible to vest, and 145% of the performance-based restricted stock units awards granted in 2023 that were eligible to be earned in fiscal 2023 became eligible to vest.
- (2) The amounts reported for fiscal 2023 include, in the case of all Named Executive Officers other than Mr. Taxay, matching contributions from the Company for the contributions made to the 401(k) plan by the Named Executive Officer and, in the case of all Named Executive Officers, a life insurance premium paid on the Named Executive Officer's behalf.

### **Outstanding Equity Awards at 2023 Fiscal Year-End**

The following table sets forth information regarding outstanding stock options and stock awards held by our Named Executive Officers as of December 31, 2023.

	_		Option Aw	Stock Awards			
Name	Grant Date	Number of Securities Underlying Unexercised Options (#) Exercisable	Number of Securities Underlying Unexercised Options (#) Unexercisable	Option Exercise Price (\$)	Option Expiration Date	Number of Shares or Units of Stock That Have Not Vested (#) <sup>(1)</sup>	Market Value of Shares or Units of Stock That Have Not Vested (\$)(2)
Jayshree Ullal	4/13/2018(3)	668	3,332	61.05	4/12/2028	_	_
	2/8/2019(4)	832	9,168	56.585	2/7/2029	_	_
	2/14/2020 <sup>(5)</sup>	_	_	_	_	1,044	245,872
	2/12/2021(6)	_	_	_	_	118,245	27,847,880
	2/11/2022(7)	_	_	_	_	46,337	10,912,827
	2/11/2022(8)	_	_	_	_	19,410	4,571,249
	2/10/2023 <sup>(9)</sup>	_	_	_	_	76,310	17,971,768
	2/10/2023(10)	_	_	_	_	19,080	4,493,531
Ita Brennan	4/13/2018(3)	7,283	2,084	61.05	4/12/2028	_	
	11/9/2018(4)	2,708	2,292	61.1075	11/8/2028	_	_
	11/9/2018(11)	_	_	_	_	2,624	617,978
	2/8/2019(4)	1,664	4,584	56.585	2/7/2029	_	_
	5/10/2019(11)	_	_	_	_	4,688	1,104,071
	5/8/2020(12)	_	_	_	_	18,176	4,280,630
	2/12/2021(13)	_	_	_	_	14,680	3,457,287
	2/12/2021(14)	_	_	_	_	2,059	484,915
	2/11/2022(15)			_		11,647	2,742,985
	2/11/2022(16)	_	_	_	_	10,354	2,438,471
	2/10/2023 <sup>(17)</sup>	_	_	_	_	16,590	3,907,111
	2/10/2023(18)	_	_	_	_	16,590	3,907,111

				Option Aw	ards		Stock A	wards
Proxy Summary	Name	Grant Date	Number of Securities Underlying Unexercised Options (#) Exercisable	Number of Securities Underlying Unexercised Options (#) Unexercisable	Option Exercise Price (\$)	Option Expiration Date	Number of Shares or Units of Stock That Have Not Vested (#) <sup>(1)</sup>	Market Value of Shares or Units of Stock That Have Not Vested (\$)(2)
Jce	Kenneth Duda	12/16/2014(19)	200,000	_	17.085	12/15/2024	_	
nd /ernal		9/11/2015(19)	80,000	_	16.115	9/10/2025	_	
Board and Corporate Governance		2/12/2016 <sup>(19)</sup>	100,000	_	14.06	2/11/2026	_	_
Bo rporat		4/13/2018(3)	28,668	3,332	61.05	4/12/2028	_	_
Ö		11/9/2018(4)	9,252	2,748	61.1075	11/8/2028	_	_
		11/9/2018(11)	_	_	_	_	3,748	882,691
		2/8/2019(4)	30,832	9,168	56.585	2/7/2029	_	_
ig sals		5/10/2019(11)	_	_	_	_	5,248	1,235,956
Voting Proposals		5/8/2020(12)	_	_	_	_	13,324	3,137,935
<u> </u>		2/12/2021(13)	_	_	_	_	11,420	2,689,524
		2/12/2021(14)	_	_	_	_	1,438	338,663
		2/11/2022(15)	_	_	_	_	11,647	2,724,985
ers		2/11/2022(16)	_	_	_	_	10,354	2,438,471
officensati		2/10/2023(17)	_	_	_	_	16,590	3,907,111
Executive Officers & Compensation		2/10/2023(18)	_	_	_	_	16,590	3,907,111
Exe & (	Anshul Sadana	4/13/2018(3)	6,000	3,332	61.05	4/12/2028	_	_
		11/9/2018(4)	3,000	3,668	61.1075	11/8/2028	_	_
_ <u>.e</u>		11/9/2018(11)	_	_	_	_	4,500	1,059,795
Security Ownership		2/8/2019(4)	10,500	12,832	56.585	2/7/2029	_	_
Se Owi		5/10/2019(20)	332	_	66.055	5/9/2029	_	_
		5/10/2019(21)	_	_	_	_	2,400	565,224
		5/10/2019(11)	_	_	_	_	6,000	1,413,060
Other Matters		5/8/2020(12)	_	_	_	_	30,288	7,133,127
Mat		2/12/2021(13)	_	_	_	_	26,100	6,146,811
		2/12/2021(14)	_	_	_	_	3,603	848,543
S		2/11/2022(15)	_	_	_	_	20,385	4,800,871
Appendices		2/11/2022(16)	_	_	_	_	18,120	4,267,441
Арре		2/10/2023(17)	_	_	_	_	29,030	6,836,855
		2/10/2023(18)	_	_	_	_	29,030	6,836,855

_		Option Aw	ards		Stock A	wards
Grant Date	Number of Securities Underlying Unexercised Options (#) Exercisable	Number of Securities Underlying Unexercised Options (#) Unexercisable	Option Exercise Price (\$)	Option Expiration Date	Number of Shares or Units of Stock That Have Not Vested (#) <sup>(1)</sup>	Market Value of Shares or Units of Stock That Have Not Vested (\$)(2)
4/13/2018(3)	_	2,084	61.05	4/12/2028	_	_
11/9/2018(4)	_	2,292	61.107	11/8/2028	_	_
11/9/2018(11)	_	_	_	_	2,624	617,978
2/8/2019(4)	_	4,584	56.585	2/7/2029	_	_
5/10/2019(11)	_	_	_	_	4,688	1,104,071
5/8/2020(12)	_	_	_	_	12,724	2,996,629
2/12/2021(13)	_	_	_	_	10,440	2,458,724
2/12/2021(14)	_	_	_	_	1,438	338,663
2/11/2022(15)	_	_	_	_	8,737	2,057,651
2/11/2022(16)	_	_	_	_	7,767	1,829,206
2/10/2023(17)	_	_	_	_	12,450	2,932,100
2/10/2023(18)	_	_	_	_	12,450	2,932,100
	Date  4/13/2018 <sup>(3)</sup> 11/9/2018 <sup>(4)</sup> 11/9/2018 <sup>(11)</sup> 2/8/2019 <sup>(4)</sup> 5/10/2019 <sup>(11)</sup> 5/8/2020 <sup>(12)</sup> 2/12/2021 <sup>(13)</sup> 2/12/2021 <sup>(14)</sup> 2/11/2022 <sup>(15)</sup> 2/10/2023 <sup>(17)</sup>	Grant Date Underlying Unexercised Options (#) Exercisable  4/13/2018(3) —  11/9/2018(4) —  11/9/2018(11) —  2/8/2019(4) —  5/10/2019(11) —  5/8/2020(12) —  2/12/2021(13) —  2/12/2021(14) —  2/11/2022(15) —  2/11/2022(16) —  2/10/2023(17) —	Number of Securities Underlying Unexercised Options (#) Unexercised Options (#) Unexercisable	Grant Date         Securities Underlying Unexercised Options (#) Exercisable         Securities Underlying Unexercised Options (#) Unexercised Options (#) Unexercisable         Option Exercise Price (\$)           4/13/2018(3)         —         2,084         61.05           11/9/2018(4)         —         2,292         61.107           11/9/2018(11)         —         —         —           2/8/2019(4)         —         4,584         56.585           5/10/2019(11)         —         —         —           5/8/2020(12)         —         —         —           2/12/2021(13)         —         —         —           2/12/2021(14)         —         —         —           2/11/2022(15)         —         —         —           2/11/2022(16)         —         —         —           2/10/2023(17)         —         —         —	Number of Securities Underlying Unexercised Options (#) Exercisable   Securities Underlying Unexercised Options (#) Exercisable   Securities Underlying Unexercised Options (#) Exercisable   Securities Underlying Unexercised Options (#) Price Expiration Date	Number of Securities Underlying Unexercised Options (#) Option Expiration Date That Have Not Vested (#)(1)

- (1) Represents awards of restricted stock units that remained unvested as of December 31, 2023. All vesting is subject to the named executive officer's continued role as a service provider to us through the applicable vesting date.
- (2) This column represents the market value of the shares of our common stock underlying the awards of restricted stock units as of December 31, 2023, based on the closing price of our common stock, as reported on NYSE, of \$235.51 per share on December 29, 2023, the last trading day of our fiscal 2023.
- (3) This option vests with respect to 1/48th of the shares each month from June 1, 2020.
- (4) This option vests with respect to 1/48th of the shares each month from December 1, 2020.
- (5) This performance stock award was granted in February 2020 and was earned based on attainment of certain performance conditions. The shares earned vested 25% on February 22, 2021, and will continue to vest at a rate of 6.25% quarterly thereafter.
- (6) This performance stock award was granted in February 2021 and was earned based on attainment of certain performance conditions. The shares earned vested 25% on February 20, 2022, and will continue to vest at a rate of 6.25% quarterly thereafter.
- (7) This performance stock award was granted in February 2022 and is earned based on attainment of certain performance conditions. The number of shares in the table reflects the shares available at target (100%). Maximum payout is 200%. Shares earned with respect to fiscal year 2022 vested 25% on February 20, 2023, and will continue to vest at a rate of 6.25% quarterly thereafter.
- (8) This performance stock award was granted in February 2022 and is earned based on attainment of certain performance conditions. The number of shares in the table reflects the shares available at target (100%). Maximum payout is 200%. To the extent earned, the award will vest 50% on February 20, 2025, and 50% on February 20, 2026.
- (9) This performance stock award was granted in February 2023 and is earned based on attainment of certain performance conditions. The number of shares in the table reflects the shares available at target (100%). Maximum payout is 200%. To the extent earned, the award will vest 25% on February 20, 2024, and will continue to vest at a rate of 6.25% quarterly thereafter.
- (10) This performance stock award was granted in February 2023 and is earned based on attainment of certain performance conditions. The number of shares in the table reflects the shares available at target (100%). Maximum payout is 200%. To the extent earned, the award will vest 50% on February 20, 2025, and 50% on February 20, 2026.
- (11) This award of restricted stock units vests with respect to 1/16th of the shares each quarter from November 20, 2020
- (12) This award of restricted stock units vests with respect to 1/16th of the shares each guarter from May 20, 2021.
- (13) This award of restricted stock units vests with respect to 1/16th of the shares each quarter from February 20, 2022.

- (14) This performance stock award was granted in February 2021 and was earned based on attainment of certain performance conditions. 33% of the shares earned became vested on February 20, 2022, and the shares earned will continue to vest at a rate of 8.33% quarterly thereafter.
- (15) This performance stock award was granted in February 2022 and is earned based on attainment of certain performance conditions. The number of shares in the table reflects the shares available at target (100%). Maximum payout is 200%. One-third of the total award is eligible to be earned with respect to each of fiscal year 2022, 2023, and 2024. Shares earned with respect to fiscal year 2023 vested 100% on February 20, 2024. The performance conditions with respect to fiscal year 2024 will be established in the future.
- (16) This award of restricted stock vests with respect to 1/16 of the shares each quarter from February 20, 2023.
- (17) This award of restricted stock vests with respect to 1/16 of the shares each quarter from February 20, 2024.
- (18) This performance stock award was granted in February 2023 and is earned based on attainment of certain performance conditions. The number of shares in the table reflects the shares available at target (100%). Maximum payout is 200%. One-third of the total award is eligible to be earned with respect to each of fiscal year 2023, 2024, and 2025. Shares earned with respect to fiscal year 2023 vested 100% on February 20, 2024. The performance conditions with respect to fiscal year 2024 and 2025 will be established in the future.
- (19) This option is fully vested.
- (20) This option vests with respect to 1/48th of the shares each month from June 10, 2019.
- (21) This award of restricted stock units vests with respect to 1/20th of the shares each quarter from May 20, 2019.

### Fiscal 2023 Grants of Plan-Based Awards

The following table presents information regarding the amount of plan-based awards granted to our Named Executive Officers during our fiscal year ended December 31, 2023. No option awards were granted to our Named Executive Officers during our fiscal year ended December 31, 2023.

All Othor

Named Executive	Committee Grant	Grant	Estimated Payouts Under Non-Equity Incentive Plan Awards	Equity Inc	entive Pla Farget)(\$)	youts Under an Awards <sup>(2)</sup>	All Other Stock Awards: Number of Shares of Stock or Units	Grant Date Fair Value of Stock Awards
Officer	Date	Date	(Target)(\$) <sup>(1)</sup>	Threshold	Target	Maximum	(#) <sup>(2)</sup>	(\$)(3)
Jayshree Ullal	_	_	300,000	_	_	_	_	
	2/10/2023	6/16/2023	_	57,234	95,390	190,780	_	15,051,588
Ita Brennan	_	_	189,000	_	_	_	_	_
	2/11/2022	6/16/2023		3,106	5,177	10,354		816,879
	2/10/2023	6/16/2023	_	3,318	5,530	11,060	16,590	3,083,528
Kenneth Duda	_	_	180,000	_	_	_	_	
	2/11/2022	6/16/2023	_	3,106	5,177	10,354		816,879
	2/10/2023	6/16/2023	_	3,318	5,530	11,060	16,590	3,083,528
Anshul Sadana	_	_	180,000	_	_	_	_	_
	2/11/2022	6/16/2023	_	5,436	9,060	18,120		1,429,577
	2/10/2023	6/16/2023	_	5,806	9,676	19,352	29,030	5,395,604
Marc Taxay	_	_	189,000	_	_	_	_	_
	2/11/2022	6/16/2023	_	2,330	3,884	7,768		612,856
	2/10/2023	6/16/2023	_	2,490	4,150	8,300	12,450	2,314,040

- (1) Our 2023 Bonus Plan does not have thresholds or maximums. However, bonuses would not be paid under our 2023 Bonus Plan if achievement of the revenue metric was below 85% of target. The amounts set forth above represent the target annual bonus for each Named Executive Officer. These targets are not strict targets and merely inform the aggregate of bonuses that will be accrued for financial accounting purposes. Once a total incentive pool is accrued for all participants in the 2023 Bonus Plan, our Compensation Committee looks at the performance for the year across the key metrics discussed above in the "Compensation Discussion and Analysis" section and factors in individual performance and market comparable compensation in our peer group in determining a total incentive paid to each Named Executive Officer.
- (2) The RSU and PRSU awards were made under the 2014 Plan.
- (3) Represents the grant date fair value of each equity award granted in fiscal 2023, calculated in accordance with ASC Topic 718. Amounts reported for PRSUs are based upon the probable outcome of the performance conditions, consistent with the estimate of aggregate compensation cost to be recognized over the service period determined as of the grant date under FASB ASC Topic 718, excluding the effects of estimated forfeitures. In the case of Ms. Brennan and Messrs. Duda, Sadana and Taxay, the amount disclosed includes a portion of performance-based restricted stock units granted in 2022 and a portion of performance-based restricted stock units granted in 2023, with respect to each of which performance conditions were set in 2023. Performance conditions have not been established with respect to portions of such awards, and as a result those portions of the performance-based restricted stock units do not have a grant-date fair value and are not included above. If maximum performance were deemed achieved for the performance-based restricted stock unit awards with respect to which performance conditions were established during 2023, the grant-date fair value of such awards would be \$30,103,176 for Ms. Ullal, \$3,378,915 for Ms. Brennan, \$3,378,915 for Mr. Duda, \$5,912,707 for Mr. Sadana, and \$2,535,370 for Mr. Taxay.

### Fiscal 2023 Option Exercises and Stock Vested

The following table presents information regarding the exercise of stock options and the vesting of stock awards by our Named Executive Officers during our fiscal year ended December 31, 2023.

Named Executive Officer	Number of Shares Acquired on Exercise (#)	Value Realized on Exercise (\$) <sup>(1)</sup>	Number of Shares Acquired on Vesting (#)	Value Realized on Vesting (\$) <sup>(2)</sup>
Jayshree Ullal	22,500	3,444,988	139,814	23,040,837
Ita Brennan	25,000	3,035,936	50,516	8,347,695
Kenneth Duda	240,000	38,984,200	45,024	7,405,956
Anshul Sadana	98,840	13,718,913	93,441	15,480,371
Marc Taxay	12,500	1,386,665	39,210	6,474,947

- (1) Based on the market price of our common stock on the date of exercise less the option exercise price paid for those shares, multiplied by the number of shares for which the option was exercised.
- (2) Based on the market price of our common stock on the vesting date or last trading date, multiplied by the number of shares vested.

### **Pension Benefits**

We did not sponsor any defined benefit pension or other actuarial plan for our Named Executive Officers during fiscal 2023.

### **Nonqualified Deferred Compensation**

We did not maintain any nonqualified defined contribution or other deferred compensation plans or arrangements for our Named Executive Officers during fiscal 2023.

### **Potential Payments Upon Termination or Change in Control**

The tables below provide an estimate of the value of the compensation and benefits due to each of our Named Executive Officers for our fiscal year ended December 31, 2023, in the events described below, assuming that the termination of employment and change in control was effective on December 31, 2023, under the applicable employment agreements described above. The actual amounts to be paid can only be determined at the time of the termination of employment.

### TERMINATION OF EMPLOYMENT UNRELATED TO A CHANGE IN CONTROL

		Value of Accele Awards		
Named Executive Officer	Salary Continuation (\$)	Restricted Stock Units	Options	Total (\$)
Ita Brennan	315,000	12,907,125	1,583,497	14,490,622
Marc Taxay	315,000	9,849,734	1,583,497	11,433,231

(1) The amounts reported in the table reflect the aggregate market value of the unvested shares of our common stock underlying outstanding restricted stock unit awards and stock options that would become vested on a qualifying termination. For the unvested stock options, the aggregate market value is computed by multiplying (i) the number of shares of our common stock underlying unvested and outstanding stock options at December 31, 2023, that would become vested by (ii) the difference between \$235.51 (the closing market price of our common stock on NYSE on December 29, 2023) and the exercise price of such option. For the restricted stock unit awards, the aggregate market value is computed by multiplying (i) the number of unvested shares of our common stock subject to outstanding restricted stock awards or outstanding restricted stock unit awards at December 31, 2023, that would become vested by (ii) \$235.51 (the closing market price of our common stock on NYSE on December 29, 2023).

### TERMINATION OF EMPLOYMENT IN CONNECTION WITH A CHANGE IN CONTROL

		Value of Accele Awards			
Named Executive Officer	Salary Continuation (\$)	Restricted Stock Units Options		Total (\$)	
Ita Brennan	315,000	14,406,264	1,583,497	15,989,761	
Marc Taxay	315,000	10,974,648	1,583,497	12,558,145	

(1) The amounts reported in the table reflect the aggregate market value of the unvested shares of our common stock underlying outstanding restricted stock unit awards and stock options that would become vested on a qualifying termination. For the unvested stock options, the aggregate market value is computed by multiplying (i) the number of shares of our common stock underlying unvested and outstanding stock options at December 31, 2023, that would become vested by (ii) the difference between \$235.51 (the closing market price of our common stock on NYSE on December 29, 2023) and the exercise price of such option. For the restricted stock unit awards, the aggregate market value is computed by multiplying (i) the number of unvested shares of our common stock subject to outstanding restricted stock unit awards at December 31, 2023, that would become vested by (ii) \$235.51 (the closing market price of our common stock on NYSE on December 29, 2023).

### **Risk Assessment and Compensation Practices**

Our management assesses and discusses with our Compensation Committee at least annually our compensation policies and practices for our employees as they relate to our risk management, and based upon this assessment, we believe that, for the following reasons, any risks arising from such policies and practices are not reasonably likely to have a material adverse effect on us in the future:

- Our annual bonus plan considers a multiple of performance factors and allows our Compensation Committee to review performance on a holistic basis minimizing risk related to our short-term variable compensation; and
- Our equity awards include multi-year vesting schedules requiring a long-term employee commitment.

### **Compensation Policies and Hedging/Pledging Policies**

**Stock Ownership Guidelines**. In April 2019, our board of directors adopted stock ownership guidelines that are designed to encourage our directors and our Chief Executive Officer to achieve and maintain a meaningful equity stake in our Company and more closely align their interests with those of our stockholders. The guidelines provide that our Chief Executive Officer should accumulate and hold, within five years from the later of the date of the adoption of the stock ownership guidelines or the date such Chief Executive Officer was appointed to such role, an investment level in our common stock of three times the Chief Executive Officer's annual base salary. The following types of holdings are included for our stock ownership guidelines: shares of our common stock, vested and exercisable "in-the-money" stock options, and any other shares of our common stock in which our Chief Executive Officer holds a beneficial interest. Our Chief Executive Officer is on track to meet these guidelines based on their current rate of stock accumulations in the time frames set out in the guidelines.

**Clawback Policy**. In July 2023, we adopted a new Clawback Policy in accordance with the SEC and Nasdaq requirements under the Dodd-Frank Wall Street Reform and Consumer Protection Act. This policy provides for the non-discretionary recovery of excess incentive-based compensation from current and former executive officers in the event of an accounting restatement, whether or not the executive officer was at fault for the restatement, in accordance with the SEC and Nasdaq requirements.

**Hedging or Pledging Policies**. Our insider trading policy prohibits our directors, officers, employees, consultants, contractors and advisors from engaging in transactions in publicly-traded options, such as puts and calls, and other derivative securities with respect to the Company's securities. This prohibition extends to any hedging or similar transaction designed to decrease the risks associated with holding Company securities. Stock options, stock appreciation rights and other securities issued pursuant to Company benefit plans or other compensatory arrangements with the Company are not subject to this prohibition.

These policies were established in part because transactions in derivative securities may reflect a short term and speculative interest in the Company's securities and may create the appearance of impropriety, even where a transaction does not involve trading on inside information. Trading in derivatives may also focus attention on short-term performance at the expense of the Company's long-term objectives. In addition, the application of securities laws to derivatives transactions can be complex, and persons engaging in derivatives transactions run an increased risk of violating securities laws.

In addition, our insider trading policy prohibits certain executive officers from pledging the Company's securities as collateral for loans. Short sales with respect to the Company's securities are prohibited under our insider trading policy.

### **Tax and Accounting Considerations**

**Deductibility of Executive Compensation**. Section 162(m) of the Code generally disallows public companies a tax deduction for federal income tax purposes of remuneration in excess of \$1 million paid to the Chief Executive Officer and certain other highly compensated executive officers.

Our Compensation Committee may consider the deductibility of compensation when making decisions, but may authorize the payment of compensation that is not deductible when it believes it appropriate.

**Taxation of "Parachute"** Payments. Sections 280G and 4999 of the Code provide that executive officers and directors who hold significant equity interests and certain other service providers may be subject to significant additional taxes if they receive payments or benefits in connection with a change in control that exceeds certain prescribed limits and that we (or a successor) may forfeit a deduction on the amounts subject to this additional tax. We did not provide any of our Named Executive Officers with

a "gross-up" or other reimbursement payment for any tax liability that the Named Executive Officer might owe as a result of the application of Sections 280G or 4999, and we have not agreed and are not otherwise obligated to provide any Named Executive Officer with such a "gross-up" or other reimbursement.

**Accounting for Share-Based Compensation**. We follow ASC Topic 718 for our share-based compensation awards. ASC Topic 718 requires companies to measure the compensation expense for all share-based compensation awards made to employees and directors, including stock options, based on the grant date "fair value" of these awards. This calculation is performed for accounting purposes and reported in the compensation tables above, even though our Named Executive Officers may never realize any value from their awards. ASC Topic 718 also requires companies to recognize the compensation cost of their share-based compensation awards in their income statements over the period that an executive officer is required to render service in exchange for the option or other award.

### **CEO Pay Ratio**

As required by Item 402(u) of Regulation S-K, we are providing the following information about the relationship of the annual total compensation of our employees and the annual total compensation of our Chief Executive Officer:

For 2023, our last completed fiscal year:

- the median of the annual total compensation of all employees of our Company (other than our Chief Executive Officer), was \$189,124; and
- the annual total compensation of our Chief Executive Officer, as reported in the Fiscal 2023 Summary Compensation Table presented elsewhere in this proxy statement, was \$15,561,987.

Based on this information, for 2023, the ratio of the annual total compensation of our Chief Executive Officer to the median of the annual total compensation of all employees was approximately 82 to 1. This pay ratio is a reasonable estimate based on our reasonable judgement and assumptions and calculated in a manner consistent with Item 402(u) of Regulation S-K. SEC rules do not specify a single methodology for identification of the median employee or calculation of the pay ratio, and other companies may use assumptions and methodologies that are different from those used by us in calculating their pay ratio. Accordingly, the pay ratio disclosed by other companies may not be comparable to the Company's pay ratio as disclosed above.

Consistent with Item 402(u) of Regulation S-K, our Chief Executive Officer's annual total compensation for the purposes of the pay ratio is as presented in our Fiscal 2022 Summary Compensation Table.

To identify the median of the annual total compensation of all our employees, as well as to determine the annual total compensation of the "median employee," the methodology and the material assumptions, adjustments, and estimates that we used were as follows:

- 1. We selected October 31, 2023 as the date upon which we would identify the median employee.
- 2. To identify the "median employee" from our employee population we used payroll and equity plan records.
  - (a) The compensation measure included the following: annual base salary for salaried employees (or hourly rate multiplied by estimated work schedule for hourly employees), actual incentive compensation paid in 2023 as of the determination date, and grant date fair value of equity awards granted in 2023.
- (b) We did not apply any de minimis exclusions to remove certain employees in non-U.S. jurisdictions allowed by Item 402(u).
- 3. Amounts paid in foreign currency were converted into United States dollars using 2023 average exchange rates.
- 4. The calculation was performed for all employees, excluding Ms. Ullal, whether employed on a full-time, part-time, or seasonal basis.

With respect to the annual total compensation of the "median employee," we identified and calculated the elements of such employee's compensation for 2023 in accordance with the requirements of Item 402(c)(2)(x) of Regulation S-K, resulting in annual total compensation of \$189,124.

With respect to the annual total compensation for our Chief Executive Officer, we used the amount reported in the "Total" column of our Fiscal 2023 Summary Compensation Table.

### **Pay Versus Performance**

As required by Section 953(a) of the Dodd-Frank Wall Street Reform and Consumer Protection Act, and Item 402(v) of Regulation S-K, we are providing the following information about the relationship between executive compensation actually paid ("CAP") and certain measures of the financial performance of the Company. For further information concerning the Company's variable pay-for-performance philosophy and how the Company aligns executive compensation with corporate performance, please refer to the Compensation Discussion and Analysis.

The following table reports the compensation of our Principal Executive Officer (PEO) and the average compensation of the other Named Executive Officers (non-PEO NEOs) as reported in the Summary Compensation Table for the past four fiscal years, as well as their "Compensation Actually Paid" as calculated pursuant to recently adopted SEC rules and certain performance measures required by the rules.

Value of Initial Fixed \$100
Investment Based On:

Fiscal Year (a)	Summary Compensation Table Total PEO (b)	Compensation Actually Paid PEO (c)	Average Summary Compensation Table Total non-PEO NEOs (d)	Avg. Compensation Actually Paid non-PEO NEOs (e)	Company Total Shareholder Return (f)	Peer Group Total Shareholder Return (g)	Net Income (h)	Revenue (i)
2023	\$15,561,987	\$63,914,394	\$4,918,724	\$20,487,088	\$463	\$133	\$2,087	\$5,860
2022	\$10,735,887	\$ 3,171,085	\$3,285,597	(\$785,576)	\$239	\$117	\$1,352	\$4,381
2021	\$15,993,632	\$65,318,255	\$4,157,062	\$25,133,973	\$283	\$129	\$ 841	\$2,948
2020	\$ 6,342,972	\$ 8,680,019	\$3,699,258	\$11,419,845	\$143	\$107	\$ 635	\$2,318

### Column (b)

Represents the total compensation reported for our CEO, Jayshree Ullal, in the Summary Compensation Table for each listed year. Mr. Ullal served as our CEO (PEO) for each year presented.

#### Column (c)

Represents the amount of Compensation Actually Paid ("CAP") for a particular year, as computed in accordance with SEC rules. The dollar amounts do not reflect the actual amounts of compensation paid to our CEO during the applicable year.

To calculate CAP, the following amounts were deducted from and added to the "Total" compensation amount for the CEO reflected in each year's Summary Compensation Table as follows:

		2023
Summary Compensation Table Total	\$	15,561,987
Subtract Grant Date Fair Value of Option Awards and Stock Awards Granted in Fiscal Year	(\$	15,051,588)
Add Fair Value at Fiscal Year-End of Outstanding and Unvested Option Awards and Stock Awards Granted in Fiscal Year	\$	29,429,212
Add Change in Fair Value of Outstanding and Unvested Option Awards and Stock Awards Granted in Prior Fiscal Years	\$	27,056,544
Add Fair Value at Vesting of Option Awards and Stock Awards Granted in Fiscal Year That Vested During	Ψ	21,000,044
Fiscal Year	\$	0
Add Change in Fair Value as of Vesting Date of Option Awards and Stock Awards Granted in Prior Fiscal Years for Which Applicable Vesting Conditions Were Satisfied During Fiscal Year	\$	6,918,239
Subtract Fair Value as of Prior Fiscal Year-End of Option Awards and Stock Awards Granted in Prior Fiscal Years That Failed to Meet Applicable Vesting Conditions During Fiscal Year Add Value of Dividends or other Earnings Paid on Stock or Option Awards not Otherwise Reflected in Fair	\$	0
Value of Dividends of other Earnings Paid on Stock of Option Awards not otherwise Reflected in Pair Value or Total Compensation	\$	0
Compensation Actually Paid		63,914,394

Note that we have not reported any amounts in our Summary Compensation Table with respect to "Change in Pension and Nonqualified Deferred Compensation" and, accordingly, the adjustments with respect to such items prescribed by the pay-versus-performance rules are not relevant to our analysis and no adjustments have been made.

For purposes of calculating CAP, the fair value of equity awards is calculated in accordance with Financial Accounting Standards Board Accounting Standards Codification Topic 718 (FASB ASC Topic 718) using consistent assumption methodologies used to calculate the grant date fair value of awards, and for awards subject to performance-based vesting conditions, based on the probable outcome of such performance-based vesting conditions as of the last day of the fiscal year.

#### Column (d)

Represents the average of the total compensation reported for our non-PEO Named Executive Officers ("non-PEO NEOs") in the Summary Compensation Table for each listed year. The non-PEO NEOs in each year were as follows:

2023: Ita Brennan; Kenneth Duda; Anshul Sadana; Marc Taxay

2022: Ita Brennan; Kenneth Duda; Anshul Sadana; Marc Taxay

2021: Ita Brennan; Kenneth Duda; Anshul Sadana; Marc Taxay

2020: Ita Brennan; Kenneth Duda; Anshul Sadana; Marc Taxay

#### Column (e)

Represents the average amount of Compensation Actually Paid ("CAP") for a particular Covered Year, as computed in accordance with SEC rules, to our non-PEO NEOs. The dollar amounts do not reflect the actual amounts of compensation paid to our non-PEO NEOs during the applicable year.

To calculate the average CAP payable to our non-PEO NEOs, the following amounts were deducted from and added to the "Total" compensation amount for such non-PEO NEOs reflected in each year's Summary Compensation Table as follows:

	202	3
Summary Compensation Table Total	\$ 4,918	3,724
Subtract Grant Date Fair Value of Option Awards and Stock Awards Granted in Fiscal Year	(\$ 4,388	3,223)
Add Fair Value at Fiscal Year-End of Outstanding and Unvested Option Awards and Stock Awards Granted		
in Fiscal Year	\$ 8,509	,377
Add Change in Fair Value of Outstanding and Unvested Option Awards and Stock Awards Granted in Prior	Φ 0 40=	. 70.4
Fiscal Years	\$ 8,137	,724
Add Fair Value at Vesting of Option Awards and Stock Awards Granted in Fiscal Year That Vested During Fiscal Year	\$	0
Add Change in Fair Value as of Vesting Date of Option Awards and Stock Awards Granted in Prior Fiscal	Ψ	U
Years for Which Applicable Vesting Conditions Were Satisfied During Fiscal Year	\$ 3.309	.486
Subtract Fair Value as of Prior Fiscal Year-End of Option Awards and Stock Awards Granted in Prior Fiscal	, -,	,
Years That Failed to Meet Applicable Vesting Conditions During Fiscal Year	\$	0
Add Value of Dividends or other Earnings Paid on Stock or Option Awards not Otherwise Reflected in Fair		
Value or Total Compensation	\$	0
Compensation Actually Paid	\$ 20,48	7,088

The assumptions used for determining the fair values shown in this table are materially consistent with those described in the note regarding Column (c).

### Column (f)

Total shareholder return ("TSR") is calculated by assuming that a \$100 investment was made on the day prior to the first fiscal year reported below and reinvesting all dividends until the last day of each reported fiscal year.

Because listed fiscal years are presented in the table in reverse chronological order (from top to bottom), the table should be read from bottom to top for purposes of understanding cumulative returns over time.

#### Column (g)

The peer group utilized in the table above is the NYSE Composite Index, as used in the company's performance graph in our annual report. For each listed fiscal year, the peer group cumulative TSR was calculated based on a deemed fixed investment of \$100 in the index made on the day prior to the first fiscal year reported below and reinvesting all dividends until the last day of each reported fiscal year.

#### Column (h)

The dollar amounts reported are the Company's net income reflected in the Company's audited financial statements.

#### Column (i)

In the Company's assessment, revenue is the financial performance measure that is the most important financial performance measure (other than total shareholder return and net income) used by the company in 2023 to link compensation actually paid to performance. The dollar amounts reported are the Company's gross revenues (in millions) as reflected in the Company's audited financial statements.

#### **Tabular List of Performance Measures**

The following table identifies the most important financial performance measures used by our Compensation Committee to link the "compensation actually paid" to our CEO and other NEOs in 2023, calculated in accordance with SEC regulations, to company performance. The role of each of these performance measures on our NEOs' compensation is discussed in the CD&A.

### Most Important Performance Measures

Revenue
Non-GAAP Operating Income
Non-GAAP Gross Margin

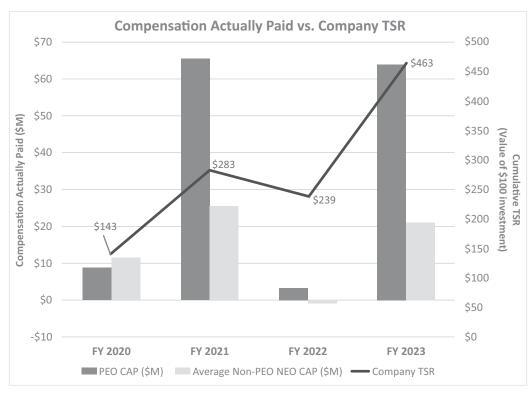
Compound Annual Growth Rate of Revenue

#### Description of Relationships Between Compensation Actually Paid and Performance

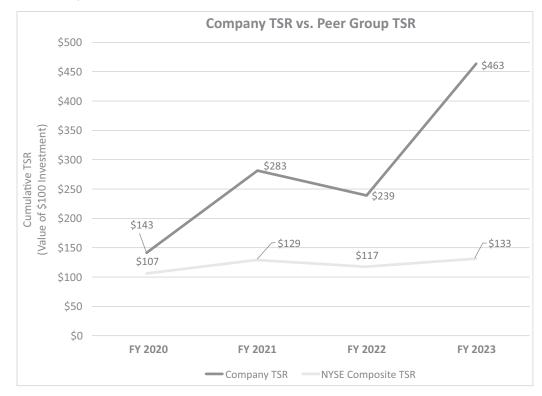
As discussed further in our CD&A, our compensation structure recognizes and rewards individual performance and contributions to our success, allowing us to attract, retain, and motivate talented executives with the skills and abilities needed to drive our desired business results, while creating long-term value for our stockholders.

The graphs below describe, in a manner compliant with the relevant SEC rules, the relationship between Compensation Actually Paid and the specific performance measures shown.

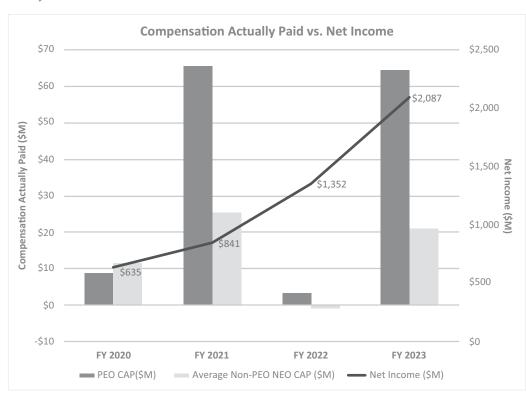
### **Compensation Actually Paid Versus TSR**



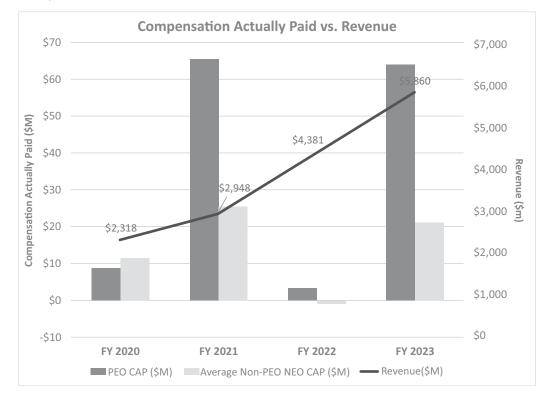
### Company TSR vs. Peer Group TSR



### **Compensation Actually Paid Versus Net Income**



### **Compensation Actually Paid Versus Revenue**



### **Compensation Committee Report**

The Compensation Committee has reviewed and discussed the section titled "Compensation Discussion and Analysis" with management. Based on such review and discussion, the Compensation Committee has recommended to the board of directors that the section titled "Compensation Discussion and Analysis" be included in this proxy statement.

Respectfully submitted by the members of the Compensation Committee of the board of directors:

Charles Giancarlo (Chair)
Daniel Scheinman
Mark B. Templeton

### **Equity Compensation Plan Information**

The following table summarizes our equity compensation plan information as of December 31, 2023. Information is included for equity compensation plans approved by our stockholders and equity compensation plans not approved by our stockholders. We will not grant equity awards in the future under any of the equity compensation plans not approved by our stockholders included in the table below.

Plan Category	(a) Number of Securities to be Issued Upon Exercise of Outstanding Options, Warrants and Rights	(b) Weighted Average Exercise Price of Outstanding Options, Warrants and Rights	(c) Number of Securities Remaining Available for Future Issuance Under Equity Compensation Plans (Excluding Securities Reflecting in Column (a))
Equity compensation plans approved by stockholders	10,356,945(1)	\$19.83 <sup>(2)</sup>	118,667,614 <sup>(3)</sup>
Equity compensation plans not approved by stockholders	_	_	_
Total	10,356,945	\$19.83	118,667,614

- (1) Includes 2,457,059 shares underlying stock options and 7,899,886 shares of restricted stock units.
- (2) The weighted average exercise price is calculated based solely on outstanding stock options.
- (3) Includes the following plans: The 2014 Plan and Arista Networks, Inc. 2014 Employee Stock Purchase Plan ("ESPP"). Our ESPP provides that on the first day of each fiscal year beginning in 2015 and ending in (and including) 2034, the number of shares available for issuance thereunder is automatically increased by a number equal to the least of (i) 2,500,000 shares, (ii) 1% of the outstanding shares of our common stock on the first day of such year, or (iii) such other amount as our board of directors may determine. On January 1, 2024, the number of shares available for issuance under our ESPP increased by 3,122,747 shares pursuant to these provisions. These increases are not reflected in the table above.

# SECURITY OWNERSHIP OF CERTAIN BENEFICIAL OWNERS AND MANAGEMENT

The following table sets forth certain information with respect to the beneficial ownership of our common stock as of April 9, 2024 for:

- each of our directors and nominees for director;
- each of our Named Executive Officers;
- all of our current directors and executive officers as a group; and
- each person or group, who beneficially owned more than 5% of our common stock.

We have determined beneficial ownership in accordance with the rules of the SEC, and thus it represents sole or shared voting or investment power with respect to our securities. Unless otherwise indicated below, to our knowledge, the persons and entities named in the table have sole voting and sole investment power with respect to all shares that they beneficially owned, subject to community property laws where applicable.

We have based our calculation of the percentage of beneficial ownership on 313,608,626 shares of our common stock outstanding as of April 9, 2024. We have deemed shares of our common stock subject to stock options that are currently exercisable or exercisable within 60 days of April 9, 2024 and RSUs that vest within 60 days of April 9, 2024, which are subject to vesting conditions expected to occur to be outstanding and to be beneficially owned by the person holding the stock option for the purpose of computing the percentage ownership of that person. We did not deem these shares outstanding, however, for the purpose of computing the percentage ownership of any other person.

Unless otherwise indicated, the address of each beneficial owner listed in the table below is c/o Arista Networks, Inc., 5453 Great America Parkway, Santa Clara, California 95054. The information provided in the table is based on our records, information filed with the SEC and information provided to us, except where otherwise noted.

Name of Beneficial Owner	Number of Shares Beneficially Owned	Percentage of Shares Beneficially Owned
5% Stockholders:		
The Bechtolsheim Family Trust <sup>(1)</sup>	45,807,012	14.61%
The Vanguard Group <sup>(2)</sup>	29,493,855	9.40%
BlackRock, Inc. <sup>(3)</sup>	18,421,152	5.87%
Named Executive Officers and Directors:		
Jayshree Ullal <sup>(4)</sup>	9,755,731	3.11%
Ita Brennan <sup>(5)</sup>	35,204	*
Kenneth Duda <sup>(6)</sup>	1,090,326	*
Anshul Sadana <sup>(7)</sup>	71,300	*
Marc Taxay <sup>(8)</sup>	0	*
Kelly Battles <sup>(9)</sup>	2,926	*
Lewis Chew <sup>(10)</sup>	5,620	*
Charles Giancarlo(11)	112,638	*
Daniel Scheinman <sup>(12)</sup>	38,360	*
Mark B. Templeton <sup>(13)</sup>	31,080	*
Yvonne Wassenaar <sup>(14)</sup>	2,827	*
All current executive officers and directors as a group (10 persons)(15)	11,110,808	3.54%

- Represents beneficial ownership of less than one percent (1%) of the outstanding shares of our common stock.
- (1) Includes 45,807,012 shares held by the Bechtolsheim Family Trust for which trust Mr. Bechtolsheim serves as trustee. Mr. Bechtolsheim may be deemed to exercise sole voting and investment power over such shares held by the trust.
- (2) Based solely upon a Schedule 13G/A filed with the SEC on February 13, 2024 by The Vanguard Group ("Vanguard") reporting beneficial ownership as of December 29, 2023. Vanguard reported sole voting power with respect to 0 shares and shared voting power with respect to 342,289 shares. Vanguard reported sole dispositive power with respect to 28,400,649 shares and shared dispositive power with respect to 1,093,206 shares. The address for Vanguard is 100 Vanguard Boulevard, Malvern, Pennsylvania 19355.
- (3) Based solely upon a Schedule 13G/A filed with the SEC on January 29, 2024 by BlackRock, Inc. ("BlackRock") reporting beneficial ownership as of December 31, 2023 BlackRock reported sole voting power with respect to 16,535,374 shares and sole dispositive power with respect to 18,421,152 shares. The address for BlackRock is 50 Hudson Yards, New York, NY 10001.
- (4) Includes 6,456,986 shares held by Jayshree Ullal and Vijay Ullal as Trustees of the 2000 Ullal Trust dated February 15, 2000. Mr. and Ms. Ullal may be deemed to be the beneficial owner of the shares and to have shared voting and investment control over such shares. Includes 3,281,064 shares held in trusts for Ms. Ullal's family members for which trusts Ms. Ullal serves as trustee. Ms. Ullal may be deemed to exercise sole voting and investment control over shares held in each of the trusts. Includes 17,861 shares held directly by Ms. Ullal. Includes 41,054 shares issuable within 60 days of April 9, 2024 upon vesting of restricted stock units or the exercise of outstanding exercisable options held by Ms. Ullal.

- (5) Ms. Brennan retired from her position as Chief Financial Officer in January 2024.
- (6) Includes 268,098 shares held by Kenneth Duda and Jennifer Duda as Trustees of the Kenneth Duda and Jennifer Duda Family Trust dated September 24, 2004. Mr. and Ms. Duda may be deemed to be the beneficial owners of the shares and to have shared voting and investment control over such shares. Includes 180,558 shares held in grantor retained annuity trusts of which Mr. Duda is Trustee; 180,558 shares held in grantor retained annuity trusts of which Mr. Duda's spouse is Trustee; 259,268 shares held in trusts for Mr. Duda's children for which trusts Mr. Duda serves as Trustee; 198,600 shares held in a 501(c) foundation for which Mr. Duda and his spouse serve as co-trustees and 3,244 shares held directly by Mr. Duda. Includes 407,688 shares issuable within 60 days of April 9, 2024 upon vesting of restricted stock units or the exercise of outstanding exercisable options held by Mr. Duda.
- (7) Includes 26,996 shares issuable within 60 days of April 9, 2024 upon vesting of restricted stock units or the exercise of outstanding exercisable options held by Mr. Sadana.
- (8) Includes 9,458 shares issuable within 60 days of April 9, 2024 upon vesting of restricted stock units or the exercise of outstanding exercisable options held by Mr. Taxay.
- (9) Includes 372 shares issuable within 60 days of April 9, 2024 upon vesting of restricted stock units held by Ms. Battles.
- (10) Includes 372 shares issuable within 60 days of April 9, 2024 upon vesting of restricted stock held by Mr. Chew.
- (11) Includes 58,946 shares held of record by Mr. Giancarlo as trustee of the Giancarlo Family Trust UAD 11/02/98. Mr. Giancarlo may be deemed to be the beneficial owner of the shares and to have voting and investment power over such shares. Includes 53,692 shares held directly by Mr. Giancarlo. Also includes 372 shares issuable within 60 days of April 9, 2024 upon vesting of restricted stock units held by Mr. Giancarlo.
- (12) Includes 372 shares issuable within 60 days of April 9, 2024 upon vesting of restricted stock held by Mr. Scheinman.
- (13) Includes 18,800 shares held in a trust of which Mr. Templeton's spouse serves as Trustee; 12,280 shares held directly by Mr. Templeton and 372 shares issuable within 60 days of April 9, 2024 upon vesting of restricted stock units held by Mr. Templeton.
- (14) Includes 372 shares issuable within 60 days of April 9, 2024 upon vesting of restricted stock units held by Ms. Wassenaar.
- (15) Includes 487,428 shares issuable within 60 days of April 9, 2024 upon vesting of options and restricted stock units or the early exercise of outstanding options.

### **RELATED PERSON TRANSACTIONS**

In addition to the compensation arrangements, including employment, termination of employment and change in control arrangements discussed above in the sections titled "Board of Directors and Corporate Governance—Director Compensation" and "Executive Compensation," we describe below transactions and series of similar transactions, since the beginning of our last fiscal year, to which we were a party or will be a party, in which:

- the amounts involved exceeded or will exceed \$120,000;
   and
- any of our directors, nominees for director, executive officers or holders of more than 5% of our outstanding

capital stock, or any immediate family member of, or person sharing the household with, any of these individuals or entities, had or will have a direct or indirect material interest.

Other than as described below, there has not been, nor is there any currently proposed, transactions or series of similar transactions to which we have been or will be a party.

We have granted equity awards to our Named Executive Officers and certain of our directors. See the section titled "Executive Compensation—Outstanding Equity Awards at 2023 Fiscal Year-End" for a description of these awards. In the ordinary course of business, we enter into offer letters and employment agreements with our executive officers. We have also entered into indemnification agreements with each of our directors and officers. The indemnification agreements and our certificate of incorporation and bylaws require us to indemnify our directors and officers to the fullest extent permitted by Delaware law.

Other than as described above under this section titled "Related Person Transactions," since January 1, 2023, we have not entered into any transactions, nor are there any currently proposed transactions, between us and a related party where the amount involved exceeds, or would exceed, \$120,000, and in which any related person had or will have a direct or indirect material interest. We believe the terms of the transactions described above were comparable to terms we could have obtained in arm's-length dealings with unrelated third parties.

### Policies and Procedures for Related Person Transactions

Our Audit Committee has the primary responsibility for reviewing and approving or ratifying related party transactions. We have a formal written policy providing that a related party transaction is any transaction between us and an executive officer, director, nominee for director, beneficial owner of more than 5% of any class of our capital stock, or any immediate family member or person sharing the household of any of the foregoing persons, in which such party has a direct or indirect material interest and the aggregate amount involved exceeds \$120,000. In reviewing any related party transaction, our Audit Committee is to consider the relevant facts and circumstances available to our Audit Committee, including, whether the transaction is on terms no less favorable than the terms that could have been reached with an unrelated third party, and the extent of the related party's interest in the transaction. Our Audit Committee has determined that certain transactions will be deemed to be pre-approved by our Audit Committee, including certain executive officer and director compensation, transactions with another company at which a related party's only relationship is as a director or beneficial owner of less than 10% of that company's shares (subject to a one-time initial approval by the Audit Committee), transactions where a related party's interest arises solely from the ownership of our common stock and all holders of our common stock received the same benefit on a pro rata basis, and transactions available to all employees generally.

### **OTHER MATTERS**

### Householding

We have adopted a procedure called "householding," which the SEC has approved. Under this procedure, stockholders of record who have the same address and last name and have not previously requested electronic delivery of proxy materials will receive a single envelope containing the Notices for all stockholders having that address. The Notice for each stockholder will include that stockholder's unique control number needed to vote his or her shares. This procedure reduces our printing costs, mailing costs, and fees. Upon written or oral request, we will deliver promptly a separate copy of the Notice and, if applicable, our proxy materials to any stockholder at a shared address to which we delivered a single copy of any of these materials. To receive a separate copy, or, if a stockholder is receiving multiple copies, to request that we only send a single copy of the Notice and, if applicable, our proxy materials, such stockholder may contact us at the following phone number (408) 547-5500 or address:

Arista Networks, Inc. Attention: Investor Relations 5453 Great America Parkway Santa Clara, California 95054

Stockholders who beneficially own shares of our common stock held in street name may contact their brokerage firm, bank, broker-dealer or other similar organization to request information about householding.

### **Stockholder Proposals**

Stockholders may present proposals for inclusion in our proxy statement and for consideration at the next annual meeting of stockholders by submitting their proposals in writing to our Secretary in a timely manner. For a stockholder proposal to be considered for inclusion in our proxy statement for our 2025 annual meeting of stockholders, our Secretary must receive the written proposal at our principal executive offices no later than December 24, 2024. In addition, stockholder proposals must comply with the requirements of Rule 14a-8 under the Exchange Act regarding the inclusion of stockholder proposals in Company-sponsored proxy materials. Stockholder proposals should be addressed to:

Arista Networks, Inc. Attention: Secretary 5453 Great America Parkway Santa Clara, California 95054

Our amended and restated bylaws also establish an advance notice procedure for stockholders who wish to present a proposal before an annual meeting of stockholders but do not intend for the proposal to be included in our proxy statement. Our amended and restated bylaws provide that the only business that may be conducted at an annual meeting is business that is (i) specified in our proxy materials with respect to such meeting, (ii) otherwise properly brought before the annual meeting by or at the direction of our board of directors, or (iii) properly brought before the annual meeting by a stockholder of record entitled to vote at the annual meeting who has delivered timely written notice to our Secretary, which notice must contain the information specified in our amended and restated bylaws. To be timely for our 2025 annual meeting of stockholders, our Secretary must receive the written notice at our principal executive offices:

- not earlier than the close of business on February 7, 2025; and
- not later than the close of business on March 9, 2025.

### NOMINATION OF DIRECTOR CANDIDATES

Stockholders may recommend director candidates for consideration by our Nominating and Corporate Governance Committee. Any such recommendations should include the nominee's name and qualifications for membership on our board of directors and should be directed to our Secretary at the address set forth above. For additional information regarding stockholder recommendations for director candidates, see "Board of Directors and Corporate Governance—Stockholder Recommendations for Nominations to the Board of Directors."

In addition, our amended and restated bylaws permit stockholders to nominate directors for election at an annual meeting of stockholders. To nominate a director, the stockholder must provide the information required by our amended and restated bylaws. In addition, the stockholder must give timely notice to our Secretary in accordance with our amended and restated bylaws, which, in general, require that the notice be received by our Secretary within the time period described above under "Stockholder Proposals" for stockholder proposals that are not intended to be included in a proxy statement.

Stockholders who intend to solicit proxies in support of director nominees other than our nominees must also provide notice that sets forth the information required by Rule 14a-19 of the Exchange Act. Please note that the notice requirement under Rule 14a-19 is in addition to the applicable notice requirements under the advance notice provisions of our amended and restated bylaws described above.

### **Availability of Bylaws**

A copy of our bylaws may be obtained by accessing our filings on the SEC's website at <a href="www.sec.gov">www.sec.gov</a>. You may also contact our Secretary at our principal executive offices for a copy of the relevant bylaw provisions regarding the requirements for making stockholder proposals and nominating director candidates.

### Fiscal Year 2023 Annual Report and SEC Filings

Our financial statements for our fiscal year ended December 31, 2023 are included in our Annual Report on Form 10-K, which we will make available to stockholders at the same time as this proxy statement. This proxy statement and our annual report are posted on the Financial Information section of our website at http://investors.arista.com and are available from the SEC at its website at www.sec.gov. You may also obtain a copy of our annual report without charge by sending a written request to Arista Networks, Inc., Attention: Investor Relations, 5453 Great America Parkway, Santa Clara, California 95054.

\* \* \*

The board of directors does not know of any other matters to be presented at the Annual Meeting. If any additional matters are properly presented at the Annual Meeting, the persons named in the enclosed proxy card will have discretion to vote the shares of our common stock they represent in accordance with their own judgment on such matters.

It is important that your shares of our common stock be represented at the Annual Meeting, regardless of the number of shares that you hold. You are, therefore, urged to vote by telephone or by using the Internet as instructed on the enclosed proxy card or execute and return, at your earliest convenience, the enclosed proxy card in the envelope that has also been provided.

#### THE BOARD OF DIRECTORS

Santa Clara, California April 24, 2024

# APPENDIX A ARISTA NETWORKS, INC. 2014 EQUITY INCENTIVE PLAN

(as amended, restated and extended effective as of April 17, 2024, subject to stockholder approval at the 2024 Annual General Meeting)

- 1. Purposes of the Plan. The purposes of this Plan are:
- to attract and retain the best available personnel for positions of substantial responsibility,
- to provide additional incentive to Employees, Directors and Consultants, and
- to promote the success of the Company's business.

The Plan permits the grant of Incentive Stock Options, Nonstatutory Stock Options, Restricted Stock, Restricted Stock Units, Stock Appreciation Rights, Performance Units and Performance Shares.

- 2. Definitions. As used herein, the following definitions will apply:
- (a) "Administrator" means the Board or any of its Committees as will be administering the Plan, in accordance with Section 4 of the Plan.
- (b) "Applicable Laws" means the requirements relating to the administration of equity-based awards under U.S. state corporate laws, U.S. federal and state securities laws, the Code, any stock exchange or quotation system on which the Common Stock is listed or quoted and the applicable laws of any foreign country or jurisdiction where Awards are, or will be, granted under the Plan.
- (c) "Award" means, individually or collectively, a grant under the Plan of Options, Stock Appreciation Rights, Restricted Stock, Restricted Stock Units, Performance Units or Performance Shares.
- (d) "Award Agreement" means the written or electronic agreement setting forth the terms and provisions applicable to each Award granted under the Plan. The Award Agreement is subject to the terms and conditions of the Plan.
  - (e) "Board" means the Board of Directors of the Company.
  - (f) "Change in Control" means the occurrence of any of the following events:
- (i) A change in the ownership of the Company which occurs on the date that any one person, or more than one person acting as a group ("Person"), acquires ownership of the stock of the Company that, together with the stock held by such Person, constitutes more than fifty percent (50%) of the total voting power of the stock of the Company; provided, however, that for purposes of this subsection, the acquisition of additional stock by any one Person, who is considered to own more than fifty percent (50%) of the total voting power of the stock of the Company will not be considered a Change in Control; or
- (ii) A change in the effective control of the Company which occurs on the date that a majority of members of the Board is replaced during any twelve (12) month period by Directors whose appointment or election is not endorsed by a majority of the members of the Board prior to the date of the appointment or election. For purposes of this subsection (ii), if any Person is considered to be in effective control of the Company, the acquisition of additional control of the Company by the same Person will not be considered a Change in Control; or
- (iii) A change in the ownership of a substantial portion of the Company's assets which occurs on the date that any Person acquires (or has acquired during the twelve (12) month period ending on the date of the most recent acquisition by such person or persons) assets from the Company that have a total gross fair market value equal to or more than fifty percent (50%) of the total gross fair market value of all of the assets of the Company immediately prior to such acquisition or acquisitions; provided, however, that for purposes of this subsection (iii), the following will not constitute a change in the ownership of a substantial portion of the Company's assets: (A) a transfer to an entity that is controlled by the Company's stockholders immediately after the transfer, or (B) a transfer of assets by the Company to: (1) a stockholder of the Company (immediately before the asset transfer) in exchange for or with respect to the Company's stock, (2) an entity, fifty percent (50%) or more of the total value or voting power of all the outstanding stock of the Company, or (4) an entity, at least fifty percent (50%) of the total value or voting power of which is owned, directly or indirectly, by a Person described in this subsection (iii)(B)(3). For purposes of this subsection (iii), gross fair market value means the value of the assets of the Company, or the value of the assets being disposed of, determined without regard to any liabilities associated with such assets.

For purposes of this definition, persons will be considered to be acting as a group if they are owners of a corporation that enters into a merger, consolidation, purchase or acquisition of stock, or similar business transaction with the Company.

Notwithstanding the foregoing, a transaction will not be deemed a Change in Control unless the transaction qualifies as a change in control event within the meaning of Code Section 409A, as it has been and may be amended from time to time, and any proposed or final Treasury Regulations and Internal Revenue Service guidance that has been promulgated or may be promulgated thereunder from time to time.

Further and for the avoidance of doubt, a transaction will not constitute a Change in Control if: (i) its sole purpose is to change the state of the Company's incorporation, or (ii) its sole purpose is to create a holding company that will be owned in substantially the same proportions by the persons who held the Company's securities immediately before such transaction.

- (g) "Code" means the Internal Revenue Code of 1986, as amended. Reference to a specific section of the Code or regulation thereunder shall include such section or regulation, any valid regulation promulgated under such section, and any comparable provision of any future legislation or regulation amending, supplementing or superseding such section or regulation.
- (h) "Committee" means a committee of Directors or of other individuals satisfying Applicable Laws appointed by the Board, or a duly authorized committee of the Board, in accordance with Section 4 hereof.
  - (i) "Common Stock" means the common stock of the Company.
  - (j) "Company" means Arista Networks, Inc., a Delaware corporation, or any successor thereto.
- (k) "Consultant" means any person, including an advisor, engaged by the Company or a Parent or Subsidiary to render services to such entity, provided the services (i) are not in connection with the offer or sale of securities in a capital raising transaction, and (ii) do not directly promote or maintain a market for the Company's securities.
  - (I) "Director" means a member of the Board.
- (m) "<u>Disability</u>" means total and permanent disability as defined in Section 22(e)(3) of the Code, provided that in the case of Awards other than Incentive Stock Options, the Administrator in its discretion may determine whether a permanent and total disability exists in accordance with uniform and non-discriminatory standards adopted by the Administrator from time to time.
  - (n) "Effective Date" means April 17, 2024.
- (o) "Employee" means any person, including Officers and Directors, employed by the Company or any Parent or Subsidiary of the Company. Neither service as a Director nor payment of a director's fee by the Company will be sufficient to constitute "employment" by the Company.
  - (p) "Exchange Act" means the Securities Exchange Act of 1934, as amended.
- (q) "Exchange Program" means a program under which (i) outstanding Awards are surrendered or cancelled in exchange for awards of the same type (which may have higher or lower exercise prices and different terms), awards of a different type, and/or cash, (ii) Participants would have the opportunity to transfer any outstanding Awards to a financial institution or other person or entity selected by the Administrator, and/or (iii) the exercise price of an outstanding Award is increased or reduced. The Administrator will determine the terms and conditions of any Exchange Program in its sole discretion.
  - (r) "Fair Market Value" means, as of any date, the value of Common Stock determined as follows:
- (i) If the Common Stock is listed on any established stock exchange or a national market system, including without limitation the New York Stock Exchange, the NASDAQ Global Select Market, the NASDAQ Global Market or the NASDAQ Capital Market of The NASDAQ Stock Market, its Fair Market Value will be the closing sales price for such stock (or the closing bid, if no sales were reported) as quoted on such exchange or system on the day of determination, as reported in *The Wall Street Journal* or such other source as the Administrator deems reliable;
- (ii) If the Common Stock is regularly quoted by a recognized securities dealer but selling prices are not reported, the Fair Market Value of a Share will be the mean between the high bid and low asked prices for the Common Stock on the day of determination (or, if no bids and asks were reported on that date, as applicable, on the last trading date such bids and asks were reported), as reported in *The Wall Street Journal* or such other source as the Administrator deems reliable; or
- (iii) In the absence of an established market for the Common Stock, the Fair Market Value will be determined in good faith by the Administrator.
  - (s) "Fiscal Year" means the fiscal year of the Company.

- (t) "Incentive Stock Option" means an Option intended to qualify as an incentive stock option within the meaning of Section 422 of the Code and the regulations promulgated thereunder.
  - (u) "Inside Director" means a Director who is an Employee.
- (v) "Nonstatutory Stock Option" means an Option that by its terms does not qualify or is not intended to qualify as an Incentive Stock Option.
- (w) "Officer" means a person who is an officer of the Company within the meaning of Section 16 of the Exchange Act and the rules and regulations promulgated thereunder.
  - (x) "Option" means a stock option granted pursuant to the Plan.
  - (y) "Outside Director" means a Director who is not an Employee.
  - (z) "Parent" means a "parent corporation," whether now or hereafter existing, as defined in Section 424(e) of the Code.
  - (aa) "Participant" means the holder of an outstanding Award.
- (bb) "Performance Share" means an Award denominated in Shares which may be earned in whole or in part upon attainment of performance goals or other vesting criteria as the Administrator may determine pursuant to Section 10.
- (cc) "Performance Unit" means an Award which may be earned in whole or in part upon attainment of performance goals or other vesting criteria as the Administrator may determine and which may be settled for cash, Shares or other securities or a combination of the foregoing pursuant to Section 10.
- (dd) "Period of Restriction" means the period during which the transfer of Shares of Restricted Stock are subject to restrictions and therefore, the Shares are subject to a substantial risk of forfeiture. Such restrictions may be based on the passage of time, the achievement of target levels of performance, or the occurrence of other events as determined by the Administrator.
  - (ee) "Plan" means this 2014 Equity Incentive Plan, as amended and restated.
- (ff) "Restricted Stock" means Shares issued pursuant to a Restricted Stock award under Section 7 of the Plan, or issued pursuant to the early exercise of an Option.
- (gg) "Restricted Stock Unit" means a bookkeeping entry representing an amount equal to the Fair Market Value of one Share, granted pursuant to Section 8. Each Restricted Stock Unit represents an unfunded and unsecured obligation of the Company.
- (hh) "Rule 16b-3" means Rule 16b-3 of the Exchange Act or any successor to Rule 16b-3, as in effect when discretion is being exercised with respect to the Plan.
  - (ii) "Section 16(b)" means Section 16(b) of the Exchange Act.
  - (jj) "Service Provider" means an Employee, Director or Consultant.
  - (kk) "Share" means a share of the Common Stock, as adjusted in accordance with Section 14 of the Plan.
- (II) "Stock Appreciation Right" means an Award, granted alone or in connection with an Option, that pursuant to Section 9 is designated as a Stock Appreciation Right.
- (mm) "Subsidiary" means a "subsidiary corporation," whether now or hereafter existing, as defined in Section 424(f) of the Code.

### 3. Stock Subject to the Plan.

(a) Stock Subject to the Plan. Subject to the provisions of Section 14 of the Plan, as of the Effective Date, the maximum aggregate number of Shares that may be issued under the new amended, restated and extended Plan is (i) 13,200,000 shares, plus (ii) any Shares subject to Awards under the previous version of the Plan that had been in place prior to the Effective Date (the "Existing Plan") that, on or after the Effective Date, expire or otherwise terminate without having been exercised in full, or that are forfeited to or repurchased by the Company, including net settlement of Shares subject to Restricted Stock Units, with the maximum number of Shares to be added to the Plan as a result of clause (ii) equal to 10,039,657. The Shares may be authorized,

but unissued, or reacquired Common Stock. For the avoidance of doubt, the available Share reserve under the Existing Plan will no longer be available for grant and the only shares available for grant on the Effective Date shall be the number set forth in clause (i) above.

### (b) [REDACTED].

- (c) Lapsed Awards. If an Award expires or becomes unexercisable without having been exercised in full, is surrendered pursuant to an Exchange Program, or, with respect to Restricted Stock, Restricted Stock Units, Performance Units or Performance Shares, is forfeited to or repurchased by the Company due to failure to vest, the unpurchased Shares (or for Awards other than Options or Stock Appreciation Rights the forfeited or repurchased Shares), which were subject thereto will become available for future grant or sale under the Plan (unless the Plan has terminated). With respect to Stock Appreciation Rights, only Shares actually issued (i.e., the net Shares issued) pursuant to a Stock Appreciation Right will cease to be available under the Plan; all remaining Shares under Stock Appreciation Rights will remain available for future grant or sale under the Plan (unless the Plan has terminated). Shares that have actually been issued under the Plan under any Award will not be returned to the Plan and will not become available for future distribution under the Plan; provided, however, that if Shares issued pursuant to Awards of Restricted Stock, Restricted Stock Units, Performance Shares or Performance Units are repurchased by the Company or are forfeited to the Company, such Shares will become available for future grant under the Plan. Shares used to pay the exercise price of an Award or to satisfy the tax withholding obligations related to an Award will become available for future grant or sale under the Plan. To the extent an Award under the Plan is paid out in cash rather than Shares, such cash payment will not result in reducing the number of Shares available for issuance under the Plan. Notwithstanding the foregoing and, subject to adjustment as provided in Section 14, the maximum number of Shares that may be issued upon the exercise of Incentive Stock Options will equal the aggregate Share number stated in Section 3(a), plus, to the extent allowable under Section 422 of the Code and the Treasury Regulations promulgated thereunder, any Shares that become available for issuance under the Plan pursuant to Sections 3(b) and 3(c).
- (d) <u>Share Reserve</u>. The Company, during the term of this Plan, will at all times reserve and keep available such number of Shares as will be sufficient to satisfy the requirements of the Plan.

### 4. Administration of the Plan.

### (a) Procedure.

- (i) Multiple Administrative Bodies. Different Committees with respect to different groups of Service Providers may administer the Plan.
- (ii) Section 162(m). To the extent that the Administrator determines it to be desirable to qualify Awards granted hereunder as "performance-based compensation" within the meaning of Section 162(m) of the Code, the Plan will be administered by a Committee of two (2) or more "outside directors" within the meaning of Section 162(m) of the Code.
- (iii) <u>Rule 16b-3</u>. To the extent desirable to qualify transactions hereunder as exempt under Rule 16b-3, the transactions contemplated hereunder will be structured to satisfy the requirements for exemption under Rule 16b-3.
- (iv) Other Administration. Other than as provided above, the Plan will be administered by (A) the Board or (B) a Committee, which committee will be constituted to satisfy Applicable Laws.
- (b) <u>Powers of the Administrator</u>. Subject to the provisions of the Plan, and in the case of a Committee, subject to the specific duties delegated by the Board to such Committee, the Administrator will have the authority, in its discretion:
  - (i) to determine the Fair Market Value;
  - (ii) to select the Service Providers to whom Awards may be granted hereunder;
  - (iii) to determine the number of Shares to be covered by each Award granted hereunder;
  - (iv) to approve forms of Award Agreements for use under the Plan;
- (v) to determine the terms and conditions, not inconsistent with the terms of the Plan, of any Award granted hereunder. Such terms and conditions include, but are not limited to, the exercise price, the time or times when Awards may be exercised (which may be based on performance criteria), any vesting acceleration or waiver of forfeiture restrictions, and any restriction or limitation regarding any Award or the Shares relating thereto, based in each case on such factors as the Administrator will determine;

- (vi) to construe and interpret the terms of the Plan and Awards granted pursuant to the Plan;
- (vii) to prescribe, amend and rescind rules and regulations relating to the Plan, including rules and regulations relating to sub-plans established for the purpose of satisfying applicable foreign laws or for qualifying for favorable tax treatment under applicable foreign laws;
- (viii) to modify or amend each Award (subject to Section 19 of the Plan), including but not limited to the discretionary authority to extend the post-termination exercisability period of Awards and to extend the maximum term of an Option (subject to Section 6(b) of the Plan regarding Incentive Stock Options);
  - (ix) to allow Participants to satisfy withholding tax obligations in such manner as prescribed in Section 15 of the Plan;
- (x) to authorize any person to execute on behalf of the Company any instrument required to effect the grant of an Award previously granted by the Administrator;
- (xi) to allow a Participant to defer the receipt of the payment of cash or the delivery of Shares that would otherwise be due to such Participant under an Award; and
  - (xii) to make all other determinations deemed necessary or advisable for administering the Plan.
- (c) Effect of Administrator's Decision. The Administrator's decisions, determinations and interpretations will be final and binding on all Participants and any other holders of Awards.

### 5. Eligibility & Limitations.

(a) <u>Eligibility</u>. Nonstatutory Stock Options, Stock Appreciation Rights, Restricted Stock, Restricted Stock Units, Performance Shares and Performance Units may be granted to Service Providers. Incentive Stock Options may be granted only to Employees.

### (b) Limitations.

- (i) No Exchange Program. The Administrator may not implement an Exchange Program. Accordingly, there is no ability to perform an Award repricing or exchange or transfer Awards to a third-party financial institution.
- (ii) <u>Dividends and Other Distributions</u>. No dividends or other distributions shall be paid with respect to any Shares underlying any unvested portion of an Award.

#### 6. Stock Options.

- (a) <u>Limitations</u>. Each Option will be designated in the Award Agreement as either an Incentive Stock Option or a Nonstatutory Stock Option. However, notwithstanding such designation, to the extent that the aggregate Fair Market Value of the Shares with respect to which Incentive Stock Options are exercisable for the first time by the Participant during any calendar year (under all plans of the Company and any Parent or Subsidiary) exceeds one hundred thousand dollars (\$100,000), such Options will be treated as Nonstatutory Stock Options. For purposes of this Section 6(a), Incentive Stock Options will be taken into account in the order in which they were granted. The Fair Market Value of the Shares will be determined as of the time the Option with respect to such Shares is granted.
- (b) <u>Term of Option</u>. The term of each Option will be stated in the Award Agreement. In the case of an Incentive Stock Option, the term will be ten (10) years from the date of grant or such shorter term as may be provided in the Award Agreement. Moreover, in the case of an Incentive Stock Option granted to a Participant who, at the time the Incentive Stock Option is granted, owns stock representing more than ten percent (10%) of the total combined voting power of all classes of stock of the Company or any Parent or Subsidiary, the term of the Incentive Stock Option will be five (5) years from the date of grant or such shorter term as may be provided in the Award Agreement.

### (c) Option Exercise Price and Consideration.

- (i) Exercise Price. The per share exercise price for the Shares to be issued pursuant to exercise of an Option will be determined by the Administrator, subject to the following:
  - (1) In the case of an Incentive Stock Option
- a) granted to an Employee who, at the time the Incentive Stock Option is granted, owns stock representing more than ten percent (10%) of the voting power of all classes of stock of the Company or any Parent or Subsidiary, the per Share exercise price will be no less than one hundred ten percent (110%) of the Fair Market Value per Share on the date of grant.

b) granted to any Employee other than an Employee described in paragraph (A) immediately above, the per Share exercise price will be no less than one hundred percent (100%) of the Fair Market Value per Share on the date of grant.

- (2) In the case of a Nonstatutory Stock Option, the per Share exercise price will be no less than one hundred percent (100%) of the Fair Market Value per Share on the date of grant.
- (3) Notwithstanding the foregoing, Options may be granted with a per Share exercise price of less than one hundred percent (100%) of the Fair Market Value per Share on the date of grant pursuant to a transaction described in, and in a manner consistent with, Section 424(a) of the Code.
- (ii) <u>Waiting Period and Exercise Dates</u>. At the time an Option is granted, the Administrator will fix the period within which the Option may be exercised and will determine any conditions that must be satisfied before the Option may be exercised.
- (iii) Form of Consideration. The Administrator will determine the acceptable form of consideration for exercising an Option, including the method of payment. In the case of an Incentive Stock Option, the Administrator will determine the acceptable form of consideration at the time of grant. Such consideration may consist entirely of: (1) cash; (2) check; (3) promissory note, to the extent permitted by Applicable Laws, (4) other Shares, provided that such Shares have a Fair Market Value on the date of surrender equal to the aggregate exercise price of the Shares as to which such Option will be exercised and provided that accepting such Shares will not result in any adverse accounting consequences to the Company, as the Administrator determines in its sole discretion; (5) consideration received by the Company under a broker-assisted (or other) cashless exercise program (whether through a broker or otherwise) implemented by the Company in connection with the Plan; (6) by net exercise; (7) such other consideration and method of payment for the issuance of Shares to the extent permitted by Applicable Laws; or (8) any combination of the foregoing methods of payment.

#### (d) Exercise of Option.

(i) <u>Procedure for Exercise; Rights as a Stockholder</u>. Any Option granted hereunder will be exercisable according to the terms of the Plan and at such times and under such conditions as determined by the Administrator and set forth in the Award Agreement. An Option may not be exercised for a fraction of a Share.

An Option will be deemed exercised when the Company receives: (i) a notice of exercise (in such form as the Administrator may specify from time to time) from the person entitled to exercise the Option, and (ii) full payment for the Shares with respect to which the Option is exercised (together with applicable withholding taxes). Full payment may consist of any consideration and method of payment authorized by the Administrator and permitted by the Award Agreement and the Plan. Shares issued upon exercise of an Option will be issued in the name of the Participant or, if requested by the Participant, in the name of the Participant and his or her spouse.

Until the Shares are issued (as evidenced by the appropriate entry on the books of the Company or of a duly authorized transfer agent of the Company), no right to vote or receive dividends or any other rights as a stockholder will exist with respect to the Shares subject to an Option, notwithstanding the exercise of the Option. The Company will issue (or cause to be issued) such Shares promptly after the Option is exercised. No adjustment will be made for a dividend or other right for which the record date is prior to the date the Shares are issued, except as provided in Section 14 of the Plan.

Exercising an Option in any manner will decrease the number of Shares thereafter available, both for purposes of the Plan and for sale under the Option, by the number of Shares as to which the Option is exercised.

- (ii) Termination of Relationship as a Service Provider. If a Participant ceases to be a Service Provider, other than upon the Participant's termination as the result of the Participant's death or Disability, the Participant may exercise his or her Option within such period of time as is specified in the Award Agreement to the extent that the Option is vested on the date of termination (but in no event later than the expiration of the term of such Option as set forth in the Award Agreement). In the absence of a specified time in the Award Agreement, the Option will remain exercisable for three (3) months following the Participant's termination. Unless otherwise provided by the Administrator, if on the date of termination the Participant is not vested as to his or her entire Option, the Shares covered by the unvested portion of the Option will revert to the Plan. If after termination the Participant does not exercise his or her Option within the time specified by the Administrator, the Option will terminate, and the Shares covered by such Option will revert to the Plan.
- (iii) <u>Disability of Participant</u>. If a Participant ceases to be a Service Provider as a result of the Participant's Disability, the Participant may exercise his or her Option within such period of time as is specified in the Award Agreement to the extent the Option is vested on the date of termination (but in no event later than the expiration of the term of such Option as set forth in the Award Agreement). In the absence of a specified time in the Award Agreement, the Option will remain exercisable for twelve

(12) months following the Participant's termination. Unless otherwise provided by the Administrator, if on the date of termination the Participant is not vested as to his or her entire Option, the Shares covered by the unvested portion of the Option will revert to the Plan. If after termination the Participant does not exercise his or her Option within the time specified herein, the Option will terminate, and the Shares covered by such Option will revert to the Plan.

(iv) <u>Death of Participant</u>. If a Participant dies while a Service Provider, the Option may be exercised following the Participant's death within such period of time as is specified in the Award Agreement to the extent that the Option is vested on the date of death (but in no event may the option be exercised later than the expiration of the term of such Option as set forth in the Award Agreement), by the Participant's designated beneficiary, provided such beneficiary has been designated prior to Participant's death in a form acceptable to the Administrator. If no such beneficiary has been designated by the Participant, then such Option may be exercised by the personal representative of the Participant's estate or by the person(s) to whom the Option is transferred pursuant to the Participant's will or in accordance with the laws of descent and distribution. In the absence of a specified time in the Award Agreement, the Option will remain exercisable for twelve (12) months following Participant's death. Unless otherwise provided by the Administrator, if at the time of death Participant is not vested as to his or her entire Option, the Shares covered by the unvested portion of the Option will immediately revert to the Plan. If the Option is not so exercised within the time specified herein, the Option will terminate, and the Shares covered by such Option will revert to the Plan.

#### 7. Restricted Stock.

- (a) <u>Grant of Restricted Stock</u>. Subject to the terms and provisions of the Plan, the Administrator, at any time and from time to time, may grant Shares of Restricted Stock to Service Providers in such amounts as the Administrator, in its sole discretion, will determine.
- (b) Restricted Stock Agreement. Each Award of Restricted Stock will be evidenced by an Award Agreement that will specify the Period of Restriction, the number of Shares granted, and such other terms and conditions as the Administrator, in its sole discretion, will determine. Unless the Administrator determines otherwise, the Company as escrow agent will hold Shares of Restricted Stock until the restrictions on such Shares have lapsed.
- (c) <u>Transferability</u>. Except as provided in this Section 7 or the Award Agreement, Shares of Restricted Stock may not be sold, transferred, pledged, assigned, or otherwise alienated or hypothecated until the end of the applicable Period of Restriction.
- (d) Other Restrictions. The Administrator, in its sole discretion, may impose such other restrictions on Shares of Restricted Stock as it may deem advisable or appropriate.
- (e) Removal of Restrictions. Except as otherwise provided in this Section 7, Shares of Restricted Stock covered by each Restricted Stock grant made under the Plan will be released from escrow as soon as practicable after the last day of the Period of Restriction or at such other time as the Administrator may determine. The Administrator, in its discretion, may accelerate the time at which any restrictions will lapse or be removed.
- (f) <u>Voting Rights</u>. During the Period of Restriction, Service Providers holding Shares of Restricted Stock granted hereunder may exercise full voting rights with respect to those Shares, unless the Administrator determines otherwise.
- (g) <u>Dividends and Other Distributions</u>. Subject to Section 5(b)(ii), during the Period of Restriction, Service Providers holding Shares of Restricted Stock will be entitled to receive all dividends and other distributions paid with respect to such Shares, unless the Administrator provides otherwise. If any such dividends or distributions are paid in Shares, the Shares will be subject to the same restrictions on transferability and forfeitability as the Shares of Restricted Stock with respect to which they were paid.
- (h) Return of Restricted Stock to Company. On the date set forth in the Award Agreement, the Restricted Stock for which restrictions have not lapsed will revert to the Company and again will become available for grant under the Plan.

### 8. Restricted Stock Units.

- (a) <u>Grant</u>. Restricted Stock Units may be granted at any time and from time to time as determined by the Administrator. After the Administrator determines that it will grant Restricted Stock Units under the Plan, it will advise the Participant in an Award Agreement of the terms, conditions, and restrictions related to the grant, including the number of Restricted Stock Units.
- (b) Vesting Criteria and Other Terms. The Administrator will set vesting criteria in its discretion, which, depending on the extent to which the criteria are met, will determine the number of Restricted Stock Units that will be paid out to the Participant. The Administrator may set vesting criteria based upon the achievement of Company-wide, divisional, business unit, or individual goals (including, but not limited to, continued employment or service), applicable federal or state securities laws or any other basis determined by the Administrator in its discretion.

- (c) <u>Earning Restricted Stock Units</u>. Upon meeting the applicable vesting criteria, the Participant will be entitled to receive a payout as determined by the Administrator. Notwithstanding the foregoing, at any time after the grant of Restricted Stock Units, the Administrator, in its sole discretion, may reduce or waive any vesting criteria that must be met to receive a payout.
- (d) Form and Timing of Payment. Payment of earned Restricted Stock Units will be made as soon as practicable after the date(s) determined by the Administrator and set forth in the Award Agreement. The Administrator, in its sole discretion, may only settle earned Restricted Stock Units in cash, Shares, or a combination of both.
- (e) <u>Cancellation</u>. On the date set forth in the Award Agreement, all unearned Restricted Stock Units will be forfeited to the Company.

### 9. Stock Appreciation Rights.

- (a) <u>Grant of Stock Appreciation Rights</u>. Subject to the terms and conditions of the Plan, a Stock Appreciation Right may be granted to Service Providers at any time and from time to time as will be determined by the Administrator, in its sole discretion.
- (b) <u>Number of Shares</u>. The Administrator will have complete discretion to determine the number of Stock Appreciation Rights granted to any Service Provider.
- (c) Exercise Price and Other Terms. The per share exercise price for the Shares to be issued pursuant to exercise of a Stock Appreciation Right will be determined by the Administrator and will be no less than one hundred percent (100%) of the Fair Market Value per Share on the date of grant. Otherwise, the Administrator, subject to the provisions of the Plan, will have complete discretion to determine the terms and conditions of Stock Appreciation Rights granted under the Plan.
- (d) <u>Stock Appreciation Right Agreement</u>. Each Stock Appreciation Right grant will be evidenced by an Award Agreement that will specify the exercise price, the term of the Stock Appreciation Right, the conditions of exercise, and such other terms and conditions as the Administrator, in its sole discretion, will determine.
- (e) Expiration of Stock Appreciation Rights. A Stock Appreciation Right granted under the Plan will expire upon the date determined by the Administrator, in its sole discretion, and set forth in the Award Agreement. Notwithstanding the foregoing, the rules of Section 6(b) relating to the maximum term and Section 6(d) relating to exercise also will apply to Stock Appreciation Rights.
- (f) Payment of Stock Appreciation Right Amount. Upon exercise of a Stock Appreciation Right, a Participant will be entitled to receive payment from the Company in an amount determined by multiplying:
  - (i) The difference between the Fair Market Value of a Share on the date of exercise over the exercise price; times
  - (ii) The number of Shares with respect to which the Stock Appreciation Right is exercised.

At the discretion of the Administrator, the payment upon Stock Appreciation Right exercise may be in cash, in Shares of equivalent value, or in some combination thereof.

#### 10. Performance Units and Performance Shares.

- (a) <u>Grant of Performance Units/Shares</u>. Performance Units and Performance Shares may be granted to Service Providers at any time and from time to time, as will be determined by the Administrator, in its sole discretion. The Administrator will have complete discretion in determining the number of Performance Units and Performance Shares granted to each Participant.
- (b) Value of Performance Units/Shares. Each Performance Unit will have an initial value that is established by the Administrator on or before the date of grant. Each Performance Share will have an initial value equal to the Fair Market Value of a Share on the date of grant.
- (c) Performance Objectives and Other Terms. The Administrator will set performance objectives or other vesting provisions (including, without limitation, continued status as a Service Provider) in its discretion which, depending on the extent to which they are met, will determine the number or value of Performance Units/Shares that will be paid out to the Service Providers. The time period during which the performance objectives or other vesting provisions must be met will be called the "Performance Period." Each Award of Performance Units/Shares will be evidenced by an Award Agreement that will specify the Performance Period, and such other terms and conditions as the Administrator, in its sole discretion, will determine. The Administrator may set performance objectives based upon the achievement of Company-wide, divisional, business unit or individual goals (including, but not limited to, continued employment or service), applicable federal or state securities laws, or any other basis determined by the Administrator in its discretion.

- (d) Earning of Performance Units/Shares. After the applicable Performance Period has ended, the holder of Performance Units/Shares will be entitled to receive a payout of the number of Performance Units/Shares earned by the Participant over the Performance Period, to be determined as a function of the extent to which the corresponding performance objectives or other vesting provisions have been achieved. After the grant of a Performance Unit/Share, the Administrator, in its sole discretion, may reduce or waive any performance objectives or other vesting provisions for such Performance Unit/Share.
- (e) Form and Timing of Payment of Performance Units/Shares. Payment of earned Performance Units/Shares will be made as soon as practicable after the expiration of the applicable Performance Period. The Administrator, in its sole discretion, may pay earned Performance Units/Shares in the form of cash, in Shares (which have an aggregate Fair Market Value equal to the value of the earned Performance Units/Shares at the close of the applicable Performance Period) or in a combination thereof.
- (f) <u>Cancellation of Performance Units/Shares</u>. On the date set forth in the Award Agreement, all unearned or unvested Performance Units/Shares will be forfeited to the Company, and again will be available for grant under the Plan.
- 11. Leaves of Absence/Transfer Between Locations. Unless the Administrator provides otherwise, vesting of Awards granted hereunder will be suspended during any unpaid leave of absence. A Participant will not cease to be an Employee in the case of (i) any leave of absence approved by the Company or (ii) transfers between locations of the Company or between the Company, its Parent, or any Subsidiary. For purposes of Incentive Stock Options, no such leave may exceed three (3) months, unless reemployment upon expiration of such leave is guaranteed by statute or contract. If reemployment upon expiration of a leave of absence approved by the Company is not so guaranteed, then six (6) months following the first (1st) day of such leave any Incentive Stock Option held by the Participant will cease to be treated as an Incentive Stock Option and will be treated for tax purposes as a Nonstatutory Stock Option.

#### 12. Outside Director Limitations.

- (a) <u>Cash-Settled Awards</u>. No Outside Director may be granted, in any fiscal year of the Company, cash-settled Awards with a grant date fair value (determined in accordance with U.S. generally accepted accounting principles) of more than \$1,500,000, increased to \$3,000,000 in connection with his or her initial service.
- (b) Stock-Settled Awards. No Outside Director may be granted, in any fiscal year of the Company, stock-settled Awards with a grant date fair value (determined in accordance with U.S. generally accepted accounting principles) of more than \$1,500,000, increased to \$3,000,000 in connection with his or her initial service.
- 13. <u>Transferability of Awards</u>. Unless determined otherwise by the Administrator, an Award may not be sold, pledged, assigned, hypothecated, transferred, or disposed of in any manner other than by will or by the laws of descent or distribution and may be exercised, during the lifetime of the Participant, only by the Participant. If the Administrator makes an Award transferable, such Award will contain such additional terms and conditions as the Administrator deems appropriate.
  - 14. Adjustments; Dissolution or Liquidation; Merger or Change in Control.
- (a) Adjustments. In the event that any dividend or other distribution (whether in the form of cash, Shares, other securities, or other property), recapitalization, stock split, reverse stock split, reorganization, merger, consolidation, split-up, spin-off, combination, repurchase, or exchange of Shares or other securities of the Company, or other change in the corporate structure of the Company affecting the Shares occurs, the Administrator, in order to prevent diminution or enlargement of the benefits or potential benefits intended to be made available under the Plan, will adjust the number and class of Shares that may be delivered under the Plan and/or the number, class, and price of Shares covered by each outstanding Award, and the numerical Share limits in Section 3 of the Plan.
- (b) <u>Dissolution or Liquidation</u>. In the event of the proposed dissolution or liquidation of the Company, the Administrator will notify each Participant as soon as practicable prior to the effective date of such proposed transaction. To the extent it has not been previously exercised, an Award will terminate immediately prior to the consummation of such proposed action.
- (c) <u>Change in Control</u>. In the event of a merger of the Company with or into another corporation or other entity or a Change in Control, each outstanding Award will be treated as the Administrator determines, including, without limitation, that each Award be assumed or an equivalent option or right substituted by the successor corporation or a Parent or Subsidiary of the successor corporation. The Administrator will not be required to treat all Awards similarly in the transaction.

In the event that the successor corporation does not assume or substitute for the Award, the Participant will fully vest in and have the right to exercise all of his or her outstanding Options and Stock Appreciation Rights, including Shares as to which

such Awards would not otherwise be vested or exercisable, all restrictions on Restricted Stock and Restricted Stock Units will lapse, and, with respect to Awards with performance-based vesting, all performance goals or other vesting criteria will be deemed achieved at one hundred percent (100%) of target levels and all other terms and conditions met. In addition, if an Option or Stock Appreciation Right is not assumed or substituted in the event of a Change in Control, the Administrator will notify the Participant in writing or electronically that the Option or Stock Appreciation Right will be exercisable for a period of time determined by the Administrator in its sole discretion, and the Option or Stock Appreciation Right will terminate upon the expiration of such period.

For the purposes of this subsection (c), an Award will be considered assumed if, following the Change in Control, the Award confers the right to purchase or receive, for each Share subject to the Award immediately prior to the Change in Control, the consideration (whether stock, cash, or other securities or property) received in the Change in Control by holders of Common Stock for each Share held on the effective date of the transaction (and if holders were offered a choice of consideration, the type of consideration chosen by the holders of a majority of the outstanding Shares); provided, however, that if such consideration received in the Change in Control is not solely common stock of the successor corporation or its Parent, the Administrator may, with the consent of the successor corporation, provide for the consideration to be received upon the exercise of an Option or Stock Appreciation Right or upon the payout of a Restricted Stock Unit, Performance Unit or Performance Share, for each Share subject to such Award, to be solely common stock of the successor corporation or its Parent equal in fair market value to the per share consideration received by holders of Common Stock in the Change in Control.

Notwithstanding anything in this Section 14(c) to the contrary, an Award that vests, is earned or paid-out upon the satisfaction of one or more performance goals will not be considered assumed if the Company or its successor modifies any of such performance goals without the Participant's consent; provided, however, a modification to such performance goals only to reflect the successor corporation's post-Change in Control corporate structure will not be deemed to invalidate an otherwise valid Award assumption.

(d) <u>Outside Director Awards</u>. With respect to Awards granted to an Outside Director that are assumed or substituted for, if on the date of or following such assumption or substitution the Participant's status as a Director or a director of the successor corporation, as applicable, is terminated other than upon a voluntary resignation by the Participant (unless such resignation is at the request of the acquirer), then the Participant will fully vest in and have the right to exercise Options and/or Stock Appreciation Rights as to all of the Shares underlying such Award, including those Shares which would not otherwise be vested or exercisable, all restrictions on Restricted Stock and Restricted Stock Units will lapse, and, with respect to Awards with performance-based vesting, all performance goals or other vesting criteria will be deemed achieved at one hundred percent (100%) of target levels and all other terms and conditions met.

#### 15. Tax.

- (a) <u>Withholding Requirements</u>. Prior to the delivery of any Shares or cash pursuant to an Award (or exercise thereof) or such earlier time as any tax withholding obligations are due, the Company will have the power and the right to deduct or withhold, or require a Participant to remit to the Company, an amount sufficient to satisfy federal, state, local, foreign or other taxes (including the Participant's FICA obligation) required to be withheld with respect to such Award (or exercise thereof).
- (b) Withholding Arrangements. The Administrator, in its sole discretion and pursuant to such procedures as it may specify from time to time, may permit a Participant to satisfy such tax withholding obligation, in whole or in part by (without limitation) (a) paying cash, (b) electing to have the Company withhold otherwise deliverable cash or Shares having a Fair Market Value equal to the minimum statutory amount required to be withheld, or (c) delivering to the Company already-owned Shares having a Fair Market Value equal to the minimum statutory amount required to be withheld. The Fair Market Value of the Shares to be withheld or delivered will be determined as of the date that the taxes are required to be withheld.
- (c) Compliance With Code Section 409A. Awards will be designed and operated in such a manner that they are either exempt from the application of, or comply with, the requirements of Code Section 409A such that the grant, payment, settlement or deferral will not be subject to the additional tax or interest applicable under Code Section 409A, except as otherwise determined in the sole discretion of the Administrator. The Plan and each Award Agreement under the Plan is intended to meet the requirements of Code Section 409A and will be construed and interpreted in accordance with such intent, except as otherwise determined in the sole discretion of the Administrator. To the extent that an Award or payment, or the settlement or deferral thereof, is subject to Code Section 409A the Award will be granted, paid, settled or deferred in a manner that will meet the requirements of Code Section 409A, such that the grant, payment, settlement or deferral will not be subject to the additional tax or interest applicable under Code Section 409A.

- 16. No Effect on Employment or Service. Neither the Plan nor any Award will confer upon a Participant any right with respect to continuing the Participant's relationship as a Service Provider with the Company, nor will they interfere in any way with the Participant's right or the Company's right to terminate such relationship at any time, with or without cause, to the extent permitted by Applicable Laws.
- 17. <u>Date of Grant</u>. The date of grant of an Award will be, for all purposes, the date on which the Administrator makes the determination granting such Award, or such other later date as is determined by the Administrator. Notice of the determination will be provided to each Participant within a reasonable time after the date of such grant.
- 18. <u>Term of Plan</u>. Subject to Section 22 of the Plan, the Plan, as amended and restated, will become effective upon the Effective Date, subject to stockholder approval at the 2024 Annual General Meeting. It will continue in effect for a term of ten (10) years from the date adopted by the Board, unless terminated earlier under Section 19 of the Plan.
  - 19. Amendment and Termination of the Plan.
    - (a) Amendment and Termination. The Administrator may at any time amend, alter, suspend or terminate the Plan.
- (b) <u>Stockholder Approval</u>. The Company will obtain stockholder approval of any Plan amendment to the extent necessary and desirable to comply with Applicable Laws.
- (c) Effect of Amendment or Termination. No amendment, alteration, suspension or termination of the Plan will impair the rights of any Participant, unless mutually agreed otherwise between the Participant and the Administrator, which agreement must be in writing and signed by the Participant and the Company. Termination of the Plan will not affect the Administrator's ability to exercise the powers granted to it hereunder with respect to Awards granted under the Plan prior to the date of such termination.
  - 20. Conditions Upon Issuance of Shares.
- (a) <u>Legal Compliance</u>. Shares will not be issued pursuant to the exercise of an Award unless the exercise of such Award and the issuance and delivery of such Shares will comply with Applicable Laws and will be further subject to the approval of counsel for the Company with respect to such compliance.
- (b) <u>Investment Representations</u>. As a condition to the exercise of an Award, the Company may require the person exercising such Award to represent and warrant at the time of any such exercise that the Shares are being purchased only for investment and without any present intention to sell or distribute such Shares if, in the opinion of counsel for the Company, such a representation is required.
- 21. <u>Inability to Obtain Authority</u>. The inability of the Company to obtain authority from any regulatory body having jurisdiction or to complete or comply with the requirements of any registration or other qualification of the Shares under any state, federal or foreign law or under the rules and regulations of the Securities and Exchange Commission, the stock exchange on which Shares of the same class are then listed, or any other governmental or regulatory body, which authority, registration, qualification or rule compliance is deemed by the Company's counsel to be necessary or advisable for the issuance and sale of any Shares hereunder, will relieve the Company of any liability in respect of the failure to issue or sell such Shares as to which such requisite authority, registration, qualification or rule compliance will not have been obtained.
- 22. Stockholder Approval. The Plan will be subject to approval by the stockholders of the Company at the 2024 Annual Meeting of Stockholders. If stockholder approval of the Plan is not obtained at the 2024 Annual Meeting of Stockholders, then any Award granted on or following the Effective Date will be forfeited. In accordance with New York Stock Exchange Listing Rule 303A.08, no Shares underlying Awards granted on or after the Effective Date shall be issued until stockholder approval is obtained. Such stockholder approval will be obtained in the manner and to the degree required under Applicable Laws.

#### 23. Forfeiture Events.

(a) All Awards under the Plan will be subject to recoupment under the Company's current Compensation Recovery Policy and any clawback policy that the Company is required to adopt pursuant to the listing standards of any national securities exchange or association on which the Company's securities are listed or as is otherwise required by the Dodd-Frank Wall Street Reform and Consumer Protection Act or other Applicable Laws. In addition, the Administrator may impose such other clawback, recovery or recoupment provisions in an Award Agreement as the Administrator determines necessary or appropriate, including but not limited to a reacquisition right regarding previously acquired Shares or other cash or property. Unless this Section 23(a) is specifically mentioned and waived in an Award Agreement or other document, no recovery of compensation under a clawback

policy or otherwise will be an event that triggers or contributes to any right of a Participant to resign for "good reason" or "constructive termination" (or similar term) under any agreement with the Company or a Subsidiary, or Parent of the Company.

(b) The Administrator may specify in an Award Agreement that the Participant's rights, payments, and benefits with respect to an Award will be subject to reduction, cancellation, forfeiture, or recoupment upon the occurrence of specified events, in addition to any otherwise applicable vesting or performance conditions of an Award. Such events may include, but will not be limited to, termination of such Participant's status as Service Provider for cause or any specified action or inaction by a Participant, whether before or after such termination of service, that would constitute cause for termination of such Participant's status as a Service Provider.

## APPENDIX B RECONCILIATION OF SELECTED GAAP TO NON-GAAP FINANCIAL MEASURES

The following table reconciles our financial results reported in accordance with accounting principles generally accepted in the United States ("GAAP") to non-GAAP financial results.


		Twelve Months Ended December 31,		
	2023	2022		
GAAP gross profit	\$3,630,281	\$2,675,696		
GAAP gross margin	61.9%	61.1%		
Stock-based compensation expense	12,789	9,688		
Intangible asset amortization	23,457	25,374		
Non-GAAP gross profit	\$3,666,527	\$2,710,758		
Non-GAAP gross margin	62.6%	61.9%		
GAAP income from operations	\$2,257,249	\$1,527,106		
GAAP operating margin	38.5%	34.9%		
Stock-based compensation expense	296,756	230,934		
Intangible asset amortization	33,437	33,650		
Acquisition-related costs <sup>(1)</sup>	_	4,691		
Legal settlement <sup>(2)</sup>	16,000	_		
Non-GAAP income from operations	\$2,603,442	\$1,796,381		
Non-GAAP operating margin	44.4%	41.0%		

<sup>(1)</sup> Represents costs associated with business combinations, which primarily include retention bonuses, and professional and consulting fees.

## NON-GAAP EXECUTIVE INCENTIVE PLAN ("INCENTIVE PLAN") PERFORMANCE METRICS IN COMPENSATION DISCUSSION AND ANALYSIS

We use certain non-GAAP financial performance metrics in our Incentive Plan, as described on page 55.

<sup>(2)</sup> In the quarter ended December 31, 2023, we agreed to pay \$16 million to settle an intellectual property dispute and we recorded this amount to general and administrative expenses.



### **UNITED STATES** SECURITIES AND EXCHANGE COMMISSION Washington, D.C. 20549

		FORM 10-K		
(Mark One)				
For the fiscal year ended December 31,	, 2023	Or TO SECTION 13 OR 15(d) OF TH		
		Commission file number: 001-36468		
		ISTA NETWORKS, I		
Delawa	re		20-1751121	
(State or other jur incorporation or o	isdiction of rganization) ( (Registr	5453 Great America Parkway Santa Clara, California 95054 (Address of principal executive offices (408) 547-5500 rant's telephone number, including ar	(I.R.S. Employer Identification Numb s) ea code)	
Title of each clas	SS	Trading Symbol(s)	Name of each exchange on	which registered
Common Stock, \$0.0001	par value	ANET	New York Stock Ex	xchange
	Securities re	gistered pursuant to Section 12(g) of t	he Act: None	
Indicate by check mark if the registrant	is a well-known se	asoned issuer, as defined in Rule 405 of	the Securities Act. Yes 🗵 No	о 🗆
Indicate by check mark if the registrant	is not required to f	ile reports pursuant to Section 13 or Sec	tion 15(d) of the Exchange Act.	Yes □ No ⊠
Indicate by check mark whether the reg preceding 12 months (or for such shorter pe 90 days. Yes $\boxtimes$ No $\square$	gistrant (1) has filed riod that the registr	all reports required to be filed by Sectionant was required to file such reports), a	on 13 or 15(d) of the Securities Exand (2) has been subject to such the	schange Act of 1934 during the filing requirements for the past
S-T (§232.405 of this chapter) during the pre	ceding 12 months (		rant was required to submit such f	files). Yes 🗵 No 🗍
Indicate by check mark whether the reg growth company. See the definitions of "larg Exchange Act.	gistrant is a large ac e accelerated filer,"	celerated filer, an accelerated filer, a no "accelerated filer," "smaller reporting of	n-accelerated filer, a smaller repo company" and "emerging growth	orting company, or an emerging company" in Rule 12b-2 of the
Large accelerated filer	$\boxtimes$		Accelerated f	filer
Non-accelerated filer			Smaller repor	rting company
			Emerging gro	owth company
If an emerging growth company, indic revised financial accounting standards provide		if the registrant has elected not to use tion 13(a) of the Exchange Act. $\Box$	the extended transition period for	or complying with any new or
Indicate by check mark whether the re financial reporting under Section 404(b) of ti		report on and attestation to its managen Act (15 U.S.C. 7262(b)) by the registere		
If securities are registered pursuant to reflect the correction of an error to previously		ne Act, indicate by check mark whether atements. $\square$	the financial statements of the r	registrant included in the filing
Indicate by check mark whether any of of the registrant's executive officers during the		ions are restatements that required a record pursuant to §240.10D-1(b).		compensation received by any
Indicate by check mark whether the reg	gistrant is a shell con	mpany (as defined in Rule 12b-2 of the I	Exchange Act). Yes 🗌 No 🗵	]
	ing and non-voting	common equity held by non-affiliates on mpleted second fiscal quarter) based on	of the registrant was approximate the closing price of the registrar	ely \$40.8 billion as of June 30, nt's common stock on the New

On February 7, 2024, 312,633,612 shares of the registrant's common stock were outstanding.

conclusive determination for other purposes.

#### DOCUMENTS INCORPORATED BY REFERENCE

Portions of the registrant's definitive Proxy Statement relating to its 2024 Annual Meeting of Stockholders to be filed pursuant to Regulation 14A within 120 days after the registrant's fiscal year end of December 31, 2023 are incorporated by reference into Part III of this Annual Report on Form 10-K.

### ARISTA NETWORKS, INC.

### TABLE OF CONTENTS

		Page
PART I Item 1.	Business	1
Item 1A.	Risk Factors	14
Item 1B.	Unresolved Staff Comments	46
Item 1C.	Cybersecurity	46
Item 2.	Properties	47
Item 3.	Legal Proceedings	48
Item 4.	Mine Safety Disclosures	48
PART II		
Item 5.	Market for Registrant's Common Equity, Related Stockholder Matters and Issuer Purchases of Equity Securities	49
Item 6.	[Reserved]	50
Item 7.	Management's Discussion and Analysis of Financial Condition and Results of Operations	51
Item 7A.	Quantitative and Qualitative Disclosures About Market Risk	63
Item 8.	Financial Statements and Supplementary Data	64
Item 9.	Change in and Disagreements With Accountants on Accounting and Financial Disclosure	99
Item 9A.	Controls and Procedures	99
Item 9B.	Other Information	100
Item 9C.	Disclosure Regarding Foreign Jurisdictions that Prevent Inspections	100
PART III		
Item 10.	Directors, Executive Officers, and Corporate Governance	101
Item 11.	Executive Compensation	101
Item 12.	Security Ownership of Certain Beneficial Owners and Management and Related Stockholder Matters	101
Item 13.	Certain Relationships and Related Transactions and Director Independence	101
Item 14.	Principal Accountant Fees and Services	101
PART IV		
Item 15.	Exhibits and Financial Statement Schedules	102
Item 16.	Form 10-K Summary	104
	Signatures	105

#### SPECIAL NOTE REGARDING FORWARD-LOOKING STATEMENTS

This Annual Report on Form 10-K, including the sections entitled "Business," "Risk Factors," and "Management's Discussion and Analysis of Financial Condition and Results of Operations," contains forward-looking statements within the meaning of Section 27A of the Securities Act of 1933, as amended, and Section 21E of the Securities Exchange Act of 1934, as amended, which statements involve substantial risks and uncertainties. The words "believe," "may," "will," "potentially," "likely" "estimate," "continue," "anticipate," "intend," "could," "would," "should", "project," "plan," "predict," "expect", the negative of any of these words and similar expressions that convey uncertainty of future events or outcomes are intended to identify forward-looking statements.

These forward-looking statements include, but are not limited to, statements concerning the following:

- our ability to maintain an adequate rate of revenue growth and our future financial performance, including our
  expectations regarding our revenue, cost of revenue, gross profit or gross margin and operating expenses;
- our belief that the networking market is rapidly evolving and has a significant potential opportunity for growth;
- our business plan and our ability to effectively manage our growth;
- our ability to expand our leadership position in the networking industry and to develop new products and expand our business into new markets such as the AI Ethernet switching, campus workspace, enterprise data center and security markets;
- our ability to satisfy the requirements for networking solutions and to successfully anticipate technological shifts and market needs, including the impact of artificial intelligence, innovate new products, rapidly develop new features and applications, and bring them to market in a timely manner;
- our ability to fulfill our customers' orders despite supply chain delays, access to key commodities or technologies or geopolitical events that impact our manufacturers or their suppliers such as the recent U.S. trade wars, the Russia-Ukraine and Israel-Hamas conflicts, the Houthi attacks on marine vessels in the Red Sea or the impact of global pandemics such as the global coronavirus ("COVID-19") pandemic;
- our ability to identify, complete and realize the benefits of recent and future acquisitions of, or investments in, complementary companies, products, services or technologies;
- costs associated with defending intellectual property infringement and other claims and the potential outcomes of such disputes, such as any claims discussed in "Legal Proceedings";
- our ability to retain and increase sales to existing customers and attract new customers, including large customers;
- our ability to expand our business domestically and internationally;
- the effects of increased competition in our market and our ability to compete effectively;
- the budgeting cycles and purchasing practices of customers, including large customers who may receive lower pricing
  terms due to volume discounts or who may elect to re-assign allocations to multiple vendors based upon specific
  network roles or projects;
- the growth and buying patterns of our large customers and resulting volatility in our customer concentration in which large bulk purchases may or may not occur in certain quarters or may be deferred into future quarters or cancelled due to adjustments in their capital expenditure forecasts;
- the deferral or cancellation of orders by customers, warranty returns or delays in acceptance of our products;
- our ability to further penetrate our existing customer base and sell more complex and higher-performance configurations of our products;
- our belief that increasing channel leverage will extend and improve our engagement with a broad set of customers;
- our plans to continue to expand our sales force, marketing activities and relationships with channel, technology and system-level partners;
- our ability to scale our operational and manufacturing capacity;
- our plans to invest in our research and development;
- our ability to timely and effectively scale and adapt our existing technology;
- the benefits realized by our customers in their use of our products and services including lower total cost of ownership;
- our ability to detect breaches of our cybersecurity systems or other security breaches;
- the effects of seasonal and cyclical trends on our results of operations;
- our relationships with and expectations concerning third parties, including, but not limited to our large customers, suppliers, distributors, systems integrators, channel partners and value-added resellers;
- the attraction and retention of qualified employees and key personnel;
- our ability to maintain, protect and enhance our brand and intellectual property;
- economic and industry trends;
- estimates and estimate methodologies used in preparing our financial statements;
- future trading prices of our common stock;
- our belief that we have adequately reserved for uncertain tax positions;
- the impact of global economic and political conditions that introduce instability into the U.S. and other economies;

- the impact of climate change and natural disasters;
- the impact of global and domestic tax reform;
- the impact of tariffs imposed by the U.S. on goods from other countries and tariffs imposed by other countries on U.S. goods; and
- our belief that our existing cash and cash equivalents together with cash flow from operations will be sufficient to meet our working capital requirements and our growth strategies for the foreseeable future.

These forward-looking statements are subject to a number of risks, uncertainties and assumptions, including those described in the section titled "Risk Factors" and elsewhere in this Annual Report on Form 10-K. Moreover, we operate in a very competitive and rapidly changing environment, and new risks emerge from time to time. It is not possible for our management to predict all risks, nor can we assess the impact of all factors on our business or the extent to which any factor, or combination of factors, may cause actual results to differ materially from those contained in any forward-looking statements we may make. In light of these risks, uncertainties and assumptions, the forward-looking events and circumstances discussed in this Annual Report on Form 10-K may not occur and actual results could differ materially and adversely from those anticipated or implied in the forward-looking statements. You should not rely upon forward-looking statements as predictions of future events.

The forward-looking statements made in this Annual Report on Form 10-K relate only to events as of the date on which the statements are made. We undertake no obligation to update any forward-looking statements made in this Annual Report on Form 10-K to reflect events or circumstances after the date of this Annual Report on Form 10-K or to reflect new information or the occurrence of unanticipated events, except as required by law. We may not actually achieve the plans, intentions or expectations disclosed in our forward-looking statements and you should not place undue reliance on our forward-looking statements. Our forward-looking statements do not reflect the potential impact of any future acquisitions, mergers, dispositions, joint ventures or investments we may make.

#### PART I

#### Item 1. Business

Arista Networks is an industry leader in data-driven, client to cloud networking for large data center, campus and routing environments. Arista's platforms deliver availability, agility, automation, analytics and security through an advanced network operating stack. Since Arista's inception, our founders have reimagined cloud networks for performance, scale and programmability with a focus on differentiating in three ways: uncompromising quality, advanced open and standards-based technology and a robust quality assurance capability built on a suite of automated diagnostics.

At the core of Arista's platform is Arista's Extensible Operating System (EOS®), a modernized publish-subscribe state-sharing networking operating system. Arista EOS, combined with a set of network applications and our Ethernet switching and routing platforms using best of breed merchant silicon, provides customers with a highly competitive and diversified portfolio of products with improved price/performance and time to market.

Our current portfolio of offerings are categorized in the following three product categories:

**Core:** high-speed Data Center and Cloud Networking systems including newer artificial intelligence ("AI") Ethernet switching platforms.

**Cognitive Adjacencies:** campus wired and wireless products and advanced routing systems addressing Core Routing, Edge Routing, Data Center Interconnect (DCI), Multi-cloud and Wide Area Networking (WAN) use cases.

**Network Software and Services:** a suite of value-add software solutions that leverage Arista's EOS to provide advanced end-to-end orchestration, automation, analytics, network monitoring and security.

Since we began shipping our products in 2008, we have experienced rapid growth, and, according to market research in 2023, we have achieved the leadership position in high-speed Ethernet port shipments of 100G and above and the second largest market share in overall data center Ethernet switch ports and revenue. We have been profitable and cash flow positive since 2010.

#### **Our Market Opportunity**

We sell our products through both a direct sales force and channel partners, competing primarily in the high-speed data center Ethernet switching markets for 10 Gigabit Ethernet ("GbE") and above, including the AI Ethernet switching market, the cloud-grade and enterprise routing markets, and the campus wired and wireless markets. In recent years, we have also entered into the Network Monitoring and Network Detection and Response (NDR) security markets through both acquisition and organic development.

#### **Our Customers**

Our customers span a range of industries and geographies, including large cloud customers or hyperscalers, other internet providers, service providers, financial services organizations, government agencies and a cross section of enterprise customers. Over the past five years, we have diversified the types of enterprise customers we sell to and have continued to expand our presence across a wide spectrum of industries including media and entertainment, healthcare, oil and gas, education, manufacturing, industrial, and more. Meta Platforms and Microsoft, two of our cloud end customers, each accounted for more than 10% of our total revenue for the years ended December 31, 2023, and December 31, 2022.

#### **Market Drivers**

#### **Digital Transformation**

Digital transformation is fundamentally changing the way technology is integrated into business operations and as a result how IT infrastructure is built, and applications are delivered across cloud and end-customer environments. The expanded dependency of business operations on the network has increased the complexity of the network and heightened the importance of network availability, predictable performance, open programmability and operational simplicity.

The public cloud leaders pioneered the development of large-scale cloud data centers to meet these growing demands from their users, including business customers. Enterprises now have the option to move applications to the cloud as cloud services are generally easier and more cost effective to deploy, scale and operate than traditional applications. These cloud metrics have become the baseline for performance, cost and efficiency of IT infrastructure investments. Enterprises and service

providers around the world are also now adopting cloud computing technologies and principles to their own non-cloud or hybrid operations in order to achieve similar performance, operational efficiencies and cost reductions.

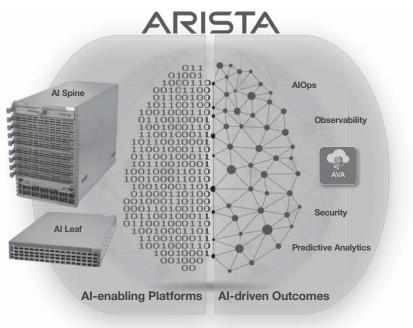
Arista addresses our customers' requirements through our approach to network architecture, our platforms and our software. Our comprehensive R-series and X-series switching and routing portfolios running the highly programmable EOS, transform networks with simplified and scalable architectures across multiple use-cases.

#### **Artificial Intelligence (AI)**

The expansion of generative AI computing and distributed applications is further pushing the boundary of predictable scale and performance in the network. A common characteristic of these AI workloads is that they are both data and compute intensive. A typical AI workload involves large sparse matrix computations, distributed across hundreds or thousands of processors (CPU, GPU, TPU, etc.) with intense computations for a period of time and requires a high-bandwidth, scalable, lossless network in order to service these workloads.

Arista's AI strategy is based on achieving two key objectives. Arista first offers to customers the Arista Autonomous Virtual Assist ((AVA<sup>TM</sup>)) using natural processing language to provide AI assisted outcomes for security and observability. Arista also provides network switching products intended to provide a robust interconnect that seamlessly links GPUs, compute and storage to deliver fast job completion time for training and generative AI workloads.

An overview of our AI enabled solutions is shown below:



As a proud founding member, Arista is committed to leading the Ultra Ethernet Consortium (UEC) to achieve scalable and efficient remote memory access, implemented with enhanced packet spraying, flexible ordering, and modern congestion control algorithms.

#### **Hybrid Work**

In the post-pandemic world, the traditional "campus" has been redefined and the boundaries between the office, home, teleworker and user have converged. At the same time, the proliferation and sophistication of devices that connect the campus, such as smart devices, security cameras and Internet of Things ("IoT"), has grown dramatically. The challenge lies in successfully transitioning the existing siloed campus into a data-driven, distributed campus model with a common experience, while addressing the growing security and availability needs.

Arista's campus portfolio was driven by customers desiring the same quality and operational efficiency available from EOS and CloudVision® throughout their entire enterprise network. We entered the campus market with a diverse portfolio of modular and fixed form factor Campus spine switches, Power-over-Ethernet (PoE) switches, and WiFi access points based on

EOS and managed through CloudVision. We continue to expand our campus portfolio to offer the advantages of EOS across the entire enterprise network. Most recently, we have added incremental Enterprise WAN products as well as embedded NDR security sensors into our campus switches to address more of the security challenges that face campus administrators.

#### **Zero Trust Networking Security**

Today, a zero trust networking approach to security is paramount for organizations looking to build a robust cybersecurity program. Irrespective of which device, application, or user is accessing an enterprise resource, zero trust focuses on complete visibility and control over all activity on the network.

Arista's zero trust networking principles, based on NIST 800-207, help customers address this challenge with three cornerstones: visibility, continuous diagnostics, and enforcement. The Arista NDR platform delivers continuous diagnostics for the entire enterprise threat landscape, processes countless points of data, senses abnormalities or threats, and reacts if/when warranted.

#### **Limitations of Traditional Enterprise Data Center and Campus Networks**

The introduction of large scale, highly complex, public cloud environments and the digital transformation of end customer business models meant that the traditional ways of building networks were no longer adequate to meet the needs of customers for the deployment and provision of cloud applications and more recently generative AI applications, and new innovations were needed to push network performance forward.

Historically, most common network designs were rigidly hierarchical, based on a 3-tiered model developed in the early days of the internet for sparse north/south traffic patterns. This model was limited in the number of devices that could be connected to a network and introduced many points of congestion as customers tried to scale the solution. As more applications move to the cloud, network connections must scale, and the increased east/west traffic must be managed without congestion.

In addition, the switches and routers used to build these tiered networks were based on proprietary, application-specific integrated circuits ("ASICs") that historically underperformed when measured against Moore's Law and operating systems that lacked the openness and programmability necessary to automate and effectively manage these networks. As demand for scale and performance increased, the end-user experience was degraded, operational costs increased, and the host cost-per-connection increased.

Similarly, traditional enterprise networks have been mired in complexity, proprietary features and architectures, custom ASICs, siloed designs, and fragile software offerings built up over the previous three decades. Because of this, operating a legacy network is riddled with challenges; critical outages that cause risk-averse behaviors, labor-intensive rollouts that impede business initiatives, limited visibility that prevent problem detection and isolation, and overall lack of automation and uniformity that results in inefficiency. In addition, there had historically been little or no attempt to address the needs of building and operating a network infrastructure at massive, cloud scale. As a result, as enterprises moved applications to the cloud and implemented hybrid and multi-cloud strategies, there have been insufficient solutions that could configure, deploy, automate, and manage these scaled and dispersed resources.

In the post-pandemic world, enterprise campus wired and wireless networks must cope with an ever increasing number of endpoint IoT devices and remote work locations that require users to be connected from virtually anywhere. Campus administrators have sought to address the resulting increased network complexities and bottlenecks through the adoption of a myriad of platforms, operating systems, proprietary features and network management tools. Coupled with the explosive growth of IoT and the requirement for remote workloads, the operational costs of managing these complexities have become prohibitive.

Visibility is a critical component to a more efficient cloud-like network. Being able to capture what a network is 'thinking' or 'doing' is the basis for true network automation and analytics. Legacy networking has long suffered from limitations in network visibility largely due to inefficient polling mechanisms that only provide a limited subset of data. As a result, the operators of legacy networks have been essentially blinded when it comes to true network insight.

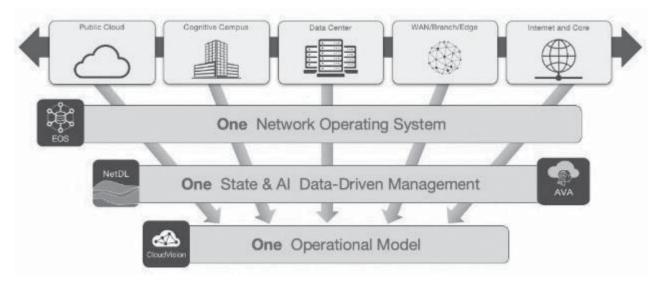
#### **Our Data-Driven Cloud Networking Solutions**

Our cloud networking innovations started with pioneering a modern software platform, Arista EOS, which provides switching, routing, state-streaming and telemetry functions across all Arista platforms. EOS established a new standard in networking for large-scale cloud operators, opened the door to the widespread adoption of merchant silicon hardware in

networks, and provided dramatic decreases in deployment and operating costs while delivering high reliability for cloud customers, service providers, enterprises, and more.

The Arista EOS network stack architecture provides a foundation for consolidation of streamed device state, telemetry, packet, flow, alert, sensor and third-party data into an aggregated Network Data Lake (Arista EOS NetDL<sup>TM</sup>). Arista EOS NetDL consolidates diverse datasets required for effectively applying AI/Machine Learning (ML) methods in Network Operations (NetOps) and Security Operations (SecOps) environments, and it presents a single application programming interface ("API") surface for access to network and network-related data for enhancing Arista and third-party applications.

An overview of our cloud networking solutions is shown below:



The key benefits of our cloud networking solutions are as follows:

#### Capacity, Performance and Scale

Our data-driven cloud networking platforms enable data center networks to scale to hundreds of thousands of physical servers and millions of virtual machines with the least number of switching tiers. We achieve this by leveraging standard protocols, non-blocking switch architectures and EOS to meet the scale requirements of cloud computing. We architect active-active Layer 2 and Layer 3 network topologies to enable customers to build extremely large and resilient networks.

Emerging capabilities including recent developments related to AI will continue to place increased demands on networking infrastructure. Arista's strategic commitment to using merchant silicon is also a key competitive differentiator for Arista in addressing these capacity demands. Merchant silicon not only provides the best price/performance available but allows Arista to bring next generation platforms to market early allowing customers to benefit from Moore's Law.

#### Availability

Networks are only useful when they are available. Arista's modular EOS architecture and software testing innovations provide features and network designs that keep the network available even during maintenance and upgrades. EOS publish-subscribe architecture provides self-healing resiliency through live patching, upgrades, fault isolation and containment and graceful process restart to reduce maintenance windows and allow for intelligent insertion and removal of network elements.

#### Openness and Programmability

Customers demand open, standards-based networking that avoids vendor lock-in and enables third-party integration to support best in-class technology ecosystems. Arista EOS, built on Linux, features open standard protocols, such as Border Gateway Protocol ("BGP") and Ethernet VPN ("EVPN"), offering interoperable solutions. Our well-structured set of APIs and EOS Software Development Kit ("SDK") as well as multiple DevOps integrations, enable enterprises to automate networking provisioning without manual intervention. EOS also natively supports Ansible, CFEngine, Chef, Puppet, virtual network orchestration applications and third party management tools.

#### **Visibility**

Monitoring network performance in real time is a core need for current and next-generation architectures to run dependably. Arista EOS and CloudVision bring a modern approach to network telemetry and a replacement for legacy polling mechanisms. CloudVision Analytics engines and CloudVision Telemetry Apps leverage the state streaming infrastructure of EOS and NetDL to give Arista customers an unprecedented level of visibility into their network operations.

Arista EOS also supports multiple telemetry tracers that bring deeper workload-level visibility by integrating with distributed applications like big data, cloud, container and virtualized environments.

#### Security

Arista focuses on building security into the networking layers through features native to EOS, such as segmentation and encryption, as well as NDR powered by AI. Arista's zero trust networking principles, based on NIST 800-207, help customers address security challenges with three cornerstones: visibility, continuous diagnostics, and enforcement. The Arista NDR platform delivers continuous diagnostics for the entire enterprise threat landscape, processes countless points of data, senses abnormalities or threats, and reacts if necessary.

#### Operational Efficiency

Automation is critical to delivering operational efficiency and Arista has taken the lessons learned from building large public clouds and engineered network automation into our CloudVision management platform. CloudVision eliminates burdensome manual tasks so organizations can become more agile in making changes to network infrastructure. Fewer manual configurations enable faster time to service and improved availability for our customers. Our open APIs enable standards-based integration with third-party tools as well, supporting additional automation capabilities.

#### Total Cost of Ownership

We believe our programmable, scalable leaf-spine architectures, combined with our applications, significantly reduce networking costs when compared to legacy network designs, enabling faster time to service and improved availability. Our automation tools reduce the operational costs of provisioning, managing and monitoring a data center network and speed up service delivery. Our tools provide visibility into complex network environments without the need for additional data collection equipment.

#### **Cognitive Campus Workspace**

Arista's Cognitive campus is based on a data driven architecture and offers consistent, unified management across the campus edge for wired and wireless networks as well as integrated security & proactive network assurance. Our Cognitive Campus Networking solutions are based on three capabilities:

*Universal Cloud Network (UCN)* - Offered as an alternative to brittle, proprietary solutions from legacy vendors, Arista UCN is an open, standards-based design focusing on data-driven control principles. Arista's Spline<sup>TM</sup> architecture, 7300 Series spine switches, 720/750 Series POE leaf switches, and Wi-Fi platforms consolidate campus layers into simpler topologies that reduce costs and improve reliability.

Cognitive Operations - The Cognitive management features built into the Arista CloudVision rely on NetDL to collect real time streaming telemetry from across the campus network and automates many critical IT functions. These features provide real time visibility into the state of the network including traffic flows. CloudVision's AI-enabled AVA leverages data from NetDL for AI/ML-driven outcomes, helping to detect anomalies in the network, identify root causes and offer recommendations for mitigation. The Wi-Fi access points in conjunction with CloudVision also provide proactive network assurance to monitor end user experience without the need for an overlay network.

Zero-trust Network Security - Securing the Campus requires a built-in approach to network segmentation, encryption, device compliance and auditing, as well as service integration with Arista's security partners. Arista delivers these capabilities through EOS and CloudVision AVA. Arista campus leaf switches have an integrated AVA sensor that enables the access layer to provide Arista NDR capability without the complexity and cost of additional network monitoring devices. Arista's Macro Segmentation Service Group (MSS-G) provides a simpler, standards-based approach to segmenting traffic in the campus that is more flexible than other proprietary solutions. We believe Arista's Wireless Intrusion Prevention Service (WIPS) provides strong security while eliminating false positives.

#### **Our Competitive Strengths**

We believe the following strengths will allow us to maintain and extend our technology leadership position in datadriven cloud networking and next-generation data center and campus workspace Ethernet products:

**Purpose-Built Cloud Networking Platform -** We have developed a highly scalable cloud networking platform that uses software to address the needs of large-scale cloud companies, cloud service providers, and large enterprises, including AI, virtualization, big data and low-latency applications. As a result, our cloud networking platform does not have the inherent limitations of legacy network architectures.

**Broad and Differentiated Portfolio** - Using multiple merchant silicon architectures, we deliver switches, capable of routing, with industry-leading capacity, low latency, port density and power efficiency, and have innovated in areas such as deep packet buffers, highly available modular hardware, and reversible cooling options. Our broad portfolio has allowed us to offer customers products that best match their specific requirements.

Single Binary Image Software - The single binary image of EOS software allows us to maintain feature consistency across our entire product portfolio and enables us to introduce new software innovations into the market that become available to our entire installed base without a "forklift upgrade" (i.e., a broad upgrade of the data center infrastructure).

**Rapid Development of New Features and Applications -** Our highly modular EOS software has allowed us to rapidly deliver new features and applications while preserving the structural integrity and quality of our network operating system. We believe our ability to deliver new features and capabilities more quickly than legacy switch/router operators provides us with a strategic advantage given that the requirements in cloud and next-generation data center and campus networking continue to evolve rapidly.

Deep Understanding of Customer Requirements - We have developed close working partnerships with many of our largest customers that provide us with insights into their needs and future requirements. This has allowed us to develop and deliver products to the market that meet customer demands and expectations as well as to rapidly grow sales to existing customers.

Strong Management and Engineering Team with Significant Data Center Networking Expertise - Our management and engineering team consists of networking veterans with extensive data center and campus networking expertise. Our Chief Executive Officer and Chairperson, Jayshree Ullal, has over 40 years of networking expertise from silicon to systems companies, and Kenneth Duda, our Founder, Chief Technology Officer and Director, leads our software development team including EOS. Our technical team also includes highly experienced leaders such as Hugh Holbrook, our Chief Development Officer, who leads our platform driven software engineering, and Andy Bechtolsheim, our Founder and Chief Architect, who was previously a founder and chief system architect at Sun Microsystems.

Significant Technology Lead - We believe that our networking technology represents a fundamental advance in networking software. Our EOS software is a key cloud networking software stack that is state-driven and a result of tremendous research and development efforts.

#### **Our Products and Technology**

Our portfolio of products and technology consists of Core Data Center/Cloud/AI Switching Products, Adjacent Campus and Routing Products and Network Software and Services.

#### **Extensible Operating System (EOS)**

The core of our cloud networking platform is our data-driven operating system, EOS, which runs on top of standard Linux and offers programmability at all layers of the stack. System state and data are stored in EOS and maintained in a highly efficient, centralized system database where data is accessed via an automated publish/subscribe model. This distinct design principle provides module independence, self-healing resiliency, and multi-process software stability.

We have continued to evolve the EOS software stack transforming the centralized EOS network database into a multimodal, multi-tenant, capable data lake. The EOS NetDL<sup>TM</sup> unifies the multiple data types gathered in a network and allows for external data ingestion and enrichment. NetDL<sup>TM</sup> aggregates data from systems, platforms, and services enabling smoother operations between NetOps, CloudOps, and DevOps operators.

EOS is packaged as a perpetual license on Arista hardware platforms, virtualized EOS (vEOS) for production or simulations use cases or containerized EOS (cEOS) for flexible platform support including third-party hardware.

#### Core Datacenter/Cloud/AI

Arista offers one of the broadest product portfolios of data-driven, high-speed, cloud and datacenter Ethernet switches. Built on top of the superior quality and openness of Arista EOS, we deliver high performance, industry-leading capacity, ultra-low latency, feature rich, and powerful efficient solutions for customers building and operating cloud networks. Our core switching portfolio contains both fixed and modular form factors, varying port configurations and densities, and options in power delivery all driven by customer requirements.

Arista also provides solutions for compute, GPU and storage interconnects in driving AI/ML workloads, leveraging its IP/Ethernet switches to deliver unparalleled performance and scalability. With the exponential growth of AI applications, the need for standardized transport like Ethernet becomes paramount, enabling a power-efficient interconnect while overcoming the complexities of traditional approaches. The 7800R AI spine and 7060X AI leaf switches, coupled with Arista's EOS innovations such as AI Analyzer along with optimal load balancing solutions offer compelling solutions for contemporary AI applications and deployment.

We continue to innovate with every generation of switching platforms. Most recently, Arista has brought to market the Arista 7800R AI Spine and the 7060 AI Leaf to address the demanding scale and performance requirements driven by large-scale AI networks. We also continue to be innovative in areas concerning deep packet buffer architectures, virtual output queuing, non-disruptive upgrades, embedded optics and next-generation optics, reversible cooling and overall system power efficiency.

#### **Cognitive Adjacencies**

#### Cognitive Campus Switching

Arista's Cognitive Campus switching products, powered by EOS, offer consistent, unified management across the campus edge for wired and wireless networks as well as integrated security & proactive network assurance. Our campus products include the Arista 7300 Series spine/SplineTM, 720/750 Series POE switches, and a broad range of indoor and outdoor Cognitive Wi-Fi Access Points.

#### Cloud-Grade Routing

Arista's Cloud-Grade Routing platforms, powered by EOS, combine high performance routing, high port density, deep buffers, integrated DWDM and wirespeed encryption. Our 7280R3 Universal Leaf and 7500R3 and 7800R3 Universal Spine platforms serve a variety of use cases including high speed multi-cloud connect, Data Center Interconnect (DCI), controller-based traffic engineering, peering, business VPNs, core routing and Secure Enterprise edge routing.

#### WAN Routing System

Arista's new 5000 Series of WAN Routing System, powered by EOS, offers high performance and scale to meet enterprise modern WAN edge and aggregation requirements. The 5000 Series supports 1/10/100GbE interfaces and flexible network modules while delivering from 5Gb to over 50Gb of bidirectional encrypted traffic with high VRF and tunnel scale.

#### **Networking Software and Services**

#### **CloudVision**

CloudVision is Arista's modern, multi-domain management platform that leverages cloud networking principles to deliver a simplified end-to-end network operations experience for our Enterprise market. Unlike traditional domain-specific management solutions, CloudVision enables consistent zero touch network operations across data center, campus wired and wireless, routing interconnect and multi-cloud networks helping to break down the complexity of siloed management approaches.

CloudVision is built on Arista's NetDL architecture and leverages real-time network state to provide an abstraction of the physical network to a broader, network-wide perspective allowing for a more efficient approach for several operational and network telemetry capabilities.

CloudVision's cloud-native architecture gives customers a choice to consume CloudVision as a subscription service or an on-premise licensed appliance.

#### Arista A-Care Services

We have designed our customer support offerings, Arista A-Care Services, to provide our customers with high levels of support. Our global team of support engineers engages directly with client IT teams and is always available over e-mail, by phone or through our website.

We offer multiple service options that allow our customers to select the product replacement service level that best meets their needs. We stock spare parts in over 200 locations around the world through our third-party logistics suppliers. All our service options include unlimited access to bug-fixes, new-feature-releases, online case management and our community forums.

#### DANZ Monitoring Fabric (DMF)

DANZ Monitoring Fabric (DMF) is a next-generation network packet broker (NPB) architected for pervasive, organization-wide visibility and security, delivering multi-tenant monitoring-as-a-service. Leveraging Arista's high-performance and versatile Ethernet switch platforms with DMF, IT operators can pervasively monitor all user, device/IoT and application traffic (north-south and east-west) by gaining complete visibility into physical, virtual and container environments. Deep hop-by-hop visibility, predictive analytics, contextual insights and scale-out packet capture, integrated through a single dashboard, enables simplified network performance monitoring (NPM) and SecMon workflows for real-time and historical context across production data centers, enterprise campus/branch and 4G/5G mobile networks. DMF switch licenses are sold as subscription licenses.

#### Arista Guardian Network Identity (AGNI)

To overcome the new security challenges and the explosion of clients in today's perimeter-less enterprise networks, Arista delivers a novel AI-driven network Identity service, Arista Guardian for Network Identity (AGNI) to connect the network, users, and devices across remote and geographically dispersed locations. Based on Arista's flagship CloudVision, the new AGNI platform brings scale, simplicity, and security across users, their associated endpoints, and IoT devices. AGNI integrates with Arista NDR and other third-party XDR and EDR solutions for post-admission control functionality. AGNI is sold as subscription licenses.

#### Arista's AI-driven Network Detection and Response (NDR)

An AI-driven Security Platform, powered by AVA<sup>TM</sup>, Arista NDR analyzes billions of network communications to autonomously discover, profile and classify every device, user, and application across perimeter, core, IoT, and cloud networks. Based on this deep understanding of the attack surface, the platform then detects threats to and from these entities, while providing the context necessary to respond rapidly.

The analysis begins with AVA Sensors that span the network and perform deep packet inspection. These sensors are available in a variety of form factors: physical hardware, virtual, cloud-based, and now also incorporated into Arista campus switches. Arista NDR licenses are sold as a subscription license.

#### **CloudEOS**<sup>TM</sup>

CloudEOS is Arista's multi-cloud and cloud-native networking solution supporting autonomic operation to deliver an enterprise-class, highly secure, and reliable networking experience for any cloud. As part of the Arista EOS and CloudVision product family, it delivers consistent segmentation, automation, telemetry, provisioning and troubleshooting for the enterprise edge, WAN, campus, data center and multiple public and private clouds. To provide a scalable and automated network experience, CloudEOS integrates with Arista CloudVision to simplify the operator's experience of interconnecting and managing multi-cloud, cloud-native and on-premises enterprise networks.

CloudEOS is designed for consumption on Amazon AWS, Microsoft Azure, and Google public clouds via their marketplace and service catalogs, and it is also available as a cloud-native instance for deployment in Kubernetes clusters.

Our portfolio of products and technology consists of our Core Data Center/Cloud Switching Products, our Adjacent Campus and Routing Products and our Network Software and Services.

#### Sales and Marketing

We market and sell our products through our direct sales force and in partnership with our channel partners, including distributors, value-added resellers, systems integrators and original equipment manufacturer ("OEM") partners. We also sell in conjunction with various technology partners. To facilitate channel coordination and increase productivity, we have created a partner program, the Arista Partner Program, to engage partners who provide value-added services and extend our reach into the

marketplace. Authorized training partners perform technical training of our channel partners and end customers. Our partners commonly receive an order from an end customer prior to placing an order with us, and we confirm the identification of the end customer prior to accepting such orders. Our partners generally do not stock inventory received from us.

Our sales organization is supported by systems engineers with deep technical expertise and responsibility for pre-sales technical support and solutions engineering for our customers, systems integrators, OEMs, and channel partners. In general, the personnel in our sales organization are formed into teams, and each team is responsible for a geographical territory, has responsibility for a number of major direct end-customer accounts or has assigned accounts in a specific vertical market. A pool of shared channel sales and marketing representatives also supports these teams.

Our marketing activities consist primarily of technology conferences, webinars, web marketing, trade shows, product demonstrations, seminars and events, public relations, analyst relations, demand generation and direct marketing to build our brand, increase end-customer awareness, communicate our product advantages and generate qualified leads for our field sales force and channel partners.

#### Seasonality

We operate on a December 31st year end and typically have lower sequential quarter over quarter revenue growth in the first quarter of each fiscal year, often followed by stronger sequential revenue growth in the ensuring quarters. We believe that this seasonality results from a number of factors, including the procurement, budgeting and deployment cycles of many of our customers. The effects of recent supply chain disruptions and our rapid growth may have reduced the impact of seasonal or cyclical factors that might otherwise have influenced our business and broader industry performance. If our growth rates slow, seasonal or cyclical variations in our operations may become more pronounced over time and may materially affect our business, financial condition, results of operations and prospects. In addition, any supply chain shortages and manufacturing disruptions that result in extended lead times may impact our ability to manufacture and ship products to our customers in a timely manner, which may disrupt typical seasonal trends.

#### **Research and Development**

Our success relies on the timely enhancement of existing products and the development of new solutions and features to address changing customer needs and technological advancements. Our in-house engineering personnel are responsible for the development, testing, documentation, support and release of our products. We have a highly skilled team of software and hardware engineers with extensive experience in wired and wireless networking technologies, network protocols, network security, operating systems, programming languages, compilers, databases, hardware system design, Field-Programmable Gate Array programming, high-speed signal integrity, and other related technologies.

Our research and development strategy focuses on advancing our core products and expanding into new markets while maintaining high product quality. We are focusing research and development efforts in (1) adapting EOS for new silicon architectures, especially to support the unique requirements of AI workloads; (2) adding or enhancing EOS control plane and management plane functionality; (3) expanding our CloudVision management stack with enhanced automation, provisioning, monitoring, and security capabilities; (4) building related services, such as NDR and Network Access Control (NAC); (5) improving the security and scalability of our software development infrastructure and software supply chain; and (6) maintaining high product quality throughout. We have dedicated significant time and resources in test automation, ensuring high test pass rates, and working with our support group whenever customers experience technical defects in our products. Collaboration with customers and other industry leaders is integral to our approach, though uncertainties persist regarding the successful development and market acceptance of emerging technologies. Looking ahead, we plan to continue to invest in resources to conduct our research and development efforts to evolving and extending our portfolio's capabilities, ensuring our products continue to address dynamic market needs and solidify our industry leadership.

#### **Manufacturing**

We subcontract the manufacturing of all our products to various contract manufacturers. Our primary manufacturing partners are Jabil Inc., Sanmina Corporation, Flex Ltd. and Foxconn Hon Hai. This approach allows us to reduce our costs, manufacturing overhead and inventory position and allows us to adjust more quickly to changing end-customer demand. We require all our manufacturing locations to be ISO-9001 certified. We have four direct fulfillment facilities worldwide to hold finished goods inventory, perform product transformations, and install our EOS software to ship to customers and partners.

Our contract manufacturing partners procure the majority of the components needed to build our products and assemble our products according to our design specifications. This allows us to leverage the purchasing power of our contract

manufacturing partners. We retain complete control over the bill of materials, test procedures and quality assurance programs. Our personnel work closely with our partners and review on an ongoing basis the forecasts, inventory levels, processes, capacity, yields and overall quality. Our contract manufacturing partners procure components and assemble our products based on our demand forecasts. These forecasts represent our estimates of future demand for our products based upon historical trends and analyses from our sales and product management functions as adjusted for overall market conditions. For example, when industry-wide supply chain shortages resulted in extended lead times for components, we were required to extend the time horizon of our demand forecasts and increase our purchase commitments for long lead time components.

Our products rely on key components, including merchant silicon, integrated circuit components and power supplies purchased from a limited number of suppliers, including certain sole source providers. We may also see increased consolidation among our component suppliers. Generally, neither we nor our contract manufacturers have a written agreement with these component providers to guarantee the supply of the key components used in our products, nor do we have exclusive rights to such key components, and our suppliers could suffer shortages, delay shipments, prioritize shipments to other vendors, increase prices or cease manufacturing such products or selling them to us at any time. The supply of components may also be adversely affected by geopolitical conditions such as international trade wars like the U.S. trade war with China, the Houthi attacks on marine vessels in the Red Sea, and the impact of public health epidemics like COVID-19.

Our product development efforts also depend upon continued collaboration with our key suppliers, including our merchant silicon vendors such as Broadcom and Intel. As we develop our product roadmap and continue to expand our relationships with these and other merchant silicon vendors, it is critical that we work in tandem with our key merchant silicon vendors to ensure that their silicon includes improved features and that our products take advantage of such improved features. This enables us to focus our development resources on software core competencies and to leverage the investments made by merchant silicon vendors to achieve cost-effective solutions.

Once the completed products are manufactured and tested, our contract manufacturing partners ship them to various direct fulfillment facilities in the United States, the Netherlands and Singapore for final configuration, quality-control inspection and shipment to our distribution partners and customers. After the products are shipped to our customers, our products are installed by the customers or by third-party service providers such as system integrators or value-added resellers on their behalf.

#### Competition

The markets in which we compete are highly competitive and characterized by rapidly changing technology, changing end-customer needs, evolving industry standards, frequent introductions of new products and services and industry consolidation. We expect competition to intensify in the future as the market for cloud and AI networking expands and existing competitors and new market entrants introduce new products or enhance existing products.

The data center and campus networking markets have been historically dominated by Cisco, with competition also coming from other large network equipment and system vendors, including Nvidia, Extreme Networks, Dell/EMC, Hewlett Packard Enterprise and Juniper Networks. Most of our competitors and some strategic alliance partners have made acquisitions and/or have entered into or extended partnerships or other strategic relationships to offer more comprehensive product lines, including cloud networking solutions. For example, Broadcom has acquired VMWare and Hewlett Packard Enterprises has entered into an agreement to acquire Juniper Networks.

With the emergence of AI networking, new competitive technologies may enter the market to address the requirements of AI clusters. Ethernet, today, faces competition from both InfiniBand (IB) and NV Link interconnects for back-end AI networking clusters. IB has traditionally been used in supercomputer clusters due to its high reliability, low latency and high bandwidth. Both IB and NV Link are often sold as part of a vertical solution along with the GPUs from Nvidia.

We also face competition from other companies and new market entrants, current technology partners and customers who may acquire or develop network switches and cloud service solutions for internal use and/or to broaden their portfolio of products to market and sell to customers. Some of these competitors are developing networking products based on off-the-shelf or commoditized hardware technology, or "white box" hardware, particularly where a customer's network strategy seeks to emphasize deployment of such product offerings or adopt a disaggregated approach to the procurement of hardware and software. Customers may also increase their adoption of networking solutions based upon open-source network operating systems that may be provided for free and used either on "white box" or proprietary hardware. The entrance of new competitors into our markets or the increased adoption of these new technology solutions or consumption models may cause downward

pricing pressures, result in lost sales or otherwise have a material adverse effect on our business, prospects, financial condition and operating results.

In the NDR market, our Arista NDR offerings compete with other network security vendors including Cisco, DarkTrace, and ExtraHop. In the network packet broker (NPB) market, Arista DANZ Monitoring Fabric (DMF) competes with Gigamon, Keysight, Cisco, Netscout, AVIZ networks and other network monitoring software providers.

Our relationships with our strategic alliance partners or suppliers may also shift as industry dynamics change. If strategic alliance partners acquire or develop competitive products or services, our relationship with those partners may be adversely impacted, which could lead to more variability to our results of operations and impact the pricing of our solutions.

The principal competitive factors applicable to our products include:

- breadth of product offerings and features;
- reliability and product quality;
- ease of use;
- pricing;
- total cost of ownership, including automation, monitoring and integration costs;
- performance and scale;
- programmability and extensibility;
- interoperability with other products;
- ability to be bundled with other vendor offerings;
- · product availability and shipment lead times; and
- quality of service, support and fulfillment.

We believe our products compete favorably with respect to these factors. Our EOS software offers high reliability, integrates with existing network protocols and is open and programmable. We believe the combination of EOS, a set of network applications and our 1/2.5/5/10/25/40/50/100/200/400/800 Gigabit Ethernet platforms make our offering highly competitive for both cloud and enterprise data centers. However, many of our competitors have greater name recognition, longer operating histories, larger sales and marketing budgets and resources, broader distribution and established relationships with channel partners and end customers, greater access to larger customer bases, greater customer support resources, greater manufacturing resources, the ability to leverage their sales efforts across a broader portfolio of products, the ability to leverage purchasing power when purchasing subcomponents, the ability to bundle competitive offerings with other products and services, the ability to develop their own silicon chips, the ability to set more aggressive pricing policies, lower labor and development costs, greater resources to make acquisitions, larger intellectual property portfolios and substantially greater financial, technical, research and development or other resources.

#### **Intellectual Property**

Our success and ability to compete depend substantially upon our core technology and intellectual property. We rely on patent, trademark and copyright laws, trade secret protection and confidentiality agreements with our employees, customers, resellers, systems integrators, manufacturers, and others to protect our intellectual property rights. We file U.S and foreign patent applications to protect our intellectual property and believe that the duration of our issued patents is adequate relative to the expected lives of our products. Patents generally have a duration of twenty years from filing. The remaining duration on the individual patents in our patent portfolio varies.

We cannot assure that any of our patent applications will result in the issuance of a patent or whether the examination process will result in patents of valuable breadth or applicability. In addition, any patents that may be issued may be contested, circumvented, found unenforceable or invalidated, and we may not be able to prevent third parties from infringing upon them. We also license software from third parties for integration into our products, including open-source software and other software available on commercially reasonable terms. We own a number of trademarks in the U.S. and other jurisdictions, and Arista, EOS, and CloudVision are among our core trademarks.

We control access to and use of our software, technology and other proprietary information through internal and external controls, including contractual protections with employees, contractors, customers and partners. Our software is protected by U.S. and international copyright, patent and trade secret laws. Despite our efforts to protect our software, technology and other proprietary information, unauthorized parties may still copy or otherwise obtain and use our software, technology and other proprietary information. In addition, we intend to expand our international operations, and effective patent, copyright, trademark and trade secret protection may not be available or may be limited in foreign countries.

Our industry is characterized by the existence of a large number of patents and frequent claims and related litigation regarding patent and other intellectual property rights. If we become more successful, we believe that competitors will be more likely to try to develop products that are similar to ours and that may infringe our proprietary rights. It may also be more likely that competitors or other third parties will claim that our products infringe their proprietary rights. In particular, large and established companies in our industry have extensive patent portfolios and are regularly involved in both offensive and defensive litigation. From time to time, third parties, including certain of these large companies and non-practicing entities, may assert patent, copyright, trademark and other intellectual property rights against us, our channel partners or our end customers, whom our standard license and other agreements obligate us to indemnify against such claims.

Successful claims of infringement by a third-party, if any, could prevent us from distributing certain products or performing certain services, require us to expend time and money to develop non-infringing solutions or force us to pay substantial damages, royalties or other fees. We cannot assure that we do not currently infringe, or that we will not in the future infringe, upon any third-party patents or other proprietary rights.

#### **Human Capital Management**

At Arista, we seek to maintain an environment that is open, diverse and inclusive, and where our people feel valued, included and accountable. One of our key principles is always doing the right thing for our employees. We are committed to maintaining the highest level of professional and ethical standards in the conduct of our business around the world. As of December 31, 2023, we employed approximately 4,023 full-time employees worldwide. None of our employees are represented by unions. We consider our relationship with our employees to be good and have not experienced significant interruptions of operations due to labor disagreements.

#### Diversity and Equal Employment

We seek to maintain an environment that is open, diverse and inclusive, and where our employees feel valued. We believe that diverse and inclusive teams enhance individual and company performance and help us attract and retain the best talent available. We strive to build an inclusive culture that encourages, supports and celebrates the diverse voices of our employees. As part of the Arista way, we believe in treating peers with respect, mentoring individuals and developing teams for overall success.

We are proud to be an S&P 500 company with both a female CEO and CFO. We were also recognized by Comparably in 2023 amongst the Top 50 best large companies for diversity and Top 100 best large companies for happiness, work-life balances as well as compensation. 50% of our board of directors are women or underrepresented minorities. We are also continuing to make progress towards building diversity in the workspace. In 2023, the percentage of our employee population that were women or underrepresented minorities increased compared to 2022. We offer mentorship opportunities to our employees facilitated by our Women@Arista employee resource group. In addition, we support under-represented employee affinity organizations and actively recruit from historically black colleges and universities, women's colleges and Hispanic/Latinx and African-American professional societies and job fairs.

We affirm the principle of equal employment opportunity without regard to any protected characteristic, including but not limited to race, religion, national origin, color, gender, age, disability, pregnancy, marital status, ancestry, military status or sexual orientation. We practice and promote such policies in all locations as appropriate under applicable law. We affirm this principle of freedom from discrimination in all aspects of the employment relationship from recruitment and hiring, through performance evaluations, compensation and promotions. At Arista, we believe that all employees should be treated with dignity and respect.

#### Health and Safety

We are committed to protecting the health and safety of our employees, visitors, and the public. Our policy is to maintain our facilities and run our business operations in a manner that does not jeopardize the occupational health and safety of employees. We work to provide safe working environments in our operations.

#### Compensation and Benefits

We provide competitive and comprehensive benefit packages that are designed to help and empower employees to make the best decisions for themselves, their family and their lifestyle. Arista offers a broad variety of physical and mental wellness offerings to our global employees in a virtual as well as on-demand format, including fitness classes, webinars on practical wellness takeaways, strategies for stress reduction, financial planning and education, career development and a variety of other topics. In addition, in the United States, we offer our employees an employee stock purchase plan, healthcare and retirement benefits, paid time off and family leave, flexible time away, family planning benefits, backup resources for childcare and elder care, and other employee assistance programs including behavioral health and emotional support assistance. In addition to base salary and benefits, Arista's employees participate in incentive plans that support our organizational philosophy of allowing employees to share in our performance and success. Our executive compensation program is designed to attract, retain, and reward performance and align incentives with achievement of Arista's strategic plan and both short- and long-term operating objectives. Our compensation committee provides oversight of our compensation policies, plans, benefit programs and overall compensation philosophy.

Along with our traditional healthcare benefits, we have created a detailed injury and illness prevention program to better protect employees from occupational risks of injury or illness. We periodically host wellness weeks, whose purpose is to raise awareness on health issues, increase education on preventive medicine and available services and shift employee behavior through interactive activities and live presentations. We also maintain a community employee engagement program, which provides opportunities for our employees to engage in volunteering and community service.

#### Training and Development

Our employees receive periodic training on various topics, including our Code of Ethics and Business Conduct, information security, data privacy, intellectual property, anticorruption, and other topics. In addition, Arista provides extensive training and accreditation opportunities to employees in Sales, Customer Engineering and Software Research and Development roles including our Arista Certified Engineering (ACE) certification program as well as mentorship programs facilitated by our Women@Arista employee resource group. Additional career development content including management training is available through our E-Learning portal to facilitate a culture of lifelong learning. Our engineering teams have the opportunity to further develop their technical skills through our internal Arista PREP Training Program, technical summits, and participation in industry conferences or associations.

We also offer a variety of webinars on physical and mental health, career development and financial wellness topics, fitness classes, and social engagement activities. We also partner with non-profit organizations across the globe to provide volunteer opportunities to our employees.

#### **Available Information**

Our website is located at www.arista.com and our investor relations website is located at investors.arista.com. Our Annual Reports on Form 10-K, Quarterly Reports on Form 10-Q, Current Reports on Form 8-K and amendments to reports filed or furnished pursuant to Sections 13(a) and 15(d) of the Securities Exchange Act of 1934, as amended (the "Exchange Act"), are available free of charge on the Investors portion of our website as soon as reasonably practicable after we electronically file such material with, or furnish it to, the Securities and Exchange Commission (SEC). The SEC maintains an Internet site that contains reports, proxy and information statements, and other information regarding issuers that file electronically with the SEC at www.sec.gov.

Webcasts of our earnings calls and certain events we participate in or host with members of the investment community are on our investor relations website. Additionally, we announce investor information, including news and commentary about our business and financial performance, SEC filings, notices of investor events, and our press and earnings releases, on our investor relations website. Investors and others can receive notifications of new information posted on our investor relations website in real time by signing up for email alerts and RSS feeds. Further corporate governance information, including our corporate governance guidelines, board committee charters, and code of conduct, is also available on our investor relations website under the heading "Governance." The contents of our websites, or information that can be accessed through our websites, are not incorporated by reference into this Annual Report on Form 10-K or in any other report or document we file with the SEC, and any references to our websites are intended to be inactive textual references only.

#### Item 1A. Risk Factors

You should consider carefully the risks and uncertainties described below, together with all of the other information in this Annual Report on Form 10-K, which could materially affect our business, financial condition, results of operations and prospects. The risks described below are not the only risks facing us. Risks and uncertainties not currently known to us or that we currently deem to be immaterial may also materially affect our business, financial condition, results of operations and prospects.

#### **Risk Factors Summary**

Our business is subject to numerous risks and uncertainties. These risks include, but are not limited to, the following:

#### Risks Related to Our Business and Industry

- large purchases by a limited number of customers represent a substantial portion of our revenue;
- adverse economic conditions, continuing uncertain economic conditions or reduced information technology and network infrastructure spending may adversely affect our business;
- some key components in our products come from sole or limited sources of supply and increases the risk of supply shortages, extended lead times or supply changes;
- our revenue and revenue growth rates are volatile and may decline or not meet our or our investor's expectations;
- our results of operations may vary significantly from period to period and can be unpredictable;
- the networking market is rapidly evolving;
- failure to successfully carry out new products and service offerings and expand into adjacent markets could adversely
  impact our business;
- we expect our gross margins to vary over time and may be adversely affected by numerous factors;
- we face intense competition and industry consolidation;
- we are subject to risks associated with the expansion of our international sales and operations;
- we face risks associated with the investments in and acquisitions of complementary companies, products or technologies;
- seasonality and industry cyclicality may cause fluctuations in our revenue;
- fluctuations in currency exchange rates could adversely affect our business;
- failure to raise additional capital on favorable terms could harm our business.

#### **Risks Related to Customers and Sales**

- inability to attract new large customers or sell additional products and services to our existing customers could adversely affect our revenue growth;
- sales of our switches generate most of our product revenue;
- large customers require more favorable terms;
- inability to increase market awareness or acceptance of our new products and services may adversely affect our revenue;
- sales prices of our products and services may decrease;
- sales cycles can be long and unpredictable;
- inability to offer high quality support and services could adversely affect our business;
- declines in maintenance renewals by customers could harm our business;
- indemnification provisions under our standard sales contracts could expose us to losses;
- · we rely on distributors, systems integrators and value-added resellers to sell our products;
- sales to government entities are subject to a number of challenges and risks;
- we are exposed to the credit risk of our channel partners and some of our end customers.

#### Risks Related to Products and Services

- product quality problems, defects, errors or vulnerabilities could harm our business;
- failure to anticipate technological shifts could harm our business;
- our products must interoperate with operating systems, software applications and hardware that is developed by others.

#### Risks Related to Supply Chain and Manufacturing

- managing the supply of our products and product components is complex;
- we depend on third-party manufacturers to build our products;
- future sales forecasts may be materially inaccurate which could result in incorrect levels of inventory and purchase commitments;
- shipment interruptions or delays could cause our revenue to fall.

#### Risks Related to Intellectual Property and Other Proprietary Rights

- assertions by third parties of intellectual property rights infringement, misappropriation or other violation could harm our business;
- failure to protect or assert our intellectual property rights could harm our competitive position;
- we rely on the availability of licenses to third-party software and other intellectual property;
- failure to comply with licenses to software and other technology could restrict our ability to sell our products;
- risk that our competitors could develop products that are similar to or better than ours because we provide access to our software and selected source code to certain partners.

#### **Risks Related to Litigation**

• we may become involved in litigation that may materially adversely affect us.

#### Risks Related to Cybersecurity and Data Privacy

- defects, errors or vulnerabilities in our products, failure of our products to detect security breaches or incidents, misuse of our products or risks of product liability could harm our business;
- breaches of our cybersecurity systems or other security breaches could degrade our ability to conduct our business
  operations and deliver products and services to our customers, cause vulnerabilities in our products and services or
  subject us to regulatory enforcement actions and or fines or liabilities for damages incurred by our customers or
  partners.

#### Risks Related to Accounting, Compliance, Regulation and Tax

- failure to maintain effective internal control over financial reporting could adversely affect the accuracy and timing of our financial reporting;
- if our critical accounting policies are based on incorrect assumptions, our results of operations could fall below analyst and investor expectations and result in a decline in the market price of our common stock;
- enhanced U.S. tax, tariff, import/export restrictions, Chinese regulations or other trade barriers may negatively affect our business:
- changes in our income taxes, effective tax rate or new tax laws could adversely affect our results;
- failure to comply with government laws and regulations could harm our business;
- issues in the development and use of artificial intelligence, combined with an uncertain regulatory environment, may result in reputational harm, liability, or other adverse consequences to our business operations;
- we are subject to governmental export and import controls that could impair our ability to compete in international markets or subject us to liability for violations.
- failure to comply with anti-bribery and anti-corruption laws and anti-money laundering laws, and similar laws, could subject us to penalties and other adverse consequences.

#### Risks Related to Ownership of Our Common Stock

- the trading price of our common stock has been and may continue to be volatile and the value of your investment could decline;
- any future decisions to reduce or discontinue repurchasing our common stock pursuant to our stock repurchase programs could cause the market price of our common stock to decline;
- sales of substantial amounts of our common stock could reduce the market price of our common stock;
- insiders have substantial control over us;
- · our charter documents and Delaware law could discourage takeover attempts and lead to management entrenchment.

#### **General Risks**

- inability to hire, retain, train and motivate qualified personnel and senior management could cause our business to suffer:
- earthquakes, fire, power outages, floods, health epidemics and other catastrophic events could harm our business;
- we have not paid dividends in the past and do not intend to pay dividends for the foreseeable future.

#### Risks Related to Our Business and Industry

We expect large purchases by a limited number of customers to continue to represent a substantial portion of our revenue, and any loss, delay, decline or other change in expected purchases could result in material quarter-to-quarter fluctuations of our revenue or otherwise adversely affect our results of operations.

Historically, large purchases by a relatively limited number of customers have accounted for a significant portion of our revenue. We have experienced unpredictability in the timing of orders from these large customers primarily due to the time

it takes these customers to evaluate, test, qualify and accept our products, the overall complexity of these large orders and changes in demand patterns specific to these customers, including reductions in or changes in mix of capital expenditures by these customers and the impact of cost reduction and other efficiency efforts by these customers. For example, sales to our end customers Microsoft and Meta Platforms in fiscal 2023 and 2022 collectively represented 39% and 42% of our total revenue, respectively, whereas sales to Microsoft in fiscal 2021 amounted to 15% of our revenue and sales to Meta Platforms in fiscal 2021 represented less than 10% of our revenue. This variability in customer concentration has been linked to the timing of new product deployments, and spending cycles with these customers, and we expect continued variability in our customer concentration and timing of sales on a quarterly and annual basis. In addition, we typically provide pricing discounts to large customers, which reduces gross margins for the period in which such sales occur.

As a consequence of the concentrated nature of our customer base and their purchasing behavior, our quarterly revenue and results of operations have fluctuated from quarter to quarter and are difficult to estimate. Changes in the business requirements or focus, upgrade cycles, vendor selection, project prioritization, manner in which spending allocations are assigned among multiple vendors based upon specific network roles or projects, financial prospects, lack of growth of our large customers, capital resources and expenditures or purchasing behavior and deceleration in spending of these customers could significantly decrease our sales to such customers or could lead to delays, reductions or cancellations of planned purchases of our products or services. In addition, an increased focus on the deployment of AI enabled solutions by these customers has accelerated the need for advanced technology offerings including some offerings from potential new market entrants. This prioritization of AI related infrastructure investment has come in conjunction with the announcement of various cost reduction measures by such customers, including optimization and increased efficiency in non-AI related capital expenditures. In some instances, such measures have had, and may continue to have, an impact on certain current or future projects and have reduced our visibility to customer demand, increased our risk of excess and obsolescence charges on existing products, and may result in reductions in future demand and negatively impact our revenue, financial condition, business or prospects.

Moreover, because our sales are based primarily on purchase orders, our customers may cancel, delay, reduce or otherwise modify their purchase commitments with little or no notice to us. For example, due to manufacturing and supply chain disruptions resulting in increased lead times, customers had placed orders based on longer planning horizons. These customers may decide to delay or cancel such orders for any reason, including changes in their IT investment priorities, if economic conditions worsen or their financial performance, condition or prospects deteriorate. This limited visibility regarding our customers' product needs or changes in those needs, the timing and quantity of which could vary significantly, requires us to rely on estimated demand forecasts to determine how much material to purchase and product to manufacture. Our failure to accurately forecast demand combined with extended supplier lead times on some newer technologies, can lead to product shortages which could lead to delays in fulfilling current and future purchase orders that can impede production by our customers and harm our customer relationships. Further, if we are unable to reduce our lead times, customers may also cancel existing orders or reduce future orders. In the event of any cancellations or reductions of orders, or any reductions in future demand, we may not have enough time to reduce operating expenses to mitigate the effect of the lost revenue on our business, and in addition, could incur increased excess and obsolete inventory-related charges, all of which could materially affect our operating results.

We may be unable to sustain or increase our revenue from our large customers, grow revenue with new or other existing customers at the rate we anticipate or at all, or offset a decline or discontinuation of concentrated purchases by our larger customers with purchases by new or existing customers. These customers could reduce their spending levels or otherwise could choose to divert all or a portion of their business with us to one of our competitors, re-assign spending allocations, increase their adoption of "white box" solutions and open-source network operating systems, demand pricing concessions for our services, or require us to provide enhanced services that increase our costs. Moreover, the AI market is new and customers continue to evaluate their opportunity in this market, and the potential demand for AI Ethernet switches may not develop as anticipated or at all. If these factors drive some of our large customers to cancel all or a portion of their business relationships with us, the growth in our business and the ability to meet our current and long-term financial forecasts may be materially impacted. We expect that such concentrated purchases will continue to contribute materially to our revenue for the foreseeable future and that our results of operations may fluctuate materially as a result of such larger customers' buying patterns. In addition, we may see consolidation of our customer base, such as among Internet companies and cloud service providers, which could result in the loss of customers. The loss of such customers, or a significant delay or reduction in their purchases, including reductions or delays due to customer departures from recent buying patterns, or an unfavorable change in competitive conditions could materially harm our business, financial condition, results of operations and prospects.

Adverse economic conditions, continuing uncertain economic conditions or reduced information technology and network infrastructure spending may adversely affect our business, financial condition, results of operations and prospects.

Our business depends on the overall demand for information technology, network connectivity and access to data and applications. Weak domestic or global economic conditions and continuing economic uncertainty, fear or anticipation of such conditions, a recession, international trade disputes, global pandemics such as the COVID-19 pandemic, or a reduction in information technology and network infrastructure spending or a deterioration of the financial performance, condition or prospects of our customers even if economic conditions improve, could adversely affect our business, financial condition, results of operations and prospects in a number of ways, including longer sales cycles, reduced demand or lower prices for our products and services, higher default rates among our channel partners, reduced unit sales and lower or no growth. While all our markets may be adversely affected by negative macroeconomic conditions, the impact may be particularly significant in our enterprise market where we are seeking to increase our penetration into this market. In addition, the global macroeconomic environment has been negatively affected by, among other things, the uncertainty in the global banking and financial services markets, epidemics, instability in global economic markets, increased U.S. trade tariffs and trade disputes between the U.S., China and other countries, inflationary pressures, higher interest rates, instability in the global credit markets, the impact and uncertainty regarding global central bank monetary policy, instability in the geopolitical environment, the Russia-Ukraine and Israel-Hamas conflicts, the Houthi attacks on marine vessels in the Red Sea, political tensions between Taiwan and China, political demonstrations, and foreign governmental debt concerns which have caused, and are likely to continue to cause, uncertainty and instability in local economies and in global financial markets. A government shutdown or a default by the U.S. government on its debt obligations, or related credit-rating downgrades could also have adverse effects on the broader global economy and contribute to, or worsen, an economic recession. We believe that any extended or renewed economic disruptions or deterioration in the global economy could have an adverse impact to our liquidity or to our current and projected business operations, financial condition or results of operations. For example, if banks or other financial institutions with whom we have banking relationships or whose corporate bonds are held in our marketable securities investment portfolio, enter receivership or become insolvent in the future, we may be unable to access, and we may lose some of our existing cash, cash equivalents and investments to the extent those funds are not insured or otherwise protected by the FDIC. In addition, in such circumstances we might not be able to timely pay key vendors and others. We regularly maintain cash balances that are not insured or are in excess of the FDIC's insurance limit. Any delay in our ability to access our cash, cash equivalents and investments (or the loss of such funds) or to timely pay key vendors and others could have a material adverse effect on our operations and cause us to need to seek additional capital sooner than planned.

In addition, business disruptions and supply chain and manufacturing disruptions may result in customers delaying or canceling or reprioritizing capital expenditures on information technology and network infrastructure, which may affect the overall demand for our products. Customers may also be placing orders based on longer planning horizons to ensure supply. We also believe that our customers continue to assess the impact of these macroeconomic factors on their businesses and future investment plans, resulting in business uncertainty and a more constrained approach to forecasts and orders. Continuing or worsening economic instability or the deterioration of the financial performance, condition or prospects of our customers could result in a cancellation of, or defaults in the payments for, such orders or otherwise adversely affect spending for IT, network infrastructure, systems and tools, and limit our ability to forecast future demand for our products, which could reduce expected revenue or result in a write-down of excess or obsolete inventory. A downturn or a recession may also significantly affect financing markets, the availability of capital and the terms and conditions of any financing arrangements, including the overall cost of financing as well as the financial health or creditworthiness of our customers. Circumstances may arise in which we need, or desire, to raise additional capital, and such capital may not be available on commercially reasonable terms, or at all.

Because some of the key components in our products come from sole or limited sources of supply, we have entered into significant purchase commitments and are susceptible to supply shortages, extended lead times or supply changes, which could disrupt or delay our scheduled product deliveries to our customers and may result in the loss of sales and customers.

Our products rely on components, including merchant silicon chips, integrated circuit components, printed circuit boards, connectors, custom-tooled sheet metal and power supplies that we purchase, or our contract manufacturers purchase on our behalf from a limited number of suppliers, including certain sole source providers. Generally, we do not have guaranteed supply contracts with our component suppliers, and our suppliers have suffered and could continue to suffer shortages, require longer lead times, delay shipments, prioritize shipments to other vendors, decommit orders, increase prices, impose expedite fees or cease manufacturing such products or selling them to us at any time. Supply of these components worldwide was and could continue to be adversely affected by supply constraints, as well as industry consolidation and geopolitical conditions such as international trade wars like the U.S. trade war with China, the Russia-Ukraine conflict, Israel-Hamas conflict, the Houthi attacks on marine vessels in the Red Sea, and increased political tensions in Russia, Europe or Asia. Such shortages, increased component lead times, reduced allocations of components and decommitments of orders have resulted in and may continue to result in increased component prices, fewer sourcing options, unpredictability of supply, prolonged manufacturing disruptions and increased product lead times, which has impacted and may continue to adversely impact our revenue and gross margins.

Although we have entered into significant purchase commitments to support long-term customer demand, if we are unable to obtain sufficient quantities of any of these components on commercially reasonable terms or in a timely manner, or if we are unable to obtain alternative sources for these components, shipments of our products could be delayed or halted entirely, or we may be required to redesign our products. Any of these events could result in the cancellation of orders, lost sales, reduced gross margins or damage to our customer relationships, which would adversely impact our business, financial condition, results of operations and prospects. Additionally, if our suppliers do not meet their commitments, customers cancel orders or actual demand is less than our demand forecasts, it could result in excess or obsolete inventory, which we would be required to write down to its estimated realizable value, which in turn could result in lower gross margins and operating income. Our operating cash flows have also been and may continue to be negatively impacted by significant component inventories on hand or at our contract manufacturers.

Our reliance on component suppliers also yields the potential for the infringement, misappropriation or other violation of third-party intellectual property rights due to the incorporation of such components into our products. We may not be indemnified by such component suppliers for such infringement, misappropriation or other violation claims. Any litigation for which we do not receive indemnification could require us to incur significant legal expenses in defending against such claims or require us to pay substantial royalty payments or settlement amounts that would not be reimbursed by our component suppliers.

Our product development efforts are also dependent upon the success of our continued collaboration with our key merchant silicon vendors such as Broadcom and Intel. As we develop our product roadmap, we select specific merchant silicon from these vendors for each new product. It is critical that we work in tandem with these vendors to ensure that their silicon includes improved features, that our products take advantage of such improved features, and that such vendors are able to supply us with sufficient quantities on commercially reasonable term to meet customer demand. Reliance on these relationships allows us to focus our research and development resources on our software core competencies while leveraging their investments and expertise. The merchant silicon vendors may not be successful in continuing to innovate, meet deadlines for the release of their products or produce a sufficient supply of their products. Moreover, these vendors may not collaborate with us or may become competitive with us by selling merchant silicon for "white boxes" or other products to our customers.

If our key merchant silicon vendors do not continue to innovate, if there are delays in the release of their products or supply shortages, if they no longer collaborate in such fashion or if such merchant silicon is not offered to us on commercially reasonable terms, our products may become less competitive, our own product launches could be delayed or we may be required to redesign our products to incorporate alternative merchant silicon, which could result in lost sales, reduce gross margins, damage to our customer relationships or otherwise have a material effect on revenue and business, financial condition, results of operations and prospects.

In the event of a shortage or supply interruption from our component suppliers, we may not be able to develop alternate or second sources in a timely manner. Further, long-term supply and maintenance obligations to customers increase the duration for which specific components are required, which may increase the risk of component shortages or the cost of carrying inventory. In addition, our component suppliers change their selling prices frequently in response to market trends, including industry-wide increases in demand, or charge additional fees to expedite orders, and because we do not have contracts with these suppliers or guaranteed pricing, we are susceptible to availability or price fluctuations related to raw materials and components. If we are unable to pass component price increases along to our customers or maintain stable pricing, our gross margins could be adversely affected and our business, financial condition, results of operations and prospects could suffer.

#### Our revenue and our revenue growth rates are volatile and may decline or not meet our or our investors' expectations.

Our revenue growth rates in previous periods may not be indicative of our future performance. We have experienced annual revenue growth rates of 33.8%, 48.6%, 27.2%, and -3.9% in 2023, 2022, 2021 and 2020, respectively. In the future, our revenue growth rates will continue to be volatile due to cyclical trends in our business, and as we become more penetrated in our existing customer base and product markets and look to enter and expand into new markets. In addition, we have experienced supply constraints that have resulted in manufacturing and shipment delays, which have negatively affected the timing of revenue recognition. If these manufacturing and supply chain disruptions recur and/or if we are unable to reduce our lead times it could also result in the cancellation of orders by customers, reduce demand from existing customers in future periods, and increase difficulty in adding new customers. Other factors may also contribute to declines in our growth rates, including changes in demand for our products and services, particularly from our large customers, the deterioration of the financial performance, condition or prospects of our large customers, changes in capital spending by our large customers, increased competition, price sensitivities from our customers to increases in our pricing, our ability to successfully manage our expansion or continue to capitalize on growth opportunities, the maturation of our business, the Russia-Ukraine and Israel-Hamas conflicts, the Houthi attacks on marine vessels in the Red Sea, a potential global economic downturn or recession that would particularly impact our enterprise customers, uncertainty in the global banking and financial service markets and other

general economic and international trade conditions such as political tensions between Taiwan and China and international trade wars involving the U.S. and China and other countries, and our ability to be successful in the AI market and adjacent markets, such as campus switching, WiFi networking markets and network security markets. We have experienced volatility in demand from certain of our large customers, and some of our large customers have announced various cost reduction measures or are considering changing technology roadmaps and priorities including the need for the rapid deployment of AI and related technologies, which have had and could continue to have, an impact on certain current or future projects and have reduced our visibility to demand for these customers, which may result in reductions in overall demand from these customers in future periods and negatively impact our revenue, financial condition, business or prospects. You should not rely on our revenue for any prior quarterly or annual period as an indication of our future revenue or revenue growth. If we are unable to maintain consistent revenue or revenue growth, our business, financial condition, results of operations and prospects could be materially adversely affected, and our stock price could be volatile.

Our results of operations have varied significantly from period to period and are unpredictable and if we fail to meet the expectations of analysts or investors or our previously issued financial guidance, or if any forward-looking financial guidance does not meet the expectation of analysts or investors, the market price of our common stock could decline substantially.

Our results of operations have historically varied from period to period, and we expect that this trend will continue. As a result, you should not rely upon our past financial results for any period as indicators of future performance. Our results of operations in any given period have been and could continue to be influenced by a number of factors, many of which are outside of our control and may be difficult to predict, including:

- general economic conditions, both domestically and in foreign markets, and disruptions in our business and the
  markets due to, among other things, recessionary risks and a global economic downturn, higher interest rates,
  monetary policy shifts, inflationary pressures, supply chain and labor shortages, the recent banking crisis, potential
  disruptions from the Russia-Ukraine and Israel-Hamas conflicts, the Houthi attacks on marine vessels in the Red Sea,
  political tensions between Taiwan and China and international trade wars involving the U.S. and China and other
  countries:
- our inability to fulfill our customers' orders, the cancellation of orders, the reduction in future demand for our products by our customers or increased difficulty in adding new customers due to the unavailability or unpredictable supply of inventory, supply chain delays, access to key commodities or technologies, manufacturing disruptions or other events that impact our manufacturers or their suppliers;
- deferral, reduction or cancellation of orders from customers due to long lead times, announcements by us or other competitors of new products or product enhancements, warranty returns, general economic conditions or other factors;
- our ability to increase sales to existing customers and attract new customers, including large customers;
- the budgeting, sales, implementation and refresh cycles, purchasing practices, technology roadmaps and priorities and buying patterns of customers, including large customers who generally receive lower pricing terms due to volume discounts and who may or may not make large bulk purchases in certain quarters or who may elect to re-assign allocations to multiple vendors based upon specific network roles or projects or who may be placing orders based on longer planning horizons to ensure supply;
- changes in the growth rate of existing or new customers or the deterioration of the financial performance, condition or prospects of existing or new customers, including large customers and service providers, changes in end-customer, distributor or reseller requirements or market needs, and changes in growth rates of the networking market;
- the cost and potential outcomes of existing and future litigation;
- increased expenses resulting from increases in component, production and logistics costs resulting from factors such as global inflationary pressures, shortages in supply for semiconductors, and China's controls on the use of certain products and on the export of metals used in semiconductor manufacturing, or the tariffs imposed by the U.S. on goods from other countries and tariffs imposed by other countries on U.S. goods, including the tariffs implemented by the U.S. government on various imports from China;
- changes in our pricing policies, whether initiated by us or as a result of competition;
- the amount and timing of operating costs and capital expenditures related to the operation and expansion of our business;
- difficulty forecasting, budgeting and planning due to limited visibility into the spending plans of current or prospective customers;
- excess or obsolete inventory resulting in write-downs and charges related to supplier liabilities;
- the inclusion of any acceptance provisions in our customer contracts or any delays in acceptance of those products;

- the actual or rumored timing and success of new product and service introductions by us or our competitors or any
  other change in the competitive landscape of our industry, including consolidation among our competitors or
  customers;
- our ability to successfully expand our business domestically and internationally;
- our ability to increase the size and production of our sales or distribution channel, or any disruption in, or termination of, our sales or distribution channels;
- decisions by potential customers to purchase our networking solutions from larger, more established vendors, white box vendors or their primary network equipment vendors;
- disruptions caused by pandemics, such as the COVID-19 pandemic, and the government restrictions in response to the pandemic;
- insolvency or credit difficulties confronting our customers, which could adversely affect their ability to purchase or
  pay for our products and services, or confronting our key suppliers, including our sole source suppliers, which could
  disrupt our supply chain;
- seasonality or cyclical fluctuations in our markets;
- future accounting pronouncements or changes in our accounting policies;
- our overall effective tax rate, including impacts caused by any reorganization in our corporate structure, any changes in our valuation allowance for domestic deferred tax assets and any new legislation or regulatory developments;
- increases or decreases in our expenses caused by fluctuations in foreign currency exchange rates, as an increasing portion of our expenses are incurred and paid in currencies other than the U.S. dollar;
- · increases in cybersecurity threats, including security threats from state sponsors; and
- other risk factors described in this Annual Report on Form 10-K.

Any one of the factors above or the cumulative effect of several of the factors described above may result in significant fluctuations in our financial and other results of operations and may cause the market price of our common stock to decline. This variability and unpredictability could result in our failure to meet our revenue, gross margins, results of operations or other expectations contained in any forward-looking financial guidance we have issued or the expectations of securities analysts or investors for a particular period. If we fail to meet or exceed such guidance or expectations for these or any other reasons, the market price of our common stock could decline substantially, and we could face costly lawsuits, including securities class action suits. In the past, we have failed to meet investor financial expectations and the market price of our common stock declined.

The networking market is rapidly evolving. If this market does not evolve as we anticipate or our target customers do not adopt our networking solutions, we may not be able to compete effectively, and our ability to generate revenue will suffer.

A substantial portion of our business and revenue depends on the growth and evolution of the networking market, including the evolution of the market for AI networks and the future deployment of Ethernet networking solutions in these AI networks. The market demand for networking solutions has increased in recent years as customers have deployed larger, more sophisticated networks and have increased the use of virtualization and cloud computing. The continued growth of this market will be dependent upon many factors including but not limited to the adoption of and demand for our customers' products and services, the expansion, evolution and build out of our customers' networks, the capacity utilization of existing network infrastructures, changes in the technological requirements for the products and services to be deployed in these networks, the amount and mix of capital spending by our customers, including any changing technology priorities such as the rapid deployment of AI and related technologies, the development of network switches and cloud service solutions by our large customers for internal use, the financial performance and prospects of our customers, the availability of capital resources to our customers, changes in government regulation that could impact networking business models including those regulations related to AI, cybersecurity, privacy, data protection and net neutrality, our ability to provide networking solutions that address the needs of our customers more effectively and economically than those of other competitors or existing technologies and general economic conditions.

In particular, the market for AI applications is new and our customers are continuing to evaluate their opportunity in this market. If the AI market does not develop as anticipated or at all, then the potential demand for AI Ethernet switches may not be realized. Moreover, even if the market for AI applications does develop, the successful adoption of AI Ethernet products will be dependent upon their ability to compete against more established InfiniBand products to address AI networking clusters.

If the networking solutions market including the AI Ethernet market does not develop in the way we anticipate or otherwise experiences a slow-down, if our solutions do not offer benefits compared to competing networking products or if customers do not recognize the benefits that our solutions provide, then our business, financial condition, results of operations and prospects could be materially adversely affected.

We pursue new product and service offerings and expand into adjacent markets, and if we fail to successfully carry out these initiatives, our business, financial condition, or results of operations could be adversely impacted.

We have made substantial investments to develop new products and services and enhancements to existing products through our acquisitions and internal research and development efforts to expand our product offerings and maintain our revenue growth. If we are unable to anticipate technological changes in our industry by introducing new or enhanced products and services in a timely and cost-effective manner or if we fail to introduce products and services that meet market demand, we may lose our competitive position, our products may become obsolete, and our business, financial condition or results of operations could be adversely affected. For example, with our most recently introduced 800 GbE and AI focused Ethernet products, our ability to continue to maintain our competitive position with our customers will depend on our ability to deliver these new products in a timely manner, our customers' acceptance of these products and the growth of the markets that these products serve. In addition, the evaluation, testing and qualification of our new products by our customers may be lengthy and may require contractual acceptance clauses, which could delay our revenue recognition and impact our revenue and deferred revenue balances.

Additionally, from time to time, we invest in expansion into adjacent markets, including campus and WiFi networking, cloud and enterprise routing markets, network security markets and SD-WAN markets. Although we believe these solutions are complementary to our current offerings, we have less experience and a more limited operating history in these markets, and our efforts in this area may not be successful. Expanding our services in existing and new markets and increasing the depth and breadth of our presence imposes significant burdens on our marketing, compliance, and other administrative and managerial resources. Our plan to expand and deepen our market share in our existing markets and possibly expand into additional markets is subject to a variety of risks and challenges. Our success in these new markets depends on a variety of factors, including but not limited to our ability to develop new products, new product features and services that address the customer requirements for these markets, attract a customer base in markets in which we have less experience, compete with new and existing competitors in these adjacent markets, and gain market acceptance of our new products.

Developing our products is expensive, and the investment in product development may involve a long payback cycle. We expect to continue to invest heavily in software development in order to expand the capabilities of our cloud networking platform and introduce new products and features. We expect that our results of operations will be impacted by the timing and size of these investments. These investments may take several years to generate positive returns, if ever.

Additionally, future market share gains may take longer than planned and cause us to incur significant costs. If we are unable to attract new large customers or to sell additional products and services to our existing customers, our revenue growth will be adversely affected, and our revenue could decrease. Difficulties in any of our new product development efforts or our efforts to enter adjacent markets could adversely affect our operating results and financial condition.

#### We expect our gross margins to vary over time and may be adversely affected by numerous factors.

We expect our gross margins to vary over time and the gross margins we have achieved in recent years may not be sustainable and may be adversely affected in the future by numerous factors, including but not limited to pricing pressure on our products and services due to competition, the ability of more fully integrated competitors to bundle their networking products with other products, or utilize proprietary silicon in their products, the mix of sales to large customers who generally receive lower pricing, the mix of products sold, manufacturing-related costs, including costs associated with supply chain sourcing activities, merchant silicon costs, and excess/obsolete inventory charges, including charges for excess/obsolete component inventory held by our contract manufacturers. In addition, other factors that may impact our gross margins over time include the introduction of new products and new business models including the sale and delivery of more software and subscription solutions, entry into new markets or growth in lower margin markets, entry in markets with different pricing and cost structures, pricing discounts given to customers, costs associated with defending intellectual property rights infringement, misappropriation or other violation claims and the potential outcomes of such disputes, increased costs arising from epidemics, changes in distribution channels, increased warranty costs, and our ability to execute our operating plans. In addition, inflationary pressures and shortages have increased and may continue to increase costs for certain materials, components, supplies and services. As a result of cost inflation in our supply chain, we have implemented targeted price increases from time to time. However, these price increases could result in a decrease in demand for our products which would decrease revenue. In addition, business were subject to sustained economic stress or recession, many of the risk factors identified in this risk factors section could be heightened. We determine our operating expenses largely on the basis of anticipated revenue and a high percentage of our expenses are fixed in the short and medium term. As a result, a failure or delay in generating or recognizing revenue could cause significant variations in our operating results and operating margin from quarter to quarter. Failure to sustain or improve our gross margins reduces our profitability and may have a material adverse effect on our business and stock price.

We face intense competition, especially from larger, well-established companies and industry consolidation may lead to further increased competition, which may harm our business, financial condition, results of operations and prospects.

The markets in which we compete, including the markets for data center, campus networking and network visibility and security, are intensely competitive, and we expect competition to increase in the future from established competitors, industry consolidation and new market entrants. This competition has resulted in increased pricing pressure, which could result in reduced profit margins, increased sales and marketing expenses and the loss of market share, any of which would likely harm our business, financial condition, results of operations and prospects.

The data center and campus networking markets have been historically dominated by Cisco, with competition also coming from other large network equipment and system vendors, including Extreme Networks, Dell/EMC, Hewlett Packard Enterprise, Nvidia, Juniper Networks and white box networking vendors. Most of our competitors and some strategic alliance partners have made acquisitions and/or have entered into or extended partnerships or other strategic relationships to offer more comprehensive product lines, including cloud networking solutions and network security. For example, Cisco acquired Acacia Communications, Broadcom acquired Brocade Communications and VMware, Dell acquired Force10 Networks, Hewlett Packard Enterprise recently announced the acquisition of Juniper Networks. This industry consolidation may lead to increased competition and may harm our business. Large system vendors are increasingly seeking to deliver vertically integrated cloud networking solutions to customers that combine cloud-focused hardware and software solutions as an alternative to our products. We expect this trend to continue as companies attempt to strengthen their market positions in an evolving industry and as companies are acquired or are unable to continue operations. Industry consolidation may result in stronger competitors that are better able to compete with us, and this could lead to more variability in our results of operations and could have a material adverse effect on our business, the pricing of our solutions, financial condition, results of operations and prospects.

We also face competition from other companies and new market entrants, including current technology partners, suppliers and customers or other cloud service providers who may acquire or develop network switches and cloud service solutions for internal use and/or to broaden their portfolio of products to market and sell to customers. Some of these competitors are developing networking products based on off-the-shelf or commoditized hardware technology, or "white box" hardware, particularly where a customer's network strategy seeks to emphasize deployment of such product offerings or adopt a disaggregated approach to the procurement of hardware and software. Customers may also increase their adoption of networking solutions based upon open-source network operating systems that may be provided for free and used either on "white box" or proprietary hardware. As new markets emerge like AI, we expect the field to remain intensely competitive. In addition, we have not established broad market awareness or acceptance of our AI Ethernet products that will compete against more established InfiniBand products. Furthermore, the entrance of new competitors into our markets or the increased adoption of these new technology solutions or consumption models may cause downward pricing pressures, result in lost sales or otherwise have a material adverse effect on our business, prospects, financial condition and operating results.

Our relationships with our strategic alliance partners or suppliers may also shift as industry dynamics changes. If strategic alliance partners acquire or develop competitive products or services, our relationship with those partners may be adversely impacted, which could lead to more variability to our results of operations and impact the pricing of our solutions.

Many of our existing and potential competitors enjoy substantial competitive advantages, such as greater name recognition and longer operating histories, larger sales and marketing budgets and resources, broader distribution and established relationships with channel partners and end customers, the ability to leverage their sales efforts across a broader portfolio of products, the ability to bundle competitive offerings with other products and services or to reduce the price of products and services that compete with ours in order to promote the sale of other products or services, the ability to develop their own silicon chips, the ability to set more aggressive pricing policies, lower labor and development costs, greater resources to make acquisitions, larger intellectual property rights portfolio, and substantially greater financial, technical, research and development or other resources.

In addition, large competitors may have more extensive relationships with and within existing and potential customers that provide them with an advantage in competing for business with those customers. For example, certain large competitors encourage customers of their other products and services to adopt their data networking solutions through discounted bundled product packages. Our ability to compete will depend upon our ability to provide a better solution than our competitors at a more competitive price. We may be required to make substantial additional investments in research, development, marketing and sales in order to respond to competition, and we cannot assure you that these investments will achieve any returns for us or that we will be able to compete successfully in the future.

We also expect increased competition if our market continues to expand. As we continue to expand globally, we have seen and continue to see new competition in different geographic regions. In particular, we have experienced and could continue to experience price-focused competition from competitors in Asia, especially from China. As we expand into new

markets, we will face competition not only from our existing competitors but also from other competitors, including existing companies with strong technological, marketing, and sales positions in those markets, as well as those with greater resources, including technical and engineering resources, than we do. Conditions in our market could change rapidly and significantly as a result of technological advancements or other factors.

#### We are subject to a number of risks associated with the expansion of our international sales and operations.

Our ability to grow our business and our future success will depend to a significant extent on our ability to expand our operations and customer base worldwide. Many of our customers, resellers, partners, suppliers and manufacturers operate around the world. Operating in a global marketplace, we are subject to risks associated with having an international reach and compliance and regulatory requirements. Our international sales and operations are subject to a number of risks, including the following:

- ability to establish necessary business relationships and to comply with local business requirements, including distributor and reseller relationships;
- greater difficulty in enforcing contracts and accounts receivable collection and longer collection periods and nonstandard terms with customers related to payment, warranties or performance obligations;
- increased management complexity involved in, and expenses incurred in establishing and maintaining our international operations;
- fluctuations in exchange rates between the U.S. dollar and foreign currencies where we do business;
- general economic and political conditions in these foreign markets;
- global macroeconomic conditions, including recessionary cycles;
- risks associated with U.S. and foreign legal requirements, including those relating to anti-corruption, anti-bribery, privacy, data protection and the importation, certification and localization of our products in foreign countries;
- risks associated with government trade restrictions, including those which may impose restrictions, including prohibitions on the exportation, re-exportation, sale, shipment or other transfer of programming, technology, components, and/or services to foreign persons;
- changes in trade controls, economic sanctions, or other international trade regulations, which have in general recently
  trended toward increasing breadth and complexity of controls, and which may affect our ability to import or export our
  products to and from various countries;
- risks of unexpected changes in regulatory practices, tariffs and tax laws and treaties;
- greater risk of unexpected changes in tariffs imposed by the U.S. and other countries;
- deterioration of political relations between the U.S. and China, Russia, the United Kingdom and the EU as well as the Israel-Hamas conflict and Houthi attacks on marine vessels in the Red Sea, which could have a material adverse effect on our sales and operations as well as our supply chain in these countries;
- possible deterioration in relations between Taiwan and China, and other factors affecting military, political, or economic conditions in Taiwan or elsewhere in Asia;
- issues related to cloud-specific regulatory requirements in certain countries, including the UK, EU and Asia-Pacific countries;
- the uncertainty of protection for intellectual property rights in some countries; and
- heightened risk of unfair or corrupt business practices in certain geographies and of improper or fraudulent sales arrangements that may impact financial results and result in restatements of, or irregularities in, financial statements.

These and other factors could harm our ability to gain future international revenue and, consequently, materially affect our business, financial condition, results of operations and prospects. Expanding our existing international operations and entering into additional international markets will require significant management attention and financial commitments. Our failure to successfully manage our international operations and the associated risks effectively could limit our future growth or materially adversely affect our business, financial condition, results of operations and prospects.

We have invested and may continue to invest in or acquire other businesses which could require significant management attention, disrupt our business, dilute stockholder value and adversely affect our business, financial condition, results of operations and prospects.

As part of our business strategy, we have made and could continue to make investments in complementary companies, products or technologies which could involve licenses, additional channels of distribution, discount pricing or investments in or acquisitions of other companies. For example, we completed the acquisition of Untangle Holdings and Pluribus Networks in 2022, which required management to focus efforts on integrating these acquisitions with the company. In addition, the privately-held companies in which we invested are in the startup or development stages. These investments are inherently risky because the markets for the technologies or products these companies are developing are typically in the early stages and may

never materialize, and we could lose our entire investment in these companies. We may not be able to find suitable investment or acquisition candidates and we may not be able to complete such investments or acquisitions on favorable terms, if at all. If we do complete investments or acquisitions, we may not ultimately strengthen our competitive position or achieve our goals, and any investments or acquisitions we complete could be viewed negatively by our customers, investors and securities analysts. Through acquisitions, we continue to expand into new markets and we may experience challenges in entering into new markets for which we have not previously manufactured and sold products, including facing exposure to new market risks, difficulty achieving expected business results due to a lack of experience in new markets, products or technologies or the initial dependence on unfamiliar distribution partners or vendors.

In addition, investments and acquisitions may result in unforeseen operating difficulties and expenditures. For example, if we are unsuccessful at integrating any acquisitions or retaining key talent from those acquisitions, or the technologies associated with such acquisitions, into our company, the business, financial condition, results of operations and prospects of the combined company could be adversely affected. We may have difficulty retaining the employees of any acquired business or the acquired technologies or research and development expectations may prove unsuccessful. Any integration process may require significant time and resources, and we may not be able to manage the process successfully. Acquisitions may also disrupt our ongoing business, divert our resources and require significant management attention that would otherwise be available for development of our business. We may not successfully evaluate or utilize the acquired technology or personnel or accurately forecast the financial effects of an acquisition transaction, including accounting charges. Any acquisition or investment could expose us to unknown liabilities. Moreover, we cannot assure you that the anticipated benefits of any acquisition or investment would be realized or that we would not be exposed to unknown liabilities. We may not be successful in retaining or expanding the customers and sales activities of any acquired business or in realizing the expected operational and cost efficiencies anticipated with the acquisition. We may have to pay cash, incur debt or issue equity securities to pay for any such investment or acquisition, each of which could adversely affect our financial condition or the market price of our common stock. The sale of equity or issuance of debt to finance any such acquisitions could result in dilution to our stockholders. The incurrence of indebtedness would result in increased fixed obligations and could also include covenants or other restrictions that would impede our ability to manage our operations. Moreover, if the investment or acquisition becomes impaired, we may be required to take an impairment charge, which could adversely affect our financial condition or the market price of our common stock.

#### Seasonality and industry cyclicality may cause fluctuations in our revenue and results of operations.

We operate on a December 31st year end and typically have lower sequential quarter over quarter revenue growth in the first quarter of each fiscal year, often followed by stronger sequential revenue growth in subsequent quarters. We believe that this seasonality results from a number of factors, including the procurement, budgeting and deployment cycles of many of our customers. The effects of recent supply chain disruptions and our rapid growth may have reduced the impact of seasonal or cyclical factors that might otherwise have influenced our business and broader industry performance. If our growth rates slow, seasonal or cyclical variations in our operations may become more pronounced over time and may materially affect our business, financial condition, results of operations and prospects. In addition, any supply chain shortages and manufacturing disruptions that result in extended lead times may impact our ability to manufacture and ship products to our customers in a timely manner, which may disrupt typical seasonal trends.

### We are exposed to fluctuations in currency exchange rates, which could adversely affect our business, financial condition, results of operations and prospects.

Our sales contracts are primarily denominated in U.S. dollars, and therefore, substantially all of our revenue is not subject to foreign currency risk; however, as a result of the strengthening U.S. dollar, there has been an increase in the cost of our products to our customers outside of the U.S., which could adversely affect our business, financial condition, results of operations and prospects. In addition, a decrease in the value of the U.S. dollar relative to foreign currencies could increase our product and operating costs in foreign locations. Further, a portion of our operating expenses is incurred outside the U.S., is denominated in foreign currencies and is subject to fluctuations due to changes in foreign currency exchange rates. If we are not able to successfully hedge against the risks associated with the currency fluctuations, our business, financial condition, results of operations and prospects could be adversely affected.

# If we needed to raise additional capital to expand our operations, invest in new products or for other corporate purposes, our failure to do so on favorable terms could reduce our ability to compete and could harm our business, financial condition, results of operations and prospects.

We expect that our existing cash and cash equivalents, will be sufficient to meet our anticipated cash needs for the foreseeable future. If we did need to raise additional funds to expand our operations, invest in new products or for other corporate purposes, we may not be able to obtain additional debt or equity financing on favorable terms. If we raise additional

equity financing, our stockholders may experience significant dilution of their ownership interests, and the market price of our common stock could decline. Furthermore, if we engage in debt financing, the holders of such debt would have priority over the holders of common stock, and we may be required to accept terms that restrict our ability to incur additional indebtedness or impose other restrictions on our business. We may also be required to take other actions that would otherwise be in the interests of the debt holders, including maintaining specified liquidity or other ratios, any of which could harm our business, financial condition, results of operations and prospects. If we need additional capital and cannot raise it on acceptable terms, we may not be able to, among other things, enhance our products and services, expand our sales and marketing and research and development organizations, acquire complementary technologies, products or businesses, and respond to competitive pressures or unanticipated working capital requirements. Our failure to do any of these things could seriously harm our business, financial condition, results of operations and prospects.

#### Risks Related to Customers and Sales

If we are unable to attract new large customers or to sell additional products and services to our existing customers, our revenue growth will be adversely affected and our revenue could decrease.

To increase our revenue, we must add new customers, especially large customers, and sell additional products and services to existing customers. For example, one of our sales strategies is to target specific projects at our current customers because they are familiar with the operational and economic benefits of our solutions, thereby reducing the sales cycle into these customers. We also believe the opportunity with current customers is significant given their existing infrastructure and expected future spend. Another one of our sales strategies is focused on increasing penetration in the enterprise and campus markets. However, sales strategies focused on expansion to adjacent markets can require more time and effort since enterprise and campus customers typically start with small purchases, and there is often a long testing period. For this reason, in order to grow our revenue, it is important for us to attract new large customers. Some factors that may limit our ability to attract new large customers include, but are not limited to, saturation with certain large cloud networking customers, competition, decreased capital spending by such customers, a limited number of such customers, and a decline in growth at such customers. If we fail to attract new large customers, including enterprise and campus customers, or fail to reduce the sales cycle and sell additional products to our existing customers, our business, financial condition, results of operations and prospects will be harmed.

Sales of our switches generate most of our product revenue, and if we are unable to continue to grow sales of these products, our business, financial condition, results of operations and prospects will suffer.

Historically, we have derived substantially all of our product revenue from sales of our switching and routing platforms, and we expect to continue to do so for the foreseeable future. We have experienced declines in sales for some of our products over time as they mature and are superseded by products with improved performance and functionality. A decline in the price of switches and related services, or our inability to increase sales of these products, would harm our business, financial condition, results of operations and prospects more seriously than if we derived significant revenue from a larger variety of product lines and services. Our future financial performance will also depend upon successfully developing and selling next-generation versions of our switches. If we fail to deliver new products, new features, or new releases that customers want and that allow us to maintain leadership in what will continue to be a competitive market environment, our business, financial condition, results of operations and prospects will be harmed.

Our large customers generally require more favorable terms and conditions from their vendors and may request price concessions. As we seek to sell more products to these customers, we may be required to agree to terms and conditions that may have an adverse effect on our business or ability to recognize revenue.

Our large customers have significant purchasing power and, as a result, generally receive more favorable terms and conditions than we typically provide to other customers, including lower prices, bundled upgrades, extended warranties, acceptance terms, indemnification terms and extended return policies and other contractual rights. As we seek to sell more products to these large customers, an increased mix of our shipments may be subject to such terms and conditions, which may reduce our margins or affect the timing of our revenue recognition and thus may have an adverse effect on our business, financial condition, results of operations and prospects.

If we are unable to increase market awareness or acceptance of our new products and services, our revenue may not continue to grow or may decline.

We have not yet established broad market awareness or acceptance of products and services that we have introduced in the AI Ethernet, campus workspace and network security markets. Market awareness of our value proposition and products and services will be essential to our continued growth and our success, particularly for the service provider and broader enterprise markets. If our marketing efforts are unsuccessful in creating market awareness of our company and our products and services or in gaining access to new customer markets, or if these new products and services are not accepted by customers, then our business, financial condition, results of operations and prospects will be adversely affected, and we will not be able to achieve sustained growth.

## The sales prices of our products and services may decrease, which may reduce our gross profits and adversely affect our results of operations.

The sales prices for our products and services may decline for a variety of reasons, including competitive pricing pressures, discounts, a change in our mix of products and services, the introduction of new products and services by us or by our competitors including the adoption of "white box" solutions, promotional programs, or broader macroeconomic factors. In addition, we have provided, and plan to continue to in the future provide, pricing discounts to large customers, which may result in lower margins for the period in which such sales occur. Our gross margins may also fluctuate as a result of the timing of such sales to large customers.

We have historically experienced declines in sales prices for some of our products and services and could continue to experience such declines. Competition continues to increase in the markets in which we participate, and we expect competition to further increase in the future, thereby leading to increased pricing pressures. Larger competitors with more diverse product and service offerings may reduce the price of products and services that compete with ours or may bundle them with other products and services. Additionally, although we generally price our products and services worldwide in U.S. dollars, currency fluctuations in certain countries and regions may adversely affect actual prices that partners and customers are willing to pay in those countries and regions. Furthermore, sales prices and gross profits for our products may decrease over product life cycles. Decreased sales prices for any reason may reduce our gross profits and adversely affect our result of operations.

# Our sales cycles can be long and unpredictable, and our sales efforts require considerable time and expense. As a result, our sales and revenue are difficult to predict and may vary substantially from period to period, which may cause our results of operations to fluctuate significantly.

The timing of our sales and revenue recognition is difficult to predict because of the length and unpredictability of our products' sales cycles. A sales cycle is the period between initial contact with a prospective customer and any sale of our products. End-customer orders often involve the purchase of multiple products. These orders are complex and difficult to complete because prospective customers generally consider a number of factors over an extended period of time before committing to purchase the products and solutions we sell. Customers, especially our large customers, often view the purchase of our products as a significant and strategic decision and require considerable time to evaluate, test and qualify our products prior to making a purchase decision and placing an order. The length of time that customers devote to their evaluation, contract negotiation and budgeting processes varies significantly. In addition, customers may delay upgrades to their network infrastructure which extends the upgrade and sales cycle. Our products' sales cycles can be lengthy in certain cases, especially with respect to our prospective large customers and certain markets including the enterprise and campus markets. During the sales cycle, we expend significant time and money on sales and marketing activities and make investments in evaluation equipment, all of which lower our operating margins, particularly if no sale occurs. Even if a customer decides to purchase our products, there are many factors affecting the timing of our recognition of revenue, which makes our revenue difficult to forecast. For example, there may be unexpected delays in a customer's internal procurement processes, particularly for some of our larger customers for which our products represent a very small percentage of their total procurement activity. In addition, due to macroeconomic uncertainties, the sales cycle may be extended and there may be delays and reductions of expenditures and cancellations by customers. There are many other factors specific to customers that contribute to the timing of their purchases and the variability of our revenue recognition, including the strategic importance of a particular project to a customer, budgetary constraints and changes in their personnel.

Even after a customer makes a purchase, there may be circumstances or terms relating to the purchase that delay our ability to recognize revenue from that purchase. In addition, the significance and timing of our product enhancements, and the introduction of new products by our competitors, may also affect customers' purchases. For all of these reasons, it is difficult to predict whether a sale will be completed, the particular period in which a sale will be completed or the period in which revenue from a sale will be recognized. If our sales cycles lengthen, our revenue could be lower than expected, which would have an adverse effect on our business, financial condition, results of operations and prospects.

# Our ability to sell our products is highly dependent on the quality of our support and services offerings, and if we are unable to offer high-quality support and services this could adversely effect on our business, financial condition, results of operations and prospects.

Once our products are deployed within our customers' networks, our customers depend on our support organization and our channel partners to resolve any issues relating to our products. High-quality support is critical for the successful

marketing and sale of our products. If we or our channel partners do not assist our customers in deploying our products effectively, do not succeed in helping our customers resolve post-deployment issues quickly or do not provide adequate ongoing support, or if we experience quality issues with these new products, it could adversely affect our ability to sell our products to existing customers and could harm our reputation with potential customers. In addition, as we continue to expand our operations internationally, our support organization will face additional challenges, including those associated with delivering support, training and documentation in languages other than English. Our failure or the failure of our channel partners to maintain high-quality support and services could have a material adverse effect on our business, financial condition, results of operations and prospects.

Our business depends on customers renewing their maintenance and support contracts. Declines in maintenance renewals by customers could harm our future business, financial condition, results of operations and prospects.

We typically sell our products with maintenance and support as part of the initial purchase, and a portion of our annual revenue comes from renewals of maintenance and support contracts. Our customers have no obligation to renew their maintenance and support contracts after the expiration of the initial period, and they may elect not to renew their maintenance and support contracts, to renew their maintenance and support contracts at lower prices through alternative channel partners or to reduce the product quantity under their maintenance and support contracts, thereby reducing our future revenue from maintenance and support contracts. If our customers, especially our large customers, do not renew their maintenance and support contracts or if they renew them on terms that are less favorable to us, our revenue may decline and our business, financial condition, results of operations and prospects will suffer.

Our standard sales contracts contain indemnification provisions requiring us to defend our customers against thirdparty claims, including against infringement, misappropriation or other violation of certain intellectual property rights that could expose us to losses which could seriously harm our business, financial conditions, results of operations and prospects.

Under the indemnification provisions of our standard sales contracts, we agree to defend our customers and channel partners against third-party claims asserting infringement, misappropriation or other violation of certain intellectual property rights, which may include patents, copyrights, trademarks or trade secrets, and to pay judgments entered on such claims. An adverse ruling in such litigation may potentially expose us to claims in the event that claims are brought against our customers based on the ruling and we are required to indemnify such customers.

Our exposure under these indemnification provisions is frequently limited to the total amount paid by our customer under the agreement. However, certain agreements include indemnification provisions that could potentially expose us to losses in excess of the amount received under the agreement. Any of these events, including claims for indemnification, could seriously harm our business, financial condition, results of operations and prospects.

In addition to our own direct sales force, we rely on distributors, systems integrators and value-added resellers to sell our products, and our failure to effectively develop, manage or prevent disruptions to our distribution channels and the processes and procedures that support them could cause a reduction in the number of customers of our products.

Our future success is highly dependent upon maintaining our relationships with distributors, systems integrators and value-added resellers and establishing additional sales channel relationships. We anticipate that sales of our products to a limited number of channel partners will continue to account for a material portion of our total product revenue for the foreseeable future. We provide our channel partners with specific training and programs to assist them in selling our products, but these steps may not be effective. In addition, our channel partners may be unsuccessful in marketing, selling and supporting our products and services. If we are unable to develop and maintain effective sales incentive programs for our channel partners, we may not be able to incentivize these partners to sell our products to customers. These partners may have incentives to promote our competitors' products to the detriment of our own or may cease selling our products altogether. One of our channel partners could elect to consolidate or enter into a strategic partnership with one of our competitors, which could reduce or eliminate our future opportunities with that channel partner. Our agreements with our channel partners may generally be terminated for any reason by either party with advance notice. We may be unable to retain these channel partners or secure additional or replacement channel partners. The loss of one or more of our significant channel partners requires extensive training, and any new or expanded relationship with a channel partner may take several months or more to achieve productivity.

Where we rely on the channel partners for sales of our products, we may have little or no contact with the ultimate users of our products that purchase through such channel partners, thereby making it more difficult for us to establish brand awareness, ensure proper delivery and installation of our products, service ongoing end-customer requirements, estimate end-customer demand and respond to evolving end-customer needs. In addition, our channel partner sales structure could subject us to lawsuits, potential liability and reputational harm if, for example, any of our channel partners misrepresent the functionality

of our products or services to customers, fail to comply with their contractual obligations or violate laws such as the U.S. Foreign Corrupt Practices Act or other applicable anti-corruption laws or our corporate policies. If we fail to effectively manage our existing sales channels, or if our channel partners are unsuccessful in fulfilling the orders for our products, if we are unable to enter into arrangements with, and retain a sufficient number of, high-quality channel partners in each of the regions in which we sell products and keep them motivated to sell our products, our ability to sell our products and our business, financial condition, results of operations and prospects will be harmed.

### A portion of our revenue is generated by sales to government entities, which are subject to a number of challenges and risks.

We anticipate increasing our sales efforts to U.S. and foreign, federal, state and local governmental customers in the future. Sales to government entities are subject to a number of risks. Selling to government entities can be highly competitive, expensive and time consuming, often requiring significant upfront time and expense without any assurance that these efforts will generate a sale. The substantial majority of our sales to date to government entities have been made indirectly through our channel partners. Government certification requirements for products like ours may change and, in doing so, restrict our ability to sell into the government sector until we have attained revised certifications. Government demand and payment for our products and services may be affected by public sector budgetary cycles and funding authorizations, with funding reductions or delays adversely affecting public sector demand for our products and services. Government entities may have statutory, contractual or other legal rights to terminate contracts with our distributors and resellers for convenience or due to a default. Selling to government entities requires us to comply with various regulations that are not applicable to sales to non-government entities, including regulations that may relate to pricing, prohibitions against use of certain foreign components in our products and services, anti-corruption and other matters. The U.S. government may require certain products that it purchases to be manufactured in, or may require that products it purchases contain a certain threshold of "domestic origin" components from, the U.S. and other relatively high-cost manufacturing locations, and we may not manufacture all products in locations that meet these requirements.

Complying with these regulations may also require us to put in place controls and procedures to monitor compliance with applicable regulations that may be costly or not possible. Governments also routinely investigate and audit government contractors' administrative processes and contract compliance. Failure to comply with the terms of our government contracts or applicable regulations, or an unfavorable audit, could result in the government ceasing to buy our products and services, a reduction of revenue, fines or civil or criminal liability, all of which could have a material adverse effect on our business, financial condition, results of operations and prospects.

### We are exposed to the credit risk of our channel partners and some of our customers, which could result in material losses.

Most of our contracts with customers are on an open credit basis, with standard payment terms payment terms of 30 days and the remainder generally between 30 to 90 days. We monitor individual end-customer payment capability in granting such open credit arrangements, seek to limit such open credit to amounts we believe the customers can pay and maintain reserves we believe are adequate to cover exposure for doubtful accounts. We are unable to recognize revenue from shipments until the collection of those amounts becomes reasonably assured. Any significant delay or default in the collection of significant accounts receivable could result in an increased need for us to obtain working capital from other sources, possibly on worse terms than we could have negotiated if we had established such working capital resources prior to such delays or defaults. Any significant default could adversely affect our results of operations and delay our ability to recognize revenue.

A material portion of our sales is derived through our distributors, systems integrators and value-added resellers. Some of our distributors, systems integrators and value-added resellers may experience financial difficulties, which could adversely affect our collection of accounts receivable. Distributors tend to have more limited financial resources than other systems integrators, value-added resellers and customers. Distributors represent potential sources of increased credit risk because they may be less likely to have the reserve resources required to meet payment obligations. Our exposure to credit risks of our channel partners may increase if our channel partners and their customers are adversely affected by global or regional economic conditions. One or more of these channel partners could delay payments or default on credit extended to them, either of which could materially adversely affect our business, financial condition, results of operations and prospects.

#### **Risks Related to Products and Services**

Product quality problems, defects, errors or vulnerabilities in our products or services could harm our reputation and adversely affect our business, financial condition, results of operations and prospects.

We produce highly complex products that incorporate advanced technologies, including both hardware and software technologies. Despite testing prior to their release, our products may contain undetected defects or errors, especially when first

introduced or when new versions are released. Product defects or errors could affect the performance of our products, could result in a failure of appropriate updates to be distributed or installed, could delay the development or release of new products or new versions of products, and could result in warranty claims and product liability claims from customers. Any actual or perceived defect, error, or vulnerability in our products or services, or other allegations of unsatisfactory performance could cause us to lose revenue or market share, increase our service costs, cause us to incur substantial costs in analyzing, correcting or redesigning the products or otherwise addressing defects, errors or vulnerabilities, cause us to lose significant customers, harm our reputation and market positions, subject us to liability for damages, subject us to litigation, regulatory inquiries or investigations, and divert our resources from other tasks, any one of which could materially adversely affect our business, financial condition, results of operations and prospects.

From time to time, we have had to replace certain components of products that we had shipped and provide remediation in response to the discovery of defects or bugs, including failures in software protocols or defective component batches resulting in reliability issues, in such products, and we may be required to do so in the future. We may also be required to provide full replacements or refunds for such defective products. We cannot assure you that such remediation or any of the other circumstances described above, including claims, litigation, or regulatory investigations, would not have a material effect on our business, financial condition, results of operations and prospects.

If we do not successfully anticipate technological shifts and develop products and product enhancements that meet those technological shifts, if those products are not made available in a timely manner or do not gain market acceptance, or if we do not successfully manage product introductions, we may not be able to compete effectively, and our ability to generate revenue will suffer.

We must continue to enhance our existing products and develop new technologies and products that address emerging technological trends, evolving industry standards and changing end-customer needs. The process of enhancing our existing products and developing new technology is complex and uncertain, and new offerings require significant upfront investment that may not result in material design improvements to existing products or result in marketable new products or costs savings or revenue for an extended period of time, if at all.

In addition, new technologies could render our existing products obsolete or less attractive to customers, and our business, financial condition, results of operations and prospects could be materially adversely affected if such technologies are widely adopted. For example, customers may prefer to address their network switch requirements by licensing software operating systems separately and placing them on "white box" hardware rather than purchasing integrated hardware products as has occurred in the server industry. Additionally, customers may require product upgrades including higher Ethernet speeds and additional functionality to address the increasing demands of the cloud computing environments.

In the past several years, we have announced a number of new products and enhancements to our products and services, including new products in the AI Ethernet, campus workspace and network security markets. The success of our new products depends on several factors including, but not limited to, appropriate new product definition, the development of product features that sufficiently meet end-user requirements, our ability to manage the risks associated with new product production ramp-up issues, component costs, availability of components, timely completion and introduction of these products, prompt solution of any defects or bugs in these products, our ability to support these products, differentiation of new products from those of our competitors and market acceptance of these products. For example, our new product releases will require strong execution from our third-party merchant silicon chip suppliers to develop and release new merchant silicon chips that satisfy end-customer requirements, to meet expected release schedules and to provide sufficient quantities of these components. If we are unable to successfully manage our product introductions or transitions, or if we fail to penetrate new markets, as a result of any of these or other factors, our business, financial condition, results of operations and prospects could be adversely affected.

Our product releases introduced new software products that include the capability for disaggregation of our software operating systems from our hardware. The success of our strategy to expand our software business is subject to a number of risks and uncertainties including the additional development efforts and costs to create these new products or make them compatible with other technologies, the potential for our strategy to negatively impact revenue and gross margins and additional costs associated with regulatory compliance.

We may not be able to successfully anticipate or adapt to changing technology or end-customer requirements on a timely basis, or at all. If we fail to keep up with technology changes or to convince our customers and potential customers of the value of our solutions even in light of new technologies, we may lose customers, decrease or delay market acceptance and sales of our present and future products and services and materially and adversely affect our business, financial condition, results of operations and prospects.

Our products must interoperate with operating systems, software applications and hardware that is developed by others, and if we are unable to devote the necessary resources to ensure that our products interoperate with such software and hardware, we may lose or fail to increase market share and experience a weakening demand for our products.

Generally, our products comprise only a part of the network infrastructure and must interoperate with our customers' existing infrastructure, specifically their networks, servers, software and operating systems, which may be manufactured by a wide variety of vendors and OEMs. Our products must comply with established industry standards in order to interoperate with the servers, storage, software and other networking equipment in the network infrastructure such that all systems function efficiently together. We depend on the vendors of servers and systems in a data center to support prevailing industry standards. Often, these vendors are significantly larger and more influential in driving industry standards than we are. Also, some industry standards may not be widely adopted or implemented uniformly and competing standards may emerge that may be preferred by our customers.

In addition, when new or updated versions of these software operating systems or applications are introduced, we must sometimes develop updated versions of our software so that our products will interoperate properly. We may not accomplish these development efforts quickly, cost-effectively or at all. These development efforts require capital investment and the devotion of engineering resources. If we fail to maintain compatibility with these systems and applications, our customers may not be able to adequately utilize our products, and we may lose or fail to increase market share and experience a weakening in demand for our products, among other consequences, which would adversely affect our business, financial condition, results of operations and prospects.

#### Risks Related to Supply Chain and Manufacturing

Managing the supply of our products and product components is complex. Insufficient component supply and inventory may result in lost sales opportunities or delayed revenue, while excess inventory may harm our gross margins.

Managing our manufacturing capacity and extended supply chain is complex, and our inventory management systems and related supply-chain visibility tools may not enable us to forecast accurately and effectively manage the supply of our products and product components. Our ability to manage our supply chain has also and could continue to be adversely affected by other factors including geopolitical conditions such as the Russia-Ukraine conflict and related economic sanctions against Russia, the Israel-Hamas conflict, the Houthi attacks on marine vessels in the Red Sea, the U.S. trade war with China and political tensions between China and Taiwan. Global geopolitical and macroeconomic uncertainties have resulted in prolonged manufacturing and supply chain disruptions, including temporary closures of certain contract manufacturer and supplier facilities particularly within China and controls on certain supplies including China's restrictions in the use of Micron products and its controls on metals used in semiconductor manufacturing such as gallium and germanium which, in turn, have caused and may continue to cause shortages of, and extended lead times for, components used to manufacture our products, increases in the prices for such components, a reduction, unpredictability or interruption of supply, prioritization of component shipments to other vendors and decommitments of orders. Insufficient component supply, and increases in the time required to manufacture our products, may lead to prolonged inventory shortages, manufacturing disruptions and increased customer lead times for our products that could result in increased cancellation of orders or loss of future sales opportunities altogether as potential customers turn to competitors' products that are readily available.

In order to reduce manufacturing lead times and plan for adequate component supply, we have issued and expect to continue to issue purchase orders for components and products that are non-cancellable and non-returnable, including purchase commitments for semiconductors as disclosed in Note 5. Commitments and Contingencies of the Notes to Consolidated Financial Statements included in Part II, Item 8, of this Annual Report on Form 10-K. Industry wide supply chain shortages resulted in extended lead time for components, which required us to extend the lead time horizon of our demand forecast for such components and increased our purchase commitments for long lead time components. Although our purchase commitments for components and products have recently declined, they remain at elevated levels, and may continue to remain elevated in the near term, and there is no guarantee that suppliers will meet their commitments or that actual customer demand will not be lower than our demand forecasts. As customer lead times improve more broadly, we have seen and expect to continue to see a commensurate reduction in visibility to customer demand and a gradual return to a somewhat shorter demandplanning horizon. Additionally, certain customers have and may continue to engage in cost reduction measures including reductions in capital expenditures and other efficiency efforts which may result in a cancellation of orders or reduce demand for our products. We establish a liability for non-cancellable, non-returnable purchase commitments with our component inventory suppliers for quantities in excess of our demand forecasts, or for products that are considered obsolete. In addition, we establish a liability and reimburse our contract manufacturer for component inventory purchased on our behalf that has been rendered excess or obsolete due to manufacturing and engineering change orders, or in cases where inventory levels greatly exceed our

demand forecasts. The larger magnitude of these balances, combined with a reduction in customer demand-planning horizons and shifting product priorities, has resulted in increased risk that we may not be able to sell all of this inventory, which in turn has resulted, and may in the future result, in additional excess and obsolete inventory-related charges. Our non-cancellable commitments and the cash deposits to secure our purchases with our contract manufacturers are disclosed in Note 5. Commitments and Contingencies of the Notes to Consolidated Financial Statements included in Part II, Item 8, of this Annual Report on Form 10-K. If we ultimately determine that we have excess or obsolete inventory, we may have to reduce our prices and write down inventory to its estimated realizable value, which in turn could result in lower gross margins. If we are unable to effectively manage our supply and inventory, our business, financial condition, results of operations and prospects could be adversely affected.

Because we depend on third-party manufacturers to build our products, we are susceptible to manufacturing delays and pricing fluctuations that could prevent us from shipping end-customer orders on time, if at all, or on a cost-effective basis, which may result in the loss of sales and customers.

We depend on third-party contract manufacturers to manufacture our product lines. A significant portion of our cost of revenue consists of payments to these third-party contract manufacturers. Our reliance on these third-party contract manufacturers reduces our control over the manufacturing process, quality assurance, product costs and product supply and timing, which exposes us to operational risks including their ability to obtain in a timely manner sufficient components for our products and to ramp manufacturing sufficiently to meet our customer demand. Our reliance on contract manufacturers also yields the potential for their infringement, misappropriation or other violation of third-party intellectual property rights in the manufacturing of our products or their infringement, misappropriation or other violation of our intellectual property rights in the manufacturing of other customers' products. If we are unable to manage our relationships with our third-party contract manufacturers effectively, or if these third-party manufacturers suffer delays or disruptions or quality control problems in their operations, experience increased manufacturing lead times, capacity constraints or fail to meet our future requirements for timely delivery, our ability to ship products to our customers would be severely impaired, and our business, financial condition, results of operations and prospects would be seriously harmed.

To the extent that our products are manufactured at facilities in foreign countries, we may be subject to additional risks associated with complying with local rules and regulations in those jurisdictions. For example, due to the COVID-19 pandemic, some of our contract manufacturers experienced temporary closures and labor shortages as a result of shelter in place orders issued in their local jurisdictions. Shelter in place orders, factory closures or reductions in staffing at our manufacturing sites would result in material disruptions, increased lead times and supply shortages of our products.

Our contract manufacturers typically fulfill our supply requirements on the basis of individual orders. We do not have long-term contracts with our third-party manufacturers that guarantee capacity, the continuation of particular pricing terms or the extension of credit limits. Accordingly, they are not obligated to continue to fulfill our supply requirements, which could result in supply shortages, and the prices we are charged for manufacturing services could be increased on short notice. For example, a competitor could place large orders with the third-party manufacturer, thereby utilizing all or substantially all of such third-party manufacturer's capacity and leaving the manufacturer little or no capacity to fulfill our individual orders without price increases or delays, or at all. Our contract with one of our contract manufacturers permits it to terminate the agreement for convenience, subject to prior notice requirements. We may not be able to develop alternate or second contract manufacturers in a timely manner.

If we add or change contract manufacturers or change any manufacturing plant locations within a contract manufacturer network, we would add additional complexity and risk to our supply chain management and may increase our working capital requirements. Ensuring a new contract manufacturer or new plant location is qualified and has sufficient manufacturing capacity to manufacture our products to our standards and industry requirements could take significant effort and be time consuming and expensive, and any delays or failures to adequately ramp production to meet our customer demand could negatively impact our business, financial condition, results of operations and prospects. Any addition or change in manufacturers may be extremely costly, time consuming and we may not be able to do so successfully.

In addition, we may be subject to additional significant challenges to ensure that quality, processes and costs, among other issues, are consistent with our expectations and those of our customers. A new contract manufacturer or manufacturing location may not be able to scale its production of our products at the volumes or quality we require. This could also adversely affect our ability to meet our scheduled product deliveries to our customers, which could damage our customer relationships and cause the loss of sales to existing or potential customers, late delivery penalties, delayed revenue or an increase in our costs which could adversely affect our gross margins. This could also result in increased levels of inventory subjecting us to increased risk of excess and obsolete charges that could have a negative impact on our operating results.

Any production interruptions, labor shortages or disruptions for any reason, including those noted above, as well as a natural disaster, epidemic, war, capacity shortages, adverse results from intellectual property litigation or quality problems, at one of our manufacturing partners would adversely affect sales of our product lines manufactured by that manufacturing partner and adversely affect our business, financial condition, results of operations and prospects.

We base our inventory requirements on our forecasts of future sales. If these forecasts are materially inaccurate or change, we may procure inventory that we may be unable to use in a timely manner or at all.

We and our contract manufacturers procure components and build our products based on our forecasts. These forecasts are based on estimates of future demand for our products, which are in turn based on historical trends and analysis from our sales and marketing organizations, adjusted for overall market conditions and other factors. In order to address supply chain shortages and extended lead times, we have entered into significant purchase commitments with our contract manufacturers and suppliers, and we have issued non-cancellable purchase orders for such commitments. Although we have seen a recent decline in our purchase commitments, we have also experienced increased inventory levels. There is no guarantee that suppliers will meet their commitments or that actual customer demand will directly match our demand forecasts. If our forecasts are materially inaccurate or change, customers' orders are cancelled or if we otherwise do not need such inventory, we may underor over-procure inventory, which could materially adversely affect our business, financial condition and results of operations.

#### Interruptions or delays in shipments could cause our revenue for the applicable period to fall below expected levels.

We have been and could continue to be subject to manufacturing disruptions and supply chain delays. This places significant pressure on supply chain management, manufacturing, inventory and quality control management, shipping and trade compliance. Consequently, this has hindered and may continue to hinder our ability to forecast component supply, manufacturing capacity and timing of inventory receipts. A significant interruption in these critical functions has resulted and could continue to result in delayed order fulfillment or cancellation of orders, which may negatively impact our relationships with our customers, reduce future sales or otherwise adversely affect our business, financial condition, results of operations and prospects and result in a decline in the market price of our common stock.

#### Risks Related to Intellectual Property and Other Proprietary Rights

Assertions by third parties of infringement, misappropriation or other violations by us of their intellectual property rights, or other lawsuits asserted against us, could result in significant costs and substantially harm our business, financial condition, results of operations and prospects.

Patent and other intellectual property disputes are common in the network infrastructure, network security and Wi-Fi industries and have resulted in protracted and expensive litigation for many companies. Many companies in the network infrastructure, network security and Wi-Fi industries, including our competitors and other third parties, as well as non-practicing entities, own large numbers of patents, copyrights, trademarks, trade secrets and other intellectual property rights, which they may use to assert claims of infringement, misappropriation, or other violations of intellectual property rights against us. From time to time, they have or may in the future also assert such claims against us, our customers or channel partners whom we typically indemnify against claims that our products infringe, misappropriate or otherwise violate the intellectual property rights of third parties. For example, we have previously been involved in litigation with Cisco and OptumSoft, and are currently involved in litigation with WSOU Investments LLC ("WSOU"), which is described in the "Legal Proceedings" subheading in Note 5. Commitments and Contingencies of the Notes to Consolidated Financial Statements included in Part II, Item 8, of this Annual Report on Form 10-K.

As the number of products and competitors in our market increases and overlaps occur or if we enter into new markets, claims of infringement, misappropriation and other violations of intellectual property rights may increase. Any claim of infringement, misappropriation or other violations of intellectual property rights by a third-party, even those without merit, could cause us to incur substantial costs defending against the claim, distract our management from our business and require us to cease use or practice of such intellectual property. In addition, some claims for patent infringement may relate to subcomponents that we purchase from third parties. If these third parties are unable or unwilling to indemnify us for these claims, we could be substantially harmed.

The patent portfolios of most of our competitors are larger than ours. This disparity may increase the risk that our competitors may sue us for patent infringement and may limit our ability to counterclaim for patent infringement or settle through patent cross-licenses. In addition, future assertions of patent rights by third parties, and any resulting litigation, may involve patent holding companies or other adverse patent owners who have no relevant product revenue and against whom our own patents may therefore provide little or no deterrence or protection. We cannot assure you that we are not infringing, misappropriating or otherwise violating any third-party intellectual property rights.

The third-party asserters of intellectual property rights infringement claims may be unreasonable in their demands, or may simply refuse to settle, which could lead to expensive settlement payments, longer periods of litigation and related expenses, additional burdens on employees or other resources, distraction from our business, supply stoppages and lost sales.

An adverse outcome of a dispute may require us to pay substantial damages or penalties including treble damages if we are found to have willfully infringed a third-party's patents; cease making, licensing, using or importing into the U.S. products or services that are alleged to infringe, misappropriate or violate the intellectual property rights of others; expend additional development resources to attempt to redesign our products or services or otherwise to develop non-infringing technology, which may not be successful; enter into potentially unfavorable royalty or license agreements in order to obtain the right to use necessary technologies or intellectual property rights; and indemnify our partners and other third parties. Any damages, penalties or royalty obligations we may become subject to as a result of an adverse outcome, and any third-party indemnity we may need to provide, could harm our business, financial condition, results of operations and prospects. Royalty or licensing agreements, if required or desirable, may be unavailable on terms acceptable to us, or at all, and may require significant royalty payments and other expenditures. Further, there is little or no information publicly available concerning market or fair values for license fees, which can lead to overpayment of license or settlement fees. In addition, some licenses may be non-exclusive, and therefore our competitors may have access to the same technology licensed to us. Suppliers subject to third-party intellectual property rights infringement claims also may choose or be forced to discontinue or alter their arrangements with us, with little or no advance notice to us. Any of these events could seriously harm our business, financial condition, results of operations and prospects.

In the event that we are found to infringe, misappropriate or violate any third-party intellectual property rights, we could be enjoined, or subject to other remedial orders that would prohibit us, from making, licensing, using or importing into the U.S. or elsewhere such products or services. In order to resume such activities with respect to any affected products or services, we (or our component suppliers) would be required to develop technical redesigns that no longer infringe, misappropriate or violate the third-party intellectual property right. In any efforts to develop technical redesigns for these products or services, we (or our component suppliers) may be unable to do so in a manner that does not continue to infringe the third-party intellectual property or that is acceptable to our customers. These redesign efforts could be extremely costly and time consuming as well as disruptive to our other development activities and distracting to management. Moreover, such redesigns could require us to obtain approvals from the court or administrative body to resume the activities with respect to these affected solutions. We may not be successful in our efforts to obtain such approvals in a timely manner, or at all. Any failure to effectively redesign our solutions or to obtain timely approval of those redesigns by a court or administrative body may cause a disruption to our product shipments and materially and adversely affect our business, prospects, reputation, results of operations, and financial condition. For example, in two prior investigations brought by Cisco in the International Trade Commission ("ITC"), we were subjected to remedial orders that prohibited us from importing and selling after importation any products the ITC found to infringe Cisco's patents. As a result, we were required to redesign certain aspects of our products and obtain U.S. Customs and Border Protection's approval of those redesigns before we could continue to import those products into the United States.

## If we are unable to protect our intellectual property rights, our competitive position could be harmed or we could be required to incur significant expenses to enforce our rights.

We depend on our ability to protect our proprietary technology. We rely on trade secret, patent, copyright and trademark laws and confidentiality agreements with employees and third parties, all of which offer only limited protection.

The process of obtaining patent protection is expensive and time-consuming, and we may not be able to prosecute all necessary or desirable patent applications at a reasonable cost or in a timely manner. We may choose not to seek patent protection for certain innovations and may choose not to pursue patent protection in certain jurisdictions. Further, we do not know whether any of our pending patent applications will result in the issuance of patents or whether the examination process will require us to narrow our claims. To the extent that additional patents are issued from our patent applications, which is not certain, they may be contested, circumvented or invalidated in the future. Moreover, the rights granted under any issued patents may not provide us with proprietary protection or competitive advantages, and, as with any technology, competitors may be able to develop similar or superior technologies to our own now or in the future. In addition, we rely on confidentiality or license agreements with third parties in connection with their use of our products and technology. There is no guarantee that such parties will abide by the terms of such agreements or that we will be able to adequately enforce our rights, in part because we rely on "shrink-wrap" or other unsigned licenses in some instances.

We have not registered our trademarks in all geographic markets. Failure to secure those registrations could adversely affect our ability to enforce and defend our trademark rights and result in indemnification claims. Further, any claim of infringement by a third-party, even those claims without merit, could cause us to incur substantial costs defending against such

claim, could divert management attention from our business and could require us to cease use or practice of such intellectual property in certain geographic markets.

Despite our efforts, the steps we have taken to protect our proprietary rights may not be adequate to preclude misappropriation of our proprietary information or infringement of our intellectual property rights, and our ability to police such misappropriation or infringement or any other violation is uncertain, particularly in countries outside of the United States.

Detecting and protecting against the unauthorized use of our products, technology and proprietary rights is expensive, difficult and, in some cases, impossible. Litigation may be necessary in the future to enforce or defend our intellectual property rights, to protect our trade secrets or to determine the validity and scope of the proprietary rights of others. Such litigation could result in substantial costs and diversion of management resources, either of which could harm our business, financial condition, results of operations and prospects, and there is no guarantee that we would be successful. Furthermore, many of our current and potential competitors have the ability to dedicate substantially greater resources to protecting their technology or intellectual property rights than we do. Accordingly, despite our efforts, we may not be able to prevent third parties from infringing or misappropriating our intellectual property rights, which could result in a substantial loss of our market share.

#### We rely on the availability of licenses to third-party software and other intellectual property.

Many of our products and services include software or other intellectual property licensed from third parties, and we otherwise use software and other intellectual property licensed from third parties in our business. This exposes us to risks over which we may have little or no control. For example, a licensor may have difficulties keeping up with technological changes or may stop supporting the software or other intellectual property that it licenses to us. Also, it will be necessary in the future to renew licenses, expand the scope of existing licenses or seek new licenses, relating to various aspects of these products and services or otherwise relating to our business, which may result in increased license fees. These licenses may not be available on acceptable terms, if at all. In addition, a third-party may assert that we or our customers are in breach of the terms of a license, which could, among other things, give such third-party the right to terminate a license or seek damages from us, or both. The inability to obtain or maintain certain licenses or other rights or to obtain or maintain such licenses or rights on favorable terms, or the need to engage in litigation regarding these matters, could result in delays in releases of products and services and could otherwise disrupt our business, until equivalent technology can be identified, licensed or developed, if at all, and integrated into our products and services or otherwise in the conduct of our business. Moreover, the inclusion in our products and services of software or other intellectual property licensed from third parties on a nonexclusive basis may limit our ability to differentiate our products from those of our competitors. Any of these events could have a material adverse effect on our business, financial condition, results of operations and prospects.

## Our products contain third-party open source software components, and failure to comply with the terms of the underlying open source software licenses could restrict our ability to sell our products.

Our products contain software modules licensed to us by third-party authors under "open source" licenses. Use and distribution of open source software may entail greater risks than use of third-party commercial software, as open source licensors generally do not provide warranties or other contractual protections regarding intellectual property rights infringement, misappropriation or violation claims or the quality of the code. Some open source licenses contain requirements that we make available source code for modifications or derivative works we create based upon the type of open source software that we use. If we combine our software with open source software in a certain manner, we could, under certain open source licenses, be required to release portions of the source code of our software to our customers or the public more generally. This would allow our competitors to create similar products with lower development effort and time and ultimately could result in a loss of product sales for us.

Although we monitor our use of open source software to avoid subjecting our products to conditions we do not intend, the terms of many open source licenses have not been interpreted by U.S. courts, and these licenses could be construed in a way that could impose unanticipated conditions or restrictions on our ability to commercialize our products. Moreover, we cannot assure you that our processes for controlling our use of open source software in our products will be effective. If we are held to have breached the terms of an open source software license, we could be required to seek licenses from third parties to continue offering our products on terms that are not economically feasible, to re-engineer our products, to discontinue the sale of our products if re-engineering could not be accomplished on a timely basis or to make generally available, in source code form, our proprietary code, any of which could adversely affect our business, financial condition, results of operations and prospects.

## We provide access to our software and other selected source code to certain partners, which creates additional risk that our competitors could develop products that are similar to or better than ours.

Our success and ability to compete depend substantially upon our internally developed technology, which is incorporated in the source code for our products. We seek to protect the source code, design code, documentation and other

information relating to our software, under trade secret, patent and copyright laws. However, we have chosen to provide access to selected source code of our software to several of our partners for co-development, as well as for open application APIs, formats and protocols. Though we generally control access to our source code and other intellectual property and enter into confidentiality or license agreements with such partners as well as with our employees and consultants, this combination of procedural and contractual safeguards may be insufficient to protect our trade secrets and other rights to our technology. Our protective measures may be inadequate, especially because we may not be able to prevent our partners, employees or consultants from violating any agreements or licenses we may have in place or abusing their access granted to our source code. Improper disclosure or use of our source code could help competitors develop products similar to or better than ours.

#### **Risks Related to Litigation**

#### We may become involved in litigation that may materially adversely affect us.

From time to time, we are involved in legal proceedings relating to matters incidental to the ordinary course of our business, including patent, copyright, commercial, product liability, employment, class action, whistleblower and other litigation, in addition to governmental and other regulatory investigations and proceedings. Such matters can be timeconsuming, divert management's attention and resources, cause us to incur significant expenses or liability and/or require us to change our business practices. For example, we were previously involved in litigation with Cisco and OptumSoft. In addition, on November 25, 2020, WSOU filed a lawsuit against us in the Western District of Texas asserting that certain of our products infringe three WSOU patents. WSOU's allegations are directed to certain features of our wireless and switching products. WSOU seeks remedies including monetary damages, attorney's fees and costs. On February 4, 2021, we filed an answer denying WSOU's allegations. On November 5, 2021, the case was transferred to the Northern District of California. On March 30, 2022, WSOU dismissed one of the patents with prejudice, removing Arista wireless products from those accused of infringement. On July 1, 2022, the court stayed the case pending the resolution of an inter partes review of one of the patentsin-suit. On May 30, 2023, the US Patent Trial and Appeal Board ("PTAB") ruled all challenged claims in the inter partes review unpatentable. The district court case remains pending appeal and/or final resolution of the PTAB ruling. We intend to vigorously defend against the claims brought against us by WSOU. However, we cannot be certain that any of WSOU's claims will be resolved in our favor, regardless of the merits of those claims. Any adverse litigation ruling could result in a significant damages award against us and injunctive relief.

Because of the potential risks, expenses and uncertainties of litigation, we may, from time to time, settle disputes, even where we have meritorious claims or defenses. Although we have insurance which may provide coverage for some kinds of claims we may face, that insurance may not cover some kinds of claims or types of relief and may not be adequate in a particular case. Because litigation is inherently unpredictable, we cannot assure you that the results of any of these actions will not have a material adverse effect on our business, financial condition, results of operations and prospects.

For more information regarding the litigation in which we have been involved, see the "Legal Proceedings" subheading in Note 5. Commitments and Contingencies of the Notes to Consolidated Financial Statements included in Part II, Item 8, of this Annual Report on Form 10-K.

#### Risks Related to Cybersecurity and Data Privacy

Defects, errors or vulnerabilities in our products, the failure of our products to detect security breaches or incidents, the misuse of our products or the risks of product liability could harm our reputation and adversely impact our operating results.

Our products, services and internal network systems could become a target for security attacks, including attacks specifically designed to disrupt our business and our customers and introduce malicious software and attacks by state sponsors. If our products, services or internal networks, system or data are or are perceived to have been compromised, our reputation may be damaged and our financial results may be negatively affected.

Organizations are increasingly subject to a wide variety of attacks on their networks, systems, endpoints, products and services, and no security solution, including our security platform, can address all possible security threats or block all methods of penetrating a network, products and services or otherwise perpetrating a security incident. Additionally, any defects, errors, or vulnerabilities in our security platform or in the hardware upon which it is deployed, including a failure to implement updates to such platform, could temporarily or permanently limit our detection capabilities and expose our end-customers' networks, leaving their networks unprotected against the latest security threats. If customers of our security platform do suffer a data security incident or data breach, even if it is not attributable to a failure of our platform to identify any threat or vulnerability, customers may believe that our platform failed to detect a threat or vulnerability, which could harm our reputation or negatively affect our financial results.

The classifications of application type, virus, spyware, vulnerability exploits, data, or URL categories by our security platform may also falsely detect, report and act on applications, content, or threats that do not actually exist. These false positives may impair the perceived reliability of our security platform and may therefore adversely impact market acceptance of our security platform. Any such false identification of important files or applications could result in damage to our reputation, negative publicity, loss of channel partners, end-customers and sales, increased costs to remedy any problem, and costly litigation.

Breaches of our cybersecurity systems, or other security breaches or incidents with respect to our products, services, networks, systems, or data, could degrade our ability to conduct our business operations and deliver products and services to our customers, cause vulnerabilities in our products and services, and subject us to regulatory enforcement actions and or fines or liabilities for damages incurred by our customers or partners, delay our ability to recognize revenue, compromise the integrity of our software products and our networks, systems, and data, result in significant data losses and the theft of our intellectual property, damage our reputation, expose us to liability to third parties and require us to incur significant additional costs to maintain the security of our networks and data.

We increasingly depend upon our IT systems to conduct virtually all of our business operations, ranging from our internal operations and product development activities to our marketing and sales efforts and communications with our customers and business partners. Computer programmers or other persons or organizations may attempt to penetrate our network security, or that of our website or systems, and access, use, or obtain confidential, personal, or otherwise sensitive or proprietary information about us or our customers, or via these or other methods, including denial of service attacks and other cyberattacks, disrupt or cause interruptions of our service. In addition, geopolitical tensions, such as the Russia-Ukraine conflict, the Israel-Hamas hostilities and deteriorating relations with China, may create a greater risk of cyberattacks against our company and our manufacturers, suppliers, logistics providers, banks and other business partners. Because the techniques used to access, disrupt, or sabotage networks and systems change frequently and may not be recognized until launched against a target, we may be unable to anticipate these techniques. In addition, our software and sophisticated hardware and operating system software and applications that we develop or procure from third parties may contain vulnerabilities or defects in design or manufacture, including "bugs," viruses, ransomware and other malware, and other problems that could cause the software or applications to fail or otherwise to unexpectedly interfere with the operation of the system or that could result in a breach of or disruption to our systems, products, services or networks or the systems, networks, products, or services of third parties that support us and our services. We also face risks of others gaining unauthorized access to our products and services and introducing malicious software, and such malicious software, defects, bugs or vulnerabilities, or other defects, bugs, or vulnerabilities in our products or services may result in failures or interruptions of our products or services or expose our endcustomers' networks, leaving their networks unprotected against the latest security threats.

We have also outsourced a number of our business functions to third parties, including our manufacturers, logistics providers, and cloud service providers, and our business operations also depend, in part, on the success of these third parties' own cybersecurity measures. Similarly, we rely upon distributors, resellers and system integrators to sell our products and our sales operations depend, in part, on the reliability of their cybersecurity measures. Additionally, we depend upon our employees to appropriately handle confidential, sensitive, and proprietary data and comply with the security measures we have instituted to prevent exposure of our networks and systems to security breaches and incidents, the unauthorized access to our products and the loss of data. We and all of the aforementioned third parties also face the risk of ransomware and other malicious software, phishing schemes and other social engineering methods, fraud and other malfeasance, cybersecurity threats from state sponsors and other actors, and intentional or negligent acts or omissions of employees and contractors. Furthermore, our acquisition of Awake Security and our provision of its NDR platform may result in us being a more attractive target for such attacks. Accordingly, if our cybersecurity systems and measures or those of any of the aforementioned third parties fail to protect against sophisticated cyber-attacks, other means of effectuating security breaches or incidents, interruptions or other disruptions of our or our third-party service providers' systems, networks, products, or services, the mishandling of data by employees and contractors, the corruption, loss, or mishandling or other unauthorized processing of data by unauthorized persons, or any other means of unauthorized access to, or use of, our manufacturing process, products, services, networks, systems, or data that we or such third parties maintain, operate, or process, our ability to conduct our business effectively could be damaged in a number of ways, including:

- sensitive data regarding our business or our customers, including intellectual property and other proprietary data, could be stolen or lost, modified, rendered unavailable, or otherwise used or processed;
- our electronic communications systems, including email and other methods, or other systems, and access to or
  availability of data, could be disrupted or harmed, and our ability to conduct our business operations could be seriously
  damaged until such systems or data access and availability can be restored, which we may be unable to achieve in a
  prompt manner or at all;

- our ability to process customer orders and electronically deliver products and services could be degraded, and our distribution channels could be disrupted, resulting in delays in revenue recognition;
- defects and security vulnerabilities could be introduced into our software, thereby damaging the reputation and
  perceived reliability and security of our products and potentially making the data systems of our customers vulnerable
  to further data loss and cyber incidents;
- · our manufacturing process, products, services, supply chain, network systems and data could be corrupted; and
- personal data of our customers, employees, contractors, and business partners could be lost, accessed, obtained, modified, disclosed or used without authorization, corrupted or made unavailable, or otherwise compromised.

Should any of the above events occur, or be perceived to occur, we could be subject to significant claims for liability from our customers and others and regulatory investigations and actions from governmental agencies, and we could be required to expend significant capital and other resources to remediate and otherwise address any data security incident or breach, including to notify individuals, entities, or regulatory bodies and to implement measures in an effort to prevent further breaches or incidents. In addition, our ability to protect our intellectual property rights could be compromised and our reputation and competitive position could be significantly harmed. Also, the regulatory and contractual actions, proceedings, litigation, investigations, fines, penalties and liabilities relating to any actual or perceived data breaches or security incidents that result in losses of, damage or destruction of, or unauthorized access to or acquisition of, credit card information or other personal or sensitive data of users of our services can be significant in terms of fines and reputational impact and necessitate changes to our business operations that may be disruptive to us. Additionally, we could incur significant costs in order to upgrade our cybersecurity systems and other measures in an effort to prevent network and system disruptions and other security breaches and other incidents. Even the perception of inadequate security may damage our reputation and negatively impact our ability to win new customers and retain existing customers. Consequently, our financial performance and results of operations could be adversely affected by any of the foregoing types of security breaches, incidents, vulnerabilities, or other matters, or the perception that any of them have occurred.

In addition, we cannot assure that any limitation of liability provisions in our customer agreements, contracts with third-party vendors and service providers or other contracts would be enforceable or adequate or would otherwise protect us from any liabilities or damages with respect to any particular claim relating to a security breach or other security-related matter. We also cannot be certain that our insurance coverage will be adequate for data handling or data security liabilities actually incurred, that insurance will continue to be available to us on economically reasonable terms, or at all, or that any future claim will not be excluded or otherwise be denied coverage by any insurer. The successful assertion of one or more large claims against us that exceed available insurance coverage, or the occurrence of changes in our insurance policies, including premium increases or the imposition of large deductible or co-insurance requirements, could have a material adverse effect on our business, including our reputation, financial condition and operating results.

#### Risks Related to Accounting, Compliance, Regulation and Tax

If we fail to maintain effective internal control over financial reporting in the future, the accuracy and timing of our financial reporting may be adversely affected.

Assessing our processes, procedures and staffing in order to improve our internal control over financial reporting is an ongoing process. Preparing our financial statements involves a number of complex processes, many of which are done manually and are dependent upon individual data input or review. These processes include, but are not limited to, calculating revenue, inventory costs and the preparation of our statement of cash flows. While we continue to automate our processes and enhance our review controls to reduce the likelihood for errors, we expect that for the foreseeable future many of our processes will remain manually intensive and thus subject to human error.

If our estimates or judgments relating to our critical accounting policies are based on assumptions that change or prove to be incorrect or if there is a change in accounting principles, our results of operations could fall below expectations of securities analysts and investors, resulting in a decline in the market price of our common stock.

The preparation of financial statements in conformity with accounting principles generally accepted in the United States of America requires management to make estimates and assumptions that affect the amounts reported in the consolidated financial statements and accompanying notes. A change in these principles or interpretations could harm our revenue and financial results, and could affect the reporting of transactions completed before the announcement of a change. In addition, we base our estimates on historical experience and on various other assumptions that we believe to be reasonable under the circumstances, as described in "Management's Discussion and Analysis of Financial Condition and Results of Operations", in Part II, Item 7, of this Annual Report on Form 10-K, the results of which form the basis for making judgments about the carrying values of assets, liabilities, equity, revenue and expenses. Significant assumptions and estimates used in preparing our consolidated financial statements include those related to revenue recognition, inventory valuation and contract

manufacturer/supplier liabilities, income taxes and loss contingencies. If our assumptions change or if actual circumstances differ from those in our assumptions, our results of operations may be adversely affected and may fall below the expectations of securities analysts and investors, resulting in a decline in the market price of our common stock.

# Enhanced United States tax, tariff, import/export restrictions, Chinese regulations or other trade or regulatory barriers may have a negative effect on global economic conditions, financial markets and our business.

There is currently significant uncertainty about the future relationship between the United States, and various other countries, most significantly China, with respect to trade policies, treaties, tariffs and taxes. The U.S. government has and continues to make significant additional changes in U.S. trade policy and has taken certain actions that could negatively impact U.S. trade.

For example, in 2018, the Office of the U.S. Trade Representative enacted various tariffs of 7.5%, 10%, 15% and 25% on imports into the U.S. from China, including communications equipment products and components manufactured and imported from China. Since then, China has retaliated through various trade related measures including imposing tariffs on imports into China from the United States.

The U.S. government continues to add additional entities, in China and elsewhere, to restricted party lists impacting the ability of U.S. companies to provide products, and in certain cases services, to these entities and, in some cases, receive products or services from these entities. Additionally, the U.S. government continues to expand controls enacted in October 2022 restricting the ability to send certain products and technology related to semiconductors, semiconductor manufacturing, and supercomputing to China without an export license. In 2023, the U.S. government expanded the list of advanced integrated circuits subject to heightened export controls, including certain hardware containing these specified integrated circuits, expanded the list of destinations requiring export authorization for such items, and added new restrictions based on the headquarters location of the parties involved. The U.S. government also has expanded the scope of restrictions on the development or production of advanced integrated circuits and certain semiconductor manufacturing equipment, and the restrictions on supercomputing, in China and other countries. Other foreign governments may in turn impose similar or more restrictive controls. These controls or any additional restrictions may impact our ability to export certain products to China or other countries, prohibit us from selling our products to certain of our customers, restrict our ability to use certain Integrated Circuits ("ICs") in our products, or impact our suppliers who may utilize facilities or equipment described in these controls.

It also is possible that the Chinese government will retaliate in ways that could impact our business. For example, China has announced controls on both the use of Micron products and export license requirements on certain materials used, among other things, in the production of semiconductors, optical components, and other electronic devices including germanium and gallium. Additionally, these restrictions could disrupt the ability of China to produce semiconductors and other electronics and impact our ability to source components from China. These restrictions could impact the cost of components or inputs used to produce our products.

Should the relationship between China and Taiwan deteriorate, it is possible that the U.S. government could impose new controls on China, specific parties, or specific kinds of transactions in the region that could impact our business including our ability to source components from China and sell to certain of our customers. These restrictions could impact the cost of components or inputs used to produce our products. Additionally, these controls or any additional restrictions may impact our ability to export certain products to China and/or prohibit us from selling our products to certain of our customers.

We cannot predict what actions may ultimately be taken with respect to trade relations between the United States and China or other countries, what products may be subject to such actions or what actions may be taken by the other countries in retaliation. If we are unable to obtain or use components for inclusion in our products, if component prices increase significantly or if we are unable to export or sell our products to any of our customers, our business, liquidity, financial condition, and/or results of operations would be materially and adversely affected.

As well, due to concerns with products and services from certain semiconductor, telecommunications and video providers based in China, U.S. Congress has enacted bans on the use of certain Chinese-origin components or systems either in items sold to the U.S. government or, in some cases, in the internal networks of government contractors and subcontractors (even if those networks are not used for government-related projects). Further, the Chinese government has responded to these U.S. actions by indicating its intention to develop an unreliable entity list, which may limit the ability of companies on the list to engage in business with Chinese customers.

If tariffs, trade restrictions, or trade barriers remain in place or if new tariffs, trade restrictions, or trade barriers are placed on products such as ours by U.S. or foreign governments, especially China, our costs may increase. We believe we can adjust our supply chain and manufacturing practices to minimize the impact of the tariffs and any impact on the supply chain of components sourced in China, but our efforts may not be successful, there can be no assurance that we will not experience a

disruption in our business related to these or other changes in trade practices and the process of changing suppliers in order to mitigate any such tariff costs could be complicated, time-consuming, and costly.

The U.S. tariffs may also cause customers to delay orders as they evaluate where to take delivery of our products in connection with their efforts to mitigate their own tariff exposure. Such delays create forecasting difficulties for us and increase the risk that orders might be canceled or might never be placed. Current or future tariffs imposed by the U.S. may also negatively impact our customers' sales, thereby causing an indirect negative impact on our own sales. Even in the absence of further tariffs, the related uncertainty and the market's fear of an escalating trade war might cause our distributors and customers to place fewer orders for our products, which could have a material adverse effect on our business, liquidity, financial condition, and/or results of operations.

In June 2022, the import restrictions contained in the Uyghur Forced Labor Prevention Act ("UFLPA") became effective. The UFLPA creates a rebuttable presumption that any goods mined, produced or manufactured, wholly or in part in the Xinjiang Uyghur Autonomous Region ("XUAR") of China, or produced by a listed entity, were made with forced labor and would therefore not be entitled to entry at any U.S. port. Importers are required to present clear and convincing evidence that such goods are not made with forced labor. While we do not source items from the XUAR or from listed parties, and we have increased our supply chain diligence, there is risk that our ability to import components and products may be adversely affected by the UFLPA.

Given the relatively fluid regulatory environment in China and the United States and uncertainty how the U.S. government or foreign governments will act with respect to tariffs, international trade agreements and policies, a trade war, further governmental action related to tariffs or international trade policies, or additional tax or other regulatory changes in the future could directly and adversely impact our financial results and results of operations.

In addition to laws aimed directly at trade, failure of our products to comply with a broader set of evolving industry standards and government regulations may adversely impact our business and in particular our ability to market in particular countries. Our products must comply with various U.S. federal government regulations and standards defined by agencies such as the Federal Communications Commission, standards established by governmental authorities in various foreign countries and recommendations of the International Telecommunication Union. In some circumstances, we must obtain regulatory approvals or certificates of compliance before we can offer or distribute our products in certain jurisdictions or to certain customers. In recent years, certain jurisdictions have tied these approvals to concerns about international relationships, including, e.g., concerns about entities with components sourced from China. Complying with new regulations or obtaining certifications, especially as standards evolve, may be costly and disruptive to our business and also may affect our ability to sell our products where these standards or regulations apply, which in turn may prevent us from sustaining our net revenues or achieving profitability.

Changes in our income taxes or our effective tax rate, enactment of new tax laws or changes in the application of existing tax laws of various jurisdictions or adverse outcomes resulting from examination of our income tax returns could adversely affect our results.

Our income taxes are subject to volatility and could be adversely affected by several factors, some of which are outside of our control, including earnings that are lower than anticipated in countries that have lower tax rates and higher than anticipated in countries that have higher tax rates; our ability to generate and use tax attributes; changes in the valuation of our deferred tax assets and liabilities; transfer pricing adjustments from tax authorities challenging our methods for valuing developed technology or intercompany arrangements; tax effects of nondeductible compensation, including certain stock-based compensation; tax costs related to inter-company restructuring; changes in accounting principles; imposition of withholding or other taxes on payments by subsidiaries or customers; or a change in our decision to indefinitely reinvest certain foreign earnings.

Significant judgment is required to evaluate our tax positions and determine our income tax liability. The accounting guidance for uncertainty in income taxes applies to all income tax positions, including the potential recovery of previously paid taxes, which if settled unfavorably could adversely affect income taxes.

Tax laws are dynamic and subject to change. Changes in tax laws and regulations and interpretations of such laws and regulations, including taxation of earnings outside of the U.S. may have adverse effects on our operating results and could impact the tax treatment of our earnings and cash and cash equivalent balances we currently maintain. Furthermore, due to shifting economic and political conditions, tax policies and rates in various jurisdictions, may be subject to significant change. For example, in 2022, the United States passed the Inflation Reduction Act, which made a number of changes to the Internal Revenue Code of 1986, as amended ("IRC"), including a 15% corporate minimum tax on adjusted financial statement income of certain large companies. The impact of these provisions on our effective tax rate will depend on additional guidance to be

issued by the Treasury Secretary. We are currently evaluating the impact of these provisions on our effective tax rate. While we do not anticipate any materially adverse impacts to our effective tax rate, we cannot provide any assurances that these provisions will not have a materially adverse impact on our effective tax rate. Further, beginning in 2022, the Tax Cuts and Jobs Act of 2017 ("TCJA") eliminated the option to deduct research and development expenditures currently and requires taxpayers to capitalize and amortize them over five years for U.S. incurred expenditures or fifteen years for non-U.S. incurred expenditures, pursuant to IRC Section 174. However, recently proposed tax legislation, if enacted, would restore the ability to deduct currently domestic research and development expenditures through 2025 and would retroactively restore this benefit for 2022 and 2023. Finally, several countries, including the United States and other members of the Organization for Economic Cooperation and Development ("OECD") have reached agreement on a global minimum tax initiative ("Pillar Two"). Other OECD countries are also actively considering changes to existing tax laws or have proposed new laws to align with the recommendations and guidelines proposed by the OECD, including Pillar Two. Enactment of such tax laws could increase our tax obligations in countries where we do business or cause us to change the way we operate our business. We have assessed the impacts of these new laws in countries that we operate in and do not currently anticipate any material impacts to our effective tax rate. However, we cannot provide any assurance that there will not be a material impact to our effective tax rate in the future as a result of these developments.

Finally, we are subject to examination of our income tax returns by the Internal Revenue Service ("IRS") and other tax authorities. Audits by the IRS or other tax authorities are subject to inherent uncertainties and could result in unfavorable outcomes, including potential fines or penalties. As we operate in numerous taxing jurisdictions, the application of tax laws can be subject to diverging and sometimes conflicting interpretations by tax authorities of these jurisdictions. The expense of defending and resolving such audits may be significant. The amount of time to resolve an audit is also unpredictable and may divert management's attention from our business operations. We regularly assess the likelihood of adverse outcomes resulting from tax examinations to determine the adequacy of our provision for income taxes. We cannot assure you that fluctuations in our provision for income taxes or our effective tax rate, the enactment of new tax laws or changes in the application or interpretation of existing tax laws or adverse outcomes resulting from examination of our tax returns by tax authorities will not have an adverse effect on our business, financial condition, results of operations and prospects.

# Failure to comply with governmental laws and regulations could harm our business, financial condition, results of operations and prospects.

Our business is subject to regulation by various federal, state, local and foreign governmental agencies, including agencies responsible for monitoring and enforcing employment and labor laws, workplace safety, product safety, environmental laws (including new laws related to climate change), consumer protection laws, privacy, data protection, anti-bribery laws such as the U.S. Foreign Corrupt Practices Act, import/export controls and sanctions, conflict minerals, federal securities laws and tax laws and regulations. In addition, emerging tools and technologies we utilize in providing our products, like AI and machine learning, may also become subject to regulation under new laws or new applications of existing laws. Violations of these laws and regulations could result in fines and penalties, criminal sanctions against us, our officers or our employees, prohibitions on the conduct of our business, and damage to our reputation.

In addition, in certain jurisdictions, these regulatory requirements may be more stringent than those in the United States. For example, the EU has implemented the General Data Protection Regulation ("GDPR"). The GDPR provides for substantial obligations relating to the handling, storage and other processing of data relating to individuals and administrative fines for violations, which can be up four percent of the previous year's annual revenue or €20 million, whichever is higher. We have relied on the E.U.-U.S. and Swiss-U.S. Privacy Shield programs, and the use of standard contractual clauses approved by the European Commission ("SCCs"), to legitimize these transfers. In July 2020, the Court of Justice of the E.U. ("CJEU") issued a decision invalidating the E.U.-U.S. Privacy Shield and imposing additional obligations in connection with the use of the SCCs. The European Commission subsequently issued new SCCs that address certain of the CJEU's concerns and which are required to be implemented. The effects of the CJEU's decision and related developments relating to cross-border data transfer are uncertain and difficult to predict. Among other effects, we may experience additional costs associated with increased compliance burdens and new contract negotiations with third parties that aid in processing data on our behalf. We may experience reluctance or refusal by current or prospective European customers to use our products, and we may find it necessary or desirable to make further changes to our handling of personal data of residents of the European Economic Area ("EEA"). The regulatory environment applicable to the handling of EEA residents' personal data, and our actions taken in response, may cause us to assume additional liabilities or incur additional costs and could result in our business, operating results and financial condition being harmed. Additionally, we and our customers may face a risk of enforcement actions by data protection authorities in the EEA relating to personal data transfers to us and by us from the EEA. Any such enforcement actions could result in substantial costs and diversion of resources, distract management and technical personnel and negatively affect our business, operating results, and financial condition. Further, the UK has implemented legislation that substantially

mirrors the GDPR, and which provides for fines of up to the greater of 17.5 million British Pounds or four percent of the previous year's annual revenue, whichever is higher. The relationship between the UK and the EU in relation to certain aspects of data protection law remains unclear following the UK's exit from the EU, including with respect to regulation of data transfers between EU member states and the UK. The UK has issued new standard contractual clauses that, like the SCCs, are required to be implemented.

Several jurisdictions have passed new laws and regulations relating to privacy, data protection, and other matters, and other jurisdictions are considering imposing additional restrictions. These laws continue to develop and may be inconsistent from jurisdiction to jurisdiction. For example, the California Consumer Privacy Act ("CCPA") became operative on January 1, 2020. The CCPA requires covered companies to, among other things, provide new disclosures to California consumers, and affords such consumers new abilities to opt-out of certain sales of personal information. Certain aspects of the CCPA and its interpretation remain uncertain and are likely to remain uncertain for an extended period. Further, a new privacy law, the California Privacy Rights Act ("CPRA"), was approved in the November 3, 2020 election. The CPRA modified the CCPA significantly, creating obligations relating to consumer data that commenced on January 1, 2022 and went into effect on July 1, 2023. The CPRA has resulted in further uncertainty and may require us to incur additional costs and expenses in an effort to comply. In addition to the CCPA/CPRA, numerous other states have enacted or are considering similar laws that will require ongoing compliance efforts and investment. For example, Connecticut, Virginia, Colorado and Utah have enacted legislation similar to the CCPA and CPRA that took effect in 2023; Florida, Montana, and Texas have enacted similar legislation that becomes effective in 2024; Delaware, Tennessee and Iowa have enacted similar legislation that will take effect in 2025; and Indiana has enacted similar legislation that will become effective in 2026.

Among other emerging laws relating to privacy and data protection globally, India has released its Digital Personal Data Protection Act 2023, although the full scope of the implementation remains uncertain. We maintain an employee and operational presence in India, and this act may require us to modify our policies and practices and incur increased costs in our efforts to comply.

In addition, some countries are considering or have enacted legislation requiring local storage and processing of data that could increase the cost and complexity of delivering our services. Accordingly, we cannot predict the full impact of the CCPA, the CPRA or other evolving privacy and data protection obligations on our business or operations. Complying with emerging and changing legal and regulatory requirements relating to privacy, data protection and other matters may cause us to incur costs or require us to change our business practices, which could harm our business, financial condition, results of operations and prospects.

We are also subject to environmental laws and regulations governing the management and disposal of hazardous materials and wastes, including the hazardous material content of our products and laws relating to the collection, recycling and disposal of electrical and electronic equipment. Our failure, or the failure of our partners, including our contract manufacturers, to comply with past, present and future environmental laws could result in fines, penalties, third-party claims, reduced sales of our products, re-engineering our products, substantial product inventory write-offs and reputational damage, any of which could harm our business, financial condition, results of operations and prospects. We also expect that our business will be affected by new environmental laws and regulations on an ongoing basis applicable to us and our partners, including our contract manufacturers. To date, our expenditures for environmental compliance have not had a material effect on our results of operations or cash flows. Although we cannot predict the future effect of such laws or regulations, they will likely result in additional costs or require us to change the content or manufacturing of our products, which could have a material adverse effect on our business, financial condition, results of operations and prospects.

From time to time, we may receive inquiries from governmental agencies or we may make voluntary disclosures regarding our compliance with applicable governmental regulations or requirements relating to various matters, including import/export controls, federal securities laws and tax laws and regulations which could lead to formal investigations. Actual or alleged noncompliance with applicable laws, regulations or other governmental requirements could lead to regulatory investigations, enforcement actions, and other proceedings, private claims and litigation, and potentially may subject us to sanctions, mandatory product recalls, enforcement actions, disgorgement of profits, fines, damages, civil and criminal penalties or injunctions. If any governmental fines, penalties, or other sanctions are imposed, or if we do not prevail in any possible civil or criminal litigation, our business, financial condition, results of operations and prospects could be materially adversely affected. In addition, responding to any investigation, action or other proceeding will likely result in a significant diversion of management's attention and resources and an increase in professional fees. Enforcement actions, investigations, and fines, penalties, and other sanctions could harm our business, financial condition, results of operations and prospects.

Issues in the development and use of artificial intelligence, combined with an uncertain regulatory environment, may result in reputational harm, liability, or other adverse consequences to our business operations.

We use machine learning and AI technologies in our offerings and business, including in our Arista Guardian for Network Identity offering, and we are making investments in expanding our AI capabilities in our products, services, and tools, including ongoing deployment and improvement of existing machine learning and AI technologies, as well as developing new product features using AI technologies. AI technologies are complex and rapidly evolving, and we face significant competition from other companies as well as evolving legal and regulatory landscapes. Laws and regulations applicable to AI continue to develop and may be inconsistent from jurisdiction to jurisdiction. For example, the European Union has reached political agreement on an Artificial Intelligence Act that, when finalized, would prohibit certain AI applications and systems and impose additional requirements on the use of certain applications or systems. The use of AI technologies in new or existing products may result in new or enhanced governmental or regulatory scrutiny, new or modified laws or regulations, claims, demands, and litigation, confidentiality, privacy, data protection, or security risks, ethical concerns, or other complications that could adversely affect our business, financial condition, results of operations and prospects.

Uncertainty around new and emerging AI technologies may require additional investment in the development and maintenance of proprietary datasets and machine learning models, development of new approaches and processes to provide attribution or remuneration to creators of training data, and development of appropriate protections, safeguards, and policies for handling the processing of data with AI technologies, which may be costly and could impact our expenses. AI technologies also present emerging ethical and social issues, including with respect to potential or actual bias reflected in, or flawed outputs of, models. AI technologies that we make use of may produce or create outputs that appear correct but are factually inaccurate or otherwise flawed, which may expose us to brand or reputational harm, competitive harm, regulatory scrutiny, and/or legal liability.

# We are subject to governmental export and import controls that could impair our ability to compete in international markets or subject us to liability if we violate these controls.

Our products are subject to various export controls and because we incorporate encryption technology into certain of our products, certain of our products may be exported from various countries only with the required export license or through an export license exception. If we were to fail to comply with the applicable export control laws, customs regulations, economic sanctions or other applicable laws, we could be subject to monetary damages or the imposition of restrictions which could be material to our business, operating results and prospects and could also harm our reputation. Further, there could be criminal penalties for knowing or willful violations, including incarceration for culpable employees and managers. Obtaining the necessary export license or other authorization for a particular sale may be time-consuming and may result in the delay or loss of sales opportunities. Furthermore, certain export control and economic sanctions laws prohibit the shipment of certain products, technology, software and services to embargoed countries and sanctioned governments, entities, and persons. For example, in addition to the controls imposed on China, following Russia's invasion of Ukraine, the United States and other countries imposed restrictions on the import to the US of raw materials and goods from Russia and certain economic sanctions and severe export control restrictions against Russia, Belarus and regions of Ukraine as well as certain Russian nationals and entities which required us, in many cases, to terminate business relationships in those countries. These sanctions and restrictions have continued to increase as the conflict has further escalated, and the United States and other countries could impose wider sanctions and export restrictions as well as prohibitions on the import into the United States of additional raw materials from Russia and take other actions in the future that could further impact our business. Any deterioration in relations between Taiwan and China could lead to additional sanctions or export controls on China, on specific individuals or entities, or otherwise in the region which could impact our ability to sell to certain of our customers, source components from China, or otherwise negatively impact our business. Even though we take precautions to ensure that we and our channel partners comply with all relevant regulations, any failure by us or our channel partners to comply with such regulations could have negative consequences, including reputational harm, government investigations and penalties. In addition, economic sanctions that are vague and not subject to guidance by regulators lead to heightened compliance risk.

Although we have developed procedures and controls to comply with export control and other applicable laws, historically, we have had some instances where we, or a business that we acquired, inadvertently did not fully comply with certain trade laws, but we made relevant disclosures to, and implemented corrective actions with, the appropriate government agencies.

In addition, various countries regulate the import of certain encryption technology, including through import permit and license requirements, and have enacted laws that could limit our ability to distribute our products or could limit our customers' ability to implement our products in those countries. Any change in export or import regulations, economic sanctions or related legislation, shift in the enforcement or scope of existing regulations or change in the countries, governments, persons or technologies targeted by such regulations could result in decreased use of our products by, or in our decreased ability to export or sell our products to, existing or potential customers with international operations or create delays

in the introduction of our products into international markets. Any decreased use of our products or limitation on our ability to export or sell our products could adversely affect our business, financial condition, results of operations and prospects.

# Failure to comply with anti-bribery and anti-corruption laws and anti-money laundering laws, and similar laws, could subject us to penalties and other adverse consequences.

We are subject to the U.S. Foreign Corrupt Practices Act of 1977 (the "FCPA"), the U.S. domestic bribery statute contained in 18 U.S.C. § 201, the United Kingdom Bribery Act 2010, and possibly other anti-bribery and anti-corruption laws and anti-money laundering laws in countries outside of the United States where we conduct our activities. Anti-corruption and anti-bribery laws have been enforced aggressively in recent years and are interpreted broadly to generally prohibit companies, their employees, agents, representatives, business partners, and third-party intermediaries from authorizing, offering, or providing, directly or indirectly, improper payments or benefits to recipients in the public or private sector.

We sometimes leverage third parties to sell our products and conduct our business abroad. We, our employees, agents, representatives, business partners and third-party intermediaries may have direct or indirect interactions with officials and employees of government agencies or state-owned or affiliated entities and we may be held liable for the corrupt or other illegal activities of these employees, agents, representatives, business partners or third-party intermediaries even if we do not explicitly authorize such activities. We cannot assure you that all of our employees, agents, representatives, business partners or third-party intermediaries will not take actions in violation of applicable law for which we may be ultimately held responsible. As we increase our international sales and business, our risks under these laws may increase.

These laws also require that we keep accurate books and records and maintain internal controls and compliance procedures designed to prevent any such actions. While we have policies and procedures to address compliance with such laws, we cannot assure you that none of our employees, agents, representatives, business partners or third-party intermediaries will take actions in violation of our policies and applicable law, for which we may be ultimately held responsible.

Any allegations or violation of the FCPA or other applicable anti-bribery and anti-corruption laws and anti-money laundering laws could result in whistleblower complaints, sanctions, settlements, prosecution, enforcement actions, fines, damages, adverse media coverage, investigations, loss of export privileges, severe criminal or civil sanctions, or suspension or debarment from government contracts, all of which may have an adverse effect on our reputation, business, results of operations, and prospects. Responding to any investigation or action will likely result in a materially significant diversion of management's attention and resources and significant defense costs and other professional fees.

#### Risks Related to Ownership of Our Common Stock

# The trading price of our common stock has been and may continue to be volatile, and the value of your investment could decline.

The trading price of our common stock has historically been and is likely to continue to be volatile and could be subject to wide fluctuations in response to various factors, some of which are beyond our control. These fluctuations could cause you to lose all or part of your investment in our common stock. Factors that could cause fluctuations in the market price of our common stock include, but are not limited to, forward-looking statements related to future revenue, gross margins and earnings per share, changes or decreases in our growth rate, manufacturing, supply or distribution shortages or constraints, ratings changes by securities analysts, actual or anticipated announcements of new products by our company or our competitors, litigation, actual or anticipated changes or fluctuations in our results of operations, regulatory developments, repurchases of our common stock, departures of key executives, the financial results or financial projections of our large customers, major catastrophic events, macroeconomic factors including inflation and interest rate fluctuations and other broad market and industry fluctuations.

In addition, technology stocks have historically experienced high levels of volatility and, if the market for technology stocks or the stock market in general experiences a loss of investor confidence, the market price of our common stock could decline for reasons unrelated to our business, financial condition, results of operations and prospects. The market price of our common stock might also decline in reaction to events that affect other companies in our industry even if these events do not directly affect us, or where actual financial results do not meet the expectations set by industry analysts or other market participants. In the past, following periods of volatility in the market price of a company's securities, securities class action litigation has often been brought against that company. If the market price of our common stock is volatile, we may become the target of securities litigation. Securities litigation could result in substantial costs and divert our management's attention and resources from our business and prospects. This could have a material adverse effect on our business, financial condition, results of operations and prospects.

We have adopted stock repurchase programs to repurchase shares of our common stock; however, any future decisions to reduce or discontinue repurchasing our common stock pursuant to stock repurchase programs could cause the market price of our common stock to decline.

Although our board of directors has authorized stock repurchase programs, any determination to execute stock repurchase programs will be subject to, among other things, our financial position and results of operations, available cash and cash flow, capital requirements, and other factors, as well as our board of director's continuing determination that the repurchase programs are in the best interests of our shareholders and is in compliance with all laws and agreements applicable to the repurchase programs. Our stock repurchase program does not obligate us to acquire any common stock. If we fail to meet any expectations related to stock repurchases, the market price of our common stock could decline, and could have a material adverse impact on investor confidence. Additionally, price volatility of our common stock over a given period may cause the average price at which we repurchase our common stock to exceed the stock's market price at a given point in time.

We may further increase or decrease the amount of repurchases of our common stock in the future. Any reduction or discontinuance by us of repurchases of our common stock pursuant to our current stock repurchase program could cause the market price of our common stock to decline. Moreover, in the event repurchases of our common stock are reduced or discontinued, our failure or inability to resume repurchasing common stock at historical levels could result in a lower market valuation of our common stock.

Sales of substantial amounts of our common stock in the public markets, or the perception that such sales might occur, could reduce the market price that our common stock might otherwise attain and dilute your voting power and your ownership interest in us.

Sales of a substantial number of shares of our common stock in the public market, or the perception that such sales could occur, could adversely affect the market price of our common stock and may make it more difficult for you to sell your common stock at a time and price that you deem appropriate and may dilute your voting power and your ownership interest in us. In addition, we have registered the offer and sale of all shares of common stock that we may issue under our equity compensation plans. If holders, by exercising their registration rights, sell large numbers of shares, it could adversely affect the market price of our common stock.

# Insiders have substantial control over us, which could limit your ability to influence the outcome of key transactions, including a change of control.

Our directors, executive officers and each of our stockholders who own greater than 10% of our outstanding common stock together with their affiliates, in the aggregate, beneficially own approximately 18.4% of the outstanding shares of our common stock, based on shares outstanding as of December 31, 2023. As a result, these stockholders, if acting together, could exercise a significant level of influence over matters requiring approval by our stockholders, including the election of directors and the approval of mergers, acquisitions or other extraordinary transactions. They may also have interests that differ from yours and may vote in a way with which you disagree and which may be adverse to your interests. This concentration of ownership may also discourage a potential investor from acquiring our common stock due to the limited voting power of such stock or otherwise may have the effect of delaying, preventing or deterring a change of control of our company, could deprive our stockholders of an opportunity to receive a premium for their common stock as part of a sale of our company and might ultimately affect the market price of our common stock.

#### Our charter documents and Delaware law could discourage takeover attempts and lead to management entrenchment.

Our amended and restated certificate of incorporation and amended and restated bylaws contain provisions that could delay or prevent a change in control of our company. These provisions could also make it difficult for stockholders to elect directors that are not nominated by the current members of our board of directors or take other corporate actions, including effecting changes in our management. These provisions include:

- a classified board of directors with three-year staggered terms, which could delay the ability of stockholders to change the membership of a majority of our board of directors;
- the ability of our board of directors to issue shares of preferred stock and to determine the price and other terms of those shares, including preferences and voting rights, without stockholder approval, which could be used to significantly dilute the ownership of a hostile acquirer;
- the exclusive right of our board of directors to elect a director to fill an unfilled seat on our board of directors created by the expansion of our board of directors or the resignation, death or removal of a director, which prevents stockholders from being able to fill vacancies on our board of directors;

- a prohibition on stockholder action by written consent, which forces stockholder action to be taken at an annual or special meeting of our stockholders;
- the requirement that a special meeting of stockholders may be called only by the chairman of our board of directors, our chief executive officer, our president (in the absence of our chief executive officer) or a majority vote of our board of directors, which could delay the ability of our stockholders to force consideration of a proposal or to take action, including the removal of directors;
- the requirement for the affirmative vote of holders of at least 66 2/3% of the voting power of all of the then outstanding shares of the voting stock, voting together as a single class, to amend the provisions of our amended and restated certificate of incorporation relating to the structure of our board of directors, the management of our business, and certain rights of our stockholders (including the right to take action by written consent) or for our stockholders to amend our amended and restated bylaws, which may inhibit the ability of an acquirer to effect such amendments to facilitate an unsolicited takeover attempt;
- the ability of our board of directors, by majority vote, to amend the bylaws, which may allow our board of directors to
  take additional actions to prevent an unsolicited takeover and inhibit the ability of an acquirer to amend the bylaws to
  facilitate an unsolicited takeover attempt; and
- advance notice procedures with which stockholders must comply to nominate candidates to our board of directors or to
  propose matters to be acted upon at a stockholders' meeting, which may discourage or deter a potential acquirer from
  conducting a solicitation of proxies to elect the acquirer's own slate of directors or otherwise attempting to obtain
  control of us.

In addition, as a Delaware corporation, we are subject to Section 203 of the Delaware General Corporation Law. These provisions may prohibit large stockholders, in particular those owning 15% or more of our outstanding voting stock, from merging or combining with us for a certain period of time.

#### **General Risks**

If we are unable to hire, retain, train and motivate qualified personnel and senior management, our business, financial condition, results of operations and prospects could suffer.

Our future success depends, in part, on our ability to continue to attract and retain highly skilled personnel, particularly software engineering and sales personnel. In addition, we are expanding internationally and into adjacent markets including the enterprise market, which requires a significant investment of time, effort and financial resources into hiring and training our sales force to address these markets. If we do not effectively train our direct sales force, we may be unable to add new customers, increase sales to our existing customers, or successfully expand into new markets. Competition for highly skilled personnel is often intense, especially in the San Francisco Bay Area where we have a substantial presence and need for highly skilled personnel. Many of the companies with which we compete for experienced personnel have greater resources than we have to provide more attractive compensation packages and other amenities. Research and development personnel are aggressively recruited by startup and growth companies, which are especially active in many of the technical areas and geographic regions in which we conduct product development. In addition, in making employment decisions, particularly in the high-technology industry, job candidates often consider the value of the stock-based compensation they are to receive in connection with their employment. Declines in the market price of our stock could adversely affect our ability to attract, motivate or retain key employees. In addition, our future performance also depends on the continued services and continuing contributions of our senior management to execute our business plan and to identify and pursue new opportunities and product innovations. Our employment arrangements with our employees do not generally require that they continue to work for us for any specified period, and therefore, they could terminate their employment with us at any time. If we are unable to attract or retain qualified personnel, or if there are delays in hiring required personnel, our business, financial condition, results of operations and prospects may be seriously harmed.

Our business is subject to the risks of earthquakes, fire, power outages, floods, health epidemics and other catastrophic events including as a result of climate change and to interruption by man-made problems such as terrorism and war.

Our corporate headquarters and the operations of our key manufacturing vendors, logistics providers and partners, as well as many of our customers, are located in areas exposed to risks of natural disasters such as earthquakes and tsunamis, including the San Francisco Bay Area, Japan and Taiwan. In addition, climate change may result in greater frequency and severity of natural disasters. A significant natural disaster, such as an earthquake, tsunami, fire or a flood, or other catastrophic event such as the COVID-19 pandemic or other disease outbreak, could have a material adverse effect on our or their business, which could in turn materially affect our financial condition, results of operations and prospects. These events could result in

manufacturing and supply chain disruptions, shipment delays, order cancellations, and sales delays which could result in missed financial targets. Any health epidemic could have a material adverse effect on our ability to obtain components for our products that are supplied from Asia or to manufacture our products in Asia. Any such disruption of our suppliers, our contract manufacturers or our service providers would likely impact our sales and operating results. In addition, a health epidemic could adversely affect the economies of many countries, resulting in an economic downturn that could affect demand for our products and likely impact our operating results. In addition, acts of terrorism and war could cause disruptions in our business or the business of our manufacturers, logistics providers, partners or customers or the economy as a whole. Given our typical concentration of sales at each quarter end, any disruption in the business of our manufacturers, logistics providers, partners or customers that affects sales at the end of our quarter could have a particularly significant adverse effect on our quarterly results.

#### We have not paid dividends in the past and do not intend to pay dividends for the foreseeable future.

We have never declared nor paid any dividends on our common stock, and we do not anticipate paying any cash dividends in the future. As a result, you may only receive a return on your investment in our common stock if the market price of our common stock increases.

#### Item 1B. Unresolved Staff Comments

None.

#### Item 1C. Cybersecurity

#### Cybersecurity Risk Management and Strategy

We have developed and implemented a cybersecurity risk management program intended to protect the confidentiality, integrity, and availability of our critical systems and information. In addition, our Legal and Information Technology (IT)/Information Security (IS) teams work together to oversee our compliance with applicable laws and regulations and coordinate with subject matter experts throughout our business to identify, monitor and mitigate risk including information security risk management and cyber defense programs.

Our cybersecurity risk management program is aligned with our overall enterprise risk management programs and shares common methodologies, reporting channels and governance processes that apply across the enterprise risk management programs to other legal, compliance, strategic, operational, and financial risk areas.

Our cybersecurity risk management program includes:

- an information security management systems policy, including a business continuity policy, acceptable use and physical security policies, and an incident response policy and plan for responding to cybersecurity incidents, among others;
- risk assessments designed to help identify material cybersecurity risks to our critical systems, information, products, services, and our broader enterprise IT environment;
- a security team principally responsible for managing (1) our cybersecurity risk assessment processes, (2) our security controls, and (3) our response to cybersecurity incidents;
- the use of internal audit teams and external service providers, where appropriate, to assess, test or otherwise assist with aspects of our security controls;
- cybersecurity awareness, data protection, and privacy training of our employees, incident response personnel, and senior management; and
- a vetting and management process for third party service providers, suppliers, and vendors

Through this program, our IT/IS team identifies and executes improvements based upon its own assessments, public cybersecurity events and the identification of new risks by third parties, including our external cybersecurity consultants. As part of these continuous improvement efforts, there may be times when the IT/IS team prioritizes certain cybersecurity fixes or program improvements over other measures, which could lead to new known or unknown risks being identified on an ongoing basis. Cybersecurity threat actors are often highly sophisticated and nimble in their attacks. Despite these efforts, we cannot guarantee that our priorities and efforts will prevent any cybersecurity incident from happening.

We also engage in periodic testing programs, using both internal assets and external consultants, including penetration testing, and incorporate multiple layers of physical, logical and written controls into our cybersecurity risk management program. Our IT/IS team leverages centralized identity management, encryption configurations and technologies on the systems, devices, and third-party connections used in our operations.

We also maintain cyber liability insurance coverage. While we currently hold such coverage, we cannot be certain that our insurance coverage will be adequate for liabilities actually incurred, that insurance will continue to be available to us on economically reasonable terms, or at all, or that any future claim will not be excluded or otherwise be denied coverage by any insurer.

As of the date of this report, we have not identified any risks from cybersecurity threats, including as a result of any previous cybersecurity incidents, that we believe have, or are likely to, materially affect us, our business strategy, results of operations, or financial condition. For additional information concerning risks from cybersecurity threats, please refer to Item 1A, "Risk Factors," in this annual report on Form 10-K, including the risk factors in the category entitled, "Risks Related to Cybersecurity and Data Privacy".

## **Cybersecurity Governance**

Our Board considers cybersecurity risk as part of its risk oversight function and has delegated to the Audit Committee (Committee) oversight of cybersecurity and other information technology risks. The Committee oversees management's implementation of our cybersecurity risk management program. The Committee receives quarterly reports from our Vice President and Chief Information Security Officer (CISO), in conjunction with other senior managers, on cybersecurity risks. In addition, these managers update the Committee, as necessary, regarding any material cybersecurity incidents, as well as incidents with lesser impact potential. The Committee reports to the full Board on cybersecurity no less frequently than once annually. The full Board also receives briefings from management on our cyber risk management program on a periodic basis.

Our cybersecurity program includes an annual funding and forecast process, and we have further established processes to secure additional funding in response to emerging risks, threats and identified improvement opportunities. Our IS team, led by one of our Vice Presidents who also serves as our CISO, is responsible for assessing and managing risks from cybersecurity threats. The IS team has primary responsibility for our overall cybersecurity risk management program and supervises both our internal cybersecurity personnel and our external cybersecurity consultants.

Our CISO has over 20 years of experience in the cybersecurity industry and has been instrumental in building several key security technologies, viz. Network Intrusion Prevention Systems (NIPS), Host Intrusion Prevention Systems (HIPS), Web Application Firewalls (WAF), Whitelisting, Endpoint/Server Host Monitoring (EDR) and Virtualization Based Security (VBS). Previously, our CISO served in senior executive and technical leadership roles in several security companies. In addition, our CISO has experience as a pen-tester and has in-depth knowledge of operating system, networking and security products. Our CISO holds a bachelor's degree in computer science and a master's degree in software systems. In addition, our IS team includes over 20 members each with experience in network security related roles, with the two IS leads reporting to our CISO each having more than 20 years of security experience.

Our management team, including our CISO in consultation with our Chief Technology Officer and Chief Financial Officer, supervises efforts to prevent, detect, mitigate, and remediate cybersecurity risks and incidents, which may include: briefings from internal security personnel; threat intelligence and other information obtained from governmental, public or private sources, including external cybersecurity consultants; and alerts and reports produced by security tools deployed in our IT environment. However, as indicated above, we cannot guarantee that our efforts will prevent any cybersecurity incident from occurring.

As part of our IT security program, our Cybersecurity Executive Committee and Information Security Steering Committee meet throughout the year to monitor and assess information security risks. In addition, we perform an enterprise risk assessment that is reviewed by the Committee and our Board of Directors on an annual basis and monitored on a quarterly basis by the Committee. The enterprise risk assessment is an assessment of key risks, including information security risks, data privacy, supply chain, human capital, and other risks.

# **Item 2. Properties**

Our corporate headquarters are located in Santa Clara, California where we lease approximately 180,000 square feet of space under a lease agreement that expires in September 2026. During the year ended December 31, 2021, we purchased land and the improvements thereon in Santa Clara, California to construct a building for office and lab space. In addition, we lease office spaces for data centers, operations, sales personnel and research and development in locations throughout the U.S. and various international locations, including Ireland, Canada, India, and Australia. We also lease data centers in the U.S., Ireland and Australia. We believe that our current facilities are adequate to meet our current needs and are being utilized by our business.

# **Item 3. Legal Proceedings**

The information set forth under the "Legal Proceedings" in Note 5. Commitments and Contingencies of the Notes to Consolidated Financial Statements included in Part II, Item 8, of this Annual Report on Form 10-K is incorporated herein by reference.

# **Item 4. Mine Safety Disclosures**

Not applicable.

# Item 5. Market for Registrant's Common Equity, Related Stockholder Matters, and Issuer Purchases of Equity Securities

#### **Market Information**

Our common stock is listed on the NYSE under the symbol "ANET". As of February 7, 2024, there were 52 holders of record of our common stock. Because many of our shares of common stock are held by brokers and other institutions on behalf of stockholders, we are unable to estimate the total number of stockholders represented by these record holders.

#### **Dividend Policy**

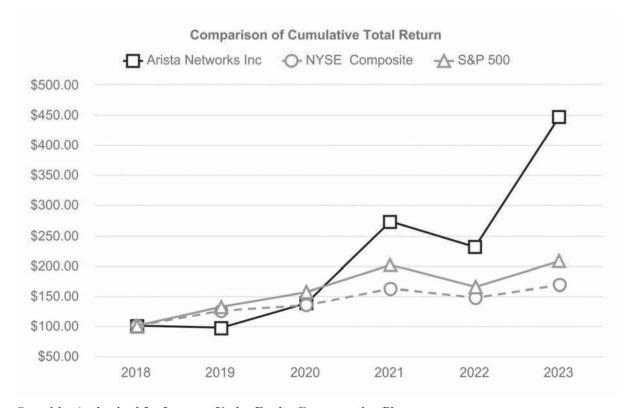
We have never declared nor paid any dividends on our common stock, and we do not anticipate paying any cash dividends in the foreseeable future.

#### **Stock Performance Graph**

The following shall not be deemed "filed" for purposes of Section 18 of the Exchange Act, or incorporated by reference into any of our other filings under the Exchange Act or the Securities Act, except to the extent we specifically incorporate it by reference into such filing.

The following graph compares the cumulative total return of our common stock with the total return for the NYSE Composite Index and the Standard & Poor's 500 Index (the "S&P 500") from December 31, 2018 (the last trading day of the year) to December 31, 2023.

The graph assumes \$100 was invested at the market close on December 31, 2018 in the Company's common stock and in each of the aforementioned indices with the re-investment of dividends, if any. The stock price performance on the following graph is not necessarily indicative of future stock price performance.



# Securities Authorized for Issuance Under Equity Compensation Plans

Information about securities authorized for issuance under our equity compensation plans is provided in Note 6. Stockholders' Equity and Stock-Based Compensation of the Notes to Consolidated Financial Statements included in Part II, Item 8, of this Annual Report on Form 10-K.

#### **Recent Sales of Unregistered Equity Securities**

There were no sales of unregistered securities during fiscal year 2023.

#### **Issuer Repurchases of Equity Securities**

Under our equity incentive plans, certain participants may exercise options prior to vesting, subject to a right of repurchase by us. During the fourth quarter of 2023, there were no repurchases of unvested shares of our common stock made pursuant to our equity incentive plans as a result of us exercising our rights nor pursuant to any publicly-announced plan or program.

#### **Stock Repurchase Program**

In October 2021, our board of directors authorized a \$1.0 billion stock repurchase program (the "Repurchase Program"). This authorization allows us to repurchase shares of our common stock funded from working capital. The Repurchase Program expires in the fourth quarter of 2024. Repurchases may be made at management's discretion from time to time on the open market, through privately negotiated transactions, transactions structured through investment banking institutions, block purchase techniques, 10b5-1 trading plans, or a combination of the foregoing. The Repurchase Program does not obligate us to acquire any of our common stock and may be suspended or discontinued by us at any time without prior notice.

We did not repurchase any shares during the three months ended December 31, 2023. For our repurchase activities made during the year ended December 31, 2023, please refer to Note 6. Stockholders' Equity and Stock-Based Compensation of the Notes to Consolidated Financial Statements included in Part II, Item 8, of this Annual Report on Form 10-K.

#### Item 6. [Reserved]

#### Item 7. Management's Discussion and Analysis of Financial Condition and Results of Operations

You should read the following discussion and analysis of our financial condition and results of operations together with the consolidated financial statements and related notes that are included elsewhere in this Annual Report on Form 10-K. This discussion contains forward-looking statements based upon current plans, expectations and beliefs that involve risks and uncertainties. Our actual results may differ materially from those anticipated in these forward-looking statements as a result of various factors, including those set forth under "Risk Factors" and elsewhere in this Annual Report on Form 10-K.

#### Overview

Arista Networks is an industry leader in data-driven, client to cloud networking for large data center, campus and routing environments. Arista's platforms deliver availability, agility, automation, analytics and security through an advanced network operating stack. Since Arista's inception, our founders have reimagined cloud networks for performance, scale and programmability with a focus on differentiating in three ways: uncompromising quality, advanced open and standards-based technology and a robust quality assurance capability built on a suite of automated diagnostics. At the core of Arista's platform is Arista's EOS, a modernized publish-subscribe state-sharing networking operating system. Arista EOS, combined with a set of network applications and our Ethernet switching and routing platforms using best of breed merchant silicon, provides customers with a highly competitive and diversified portfolio of products with improved price/performance and time to market.

We generate revenue primarily from sales of our switching and routing platforms, which incorporate our EOS software, and related network applications. We also generate revenue from post-contract support ("PCS"), which customers typically purchase in conjunction with our products, and renewals of PCS. We sell our products through both our direct sales force and our channel partners. Our customers span a range of industries and geographies including large cloud customers or hyperscalers, other internet providers, service providers, financial services organizations, government agencies and a cross section of enterprise customers. Over the past five years, we have diversified the types of enterprise customers we sell to and have continued to expand our presence across a wide spectrum of industries including media and entertainment, healthcare, oil and gas, education, manufacturing, industrial, and more.

Historically, large purchases by a relatively limited number of customers have accounted for a significant portion of our revenue. We have experienced unpredictability in the timing of orders from these large customers primarily due to the time it takes these customers to evaluate, test, qualify and accept our newer products, the overall complexity of these large orders and changes in demand patterns specific to these customers, including reductions in capital expenditures by these customers and the impact of cost reduction and other efficiency efforts by these customers. For example, sales to our end customers Microsoft and Meta Platforms represented 18% and 21% of our total revenue, respectively, in fiscal 2023, 16% and 26% of our total revenue, respectively, in fiscal 2022 and, 15% and less than 10% of our total revenue, respectively in fiscal 2021. This variability in customer concentration has been linked to the timing of new product deployments and spending cycles with these customers, and we expect continued variability in our customer concentration and timing of sales on a quarterly and annual basis. In addition, an increased focus on the deployment of AI enabled solutions by these customers has accelerated the need for advanced technology offerings including some offerings from potential new market entrants. This prioritization of AI related infrastructure investment has come in conjunction with the announcement of various cost reduction measures, including optimization and increased efficiency in non-AI related capital expenditures. In some instances, such measures have had, and may continue to have, an impact on certain current or future projects and have reduced our visibility to customer demand, increased our risk of excess and obsolescence charges on existing products, and may result in reductions in future demand and negatively impact our revenue, financial condition, business or prospects. Furthermore, we typically provide pricing discounts to large customers, which reduces gross margins for the period in which such sales occur.

We believe that cloud computing represents a fundamental shift from traditional legacy network architectures. As organizations of all sizes have moved workloads to the cloud, spending on cloud and next-generation data centers has increased rapidly, while traditional legacy IT spending has grown at a slower rate. Our cloud networking platforms are well positioned to address the growing cloud networking market, and to address increasing performance requirements driven by the growing number of connected devices, as well as the need for constant connectivity and access to data and applications.

The markets for cloud networking solutions are highly competitive and characterized by rapidly changing technology, changing end-customer needs, evolving industry standards, frequent introductions of new products and services, and industry consolidation. We expect competition to intensify in the future as the market for cloud networking expands and existing competitors and new market entrants introduce new products or enhance existing products. Our future success is dependent upon our ability to continue to evolve and adapt to our rapidly changing environment. We must also continue to develop

market-leading products and features that address the needs of our existing and new customers, and increase sales in the enterprise data center switching, and campus workspace markets. We intend to continue expanding our sales force and marketing activities in key geographies, as well as our relationships with channel, technology and system-level partners in order to reach new customers more effectively, increase sales to existing customers, and provide services and support. In addition, we intend to continue to invest in our research and development organization to enhance the functionality of our existing cloud networking platform, introduce new products and features, and build upon our technology leadership. We believe one of our greatest strengths lies in our ability to rapidly develop new features and applications.

Our development model is focused on the development of new products based on our EOS software and enhancements to EOS. We engineer our products to be agnostic with respect to the underlying merchant silicon architecture. The programmability of EOS has allowed us to expand our software applications to address the ever-increasing demands of cloud networking, including workflow automation, network visibility, analytics and network detection and response, and has further allowed us to integrate rapidly with a wide range of third-party applications for virtualization, management, automation, orchestration and network services. This enables us to focus our research and development resources on our software core competencies and to leverage the investments made by merchant silicon vendors to achieve cost-effective solutions. We work closely with third-party contract manufacturers to manufacture our products. Our contract manufacturers deliver our products to our third-party direct fulfillment facilities. We and our fulfillment partners then perform labeling, final configuration, quality assurance testing and shipment to our customers.

## **Macroeconomic Update**

Global economic and business activities continue to face widespread macroeconomic uncertainties, including inflation, monetary policy shifts, recession risks, and potential supply chain and other disruptions such as the Russia-Ukraine and Israel-Hamas conflicts, the Houthi attacks on marine vessels in the Red Sea, and the U.S. trade war with China.

As we exit 2023, the business is emerging from a period of unprecedented global supply chain disruptions. Throughout this period, we made significant supply chain investments, including funding additional working capital and incremental purchase commitments in response to extended visibility to deployment plans from our customers. We have worked closely with our contract manufacturers and supply chain partners to ramp production following a period of delayed component sourcing and workforce disruptions. This increased capacity has allowed us to ship products against previously committed demand/deployment plans and accelerate some deployments where needed, while trying to limit building customer inventory, and to some extent balancing customer lead times with those currently experienced from our key suppliers. As a result, some shipments against these previously committed demand/deployment plans have extended into 2024.

As the global supply chain has experienced some improvements and as customer lead times have been reduced from their peak, we have seen and expect to continue to see a commensurate reduction in visibility to customer demand and a gradual return to shorter demand-planning horizons resulting in lower demand levels. Given these shipment and order patterns, near term revenue trends may not be solely reflective of current demand levels, but as discussed above will benefit from demand/deployment plans that had been previously committed. While inventory and working capital levels may remain elevated in the near term, we expect that purchase commitments will continue to decline as supplier lead times shorten. The larger magnitude of these balances, combined with a reduction in customer demand-planning horizons and shifting customer product priorities, has resulted in increased risk that we may not be able to sell all of this inventory, which in turn has resulted, and may in the future result, in additional excess and obsolete inventory and supplier liability charges.

In addition, inflation pressure in our supply chain, scarcity of some materials needed to build our products and disruptions to our manufacturing process have increased our cost of revenue and have impacted, and may continue to negatively impact our gross margin. Our operating cash-flows have also been and may continue to be negatively impacted by significant component inventories on hand or at our contract manufacturers. While we have seen improvements in our supply chain and manufacturing operations, any remaining or new supply chain and manufacturing related constraints could negatively impact our business in future periods. In addition, although our business has experienced limited disruption as a result of the recent Russia-Ukraine conflict, continued escalation of this conflict as well as the Israeli-Hamas conflict and Houthi movement in the Red Sea may negatively impact the global economy and our future operating results and financial condition.

Management continues to actively monitor the impact of macroeconomic factors on the Company's financial condition, liquidity, operations, suppliers, industry, and workforce. The extent of the impact of these factors on our operational and financial performance, including our ability to execute our business strategies and initiatives in the expected time frame, will depend on future developments, the impact on our customers, partners, employees, contract manufacturers and supply

chain, all of which continue to evolve and are unpredictable. In addition, any continued or renewed disruption in manufacturing and supply resulting from these factors could negatively impact our business. We also believe that some of our customers, following a year of elevated purchases, must now consider changing technology roadmaps and priorities, including the need for the rapid deployment of AI and related technologies, resulting in some uncertainty as to future investment plans and a more constrained approach to some forecasts and orders in the near term. In addition, any prolonged economic disruptions or further deterioration in the global economy could have a negative impact on demand from our customers in future periods, particularly in the enterprise market where we are continuing to expand our penetration. Accordingly, current results and financial conditions discussed herein may not be indicative of future operating results and trends.

#### **Results of Operations**

#### Year Ended December 31, 2023 Compared to Year Ended December 31, 2022

Revenue, Cost of Revenue and Gross Margin (in thousands, except percentages)

	Year Ended December 31,					
	2023		2022		Change	e in
	\$	% of Revenue	\$	% of Revenue	\$	0/0
Revenue						
Product	\$5,029,493	85.8 %	\$3,716,079	84.8 %	\$1,313,414	35.3 %
Service	830,675	14.2	665,231	15.2	165,444	24.9
Total revenue	5,860,168	100.0	4,381,310	100.0	1,478,858	33.8
Cost of revenue						
Product	2,061,167	35.2	1,573,629	35.9	487,538	31.0
Service	168,720	2.9	131,985	3.0	36,735	27.8
Total cost of revenue	2,229,887	38.1	1,705,614	38.9	524,273	30.7
Gross profit	\$3,630,281	61.9 %	\$2,675,696	61.1 %	\$ 954,585	35.7 %
Gross margin	61.9 %		61.1 %			

#### Revenue by Geography (in thousands, except percentages)

	Year Ended December 31,					
	2023	% of Total	2022	% of Total		
Americas	\$4,651,193	79.4 %	\$3,462,621	79.0 %		
Europe, Middle East and Africa	670,960	11.4	529,800	12.1		
Asia-Pacific	538,015	9.2	388,889	8.9		
Total revenue	\$5,860,168	100.0 %	\$4,381,310	100.0 %		

#### Revenue

Product revenue primarily consists of sales of our switching and routing products, and related network applications. Service revenue is primarily derived from sales of PCS contracts, which are typically purchased in conjunction with our products, and subsequent renewals of those contracts. We expect our revenue may vary from period to period based on, among other things, the timing, size, and complexity of orders, especially with respect to our large customers.

Product revenue increased by \$1.3 billion, or 35.3%, for the year ended December 31, 2023 compared to 2022. These increases reflect increased shipments of our switching and routing products across our customer base, including improved supply availability for our enterprise customers. In addition, service revenue increased by \$165.4 million, or 24.9%, in the year ended December 31, 2023 compared to 2022, as a result of continued growth in initial and renewal support contracts as our customer installed base has continued to expand. International revenues as a percentage of our total revenues decreased from 21.0% in 2022 to 20.6% in 2023, which was primarily driven by changes in the geographic mix of sales to our large global customers.

#### Cost of Revenue and Gross Margin

Cost of product revenue primarily consists of amounts paid for inventory to our third-party contract manufacturers and merchant silicon vendors, overhead costs of our manufacturing operations, including freight, and other costs associated with manufacturing our products and managing our inventory and supply chain. Cost of service revenue primarily consists of personnel and other costs associated with our global customer support and services organizations.

Cost of revenue increased by \$524.3 million, or 30.7% for the year ended December 31, 2023 compared to 2022. These increases were primarily driven by a corresponding increase in product and service revenues, combined with an increase in provisions for excess/obsolete inventory and supplier liability charges.

Gross margin, or gross profit as a percentage of revenue, has been and will continue to be affected by a variety of factors, including pricing pressure on our products and services due to competition, the mix of sales to large customers who generally receive lower pricing, the mix of products sold, manufacturing-related costs, including costs associated with supply chain sourcing activities, merchant silicon costs, and excess/obsolete inventory charges, including charges for excess/obsolete component inventory held by our contract manufacturers and suppliers. We expect our gross margin to fluctuate over time, depending on the factors described above.

Gross margin increased from 61.1% for the year ended December 31, 2022 to 61.9% for the year ended December 31, 2023. These changes reflect an improvement in product margins driven by a lower mix of revenue from our larger customers, partly offset by an increase in excess/obsolete inventory-related charges. In addition, our gross margin benefited in 2023 from the leverage of relatively fixed overhead costs on a higher revenue base.

#### Operating Expenses (in thousands, except percentages)

Our operating expenses consist of research and development, sales and marketing, and general and administrative expenses. The largest component of our operating expenses is personnel costs. Personnel costs consist of wages, benefits, bonuses and, with respect to sales and marketing expenses, sales commissions. Personnel costs also include stock-based compensation and travel-related expenses.

	Year Ended December 31,								
		2023	3		2022	2	Change in		
		\$	% of Revenue		\$	% of Revenue	\$	0/0	
Operating expenses:									
Research and development	\$	854,918	14.6 %	\$	728,394	16.6 %	\$ 126,524	17.4 %	
Sales and marketing		399,034	6.8		326,955	7.5	72,079	22.0	
General and administrative		119,080	2.0		93,241	2.1	25,839	27.7	
Total operating expenses	\$	1,373,032	23.4 %	\$	1,148,590	26.2 %	\$ 224,442	19.5 %	

#### Research and development.

Research and development expenses consist primarily of personnel costs, prototype expenses, third-party engineering costs, and an allocated portion of facility and IT costs. Our research and development efforts are focused on new product development and maintaining and developing additional functionality for our existing products, including new releases and upgrades to our EOS software and applications. We expect our research and development expenses to increase in absolute dollars as we continue to invest in software development in order to expand the capabilities of our cloud networking platform, introduce new products and features, and continue to invest in our technology.

Research and development expenses increased by \$126.5 million, or 17.4%, for the year ended December 31, 2023 compared to 2022. The increase was primarily due to a \$84.1 million increase in personnel costs driven by an increase in headcount, and a \$40.7 million increase in new product introduction costs, including non-recurring engineering costs and prototype expenses as we expand our product portfolio.

#### Sales and marketing.

Sales and marketing expenses consist primarily of personnel costs, marketing, trade shows, and other promotional activities, and an allocated portion of facility and IT costs. We expect our sales and marketing expenses to increase in absolute dollars as we continue to expand our sales and marketing efforts worldwide.

Sales and marketing expenses increased by \$72.1 million, or 22.0%, for the year ended December 31, 2023 compared to 2022. The increase was primarily caused by increased personnel costs driven by headcount growth, in addition to increased sales and marketing events and field demonstration costs.

#### General and administrative.

General and administrative expenses consist primarily of personnel costs and professional services costs for our finance, human resources, legal and certain executive functions. Our professional services costs are primarily related to external legal, accounting, and tax services.

General and administrative expenses increased by \$25.8 million, or 27.7%, for the year ended December 31, 2023 compared to 2022. The increase was primarily caused by an increase in personnel costs driven by increased stock-based compensation, and increased legal and professional fees.

#### Other Income, Net (in thousands, except percentages)

Other income (expense), net consists primarily of interest income from our cash, cash equivalents and marketable securities, gains and losses on our marketable securities and strategic investments, and foreign currency transaction gains and losses. We expect other income (expense), net may fluctuate in the future as a result of the re-measurement of our equity investments upon the occurrence of either observable price changes or impairments, changes in interest rates or returns on our cash and cash equivalents and marketable securities, and foreign currency exchange rate fluctuations.

Year Ended December 31,							
	2023			2022		Change in	
	\$	% of Revenue		\$	% of Revenue	\$	%
\$	152,421	2.6 %	\$	27,556	0.6 %	\$ 124,865	453.1 %
	18,699	0.3		27,479	0.6	(8,780)	(32.0)
	(6,343)	(0.1)		(345)	_	(5,998)	1,738.6
\$	164,777	2.8 %	\$	54,690	1.2 %	\$ 110,087	201.3 %
	\$	\$ 152,421 18,699 (6,343)	\$ 152,421 2.6 % 18,699 0.3 (6,343) (0.1)	\$\frac{\cong \text{of Revenue}}{\cong \text{Revenue}}\$\$ \$ 152,421  2.6 \%  \text{\$ 18,699  0.3  (6,343)  (0.1)  \text{\$ }  \$ \text{\$ \cong \tex	2023         2022           \$ of Revenue         \$           \$ 152,421         2.6 % \$ 27,556           18,699         0.3         27,479           (6,343)         (0.1)         (345)	2023         2022           \$ of Revenue         \$ % of Revenue           \$ 152,421         2.6 % \$ 27,556         0.6 %           18,699         0.3         27,479         0.6           (6,343)         (0.1)         (345)         —	2023         Chang           % of Revenue         \$         % of Revenue         \$           \$ 152,421         2.6 %         \$ 27,556         0.6 %         \$ 124,865           18,699         0.3         27,479         0.6         (8,780)           (6,343)         (0.1)         (345)         —         (5,998)

The favorable movement in other income (expense), net, during the year ended December 31, 2023 as compared to 2022 was driven by an increase in interest income of \$124.9 million due to an increase in our cash and investments balances and higher interest rates.

#### Provision for Income Taxes (in thousands, except percentages)

We operate in a number of tax jurisdictions and are subject to taxes in each country or jurisdiction in which we conduct business. Earnings from our non-U.S. activities are subject to local country income tax and may also be subject to U.S. income tax. Generally, our U.S. tax obligations are reduced by a credit for foreign income taxes paid on these foreign earnings, which avoids double taxation. Our tax expense to date consists of federal, state and foreign current and deferred income taxes.

	,	Year Ended December 31,					
	2023		2022		Change in		
	\$	% of Revenue	\$	% of Revenue	\$	%	
Provision for income taxes	\$ 334,705	5.7 %	\$ 229,350	5.2 %	\$105,355	45.9 %	
Effective tax rate	13.8 %		14.5 %				

Our provision for income taxes increased in 2023, as compared to 2022, and our effective tax rate decreased in 2023, as compared to 2022. The increase in our income taxes was largely due to an increase in pre-tax income, partly offset by an increase in tax benefits attributable to stock-based compensation. The decrease in our effective tax rate was primarily due to a reduction of unrecognized tax benefits on uncertain tax positions due to the expiration of the statute of limitations. For further

information regarding income taxes and the impact on our results of operations and financial position, refer to Note 8. Income Taxes of the Notes to Consolidated Financial Statements included in Part II, Item 8, of this Annual Report on Form 10-K.

# Year Ended December 31, 2022 Compared to Year Ended December 31, 2021

# Revenue, Cost of Revenue and Gross Margin (in thousands, except percentages)

	2022	2022			Change in		
	\$	% of Revenue	\$	% of Revenue	\$	0/0	
Revenue							
Product	\$3,716,079	84.8 %	\$2,377,727	80.7 %	\$1,338,352	56.3 %	
Service	665,231	15.2	570,310	19.3	94,921	16.6	
Total revenue	4,381,310	100.0	2,948,037	100.0	1,433,273	48.6	
Cost of revenue							
Product	1,573,629	35.9	958,363	32.5	615,266	64.2	
Service	131,985	3.0	108,895	3.7	23,090	21.2	
Total cost of revenue	1,705,614	38.9	1,067,258	36.2	638,356	59.8	
Gross profit	\$2,675,696	61.1 %	\$1,880,779	63.8 %	\$ 794,917	42.3 %	
Gross margin	61.1 %		63.8 %				

## Revenue by Geography (in thousands, except percentages)

	Year Ended December 31,					
	2022	% of Total	2021	% of Total		
Americas	\$3,462,621	79.0 %	\$2,156,183	73.2 %		
Europe, Middle East and Africa	529,800	12.1	486,836	16.5		
Asia-Pacific	388,889	8.9	305,018	10.3		
Total revenue	\$4,381,310	100.0 %	\$2,948,037	100.0 %		

#### Revenue

Product revenue increased by \$1.3 billion, or 56.3%, in the year ended December 31, 2022 compared to 2021. The increase reflects strong demand for our switching and routing platforms from across our customer base, including healthy contributions from our large cloud customers. Although we saw some improvement in component supply in the latter part of fiscal 2022, supply chain and manufacturing constraints limited our revenue performance throughout the year, and while changes in product deferred revenue impacted the timing of revenue recognition on a quarterly basis, the net change in product deferred revenue for the full year was an immaterial contributor to revenue for the year ended December 31, 2022. In addition, service revenue increased by \$94.9 million, or 16.6%, in the year ended December 31, 2022 compared to 2021, as a result of continued growth in initial and renewal PCS contracts as our customer installed base continued to expand. International revenues as a percentage of our total revenues decreased from 26.8% in 2021 to 21.0% in 2022, which was primarily driven by increased purchases from large cloud customers in our Americas region. As a result of cost inflation in our supply chain, we implemented targeted price increases during the year, which began to benefit our revenue in late 2022. As supply chain costs improve, we expected to return to a more competitive pricing environment for our products and services.

#### Cost of Revenue and Gross Margin

Cost of revenue increased by \$638.4 million, or 59.8% for the year ended December 31, 2022 compared to 2021. These increases were primarily driven by a corresponding increase in product and service revenues, combined with an increase in material and logistics costs to mitigate supply chain constraints and to meet customer demand, as well as an increase in provisions for excess/obsolete finished goods and component inventory.

Gross margin decreased from 63.8% for the year ended December 31, 2021 to 61.1% for the year ended December 31, 2022. The decrease was primarily driven by an increased proportion of our sales to larger customers who generally receive

larger discounts, increased material and logistics costs, and increased excess/obsolete finished goods and component inventory charges, partly offset by the leverage of fixed overhead costs on a higher revenue base.

#### Operating Expenses (in thousands, except percentages)

	202	2	2021		Change in	
	\$	% of Revenue	\$	% of Revenue	\$	%
Operating expenses:						
Research and development	\$ 728,394	16.6 %	\$ 586,752	19.9 %	\$ 141,642	24.1 %
Sales and marketing	326,955	7.5	286,171	9.7	40,784	14.3
General and administrative	93,241	2.1	83,117	2.8	10,124	12.2
Total operating expenses	\$ 1,148,590	26.2 %	\$ 956,040	32.4 %	\$ 192,550	20.1 %

#### Research and development

Research and development expenses increased by \$141.6 million, or 24.1%, for the year ended December 31, 2022 compared to 2021. The increase was primarily due to a \$68.6 million increase in personnel costs driven by an increase in headcount, and a \$57.5 million increase in new product introduction costs, including third-party engineering and other product development costs.

## Sales and marketing

Sales and marketing expenses increased by \$40.8 million, or 14.3%, for the year ended December 31, 2022 compared to 2021. The increase was primarily caused by increased personnel costs driven by headcount growth.

#### General and administrative

General and administrative expenses increased by \$10.1 million, or 12.2%, for the year ended December 31, 2022 compared to 2021. The increase was driven by an increase in personnel costs driven by increased headcount, and increased legal and professional fees primarily driven by acquisitions during the first half of 2022.

#### Other Income, Net (in thousands, except percentages)

	Year Ended December 31,						
		2022		20	)21	Change in	
		\$	% of Revenue	\$	% of Revenue	\$	%
Other income, net:							
Interest income	\$	27,556	0.6 %	\$ 7,215	0.2 %	\$ 20,341	281.9 %
Gain on investments in privately-held companies		27,479	0.6	_	_	27,479	100.0
Other income (expense), net		(345)	_	(1,075)	_	730	(67.9)
Total other income, net	\$	54,690	1.2 %	\$ 6,140	0.2 %	\$ 48,550	790.7 %

The movement in other income (expense), net, during the year ended December 31, 2022 as compared to 2021 was driven by an increase in interest income due to higher interest rates. In addition, we had unrealized gains of \$27.5 million in the year ended December 31, 2022 related to our equity investments.

#### Provision for Income Taxes (in thousands, except percentages)

		Year Ended December 31,						
	2022	2022 2021				Change in		
	\$	% of Revenue	\$	% of Revenue	\$	%		
Provision for income taxes	\$ 229,350	5.2 %	\$90,025	3.1 %	\$139,325	154.8 %		
Effective tax rate	14.5 %		9.7 %					

Our provision for income taxes and effective tax rate increased in 2022 as compared to 2021. The increase in our income taxes was due to an increase in pre-tax income. The increase in our effective tax rate was largely attributable to a decrease in the proportion of tax benefits attributable to stock-based compensation versus total pre-tax income. For further information regarding income taxes and the impact on our results of operations and financial position, refer to Note 8. Income Taxes of the Notes to Consolidated Financial Statements included in Part II, Item 8, of this Annual Report on Form 10-K.

#### **Liquidity and Capital Resources**

Our principal sources of liquidity are cash, cash equivalents, marketable securities, and cash generated from operations. As of December 31, 2023, our total balance of cash, cash equivalents and marketable securities was \$5.0 billion, of which approximately \$770.3 million was held outside the U.S. in our foreign subsidiaries.

Our cash, cash equivalents and marketable securities are held for general business purposes, including the funding of working capital. Our marketable securities investment portfolio is primarily invested in highly-rated securities, with the primary objective of minimizing the potential risk of principal loss. We plan to continue to invest for long-term growth. We believe that our existing balances of cash, cash equivalents and marketable securities, together with cash generated from operations, will be sufficient to meet our working capital requirements and our growth strategies for at least the next 12 months. Our future capital requirements will depend on many factors, including our growth rate, the timing and extent of our spending to support research and development activities, the timing and cost of establishing additional sales and marketing capabilities, the introduction of new and enhanced product and service offerings, our costs associated with supply chain activities, including access to outsourced manufacturing, our costs related to investing in or acquiring complementary or strategic businesses and technologies, the continued market acceptance of our products, capital expenditures and stock repurchases. If we require or elect to seek additional capital through debt or equity financing in the future, we may not be able to raise capital on terms acceptable to us or at all. If we are required and unable to raise additional capital when desired, our business, operating results and financial condition may be adversely affected.

#### Cash Flows

	Year Ended December 31,					
		2023	2022			2021
			(iı	thousands)		
Cash provided by operating activities	\$	2,034,014	\$	492,813	\$	1,015,856
Cash provided by (used in) investing activities		(687,454)		216,327		(925,562)
Cash (used in) financing activities		(83,749)		(654,601)		(360,882)
Effect of exchange rate changes		675		(3,611)		(1,816)
Net increase (decrease) in cash, cash equivalents and restricted cash	\$	1,263,486	\$	50,928	\$	(272,404)

#### Cash Flows from Operating Activities

Our operating activities consist of net income, adjusted for certain non-cash items, and changes in assets and liabilities.

During the year ended December 31, 2023, cash provided by operating activities was \$2.0 billion, primarily from net income of \$2.1 billion, offset by net non-cash adjustments to net income of \$37.4 million, and a net change of \$15.9 million in working capital requirements. Net non-cash adjustments primarily consisted of an increase in deferred income taxes of \$370.8 million primarily resulting from increased deferred tax assets associated with the capitalization of research and development costs under IRC Section 174, which were largely offset by \$296.8 million of stock-based compensation expenses and \$70.6 million of depreciation, amortization and other expenses. The change in working capital requirements primarily consisted of a \$655.5 million increase in inventory in response to a significant increase in business volume, a \$101.5 million increase in accounts receivable due to the larger business volume and timing of shipments in the fourth quarter of 2023, as well as a \$66.4 million increase in other assets primarily driven by increased deferred cost of sales associated with higher product revenue deferrals. These cash outflows were largely offset by a \$465.0 million increase in deferred revenue driven by a growth in PCS contracts and increased product deferred revenue related to customer contracts with acceptance terms, a \$322.3 million increase in accounts payable and other liabilities related to significant business volume, timing of payments, and increased supplier and contract manufacturer liability reserves and a \$20.2 million increase in income taxes, net, due to timing of payments.

During the year ended December 31, 2022, cash provided by operating activities was \$492.8 million, primarily from net income of \$1.4 billion and net non-cash adjustments to net income of \$53.2 million, partially offset by a net increase of \$912.8 million in working capital requirements. Net non-cash adjustments primarily consisted of \$230.9 million of stock-based compensation expenses and \$62.7 million of depreciation, amortization and other expenses, which were largely offset by an increase in deferred income taxes of \$244.4 million primarily resulting from increased deferred tax assets associated with the capitalization of research and development costs under IRC Section 174. The increase in working capital requirements primarily consisted of a \$638.9 million increase in inventory in response to a significant increase in business volume, increased lead times and supply chain disruptions, and a \$401.5 million increase in accounts receivable due to the larger business volume and timing of shipments in the fourth quarter of 2022, as well as an \$85.2 million increase in prepaid and other current assets primarily driven by increased inventory deposits to our contract manufacturers. These cash outflows were largely offset by a \$99.0 million increase in deferred revenue driven by a growth in PCS contracts, a \$98.0 million increase in accounts payable and accrued liabilities related to significant business volume, timing of payments, and increase in our income tax provision and timing of payments.

#### Cash Flows from Investing Activities

Our investing activities consist of our marketable securities investments, business combinations, investments in privately-held companies, and capital expenditures.

During the year ended December 31, 2023, cash used in investing activities was \$687.5 million, consisting of purchases of available-for-sale securities of \$2.6 billion, and purchases of property, equipment and intangible assets of \$34.4 million, partially offset by proceeds of \$1.9 billion from maturities of marketable securities, and proceeds from the sale of marketable securities of \$67.3 million,

During the year ended December 31, 2022, cash provided by investing activities was \$216.3 million, consisting of proceeds of \$1.6 billion from maturities of marketable securities, proceeds from the sale of marketable securities of \$193.8 million, partially offset by purchases of available-for-sale securities of \$1.4 billion, \$145.1 million for business acquisitions, purchases of property, equipment and intangible assets of \$44.6 million, and investments and notes receivable in private companies of \$12.7 million.

#### Cash Flows from Financing Activities

Our financing activities consist of proceeds from the issuance of our common stock under employee equity incentive plans, offset by repurchases of our common stock.

During the year ended December 31, 2023, cash used in financing activities was \$83.7 million, consisting primarily of common stock repurchases of \$112.3 million and taxes paid of \$33.6 million upon vesting of restricted stock units, offset partially by proceeds from the issuance of common stock under employee equity incentive plans of \$62.1 million.

During the year ended December 31, 2022, cash used in financing activities was \$654.6 million, consisting primarily of common stock repurchases of \$670.3 million and taxes paid of \$32.7 million upon vesting of restricted stock units, offset partially by proceeds from the issuance of common stock under employee equity incentive plans of \$48.4 million.

#### Stock Repurchase Programs

In October 2021, our board of directors authorized a \$1.0 billion stock repurchase program (the "Repurchase Program"). This authorization allows us to repurchase shares of our common stock funded from working capital and expires in the fourth quarter of 2024. The Repurchase Program does not obligate us to acquire any of our common stock and may be suspended or discontinued by the company at any time without prior notice. During the three months ended December 31, 2023, we did not repurchase any shares. As of December 31, 2023, the remaining authorized amount for repurchases under the Repurchase Program was \$144.5 million. Refer to Note 6. Stockholders' Equity and Stock-Based Compensation of the Notes to Consolidated Financial Statements included in Part II, Item 8, of this Annual Report on Form 10-K for further discussion.

#### Material cash requirements

Our material cash requirements will have an impact on our future liquidity. Our material cash requirements represent material expected or contractually committed future payment obligations. We believe that we will be able to fund these obligations through cash generated from operations and from our existing balances of cash, cash equivalents and marketable securities.

Our material cash requirements include the following contractual and other obligations:

Purchase Obligations

Purchase obligations not recorded on our balance sheet represent an estimate of all non-cancellable open purchase orders and contractual obligations, made either directly by Arista or by our contract manufacturers on our behalf, in the ordinary course of business for which we have not received the goods or services. As of December 31, 2023, we had \$1,586.7 million of such purchase obligations, of which \$1,547.2 million are expected to be received within 12 months, and \$39.5 million are expected to be received after one year. These open purchase orders are considered enforceable and legally binding, and while we may have some limited ability to reschedule and adjust our requirements based on our business needs prior to the delivery of goods or performance of services, this can only occur with the agreement of the related supplier.

Leases

We have operating lease arrangements for office space, data center, equipment and other corporate assets. As of December 31, 2023, we had lease payment obligations, net of immaterial sublease income, of \$72.0 million, with \$24.0 million payable within 12 months.

Property project

During the year ended December 31, 2021, we purchased land and the improvements thereon in Santa Clara, California to construct a building for office and lab space. The estimated capital expenditures related to this project is expected to be approximately \$80.0 to \$100.0 million for the year ending 2024, with construction expected to commence in the second half of 2024.

Accrued Income Taxes

As of December 31, 2023, we have recorded long-term tax liabilities of \$95.8 million related to uncertain tax positions; however, we are unable to make a reasonably reliable estimate of the timing of settlement, if any, of these future payments.

In connection with the TCJA, effective from January 1st, 2022, the TCJA eliminates the option to deduct research and development expenditures currently and requires taxpayers to capitalize and amortize them over five or fifteen years pursuant to IRC Section 174. As of December 31, 2023, the incremental cash tax impact resulting from the regulation was approximately \$191.7 million for the year, of which substantially all the liability has been paid. It is anticipated that IRC Section 174 will result in cash tax outlays exceeding our income tax expense over the next three years unless the current legislation is changed. There is no material change to our effective tax rate as a result of this regulation.

Off-balance sheet arrangements

As of December 31, 2023, we did not have any relationships with any unconsolidated entities or financial partnerships, such as entities often referred to as structured finance or special purpose entities, that would have been established for the purpose of facilitating off-balance sheet arrangements or other contractually narrow or limited purposes.

#### **Critical Accounting Estimates**

We have prepared our consolidated financial statements in accordance with accounting principles generally accepted in the United States ("GAAP" or "U.S. GAAP") and include our accounts and the accounts of our wholly owned subsidiaries. The preparation of these consolidated financial statements requires our management to make estimates, assumptions and judgments that affect the reported amounts of assets and liabilities at the date of the financial statements, disclosure of contingent assets and liabilities at the date of the financial statements and the reported amounts of revenue and expenses during the applicable periods. Note 1, "Organization and Summary of Significant Accounting Policies," of the Notes to Consolidated Financial Statements in Part II, Item 8 of this Form 10-K describes the significant accounting policies and methods used in the preparation of the Company's consolidated financial statements. We base our estimates, assumptions and judgments on

historical experience and on various other factors that we believe to be reasonable under the circumstances. Different assumptions and judgments would change the estimates used in the preparation of our consolidated financial statements, which, in turn, could change the results from those reported. We evaluate our estimates, assumptions and judgments on an ongoing basis. Actual results may differ from these estimates. To the extent that there are material differences between these estimates and our actual results, our future financial statements will be affected.

#### Revenue Recognition

We generate revenue from sales of our products, which incorporate our EOS software and accessories such as cables and optics, to direct customers and channel partners together with PCS. We typically sell products and PCS in a single contract. We recognize revenue upon transfer of control of promised products or services to customers in an amount that reflects the consideration we expect to be entitled to receive in exchange for those products or services. Most of our contracts with customers, other than renewals of PCS, contain multiple performance obligations with a combination of products and PCS. Products and PCS generally qualify as distinct performance obligations. Our hardware includes EOS software, which together deliver the essential functionality of our products. For contracts which contain multiple performance obligations, we allocate revenue to each distinct performance obligation based on the standalone selling price ("SSP"). Judgment is required to determine the SSP for each distinct performance obligation. We use a range of amounts to estimate SSP for products and PCS sold together in a contract to determine whether there is a discount to be allocated based on the relative SSP of the various products and PCS.

If we do not have an observable SSP, such as when we do not sell a product or service separately, then SSP is estimated using judgment and considering all reasonably available information, such as gross margin objectives, market conditions and information about the size and/or purchase volume of the customer. We generally use a range of amounts to estimate SSP for individual products and services based on multiple factors including, but not limited to, product category, actual and expected volume, discounting policies, and end customer vertical and size.

We limit the amount of revenue recognition for contracts containing forms of variable consideration, such as future performance obligations, customer-specific returns, and acceptance or refund obligations. We include some or all of an estimate of the related at-risk consideration in the transaction price only to the extent that it is probable that a significant reversal in the amount of cumulative revenue recorded under each contract will not occur when the uncertainties surrounding the variable consideration are resolved.

We may occasionally accept returns to address customer satisfaction issues even though there is generally no contractual provision for such returns. We estimate returns for sales to customers based on historical return rates applied against current-period shipments. Specific customer returns and allowances are considered when determining our sales return reserve estimate.

We have elected a practical expedient to apply the guidance to a portfolio of contracts or performance obligations with similar characteristics so long as such application would not differ materially from applying the guidance to the individual contracts (or performance obligations) within that portfolio. Consequently, we have chosen to apply the portfolio approach when possible, which we do not believe will happen frequently. Additionally, we will evaluate a portfolio of data, when possible, in various situations, including accounting for commissions, rights of return and transactions with variable consideration.

#### Inventory Valuation and Contract Manufacturer/Supplier Liabilities

Inventories primarily consist of finished goods and strategic components, primarily integrated circuits. Inventories are stated at the lower of cost (computed using the first-in, first-out method) and net realizable value. Manufacturing overhead costs and inbound shipping costs are included in the cost of inventory. We record a provision when inventory is determined to be in excess of anticipated demand, or obsolete, to adjust inventory to its estimated realizable value.

Our contract manufacturers procure components and assemble products on our behalf based on our forecasts. We record a liability and a corresponding charge for non-cancellable, non-returnable purchase commitments with our contract manufacturers or suppliers for quantities in excess of our demand forecasts or that are considered obsolete due to manufacturing and engineering change orders resulting from design changes.

We use significant judgment in establishing our forecasts of future demand and obsolete material exposures. These estimates depend on our assessment of current and expected orders from our customers, product development plans and current sales levels. In addition, industry-wide supply chain shortages have resulted in extended lead times for components, and we

were required to extend the time horizon of our demand forecasts. As customer lead times reduce more broadly, we have seen and expect to continue to see a commensurate reduction in visibility to customer demand and a gradual return to shorter demand-planning horizons resulting in lower demand levels. While inventory and working capital levels may remain elevated in the near term, we expect that purchase commitments will continue to decline as supplier lead times shorten. There is however no guarantee that all suppliers will meet their commitments in the time frame committed or that actual customer demand will directly match our demand forecasts. If actual market demand conditions or supplier execution on commitments are less favorable than those projected by management, which may be caused by factors within and/or outside of our control, we may be required to increase our inventory write-downs and liabilities to our contract manufacturers and suppliers, which could have an adverse impact on our gross margins and profitability. We regularly evaluate our exposure for inventory write-downs and adequacy of our contract manufacturer and supplier liabilities.

#### Income Taxes

Significant management judgment is required in developing our provision for or benefit from income taxes, including the determination of deferred tax assets and liabilities and any valuation allowances that might be required against the deferred tax assets. In assessing the need for a valuation allowance, we consider all available evidence, including past operating results and estimates of our ability to generate sufficient future taxable income in certain foreign and state tax jurisdictions, future reversals of taxable temporary differences, and potential tax planning strategies. An adjustment to the valuation allowance will either increase or decrease our provision for or benefit from income taxes in the period such determination is made.

We are subject to income taxes in the U.S. and numerous foreign jurisdictions, which involves significant judgment in the interpretation of complex domestic and international tax laws and may give rise to uncertain tax positions. We recognize potential liabilities for anticipated tax audit issues in the U.S. and other tax jurisdictions based on our estimate of whether it is more likely than not that additional taxes, interest, and penalties will be due. Although management believes our unrecognized tax benefits are reasonable, no assurance can be given that the final tax outcome of these matters will not be different from that which is reflected in our unrecognized tax benefits. Our unrecognized tax benefits are adjusted considering changing facts and circumstances, such as the closing of a tax examination or the refinement of an estimate. Resolution of these uncertainties in a manner inconsistent with management's expectations could have a material impact on our financial condition and operating results.

#### **Recent Accounting Pronouncements**

Refer to the subheading titled "Recently Adopted Accounting Pronouncements" in Note 1. Organization and Summary of Significant Accounting Policies of the Notes to Consolidated Financial Statements included in Part II, Item 8, of this Annual Report on Form 10-K.

#### Item 7A. Quantitative and Qualitative Disclosures About Market Risk

We are exposed to market risk in the ordinary course of our business. Market risk represents the risk of loss that may impact our financial position due to adverse changes in financial market prices and rates. Our market risk exposure is primarily a result of fluctuations in foreign currency exchange rates, interest rates, and strategic equity investments. Macroeconomic uncertainties, including inflation, monetary policy shifts, uncertainty in the global banking and financial services markets, recession risks, potential disruptions from the Russia-Ukraine and Israel-Hamas conflicts, the Houthi movement in the Red Sea and the U.S. trade war with China have increased the volatility of global financial markets, which may increase our foreign currency exchange risk and interest rate risk. For further discussion of the potential impacts on our business, operating results, and financial condition, see Risk Factors included in Part I, Item 1A of this Form 10-K.

#### Foreign Currency Exchange Risk

Our results of operations and cash flows are subject to fluctuations due to changes in foreign currency exchange rates. Substantially all of our revenue is denominated in U.S. dollars, and therefore, our revenue is not directly subject to foreign currency risk. However, we are indirectly exposed to foreign currency risk. A stronger U.S. dollar could make our products and services more expensive in foreign countries and therefore reduce demand. A weaker U.S. dollar could have the opposite effect. Such economic exposure to currency fluctuations is difficult to measure or predict because our sales are also influenced by many other factors.

Our expenses are generally denominated in the currencies in which our operations are located, which is primarily in the U.S. and to a lesser extent in Europe and Asia. Our results of operations and cash flows are, therefore, subject to fluctuations due to changes in foreign currency exchange rates and may be adversely affected in the future due to changes in foreign exchange rates. A hypothetical 10% change in foreign currency exchange rates on our monetary assets and liabilities would not be material to our financial condition or results of operations. To date, foreign currency transaction gains and losses and exchange rate fluctuations have not been material to our financial statements. While we have not engaged in the hedging of our foreign currency transactions to date and do not enter into any hedging contracts for trading or speculative purposes, we may in the future hedge selected significant transactions denominated in currencies other than the U.S. dollar.

#### Interest Rate Sensitivity

As of December 31, 2023, and 2022, we had cash, cash equivalents and available-for-sale marketable securities totaling \$5.0 billion and \$3.0 billion, respectively. Cash equivalents and marketable securities were invested primarily in money market funds, corporate bonds, U.S. agency mortgage-backed securities, U.S. treasury securities and commercial paper. Our primary investment objectives are to preserve capital and maintain liquidity requirements. In addition, our policy limits the amount of credit exposure to any single issuer. We do not enter into investments for trading or speculative purposes and have not used any derivative financial instruments to manage our interest rate risk exposure. Our primary exposure to market risk is interest income sensitivity, which is affected by changes in the general level of the interest rates in the U.S. A decline in interest rates would reduce our interest income on our cash, cash equivalents and marketable securities. For the years ended December 31, 2023, 2022 and 2021, the effect of an immediate 10% change in interest rates would not have been material to our operating results and the total value of the portfolio assuming consistent investment levels. Conversely, an increase in interest rates could have a material impact to the fair market value of our investments in fixed income securities. We would incur unrealized losses on fixed income securities if there is an increase in interest rates compared to interest rates at the time of purchase. In the unlikely event we are forced to sell our marketable securities prior to maturity, we may incur realized losses in such investments. However, because of the conservative and short-term nature of the investments in our portfolio, a change in interest rates is not expected to have a material impact on our consolidated financial statements.

# Strategic Equity Investments

Our non-marketable equity investments in privately-held companies are recorded in "other assets" in our consolidated balance sheets. As of December 31, 2023 and 2022, the total carrying amount of our investments in privately-held companies was \$62.3 million and \$39.5 million, respectively. For the years ended December 31, 2023, 2022 and 2021, we recorded a net gain of \$13.9 million, \$15.8 million and \$0, respectively, with respect to these investments. See Note 2. Fair Value Measurements of the Notes to Consolidated Financial Statements included in Part II, Item 8, of this Annual Report on Form 10-K for details.

The privately-held companies in which we invested are in the startup or development stages. These investments are inherently risky because the markets for the technologies or products these companies are developing are typically in the early stages and may never materialize. We could lose our entire investment in these companies. Our evaluation of investments in privately-held companies is based on the fundamentals of the businesses invested in, including among other factors, the nature of their technologies and potential for financial return.

One of our equity investments in a privately-held company completed an initial public offering at the beginning of 2022 and subsequently our investment converted to a marketable equity security. During the year ended December 31, 2023, the Company sold all its shares of this security for \$23.9 million. The cost of this investment was \$3.0 million and the cumulative gain since inception was \$20.9 million, the majority of which has been reflected in prior periods as mark-to-market net gains in Other income, net.

#### Item 8. Financial Statements and Supplementary Data

#### INDEX TO CONSOLIDATED FINANCIAL STATEMENTS

	Page
Reports of Independent Registered Public Accounting Firm (PCAOB ID: 42)	65
Consolidated Balance Sheets	68
Consolidated Statements of Operations	69
Consolidated Statements of Comprehensive Income	70
Consolidated Statements of Stockholders' Equity	71
Consolidated Statements of Cash Flows	72
Notes to the Consolidated Financial Statements	73

#### REPORT OF INDEPENDENT REGISTERED PUBLIC ACCOUNTING FIRM

To the Stockholders and the Board of Directors of Arista Networks, Inc.

#### **Opinion on the Financial Statements**

We have audited the accompanying consolidated balance sheets of Arista Networks, Inc. (the Company) as of December 31, 2023 and 2022, the related consolidated statements of operations, comprehensive income, stockholders' equity and cash flows for each of the three years in the period ended December 31, 2023, and the related notes (collectively referred to as the "consolidated financial statements"). In our opinion, the consolidated financial statements present fairly, in all material respects, the financial position of the Company at December 31, 2023 and 2022, and the results of its operations and its cash flows for each of the three years in the period ended December 31, 2023, in conformity with U.S. generally accepted accounting principles.

We also have audited, in accordance with the standards of the Public Company Accounting Oversight Board (United States) (PCAOB), the Company's internal control over financial reporting as of December 31, 2023, based on criteria established in Internal Control—Integrated Framework issued by the Committee of Sponsoring Organizations of the Treadway Commission (2013 framework), and our report dated February 12, 2024 expressed an unqualified opinion thereon.

#### **Basis for Opinion**

These financial statements are the responsibility of the Company's management. Our responsibility is to express an opinion on the Company's financial statements based on our audits. We are a public accounting firm registered with the PCAOB and are required to be independent with respect to the Company in accordance with the U.S. federal securities laws and the applicable rules and regulations of the Securities and Exchange Commission and the PCAOB.

We conducted our audits in accordance with the standards of the PCAOB. Those standards require that we plan and perform the audit to obtain reasonable assurance about whether the financial statements are free of material misstatement, whether due to error or fraud. Our audits included performing procedures to assess the risks of material misstatement of the financial statements, whether due to error or fraud, and performing procedures that respond to those risks. Such procedures included examining, on a test basis, evidence regarding the amounts and disclosures in the financial statements. Our audits also included evaluating the accounting principles used and significant estimates made by management, as well as evaluating the overall presentation of the financial statements. We believe that our audits provide a reasonable basis for our opinion.

#### **Critical Audit Matter**

The critical audit matter communicated below is a matter arising from the current period audit of the financial statements that was communicated or required to be communicated to the audit committee and that: (1) relates to accounts or disclosures that are material to the financial statements and (2) involved our especially challenging, subjective or complex judgments. The communication of the critical audit matter does not alter in any way our opinion on the consolidated financial statements, taken as a whole, and we are not, by communicating the critical audit matter below, providing a separate opinion on the critical audit matter or on the accounts or disclosures to which it relates.

#### Inventory Valuation and Contract Manufacturer/Supplier Liabilities

Description of the Matter

As discussed in Note 1 of the consolidated financial statements, the Company's inventories are stated at the lower of cost (computed using the first-in, first-out method) and net realizable value. The Company's inventory balance totaled \$1.9 billion on December 31, 2023. The Company records a provision when inventory is determined to be in excess of anticipated demand, or obsolete, to adjust inventory to its estimated realizable value. The Company records a contract manufacturer/supplier liability and a corresponding charge for non-cancellable, non-returnable purchase commitments with contract manufacturers or suppliers for quantities in excess of the Company's demand forecasts, or that are considered obsolete.

Auditing management's assessment of net realizable value for inventory and contract manufacturer/supplier liabilities was complex and highly judgmental due to the assessment of management's estimates of forecasted product demand, which can be impacted by changes in overall customer demand, changes in the timing of the introduction and customer adoption of new products, adjustments to manufacturing and engineering schedules, and overall general economic and market conditions.

How We Addressed the Matter in Our Audit We obtained an understanding, evaluated the design and tested the operating effectiveness of controls over the Company's determination of the net realizable value of inventory and the contract manufacturer/supplier liability. This included controls over the preparation of the demand and production forecasts, and the evaluation of the accuracy and completeness of the inventory provision and contract manufacturer/supplier liability.

To test the inventory provision and contract manufacturer/supplier liability, we performed audit procedures that included, among others, assessing the Company's methodology over the computation of the provision and liability, testing the significant assumptions and the underlying inputs used by the Company in its analysis including historical sales trends, expectations regarding future sales, changes in the Company's business, customer base and other relevant factors.

/s/ Ernst & Young LLP

We have served as the Company's auditor since 2008. San Mateo, California February 12, 2024

#### REPORT OF INDEPENDENT REGISTERED PUBLIC ACCOUNTING FIRM

To the Stockholders and the Board of Directors of Arista Networks, Inc.

#### **Opinion on Internal Control Over Financial Reporting**

We have audited Arista Networks, Inc.'s internal control over financial reporting as of December 31, 2023, based on criteria established in Internal Control—Integrated Framework issued by the Committee of Sponsoring Organizations of the Treadway Commission (2013 framework) (the COSO criteria). In our opinion, Arista Networks, Inc. (the Company) maintained, in all material respects, effective internal control over financial reporting as of December 31, 2023, based on the COSO criteria.

We also have audited, in accordance with the standards of the Public Company Accounting Oversight Board (United States) (PCAOB), the consolidated balance sheets of the Company as of December 31, 2023 and 2022, the related consolidated statements of operations, comprehensive income, stockholders' equity and cash flows for each of the three years in the period ended December 31, 2023, and the related notes and our report dated February 12, 2024 expressed an unqualified opinion thereon.

#### **Basis for Opinion**

The Company's management is responsible for maintaining effective internal control over financial reporting and for its assessment of the effectiveness of internal control over financial reporting included in the accompanying Management's Report on Internal Control over Financial Reporting. Our responsibility is to express an opinion on the Company's internal control over financial reporting based on our audit. We are a public accounting firm registered with the PCAOB and are required to be independent with respect to the Company in accordance with the U.S. federal securities laws and the applicable rules and regulations of the Securities and Exchange Commission and the PCAOB.

We conducted our audit in accordance with the standards of the PCAOB. Those standards require that we plan and perform the audit to obtain reasonable assurance about whether effective internal control over financial reporting was maintained in all material respects.

Our audit included obtaining an understanding of internal control over financial reporting, assessing the risk that a material weakness exists, testing and evaluating the design and operating effectiveness of internal control based on the assessed risk, and performing such other procedures as we considered necessary in the circumstances. We believe that our audit provides a reasonable basis for our opinion.

## **Definition and Limitations of Internal Control Over Financial Reporting**

A company's internal control over financial reporting is a process designed to provide reasonable assurance regarding the reliability of financial reporting and the preparation of financial statements for external purposes in accordance with generally accepted accounting principles. A company's internal control over financial reporting includes those policies and procedures that (1) pertain to the maintenance of records that, in reasonable detail, accurately and fairly reflect the transactions and dispositions of the assets of the company; (2) provide reasonable assurance that transactions are recorded as necessary to permit preparation of financial statements in accordance with generally accepted accounting principles, and that receipts and expenditures of the company are being made only in accordance with authorizations of management and directors of the company; and (3) provide reasonable assurance regarding prevention or timely detection of unauthorized acquisition, use, or disposition of the company's assets that could have a material effect on the financial statements.

Because of its inherent limitations, internal control over financial reporting may not prevent or detect misstatements. Also, projections of any evaluation of effectiveness to future periods are subject to the risk that controls may become inadequate because of changes in conditions, or that the degree of compliance with the policies or procedures may deteriorate.

/s/ Ernst & Young LLP San Mateo, California February 12, 2024

## ARISTA NETWORKS, INC. Consolidated Balance Sheets (In thousands, except par value)

	December 31,			
		2023		2022
ASSETS				
CURRENT ASSETS:				
Cash and cash equivalents	\$	1,938,606	\$	671,707
Marketable securities		3,069,362		2,352,022
Accounts receivable, net		1,024,569		923,096
Inventories		1,945,180		1,289,706
Prepaid expenses and other current assets		412,518		314,217
Total current assets		8,390,235		5,550,748
Property and equipment, net		101,580		95,009
Acquisition-related intangible assets, net		88,768		122,205
Goodwill		268,531		265,924
Deferred tax assets		945,792		574,912
Other assets		151,900		166,612
TOTAL ASSETS	\$	9,946,806	\$	6,775,410
LIABILITIES AND STOCKHOLDERS' EQUITY				
CURRENT LIABILITIES:				
Accounts payable	\$	435,059	\$	232,572
Accrued liabilities		407,302		292,487
Deferred revenue		915,204		637,432
Other current liabilities		152,041		131,040
Total current liabilities		1,909,606		1,293,531
Income taxes payable		95,751		89,839
Deferred revenue, non-current		591,000		403,814
Other long-term liabilities		131,390		102,406
TOTAL LIABILITIES		2,727,747		1,889,590
Commitments and contingencies (Note 5)				
STOCKHOLDERS' EQUITY:				
Preferred stock, \$0.0001 par value—100,000 shares authorized and no shares issued and outstanding as of December 31, 2023 and 2022		_		_
Common stock, \$0.0001 par value—1,000,000 shares authorized as of December 31, 2023 and 2022; 312,245 and 306,890 shares issued and outstanding as of December 31, 2023 and 2022		31		31
Additional paid-in capital		2,108,331		1,780,714
Retained earnings		5,114,025		3,138,983
Accumulated other comprehensive income (loss)		(3,328)		(33,908)
TOTAL STOCKHOLDERS' EQUITY		7,219,059		4,885,820
TOTAL LIABILITIES AND STOCKHOLDERS' EQUITY	\$	9,946,806	\$	6,775,410
	_	- / / /-	_	- , , 0

## ARISTA NETWORKS, INC. Consolidated Statements of Operations (In thousands, except per share amounts)

		Year Ended December 31,					
		2023		2022		2021	
Revenue:							
Product	\$	5,029,493	\$	3,716,079	\$	2,377,727	
Service		830,675		665,231		570,310	
Total revenue		5,860,168		4,381,310		2,948,037	
Cost of revenue:							
Product		2,061,167		1,573,629		958,363	
Service		168,720		131,985		108,895	
Total cost of revenue		2,229,887		1,705,614		1,067,258	
Gross profit		3,630,281		2,675,696		1,880,779	
Operating expenses:							
Research and development		854,918		728,394		586,752	
Sales and marketing		399,034		326,955		286,171	
General and administrative		119,080		93,241		83,117	
Total operating expenses		1,373,032		1,148,590		956,040	
Income from operations		2,257,249		1,527,106		924,739	
Other income, net		164,777		54,690		6,140	
Income before income taxes		2,422,026		1,581,796		930,879	
Provision for income taxes		334,705		229,350		90,025	
Net income	\$	2,087,321	\$	1,352,446	\$	840,854	
Earnings per share:	<del></del>						
Basic	\$	6.75	\$	4.41	\$	2.74	
Diluted	\$	6.58	\$	4.27	\$	2.63	
Weighted-average common shares outstanding:	_						
Basic		309,354		306,473		306,512	
Diluted	_	317,135		316,459		319,238	

# ARISTA NETWORKS, INC. Consolidated Statements of Comprehensive Income (In thousands)

Year Ended December 31,					
	2023		2022	2021	
\$	2,087,321	\$	1,352,446	\$	840,854
	825		(3,215)		(1,381)
	25,939		(23,025)		(7,157)
	3,816		632		
	30,580		(25,608)		(8,538)
\$	2,117,901	\$	1,326,838	\$	832,316
	\$	2023 \$ 2,087,321 825 25,939 3,816 30,580	2023 \$ 2,087,321 \$ 825 25,939 3,816 30,580	2023     2022       \$ 2,087,321     \$ 1,352,446       825     (3,215)       25,939     (23,025)       3,816     632       30,580     (25,608)	2023     2022       \$ 2,087,321     \$ 1,352,446       825     (3,215)       25,939     (23,025)       3,816     632       30,580     (25,608)

# ARISTA NETWORKS, INC. Consolidated Statements of Stockholders' Equity (In thousands)

	Common	n Stock	Additional Paid-	Retained	Accumulated Other	Total Stockholders'
	Shares	Amount	In Capital	Earnings	Comprehensive Income (Loss)	Equity
Balance — December 31, 2020	304,696	\$ 30	\$1,292,409	\$ 2,027,614	\$ 238	\$ 3,320,291
Net income	_	_	_	840,854	_	840,854
Other comprehensive loss, net of tax	_	_	_	_	(8,538)	(8,538)
Stock-based compensation	_	_	186,875	_	_	186,875
Issuance of common stock in connection with employee equity incentive plans	7,693	1	67,244	_	_	67,245
Repurchase of common stock	(4,537)			(411,645)	_	(411,645)
Tax withholding paid for net share settlement of equity awards	(171)		(16,482)			(16,482)
Balance — December 31, 2021	307,681	31	1,530,046	2,456,823	(8,300)	3,978,600
Net income	_	_	_	1,352,446	_	1,352,446
Other comprehensive loss, net of tax	_	_	_		(25,608)	(25,608)
Stock-based compensation	_	_	230,934	_	_	230,934
Issuance of common stock in connection with employee equity incentive plans	5,908	1	48,410	_	_	48,411
Repurchase of common stock	(6,461)	(1)	_	(670,286)	_	(670,287)
Tax withholding paid for net share settlement of equity awards	(271)	_	(32,725)	_	_	(32,725)
Common stock issued for business acquisition	33	_	4,049	_	_	4,049
Balance — December 31, 2022	306,890	31	1,780,714	3,138,983	(33,908)	4,885,820
Net income	_	_	_	2,087,321	_	2,087,321
Other comprehensive income, net of tax	_	_	_		30,580	30,580
Stock-based compensation	_	_	296,756	_	_	296,756
Issuance of common stock in connection with employee equity incentive plans	6,480	_	62,093	_	_	62,093
Repurchase of common stock	(954)	_	_	(112,279)	_	(112,279)
Tax withholding paid for net share settlement of equity awards	(203)	_	(33,563)		_	(33,563)
Common stock issued for business acquisition	32		2,331	_	_	2,331
Balance — December 31, 2023	312,245	\$ 31	\$2,108,331	\$ 5,114,025	\$ (3,328)	\$ 7,219,059

# ARISTA NETWORKS, INC. Consolidated Statements of Cash Flows (In thousands)

	Year Ended December 31,					
		2023		2022		2021
CASH FLOWS FROM OPERATING ACTIVITIES:						
Net income	\$	2,087,321	\$	1,352,446	\$	840,854
Adjustments to reconcile net income to net cash provided by operating activities:						
Depreciation, amortization and other		70,630		62,700		50,334
Noncash lease expense		18,236		18,648		17,112
Stock-based compensation		296,756		230,934		186,875
Deferred income taxes		(370,796)		(244,382)		(99,290
Gain on strategic investments		(18,699)		(27,479)		_
Amortization (accretion) of investment premiums (discount)		(33,518)		12,767		26,847
Changes in operating assets and liabilities:						
Accounts receivable, net		(101,473)		(401,531)		(126,969
Inventories		(655,474)		(638,948)		(170,449
Other assets		(66,401)		(117,465)		(130,222
Accounts payable		198,612		31,436		66,681
Other liabilities		123,694		70,704		78,187
Deferred revenue		464,958		98,957		278,485
Income taxes, net		20,168		44,026		(2,589
Net cash provided by operating activities		2,034,014		492,813		1,015,856
CASH FLOWS FROM INVESTING ACTIVITIES:						
Proceeds from maturities of marketable securities		1,887,939		1,643,824		1,455,465
Proceeds from sale of marketable securities		67,284		193,782		19,607
Purchases of marketable securities		(2,606,878)		(1,418,857)		(2,317,264
Purchases of property, equipment and intangible assets		(34,434)		(44,644)		(64,736
Cash paid for business combination, net of cash acquired		1,799		(145,087)		1,299
Investment in notes and privately-held companies		(3,164)		(12,691)		(19,933
Net cash provided by (used in) investing activities		(687,454)		216,327		(925,562
CASH FLOWS FROM FINANCING ACTIVITIES:						
Proceeds from issuance of common stock under equity plans		62,093		48,411		67,245
Tax withholding paid on behalf of employees for net share settlement		(33,563)		(32,725)		(16,482
Repurchase of common stock		(112,279)		(670,287)		(411,645
Net cash used in financing activities		(83,749)		(654,601)		(360,882
Effect of exchange rate changes		675		(3,611)		(1,816
NET INCREASE/(DECREASE) IN CASH, CASH EQUIVALENTS AND RESTRICTED CASH		1,263,486		50,928		(272,404
CASH, CASH EQUIVALENTS AND RESTRICTED CASH —Beginning of period		675,978		625,050		897,454
CASH, CASH EQUIVALENTS AND RESTRICTED CASH —End of period	\$	1,939,464	\$	675,978	\$	625,050
SUPPLEMENTAL DISCLOSURES OF CASH FLOW INFORMATION:						
Cash paid for income taxes, net of refunds	\$	686,155	\$	427,846	\$	189,774
SUPPLEMENTAL DISCLOSURES OF NON-CASH INVESTING AND FINANCING INFORMATION:						
Right-of-use assets obtained in exchange for new operating lease liabilities	\$	20,567	\$	7,300	\$	5,005
Common stock issued for business acquisition		2,331		4,049		_

## ARISTA NETWORKS, INC. Notes to Consolidated Financial Statements

## 1. Organization and Summary of Significant Accounting Policies

## Organization

Arista Networks, Inc. (together with our subsidiaries, "we," "our," "Arista," "Company" or "us") is a supplier of cloud networking solutions that use software innovations to address the needs of next-generation data center and campus workspace environments. Our cloud networking solutions consist of our EOS, a set of network applications and our Gigabit Ethernet switching and routing platforms. We are incorporated in the state of Delaware. Our corporate headquarters are located in Santa Clara, California, and we have wholly-owned subsidiaries throughout the world, including North America, Europe, Asia and Australia.

## Basis of Presentation and Principles of Consolidation

The accompanying consolidated financial statements include the accounts of Arista Networks, Inc. and its wholly-owned subsidiaries and are prepared in accordance with accounting principles generally accepted in the United States ("GAAP"). All significant intercompany accounts and transactions have been eliminated.

Certain reclassifications of prior period amounts were made in the current year to conform to the current period presentation.

#### Risk and Uncertainties

Global economic and business activities continue to face widespread macroeconomic uncertainties, including inflation, monetary policy shifts, recession risks, and potential supply chain and other disruptions such as the Russia-Ukraine and Israel-Hamas conflicts, the Houthi attacks on marine vessels in the Red Sea and the U.S. trade war with China.

As we exit 2023, the business is emerging from a period of unprecedented global supply chain disruptions. Throughout this period, we made significant supply chain investments, including funding additional working capital and incremental purchase commitments in response to extended visibility to deployment plans from our customers. We have worked closely with our contract manufacturers and supply chain partners to ramp production following a period of delayed component sourcing and workforce disruptions. This increased capacity has allowed us to ship products against previously committed demand/deployment plans and accelerate some deployments where needed, while trying to limit building customer inventory and to some extent balancing customer lead times with those currently experienced from our key suppliers. As a result, some shipments against these previously committed demand/deployment plans have extended into 2024.

As the global supply chain has experienced some improvements and as customer lead times have been reduced from their peak, we have seen and expect to continue to see a commensurate reduction in visibility to customer demand and a gradual return to shorter demand-planning horizons resulting in lower demand levels. Given these shipment and order patterns, near term revenue trends may not be solely reflective of current demand levels, but as discussed above will benefit from demand/deployment plans that had been previously committed. While inventory and working capital levels may remain elevated in the near term, we expect that purchase commitments will continue to decline as supplier lead times shorten. The larger magnitude of these balances, combined with a reduction in customer demand-planning horizons and shifting customer product priorities, has resulted in increased risk that we may not be able to sell all of this inventory, which in turn has resulted, and may in the future result, in additional excess and obsolete inventory and supplier liability charges.

In addition, inflation pressure in our supply chain, scarcity of some materials needed to build our products and disruptions to our manufacturing process have increased our cost of revenue and have impacted, and may continue to negatively impact our gross margin. Our operating cash-flows have also been and may continue to be negatively impacted by significant component inventories on hand or at our contract manufacturers. While we have seen improvements in our supply chain and manufacturing operations, any remaining or new supply chain and manufacturing related constraints could negatively impact our business in future periods. In addition, although our business has experienced limited disruption as a result of the Russia-Ukraine conflict, continued escalation of this conflict as well as the Israeli-Hamas conflict and Houthi movement in the Red Sea may negatively impact the global economy and our future operating results and financial condition.

Management continues to actively monitor the impact of macroeconomic factors on the Company's financial condition, liquidity, operations, suppliers, industry, and workforce. The extent of the impact of these factors on our operational

and financial performance, including our ability to execute our business strategies and initiatives in the expected time frame, will depend on future developments, the impact on our customers, partners, employees, contract manufacturers and supply chain, all of which continue to evolve and are unpredictable. In addition, any continued or renewed disruption in manufacturing and supply resulting from these factors could negatively impact our business. We also believe that some of our customers, following a year of elevated purchases, must now consider changing technology roadmaps and priorities, including the need for the rapid deployment of AI and related technologies, resulting in some uncertainty as to future investment plans and a more constrained approach to some forecasts and orders in the near term. In addition, any prolonged economic disruptions or further deterioration in the global economy could have a negative impact on demand from our customers in future periods, particularly in the enterprise market where we are continuing to expand our penetration. Accordingly, current results and financial conditions discussed herein may not be indicative of future operating results and trends.

## Use of Estimates

The preparation of the accompanying consolidated financial statements in conformity with GAAP requires us to make estimates and assumptions that affect the amounts reported and disclosed in the consolidated financial statements and accompanying notes. Those estimates and assumptions include, but are not limited to, valuation of inventory and contract manufacturer/supplier liabilities, accounting for income taxes, including the recognition of deferred tax assets and liabilities, valuation allowance on deferred tax assets and reserves for uncertain tax positions, revenue recognition and deferred revenue, allowance for doubtful accounts, sales rebates and return reserves, valuation of goodwill and acquisition-related intangible assets, estimate of useful lives of long-lived assets including intangible assets, and the recognition and measurement of contingent liabilities. We evaluate our estimates and assumptions based on historical experience and other factors and adjust these estimates and assumptions when facts and circumstances dictate. Actual results could differ materially from these estimates.

### Concentrations of Business and Credit Risk

We work closely with third-party contract manufacturers to manufacture our products. As of December 31, 2023, we had four primary contract manufacturing partners, who provided the vast majority of our electronic manufacturing services. Our contract manufacturing partners deliver our products to our third-party direct fulfillment facilities. We and our fulfillment partners then perform labeling, final configuration, quality assurance testing and shipment to our customers. Our products rely on key components, including certain integrated circuit components and power supplies, some of which our contract manufacturing partners purchase on our behalf from a limited number of suppliers, including certain sole-source providers. We generally do not have guaranteed supply contracts with our component suppliers, and our manufacturing partners could delay shipments or cease manufacturing such products or selling them to us at any time. If we are unable to obtain a sufficient quantity of these components on commercially reasonable terms or in a timely manner, or if we are unable to obtain alternative sources for these components, sales of our products could be delayed or halted entirely, or we may be required to redesign our products. Quality or performance failures of our products or changes in our contractors' or vendors' financial or business condition could disrupt our ability to supply quality products to our customers. Any of these events could result in lost sales and damage to our end-customer relationships, which would adversely impact our business, financial condition and results of operations.

Financial instruments that potentially subject us to concentrations of credit risk consist primarily of cash, cash equivalents, marketable securities, and accounts receivable. Our cash equivalents and marketable securities are invested in high quality financial instruments with banks and financial institutions. Such deposits may be in excess of insured limits provided on such deposits.

Our accounts receivable are unsecured and represent amounts due to us based on contractual obligations of our customers. We mitigate credit risk with respect to accounts receivable by performing ongoing credit evaluations of our customers to assess the probability of collection based on a number of factors, including past transaction experience with the customer, evaluation of their credit history, the credit limits extended, review of the invoicing terms of the arrangement, and current economic conditions that may affect a customer's ability to pay. In situations where a customer may be thinly capitalized and we have limited payment history with it, we will either establish a small credit limit or require it to prepay its purchases. We generally do not require our customers to provide collateral to support accounts receivable. We have recorded an allowance for doubtful accounts for accounts receivables that we have determined to be uncollectible. We mitigate credit risk with respect to accounts receivables by performing ongoing credit evaluations of the borrower to assess the probability of collecting all amounts due to us under the existing contractual terms.

We market and sell our products through both our direct sales force and our channel partners, including distributors, value-added resellers, system integrators and OEM partners, and in conjunction with various technology partners. Significant customers are those that represent more than 10% of our total net revenue during the period or net accounts receivable balance at each respective balance sheet date. As of December 31, 2023, we had two customers who represented 28% and 11% of total accounts receivable. As of December 31, 2022, we had two customers who represented 28% and 16% of total accounts receivable. For the year ended December 31, 2023, there were two end customers who represented 21% and 18% of total revenue. For the year ended December 31, 2022, there were two end customers who represented 26% and 16% of total revenue. For the year ended December 31, 2021, there was one end customer who represented 15% of our total revenue.

## Cash and Cash Equivalents

We consider all highly liquid investments with original or remaining maturities of three months or less at the time of purchase to be cash equivalents. Cash and cash equivalents consist of cash on deposit with various financial institutions and highly liquid investments in money market funds. Interest is accrued as earned.

#### Marketable Securities

We classify all highly liquid investments in debt securities with maturities of greater than three months at the date of purchase as marketable securities. We have classified and accounted for our marketable debt and equity securities as available-for-sale. We determine the appropriate classification of these investments at the time of purchase and reevaluate such designation at each balance sheet date. We may or may not hold securities with stated maturities greater than 12 months until maturity. After consideration of our risk versus reward objectives, as well as our liquidity requirements, we may sell these securities prior to their stated maturities. As we view these securities as available to support current operations, we classify securities with maturities beyond 12 months as current assets under the caption marketable securities in the accompanying consolidated balance sheets. We carry these securities at fair value. For marketable debt securities, we report the unrealized gains and losses, net of taxes, as a component of stockholders' equity. For marketable equity securities, we report the unrealized gains and losses in other income (expense), net on the Consolidated Statements of Operations. We determine the cost of the debt investment sold based on an average cost basis at the individual security level, and record the interest income in other income, net in the accompanying consolidated statements of operations. We determine any realized gains or losses on the sale of marketable securities using the specific identification method, and record such gains and losses in other income, net in the accompanying consolidated statements of operations.

For our debt securities in an unrealized loss position, we determine whether a credit loss exists by considering, among other factors, current market conditions, credit quality of debt issuers, any changes to the rating of the security by a rating agency, and the extent to which fair value is less than cost. We recognize an allowance for credit losses, up to the amount of the unrealized loss when appropriate, and write down the amortized cost basis of the investment if it is more likely than not we will be required to sell or we intend to sell the investment before recovery of its amortized cost basis.

#### Accounts Receivable

Accounts receivable are recorded at the invoiced amount, net of allowances for doubtful accounts, sales rebates and returns reserves. We estimate our allowance for doubtful accounts based upon the collectability of the receivables in light of historical trends, reasonable and supportable information of our customers' economic conditions that may affect our customers' ability to pay, and prevailing economic conditions. This evaluation is done in order to identify issues that may impact the collectability of receivables and related estimated required allowance. Revisions to the allowance are recorded as an adjustment to bad debt expense. After appropriate collection efforts are exhausted, specific accounts receivable deemed to be uncollectible are charged against the allowance in the period they are deemed uncollectible. Recoveries of accounts receivable previously written-off are recorded as credits to bad debt expense. We primarily estimate our sales rebates and returns reserves based on historical rates applied against current period billings. Specific customer returns, rebates and allowances are considered when determining our estimates. Revisions to sales rebate and return reserves are recorded as adjustments to revenue.

#### Fair Value Measurements

Fair value is defined as the exchange price that would be received for an asset or an exit price that would be paid to transfer a liability in the principal or most advantageous market for the asset or liability in an orderly transaction between market participants on the measurement date. We apply fair value accounting for all financial assets and liabilities that are recognized or disclosed at fair value in the financial statements on a recurring basis. These assets and liabilities include cash and cash equivalents, marketable securities, accounts receivable, accounts payable, and accrued liabilities. Cash equivalents,

accounts receivable, accounts payable and accrued liabilities are stated at carrying values in our consolidated financial statements, which approximate their fair value due to the short-term nature of these instruments.

Assets and liabilities recorded at fair value on a recurring basis in the accompanying consolidated balance sheets are categorized based upon the level of judgment associated with the inputs used to measure their fair value. We use a fair value hierarchy to measure fair value, maximizing the use of observable inputs and minimizing the use of unobservable inputs. The three-tiers of the fair value hierarchy are as follows:

Level I—Inputs are unadjusted, quoted prices in active markets for identical assets or liabilities at the measurement date;

Level II—Inputs are observable, unadjusted quoted prices in active markets for similar assets or liabilities, unadjusted quoted prices for identical or similar assets or liabilities in markets that are not active, or other inputs that are observable or can be corroborated by observable market data for substantially the full term of the related assets or liabilities; and

Level III—Unobservable inputs that are supported by little or no market data for the related assets or liabilities and typically reflect management's estimate of assumptions that market participants would use in pricing the asset or liability.

## Foreign Currency

The functional currency of our foreign subsidiaries is either the U.S. dollar or their local currency depending on the nature of the subsidiaries' activities.

Transaction re-measurement - Assets and liabilities denominated in a currency other than a subsidiary's functional currency are re-measured into the subsidiary's functional currency using exchange rates in effect at the end of the reporting period, with gains and losses recorded in other income, net in the consolidated statements of operations. To date, foreign currency transaction gains and losses and exchange rate fluctuations have not been material to our consolidated financial statements.

Translation - Assets and liabilities of subsidiaries denominated in foreign functional currencies are translated into U.S. dollars at the closing exchange rate on the balance sheet date and equity-related balances are translated at historical exchange rates. Revenues, costs and expenses in foreign functional currencies are translated using average exchange rates that approximate those in effect during the period. Translation adjustments are recorded within accumulated other comprehensive income, a separate component of total stockholders' equity.

## Inventory Valuation and Contract Manufacturer/Supplier Liabilities

Inventories primarily consist of finished goods and strategic components, primarily integrated circuits. Inventories are stated at the lower of cost (computed using the first-in, first-out method) and net realizable value. Manufacturing overhead costs and inbound shipping costs are included in the cost of inventory. We record a provision when inventory is determined to be in excess of anticipated demand, or obsolete, to adjust inventory to its estimated realizable value. For the years ended December 31, 2023, 2022 and 2021, we recorded charges of \$234.4 million, \$71.4 million and \$61.8 million, respectively, within cost of product revenue for inventory write-downs.

Our contract manufacturers procure components and assemble products on our behalf based on our forecasts. We record a liability and a corresponding charge for non-cancellable, non-returnable purchase commitments with our contract manufacturers or suppliers for quantities in excess of our demand forecasts or that are considered obsolete due to manufacturing and engineering change orders resulting from design changes. For the years ended December 31, 2023 and 2022, we recorded charges of \$113.0 million and \$43.7 million, respectively, within cost of product revenue for such liabilities with our contract manufacturers and suppliers. For the year ended December 31, 2021, we did not incur any losses on such liabilities.

We use significant judgment in establishing our forecasts of future demand and obsolete material exposures. These estimates depend on our assessment of current and expected orders from our customers, product development plans and current sales levels. In addition, when industry-wide supply chain shortages resulted in extended lead times for components, we were required to extend the time horizon of our demand forecasts and increase our purchase commitments for long lead time components. As customer lead times reduce more broadly, we have seen and expect to continue to see a commensurate reduction in visibility to customer demand and a gradual return to shorter demand-planning horizons resulting in lower demand levels. While inventory and working capital levels may remain elevated in the near term, we expect that purchase commitments will continue to decline as supplier lead times shorten. There is however no guarantee that all suppliers will meet their

commitments in the time frame committed or that actual customer demand will directly match our demand forecasts. If actual market conditions are less favorable than those projected by management, which may be caused by factors within and/or outside of our control, we may be required to increase our inventory write-downs and liabilities to our contract manufacturers and suppliers, which could have an adverse impact on our gross margins and profitability. We regularly evaluate our exposure for inventory write-downs and adequacy of our contract manufacturer and supplier liabilities.

## **Property and Equipment**

Property and equipment are stated at cost, less accumulated depreciation, except for land which is not depreciated. We capitalize any additions and improvements and expense maintenance and repairs as incurred. Depreciation is calculated using the straight-line method over the estimated useful lives of the related assets, generally three years. Our leasehold improvements are depreciated over the shorter of the estimated useful lives of the improvements or the remaining lease term.

#### Leases

We lease office space, data centers, and equipment under non-cancellable operating leases with various expiration dates through 2029. We determine if an arrangement contains a lease at inception. Operating leases are recorded as right-of-use ("ROU") assets and lease liabilities, and are included in other assets and other current and non-current liabilities in our consolidated balance sheets. We do not have any finance leases in any of the periods presented.

ROU assets and lease liabilities are recognized at the commencement date based on the present value of remaining lease payments over the lease term. The interest rate implicit in our operating leases is not readily available, and therefore, an incremental borrowing rate is estimated based on a hypothetical interest rate on a collateralized basis with similar terms, payments, and economic environments. ROU assets also include any prepaid lease payments and lease incentives.

Our operating lease agreements may contain rent concession, rent escalation, and option to renew provisions. Lease expense is recognized on a straight-line basis over the lease term commencing on the date we have the right to use the leased property. Our lease terms may include options to extend or terminate the lease when it is reasonably certain that the option will be exercised. In addition, certain of our operating lease agreements contain tenant improvement allowances from landlords. These allowances are accounted for as lease incentives and decrease our right-of-use asset and reduce lease expense over the lease term.

Our lease agreements may contain lease and non-lease components, which are combined and accounted for as a single lease component. We also have elected to apply the short-term lease measurement and recognition exemption in which ROU assets and lease liabilities are not recognized for leases with terms of 12 months or less.

## **Business Combinations**

We use the acquisition method to account for our business combinations in accordance with Accounting Standards Codification ("ASC") 805 - Business Combinations. We allocate the total fair value of purchase consideration to the tangible and intangible assets acquired and liabilities assumed based on their estimated fair values. The excess of the consideration transferred over the fair values of the assets acquired and liabilities assumed is recorded as goodwill. The results of operations of the acquired businesses are included in our consolidated financial statements from the date of acquisition. Acquisition-related transaction and restructuring costs are expensed as incurred.

During the measurement period, which is not to exceed one year from the acquisition date, we may record adjustments to the acquired assets and liabilities assumed, with a corresponding offset to goodwill or the preliminary purchase price, to reflect new information obtained about facts and circumstances that existed as of the acquisition date. Upon the conclusion of the measurement period, any subsequent adjustments are recorded to earnings.

## Goodwill and Acquired Intangible Assets

Goodwill represents the excess of the purchase price over the fair value of net assets acquired in a business combination. The Company has one reporting unit and tests goodwill for impairment at least annually in the fourth quarter or more frequently if indicators of potential impairment exist. We first perform a qualitative assessment to determine whether it is more likely than not that the fair value of our reporting unit is less than its carrying amount. If the reporting unit does not pass the qualitative assessment, a quantitative test is performed by comparing the fair value of our reporting unit with its carrying amount. We would recognize an impairment loss for the amount by which the carrying amount exceeds the fair value. There

were no impairment charges in any of the periods presented in the consolidated financial statements. See Note 4. Acquisition, Goodwill and Acquisition-Related Intangible Assets for additional information.

Acquired intangible assets are carried at cost less accumulated amortization. All acquired intangible assets have been determined to have definite lives and are amortized on a straight-line basis over their estimated useful lives, ranging from three to eight years. Acquired intangible assets are reviewed for impairment under the long-lived asset model described below. There were no impairment charges in any of the periods presented in the consolidated financial statements. See Note 4. Acquisition, Goodwill and Acquisition-Related Intangible Assets for additional information.

## Equity Investments in Privately-Held Companies

Our equity investments in privately-held companies without readily determinable fair values are measured using the measurement alternative, defined by ASC 321 - *Investments-Equity Securities* as cost, less impairments, and remeasured based on observable price changes from orderly transactions of identical or similar securities of the same issuer. Any adjustments resulting from impairments and/or observable price changes are recorded within other income, net, in our consolidated statements of operations. This election is reassessed each reporting period to determine whether investments in privately-held companies have a readily determinable fair value, in which case they would no longer be eligible for this election. The Company did not hold investments in privately-held companies whose fair value was readily determinable as of December 31, 2023 and 2022.

## Impairment of Long-Lived Assets and Investments in Privately-Held Companies

The carrying amounts of our long-lived assets, including property and equipment, intangible assets, ROU assets and investments in privately-held companies, are periodically reviewed for impairment whenever events or changes in circumstances indicate that the carrying value of these assets may not be recoverable. Recoverability of these assets is measured by comparison of the carrying amount of each asset to the future undiscounted cash flows the asset is expected to generate over its remaining life. If the asset is considered to be impaired, the amount of any impairment is measured as the difference between the carrying value and the fair value of the impaired asset. No impairment of any long-lived assets was identified for any of the periods presented in the consolidated financial statements.

### Loss Contingencies

In the ordinary course of business, we are a party to claims and legal proceedings including matters relating to commercial, employee relations, business practices and intellectual property. In assessing loss contingencies, we use significant judgments and assumptions to estimate the likelihood of loss, impairment of an asset or the incurrence of a liability, as well as our ability to reasonably estimate the amount of loss. We record a provision for contingent losses when it is both probable that an asset has been impaired or a liability has been incurred and the amount of the loss can be reasonably estimated. We record a charge equal to the minimum estimated liability for litigation costs or a loss contingency only when both of the following conditions are met: (i) information available prior to issuance of our consolidated financial statements indicates that it is probable that a liability had been incurred at the date of the financial statements, and (ii) the range of loss can be reasonably estimated. We regularly evaluate current information available to us to determine whether such accruals should be adjusted and whether new accruals are required.

## Revenue Recognition

We generate revenue from sales of our products, which incorporate our EOS software and accessories such as cables and optics, to direct customers and channel partners together with post-contract customer support ("PCS"). We typically sell products and PCS in a single contract. We recognize revenue upon transfer of control of promised products or services to customers in an amount that reflects the consideration we expect to be entitled to receive in exchange for those products or services. We apply the following five-step revenue recognition model:

- Identification of the contract, or contracts, with a customer
- Identification of the performance obligations in the contract
- Determination of the transaction price
- Allocation of the transaction price to the performance obligations in the contract
- Recognition of revenue when (or as) we satisfy the performance obligation

#### Post-Contract Customer Support ("PCS")

PCS, which includes technical support, hardware repair and replacement parts beyond standard warranty, bug fixes, patches and unspecified upgrades on a when-and-if-available basis, is offered under renewable, fee-based contracts. We initially defer PCS revenue and recognize it ratably over the life of the PCS contract as there is no discernible pattern of delivery related to these promises. We do not provide unspecified upgrades on a set schedule and address customer requests for technical support if and when they arise, with the related expenses recognized as incurred. PCS contracts generally have a term of one to three years. We include billed but unearned PCS revenue in deferred revenue.

### Contracts with Multiple Performance Obligations

Most of our contracts with customers, other than renewals of PCS, contain multiple performance obligations with a combination of products and PCS. Products and PCS generally qualify as distinct performance obligations. Our hardware includes EOS software, which together deliver the essential functionality of our products. For contracts that contain multiple performance obligations, we allocate revenue to each distinct performance obligation based on the standalone selling price ("SSP"). Judgment is required to determine the SSP for each distinct performance obligation. We use a range of amounts to estimate SSP for products and PCS sold together in a contract to determine whether there is a discount to be allocated based on the relative SSP of the various products and PCS.

If we do not have an observable SSP, such as when we do not sell a product or service separately, then SSP is estimated using judgment and considering all reasonably available information such as gross margin, market conditions and information about the size and/or purchase volume of the customer. We generally use a range of amounts to estimate SSP for individual products and services based on multiple factors including, but not limited to product category, actual and expected volume, discounting policies, and end customer vertical and size.

We limit the amount of revenue recognition for contracts containing forms of variable consideration, such as future performance obligations, customer-specific returns, and acceptance or refund obligations. We include some or all of an estimate of the related at-risk consideration in the transaction price only to the extent that it is probable that a significant reversal in the amount of cumulative revenue recorded under each contract will not occur when the uncertainties surrounding the variable consideration are resolved.

Most of our contracts with customers have standard payment terms of 30 days and the remainder generally between 30 to 90 days. We have determined our contracts generally do not include a significant financing component because the Company and the customer have specific business reasons other than financing for entering into such contracts. Specifically, both we and our customers seek to ensure the customer has a simplified way of purchasing Arista products and services.

We account for multiple contracts with a single partner as one arrangement if the contractual terms and/or substance of those agreements indicate that they may be so closely related that they are, in effect, parts of a single contract.

We may occasionally accept returns to address customer satisfaction issues even though there is generally no contractual provision for such returns. We estimate returns for sales to customers based on historical return rates applied against current-period shipments. Specific customer returns and allowances are considered when determining our sales return reserve estimate.

Our policy applies to the accounting for individual contracts. However, we have elected a practical expedient to apply the guidance to a portfolio of contracts or performance obligations with similar characteristics so long as such application would not differ materially from applying the guidance to the individual contracts (or performance obligations) within that portfolio. Consequently, we have chosen to apply the portfolio approach when possible, which we do not believe will happen frequently. Additionally, we will evaluate a portfolio of data, when possible, in various situations, including accounting for commissions, rights of return and transactions with variable consideration.

We report revenue net of sales taxes. We include shipping charges billed to customers in revenue and the related shipping costs are included in cost of product revenue.

#### Contract Balances

A contract asset is recognized when we have a contractual right to consideration for both completed and partially completed performance obligations that have not yet been invoiced. Contract assets are included in other current assets in the accompanying consolidated balance sheets.

A contract liability is recognized when we have received customer payments in advance of our satisfaction of a performance obligation under a contract that is cancellable. Contract liabilities are included in other current liabilities and other long-term liabilities in the accompanying consolidated balance sheets.

## Research and Development Expenses

Costs related to the research, design and development of our products are charged to research and development expenses as incurred. Software development costs are capitalized beginning when a product's technological feasibility has been established and ending when the product is available for general release to customers. Generally, our products are released soon after technological feasibility has been established. As a result, costs incurred subsequent to achieving technological feasibility have not been significant and accordingly, all software development costs have been expensed as incurred.

## Segment Reporting

We develop, market and sell cloud networking solutions, which primarily consist of our switching and routing platforms and related network applications, and there are no segment managers who are held accountable for operations or operating results below the Company level. Our chief operating decision maker is our Chief Executive Officer, who reviews financial information presented on a consolidated basis for purposes of allocating resources and evaluating financial performance. Accordingly, we have determined that we operate as one reportable segment.

#### Stock-Based Compensation

Stock-based compensation cost for equity awards is measured at the grant-date fair value using appropriate valuation techniques and recognized as expense over the requisite service or performance period. We account for forfeitures when they occur.

Stock-based compensation costs for stock options and restricted stock units ("RSUs") are recognized on a straight-line basis over the requisite service period, which is generally two to five years. The Company has granted RSUs that vest upon the satisfaction of both service-based and performance-based conditions ("PRSUs"). The service-based condition for these awards is generally satisfied over four years. The performance-based conditions are satisfied upon achieving specified performance targets, such as financial or operating metrics. We record stock-based compensation expense for performance-based equity awards on an accelerated attribution method over the requisite service period, and only if performance-based conditions are considered probable to be satisfied.

See Note 6. Stockholders' Equity and Stock-Based Compensation for a detailed discussion of the Company's stock plans, assumptions to the valuation techniques, and stock-based compensation expense.

## Income Taxes

Income tax expense is an estimate of current income taxes payable in the current fiscal year based on reported income before income taxes. Deferred income taxes reflect the effect of temporary differences and carryforwards that we recognize for financial reporting and income tax purposes.

We account for income taxes under the liability approach for deferred income taxes, which requires recognition of deferred income tax assets and liabilities for the expected future tax consequences of events that have been recognized in our consolidated financial statements, but have not been reflected in our taxable income. Estimates and judgments occur in the calculation of certain tax liabilities and in the determination of the recoverability of certain deferred income tax assets, which arise from temporary differences and carryforwards. Deferred income tax assets and liabilities are measured using the currently enacted tax rates that apply to taxable income in effect for the years in which those tax assets are expected to be realized or settled. We regularly assess the likelihood that our deferred income tax assets will be realized based on the positive and negative evidence available. We record a valuation allowance to reduce the deferred tax assets to the amount that we are more likely than not to realize.

We believe that we have adequately reserved for our uncertain tax positions, although we can provide no assurance that the final tax outcome of these matters will not be materially different. To the extent that the final tax outcome of these matters is different than the amounts recorded, such differences will affect the provision for income taxes in the period in which such determination is made and could have a material impact on our financial condition and results of operations. The provision for income taxes includes the effects of any reserves that we believe are appropriate, as well as the related net interest and penalties.

We regularly review our tax positions and benefits to be realized. We recognize tax liabilities based upon our estimate of whether, and to the extent to which, additional taxes will be due when such estimates are more likely than not to be sustained. An uncertain income tax position will not be recognized if it has less than a 50% likelihood of being sustained. We recognize interest and penalties related to income tax matters as income tax expense.

The U.S. tax rules require U.S. tax on foreign earnings, known as global intangible low taxed income ("GILTI"). Under U.S. GAAP, we are allowed to make an accounting policy choice of either (1) treating taxes due on future U.S. inclusions in taxable income related to GILTI as a current-period expense when incurred (the "period cost method") or (2) factoring such amounts into a company's measurement of its deferred taxes (the "deferred method"). We selected the deferred method of accounting and recorded the associated basis differences anticipated to influence prospective GILTI calculations.

## Recent Accounting Pronouncements Not Yet Effective

In December 2023, the FASB issued ASU 2023-09, Income Taxes (Topic 740)-Improvements to Income Tax Disclosures. The ASU requires that an entity disclose specific categories in the effective tax rate reconciliation as well as provide additional information for reconciling items that meet a quantitative threshold. Further, the ASU requires certain disclosures of state versus federal income tax expense and taxes paid. The amendments in this ASU are required to be adopted for fiscal years beginning after December 15, 2024. Early adoption is permitted for annual financial statements that have not yet been issued. The amendments should be applied on a prospective basis although retrospective application is permitted, we have not early adopted ASU 2023-09 for December 31, 2023. We are currently evaluating the impact of future adoption on our financial disclosures.

In November 2023, the FASB issued ASU 2023-07, Segment Reporting (Topic 280)-Improvements to Reportable Segment Disclosures. The ASU requires that an entity disclose significant segment expenses impacting profit and loss that are regularly provided to the chief operating decision maker. The update is required to be applied retrospectively to prior periods presented, based on the significant segment expense categories identified and disclosed in the period of adoption. The amendments in this ASU are required to be adopted for fiscal years beginning after December 15, 2023, and interim periods within fiscal years beginning after December 15, 2024. Early adoption is permitted. We have not early adopted ASU 2023-07 for the year ended December 31, 2023. We are currently evaluating the impact of future adoption on our financial disclosures.

## 2. Fair Value Measurements

## Assets measured at fair values on a recurring basis

We measure and report our cash equivalents, restricted cash, and available-for-sale marketable securities at fair value on a recurring basis. The following tables summarize the fair value of these financial assets by significant investment category and their levels within the fair value hierarchy (in thousands):

	Y 17	Y 177		T. 4.1	7 17			T. ( )
Financial Assets:	Level I	Level II	Level III	Total	Level I	Level II	Level III	Total
Cash Equivalents:								
Cash Equivalents.								
Money market funds	\$1,015,705	\$ —	\$ —	\$1,015,705	\$ 322,294	\$ —	\$ —	\$ 322,294
Commercial paper	_	1,999	_	1,999	_	5,422	_	5,422
Agency securities	_	_	_	_	_	17,559	_	17,559
U.S. government notes	_	_	_	_	51,986	_	_	51,986
	1,015,705	1,999	_	1,017,704	374,280	22,981		397,261
Marketable Securities:								
Certificates of deposits	_	5,000	_	5,000	_	10,492	_	10,492
U.S. government notes	1,044,859	_	_	1,044,859	993,955	_	_	993,955
Corporate bonds	_	1,362,124	_	1,362,124	_	1,113,134	_	1,113,134
Agency securities	_	657,379	_	657,379	_	215,380	_	215,380
Marketable equity securities <sup>(2)</sup>	_	_	_	_	19,061	_	_	19,061
	1,044,859	2,024,503		3,069,362	1,013,016	1,339,006		2,352,022
Other Assets:								
Money market funds - restricted	858	_	_	858	4,271	_	_	4,271
Total Financial Assets	\$2,061,422	\$2,026,502	\$ —	\$4,087,924	\$1,391,567	\$1,361,987	<u>\$</u>	\$2,753,554

December 31, 2022

December 31, 2023

During the year ended on December 31, 2023, the Company did not make any transfers between the levels of the fair value hierarchy.

### Marketable debt securities

The following table summarizes the amortized cost, unrealized gains and losses, and fair value of our debt securities measured at fair value on a recurring basis (in thousands):

<sup>(1)</sup> As of December 31, 2023 and 2022, all of our certificates of deposits were domestic deposits.

<sup>(2)</sup> During the year ended December 31, 2023, the Company sold all its shares of its marketable equity security for \$23.9 million. This publicly-traded equity investment generated an unrealized gain of \$4.8 million and \$10.7 million for the year ended December 31, 2023 and 2022, respectively. The initial cost of this investment was \$3.0 million with no changes since our initial investment. The cumulative gain from the initial purchase was \$20.9 million, the majority of which has been reflected in prior periods as net unrealized gains. The realized and unrealized gains/losses are included in Other income (expense), net on the unaudited Condensed Consolidated Statements of Operations. Refer to Note 3. Financial Statements Details.

		December 31, 2023				December 31, 2022				
	Amortized Cost	Unrealized Gains	Unrealized Losses	Fair Value	Amortized Cost	Unrealized Gains	Unrealized Losses	Fair Value		
U.S. government	1,043,445	2,874	(1,460)	1,044,859	1,007,175	3	(13,223)	993,955		
Corporate bonds	1,361,132	2,810	(1,818)	1,362,124	1,125,920	271	(13,057)	1,113,134		
Agency securities	657,118	1,143	(882)	657,379	217,893	83	(2,596)	215,380		
Total	\$3,061,695	\$ 6,827	\$ (4,160)	\$ 3,064,362	\$2,350,988	\$ 357	\$(28,876)	\$2,322,469		

For debt securities in unrealized loss positions, it is not likely that we will be required to sell such securities before recovery of their amortized cost basis nor do we have the intent to sell such securities before maturity; we invest in debt securities that have maximum maturities of two years and are generally deemed to be low risk based on their credit ratings from the major rating agencies. The longer the duration of these marketable securities, the more susceptible they are to changes in market interest rates and bond yields. Given the short-term and conservative nature of our portfolio, the unrealized losses are not subject to credit risk; therefore, we did not recognize any credit losses or non-credit-related impairments related to our available-for-sale marketable debt securities for the years ended December 31, 2023, December 31, 2022 and December 31, 2021. All unrealized losses were recognized in other comprehensive income (loss). Realized losses were immaterial for the years ended December 31, 2023, December 31, 2022 and December 31, 2021.

The following table is an analysis of our marketable debt securities in unrealized loss positions (in thousands):

			Decembe	er 31, 2023		
		osses within 12 nths		ses 12 months or eater	To	otal
	Fair Value	Unrealized Losses	Fair Value	Unrealized Losses	Fair Value	Unrealized Losses
U.S. government notes	\$ 317,376	\$ (1,076)	\$ 108,739	\$ (384)	\$ 426,115	\$ (1,460)
Corporate bonds	610,086	(1,423)	141,943	(395)	752,029	(1,818)
Agency securities	340,537	(772)	20,809	(110)	361,346	(882)
Total	\$ 1,267,999	\$ (3,271)	\$ 271,491	\$ (889)	\$ 1,539,490	\$ (4,160)

As of December 31, 2023, we had no marketable debt securities with contractual maturities that exceed 24 months. The fair values of marketable debt securities, by remaining contractual maturities, are as follows (in thousands):

	Dece	mber 31, 2023
Due in 1 year or less	\$	1,627,780
Due in 1 year through 2 years		1,436,582
Total marketable securities	\$	3,064,362

The weighted-average remaining duration of our marketable debt securities is approximately 0.9 years as of December 31, 2023.

## Assets measured at fair value on a non-recurring basis

Non-Marketable Equity Securities

We have non-marketable equity securities in privately-held companies that do not have readily-determinable fair values. Their initial cost is adjusted to fair value on a non-recurring basis based on observable price changes from orderly transactions of identical or similar securities of the same issuer, or for impairment. These investments are classified within Level III of the fair value hierarchy as we estimate the value based on valuation methods using the observable transaction price at the transaction date and other significant unobservable inputs, such as volatility, rights, and obligations related to these securities. In addition, the valuation requires management judgment due to the absence of market price and lack of liquidity.

We did not record any realized gains for our non-marketable equity securities during the three years ended December 31, 2023, 2022 and 2021. We recorded immaterial amounts of realized and unrealized losses during the three years ended December 31, 2023, 2022 and 2021. Unrealized gains for our non-marketable equity securities are summarized below (in thousands):

		Y	ear Endo	ed December 3	31,	
	2023			2022	2021	
Unrealized gains on non-marketable equity securities (1)	\$	13,901	\$	16,731	\$	_

(1) These unrealized gains were recorded on investments that were re-measured to fair value as of the date observable transactions occurred.

We evaluate our non-marketable equity securities for impairment at each reporting period via a qualitative assessment with various potential impairment indicators, including, but not limited to, an assessment of a significant adverse change in the economic environment, significant adverse changes in the general market condition of the geographies and industries in which our investees operate, and other publicly-available information that may affect the value of the non-marketable equity securities.

The following table summarizes the activity related to our non-marketable equity securities as of December 31, 2023 and December 31, 2022 (in thousands):

	Dec	December 31, 2023		cember 31, 2022
Cost of investments (1)	\$	31,656	\$	23,625
Cumulative impairment and downward adjustments		_		(888)
Cumulative upward adjustments		30,632		16,731
Carrying amount of investments (included in other assets)	\$	62,288	\$	39,468

<sup>(1)</sup> During the year ended December 31, 2023, we had an \$8.0 million convertible note previously included in other assets, plus accrued interest of \$0.6 million, that was converted to an equity investment and included in cost of investment

## 3. Financial Statements Details

## Cash, Cash Equivalents and Restricted Cash

The reconciliation of cash, cash equivalents and restricted cash reported in the accompanying consolidated balance sheets to the total of the same such amounts in the accompanying consolidated statements of cash flows is as follows (in thousands):

	_	December 31,			
		2023			2022
Cash and cash equivalents	_	\$	1,938,606	\$	671,707
Restricted cash included in other assets	_		858		4,271
Total cash, cash equivalents and restricted cash		\$	1,939,464	\$	675,978

## Accounts Receivable, net

Accounts receivable, net consists of the following (in thousands):

	December 31,				
	2023			2022	
Accounts receivable	\$	1,034,480	\$	928,490	
Product sales rebate, returns reserve and others		(9,911)		(5,394)	
Accounts receivable, net	\$	1,024,569	\$	923,096	

### **Inventories**

Inventories consist of the following (in thousands):

	December 31,				
	2023	2022			
Raw materials	\$ 930,777	\$	759,519		
Finished goods	1,014,403		530,187		
Total inventories	\$ 1,945,180	\$	1,289,706		

## Prepaid Expenses and Other Current Assets

Prepaid expenses and other current assets consist of the following (in thousands):

	 December 31,			
	2023		2022	
Inventory deposits	\$ 130,509	\$	162,047	
Other prepaid expenses and deposits	282,009		152,170	
Total prepaid expenses and other current assets	\$ 412,518	\$	314,217	

## Property and Equipment, net

Property and equipment, net consists of the following (in thousands):

	December 31,			
		2023		2022
Land	\$	44,645	\$	41,500
Equipment and machinery		144,850		122,407
Computer hardware and software		57,761		52,148
Furniture and fixtures		3,576		3,575
Leasehold improvements		34,584		30,102
Construction-in-process		4,242		2,124
Property and equipment, gross		289,658		251,856
Less: accumulated depreciation		(188,078)		(156,847)
Property and equipment, net	\$	101,580	\$	95,009

Depreciation expense was \$31.7 million, \$25.6 million and \$19.5 million for the years ended December 31, 2023, 2022 and 2021, respectively.

### **Accrued Liabilities**

Accrued liabilities consist of the following (in thousands):

	December 31,				
		2023	2022		
Accrued compensation-related costs	\$	134,225	\$	117,053	
Supplier liability		167,878		71,481	
Accrued manufacturing costs		61,491		45,379	
Accrued product development costs		1,041		27,380	
Other		42,667		31,194	
Total accrued liabilities	\$	407,302	\$	292,487	

## Contract Liabilities, Deferred Revenue and Other Performance Obligations

### Contract Liabilities

A contract liability is recognized when we have received customer payments in advance of our satisfaction of a performance obligation under a cancellable contract. The following table summarizes the activity related to our contract liabilities (in thousands):

	_	Year Ended December 31,				
		:	2023		2022	
Contract liabilities, beginning balance	\$	3	103,448	\$	93,382	
Less: Revenue recognized from beginning balance			(43,286)		(37,680)	
Less: Beginning balance reclassified to deferred revenue			(3,185)		(2,693)	
Add: Contract liabilities recognized			76,262		50,439	
Contract liabilities, ending balance	\$	5	133,239	\$	103,448	

As of December 31, 2023 and 2022, \$59.2 million and \$45.2 million, respectively, of our contract liabilities were recorded within other current liabilities with the remaining balance recorded within other long-term liabilities in the accompanying consolidated balance sheets.

### Deferred Revenue

Deferred revenue is comprised mainly of unearned service revenue related to multi-year PCS contracts, and product deferrals related to contracts with acceptance clauses. The following table summarizes the activity related to our deferred revenue (in thousands):

	Year Ended December 31,				
		2023		2022	
Deferred revenue, beginning balance	\$	1,041,246	\$	929,312	
Less: Revenue recognized from beginning balance		(615,681)		(583,787)	
Add: Deferral of revenue in current period, excluding amounts recognized during the					
period		1,080,639		695,721	
Deferred revenue, ending balance	\$	1,506,204	\$	1,041,246	

## Other Performance Obligations

Other performance obligations totaling \$704.1 million as of December 31, 2023 include unbilled multi-year PCS and service contract amounts of \$336.4 million and \$367.7 million of binding contractual agreements with certain customers that are primarily related to future product shipments.

## Revenue from Total Remaining Performance Obligations

Total revenue from our contract liabilities, deferred revenue and other performance obligations that will be recognized in future periods amounts to \$2.3 billion. Included in this amount is the \$367.7 million of binding contractual agreements related primarily to future product shipments that are expected to be recognized as revenue over the next eighteen months. In addition, approximately 79% of the remaining \$2.0 billion of this future revenue is expected to be recognized over the next two years and approximately 21% is expected to be recognized during the third to the fifth year.

### Other Income, Net

Other income, net consists of the following (in thousands):

 Year Ended December 31,					
2023	2022		2022		
\$ 152,421	\$	27,556	\$	7,215	
18,699		27,479		_	
 (6,343)		(345)		(1,075)	
\$ 164,777	\$	54,690	\$	6,140	
\$	\$ 152,421 18,699 (6,343)	\$ 152,421 \$ 18,699 (6,343)	\$ 152,421 \$ 27,556 18,699 27,479 (6,343) (345)	\$ 152,421 \$ 27,556 \$ 18,699 27,479 (6,343) (345)	

## 4. Acquisition, Goodwill and Acquisition-Related Intangible Assets

### **Acquisitions**

We had no material business acquisitions during the year ended December 31, 2023. During the year ended December 31, 2022, we completed two acquisitions of private companies for total consideration of \$158.9 million, including \$4.0 million in common stock and the remainder in cash. The purchase prices included \$62.3 million of intangible assets, \$77.5 million of goodwill and \$19.1 million of net tangible assets acquired. We also incurred certain acquisition-related expenses of \$4.7 million, which primarily consisted of retention bonuses to continuing employees as well as professional and consulting fees.

The intangible assets are amortized on a straight-line basis over their estimated useful lives, as we believe this method most closely reflects the pattern in which the economic benefits of the assets will be consumed. The following table sets forth the components of identifiable intangible assets acquired and their estimated useful lives as of the date of acquisition (in thousands, except years):

	ion Date Fair Value	Weighted Average Estimated Useful Life (in years)
Developed technology	\$ 30,200	5.7
Customer relationships	28,700	7.0
Trade name	3,400	3.0
Total intangible assets acquired	\$ 62,300	

The purchase price allocation for the two acquisitions have been finalized. No changes were made to the purchase price allocation for the year ended December 31, 2023.

#### Goodwill

The changes in the carrying values of goodwill for the years ended December 31, 2023 and 2022 are as follows (in thousands):

	A	mount
Balance at December 31, 2021	\$	188,397
Additions related to current year acquisitions		85,048
Measurement-period adjustments		(7,521)
Balance at December 31, 2022		265,924
Additions related to current year acquisition		2,607
Balance at December 31, 2023	\$	268,531

The Company performed an annual qualitative test for goodwill impairment in the fourth quarter of the fiscal years ended December 31, 2023 and 2022 and determined that goodwill was not impaired.

## **Acquisition-Related Intangible Assets**

The following table presents details of our acquisition-related intangible assets as of December 31, 2023 and 2022 (in thousands, except for years):

	Gros	s Car	rying Aı	mount	Accum	nulated Amor	tization	Net Carrying Amount			Net Carrying Amount Weighted Average Remaining		
	December 31, 2022	Ad	ditions	December 31, 2023	December 31, 2022	Amortizat ion	December 31, 2023	December 31, 2022		ecember 31, 2023	Useful Life (in years)		
Developed technology	\$ 154,930	\$	_	\$ 154,930	\$ (79,036)	\$ (23,457)	\$ (102,493)	\$ 75,894	\$	52,437	4.0		
Customer relationships	54,620		_	54,620	(14,097)	(7,700)	(21,797)	40,523		32,823	4.7		
Trade name	12,390		_	12,390	(6,602)	(2,280)	(8,882)	5,788		3,508	1.6		
Total	\$ 221,940	\$		\$ 221,940	\$ (99,735)	\$ (33,437)	\$ (133,172)	\$ 122,205	\$	88,768	4.2		

Amortization expense related to acquisition-related intangible assets was \$33.4 million, \$33.7 million and \$29.2 million for the years ended December 31, 2023, 2022 and 2021, respectively.

As of December 31, 2023, future estimated amortization expense related to the acquired-related intangible assets is as follows (in thousands):

Years Ending December 31,	Future nortization Expense
2024	\$ 26,759
2025	19,642
2026	17,260
2027	13,436
2028	10,037
Thereafter	 1,634
Total	\$ 88,768

## 5. Commitments and Contingencies

## **Operating Leases**

We lease various offices and data centers in North America, Europe, Asia and Australia under non-cancellable operating lease arrangements that expire on various dates through 2029. Some of our leases include options to extend the term of such leases for a period from three months to up to 10 years and/or options to early terminate the leases. As of December 31, 2023, we did not include any such options in determining the lease terms because we were not reasonably certain that we would exercise these options.

The following table summarizes the supplemental balance sheet information related to our operating leases (in thousands):

	Decem	nber 31, 2023	<b>December 31, 202</b>		
Right-of-use assets:					
Operating lease right-of-use assets (included in other assets)	\$	55,890	\$	53,390	
Lease liabilities:					
Operating lease liabilities, current (included in other current liabilities)		21,106		19,878	
Operating lease liabilities, non-current (included in other long-term liabilities)		44,413		43,964	
Total operating lease liabilities	\$	65,519	\$	63,842	

The following table summarizes our lease costs (in thousands):

	Year Ended December 31,				
		2023	2022		
Operating lease costs:					
Fixed lease costs	\$	23,541	\$	24,134	
Variable lease costs		9,717		8,682	
Total operating lease costs	\$	33,258	\$	32,816	

The operating lease costs in the table above include costs for long-term and short-term leases. Total short-term lease costs were immaterial. Fixed lease costs include expenses recognized for base rent payments on a straight-line basis. Variable lease costs primarily include maintenance, utilities and operating expenses that are incremental to the fixed base rent payments, and are excluded from the calculation of operating lease liabilities and ROU assets. For the years ended December 31, 2023 and 2022, cash paid for amounts associated with our operating lease liabilities were approximately \$22.7 million and \$23.9 million, respectively, which were classified as operating activities in the accompanying consolidated statements of cash flows.

Maturities of operating lease liabilities as of December 31, 2023 are presented in the table below (in thousands):

Years ending December 31,	Amount
2024	\$ 23,985
2025	21,208
2026	12,846
2027	8,694
2028	5,105
2029 and thereafter	159
Total undiscounted operating lease payments (excluding non-lease components)	71,997
Less: imputed interest	(6,478)
Present value of operating lease payments as of December 31, 2023	\$ 65,519

	<b>December 31, 2023</b>	December 31, 2022
Other information:		
Weighted-average remaining lease term — operating leases	3.4 years	4.2 years
Weighted-average discount rate — operating leases	5.4%	5.1%

#### **Purchase Commitments**

We outsource most of our manufacturing and supply chain management operations to third-party contract manufacturers, who procure components and assemble products on our behalf. A significant portion of our purchase orders to our contract manufacturers for finished products consists of non-cancellable purchase commitments. In addition, we purchase strategic component inventory from certain suppliers under non-cancellable purchase commitments, including integrated circuits, which are consigned to our contract manufacturers. As of December 31, 2023, we had non-cancellable purchase commitments not recorded on our balance sheet of \$1,586.7 million, of which \$1,547.2 million have confirmed receipt dates within 12 months, and \$39.5 million have confirmed receipt dates greater than 12 months. These open purchase orders are considered enforceable and legally binding, and while we may have some limited ability to reschedule, and adjust our requirements based on our business needs prior to the delivery of goods or performance of services, this can only occur with the agreement of the related supplier.

We also had deposits to our contract manufacturers to secure our purchase commitments in the amount of \$133.3 million and \$192.5 million as of December 31, 2023 and 2022, respectively, which were recorded within prepaid expenses and other current assets, as well as other assets in the consolidated balance sheets.

#### Guarantees

We have entered into agreements with some of our direct customers and channel partners that contain indemnification provisions relating to potential situations where claims could be alleged that our products infringe the intellectual property rights of a third-party. We have, at our option and expense, the ability to repair any infringement, replace product with a non-infringing equivalent-in-function product or refund our customers all or a portion of the value of the product. Other guarantees or indemnification agreements include guarantees of product and service performance and standby letters of credit for leased facilities and corporate credit cards. We have not recorded a liability related to these indemnification and guarantee provisions, and our guarantee and indemnification arrangements have not had any material impact on our consolidated financial statements to date.

## **Legal Proceedings**

### WSOU Investments, LLC

On November 25, 2020, WSOU Investments LLC ("WSOU") filed a lawsuit against us in the Western District of Texas asserting that certain of our products infringe three WSOU patents. WSOU's allegations are directed to certain features of our wireless and switching products. WSOU seeks remedies including monetary damages, attorney's fees and costs. On February 4, 2021, we filed an answer denying WSOU's allegations. On November 5, 2021, the case was transferred to the Northern District of California. On March 30, 2022, WSOU dismissed one of the patents with prejudice, removing Arista wireless products from those accused of infringement. On July 1, 2022, the court stayed the case pending the resolution of an *inter partes* review of one of the patents-in-suit. On May 30, 2023, the US Patent Trial and Appeal Board ("PTAB") ruled all challenged claims in the *inter partes* review unpatentable. The district court case remains pending appeal and/or final resolution of the PTAB ruling.

We intend to vigorously defend against the claims brought against us by WSOU; however, we cannot be certain that any of WSOU's claims will be resolved in our favor, regardless of the merits of those claims. Any adverse litigation ruling could result in a significant damages award against us and injunctive relief.

With respect to the legal proceedings described above, it is our belief that while a loss is not probable, it may be reasonably possible. Further, at this stage in the litigation, any possible loss or range of loss cannot be estimated; however, the outcome of litigation is inherently uncertain. Therefore, if this legal matter were resolved against us in a reporting period for a material amount, our consolidated financial statements for that reporting period could be materially adversely affected.

#### Other matters

In the ordinary course of business, we are a party to other claims and legal proceedings including matters relating to commercial, employee relations, business practices and intellectual property.

We record a provision for contingent losses when it is both probable that a liability has been incurred and the amount of the loss can be reasonably estimated. As of December 31, 2023, provisions recorded for contingent losses related to other claims and matters have not been significant. Based on currently-available information, management does not believe that any additional liabilities relating to other unresolved matters are probable or that the amount of any resulting loss is estimable, and believes these other matters are not likely, individually and in the aggregate, to have a material adverse effect on our financial position, results of operations or cash flows; however, litigation is subject to inherent uncertainties and our view of these matters may change in the future. Were an unfavorable outcome to occur, there exists the possibility of a material adverse impact on our financial position, results of operations or cash flows for the period in which the unfavorable outcome occurs, and potentially in future periods.

## 6. Stockholders' Equity and Stock-Based Compensation

## **Stock Repurchase Program**

In October 2021, our board of directors authorized a \$1.0 billion stock repurchase program (the "Repurchase Program"). This authorization allows us to repurchase shares of our common stock funded from working capital. The Repurchase Program expires in the fourth quarter of 2024. Repurchases may be made at management's discretion from time to time on the open market, through privately negotiated transactions, transactions structured through investment banking institutions, block purchases, 10b5-1 trading plans, or a combination of the foregoing. The Repurchase Program does not obligate us to acquire any of our common stock and may be suspended or discontinued by us at any time without prior notice. As of December 31, 2023, the remaining authorized amount for stock repurchases under this program was approximately \$144.5 million.

A summary of the stock repurchase activities for the years ended December 31, 2023 and 2022 is as follows (in thousands, except per share amounts):

	Year Ended December 31,				
	2023		2022		
Aggregate purchase price	\$ 112,279	\$	670,287		
Shares repurchased	954		6,461		
Average price paid per share	\$ 117.70	\$	103.74		

The aggregate purchase price of repurchased shares of our common stock is recorded as a reduction to retained earnings in our consolidated statements of stockholders' equity. All shares repurchased have been retired.

## 2014 Equity Incentive Plan

In April 2014, our board of directors and stockholders approved the 2014 Equity Incentive Plan (the "2014 Plan"), effective on the first day that our common stock was publicly traded, and simultaneously terminated the 2004 and 2011 equity plans as to future grants. However, these plans will continue to govern the terms and conditions of the outstanding options previously granted thereunder.

Awards granted under the 2014 Plan could be in the form of Incentive Stock Options ("ISOs"), Nonstatutory Stock Options ("NSOs"), Restricted Stock Units ("RSUs"), Restricted Stock Awards ("RSAs") or Stock Appreciation Rights ("SARs"). The number of shares available for grant and issuance under the 2014 Plan increases automatically on January 1 of each year commencing with 2016 by the number of shares equal to 3% of the outstanding shares of our common stock on the immediately preceding December 31, but not to exceed 50 million shares (the "2014 Plan Evergreen Increase"), unless the board of directors, in its discretion, determines to make a smaller increase. Effective January 1, 2023, our board of directors authorized an increase of 9.2 million shares for future issuance under the 2014 Plan. As of December 31, 2023, there remained approximately 95.3 million shares available for issuance under the 2014 Plan.

### 2014 Employee Stock Purchase Plan

In April 2014, the board of directors and stockholders approved the 2014 Employee Stock Purchase Plan (the "ESPP"). The ESPP became effective on the first day that our common stock was publicly traded. The number of shares reserved for issuance under the ESPP increases automatically on January 1 of each year by the number of shares equal to 1% of our shares

outstanding immediately preceding December 31, but not to exceed 10 million shares, unless the board of directors, in its discretion, determines to make a smaller increase. Effective January 1, 2023, our board of directors authorized an increase of 3.1 million shares for future issuance under the ESPP. As of December 31, 2023, there remained 23.4 million shares available for issuance under the ESPP. Furthermore, in February, 2024, our board of directors authorized an increase of 3.1 million shares for future issuance under the ESPP effective January 1, 2024.

Under our ESPP, eligible employees are permitted to acquire shares of our common stock at 85% of the lower of the fair market value of our common stock on the first trading day of each offering period or on the exercise date. Each offering period lasts approximately two years starting on the first trading date after February 15 and August 15 of each year, and includes purchase dates every six months on or after February 15 and August 15 of each year. Participants may purchase shares of common stock through payroll deductions up to 10% of their eligible compensation, subject to Internal Revenue Service mandated purchase limits.

During the year ended December 31, 2023, we issued 279,498 shares at an average purchase price of \$105.69 per share under our ESPP.

## Stock Option Activities

The following table summarizes the option activities and related information (in thousands, except years and per share amounts):

	Number of Shares Underlying Outstanding Options	Weighted- Average Exercise Price per Share	Weighted- Average Remaining Contractual Term (In Years)	1	Aggregate Intrinsic Value
Balance—December 31, 2022	5,769	\$ 14.09	2.0	\$	618,774
Options granted		_			
Options exercised	(3,310)	9.84			
Options canceled	(2)	7.82			
Balance—December 31, 2023	2,457	\$ 19.83	1.7	\$	529,931
Vested and exercisable—December 31, 2023	2,247	\$ 18.14	1.5	\$	488,319

We did not grant any stock options during the years ended December 31, 2023, 2022 and 2021. The aggregate intrinsic value of options exercised during the years ended December 31, 2023, 2022 and 2021 was \$525.3 million, \$311.7 million and \$410.9 million, respectively. The total fair value of options vested for the years ended December 31, 2023, 2022 and 2021 was approximately \$8.7 million, \$16.6 million and \$25.3 million, respectively.

### Restricted Stock Unit (RSU) Activities

The following table summarizes the RSU activities and related information (in thousands, except per share amounts):

	Number of Shares	Weighted- Average Grant Date Fair Value Pe Share		
Unvested balance—December 31, 2022	8,360	\$	85.83	
RSUs and PRSUs granted	2,664		157.94	
RSUs and PRSUs vested	(2,862)		78.81	
RSUs and PRSUs forfeited/canceled	(262)		100.46	
Unvested balance—December 31, 2023	7,900	\$	112.76	

The weighted-average grant-date fair value of RSUs granted during the years ended December 31, 2023, 2022 and 2021 was \$157.94, \$101.35 and \$93.18 per share, respectively. The total fair value of RSUs vested for the years ended December 31, 2023, 2022 and 2021 was approximately \$225.5 million, \$174.0 million, and \$120.4 million, respectively.

### Stock-Based Compensation Expense

The following table summarizes the stock-based compensation expense related to our equity awards (in thousands):

	Year Ended December 31,					
	2023		2022			2021
Cost of revenue	\$	12,789	\$	9,688	\$	7,444
Research and development		172,177		130,897		99,770
Sales and marketing		71,074		57,571		46,521
General and administrative		40,716		32,778		33,140
Total stock-based compensation	\$	296,756	\$	230,934	\$	186,875

## Determination of Fair Value

We record stock-based compensation awards based on fair value as of the grant date. We value RSUs at the market close price of our common stock on the grant date. For option awards and ESPP offerings, we use the Black-Scholes option pricing model to determine fair value. We recognize such costs as compensation expense generally on a straight-line basis over the requisite service period of the award.

As of December 31, 2023, there were \$733.7 million of unrecognized compensation costs related to all unvested awards. The unamortized compensation costs are expected to be recognized over a weighted-average period of approximately 3.4 years.

#### 7. Net Income Per Share

Basic net income per share is computed using the weighted-average number of shares of common stock outstanding during the period. Diluted net income per share is computed using the weighted-average number of shares of common stock outstanding during the period, including potential common shares assuming the dilutive effect of outstanding stock options, restricted stock units, and the employee stock purchase plan using the treasury stock method. Potential common shares whose effect would have been antidilutive are excluded from the computation of diluted net income per share. The following table sets forth the computation of our basic and diluted net income per share attributable to common stockholders (in thousands, except per share amounts):

		Year Ended December 31,				
	2023	2022	2021			
Net income	\$ 2,087,321	\$ 1,352,446	\$ 840,854			
Basic weighted-average shares outstanding	309,354	306,473	306,512			
Add weighted-average effects of dilutive securities:						
Stock options and RSUs	7,724	9,876	12,464			
Employee stock purchase plan	57	110	262			
Diluted weighted-average shares outstanding	317,135	316,459	319,238			
Net income per share:						
Basic	\$ 6.75	\$ 4.41	\$ 2.74			
Diluted	\$ 6.58	\$ 4.27	\$ 2.63			

The following weighted-average outstanding shares of common stock equivalents were excluded from the computation of diluted net income per share attributable to common stockholders because their effects would have been anti-dilutive for the periods presented (in thousands):

	Ye	Year Ended December 31,				
	2023	2023 2022				
Stock options and RSUs	145	302	298			
Employee stock purchase plan	103	200	37			
Total	248	502	335			

## 8. Income Taxes

The components of income before provision for income taxes are as follows (in thousands):

		Year Ended December 31,					
	2023	2022	2021				
Domestic	\$ 1,977,687	\$ 1,260,614	\$ 737,620				
Foreign	444,339	321,182	193,259				
Income before income taxes	\$ 2,422,026	\$ 1,581,796	\$ 930,879				

The components of the provision for income taxes are as follows (in thousands):

	Year Ended December 31,						
	2023		2022			2021	
Current provision for income taxes:							
Federal	\$	574,449	\$	359,158	\$	137,203	
State		106,866		76,321		38,478	
Foreign		24,186		38,250		13,391	
Total current		705,501		473,729		189,072	
Deferred tax expense (benefit):							
Federal		(372,270)		(219,568)		(98,534)	
State		(41,152)		(34,689)		(16,289)	
Foreign		42,626		9,878		15,776	
Total deferred tax expense (benefit)		(370,796)		(244,379)		(99,047)	
Total provision for income taxes	\$	334,705	\$	229,350	\$	90,025	

The reconciliation of the statutory federal income tax rate and our effective income tax rate is as follows (in percentages):

	Year Ended December 31,				
	2023	2022	2021		
U.S. federal statutory income tax rate	21.00 %	21.00 %	21.00 %		
State tax, net of federal benefit	2.13	2.09	1.89		
Taxes on foreign earnings differential	(1.96)	(2.24)	(2.13)		
Tax credits	(2.74)	(2.24)	(2.70)		
Change in valuation allowance	_	_	0.01		
Stock-based compensation	(4.59)	(4.07)	(8.32)		
Acquisition and integration costs	0.01	0.05	0.03		
Other, net	(0.04)	(0.09)	(0.11)		
Effective tax rate	13.81 %	14.50 %	9.67 %		

The change in our effective tax rate was due to a change in tax benefits attributable to stock-based compensation and the reduction of unrecognized tax benefits as a result of lapse of the applicable statute of limitation in 2023. Excess tax benefits resulting from stock awards were \$151.2 million, \$93.5 million and \$105.8 million for the years ended December 31, 2023, 2022 and 2021, respectively. The reduction of unrecognized tax benefits due to expiration of statute of limitations were immaterial for the three years ended December 31, 2023, 2022 and 2021, respectively.

The tax effects of temporary differences that give rise to significant portions of deferred tax assets (liabilities) are as follows (in thousands):

	December 31,			
	2023		2022	
Deferred tax assets:				
Intangible assets	\$ 322,325	\$	355,521	
Reserves and accruals not currently deductible	120,973		63,517	
Deferred revenue	295,268		182,594	
Tax credits	118,123		100,284	
Lease financing obligation	15,485		15,072	
Capitalized research and development expenses	417,095		228,946	
Stock-based compensation	28,079		25,480	
Net operating losses	34,274		29,469	
Other	1,328		8,721	
Gross deferred tax assets	1,352,950		1,009,604	
Valuation allowance	(146,268)		(132,689)	
Total deferred tax assets	1,206,682		876,915	
Deferred tax liabilities:				
US tax on foreign earnings	(245,074)		(286,625)	
Right of use asset	(12,935)		(12,383)	
Other	(2,881)		(3,037)	
Total deferred tax liabilities	(260,890)		(302,045)	
Net deferred tax assets	\$ 945,792	\$	574,870	

The following table presents the breakdown between non-current deferred tax assets and liabilities (in thousands):

	December 31,			
	 2023	2022		
Deferred tax assets, non-current	\$ 945,792	\$	574,912	
Deferred tax liabilities, non-current	 _		(42)	
Total net deferred tax assets	\$ 945,792	\$	574,870	

As of December 31, 2023, we had \$246.5 million and \$137.6 million of net operating loss carryforwards for federal and state income tax purposes, respectively, from acquisitions. These federal and state losses will begin to expire in 2028 and 2029, respectively. We do not have any material foreign net operating losses.

As of December 31, 2023, our federal, state and foreign tax credit carryforwards for income tax purposes before valuation allowances were approximately \$2.8 million, \$217.3 million and \$1.2 million, respectively. Our federal tax credit will begin to expire in 2038, and our foreign tax credit will begin to expire in 2034, while our state tax credits can be carried over indefinitely. We have provided a valuation allowance of \$146.3 million for deferred tax assets, primarily related to state and foreign tax credit carryforwards that we do not believe are more likely than not to be realized.

Utilization of the net operating losses and tax credit carryforwards may be subject to limitations due to ownership change limitations provided in the Internal Revenue code and similar state or foreign provisions.

The Tax Cuts and Jobs Act enacted on December 22, 2017 requires a Transition Tax on previously untaxed accumulated and current foreign earnings. Correspondingly, all undistributed earnings are deemed to be taxed and distributions of the unremitted earnings do not have any significant U.S. federal income tax impact. We have not provided for any remaining tax effect, if any, of limited outside basis differences of our foreign subsidiaries based upon plans of future reinvestment. The determination of the future tax consequences of the remittance of these earnings is not practicable.

#### **Uncertain Tax Positions**

We recognize uncertain tax positions only to the extent that management believes that it is more likely than not that the position will be sustained. The reconciliation of the beginning and ending amount of gross unrecognized tax benefits as of December 31, 2023, 2022 and 2021 is as follows (in thousands):

	Year Ended December 31,					
	2023		2022			2021
Gross unrecognized tax benefits—beginning balance	\$	137,357	\$	114,813	\$	92,500
Increases related to tax positions taken in a prior year		4,690		1,566		2,476
Increases related to tax positions taken during current year		39,895		25,355		21,104
Decreases related to tax positions taken in a prior year		(513)		(3,781)		(853)
Decreases related to lapse of statute of limitations		(18,163)		(596)		(414)
Gross unrecognized tax benefits—ending balance	\$	163,266	\$	137,357	\$	114,813

As of December 31, 2023, 2022 and 2021, the total amount of gross unrecognized tax benefits was \$163.3 million, \$137.4 million and \$114.8 million, respectively, of which \$90.0 million, \$79.3 million and \$60.9 million would affect our effective tax rate if recognized.

Our policy is to recognize interest and penalties accrued on any unrecognized tax benefits as a component of income tax expense. For the years ended December 31, 2023 and 2022, the net expense for interest and penalties and the recognized liability for interest and penalties were not material.

The statute of limitations for Federal and most states remains open for 2017, 2020 and forward. Some states have net operating loss and tax credit carryforwards, and therefore remain open to examination. The majority of our foreign tax returns are open to audit under the statute of limitations of the respective foreign countries where the subsidiaries are located. It is possible that the amount of existing gross unrecognized tax benefits may decrease within the next 12 months as a result of statute of limitation lapses or payments to tax authorities in certain jurisdictions. However, any such changes are not anticipated to be material.

## 9. Geographical Information

We operate as one reportable segment. The following table represents revenue based on customers' shipping addresses (in thousands):

	 Year Ended December 31,						
	2023		2022		2021		
Americas <sup>(1)</sup>	\$ 4,651,193	\$	3,462,621	\$	2,156,183		
Europe, Middle East and Africa	670,960		529,800		486,836		
Asia Pacific	538,015		388,889		305,018		
Total revenue	\$ 5,860,168	\$	4,381,310	\$	2,948,037		

<sup>(1)</sup> Includes \$4,541.5 million, \$3,424.8 million and \$2,125.9 million revenue generated from the U.S. for the three years ended December 31, 2023, 2022 and 2021, respectively

Long-lived assets, excluding intercompany receivables, investments in subsidiaries, investments in privately-held companies and deferred tax assets, net by location are summarized as follows (in thousands):

	December 31,		
	2023	2022	
United States	\$ 79,728	\$	71,540
International	21,852		23,469
Total	\$ 101,580	\$	95,009

## 10. Post-Employment Benefits

We have a 401(k) Plan that covers substantially all of our employees in the U.S. Effective January 1, 2017, we have elected to match 100% of employees' contributions up to a maximum of 3% of an employee's annual salary. Matching contributions are immediately vested. For the years ended December 31, 2023, 2022 and 2021, we contributed approximately \$13.1 million, \$12.4 million and \$9.8 million for the matching contributions, respectively.

# Item 9. Changes in and Disagreements with Accountants on Accounting and Financial Disclosure None.

#### Item 9A. Controls and Procedures

## Evaluation of Disclosure Controls and Procedures

Management, with the participation of our Chief Executive Officer ("CEO") and our Chief Financial Officer ("CFO"), evaluated the effectiveness of our disclosure controls and procedures as of December 31, 2023. The term "disclosure controls and procedures," as defined in Rules 13a-15(e) and 15d-15(e) under the Exchange Act, means controls and other procedures of a company that are designed to ensure that information required to be disclosed by a company in the reports that it files or submits under the Exchange Act is recorded, processed, summarized and reported, within the time periods specified in the SEC's rules and forms. Disclosure controls and procedures include, without limitation, controls and procedures designed to ensure that information required to be disclosed by a company in the reports that it files or submits under the Exchange Act is accumulated and communicated to the company's management, including its principal executive and principal financial officers, as appropriate to allow timely decisions regarding required disclosure.

Based on the evaluation of our disclosure controls and procedures as of December 31, 2023, our CEO and CFO concluded that, as of such date, our disclosure controls and procedures are designed at a reasonable assurance level and are effective to provide reasonable assurance that information we are required to disclose in reports that we file or submit under the Exchange Act is recorded, processed, summarized, and reported within the time periods specified in Securities and Exchange Commission (SEC) rules and forms, and that such information is accumulated and communicated to our management, including our CEO and CFO, as appropriate, to allow timely decisions regarding required disclosure.

### Changes in Internal Control over Financial Reporting

There were no changes in our internal control over financial reporting identified in connection with the evaluation required by Rule 13a-15(d) and 15d-15(d) of the Securities and Exchange Act of 1934, as amended, that occurred during the quarter ended December 31, 2023 that materially affected, or are reasonably likely to materially affect, our internal control over financial reporting.

## Inherent Limitations of Internal Controls

Our management, including our CEO and CFO, does not expect that our disclosure controls and procedures or our internal controls over financial reporting will prevent or detect all errors and all fraud. A control system, no matter how well designed and operated, can provide only reasonable, not absolute, assurance that the objectives of the control system are met. Because of the inherent limitations in all control systems, no evaluation of controls can provide absolute assurance that all control issues and instances of fraud, if any, within the Company have been detected. These inherent limitations include the realities that judgments in decision-making can be faulty, and that breakdowns can occur because of a simple error or mistake. Additionally, controls can be circumvented by the individual acts of some persons, by collusion of two or more people, or by management override of the controls. The design of any system of controls also is based in part upon certain assumptions about the likelihood of future events, and there can be no assurance that any design will succeed in achieving its stated goals under all potential future conditions. Over time, controls may become inadequate because of changes in conditions, or the degree of compliance with the policies or procedures may deteriorate. Because of the inherent limitations in a cost-effective control system, misstatements due to error or fraud may occur and not be detected.

## Management's Report on Internal Control over Financial Reporting

Our management is responsible for establishing and maintaining adequate internal control over financial reporting as defined in Rules 13a-15(f) and 15d-15(f) under the Exchange Act. Our internal control over financial reporting is a process designed under the supervision of our principal executive and principal financial officers to provide reasonable assurance regarding the reliability of financial reporting and the preparation of our financial statements for external purposes in accordance with U.S. generally accepted accounting principles.

Our internal control over financial reporting includes those policies and procedures that: (i) pertain to the maintenance of records that, in reasonable detail, accurately and fairly reflect the transactions and dispositions of our assets; (ii) provide reasonable assurance that transactions are recorded as necessary to permit preparation of financial statements in accordance with U.S. generally accepted accounting principles, and that our receipts and expenditures are being made only in accordance with authorizations of our management and directors; and (iii) provide reasonable assurance regarding prevention or timely detection of unauthorized acquisition, use, or disposition of our assets that could have a material effect on the Consolidated Financial Statements.

Because of its inherent limitations, internal control over financial reporting may not prevent or detect misstatements. Also, projections of any evaluation of effectiveness to future periods are subject to the risk that controls may become inadequate because of changes in conditions, or that the degree of compliance with the policies or procedures may deteriorate. Management assessed the effectiveness of our internal control over financial reporting as of December 31, 2023, based on the framework set forth by the Committee of Sponsoring Organizations of the Treadway Commission (COSO) in Internal Control - Integrated Framework (2013 framework). Based on that assessment, management concluded that, as of December 31, 2023, its internal control over financial reporting was effective to provide reasonable assurance regarding the reliability of financial reporting and the preparation of financial statements in accordance with U.S. GAAP.

The effectiveness of our internal control over financial reporting, as of December 31, 2023, has been audited by Ernst & Young LLP, the independent registered public accounting firm that audits our Consolidated Financial Statements, as stated in their report included in Item 8 of this Annual Report on Form 10-K, which expresses an unqualified opinion on the effectiveness of our internal control over financial reporting as of December 31, 2023.

#### Item 9B. Other Information

## **Securities Trading Plans of Directors and Executive Officers**

During our last fiscal quarter, the following directors and officer, as defined in Rule 16a-1(f), adopted a "Rule 10b5-1 trading arrangement" as defined in Regulation S-K Item 408, as follows:

On December 5, 2023, Ita Brennan, our Senior Vice President and Chief Financial Officer, modified the Rule 10b5-1 trading arrangement previously adopted June 8, 2023 providing for the sale from time to time of an aggregate of up to 58,000 shares of our common stock to adjust scheduled sales dates as a result of her planned departure from the Company. The trading arrangement is intended to satisfy the affirmative defense in Rule 10b5-1(c). The duration of the trading arrangement is until September 8, 2024, or earlier if all transactions under the trading arrangement are completed.

On December 14, 2023, Jayshree Ullal, our Chairperson and Chief Executive Officer, adopted a Rule 10b5-1 trading arrangement providing for the sale from time to time of an aggregate of up to 538,270 shares of our common stock. The trading arrangement is intended to satisfy the affirmative defense in Rule 10b5-1(c). The duration of the trading arrangement is until March 14, 2025, or earlier if all transactions under the trading arrangement are completed.

On December 14, 2023, Anshul Sadana, our Chief Operating Officer, adopted a Rule 10b5-1 trading arrangement providing for the sale from time to time of an aggregate of up to 126,861 shares of our common stock. The trading arrangement is intended to satisfy the affirmative defense in Rule 10b5-1(c). The duration of the trading arrangement is until March 13, 2025, or earlier if all transactions under the trading arrangement are completed.

No other officers or directors, as defined in Rule 16a-1(f), adopted or terminated a "Rule 10b5-1 trading arrangement" or a "non-Rule 10b5-1 trading arrangement," as defined in Regulation S-K Item 408, during the last fiscal quarter.

## Item 9C. Disclosure Regarding Foreign Jurisdictions that Prevent Inspections

Not Applicable.

#### **PART III**

## Item 10. Directors, Executive Officers, and Corporate Governance

Information required by this Item is incorporated herein by reference to our definitive proxy statement with respect to our 2024 Annual Meeting of Stockholders to be filed with the SEC within 120 days after the end of the fiscal year covered by this Annual Report on Form 10-K.

## **Item 11. Executive Compensation**

Information required by this Item is incorporated herein by reference to our definitive proxy statement with respect to our 2024 Annual Meeting of Stockholders to be filed with the SEC within 120 days after the end of the fiscal year covered by this Annual Report on Form 10-K.

## Item 12. Security Ownership of Certain Beneficial Owners and Management and Related Stockholder Matters

Information required by this Item is incorporated herein by reference to our definitive proxy statement with respect to our 2024 Annual Meeting of Stockholders to be filed with the SEC within 120 days after the end of the fiscal year covered by this Annual Report on Form 10-K.

### Item 13. Certain Relationships and Related Transactions and Director Independence

Information required by this Item is incorporated herein by reference to our definitive proxy statement with respect to our 2024 Annual Meeting of Stockholders to be filed with the SEC within 120 days after the end of the fiscal year covered by this Annual Report on Form 10-K.

### Item 14. Principal Accountant Fees and Services

Information required by this Item is incorporated herein by reference to our definitive proxy statement with respect to our 2024 Annual Meeting of Stockholders to be filed with the SEC within 120 days after the end of the fiscal year covered by this Annual Report on Form 10-K.

### **PART IV**

## Item 15. Exhibits and Financial Statement Schedules

Documents filed as part of this Annual Report on Form 10-K are as follows:

## 1. Consolidated Financial Statements

Our Consolidated Financial Statements are listed in the "Index to Consolidated Financial Statements" under Part II, Item 8 of this Annual Report on Form 10-K.

## 2. Financial Statement Schedules

Financial statement schedules have been omitted because they are not required, not applicable, not present in amounts sufficient to require submission of the schedule, or the required information is shown in the Consolidated Financial Statements or Notes thereto.

## 3. Exhibits

The exhibits listed in the following Exhibit Index are filed or incorporated by reference into this report:

## **EXHIBIT INDEX**

		Incorporated by Reference				
Exhibit Number	Description	Form	File No.	Exhibit	Filing Date	Filed Herewith
3.1	Amended and Restated Certificate of Incorporation of the Registrant.	10-Q	001-36468	3.1	8/8/2014	
3.2	Amended and Restated Bylaws of Arista Networks, Inc. dated December 18, 2023	8-K	001-36468	3.1	12/20/2023	
4.1	Form of the Registrant's common stock certificate.	S-1/A	333-194899	4.1	4/21/2014	
4.2	Description of Registrant's securities registered under Section 12 of the Exchange Act					✓
10.1	Form of Indemnification Agreement between the Registrant and each of its directors and executive officers.	10-Q	001-36468	10.1	11/1/2019	
10.2 †	2004 Equity Incentive Plan.	S-1	333-194899	10.2	3/31/2014	
10.3 †	2011 Equity Incentive Plan.	S-1	333-194899	10.3	3/31/2014	
10.4 †	2014 Equity Incentive Plan.	S-1/A	333-194899	10.4	5/27/2014	
10.5 †	2014 Employee Stock Purchase Plan.	10-K	001-36468	10.5	3/12/2015	
10.6 †	Offer Letter, dated October 17, 2004, by and between the Registrant and Kenneth Duda.	S-1	333-194899	10.6	3/31/2014	
10.7 †	Offer Letter, dated June 8, 2007, by and between the Registrant and Anshul Sadana.	S-1	333-194899	10.7	3/31/2014	
10.8 †	Offer Letter, dated August 1, 2008, by and between the Registrant and Jayshree Ullal.	S-1	333-194899	10.8	3/31/2014	
10.9 †	Offer Letter, dated March 27, 2013, by and between the Registrant and Charles Giancarlo.	S-1	333-194899	10.9	3/31/2014	
10.11	Lease between Arista Networks, Inc. and The Irvine Company LLC, dated August 10, 2012, as amended on February 28,	S-1	333-194899	10.15	3/31/2014	
10.12	Second Amendment to Lease, by and between Arista Networks, Inc. and The Irvine Company LLC, dated July 30, 2014.	10-Q	001-36468	10.1	8/8/2014	
10.13	License Agreement, dated November 30, 2004, by and between the Registrant and OptumSoft, Inc.	S-1	333-194899	10.16	3/31/2014	
10.14‡	Manufacturing Services Letter Agreement, dated February 5, 2007, between the Registrant and Jabil Circuit, Inc.	S-1	333-194899	10.17	3/31/2014	
10.15 †	Employee Incentive Plan.	S-1/A	333-194899	10.21	4/21/2014	
10.16 †	Offer Letter, dated May 18, 2015, by and between the Registrant and Ita Brennan.	8-K	001-36468	10.1	5/14/2015	
10.17 †	Severance Agreement, effective May 18, 2015, by and between the Registrant and Ita Brennan.	8-K	001-36468	10.2	5/14/2015	
10.18 †	2015 Global Sales Incentive Plan.	10-Q	001-36468	10.3	5/5/2016	
10.19 †	Offer letter, dated January 2, 2013, by and between the Registrant and Marc Taxay.	10-Q	001-36468	10.1	5/8/2017	
10.20 †	Severance Agreement, dated March 30, 2015, by and between the Registrant and Marc Taxay.	10-Q	001-36468	10.2	5/8/2017	
10.21 †	Offer letter, dated February 14, 2017, by and between the Registrant and John McCool.	10-Q	001-36468	10.3	5/8/2017	
10.22 †	Severance Agreement, dated March 20, 2017, by and between the Registrant and John McCool.	10-Q	001-36468	10.4	5/8/2017	
10.23 ‡	Term Sheet of Mutual Release and Settlement Agreement, dated August 6, 2018, between the Registrant and Cisco Systems, Inc.	10-Q	001-36468	10.1	11/5/2018	
10.24 ‡	Mutual Release and Settlement Agreement, dated August 6, 2018, by and between the Registrant and Cisco Systems, Inc.	10-K	001-36468	10.24	2/15/2019	
10.25 †	Awake Security, Inc. 2014 Equity Incentive Plan	S-8	333-249591	99.1	10/22/2020	

		Incorporated by Reference				
Exhibit Number	Description	Form	File No.	Exhibit	Filing Date	Filed Herewith
10.26	Third Amendment to Lease, by and between Arista Networks, Inc. and The SANTA CLARA GATEWAY I LLC, dated February 1, 2023	10-K	001-36468	10.1	2/13/2023	
10.27	Letter Agreement by and between the Company and Chantelle Breithaupt, dated October 15, 2023	8-K	001-36468	10.1	12/1/2023	
10.28	Form of Severance Agreement by and between the Company and Chantelle Breithaupt					✓
21.1	List of Subsidiaries of the Registrant.					$\checkmark$
23.1	Consent of Independent Registered Public Accounting Firm.					✓
24.1	Power of Attorney (contained on signature page hereto)					✓
31.1	Certification of the Chief Executive Officer pursuant to Section 302 of the Sarbanes-Oxley Act of 2002.					✓
31.2	Certification of the Chief Financial Officer pursuant to Section 302(a) of the Sarbanes-Oxley Act of 2002.					✓
32.1*	Certifications of Chief Executive Officer and Chief Financial Officer pursuant to 18 U.S.C. Section 1350, as adopted pursuant to section 906 of the Sarbanes-Oxley Act of 2002.					✓
97.1	Compensation Recovery Policy					✓
101.INS	XBRL Instance Document.					
101.SCH	XBRL Taxonomy Extension Schema Document.					
101.CAL	XBRL Taxonomy Extension Calculation Linkbase Document.					
101.DEF	XBRL Taxonomy Extension Definition Linkbase Document.					
101.LAB	XBRL Taxonomy Extension Label Linkbase Document.					
101.PRE	XBRL Taxonomy Extension Presentation Linkbase Document.					
104.0	Cover Page Interactive File (formatted as Inline XBRL and contained in Exhibit 101)					

<sup>†</sup> Indicates a management contract or compensatory plan or arrangement.

## Item 16. Form 10-K Summary

None.

<sup>‡</sup> Confidential treatment has been requested for portions of this exhibit. These portions have been omitted and have been filed separately with the Securities and Exchange Commission.

<sup>\*</sup> The certifications attached as Exhibit 32.1 that accompany this Annual Report on Form 10-K are not deemed filed with the Securities and Exchange Commission and are not to be incorporated by reference into any filing of Arista Networks, Inc. under the Securities Act of 1933, as amended, or the Securities Exchange Act of 1934, as amended, whether made before or after the date of this Annual Report on Form 10-K, irrespective of any general incorporation language contained in such filing.

#### **SIGNATURES**

Pursuant to the requirements of Section 13 or 15(d) of the Securities Exchange Act of 1934, the registrant has duly caused this report to be signed on its behalf by the undersigned, thereunto duly authorized.

		F	ARISTA NET WORKS, INC.
		(	Registrant)
Dated: February 12, 2024	February 12, 2024	By: _	/s/ JAYSHREE ULLAL
		_	Jayshree Ullal
			President, Chief Executive Officer and Chairperson of the Board
			(Principal Executive Officer)

#### POWER OF ATTORNEY

KNOW ALL PERSONS BY THESE PRESENTS, that each person whose signature appears below constitutes and appoints Jayshree Ullal and Ita Brennan, jointly and severally, his or her attorney-in-fact, with the power of substitution, for him or her in any and all capacities, to sign any amendments to this Annual Report on Form 10-K and to file the same, with exhibits thereto and other documents in connection therewith, with the Securities and Exchange Commission, hereby ratifying and confirming all that each of said attorneys-in-fact, or his or her substitute or substitutes, may do or cause to be done by virtue hereof.

Pursuant to the requirements of the Securities Exchange Act of 1934, this report has been signed below by the following persons on behalf of the registrant and in the capacities and on the dates indicated:

<u>Signature</u>	<u>Title</u>	<u>Date</u>
/s/ JAYSHREE ULLAL  Jayshree Ullal	President, Chief Executive Officer and Chairperson of the Board (Principal Executive Officer)	February 12, 2024
/s/ ITA BRENNAN  Ita Brennan	Chief Financial Officer (Principal Accounting and Financial Officer)	February 12, 2024
/s/ KENNETH DUDA Kenneth Duda	Chief Technology Officer, Senior Vice President, Director	February 12, 2024
/s/ KELLY BATTLES  Kelly Battles	Director	February 12, 2024
/s/ LEWIS CHEW Lewis Chew	Director	February 12, 2024
/s/ CHARLES GIANCARLO Charles Giancarlo	Director	February 12, 2024
/s/ DAN SCHEINMAN  Dan Scheinman	Director	February 12, 2024
/s/ MARK TEMPLETON  Mark Templeton	Director	February 12, 2024
/s/ YVONNE WASSENAAR  Yvonne Wassenaar	Director	February 12, 2024



