

**Banc of America Funding Corporation
Residential Mortgage Pass-Through Certificates
Series 2008-1**

Distribution Date: 25-Jun-08

Payment Date:	25-Jun-08
Prior Payment:	N/A
Next Payment:	25-Jul-08
Record Date:	30-May-08
Distribution Count:	1
Closing Date:	30-May-08
First Pay. Date:	25-Jun-08
Rated Final Payment Date:	25-Sep-08
Determination Date:	Various
Delinq Method:	MBA

Outside Parties To The Transaction

Depositor: Banc of America Funding Corp

Master Servicer: LaSalle Bank National Association

Rating Agency: Fitch, Inc./Standard & Poor's Rating Services

Underwriter: Banc of America Securities LLC

Trustee: U.S. Bank Trust National Association

Securities Administrator: LaSalle Bank National Association/LaSalle Bank National Association

Contact Information:

Analyst:	Irina Markevich	714.259.6286
	irina.markevich@lasallegts.com	
Administrator:	Jamie Mantle	312.992.5850
	jamie.mantle@lasallegts.com	
LaSalle Global Trust Services Website:	www.etrustee.net	

Banc of America Funding Corporation
Residential Mortgage Pass-Through Certificates
Series 2008-1

Table of Contents

<i>Content:</i>	<i>Pages</i>
Statement to Certificate Holders	3
Statement to Certificate Holders (Factors)	4
Pool/Non-Pool Funds Cash Reconciliation	5
Pool Detail and Performance Indicators	6
Bond Interest Reconciliation Part I	7
Bond Interest Reconciliation Part II	8
Bond Principal Reconciliation	9
Rating Information	10
15 Month Loan Status Summary Part I	11
15 Month Loan Status Summary Part II	12
Current Distribution Loan Status Summary	13
15 Month Historical Payoff Summary	14
Prepayment Premium Loan Detail	15
Prepayment Summary	16
Mortgage Loan Characteristics Part I	17
Mortgage Loan Characteristics Part II	18-20
Geographic Concentration	21
Current Period Realized Loss Detail	22
Historical Realized Loss Summary	23
Realized Loss Summary	24
Servicemembers Civil Relief Act	25
Material Breaches Detail	26
Modified Loan Detail (Current Period)	27
Historical Modification Loan Summary	28
Cumulative Summary For Prior Modifications	29
Prior Modification Loan Status Detail	30
Collateral Asset Changes	31
Historical Collateral Level REO Report	32
Substitution Detail History	33
Substitution Detail History Summary	34
Expense and Indemnification Detail	35

Banc of America Funding Corporation
Residential Mortgage Pass-Through Certificates
Series 2008-1

Distribution Date: 25-Jun-08

Bond Tier

Class	CUSIP	Original Face Value ⁽¹⁾	Beginning Certificate Balance	Principal Payment	Principal Adjustment or Loss	Deferred Interest	Ending Certificate Balance	Interest Payment ⁽²⁾	Interest Adjustment	Pass-Through Rate
A-R	05955AAG6	100.00	100.00	100.00	0.00	0.00	0.00	0.00	0.00	N/A
A-1	05955AAH4	190,472,000.00	190,472,000.00	2,948,501.32	0.00	0.00	187,523,498.68	952,360.00	0.00	6.0000000000%
A-2	05955AAJ0	37,984,000.00	37,984,000.00	587,991.27	0.00	0.00	37,396,008.73	189,920.00	0.00	6.0000000000%
M-1	05955AAK7	8,840,000.00	8,840,000.00	0.00	0.00	0.00	8,840,000.00	44,200.00	0.00	6.0000000000%
M-2	05955AAL5	6,768,000.00	6,768,000.00	0.00	0.00	0.00	6,768,000.00	33,840.00	0.00	6.0000000000%
M-3	05955AAM3	2,348,000.00	2,348,000.00	0.00	0.00	0.00	2,348,000.00	11,740.00	0.00	6.0000000000%
M-4	05955AAN1	3,453,000.00	3,453,000.00	0.00	0.00	0.00	3,453,000.00	17,265.00	0.00	6.0000000000%
M-5	05955AAP6	2,900,000.00	2,900,000.00	0.00	0.00	0.00	2,900,000.00	14,500.00	0.00	6.0000000000%
M-6	05955AAQ4	1,796,000.00	1,796,000.00	0.00	0.00	0.00	1,796,000.00	8,980.00	0.00	6.0000000000%
M-7	05955AAB7	1,381,000.00	1,381,000.00	0.00	0.00	0.00	1,381,000.00	6,905.00	0.00	6.0000000000%
M-8	05955AAC5	1,519,000.00	1,519,000.00	0.00	0.00	0.00	1,519,000.00	7,595.00	0.00	6.0000000000%
M-9	05955AAD3	2,624,000.00	2,624,000.00	0.00	0.00	0.00	2,624,000.00	13,120.00	0.00	6.0000000000%
CE	05955AAE1	276,247,023.43 N	276,247,023.43	0.00	0.00	0.00	272,709,058.28	131,059.45	131,059.45	N/A
P	05955AAF8	100.00	100.00	0.00	0.00	0.00	100.00	0.00	0.00	N/A
Total		260,085,200.00	260,085,200.00	3,536,592.59	0.00	0.00	256,548,607.41	1,431,484.45	131,059.45	
Total P&I Payment								4,968,077.04		

⁽¹⁾ N denotes notional balance not included in total ⁽²⁾ Accrued Interest plus/minus Interest Adjustment minus Deferred Interest equals Interest Payment

**Banc of America Funding Corporation
Residential Mortgage Pass-Through Certificates
Series 2008-1**

**Distribution Date: 25-Jun-08
Statement to Certificate Holders (FACTORS)
Bond Tier**

Class	CUSIP	Initial Class Certificate Balance	Beginning Class Certificate Balance ^{(1) *}	Principal Payment *	Principal Adjustment or Loss	Deferred Interest *	Ending Class Certificate Balance ^{(1) *}	Interest Payment *	Interest Adjustment*	Next Rate **
A-R	05955AAG6	100.00	1000.000000000	1000.000000000	0.000000000	0.000000000	0.000000000	0.000000000	0.000000000	N/A
A-1	05955AAH4	190,472,000.00	1000.000000000	15.479972489	0.000000000	0.000000000	984.520027511	5.000000000	0.000000000	6.00000000%
A-2	05955AAJ0	37,984,000.00	1000.000000000	15.479972357	0.000000000	0.000000000	984.520027643	5.000000000	0.000000000	6.00000000%
M-1	05955AAK7	8,840,000.00	1000.000000000	0.000000000	0.000000000	0.000000000	1000.000000000	5.000000000	0.000000000	6.00000000%
M-2	05955AAL5	6,768,000.00	1000.000000000	0.000000000	0.000000000	0.000000000	1000.000000000	5.000000000	0.000000000	6.00000000%
M-3	05955AAM3	2,348,000.00	1000.000000000	0.000000000	0.000000000	0.000000000	1000.000000000	5.000000000	0.000000000	6.00000000%
M-4	05955AAN1	3,453,000.00	1000.000000000	0.000000000	0.000000000	0.000000000	1000.000000000	5.000000000	0.000000000	6.00000000%
M-5	05955AAP6	2,900,000.00	1000.000000000	0.000000000	0.000000000	0.000000000	1000.000000000	5.000000000	0.000000000	6.00000000%
M-6	05955AAQ4	1,796,000.00	1000.000000000	0.000000000	0.000000000	0.000000000	1000.000000000	5.000000000	0.000000000	6.00000000%
M-7	05955AAB7	1,381,000.00	1000.000000000	0.000000000	0.000000000	0.000000000	1000.000000000	5.000000000	0.000000000	6.00000000%
M-8	05955AAC5	1,519,000.00	1000.000000000	0.000000000	0.000000000	0.000000000	1000.000000000	5.000000000	0.000000000	6.00000000%
M-9	05955AAD3	2,624,000.00	1000.000000000	0.000000000	0.000000000	0.000000000	1000.000000000	5.000000000	0.000000000	6.00000000%
CE	05955AAE1	276,247,023.43 N	1000.000000000	0.000000000	0.000000000	0.000000000	987.192748338	0.474428460	0.474428460	N/A
P	05955AAF8	100.00	1000.000000000	0.000000000	0.000000000	0.000000000	1000.000000000	0.000000000	0.000000000	N/A

* Per \$1,000 of Original Face Value ** Estimated

⁽¹⁾ For the Exchangeable REMIC Certificates this represents the Class Certificate Balance. For the Exchangeable Class Certificates represent the Maximum Class Certificate Balance. For the IO Bonds this represents the Notional Amount.

Banc of America Funding Corporation
Residential Mortgage Pass-Through Certificates
Series 2008-1

Distribution Date: 25-Jun-08
Cash Reconciliation Summary

Pool Source of Funds		Non-Pool Source of Funds	
Interest Summary		Principal Summary	
Interest Summary		Principal Summary	
Scheduled Interest	1,492,849.18	Scheduled Prin Distribution	146,227.55
Fees	62,737.29	Curtailments	10,943.18
Remittance Interest	1,430,111.89	Prepayments in Full	3,380,794.42
Other Interest Proceeds/Shortfalls		Liquidation Proceeds	0.00
Prepayment Penalties	0.00	Repurchase Proceeds	0.00
Other Interest Loss	0.00	Other Principal Proceeds	0.00
Other Interest Proceeds	0.00	Remittance Principal	3,537,965.15
Non-advancing Interest	0.00		
Non-Supported Interest Shortfall	0.00	Servicing Fee Breakdown	
Relief Act Shortfall	0.00	Master Servicing Fees	2,877.57
Modification Shortfall	0.00	Servicing Fees	58,990.12
Other Interest Proceeds/Shortfalls	0.00		
Interest Adjusted	1,430,111.89	Monthly Excess Interest Amt	129,686.89
Fee Summary		Monthly Excess Cashflow Amt	131,059.45
Total Servicing Fees	61,867.69		
Total Trustee Fees	0.00	Reimbursement Amt	0.00
LPMI Fees	869.60		
Credit Manager's Fees	0.00		
Unpaid Serv Fees (Charged-off Loans)	0.00		
Misc. Fees / Trust Expense	0.00		
Insurance Premium	0.00		
Total Fees	62,737.29		
Advances (Principal & Interest)			
Prior Month's Outstanding Advances	N/A		
Current Advances	N/A		
Reimbursement of Prior Advances	N/A		
Outstanding Advances	N/A		
		P&I Due Certificate Holders	4,968,077.04

P&I Advances as of the end of the Due Period do not reflect the amount of advances remitted by the Servicer on the Servicer Remittance Date due to additional proceeds received between the end of the Due Period and the Servicer Remittance Date and netted from the P&I Advances stated as of the end of the Due Period.

Banc of America Funding Corporation
Residential Mortgage Pass-Through Certificates
Series 2008-1

Distribution Date: 25-Jun-08

Pool Detail and Performance Indicators Total (All Loans)

Pool Detail				Performance Indicators			Misc/Additional Information				
Pool Level Information				Factors Impacting Principal Payment Rules			WA Rates/Life				
Historical	Amount	Count		Delinquency Levels	Num	Den	%		Fixed	Adj	Overall
Cut-off Pool Balance	276,247,023.43	701		3 mo. Rolling Average	428,209	272,709,058	0.16%	WAC - Remit Current	N/A	6.21%	6.21%
Cum Scheduled Principal	146,227.55			6 mo. Rolling Average	428,209	272,709,058	0.16%	WAC - Remit Original	N/A	6.21%	6.21%
Cum Unscheduled Principal	3,391,737.60			12 mo. Rolling Average	428,209	272,709,058	0.16%	WAC - Current	N/A	6.48%	6.48%
Cum Liquidations	0.00			Loss Levels	Amount	Count		WAC - Original	N/A	6.48%	6.48%
Cum Repurchases	0.00			3 mo. Cum Loss	0.00	0		WAL - Current	N/A	338.86	338.86
				6 mo. Cum loss	0.00	0		WAL - Original	N/A	338.86	338.86
				12 mo. Cum Loss	0.00	0					
Current	Amount	Count	%	Triggers				Current Index Rate			
Beginning Pool	276,247,023.43	701	100.00%					N/A			
Scheduled Principal	146,227.55		0.05%					Next Index Rate			
Unscheduled Principal	3,391,737.60	7	1.23%					N/A			
Liquidations	0.00	0	0.00%	> Delinquency Trigger Event ⁽²⁾			N/A				
Repurchases	0.00	0	0.00%	Delinquency Event Calc ⁽¹⁾			428,208.95 272,709,058 0.16%				
Ending Pool	272,709,058.28	694	98.72%	> Loss Trigger Event? ⁽³⁾			N/A				
				Cumulative Loss			0 0.00%				
Average Loan Balance	392,952.53			> Overall Trigger Event?			N/A				
Current Loss Detail	Amount							Pool Composition			
Liquidation	0.00							Properties			
Realized Loss	0.00			Step Down Date				Balance			
Realized Loss Adjustment	0.00			Distribution Count			1	%Score			
Net Liquidation	0.00			Current Specified Enhancement % ⁽⁴⁾			17.52%	Cash Out/Refinance			
				Step Down % ⁽⁵⁾			34.60%	173,635,657.08 62.86%			
				% of Current Specified Enhancement % ⁽⁶⁾			20.22%	SFR 171,412,951.21 62.05%			
Credit Enhancement	Amount	%		> Step Down Date? ⁽⁷⁾			NO	Owner Occupied 256,228,370.49 92.75%			
Original OC	16,161,823.43	5.85%						Min Max W A			
Target OC	16,160,450.87	5.85%		Extra Principal			0.00	FICO 464 816 709.98			
Beginning OC	16,161,823.43			Cumulative Extra Principal			0.00				
OC Amount per PSA	16,161,823.43	5.85%		OC Release			1,372.56				
Ending OC	16,160,450.87										
Mezz Certificates	31,629,000.00	11.45%									

Legend: (1) 60 Days+, REO, BK, F/C % (2) (1) > (6) * (4), then TRUE (3) Condn: Cum Loss > specified thresholds (4) Mezzanine Certs + OC Amount / Ending Pool Bal (5) Defined Benchmark (6) Defined Benchmark (Used in Delinq Event Calc) (7) Condn: Distr Cnt > 36, (4) > (5)

Banc of America Funding Corporation
Residential Mortgage Pass-Through Certificates
Series 2008-1

Distribution Date: 25-Jun-08
Bond Interest Reconciliation

-- Accrual --					----- Recovered -----										----- Outstanding -----	
Class	Method	Days	Opening Balance	Pass-Thru Rate	Accrual Certificate Interest	Total Interest Additions	Total Interest Deductions	Distributable Certificate Interest	Interest Payment Amount	Interest Carry- Forward Amount	Cap Carry-Over Amount	Interest Carry- Forward Amount	Cap Carry-Over Amount	Net Cap Rate in Effect Y/N		
A-R			100.00	N/A	0.00	0.00	0.00	0.00	0.00	0.00	0.00	0.00	0.00	N/A		
A-1	30/360	30	190,472,000.00	6.000000000%	952,360.00	0.00	0.00	952,360.00	952,360.00	0.00	0.00	0.00	0.00	No		
A-2	30/360	30	37,984,000.00	6.000000000%	189,920.00	0.00	0.00	189,920.00	189,920.00	0.00	0.00	0.00	0.00	No		
M-1	30/360	30	8,840,000.00	6.000000000%	44,200.00	0.00	0.00	44,200.00	44,200.00	0.00	0.00	0.00	0.00	No		
M-2	30/360	30	6,768,000.00	6.000000000%	33,840.00	0.00	0.00	33,840.00	33,840.00	0.00	0.00	0.00	0.00	No		
M-3	30/360	30	2,348,000.00	6.000000000%	11,740.00	0.00	0.00	11,740.00	11,740.00	0.00	0.00	0.00	0.00	No		
M-4	30/360	30	3,453,000.00	6.000000000%	17,265.00	0.00	0.00	17,265.00	17,265.00	0.00	0.00	0.00	0.00	No		
M-5	30/360	30	2,900,000.00	6.000000000%	14,500.00	0.00	0.00	14,500.00	14,500.00	0.00	0.00	0.00	0.00	No		
M-6	30/360	30	1,796,000.00	6.000000000%	8,980.00	0.00	0.00	8,980.00	8,980.00	0.00	0.00	0.00	0.00	No		
M-7	30/360	30	1,381,000.00	6.000000000%	6,905.00	0.00	0.00	6,905.00	6,905.00	0.00	0.00	0.00	0.00	No		
M-8	30/360	30	1,519,000.00	6.000000000%	7,595.00	0.00	0.00	7,595.00	7,595.00	0.00	0.00	0.00	0.00	No		
M-9	30/360	30	2,624,000.00	6.000000000%	13,120.00	0.00	0.00	13,120.00	13,120.00	0.00	0.00	0.00	0.00	No		
CE			276,247,023.43	N/A	0.00	131,059.45	0.00	0.00	131,059.45	0.00	0.00	0.00	0.00	N/A		
P			100.00	N/A	0.00	0.00	0.00	0.00	0.00	0.00	0.00	0.00	0.00	N/A		
Total			260,085,200.00		1,300,425.00	131,059.45	0.00	1,300,425.00	1,431,484.45	0.00	0.00	0.00	0.00			

**Banc of America Funding Corporation
Residential Mortgage Pass-Through Certificates
Series 2008-1**

***Distribution Date: 25-Jun-08
Bond Interest Reconciliation - Part II***

Class	Record Date	Prior Interest Due Date	Current Interest Due Date	Accrual Certificate Interest	Prepayment Premiums	Other Interest Proceeds ⁽¹⁾	Non-Supported Interest Shortfall
A-R	30-May-08	1-Apr-08	1-May-08	0.00	0.00	0.00	0.00
A-1	30-May-08	1-Apr-08	1-May-08	952,360.00	0.00	0.00	0.00
A-2	30-May-08	1-Apr-08	1-May-08	189,920.00	0.00	0.00	0.00
M-1	30-May-08	1-Apr-08	1-May-08	44,200.00	0.00	0.00	0.00
M-2	30-May-08	1-Apr-08	1-May-08	33,840.00	0.00	0.00	0.00
M-3	30-May-08	1-Apr-08	1-May-08	11,740.00	0.00	0.00	0.00
M-4	30-May-08	1-Apr-08	1-May-08	17,265.00	0.00	0.00	0.00
M-5	30-May-08	1-Apr-08	1-May-08	14,500.00	0.00	0.00	0.00
M-6	30-May-08	1-Apr-08	1-May-08	8,980.00	0.00	0.00	0.00
M-7	30-May-08	1-Apr-08	1-May-08	6,905.00	0.00	0.00	0.00
M-8	30-May-08	1-Apr-08	1-May-08	7,595.00	0.00	0.00	0.00
M-9	30-May-08	1-Apr-08	1-May-08	13,120.00	0.00	0.00	0.00
CE	30-May-08	1-Apr-08	1-May-08	0.00	0.00	131,059.45	0.00
P	30-May-08	1-Apr-08	1-May-08	0.00	0.00	0.00	0.00
Total				1,300,425.00	0.00	131,059.45	0.00

⁽¹⁾ Other Interest Proceeds are additional interest amounts specifically allocated to the bond(s) and used in determining the bonds Distributable Interest.

⁽²⁾ Interest Carry-Forward Shortfall is unpaid interest with interest thereon.

**Banc of America Funding Corporation
Residential Mortgage Pass-Through Certificates
Series 2008-1**

***Distribution Date: 25-Jun-08
Bond Principal Reconciliation***

----- L o s s e s -----												- Credit Support -	
Class	Original Class Balance	Beginning Class Balance	Scheduled Principal Payment	Unscheduled Principal Payment	Extra Principal Payment	Prior Loss Reimburs.	Current Losses	Cumulative Losses	Interest on Losses	Ending Class Balance	Rated Final Maturity	Original	Current
A-R	100.00	100.00	4.13	91.73	0.00	0.00	0.00	0.00	0.00	0.00	25-Sep-48	N/A	N/A
A-1	190,472,000.00	190,472,000.00	121,911.73	2,704,677.86	0.00	0.00	0.00	0.00	0.00	187,523,498.68	25-Sep-48	N/A	N/A
A-2	37,984,000.00	37,984,000.00	24,311.68	539,367.90	0.00	0.00	0.00	0.00	0.00	37,396,008.73	25-Sep-48	N/A	N/A
M-1	8,840,000.00	8,840,000.00	0.00	0.00	0.00	0.00	0.00	0.00	0.00	8,840,000.00	25-Sep-48	N/A	N/A
M-2	6,768,000.00	6,768,000.00	0.00	0.00	0.00	0.00	0.00	0.00	0.00	6,768,000.00	25-Sep-48	N/A	N/A
M-3	2,348,000.00	2,348,000.00	0.00	0.00	0.00	0.00	0.00	0.00	0.00	2,348,000.00	25-Sep-48	N/A	N/A
M-4	3,453,000.00	3,453,000.00	0.00	0.00	0.00	0.00	0.00	0.00	0.00	3,453,000.00	25-Sep-48	N/A	N/A
M-5	2,900,000.00	2,900,000.00	0.00	0.00	0.00	0.00	0.00	0.00	0.00	2,900,000.00	25-Sep-48	N/A	N/A
M-6	1,796,000.00	1,796,000.00	0.00	0.00	0.00	0.00	0.00	0.00	0.00	1,796,000.00	25-Sep-48	N/A	N/A
M-7	1,381,000.00	1,381,000.00	0.00	0.00	0.00	0.00	0.00	0.00	0.00	1,381,000.00	25-Sep-48	N/A	N/A
M-8	1,519,000.00	1,519,000.00	0.00	0.00	0.00	0.00	0.00	0.00	0.00	1,519,000.00	25-Sep-48	N/A	N/A
M-9	2,624,000.00	2,624,000.00	0.00	0.00	0.00	0.00	0.00	0.00	0.00	2,624,000.00	25-Sep-48	N/A	N/A
CE	276,247,023.43	276,247,023.43	0.00	0.00	0.00	0.00	0.00	0.00	0.00	272,709,058.28	25-Sep-48	N/A	N/A
P	100.00	100.00	0.00	0.00	0.00	0.00	0.00	0.00	0.00	100.00	25-Sep-48	N/A	N/A
Total	260,085,200.00	260,085,200.00	146,227.55	3,244,137.49	0.00	0.00	0.00	0.00	0.00	256,548,607.41			

Banc of America Funding Corporation
Residential Mortgage Pass-Through Certificates
Series 2008-1

Distribution Date: 25-Jun-08
Ratings Information

Class	CUSIP	----- Original Ratings -----				----- Ratings Change / Change Date ⁽¹⁾ -----			
		Fitch	Moody's	DBRS	S&P	Fitch	Moody's	DBRS	S&P
A-1	05955AAH4	AAA	NR	NR	AAA				
A-2	05955AAJ0	AAA	NR	NR	AAA				
M-1	05955AAK7	AA+	NR	NR	AA+				
M-2	05955AAL5	AA	NR	NR	AA				
M-3	05955AAM3	AA-	NR	NR	AA-				
M-4	05955AAN1	A+	NR	NR	A+				
M-5	05955AAP6	A	NR	NR	A				
M-6	05955AAQ4	A-	NR	NR	A-				
M-7	05955AAB7	BBB+	NR	NR	BBB+				
M-8	05955AAC5	BBB	NR	NR	BBB				
M-9	05955AAD3	BBB-	NR	NR	BBB-				
CE	05955AAE1	NR	NR	NR	NR				
P	05955AAF8	NR	NR	NR	NR				
A-R	05955AAG6	AAA	NR	NR	AAA				

NR - Designates that the class was not rated by the rating agency.

⁽¹⁾ Changed ratings provided on this report are based on information provided by the applicable rating agency via electronic transmission. It shall be understood that this transmission will generally have been provided to LaSalle within 30 days of the payment date listed on this statement. Because ratings may have changed during the 30 day window, or may not be being provided by the rating agency in an electronic format and therefore not being updated on this report, LaSalle recommends that investors obtain current rating information directly from the rating agency.

**Banc of America Funding Corporation
Residential Mortgage Pass-Through Certificates
Series 2008-1**

Distribution Date: 25-Jun-08

Asset-Backed Facts ~ 15 Month Historical Loan Status Summary Part I (as of Cut-Off)

Distribution Date	Count	Current Balance	Delinq 1 Month Count	Delinq 1 Month Balance	Delinq 2 Months Count	Delinq 2 Months Balance	Delinq 3+ Months Count	Delinq 3+ Months Balance	Bankruptcy Count	Bankruptcy Balance	Foreclosure Count	Foreclosure Balance	REO Count	REO Balance
<i>Total (All Loans)</i>														
25-Jun-08	683	269,270,529	10	3,010,320	0	0	0	0	1	428,209	0	0	0	0
<i>Total (All Loans)</i>														
25-Jun-08	98.41%	98.74%	1.44%	1.10%	0.00%	0.00%	0.00%	0.00%	0.14%	0.16%	0.00%	0.00%	0.00%	0.00%

Loan status figures for periods prior to October 2007 do not reflect active REO loans for the respective period.

Banc of America Funding Corporation
Residential Mortgage Pass-Through Certificates
Series 2008-1

Distribution Date: 25-Jun-08
Asset-Backed Facts ~ 15 Month Historical Loan Status Summary Part II (as of Cut-Off)

Distribution Date	----- In Foreclosure and Delinquent -----								----- In REO and Delinquent -----								----- In Bankruptcy and Delinquent -----							
	Current		31-60 Days		61-90 Days		90 + Days		Current		31-60 Days		61-90 Days		90 + Days		Current		31-60 Days		61-90 Days		90 + Days	
	#	Balance	#	Balance	#	Balance	#	Balance	#	Balance	#	Balance	#	Balance	#	Balance	#	Balance	#	Balance	#	Balance	#	Balance
Total (All Loans)																								
25-Jun-08	0	0	0	0	0	0	0	0	0	0	0	0	0	0	0	0	1	428,209	0	0	0	0	0	0
Total (All Loans)																								
25-Jun-08	0.00%	0.00%	0.00%	0.00%	0.00%	0.00%	0.00%	0.00%	0.00%	0.00%	0.00%	0.00%	0.00%	0.00%	0.00%	0.00%	0.14%	0.16%	0.00%	0.00%	0.00%	0.00%	0.00%	0.00%

Loan status figures for periods prior to October 2007 do not reflect active REO loans for the respective period.

Banc of America Funding Corporation
Residential Mortgage Pass-Through Certificates
Series 2008-1

Distribution Date: 25-Jun-08

Asset-Backed Facts ~ Current Distribution Loan Status Summary

Delinquency Category	Regular Loans		Bankruptcy		Foreclosure		REO		Total	
	#	Balance	#	Balance	#	Balance	#	Balance	#	Balance
Total (All Loans)										
Current	120	47,315,093.27	1	428,208.95	0	0.00	0	0.00	121	47,743,302
0	563	221,955,435.88	0	0.00	0	0.00	0	0.00	563	221,955,436
30	10	3,010,320.18	0	0.00	0	0.00	0	0.00	10	3,010,320
60	0	0.00	0	0.00	0	0.00	0	0.00	0	0
90	0	0.00	0	0.00	0	0.00	0	0.00	0	0
120	0	0.00	0	0.00	0	0.00	0	0.00	0	0
150	0	0.00	0	0.00	0	0.00	0	0.00	0	0
180	0	0.00	0	0.00	0	0.00	0	0.00	0	0
210	0	0.00	0	0.00	0	0.00	0	0.00	0	0
240	0	0.00	0	0.00	0	0.00	0	0.00	0	0
270	0	0.00	0	0.00	0	0.00	0	0.00	0	0
300+	0	0.00	0	0.00	0	0.00	0	0.00	0	0

Total (All Loans)										
Current	17.29%	17.35%	0.14%	0.16%	0.00%	0.00%	0.00%	0.00%	17.43%	17.51%
0	81.12%	81.39%	0.00%	0.00%	0.00%	0.00%	0.00%	0.00%	81.12%	81.39%
30	1.44%	1.10%	0.00%	0.00%	0.00%	0.00%	0.00%	0.00%	1.44%	1.10%
60	0.00%	0.00%	0.00%	0.00%	0.00%	0.00%	0.00%	0.00%	0.00%	0.00%
90	0.00%	0.00%	0.00%	0.00%	0.00%	0.00%	0.00%	0.00%	0.00%	0.00%
120	0.00%	0.00%	0.00%	0.00%	0.00%	0.00%	0.00%	0.00%	0.00%	0.00%
150	0.00%	0.00%	0.00%	0.00%	0.00%	0.00%	0.00%	0.00%	0.00%	0.00%
180	0.00%	0.00%	0.00%	0.00%	0.00%	0.00%	0.00%	0.00%	0.00%	0.00%
210	0.00%	0.00%	0.00%	0.00%	0.00%	0.00%	0.00%	0.00%	0.00%	0.00%
240	0.00%	0.00%	0.00%	0.00%	0.00%	0.00%	0.00%	0.00%	0.00%	0.00%
270	0.00%	0.00%	0.00%	0.00%	0.00%	0.00%	0.00%	0.00%	0.00%	0.00%
300+	0.00%	0.00%	0.00%	0.00%	0.00%	0.00%	0.00%	0.00%	0.00%	0.00%

**Banc of America Funding Corporation
Residential Mortgage Pass-Through Certificates
Series 2008-1**

***Distribution Date: 25-Jun-08
Asset-Backed Facts ~ 15 Month Historical Payoff/Loss Summary***

Distribution Date	Ending Pool		Payoffs		Insurance	Substitution	Liquidation	Realized Losses		Remaining Term	Curr Weighted Avg.	
	#	Balance	#	Balance	Proceeds	Proceeds	Proceeds	#	Amount	Life	Coupon	Remit
<i>Total (All Loans)</i>												
25-Jun-08	694	272,709,058	7	3,380,794	0.00	0.00	0.00	0	0	339	6.48%	6.21%

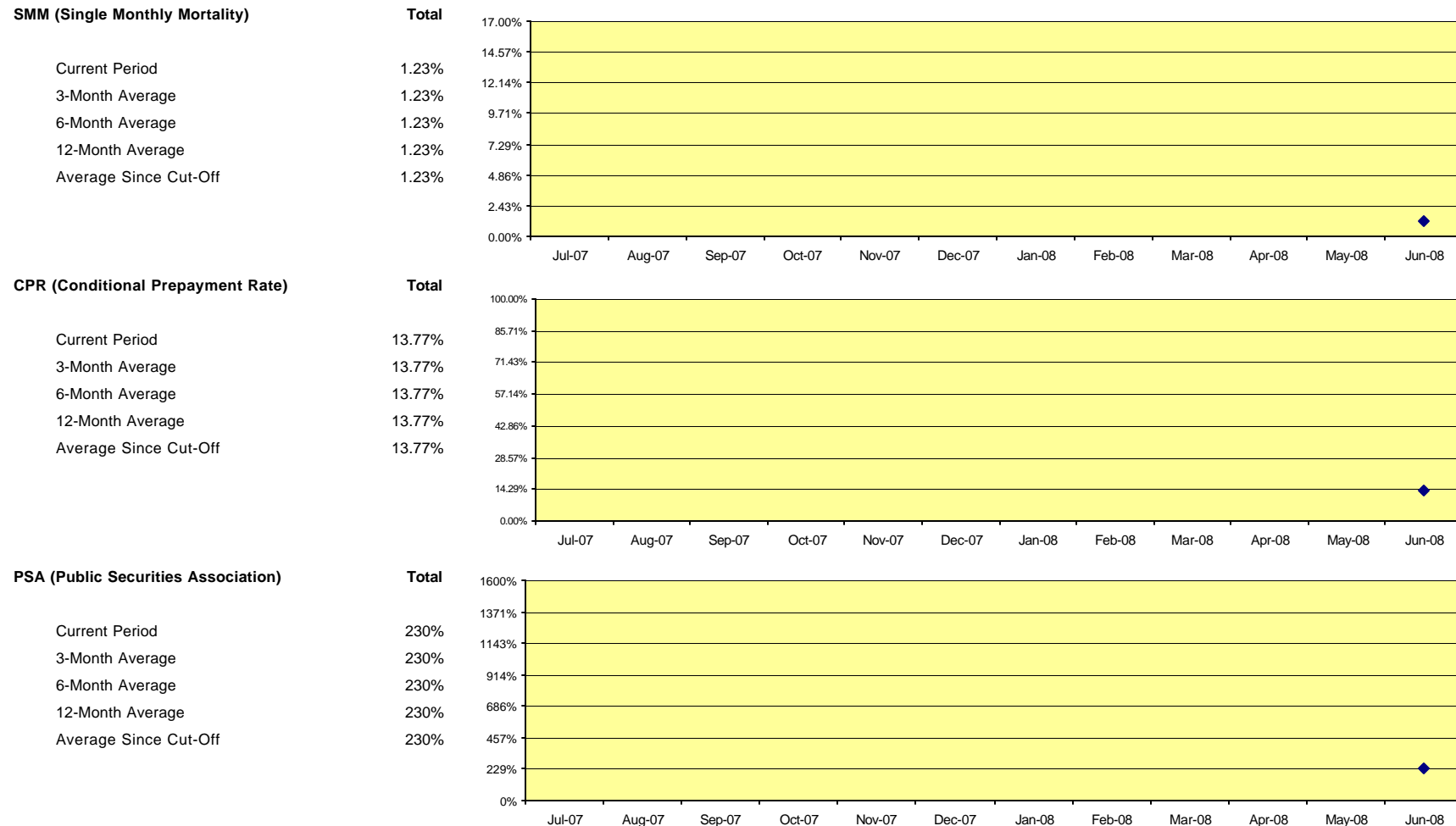
Banc of America Funding Corporation
Residential Mortgage Pass-Through Certificates
Series 2008-1

Distribution Date: 25-Jun-08
Prepayment Premium Loan Detail for Current Period

Disclosure Control #	Original Principal Balance	Beginning Principal Balance	Payoff Amount	Current Gross Rate	Prepayment Premium
<i>No Prepayment Premiums Reported for the Current Period</i>					
Current Total	0.00	0.00	0.00		0.00
Cumulative Total	0.00	0.00	0.00		0.00

Banc of America Funding Corporation
Residential Mortgage Pass-Through Certificates
Series 2008-1

Distribution Date: 25-Jun-08
Prepayment Summary
Total (All Loans)



SMM	Single Monthly Mortality	(Partial and Full Prepayments + Repurchases + Curtailments + Liquidations + Other Prin Proceeds) / (Beginning Collateral Bal - Scheduled Prin)
CPR	Conditional Prepayment Rate	1 - (1 - SMM)^12)
PSA	Public Securities Association	100 * CPR / (0.2 * MIN(30,WAS))
WAS	Weighted Average Seasoning	(Original Term - Remaining Term) * (Current Scheduled Balance / Deal Scheduled Principal Balance)

Banc of America Funding Corporation
Residential Mortgage Pass-Through Certificates
Series 2008-1

Distribution Date: 25-Jun-08
Mortgage Loan Characteristics Part I
Total (All Loans)

Distribution by Current Ending Principal Balance							Distribution by Cut-off Principal Balance						
Min		Max	Count	% of Total	Balance	% of Total	Min		Max	Count	% of Total	Balance	% of Total
20,000	to	107,000	69	9.94%	4,924,081	1.81%	20,000	to	107,000	69	9.84%	4,932,360	1.79%
107,000	to	148,000	54	7.78%	6,711,784	2.46%	107,000	to	148,000	55	7.85%	6,845,463	2.48%
148,000	to	189,000	57	8.21%	9,632,476	3.53%	148,000	to	189,000	58	8.27%	9,820,457	3.55%
189,000	to	230,000	61	8.79%	12,748,602	4.67%	189,000	to	230,000	63	8.99%	13,180,708	4.77%
230,000	to	271,000	50	7.20%	12,591,502	4.62%	230,000	to	271,000	49	6.99%	12,325,406	4.46%
271,000	to	312,000	57	8.21%	16,513,445	6.06%	271,000	to	311,000	56	7.99%	16,164,272	5.85%
312,000	to	395,000	53	7.64%	18,545,821	6.80%	311,000	to	394,000	54	7.70%	18,801,290	6.81%
395,000	to	478,000	83	11.96%	36,054,050	13.22%	394,000	to	477,000	85	12.13%	36,864,926	13.34%
478,000	to	561,000	68	9.80%	35,320,470	12.95%	477,000	to	560,000	66	9.42%	34,220,898	12.39%
561,000	to	644,000	54	7.78%	32,632,654	11.97%	560,000	to	643,000	55	7.85%	33,131,896	11.99%
644,000	to	725,000	18	2.59%	12,095,349	4.44%	643,000	to	728,000	21	3.00%	14,202,776	5.14%
725,000	to	2,560,000	70	10.09%	74,938,824	27.48%	728,000	to	2,562,000	70	9.99%	75,756,570	27.42%
			694	100.00%	272,709,058	100.00%				701	100.00%	276,247,023	100.00%

Distribution by Current Mortgage Rate							Distribution by Original Mortgage Rate						
Min		Max	Count	% of Total	Balance	% of Total	Min		Max	Count	% of Total	Balance	% of Total
4.25%	to	5.88%	83	11.96%	37,349,292	13.70%	4.25%	to	5.88%	82	11.70%	36,956,684	13.38%
5.88%	to	6.00%	36	5.19%	18,294,341	6.71%	5.88%	to	6.00%	36	5.14%	18,311,408	6.63%
6.00%	to	6.13%	37	5.33%	19,816,398	7.27%	6.00%	to	6.13%	36	5.14%	19,492,117	7.06%
6.13%	to	6.25%	69	9.94%	32,882,282	12.06%	6.13%	to	6.25%	71	10.13%	33,473,020	12.12%
6.25%	to	6.38%	65	9.37%	25,822,992	9.47%	6.25%	to	6.38%	59	8.42%	23,130,834	8.37%
6.38%	to	6.50%	88	12.68%	33,608,481	12.32%	6.38%	to	6.50%	86	12.27%	33,690,481	12.20%
6.50%	to	6.69%	63	9.08%	24,521,500	8.99%	6.50%	to	6.72%	66	9.42%	26,718,109	9.67%
6.69%	to	6.88%	106	15.27%	43,002,399	15.77%	6.72%	to	6.94%	107	15.26%	42,984,818	15.56%
6.88%	to	7.06%	24	3.46%	7,997,234	2.93%	6.94%	to	7.16%	36	5.14%	11,685,209	4.23%
7.06%	to	7.25%	32	4.61%	8,664,129	3.18%	7.16%	to	7.38%	34	4.85%	12,796,334	4.63%
7.25%	to	7.50%	26	3.75%	9,699,264	3.56%	7.38%	to	7.63%	22	3.14%	3,969,052	1.44%
7.50%	to	9.75%	65	9.37%	11,050,747	4.05%	7.63%	to	9.75%	66	9.42%	13,038,956	4.72%
			694	100.00%	272,709,058	100.00%				701	100.00%	276,247,023	100.00%

Stratifications only include loans with a balance > .01

Banc of America Funding Corporation
Residential Mortgage Pass-Through Certificates
Series 2008-1

Distribution Date: 25-Jun-08
Mortgage Loan Characteristics Part II
Total (All Loans)

Distribution by Product Characteristics (Current)

Product Type	# of Loans	Ending Balance	% of Balance	WAMM	WAC
Adjustable	694	272,709,058	100.00%	338.86	6.48%

Total	694	272,709,058	100.00%		
-------	-----	-------------	---------	--	--

Distribution by Product Characteristics (Cut-off)

Product Type	# of Loans	Original Principal Balance	% of Balance	WAMM	WAC
Adjustable	701	276,247,023	100.00%	339.27	6.50%

Total	701	276,247,023	100.00%		
-------	-----	-------------	---------	--	--

Distribution by Property Types (Current)

Property Type	# of Loans	Ending Balance	% of Balance	WAMM	WAC
SF Unattached Dwelling	446	168,638,699	61.84%	338.93	6.47%
PUD	139	64,979,957	23.83%	333.93	6.47%
Condo - Low Facility	72	26,770,879	9.82%	346.28	6.38%
Multifamily	32	10,443,709	3.83%	342.90	6.95%
Other	3	1,246,105	0.46%	346.99	6.25%
SF Attached Dwelling	2	629,708	0.23%	430.49	6.33%

Total	694	272,709,058	100.00%		
-------	-----	-------------	---------	--	--

Distribution by Property Types (Cut-off)

Property Type	# of Loans	Ending Balance	% of Balance	WAMM	WAC
SF Unattached Dwelling	451	170,783,021	61.82%	339.95	6.49%
PUD	140	65,414,661	23.68%	334.94	6.49%
Condo - Low Facility	72	26,777,447	9.69%	347.26	6.39%
Multifamily	33	11,395,859	4.13%	329.14	7.04%
Other	3	1,246,105	0.45%	347.99	6.25%
SF Attached Dwelling	2	629,930	0.23%	431.50	6.33%

Total	701	276,247,023	100.00%		
-------	-----	-------------	---------	--	--

Stratifications only include loans with a balance > .01

Banc of America Funding Corporation
Residential Mortgage Pass-Through Certificates
Series 2008-1

Distribution Date: 25-Jun-08
Mortgage Loan Characteristics Part II
Total (All Loans)

Distribution by Occupancy Type (Current)						Distribution by Occupancy Type (Cut-off)					
Occupancy Type	# of Loans	Ending Balance	% of Balance	WAMM	WAC	Occupancy Type	# of Loans	Ending Balance	% of Balance	WAMM	WAC
Owner Occupied - Primary Residence	543	228,432,076	83.76%	337.95	6.41%	Owner Occupied - Primary Residence	549	231,776,673	83.90%	338.27	6.43%
Owner Occupied - Secondary Residence	40	24,438,847	8.96%	343.98	6.69%	Owner Occupied - Secondary Residence	40	24,451,697	8.85%	344.91	6.72%
Non-Owner Occupied	111	19,838,135	7.27%	343.02	7.07%	Non-Owner Occupied	112	20,018,653	7.25%	344.02	7.10%
Total						Total					
	694	272,709,058	100.00%				701	276,247,023	100.00%		
Distribution by Loan Purpose (Current)						Distribution by Loan Purpose (Cut-off)					
Loan Purpose	# of Loans	Ending Balance	% of Balance	WAMM	WAC	Loan Purpose	# of Loans	Ending Balance	% of Balance	WAMM	WAC
Purchase	264	102,154,753	37.46%	339.56	6.45%	Purchase	265	102,611,366	37.14%	340.51	6.46%
Refinance/Equity Takeout	238	94,163,405	34.53%	336.23	6.58%	Refinance/Equity Takeout	242	96,768,028	35.03%	335.67	6.60%
Refinance/No Cash Out	192	76,390,900	28.01%	341.16	6.40%	Refinance/No Cash Out	194	76,867,629	27.83%	342.15	6.42%
Total						Total					
	694	272,709,058	100.00%				701	276,247,023	100.00%		

Stratifications only include loans with a balance > .01

**Banc of America Funding Corporation
Residential Mortgage Pass-Through Certificates
Series 2008-1**

***Distribution Date: 25-Jun-08
Mortgage Loan Characteristics Part II
Total (All Loans)***

Distribution by Originator Concentration > 10% (Current)

Originator	# of Loans	Ending Balance	% of Balance	WAMM	WAC
Ahm	354	140,140,945	51.39%	338.53	6.42%
Bank Of America	91	50,903,056	18.67%	388.21	6.69%

Distribution by Originator Concentration > 10% (Cut-off)

Originator	# of Loans	Ending Balance	% of Balance	WAMM	WAC
Ahm	356	141,699,857	51.29%	339.59	6.42%
Bank Of America	92	51,124,657	18.51%	389.02	6.75%

Stratifications only include loans with a balance > .01

**Banc of America Funding Corporation
Residential Mortgage Pass-Through Certificates
Series 2008-1**

Distribution Date: 25-Jun-08

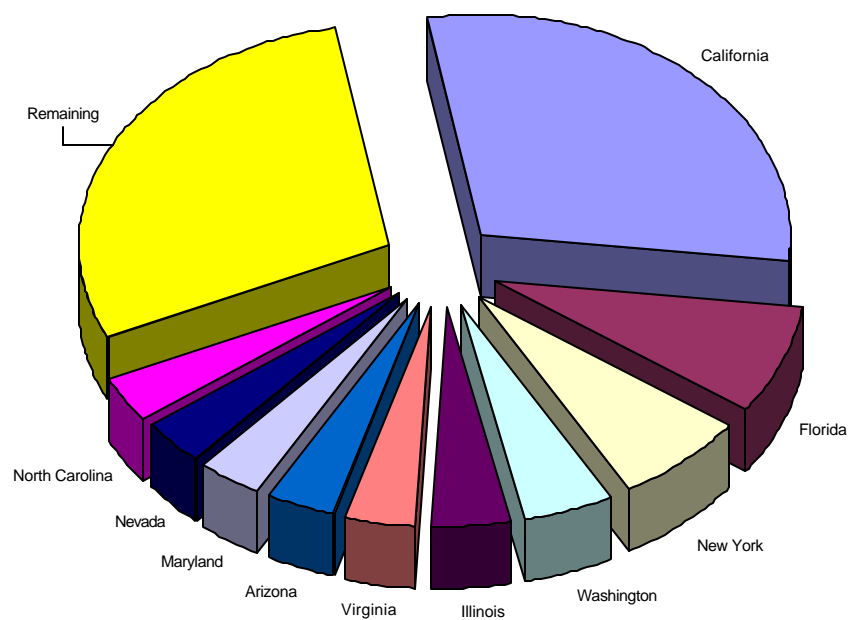
Geographic Concentration

Total (All Loans)

Top 10 Current State Concentration

Geographic Distribution	# of Loans	Balance ⁽¹⁾	% of Balance	WAMM	WAC
California	167	80,757,286	29.61%	350	6.43%
Florida	63	21,911,003	8.03%	345	6.54%
New York	35	19,409,103	7.12%	332	6.33%
Washington	33	12,948,715	4.75%	352	6.38%
Illinois	22	10,821,852	3.97%	338	6.51%
Virginia	28	9,982,005	3.66%	334	6.16%
Arizona	29	9,873,178	3.62%	331	6.45%
Maryland	29	9,389,512	3.44%	313	6.54%
Nevada	22	9,362,795	3.43%	345	6.46%
North Carolina	25	8,809,217	3.23%	355	6.75%
Remaining	241	79,444,393	29.13%	328	6.57%

Top 10 Current State Concentration



Top 10 Original State Concentration

Geographic Distribution	# of Loans	Balance ⁽¹⁾	% of Balance	WAMM	WAC
California	169	81,950,712	29.67%	349	6.47%
Florida	63	21,912,203	7.93%	346	6.60%
New York	35	19,421,562	7.03%	333	6.33%
Washington	35	13,489,041	4.88%	352	6.41%
Illinois	22	10,827,740	3.92%	339	6.51%
North Carolina	26	10,094,161	3.65%	355	6.72%
Virginia	28	9,985,558	3.61%	335	6.16%
Arizona	29	9,903,683	3.59%	332	6.45%
Maryland	29	9,402,562	3.40%	314	6.55%
Nevada	22	9,363,445	3.39%	346	6.49%
Remaining	243	79,896,359	28.92%	329	6.58%

Stratifications only include loans with a balance > .01 ⁽¹⁾ Based on Current Period Ending Principal Balance

**Banc of America Funding Corporation
Residential Mortgage Pass-Through Certificates
Series 2008-1**

***Distribution Date: 25-Jun-08
Current Period Realized Loss Detail
Total (All Loans)***

Disclosure Control #	Original Liquidation Balance	Net Liquidation Proceeds	Loss-Certs Non- adjusted	Subsequent Recov/(Exp)	Loss-Certs Adjusted	Loss Severity	Loan-to-Value	FICO	Lien Position	Liq Type	Occ Type
<i>No Realized Losses Reported for the Current Period</i>											
Current Total	0.00	0.00	0.00	0.00	0.00						
Cumulative	0.00	0.00	0.00	0.00	0.00						

Liq. Type Code - Legend

BK Discharged	B	Retain Lien
Charge-off	C	Loan Sale
Deferment/Write-down	D	Paid in Full
Foreclosure	F	REO
Judgement	J	Short Sale

L	Third Party
O	Settled
P	
R	
S	

Occ Type Code - Legend

T	Primary	1
X	Secondary	2
	Investment	3

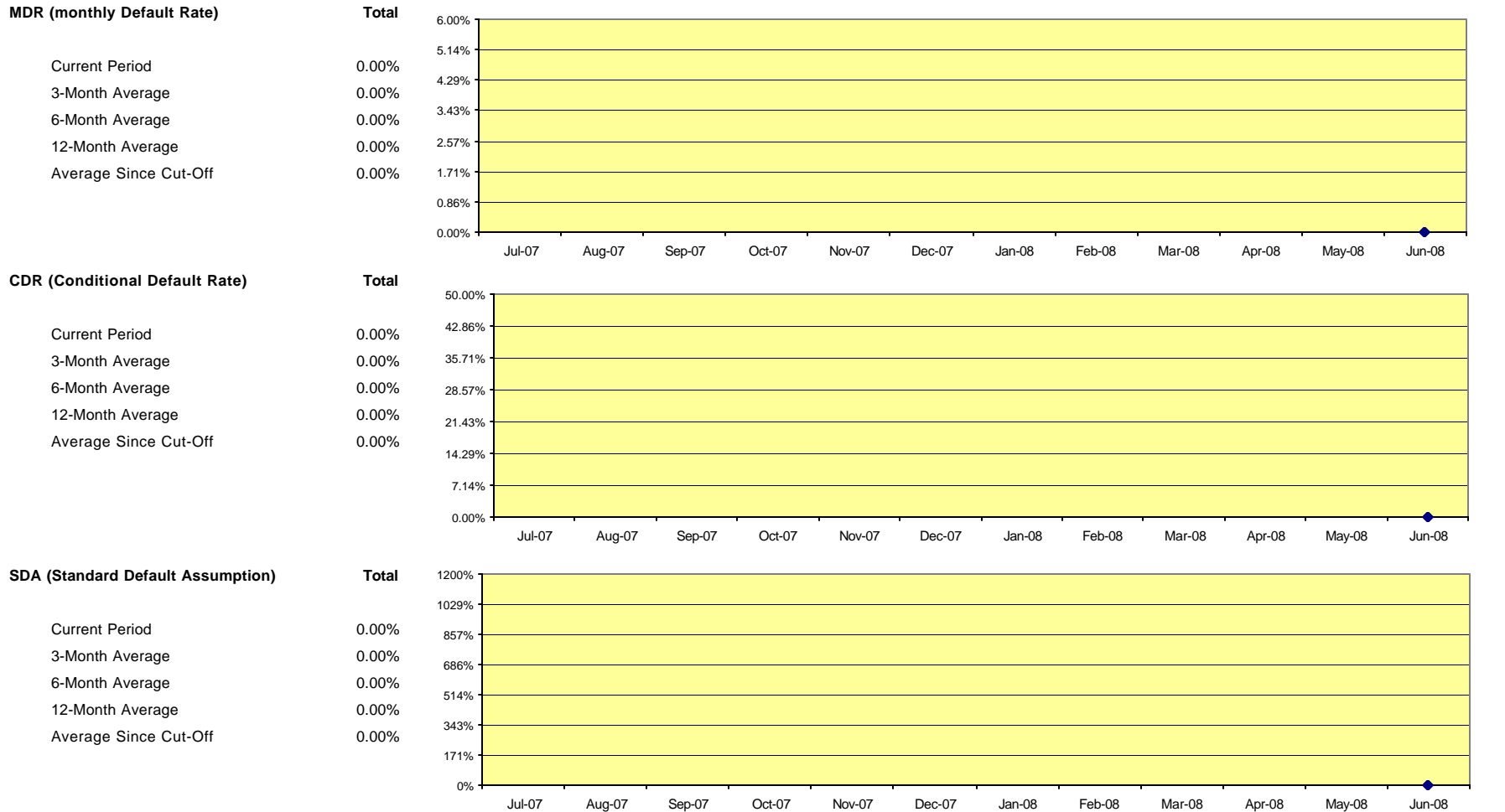
Banc of America Funding Corporation
Residential Mortgage Pass-Through Certificates
Series 2008-1

Distribution Date: 25-Jun-08
Historical Realized Loss Summary
Total (All Loans)

Distribution Date	----- Current Realized Loss -----				----- Previous Liquidations/Payoffs -----						Realized Loss Adjusted	Cumulative Realized Loss
	Beginning Scheduled Balance	Net Liquidation Proceeds	Realized Loss	Loan Count	Claims on Prior Liquidations		Recovery on Prior Liquidations		(Claims)/Recoveries on Prior Payoffs			
					Amount	Count	Amount	Count	Amount	Count		
25-Jun-08	0.00	0.00	0.00	0	0.00	0	0.00	0	0.00	0	0.00	0.00
Total	0.00	0.00	0.00	0	0.00	0	0.00	0	0.00	0	0.00	

**Banc of America Funding Corporation
Residential Mortgage Pass-Through Certificates
Series 2008-1**

***Distribution Date: 25-Jun-08
Realized Loss Summary
Total (All Loans)***



MDR	Monthly Default Rate	(Beginning Principal Balance of Liquidated Loans) / (Total Beginning Principal Balance)
CDR	Conditional Default Rate	1 - (1 - MDR) ¹²
SDA	Standard Default Assumption	If WAS=30 then CDR/(WAS*0.02) else if 30<WAS=60 then CDR/0.6 else if 60<WAS=120 then CDR/(0.6-((WAS-60)*0.0095)) else if WAS>120 then CDR/0.03
WAS	Weighted Average Seasoning	(Original Term - Remaining Term) * (Current Scheduled Balance / Deal Scheduled Principal Balance)

LaSalle Global Trust Services

**Banc of America Funding Corporation
Residential Mortgage Pass-Through Certificates
Series 2008-1**

***Distribution Date: 25-Jun-08
Servicemembers Civil Relief Act
Total (All Loans)***

Disclosure Control #	Group	Beginning Balance	Scheduled Principal	Unscheduled Principal	Ending balance	Loan Rate	P&I Amount	Scheduled Interest	Interest Received	Relief Act Interest Shortfall
<i>No Servicemembers Civil Relief Act Loans Reported</i>										

Total

**Banc of America Funding Corporation
Residential Mortgage Pass-Through Certificates
Series 2008-1**

***Distribution Date: 25-Jun-08
Material Breaches Detail***

Disclosure Control #	Loan Group #	Ending Principal Balance	Material Breach Date	Material Breach Description
<i>No Material Breaches Reported</i>				

Material breaches of pool asset representation or warranties or transaction covenants.

**Banc of America Funding Corporation
Residential Mortgage Pass-Through Certificates
Series 2008-1**

***Distribution Date: 25-Jun-08
Modified Loan Detail (Current Period)
Total (All Loans)***

Disclosure Control #	Modification Date	Beginning Scheduled Balance	Modified Balance	Prior Interest Rate	Modified Interest Rate	Prior Term Remaining	Modified Term Remaining	Fees Waived	Penalties Waived	Modified Payment	Principal Foregiveness
----------------------	-------------------	--------------------------------	------------------	------------------------	---------------------------	-------------------------	----------------------------	-------------	---------------------	------------------	---------------------------

No Loan Modification Reported for the Current Period

Total Loan Count:	0
Total Balance:	0.00
% of Stated Prin Bal	0.00%

Modifications include any extensions or waivers to the mortgage loan terms, fees, penalties or payments during the preceding calendar month or that have become material over time.

**Banc of America Funding Corporation
Residential Mortgage Pass-Through Certificates
Series 2008-1**

***Distribution Date: 25-Jun-08
Historical Modified Loan Detail
Total (All Loans)***

Period	Count	% of Balance	Beginning Scheduled Balance	Current Scheduled Balance	Principal Foregiven	Amount Capitalized	Amount Deferred	Pre-Mod Payment	Post-Mod Payment
200806	0	0.00%	0.00	0.00	0.00	0.00	0.00	0.00	0.00
Total	0		0.00	0.00	0.00	0.00	0.00	0.00	0.00

Banc of America Funding Corporation
Residential Mortgage Pass-Through Certificates
Series 2008-1

Distribution Date: 25-Jun-08
Cumulative Summary For Prior Modifications
Total (All Loans)

Modification Type*	Loan Count	Weighted	Principal \$	----- Performance From Time of Modification ⁽¹⁾ -----					
		Average	Amount	Capitalized \$	% of Orig Sched	% of Current	To Date	6-Month Average	12-Month Average
		Seasoning	Forgiven	Amount	Balance	Balance	Redefault Rate	Redefault Rate	Redefault Rate
		No Modified Loans Reported							

Total

⁽¹⁾ Each time frame is independent from one another
* For loans with combination modification

Type	Count	Count (%)	Balance	Balance (%)
Total (All Loans)				
No Loan Modification Reported.				

Total:

**Banc of America Funding Corporation
Residential Mortgage Pass-Through Certificates
Series 2008-1**

***Distribution Date: 25-Jun-08
Collateral Asset Changes***

Disclosure
Control #

Beginning Principal Balance
No Collateral Asset Changes Reported

Description

**Banc of America Funding Corporation
Residential Mortgage Pass-Through Certificates
Series 2008-1**

***Distribution Date: 25-Jun-08
Historical Collateral Level REO Report
Total (All Loans)***

Disclosure Control #	REO Date	City	State	Property Type	Actual Balance	Scheduled Balance	Recent Appraisal Value	Appraisal Date	Date Liquidated	Realized Loss
<i>No Historical REO Reported</i>										
Total					0.00	0.00	0.00			0.00

**Banc of America Funding Corporation
Residential Mortgage Pass-Through Certificates
Series 2008-1**

***Distribution Date: 25-Jun-08
Substitution Detail History***

- - - Loans Substituted Into Pool - - -

- - - - - Loans Substituted Out of Pool - - - - -

Investor #	Period	Beginning Principal Balance	Investor #	Period	Beginning Principal Balance	Adjusted for Principal	Substitution Code
<i>No Substituted Loans Reported</i>							

Banc of America Funding Corporation
Residential Mortgage Pass-Through Certificates
Series 2008-1

Distribution Date: 25-Jun-08
Expense and Indemnification Detail

No Expenses / Indemnification Amounts for the Current Period

<u>Description</u>	<u>Amount</u>
--------------------	---------------