



135 S. LaSalle Street, Suite 1625
Chicago, IL 60603
USA

J.P. Morgan Chase Commercial Mortgage Securities Corp.
Commercial Mortgage Pass-Through Certificates
Series 2007-LDP12

Statement Date: 15-Nov-07
Payment Date: 15-Nov-07
Prior Payment: 15-Oct-07
Next Payment: 17-Dec-07
Record Date: 31-Oct-07

Administrator:

Laura Kocha-Chaddha 312.904.0648
laura.kocha.chaddha@abnamro.com

ABN AMRO Acct: 725003.1
Reporting Package Table of Contents

Analyst:

Maggie Foiles 312.992.5417
Maggie.Foiles@abnamro.com

Issue Id:	JP7LDP12
Monthly Data File Name:	JP7LDP12_200711_3.ZIP
Statements to Certificateholders	Page 2-3
Cash Reconciliation Summary	Page 4-6
Bond Interest Reconciliation	Page 7-8
Bond Interest Reconciliation	Page 9-10
Bond Principal Reconciliation	Page 11-12
Shortfall Summary Report	Page 13
Rating Information	Page 14-15
Asset-Backed Facts ~ 15 Month Loan Status Summary	Page 16-18
Delinquent Loan Detail	Page 19
Historical Collateral Prepayment	Page 20
Mortgage Loan Characteristics	Page 21-23
Loan Level Detail	Page 24-31
Appraisal Reduction Detail	Page 32
Specially Serviced (Part I) - Loan Detail	Page 33
Specially Serviced (Part II) - Servicer Comments	Page 34
Modified Loan Detail	Page 35
Summary of Loan Maturity Extensions	Page 36
Defeased Loans	Page 37
Realized Loss Detail	Page 38
Collateral Realized Loss	Page 39
Historical REO Report	Page 40
Material Breaches Detail	Page 41
Other Related Information	Page 42
Closing Date:	30-Aug-2007
First Payment Date:	17-Sep-2007
Rated Final Payment Date:	15-Feb-2051
Determination Date:	8-Nov-2007
Trust Collection Period	
10/10/2007 - 11/8/2007	

Parties to the Transaction

Depositor: J.P. Morgan Chase Commercial Mortgage Securities Corp.
Master Servicer: Wells Fargo Bank Minnesota, N.A./Wells Fargo Bank, National Association
Mortgage Loan Seller: JPMorgan Chase Bank, N.A./Natixis Real Estate Capital Inc./Nomura Credit & Capital, Inc./UBS Real Estate Securities Inc.
Rating Agency: Fitch Ratings/Moody's Investors Service/Standard & Poor's
Special Servicer: J.E. Robert Company, Inc.
Underwriter: J.P. Morgan Securities Inc./Natixis Securities North America Inc./UBS Securities LLC

Information is available for this issue from the following sources

LaSalle Web Site	www.etrustee.net
Servicer Web Site	http://www.ctslink.com/index.jsp,www.wellsfargo.com/cms
LaSalle Factor Line	800.246.5761



J.P. Morgan Chase Commercial Mortgage Securities Corp.
Commercial Mortgage Pass-Through Certificates
Series 2007-LDP12

Statement Date: 15-Nov-07
 Payment Date: 15-Nov-07
 Prior Payment: 15-Oct-07
 Next Payment: 17-Dec-07
 Record Date: 31-Oct-07

WAC: 6.284836%
 WAMM: 100

UPPER REMIC
ABN AMRO Acct: 725003.1

Class	Original Face Value (1)	Opening Balance	Principal Payment	Principal Adj. or Loss	Negative Amortization	Closing Balance	Interest Payment (2)	Interest Adjustment	Pass-Through Rate
CUSIP		Per \$ 1000	Per \$ 1000	Per \$ 1000	Per \$ 1000	Per \$ 1000	Per \$ 1000	Per \$ 1000	Next Rate(3)
A-1 46632HAA9	19,008,000.00	18,492,045.28 972.855917508	259,929.34 13.674733796	0.00 0.000000000	0.00 0.000000000	18,232,115.94 959.181183712	88,422.80 4.651872896	0.00 0.000000000	5.7380000000% Fixed
A-2 46632HAB7	444,899,000.00	444,899,000.00 1000.000000000	0.00 0.000000000	0.00 0.000000000	0.00 0.000000000	444,899,000.00 1000.000000000	2,160,355.39 4.855833324	0.00 0.000000000	5.8270000000% Fixed
A-3 46632HAC5	346,187,000.00	346,187,000.00 1000.000000000	0.00 0.000000000	0.00 0.000000000	0.00 0.000000000	346,187,000.00 1000.000000000	1,785,404.01 5.157339848	0.00 0.000000000	6.1888078299% 5.9906283769%
A-4 46632HAD3	601,693,000.00	601,693,000.00 1000.000000000	0.00 0.000000000	0.00 0.000000000	0.00 0.000000000	601,693,000.00 1000.000000000	2,949,298.52 4.901666664	0.00 0.000000000	5.8820000000% 5.8820000000%
A-SB 46632HAF8	54,181,000.00	54,181,000.00 1000.000000000	0.00 0.000000000	0.00 0.000000000	0.00 0.000000000	54,181,000.00 1000.000000000	263,364.81 4.860833318	0.00 0.000000000	5.8330000000% 5.8330000000%
A-1A 46632HAG6	287,299,000.00	287,252,187.01 999.837058291	21,460.03 0.074695805	0.00 0.000000000	0.00 0.000000000	287,230,726.98 999.762362486	1,400,354.41 4.874205653	0.00 0.000000000	5.8500000000% 5.8500000000%
A-M 46632HAJ0	250,467,000.00	250,467,000.00 1000.000000000	0.00 0.000000000	0.00 0.000000000	0.00 0.000000000	250,467,000.00 1000.000000000	1,306,771.46 5.217339849	0.00 0.000000000	6.2608078299% 6.0626283769%
A-J 46632HAL5	197,242,000.00	197,242,000.00 1000.000000000	0.00 0.000000000	0.00 0.000000000	0.00 0.000000000	197,242,000.00 1000.000000000	1,029,078.55 5.217339867	0.00 0.000000000	6.2608078299% 6.0626283769%
B 46632HAM3	21,916,000.00	21,916,000.00 1000.000000000	0.00 0.000000000	0.00 0.000000000	0.00 0.000000000	21,916,000.00 1000.000000000	114,343.22 5.217339843	0.00 0.000000000	6.2608078299% 6.0626283769%
C 46632HAN1	28,178,000.00	28,178,000.00 1000.000000000	0.00 0.000000000	0.00 0.000000000	0.00 0.000000000	28,178,000.00 1000.000000000	147,014.20 5.217339769	0.00 0.000000000	6.2608078299% 6.0626283769%
D 46632HAP6	21,916,000.00	21,916,000.00 1000.000000000	0.00 0.000000000	0.00 0.000000000	0.00 0.000000000	21,916,000.00 1000.000000000	114,343.22 5.217339843	0.00 0.000000000	6.2608078299% 6.0626283769%
E 46632HAQ4	12,523,000.00	12,523,000.00 1000.000000000	0.00 0.000000000	0.00 0.000000000	0.00 0.000000000	12,523,000.00 1000.000000000	65,336.75 5.217340094	0.00 0.000000000	6.2608078299% 6.0626283769%
F 46632HAR2	25,047,000.00	25,047,000.00 1000.000000000	0.00 0.000000000	0.00 0.000000000	0.00 0.000000000	25,047,000.00 1000.000000000	130,678.71 5.217339801	0.00 0.000000000	6.2608078299% 6.0626283769%
G 46632HAS0/U4817PAA4	28,177,000.00	28,177,000.00 1000.000000000	0.00 0.000000000	0.00 0.000000000	0.00 0.000000000	28,177,000.00 1000.000000000	147,008.99 5.217340029	0.00 0.000000000	6.2608078299% 6.0626283769%
H 46632HAU5/U4817PAB2	28,178,000.00	28,178,000.00 1000.000000000	0.00 0.000000000	0.00 0.000000000	0.00 0.000000000	28,178,000.00 1000.000000000	147,014.20 5.217339769	0.00 0.000000000	6.2608078299% 6.0626283769%
J 46632HAW1/U4817PAC0	28,177,000.00	28,177,000.00 1000.000000000	0.00 0.000000000	0.00 0.000000000	0.00 0.000000000	28,177,000.00 1000.000000000	147,008.99 5.217340029	0.00 0.000000000	6.2608078299% 6.0626283769%
K 46632HAY7/U4817PAD8	28,178,000.00	28,178,000.00 1000.000000000	0.00 0.000000000	0.00 0.000000000	0.00 0.000000000	28,178,000.00 1000.000000000	147,014.20 5.217339769	0.00 0.000000000	6.2608078299% 6.0626283769%

Notes: (1) N denotes notional balance not included in total (2) Accrued Interest Plus/Minus Interest Adjustment Minus Deferred Interest equals Interest Payment (3) Estimated. * Denotes Controlling Class



J.P. Morgan Chase Commercial Mortgage Securities Corp.
Commercial Mortgage Pass-Through Certificates
Series 2007-LDP12

Statement Date: 15-Nov-07
 Payment Date: 15-Nov-07
 Prior Payment: 15-Oct-07
 Next Payment: 17-Dec-07
 Record Date: 31-Oct-07

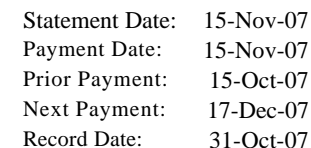
WAC: 6.284836%
 WAMM: 100

UPPER REMIC
ABN AMRO Acct: 725003.1

Class	Original Face Value (1)	Opening Balance	Principal Payment	Principal Adj. or Loss	Negative Amortization	Closing Balance	Interest Payment (2)	Interest Adjustment	Pass-Through Rate
CUSIP		Per \$ 1000	Per \$ 1000	Per \$ 1000	Per \$ 1000	Per \$ 1000	Per \$ 1000	Per \$ 1000	Next Rate(3)
L 46632HBA8/U4817PAE6	9,392,000.00	9,392,000.00 1000.000000000	0.00 0.000000000	0.00 0.000000000	0.00 0.000000000	9,392,000.00 1000.000000000	40,111.67 4.270833688	0.00 0.000000000	5.1250000000% 5.1250000000%
M 46632HBC4/U4817PAF3	9,393,000.00	9,393,000.00 1000.000000000	0.00 0.000000000	0.00 0.000000000	0.00 0.000000000	9,393,000.00 1000.000000000	40,115.94 4.270833599	0.00 0.000000000	5.1250000000% 5.1250000000%
N 46632HBE0/U4817PAG1	6,261,000.00	6,261,000.00 1000.000000000	0.00 0.000000000	0.00 0.000000000	0.00 0.000000000	6,261,000.00 1000.000000000	26,739.69 4.270833733	0.00 0.000000000	5.1250000000% 5.1250000000%
P 46632HBG5/U4817PAH9	6,262,000.00	6,262,000.00 1000.000000000	0.00 0.000000000	0.00 0.000000000	0.00 0.000000000	6,262,000.00 1000.000000000	26,743.96 4.270833599	0.00 0.000000000	5.1250000000% 5.1250000000%
Q 46632HBJ9/U4817PAJ5	6,262,000.00	6,262,000.00 1000.000000000	0.00 0.000000000	0.00 0.000000000	0.00 0.000000000	6,262,000.00 1000.000000000	26,743.96 4.270833599	0.00 0.000000000	5.1250000000% 5.1250000000%
T 46632HBL4/U4817PAK2	3,131,000.00	3,131,000.00 1000.000000000	0.00 0.000000000	0.00 0.000000000	0.00 0.000000000	3,131,000.00 1000.000000000	13,371.98 4.270833599	0.00 0.000000000	5.1250000000% 5.1250000000%
NR 46632HBN0/U4817PAL0	40,700,937.00	40,700,937.00 1000.000000000	0.00 0.000000000	0.00 0.000000000	0.00 0.000000000	40,700,937.00 1000.000000000	173,826.91 4.270833126	(0.01) (0.000000246)	5.1250000000% 5.1250000000%
X 46632HAH4	2,504,667,937.20	2,504,105,169.48 999.775312443	0.00 0.000000000	0.00 0.000000000	0.00 0.000000000	2,503,823,780.11 999.662966465	574,301.17 0.229292339	0.00 0.000000000	0.2752126424% 0.1574381764%
R 9ABSDP510	0.00	0.00 0.000000000	0.00 0.000000000	0.00 0.000000000	0.00 0.000000000	0.00 0.000000000	0.00 0.000000000	0.00 0.000000000	N/A
LR 9ABSDP528	0.00	0.00 0.000000000	0.00 0.000000000	0.00 0.000000000	0.00 0.000000000	0.00 0.000000000	0.00 0.000000000	0.00 0.000000000	N/A
S 9ABSDP502	0.00	0.00 0.000000000	0.00 0.000000000	0.00 0.000000000	0.00 0.000000000	0.00 0.000000000	0.00 0.000000000	0.00 0.000000000	N/A
Total	2,504,667,937.00	2,504,105,169.29	281,389.37	0.00	0.00	2,503,823,779.92	13,064,767.71	(0.01)	

Total P&I Payment	13,346,157.08
-------------------	---------------

Notes: (1) N denotes notional balance not included in total (2) Accrued Interest Plus/Minus Interest Adjustment Minus Deferred Interest equals Interest Payment (3) Estimated. * Denotes Controlling Class



Cash Reconciliation Summary

Page 4 of 42

J.P. Morgan Chase Commercial Mortgage Securities Corp.
Commercial Mortgage Pass-Through Certificates
Series 2007-LDP12

Statement Date: 15-Nov-07
Payment Date: 15-Nov-07
Prior Payment: 15-Oct-07
Next Payment: 17-Dec-07
Record Date: 31-Oct-07

ABN AMRO Acct: 725003.1

Cash Reconciliation Summary Loan Group I

Interest Summary	
Current Scheduled Interest	10,114,069.32
Less Deferred Interest	0.00
Less PPIS Reducing Scheduled Int	0.00
Plus Gross Advance Interest	1,506,297.50
Less ASER Interest Adv Reduction	0.00
Less Other Interest Not Advanced	0.00
Less Other Adjustment	0.00
Total	11,620,366.82
Unscheduled Interest:	
Prepayment Penalties	0.00
Yield Maintenance Penalties	0.00
Other Interest Proceeds	0.00
Total	0.00

Less Fee Paid To Servicer	(37,127.54)
Less Fee Strips Paid by Servicer	0.00

Less Fees & Expenses Paid By/To Servicer	
Special Servicing Fees	0.00
Workout Fees	0.00
Liquidation Fees	0.00
Interest Due Serv on Advances	0.00
Non Recoverable Advances	0.00
Misc. Fees & Expenses	0.00
Total Unscheduled Fees & Expenses	0.00

Total Interest Due Trust	11,583,239.28
---------------------------------	----------------------

Less Fees & Expenses Paid By/To Trust	
Trustee Fee	(1,469.15)
Fee Strips	0.00
Misc. Fees	0.00
Interest Reserve Withholding	0.00
Plus Interest Reserve Deposit	0.00
Total	(1,469.15)
Total Interest Due Certs	11,581,770.13

Principal Summary	
Scheduled Principal:	
Current Scheduled Principal	215,743.00
Advanced Scheduled Principal	44,186.34
Scheduled Principal	259,929.34
Unscheduled Principal:	
Curtailments	0.00
Prepayments in Full	0.00
Liquidation Proceeds	0.00
Repurchase Proceeds	0.00
Other Principal Proceeds	0.00
Total Unscheduled Principal	0.00
Remittance Principal	259,929.34

Remittance P&I Due Trust	11,843,168.62
-------------------------------------	----------------------

Remittance P&I Due Certs	11,841,699.47
-------------------------------------	----------------------

Pool Balance Summary		
	Balance	Count
Beginning Pool	2,216,852,474.88	131
Scheduled Principal	259,929.34	0
Unscheduled Principal	0.00	0
Deferred Interest	0.00	
Liquidations	0.00	0
Repurchases	0.00	0
Ending Pool	2,216,592,545.54	131

Non-P&I Servicing Advance Summary	
	Amount
Prior Outstanding	0.00
Plus Current Period	0.00
Less Recovered	0.00
Less Non Recovered	0.00
Ending Outstanding	0.00

Servicing Fee Summary	
Current Servicing Fees	37,127.54
Plus Fees Advanced for PPIS	0.00
Less Reduction for PPIS	0.00
Plus Delinquent Servicing Fees	5,845.81
Total Servicing Fees	42,973.35

Cumulative Prepayment Consideration Received	
Prepayment Premiums	0.00
Yield Maintenance	0.00
Other Interest	0.00

Interest Reserve Account	
Deposits/(Withdrawals)	0.00
Ending Balance	0.00

PPIS Summary	
Gross PPIS	0.00
Reduced by PPIE	0.00
Reduced by Shortfalls in Fees	0.00
Reduced by Other Amounts	0.00
PPIS Reducing Scheduled Interest	0.00
PPIS Reducing Servicing Fee	0.00
PPIS Due Certificate	0.00

Advance Summary (Advance Made by Servicer)		
	Principal	Interest
Prior Outstanding	13,785.00	2,725,583.07
Plus Current Period	44,186.34	1,506,297.50
Less Recovered	(13,785.00)	(2,725,583.07)
Less Non Recovered	0.00	0.00
Ending Outstanding	44,186.34	1,506,297.50

J.P. Morgan Chase Commercial Mortgage Securities Corp.
Commercial Mortgage Pass-Through Certificates
Series 2007-LDP12

Statement Date: 15-Nov-07
Payment Date: 15-Nov-07
Prior Payment: 15-Oct-07
Next Payment: 17-Dec-07
Record Date: 31-Oct-07

ABN AMRO Acct: 725003.1
Bond Interest Reconciliation Detail

Class	Accrual		Opening Balance	Pass-Through Rate	Accrued Certificate Interest	Total Interest Additions	Total Interest Deductions	Distributable Certificate Interest	Interest Payment Amount	Current Period Shortfall Recovery	Remaining Outstanding Interest Shortfalls	Credit Support	
	Method	Days										Original	Current (1)
A-1	30/360	30	18,492,045.28	5.738000%	88,422.80	0.00	0.00	88,422.80	88,422.80	0.00	0.00	30.00%	30.01%
A-2	30/360	30	444,899,000.00	5.827000%	2,160,355.39	0.00	0.00	2,160,355.39	2,160,355.39	0.00	0.00	30.00%	30.01%
A-3	30/360	30	346,187,000.00	6.188808%	1,785,404.01	0.00	0.00	1,785,404.01	1,785,404.01	0.00	0.00	30.00%	30.01%
A-4	30/360	30	601,693,000.00	5.882000%	2,949,298.52	0.00	0.00	2,949,298.52	2,949,298.52	0.00	0.00	30.00%	30.01%
A-SB	30/360	30	54,181,000.00	5.833000%	263,364.81	0.00	0.00	263,364.81	263,364.81	0.00	0.00	30.00%	30.01%
A-1A	30/360	30	287,252,187.01	5.850000%	1,400,354.41	0.00	0.00	1,400,354.41	1,400,354.41	0.00	0.00	30.00%	30.01%
A-M	30/360	30	250,467,000.00	6.260808%	1,306,771.46	0.00	0.00	1,306,771.46	1,306,771.46	0.00	0.00	20.00%	20.01%
A-J	30/360	30	197,242,000.00	6.260808%	1,029,078.55	0.00	0.00	1,029,078.55	1,029,078.55	0.00	0.00	12.13%	12.13%
B	30/360	30	21,916,000.00	6.260808%	114,343.22	0.00	0.00	114,343.22	114,343.22	0.00	0.00	11.25%	11.25%
C	30/360	30	28,178,000.00	6.260808%	147,014.20	0.00	0.00	147,014.20	147,014.20	0.00	0.00	10.13%	10.13%
D	30/360	30	21,916,000.00	6.260808%	114,343.22	0.00	0.00	114,343.22	114,343.22	0.00	0.00	9.25%	9.25%
E	30/360	30	12,523,000.00	6.260808%	65,336.75	0.00	0.00	65,336.75	65,336.75	0.00	0.00	8.75%	8.75%
F	30/360	30	25,047,000.00	6.260808%	130,678.71	0.00	0.00	130,678.71	130,678.71	0.00	0.00	7.75%	7.75%
G	30/360	30	28,177,000.00	6.260808%	147,008.99	0.00	0.00	147,008.99	147,008.99	0.00	0.00	6.63%	6.63%
H	30/360	30	28,178,000.00	6.260808%	147,014.20	0.00	0.00	147,014.20	147,014.20	0.00	0.00	5.50%	5.50%
J	30/360	30	28,177,000.00	6.260808%	147,008.99	0.00	0.00	147,008.99	147,008.99	0.00	0.00	4.38%	4.38%
K	30/360	30	28,178,000.00	6.260808%	147,014.20	0.00	0.00	147,014.20	147,014.20	0.00	0.00	3.25%	3.25%
L	30/360	30	9,392,000.00	5.125000%	40,111.67	0.00	0.00	40,111.67	40,111.67	0.00	0.00	2.88%	2.88%
M	30/360	30	9,393,000.00	5.125000%	40,115.94	0.00	0.00	40,115.94	40,115.94	0.00	0.00	2.50%	2.50%
N	30/360	30	6,261,000.00	5.125000%	26,739.69	0.00	0.00	26,739.69	26,739.69	0.00	0.00	2.25%	2.25%
P	30/360	30	6,262,000.00	5.125000%	26,743.96	0.00	0.00	26,743.96	26,743.96	0.00	0.00	2.00%	2.00%
Q	30/360	30	6,262,000.00	5.125000%	26,743.96	0.00	0.00	26,743.96	26,743.96	0.00	0.00	1.75%	1.75%
T	30/360	30	3,131,000.00	5.125000%	13,371.98	0.00	0.00	13,371.98	13,371.98	0.00	0.00	1.63%	1.63%
NR	30/360	30	40,700,937.00	5.125000%	173,826.92	0.00	0.00	173,826.91	173,826.91	-0.01	0.01	0.00%	0.00%
X	30/360	30	2,504,105,169.48	0.275213%	574,301.17	0.00	0.00	574,301.17	574,301.17	0.00	0.00	NA	NA

(1) Determined as follows: (A) the ending balance of all the classes less (B) the sum of (i) the ending balance of the class and (ii) the ending balance of all classes which are not subordinate to the class divided by (A).

**J.P. Morgan Chase Commercial Mortgage Securities Corp.
Commercial Mortgage Pass-Through Certificates
Series 2007-LDP12**

Statement Date: 15-Nov-07
Payment Date: 15-Nov-07
Prior Payment: 15-Oct-07
Next Payment: 17-Dec-07
Record Date: 31-Oct-07

**ABN AMRO Acct: 725003.1
Bond Interest Reconciliation Detail**

Class	Accrual		Opening Balance	Pass-Through Rate	Accrued Certificate Interest	Total Interest Additions	Total Interest Deductions	Distributable Certificate Interest	Interest Payment Amount	Current Period Shortfall Recovery	Remaining Outstanding Interest Shortfalls	Credit Support	
	Method	Days										Original	Current (1)
R			0.00	0.000000%	0.00	0.00	0.00	0.00	0.00	0.00	0.00	NA	NA
LR			0.00	0.000000%	0.00	0.00	0.00	0.00	0.00	0.00	0.00	NA	NA
S			0.00	0.000000%	0.00	0.00	0.00	0.00	0.00	0.00	0.00	NA	NA
					13,064,767.72	0.00	0.00	13,064,767.71	13,064,767.71	-0.01	0.01		

(1) Determined as follows: (A) the ending balance of all the classes less (B) the sum of (i) the ending balance of the class and (ii) the ending balance of all classes which are not subordinate to the class divided by (A).

J.P. Morgan Chase Commercial Mortgage Securities Corp.
Commercial Mortgage Pass-Through Certificates
Series 2007-LDP12

Statement Date: 15-Nov-07
Payment Date: 15-Nov-07
Prior Payment: 15-Oct-07
Next Payment: 17-Dec-07
Record Date: 31-Oct-07

ABN AMRO Acct: 725003.1
Bond Interest Reconciliation Detail

Class	Prior Interest Due Date	Current Interest Due Date	Additions					Deductions			Distributable Certificate Interest	Interest Payment Amount
			Prior Interest Shortfall Due	Interest Accrual on Prior Shortfall	Prepayment Premiums	Yield Maintenance	Other Interest Proceeds (1)	Allocable PPIS	Deferred & Accretion Interest	Interest Loss Expense		
A-1	1-Oct-2007	1-Nov-2007	0.00	0.00	0.00	0.00	0.00	0.00	0.00	0.00	88,422.80	88,422.80
A-2	1-Oct-2007	1-Nov-2007	0.00	0.00	0.00	0.00	0.00	0.00	0.00	0.00	2,160,355.39	2,160,355.39
A-3	1-Oct-2007	1-Nov-2007	0.00	0.00	0.00	0.00	0.00	0.00	0.00	0.00	1,785,404.01	1,785,404.01
A-4	1-Oct-2007	1-Nov-2007	0.00	0.00	0.00	0.00	0.00	0.00	0.00	0.00	2,949,298.52	2,949,298.52
A-SB	1-Oct-2007	1-Nov-2007	0.00	0.00	0.00	0.00	0.00	0.00	0.00	0.00	263,364.81	263,364.81
A-1A	1-Oct-2007	1-Nov-2007	0.00	0.00	0.00	0.00	0.00	0.00	0.00	0.00	1,400,354.41	1,400,354.41
A-M	1-Oct-2007	1-Nov-2007	0.00	0.00	0.00	0.00	0.00	0.00	0.00	0.00	1,306,771.46	1,306,771.46
A-J	1-Oct-2007	1-Nov-2007	0.00	0.00	0.00	0.00	0.00	0.00	0.00	0.00	1,029,078.55	1,029,078.55
B	1-Oct-2007	1-Nov-2007	0.00	0.00	0.00	0.00	0.00	0.00	0.00	0.00	114,343.22	114,343.22
C	1-Oct-2007	1-Nov-2007	0.00	0.00	0.00	0.00	0.00	0.00	0.00	0.00	147,014.20	147,014.20
D	1-Oct-2007	1-Nov-2007	0.00	0.00	0.00	0.00	0.00	0.00	0.00	0.00	114,343.22	114,343.22
E	1-Oct-2007	1-Nov-2007	0.00	0.00	0.00	0.00	0.00	0.00	0.00	0.00	65,336.75	65,336.75
F	1-Oct-2007	1-Nov-2007	0.00	0.00	0.00	0.00	0.00	0.00	0.00	0.00	130,678.71	130,678.71
G	1-Oct-2007	1-Nov-2007	0.00	0.00	0.00	0.00	0.00	0.00	0.00	0.00	147,008.99	147,008.99
H	1-Oct-2007	1-Nov-2007	0.00	0.00	0.00	0.00	0.00	0.00	0.00	0.00	147,014.20	147,014.20
J	1-Oct-2007	1-Nov-2007	0.00	0.00	0.00	0.00	0.00	0.00	0.00	0.00	147,008.99	147,008.99
K	1-Oct-2007	1-Nov-2007	0.00	0.00	0.00	0.00	0.00	0.00	0.00	0.00	147,014.20	147,014.20
L	1-Oct-2007	1-Nov-2007	0.00	0.00	0.00	0.00	0.00	0.00	0.00	0.00	40,111.67	40,111.67
M	1-Oct-2007	1-Nov-2007	0.00	0.00	0.00	0.00	0.00	0.00	0.00	0.00	40,115.94	40,115.94
N	1-Oct-2007	1-Nov-2007	0.00	0.00	0.00	0.00	0.00	0.00	0.00	0.00	26,739.69	26,739.69
P	1-Oct-2007	1-Nov-2007	0.00	0.00	0.00	0.00	0.00	0.00	0.00	0.00	26,743.96	26,743.96
Q	1-Oct-2007	1-Nov-2007	0.00	0.00	0.00	0.00	0.00	0.00	0.00	0.00	26,743.96	26,743.96
T	1-Oct-2007	1-Nov-2007	0.00	0.00	0.00	0.00	0.00	0.00	0.00	0.00	13,371.98	13,371.98
NR	1-Oct-2007	1-Nov-2007	0.00	0.00	0.00	0.00	0.00	0.00	0.00	0.00	173,826.91	173,826.91
X	1-Oct-2007	1-Nov-2007	0.00	0.00	0.00	0.00	0.00	0.00	0.00	0.00	574,301.17	574,301.17

(1) Other Interest Proceeds are additional interest amounts specifically allocated to the bond(s) and used in determining the Bondholder's Distributable Interest.

**J.P. Morgan Chase Commercial Mortgage Securities Corp.
Commercial Mortgage Pass-Through Certificates
Series 2007-LDP12**

Statement Date: 15-Nov-07
Payment Date: 15-Nov-07
Prior Payment: 15-Oct-07
Next Payment: 17-Dec-07
Record Date: 31-Oct-07

**ABN AMRO Acct: 725003.1
Bond Interest Reconciliation Detail**

Class	Prior Interest Due Date	Current Interest Due Date	Additions					Deductions			Distributable Certificate Interest	Interest Payment Amount
			Prior Interest Shortfall Due	Interest Accrual on Prior Shortfall	Prepayment Premiums	Yield Maintenance	Other Interest Proceeds (1)	Allocable PPIS	Deferred & Accretion Interest	Interest Loss Expense		
R	1-Oct-2007	1-Nov-2007	0.00	0.00	0.00	0.00	0.00	0.00	0.00	0.00	0.00	0.00
LR	1-Oct-2007	1-Nov-2007	0.00	0.00	0.00	0.00	0.00	0.00	0.00	0.00	0.00	0.00
S	1-Oct-2007	1-Nov-2007	0.00	0.00	0.00	0.00	0.00	0.00	0.00	0.00	0.00	0.00
			0.00	0.00	0.00	0.00	0.00	0.00	0.00	0.00	13,064,767.71	13,064,767.71

(1) Other Interest Proceeds are additional interest amounts specifically allocated to the bond(s) and used in determining the Bondholder's Distributable Interest.

J.P. Morgan Chase Commercial Mortgage Securities Corp.
Commercial Mortgage Pass-Through Certificates
Series 2007-LDP12

Statement Date: 15-Nov-07
 Payment Date: 15-Nov-07
 Prior Payment: 15-Oct-07
 Next Payment: 17-Dec-07
 Record Date: 31-Oct-07

ABN AMRO Acct: 725003.1
Bond Principal Reconciliation

Class	Original Class Balance	Beginning Class Balance	Additions				Losses			Ending Class Balance	Rated Final Maturity	Credit Support	
			Scheduled Principal Payment	Unscheduled Principal Payment	Extra Principal Payment Amt	Prior Loss Reimburs.	Current Losses	Cumulative Losses	Interest on Losses			Original	Current
A-1	19,008,000.00	18,492,045.28	259,929.34	0.00	0.00	0.00	0.00	0.00	0.00	18,232,115.94	2/15/2051	30.00%	30.01%
A-2	444,899,000.00	444,899,000.00	0.00	0.00	0.00	0.00	0.00	0.00	0.00	444,899,000.00	2/15/2051	30.00%	30.01%
A-3	346,187,000.00	346,187,000.00	0.00	0.00	0.00	0.00	0.00	0.00	0.00	346,187,000.00	2/15/2051	30.00%	30.01%
A-4	601,693,000.00	601,693,000.00	0.00	0.00	0.00	0.00	0.00	0.00	0.00	601,693,000.00	2/15/2051	30.00%	30.01%
A-SB	54,181,000.00	54,181,000.00	0.00	0.00	0.00	0.00	0.00	0.00	0.00	54,181,000.00	2/15/2051	30.00%	30.01%
A-1A	287,299,000.00	287,252,187.01	21,460.03	0.00	0.00	0.00	0.00	0.00	0.00	287,230,726.98	2/15/2051	30.00%	30.01%
A-M	250,467,000.00	250,467,000.00	0.00	0.00	0.00	0.00	0.00	0.00	0.00	250,467,000.00	2/15/2051	20.00%	20.01%
A-J	197,242,000.00	197,242,000.00	0.00	0.00	0.00	0.00	0.00	0.00	0.00	197,242,000.00	2/15/2051	12.13%	12.13%
B	21,916,000.00	21,916,000.00	0.00	0.00	0.00	0.00	0.00	0.00	0.00	21,916,000.00	2/15/2051	11.25%	11.25%
C	28,178,000.00	28,178,000.00	0.00	0.00	0.00	0.00	0.00	0.00	0.00	28,178,000.00	2/15/2051	10.13%	10.13%
D	21,916,000.00	21,916,000.00	0.00	0.00	0.00	0.00	0.00	0.00	0.00	21,916,000.00	2/15/2051	9.25%	9.25%
E	12,523,000.00	12,523,000.00	0.00	0.00	0.00	0.00	0.00	0.00	0.00	12,523,000.00	2/15/2051	8.75%	8.75%
F	25,047,000.00	25,047,000.00	0.00	0.00	0.00	0.00	0.00	0.00	0.00	25,047,000.00	2/15/2051	7.75%	7.75%
G	28,177,000.00	28,177,000.00	0.00	0.00	0.00	0.00	0.00	0.00	0.00	28,177,000.00	2/15/2051	6.63%	6.63%
H	28,178,000.00	28,178,000.00	0.00	0.00	0.00	0.00	0.00	0.00	0.00	28,178,000.00	2/15/2051	5.50%	5.50%
J	28,177,000.00	28,177,000.00	0.00	0.00	0.00	0.00	0.00	0.00	0.00	28,177,000.00	2/15/2051	4.38%	4.38%
K	28,178,000.00	28,178,000.00	0.00	0.00	0.00	0.00	0.00	0.00	0.00	28,178,000.00	2/15/2051	3.25%	3.25%
L	9,392,000.00	9,392,000.00	0.00	0.00	0.00	0.00	0.00	0.00	0.00	9,392,000.00	2/15/2051	2.88%	2.88%
M	9,393,000.00	9,393,000.00	0.00	0.00	0.00	0.00	0.00	0.00	0.00	9,393,000.00	2/15/2051	2.50%	2.50%
N	6,261,000.00	6,261,000.00	0.00	0.00	0.00	0.00	0.00	0.00	0.00	6,261,000.00	2/15/2051	2.25%	2.25%
P	6,262,000.00	6,262,000.00	0.00	0.00	0.00	0.00	0.00	0.00	0.00	6,262,000.00	2/15/2051	2.00%	2.00%
Q	6,262,000.00	6,262,000.00	0.00	0.00	0.00	0.00	0.00	0.00	0.00	6,262,000.00	2/15/2051	1.75%	1.75%
T	3,131,000.00	3,131,000.00	0.00	0.00	0.00	0.00	0.00	0.00	0.00	3,131,000.00	2/15/2051	1.63%	1.63%

Statement Date:	15-Nov-07
Payment Date:	15-Nov-07
Prior Payment:	15-Oct-07
Next Payment:	17-Dec-07
Record Date:	31-Oct-07

ABN AMRO Acct: 725003.1
Bond Principal Reconciliation

[illegible]

**J.P. Morgan Chase Commercial Mortgage Securities Corp.
Commercial Mortgage Pass-Through Certificates
Series 2007-LDP12**

Statement Date 15-Nov-07
Payment Date: 15-Nov-07
Prior Payment: 15-Oct-07
Next Payment: 17-Dec-07
Record Date: 31-Oct-07

**ABN AMRO Acct: 725003.1
Interest Adjustments Summary**

Shortfall Allocated to the Bonds:

Net Prepayment Int. Shortfalls Allocated to the Bonds	0.00
Special Servicing Fees	0.00
Workout Fees	0.00
Liquidation Fees	0.00
Legal Fees	0.00
Misc. Fees & Expenses Paid by/to Servicer	0.00
Interest Paid to Servicer on Outstanding Advances	0.00
ASER Interest Advance Reduction	0.00
Interest Not Advanced (Current Period)	0.00
Recoup of Prior Advances by Servicer	0.00
Servicing Fees Paid Servicer on Loans Not Advanced	0.00
Misc. Fees & Expenses Paid by Trust	0.00
Shortfall Due to Rate Modification	0.00
Other Interest Loss	0.00
Total Shortfall Allocated to the Bonds	0.00

Excess Allocated to the Bonds:

Other Interest Proceeds Due the Bonds	0.00
Prepayment Interest Excess Due the Bonds	0.00
Interest Income	0.00
Yield Maintenance Penalties Due the Bonds	0.00
Prepayment Penalties Due the Bonds	0.00
Recovered ASER Interest Due the Bonds	0.00
Recovered Interest Due the Bonds	0.00
ARD Excess Interest	0.00
Total Excess Allocated to the Bonds	0.00

Aggregate Interest Adjustment Allocated to the Bonds

Total Excess Allocated to the Bonds	0.00
Less Total Shortfall Allocated to the Bonds	0.00
Total Interest Adjustment to the Bonds	0.00

**J.P. Morgan Chase Commercial Mortgage Securities Corp.
Commercial Mortgage Pass-Through Certificates
Series 2007-LDP12**

Statement Date: 15-Nov-07
Payment Date: 15-Nov-07
Prior Payment: 15-Oct-07
Next Payment: 17-Dec-07
Record Date: 31-Oct-07

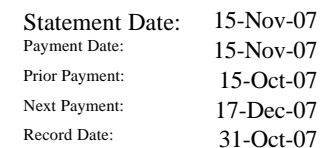
ABN AMRO Acct: 725003.1

Rating Information

		Original Ratings			Rating Change/Change Date(1)		
Class	CUSIP	Fitch	Moody's	S&P	Fitch	Moody's	S&P
A-1	46632HAA9	AAA	Aaa	AAA			
A-2	46632HAB7	AAA	Aaa	AAA			
A-3	46632HAC5	AAA	Aaa	AAA			
A-4	46632HAD3	AAA	Aaa	AAA			
A-SB	46632HAF8	AAA	Aaa	AAA			
A-1A	46632HAG6	AAA	Aaa	AAA			
A-M	46632HAJ0	AAA	Aaa	AAA			
A-J	46632HAL5	AAA	NR	AAA			
B	46632HAM3	AA+	NR	AA+			
C	46632HAN1	AA	NR	AA			
D	46632HAP6	AA-	NR	AA-			
E	46632HAQ4	A+	NR	A+			
F	46632HAR2	A	NR	A			
G	46632HAS0	A-	NR	A-			
H	46632HAU5	BBB+	NR	BBB+			
J	46632HAW1	BBB	NR	BBB			
K	46632HAY7	BBB-	NR	BBB-			
L	46632HBA8	BB+	NR	BB+			
M	46632HBC4	BB	NR	BB			
N	46632HBE0	BB-	NR	BB-			
P	46632HBG5	B+	NR	B+			
Q	46632HBJ9	B	NR	B			

NR - Designates that the class was not rated by the rating agency.

(1) Changed ratings provided on this report are based on information provided by the applicable rating agency via electronic transmission. It shall be understood that this transmission will generally have been provided to LaSalle within 30 days of the payment date listed on this statement. Because ratings may have changed during the 30 day window, or may not be being provided by the rating agency in an electronic format and therefore not being updated on this report, LaSalle recommends that investors obtain current rating information directly from the rating agency.



J.P. Morgan Chase Commercial Mortgage Securities Corp.
Commercial Mortgage Pass-Through Certificates
Series 2007-LDP12

Statement Date: 15-Nov-07
Payment Date: 15-Nov-07
Prior Payment: 15-Oct-07
Next Payment: 17-Dec-07
Record Date: 31-Oct-07

ABN AMRO Acct: 725003.1
Asset-Backed Facts ~ 15 Month Historical Loan Status Summary

Distribution Date	Delinquency Aging Categories										Special Event Categories (1)					
	Delinq 1 Month		Delinq 2 Months		Delinq 3+ Months		Foreclosure		REO		Modifications		Specially Serviced		Bankruptcy	
	#	Balance	#	Balance	#	Balance	#	Balance	#	Balance	#	Balance	#	Balance	#	Balance
11/15/2007	0	0.00	0	0.00	0	0	0	0.00	0	0.00	0	0.00	0	0.00	0	0.00
	0.00%	0.00%	0.00%	0.00%	0.00%	0.00%	0.00%	0.00%	0.00%	0.00%	0.00%	0.00%	0.00%	0.00%	0.00%	0.00%
10/15/2007	1	62,950,000.00	0	0.00	0	0	0	0.00	0	0.00	0	0.00	0	0.00	0	0.00
	0.61%	2.51%	0.00%	0.00%	0.00%	0.00%	0.00%	0.00%	0.00%	0.00%	0.00%	0.00%	0.00%	0.00%	0.00%	0.00%
9/17/2007	0	0.00	0	0.00	0	0	0	0.00	0	0.00	0	0.00	0	0.00	0	0.00
	0.00%	0.00%	0.00%	0.00%	0.00%	0.00%	0.00%	0.00%	0.00%	0.00%	0.00%	0.00%	0.00%	0.00%	0.00%	0.00%

(1) Note: Modification, Specially Serviced & Bankruptcy Totals are Included in the Appropriate Delinquency Aging Category

J.P. Morgan Chase Commercial Mortgage Securities Corp.
Commercial Mortgage Pass-Through Certificates
Series 2007-LDP12

Statement Date: 15-Nov-07
Payment Date: 15-Nov-07
Prior Payment: 15-Oct-07
Next Payment: 17-Dec-07
Record Date: 31-Oct-07

ABN AMRO Acct: 725003.1
Asset-Backed Facts ~ 15 Month Historical Loan Status Summary
Loan Group I

Distribution Date	Delinquency Aging Categories										Special Event Categories (1)					
	Delinq 1 Month		Delinq 2 Months		Delinq 3+ Months		Foreclosure		REO		Modifications		Specially Serviced		Bankruptcy	
	#	Balance	#	Balance	#	Balance	#	Balance	#	Balance	#	Balance	#	Balance	#	Balance
11/15/2007	0	0.00	0	0.00	0	0	0	0.00	0	0.00	0	0.00	0	0.00	0	0.00
	0.00%	0.00%	0.00%	0.00%	0.00%	0.00%	0.00%	0.00%	0.00%	0.00%	0.00%	0.00%	0.00%	0.00%	0.00%	0.00%
10/15/2007	1	62,950,000.00	0	0.00	0	0	0	0.00	0	0.00	0	0.00	0	0.00	0	0.00
	0.76%	2.84%	0.00%	0.00%	0.00%	0.00%	0.00%	0.00%	0.00%	0.00%	0.00%	0.00%	0.00%	0.00%	0.00%	0.00%
9/17/2007	0	0.00	0	0.00	0	0	0	0.00	0	0.00	0	0.00	0	0.00	0	0.00
	0.00%	0.00%	0.00%	0.00%	0.00%	0.00%	0.00%	0.00%	0.00%	0.00%	0.00%	0.00%	0.00%	0.00%	0.00%	0.00%

(1) Note: Modification, Specially Serviced & Bankruptcy Totals are Included in the Appropriate Delinquency Aging Category

J.P. Morgan Chase Commercial Mortgage Securities Corp.
Commercial Mortgage Pass-Through Certificates
Series 2007-LDP12

Statement Date: 15-Nov-07
Payment Date: 15-Nov-07
Prior Payment: 15-Oct-07
Next Payment: 17-Dec-07
Record Date: 31-Oct-07

ABN AMRO Acct: 725003.1
Asset-Backed Facts ~ 15 Month Historical Loan Status Summary
Loan Group II

Distribution Date	Delinquency Aging Categories										Special Event Categories (1)					
	Delinq 1 Month		Delinq 2 Months		Delinq 3+ Months		Foreclosure		REO		Modifications		Specially Serviced		Bankruptcy	
	#	Balance	#	Balance	#	Balance	#	Balance	#	Balance	#	Balance	#	Balance	#	Balance
11/15/2007	0	0.00	0	0.00	0	0	0	0.00	0	0.00	0	0.00	0	0.00	0	0.00
	0.00%	0.00%	0.00%	0.00%	0.00%	0.00%	0.00%	0.00%	0.00%	0.00%	0.00%	0.00%	0.00%	0.00%	0.00%	0.00%
10/15/2007	0	0.00	0	0.00	0	0	0	0.00	0	0.00	0	0.00	0	0.00	0	0.00
	0.00%	0.00%	0.00%	0.00%	0.00%	0.00%	0.00%	0.00%	0.00%	0.00%	0.00%	0.00%	0.00%	0.00%	0.00%	0.00%
9/17/2007	0	0.00	0	0.00	0	0	0	0.00	0	0.00	0	0.00	0	0.00	0	0.00
	0.00%	0.00%	0.00%	0.00%	0.00%	0.00%	0.00%	0.00%	0.00%	0.00%	0.00%	0.00%	0.00%	0.00%	0.00%	0.00%

(1) Note: Modification, Specially Serviced & Bankruptcy Totals are Included in the Appropriate Delinquency Aging Category

**J.P. Morgan Chase Commercial Mortgage Securities Corp.
Commercial Mortgage Pass-Through Certificates
Series 2007-LDP12**

Statement Date: 15-Nov-07
Payment Date: 15-Nov-07
Prior Payment: 15-Oct-07
Next Payment: 17-Dec-07
Record Date: 31-Oct-07

ABN AMRO Acct: 725003.1

Delinquent Loan Detail

Disclosure Control #	Paid Thru Date	Current P&I Advance	Outstanding P&I Advances**	Out. Property Protection Advances	Loan Status Code (1)	Special Servicer Transfer Date	Foreclosure Date	Bankruptcy Date	REO Date
2	1-Oct-07	749,166.67	749,166.67	0.00	B				
31	1-Oct-07	136,333.99	136,333.99	0.00	A				
33	1-Oct-07	106,612.45	106,612.45	0.00	B				
45	7-Oct-07	70,101.85	70,101.85	0.00	A				
6A	1-Oct-07	170,099.96	170,099.96	0.00	A				
6B	1-Oct-07	170,099.96	170,099.96	0.00	A				
87	1-Oct-07	41,774.05	41,774.05	0.00	A				
93	3-Oct-07	42,670.87	42,670.87	0.00	B				
98	11-Sep-07	37,228.34	37,228.34	0.00	B				
114	5-Oct-07	26,405.09	26,405.09	0.00	B				
143	7-Oct-07	9,638.57	9,638.57	0.00	B				
145	7-Oct-07	8,833.25	8,833.25	0.00	B				
146	7-Oct-07	8,808.09	8,808.09	0.00	B				
148	7-Oct-07	8,329.94	8,329.94	0.00	B				
149	7-Oct-07	8,204.11	8,204.11	0.00	B				
150	7-Oct-07	7,826.62	7,826.62	0.00	B				
151	7-Oct-07	7,776.28	7,776.28	0.00	B				
152	7-Oct-07	7,751.12	7,751.12	0.00	B				
153	7-Oct-07	7,423.96	7,423.96	0.00	B				
155	7-Oct-07	6,870.31	6,870.31	0.00	B				
156	7-Oct-07	6,568.31	6,568.31	0.00	B				
157	7-Oct-07	6,442.49	6,442.49	0.00	B				
158	5-Oct-07	7,938.45	7,938.45	0.00	B				
159	7-Oct-07	6,266.33	6,266.33	0.00	B				
161	7-Oct-07	5,863.68	5,863.68	0.00	B				
Total		1,665,034.74	1,665,034.74						
(1) :Legend : A. In Grace Period 1. Delinq. 1 month 3. Delinquent 3 + months 5. Non Performing Matured Balloon 9. REO B. Late Payment but < 1 month delinq. 2. Delinq. 2 months 4. Performing Matured Balloon 7. Foreclosure									

** Outstanding P&I Advances include the current period P&I Advances and may include Servicer Advances.



***J.P. Morgan Chase Commercial Mortgage Securities Corp.
Commercial Mortgage Pass-Through Certificates
Series 2007-LDP12***

Statement Date: 15-Nov-07
Payment Date: 15-Nov-07
Prior Payment: 15-Oct-07
Next Payment: 17-Dec-07
Record Date: 31-Oct-07

***ABN AMRO Acct: 725003.1
Historical Collateral Level Prepayment Report***

Disclosure Control #	Payoff Period	Initial Balance	Type	Payoff Amount	Penalty Amount	Prepayment Date	Maturity Date	Property Type	Geographic Location

Current
Cumulative

J.P. Morgan Chase Commercial Mortgage Securities Corp.
Commercial Mortgage Pass-Through Certificates
Series 2007-LDP12

Statement Date: 15-Nov-07
Payment Date: 15-Nov-07
Prior Payment: 15-Oct-07
Next Payment: 17-Dec-07
Record Date: 31-Oct-07

ABN AMRO Acct: 725003.1
Mortgage Loan Characteristics

Distribution of Principal Balances

Current Scheduled Balance	# of Loans	Scheduled Balance	% of Balance	Weighted Average		
				Term	Coupon	PFY DSCR
0 to 8,000,000	89	358,965,547	14.34%	117	6.12%	0.00
8,000,000 to 16,000,000	33	376,741,811	15.05%	107	6.09%	0.00
16,000,000 to 24,000,000	14	274,885,024	10.98%	100	6.07%	0.00
24,000,000 to 32,000,000	7	195,388,592	7.80%	85	6.12%	0.00
32,000,000 to 40,000,000	9	323,610,000	12.92%	101	6.15%	0.00
40,000,000 to 48,000,000	3	137,582,806	5.49%	116	6.02%	0.00
48,000,000 to 56,000,000	2	105,500,000	4.21%	52	6.53%	0.00
56,000,000 to 64,000,000	1	62,950,000	2.51%	116	6.02%	0.00
64,000,000 to 72,000,000	4	266,200,000	10.63%	76	5.96%	0.00
72,000,000 to 80,000,000	0	0	0.00%	0	0.00%	0.00
80,000,000 to 88,000,000	0	0	0.00%	0	0.00%	0.00
88,000,000 to 96,000,000	1	90,000,000	3.59%	116	5.90%	0.00
96,000,000 to 104,000,000	0	0	0.00%	0	0.00%	0.00
104,000,000 to 112,000,000	0	0	0.00%	0	0.00%	0.00
112,000,000 to 120,000,000	0	0	0.00%	0	0.00%	0.00
120,000,000 to 128,000,000	0	0	0.00%	0	0.00%	0.00
128,000,000 to 136,000,000	0	0	0.00%	0	0.00%	0.00
136,000,000 to 144,000,000	0	0	0.00%	0	0.00%	0.00
144,000,000 to 152,000,000	1	150,000,000	5.99%	80	5.82%	0.00
152,000,000 & Above	1	162,000,000	6.47%	117	6.23%	0.00
165 2,503,823,780 100.00%						

Average Schedule Balance 15,174,690
Maximum Schedule Balance 162,000,000
Minimum Schedule Balance 669,500

Distribution of Remaining Term (Fully Amortizing)

Fully Amortizing Mortgage Loans	# of Loans	Scheduled Balance	% of Balance	Weighted Average		
				Term	Coupon	PFY DSCR
0 to 100	1	34,155,000	1.36%	79	5.80%	0.00
101 to 200	0	0	0.00%	0	0.00%	0.00
201 to 300	0	0	0.00%	0	0.00%	0.00
301 to 400	0	0	0.00%	0	0.00%	0.00
401 & Above	0	0	0.00%	0	0.00%	0.00
1 34,155,000 1.36%						

Distribution of Mortgage Interest Rates

Current Mortgage Interest Rate	# of Loans	Scheduled Balance	% of Balance	Weighted Average		
				Term	Coupon	PFY DSCR
5.000% to 5.250%	0	0	0.00%	0	0.00%	0.00
5.251% to 5.500%	2	105,000,000	4.19%	115	5.40%	0.00
5.501% to 5.750%	19	226,596,545	9.05%	105	5.65%	0.00
5.751% to 6.000%	47	649,021,389	25.92%	95	5.84%	0.00
6.001% to 6.250%	31	686,593,183	27.42%	111	6.13%	0.00
6.251% to 6.500%	49	589,947,405	23.56%	97	6.35%	0.00
6.501% to 6.750%	15	205,995,760	8.23%	83	6.58%	0.00
6.751% to 7.000%	1	669,500	0.03%	117	6.82%	0.00
7.001% to 7.250%	1	40,000,000	1.60%	56	7.10%	0.00
7.251% to 7.500%	0	0	0.00%	0	0.00%	0.00
7.501% to 7.750%	0	0	0.00%	0	0.00%	0.00
7.751% to 8.000%	0	0	0.00%	0	0.00%	0.00
8.001% to 8.250%	0	0	0.00%	0	0.00%	0.00
8.251% to 8.500%	0	0	0.00%	0	0.00%	0.00
8.501% & Above	0	0	0.00%	0	0.00%	0.00
165 2,503,823,780 100.00%						

Minimum Mortgage Interest Rate 5.350%
Maximum Mortgage Interest Rate 7.100%

Distribution of Remaining Term (Balloon)

Balloon Mortgage Loans	# of Loans	Scheduled Balance	% of Balance	Weighted Average		
				Term	Coupon	PFY DSCR
50 to 130	158	2,373,743,471	94.80%	100	6.08%	0.00
131 to 210	0	0	0.00%	0	0.00%	0.00
211 to 290	4	26,925,309	1.08%	237	6.37%	0.00
291 to 370	0	0	0.00%	0	0.00%	0.00
371 to 450	0	0	0.00%	0	0.00%	0.00
451 to 530	0	0	0.00%	0	0.00%	0.00
531 to 610	0	0	0.00%	0	0.00%	0.00
611 & Above	0	0	0.00%	0	0.00%	0.00
162 2,400,668,780 95.88%						

Minimum Remaining Term 48
Maximum Remaining Term 237

J.P. Morgan Chase Commercial Mortgage Securities Corp.
Commercial Mortgage Pass-Through Certificates
Series 2007-LDP12

Statement Date: 15-Nov-07
Payment Date: 15-Nov-07
Prior Payment: 15-Oct-07
Next Payment: 17-Dec-07
Record Date: 31-Oct-07

ABN AMRO Acct: 725003.1
Mortgage Loan Characteristics

Distribution of DSCR (PFY)

Debt Service Coverage Ratio		# of Loans	Scheduled Balance	% of Balance	WAMM	WAC	PFY DSCR
1.000	1.250	0	0	0.00%	0	0.00%	0.00
1.251	1.500	0	0	0.00%	0	0.00%	0.00
1.501	1.750	0	0	0.00%	0	0.00%	0.00
1.751	2.000	0	0	0.00%	0	0.00%	0.00
2.001	2.250	0	0	0.00%	0	0.00%	0.00
2.251	2.500	0	0	0.00%	0	0.00%	0.00
2.501	2.750	0	0	0.00%	0	0.00%	0.00
2.751	3.000	0	0	0.00%	0	0.00%	0.00
3.001	3.250	0	0	0.00%	0	0.00%	0.00
3.251	3.500	0	0	0.00%	0	0.00%	0.00
3.501	3.750	0	0	0.00%	0	0.00%	0.00
3.751	4.000	0	0	0.00%	0	0.00%	0.00
4.001 & Above		0	0	0.00%	0	0.00%	0.00
Unknown		165	2,503,823,780	100.00%	100	6.09%	0.00
		165	2,503,823,780	100.00%			

Maximum DSCR 0.000

Minimum DSCR 0.000

Distribution of DSCR (Cutoff)

Debt Service Coverage Ratio		# of Loans	Scheduled Balance	% of Balance	WAMM	WAC	PFY DSCR
1.000	1.250	92	1,328,875,344	53.07%	102	6.05%	0.00
1.251	1.500	51	733,124,519	29.28%	105	6.25%	0.00
1.501	1.750	8	116,264,674	4.64%	67	6.24%	0.00
1.751	2.000	6	95,287,242	3.81%	73	6.28%	0.00
2.001	2.250	4	128,220,000	5.12%	115	5.47%	0.00
2.251	2.500	0	0	0.00%	0	0.00%	0.00
2.501	2.750	2	68,310,000	2.73%	79	5.80%	0.00
2.751	3.000	0	0	0.00%	0	0.00%	0.00
3.001	3.250	0	0	0.00%	0	0.00%	0.00
3.251	3.500	0	0	0.00%	0	0.00%	0.00
3.501	3.750	0	0	0.00%	0	0.00%	0.00
3.751	4.000	2	33,742,000	1.35%	65	5.83%	0.00
4.001	& Above	0	0	0.00%	0	0.00%	0.00
		165	2,503,823,780	100.00%			

Maximum DSCR 3.890

Minimum DSCR 1.100

Geographic Distribution

Geographic Location	# of Loans	Scheduled Balance	% of Balance	WAMM	WAC	PFY DSCR
California	13	437,138,515	17.46%	107	6.18%	0.00
Florida	14	314,357,901	12.56%	95	5.96%	0.00
Texas	28	282,352,660	11.28%	114	6.11%	0.00
Georgia	8	227,464,792	9.08%	88	6.07%	0.00
Pennsylvania	11	194,314,513	7.76%	88	6.15%	0.00
New York	18	164,147,691	6.56%	101	6.24%	0.00
Ohio	8	141,379,206	5.65%	96	5.69%	0.00
District of Columbia	4	127,250,000	5.08%	100	5.86%	0.00
Illinois	9	104,369,430	4.17%	77	6.28%	0.00
North Carolina	6	71,206,237	2.84%	112	5.94%	0.00
Multiple States	2	68,310,000	2.73%	79	5.80%	0.00
New Jersey	2	66,100,000	2.64%	117	6.36%	0.00
Virginia	2	51,798,014	2.07%	117	6.25%	0.00
Kansas	1	49,500,000	1.98%	57	6.64%	0.00
Alaska	1	29,000,000	1.16%	115	5.70%	0.00
Colorado	3	22,530,000	0.90%	89	5.90%	0.00
Michigan	5	20,789,000	0.83%	105	6.18%	0.00
Connecticut	2	16,653,677	0.67%	117	6.42%	0.00
Arizona	2	14,690,562	0.59%	103	6.13%	0.00
Tennessee	4	12,320,000	0.49%	115	5.89%	0.00
New Hampshire	1	12,100,000	0.48%	116	6.19%	0.00
Nebraska	2	10,338,543	0.41%	116	5.94%	0.00
Alabama	4	10,265,398	0.41%	116	6.28%	0.00
Nevada	2	8,020,000	0.32%	114	6.40%	0.00
Maryland	1	6,937,375	0.28%	53	6.39%	0.00
Massachusetts	1	6,664,000	0.27%	116	5.84%	0.00
South Carolina	1	6,034,287	0.24%	115	5.75%	0.00
Missouri	1	5,675,000	0.23%	115	5.90%	0.00
West Virginia	1	5,013,539	0.20%	117	6.64%	0.00
Indiana	3	4,865,269	0.19%	115	5.97%	0.00
Kentucky	2	4,528,062	0.18%	116	6.24%	0.00
Delaware	1	4,515,110	0.18%	236	6.51%	0.00
Mississippi	1	1,655,000	0.07%	114	5.87%	0.00
Louisiana	1	1,540,000	0.06%	114	5.87%	0.00
		165	2,503,823,780	100.00%		

J.P. Morgan Chase Commercial Mortgage Securities Corp.
Commercial Mortgage Pass-Through Certificates
Series 2007-LDP12

Statement Date: 15-Nov-07
Payment Date: 15-Nov-07
Prior Payment: 15-Oct-07
Next Payment: 17-Dec-07
Record Date: 31-Oct-07

ABN AMRO Acct: 725003.1
Mortgage Loan Characteristics

Distribution of Property Types

Property Types	# of Loans	Scheduled Balance	% of Balance	WAMM	WAC	PFY DSCR
Retail	56	897,131,521	35.83%	109	5.96%	0.00
Office	31	714,127,729	28.52%	93	6.09%	0.00
Lodging	18	365,345,710	14.59%	88	6.45%	0.00
Multifamily	33	301,447,277	12.04%	100	6.03%	0.00
Other	4	84,510,000	3.38%	86	5.79%	0.00
Industrial	11	82,657,286	3.30%	110	6.16%	0.00
Self Storage	6	25,895,299	1.03%	115	6.37%	0.00
Mixed Use	3	24,925,000	1.00%	116	6.02%	0.00
Mobile Home Park	3	7,783,957	0.31%	67	6.44%	0.00
165 2,503,823,780 100.00%						

Distribution of Loan Seasoning

Number of Months	# of Loans	Scheduled Balance	% of Balance	WAMM	WAC	PFY DSCR
0 to 6	161	2,414,973,780	96.45%	101	6.08%	0.00
7 to 11	4	88,850,000	3.55%	62	6.32%	0.00
12 to 16	0	0	0.00%	0	0.00%	0.00
17 to 21	0	0	0.00%	0	0.00%	0.00
22 to 26	0	0	0.00%	0	0.00%	0.00
27 to 31	0	0	0.00%	0	0.00%	0.00
32 to 36	0	0	0.00%	0	0.00%	0.00
37 to 41	0	0	0.00%	0	0.00%	0.00
42 to 46	0	0	0.00%	0	0.00%	0.00
47 to 51	0	0	0.00%	0	0.00%	0.00
52 or More	0	0	0.00%	0	0.00%	0.00
165 2,503,823,780 100.00%						

Distribution of Amortization Type

Amortization Type	# of Loans	Scheduled Balance	% of Balance	WAMM	WAC	PFY DSCR
Amortizing Balloon	41	272,931,003	10.90%	123	6.26%	0.00
ARD	1	29,242,000	1.17%	57	5.81%	0.00
IO Maturity Balloon	123	2,201,650,777	87.93%	97	6.07%	0.00
165 2,503,823,780 100.00%						

Distribution of Year Loans Maturing

Year	# of Loans	Scheduled Balance	% of Balance	WAMM	WAC	PFY DSCR
2007	0	0	0.00%	0	0.00%	0.00
2008	0	0	0.00%	0	0.00%	0.00
2009	0	0	0.00%	0	0.00%	0.00
2010	0	0	0.00%	0	0.00%	0.00
2011	2	69,000,000	2.76%	48	6.44%	0.00
2012	19	411,448,756	16.43%	56	6.38%	0.00
2013	0	0	0.00%	0	0.00%	0.00
2014	9	354,840,000	14.17%	79	5.88%	0.00
2015	0	0	0.00%	0	0.00%	0.00
2016	1	13,350,000	0.53%	108	6.01%	0.00
2017	128	1,595,503,781	63.72%	116	6.04%	0.00
2018 & Greater	6	59,681,243	2.38%	142	6.10%	0.00
165 2,503,823,780 100.00%						

**J.P. Morgan Chase Commercial Mortgage Securities Corp.
Commercial Mortgage Pass-Through Certificates
Series 2007-LDP12**

Statement Date: 15-Nov-07
Payment Date: 15-Nov-07
Prior Payment: 15-Oct-07
Next Payment: 17-Dec-07
Record Date: 31-Oct-07

ABN AMRO Acct: 725003.1

Loan Level Detail

Disclosure Control #	Group	Property Type	Maturity Date	PFY DSCR	Operating Statement Date	Geo. Location	Ending Principal Balance	Note Rate	Scheduled P&I	Prepayment Amount	Prepayment Date	Loan Status Code (1)	
1	JP7LDP120001	Retail	5-Aug-17	0.00		CA	162,000,000	6.23%	869,085			B	
2	JP7LDP120001	Retail	1-Jul-14	0.00		FL	150,000,000	5.82%	751,750				
3	JP7LDP120001	Office	5-Jul-17	0.00		DC	90,000,000	5.90%	457,018				
4	JP7LDP120001	Lodging	1-Aug-12	0.00		IL	69,500,000	6.28%	376,080				
7	JP7LDP120001	Office	1-May-14	0.00		GA	66,700,000	5.80%	333,129				
8	JP7LDP120001	Office	10-Jul-12	0.00		GA	65,000,000	6.31%	352,961				
9	JP7LDP120001	Retail	10-Jun-17	0.00		OH	65,000,000	5.42%	303,621				
10	JP7LDP120001	Retail	9-Jul-17	0.00		CA	62,950,000	6.02%	326,163				
11	JP7LDP120001	Lodging	10-Aug-12	0.00		KS	49,500,000	6.64%	283,115				
12	JP7LDP120001	Office	5-Jul-17	0.00		GA	47,634,792	6.08%	249,395				
13	JP7LDP120001	Office	5-Sep-17	0.00		VA	46,948,014	6.26%	253,076				
14	JP7LDP120001	Retail	1-Jun-17	0.00		PA	43,000,000	5.68%	210,318				
15	JP7LDP120001	Lodging	11-Jul-12	0.00		TX	40,000,000	7.10%	244,556				
16	JP7LDP120001	Retail	10-May-17	0.00		TX	40,000,000	5.35%	184,278				
17	JP7LDP120001	Retail	9-Jul-17	0.00		CA	39,000,000	6.02%	202,071				
18	JP7LDP120001	Retail	9-Jul-17	0.00		CA	36,700,000	6.02%	190,154				
19	JP7LDP120001	Lodging	11-Aug-17	0.00		CA	33,500,000	6.54%	188,661				
20	JP7LDP120001	Retail	1-Aug-17	0.00		NJ	33,100,000	6.45%	183,786				
21	JP7LDP120001	Lodging	5-Aug-17	0.00		NJ	33,000,000	6.28%	178,400				
22	JP7LDP120001	Office	9-Jul-14	0.00		FL	31,400,000	6.22%	168,074				
23	JP7LDP120001	Office	11-Aug-37	0.00		OH	29,242,000	5.81%	141,653				
24	JP7LDP120001	Retail	1-Jun-17	0.00		AK	29,000,000	5.70%	142,367				
25	JP7LDP120001	Lodging	9-Aug-12	0.00		NY	28,500,000	6.60%	161,975				
* NOI and DSCR, if available and reportable under the terms of the trust agreement, are based on information obtained from the related borrower, and no other party to the agreement shall be held liable for the accuracy or methodology used to determine such figures.													
(1) Legend:	A. In Grace Period B. Late Payment but < 1 month delinq	1. Delinquent 1 month 2. Delinquent 2 months	3. Delinquent 3+ months 4. Performing Matured Balloon	5. Non Performing Matured Balloon 7. Foreclosure	9. REO								

**J.P. Morgan Chase Commercial Mortgage Securities Corp.
Commercial Mortgage Pass-Through Certificates
Series 2007-LDP12**

Statement Date: 15-Nov-07
Payment Date: 15-Nov-07
Prior Payment: 15-Oct-07
Next Payment: 17-Dec-07
Record Date: 31-Oct-07

ABN AMRO Acct: 725003.1

Loan Level Detail

Disclosure Control #	Group	Property Type	Maturity Date	PFY DSCR	Operating Statement Date	Geo. Location	Ending Principal Balance	Note Rate	Scheduled P&I	Prepayment Amount	Prepayment Date	Loan Status Code (1)
26	JP7LDP120001	Office	5-Jul-17	0.00		FL	27,996,592	6.08%	146,578			
27	JP7LDP120002	Multifamily	11-Aug-12	0.00		CA	25,000,000	6.53%	140,576			
28	JP7LDP120001	Office	1-Aug-17	0.00		NC	24,250,000	5.93%	123,726			
29	JP7LDP120002	Multifamily	10-Jul-17	0.00		GA	23,750,000	6.17%	126,267			
30	JP7LDP120001	Lodging	11-Apr-12	0.00		CA	23,500,000	6.22%	125,869			
31	JP7LDP120001	Office	1-Aug-17	0.00		TX	21,945,880	6.34%	136,712			A
32	JP7LDP120001	Office	1-Aug-17	0.00		PA	21,509,083	6.50%	136,331			
33	JP7LDP120002	Multifamily	1-Jul-17	0.00		NC	21,200,000	5.86%	106,978			B
34	JP7LDP120001	Retail	1-Jul-17	0.00		IL	20,810,000	6.38%	114,256			
35	JP7LDP120001	Office	1-Jun-12	0.00		DC	19,800,000	5.75%	98,012			
36	JP7LDP120001	Retail	1-Jun-17	0.00		PA	19,000,000	5.83%	95,393			
37	JP7LDP120002	Multifamily	5-Jul-17	0.00		FL	18,100,000	6.16%	96,010			
38	JP7LDP120001	Office	5-Jul-17	0.00		FL	17,890,061	6.08%	93,664			
39	JP7LDP120002	Multifamily	1-Jun-12	0.00		OH	17,400,000	5.92%	88,626			
40	JP7LDP120002	Multifamily	10-Jul-17	0.00		GA	17,100,000	6.17%	90,912			
41	JP7LDP120002	Multifamily	11-Jul-17	0.00		TX	16,500,000	5.51%	75,763			
42	JP7LDP120001	Industrial	1-Jun-14	0.00		CO	16,380,000	5.78%	81,513			
43	JP7LDP120001	Retail	1-Aug-17	0.00		TX	14,800,000	6.32%	80,539			
44	JP7LDP120001	Retail	9-Aug-17	0.00		NY	14,256,941	6.32%	84,476			
45	JP7LDP120001	Office	7-Jul-17	0.00		CA	14,200,000	5.75%	70,346			A
46	JP7LDP120001	Lodging	1-Jul-17	0.00		OH	14,148,271	5.84%	83,708			
47	JP7LDP120001	Retail	5-Nov-16	0.00		CA	13,350,000	6.01%	69,136			
48	JP7LDP120001	Office	1-Jun-12	0.00		DC	13,350,000	5.65%	64,934			
* NOI and DSCR, if available and reportable under the terms of the trust agreement, are based on information obtained from the related borrower, and no other party to the agreement shall be held liable for the accuracy or methodology used to determine such figures.												
(1) Legend: A. In Grace Period 1. Delinquent 1 month 3. Delinquent 3+ months 5. Non Performing Matured Balloon 9. REO B. Late Payment but < 1 month delinq 2. Delinquent 2 months 4. Performing Matured Balloon 7. Foreclosure												

**J.P. Morgan Chase Commercial Mortgage Securities Corp.
Commercial Mortgage Pass-Through Certificates
Series 2007-LDP12**

Statement Date: 15-Nov-07
Payment Date: 15-Nov-07
Prior Payment: 15-Oct-07
Next Payment: 17-Dec-07
Record Date: 31-Oct-07

ABN AMRO Acct: 725003.1

Loan Level Detail

Disclosure Control #	Group	Property Type	Maturity Date	PFY DSCR	Operating Statement Date	Geo. Location	Ending Principal Balance	Note Rate	Scheduled P&I	Prepayment Amount	Prepayment Date	Loan Status Code (1)
49	JP7LDP120001	Multifamily	9-Jul-12	0.00		NY	13,250,000	6.22%	70,991			
50	JP7LDP120001	Other	1-Jun-17	0.00		FL	13,200,000	5.73%	65,131			
51	JP7LDP120001	Office	1-Aug-17	0.00		FL	12,700,000	6.13%	67,004			
52	JP7LDP120002	Multifamily	1-Jul-17	0.00		TX	12,600,000	5.56%	60,326			
53	JP7LDP120001	Mixed Use	7-Jun-17	0.00		NY	12,500,000	5.71%	61,462			
54	JP7LDP120002	Multifamily	11-Jul-12	0.00		CA	12,500,000	6.35%	68,351			
55	JP7LDP120001	Office	5-Jul-17	0.00		FL	12,471,934	6.08%	65,298			
56	JP7LDP120001	Retail	9-Jul-17	0.00		NH	12,100,000	6.19%	64,496			
57	JP7LDP120001	Office	5-Jul-17	0.00		FL	11,956,853	6.08%	62,601			
58	JP7LDP120001	Retail	1-Jun-17	0.00		AZ	11,600,000	6.02%	60,113			
59	JP7LDP120001	Industrial	9-Aug-17	0.00		NY	11,506,217	6.32%	76,678			
5A	JP7LDP120001	Office	9-Nov-11	0.00		PA	56,000,000	6.44%	310,382			
5B	JP7LDP120001	Office	9-Nov-11	0.00		PA	13,000,000	6.44%	72,053			
60	JP7LDP120001	Industrial	11-Jul-17	0.00		NY	11,340,000	6.45%	62,984			
61	JP7LDP120002	Multifamily	9-Aug-17	0.00		TX	11,300,000	6.14%	59,746			
62	JP7LDP120001	Office	9-Aug-17	0.00		NY	11,071,091	6.10%	67,265			
63	JP7LDP120001	Office	9-Aug-17	0.00		NY	10,622,263	6.10%	64,538			
64	JP7LDP120001	Lodging	1-Aug-17	0.00		TX	10,100,000	6.39%	55,593			
65	JP7LDP120001	Mixed Use	5-Aug-17	0.00		CT	9,975,000	6.44%	55,274			
66	JP7LDP120001	Lodging	1-Sep-27	0.00		TX	9,636,385	6.34%	71,237			
67	JP7LDP120002	Multifamily	5-Jun-17	0.00		FL	9,309,326	6.17%	57,084			
68	JP7LDP120001	Lodging	1-Jul-12	0.00		PA	8,972,115	6.50%	56,895			
69	JP7LDP120001	Lodging	1-Jul-17	0.00		PA	8,966,901	5.80%	52,825			
* NOI and DSCR, if available and reportable under the terms of the trust agreement, are based on information obtained from the related borrower, and no other party to the agreement shall be held liable for the accuracy or methodology used to determine such figures.												
(1) Legend: A. In Grace Period 1. Delinquent 1 month 3. Delinquent 3+ months 5. Non Performing Matured Balloon 9. REO B. Late Payment but < 1 month delinq 2. Delinquent 2 months 4. Performing Matured Balloon 7. Foreclosure												

**J.P. Morgan Chase Commercial Mortgage Securities Corp.
Commercial Mortgage Pass-Through Certificates
Series 2007-LDP12**

Statement Date: 15-Nov-07
Payment Date: 15-Nov-07
Prior Payment: 15-Oct-07
Next Payment: 17-Dec-07
Record Date: 31-Oct-07

ABN AMRO Acct: 725003.1

Loan Level Detail

Disclosure Control #	Group	Property Type	Maturity Date	PFY DSCR	Operating Statement Date	Geo. Location	Ending Principal Balance	Note Rate	Scheduled P&I	Prepayment Amount	Prepayment Date	Loan Status Code (1)
6A	JP7LDP120001	Other	1-May-14	0.00		XX	34,155,000	5.80%	170,688			A
6B	JP7LDP120001	Other	1-May-14	0.00		XX	34,155,000	5.80%	170,688			A
70	JP7LDP120002	Multifamily	1-Jul-17	0.00		NC	8,800,000	5.56%	42,132			
71	JP7LDP120001	Multifamily	9-Jun-14	0.00		TX	8,750,000	6.11%	46,070			
72	JP7LDP120001	Office	9-Aug-17	0.00		NY	8,228,513	6.10%	49,995			
73	JP7LDP120002	Multifamily	1-Sep-14	0.00		NC	8,100,000	6.58%	45,896			
74	JP7LDP120002	Multifamily	1-Jul-17	0.00		TX	8,080,000	5.56%	38,685			
75	JP7LDP120001	Self Storage	11-May-17	0.00		TX	7,760,000	6.29%	42,031			
76	JP7LDP120001	Lodging	1-Sep-27	0.00		TX	7,619,467	6.34%	56,327			
77	JP7LDP120002	Multifamily	1-Jun-17	0.00		NC	7,600,000	5.81%	38,049			
78	JP7LDP120001	Office	9-Jul-17	0.00		NY	7,540,000	6.25%	40,547			
79	JP7LDP120001	Retail	9-Aug-17	0.00		NY	7,511,107	6.26%	46,393			
80	JP7LDP120002	Multifamily	9-Aug-17	0.00		PA	7,287,000	6.00%	37,618			
81	JP7LDP120002	Multifamily	1-Jul-17	0.00		MI	7,280,000	5.84%	36,610			
82	JP7LDP120002	Multifamily	1-Jul-17	0.00		TX	7,256,000	5.56%	34,740			
83	JP7LDP120001	Industrial	1-Jul-17	0.00		NE	7,100,000	5.93%	36,243			
84	JP7LDP120001	Industrial	5-Apr-12	0.00		MD	6,937,375	6.39%	46,784			
85	JP7LDP120001	Retail	1-Aug-17	0.00		CA	6,900,000	6.29%	37,388			
86	JP7LDP120001	Lodging	1-Jul-17	0.00		TX	6,720,000	6.45%	37,338			
87	JP7LDP120001	Office	1-Jul-17	0.00		CT	6,678,677	6.40%	41,889			A
88	JP7LDP120001	Retail	11-Jul-17	0.00		MA	6,664,000	5.84%	33,513			
89	JP7LDP120001	Retail	10-Mar-17	0.00		TX	6,500,000	5.67%	31,736			
90	JP7LDP120001	Office	11-Jun-17	0.00		TN	6,500,000	5.72%	32,016			
* NOI and DSCR, if available and reportable under the terms of the trust agreement, are based on information obtained from the related borrower, and no other party to the agreement shall be held liable for the accuracy or methodology used to determine such figures.												
(1) Legend: A. In Grace Period 1. Delinquent 1 month 3. Delinquent 3+ months 5. Non Performing Matured Balloon 9. REO B. Late Payment but < 1 month delinq 2. Delinquent 2 months 4. Performing Matured Balloon 7. Foreclosure												

**J.P. Morgan Chase Commercial Mortgage Securities Corp.
Commercial Mortgage Pass-Through Certificates
Series 2007-LDP12**

Statement Date: 15-Nov-07
Payment Date: 15-Nov-07
Prior Payment: 15-Oct-07
Next Payment: 17-Dec-07
Record Date: 31-Oct-07

ABN AMRO Acct: 725003.1

Loan Level Detail

Disclosure Control #	Group	Property Type	Maturity Date	PFY DSCR	Operating Statement Date	Geo. Location	Ending Principal Balance	Note Rate	Scheduled P&I	Prepayment Amount	Prepayment Date	Loan Status Code (1)
91	JP7LDP120001	Retail	11-Aug-12	0.00		TX	6,268,031	5.62%	29,371			B
92	JP7LDP120002	Multifamily	9-Jul-17	0.00		TX	6,200,000	6.05%	32,311			
93	JP7LDP120001	Lodging	3-Jun-17	0.00		SC	6,034,287	5.75%	42,827			
94	JP7LDP120001	Industrial	9-Jul-17	0.00		PA	6,000,000	5.80%	29,946			
95	JP7LDP120001	Retail	1-Jul-17	0.00		TX	5,982,290	6.69%	38,677			
96	JP7LDP120001	Retail	11-Jul-17	0.00		OH	5,840,000	6.26%	31,481			B
97	JP7LDP120001	Retail	11-Jun-17	0.00		MO	5,675,000	5.90%	28,832			
98	JP7LDP120001	Lodging	11-Aug-17	0.00		AL	5,480,398	6.65%	37,654			
99	JP7LDP120001	Industrial	5-Aug-17	0.00		PA	5,379,413	6.29%	35,746			
100	JP7LDP120001	Retail	1-Jul-17	0.00		NY	5,382,134	6.24%	33,214			
101	JP7LDP120001	Office	9-Jul-17	0.00		NY	5,375,000	6.35%	29,386			
102	JP7LDP120001	Retail	9-Aug-14	0.00		PA	5,200,000	6.26%	28,026			
103	JP7LDP120001	Self Storage	11-May-17	0.00		NV	5,200,000	6.34%	28,389			
104	JP7LDP120001	Lodging	1-Sep-27	0.00		TX	5,154,346	6.34%	38,104			
105	JP7LDP120001	Industrial	1-Sep-17	0.00		MI	5,025,000	6.39%	27,648			
106	JP7LDP120001	Lodging	1-Aug-17	0.00		WV	5,013,539	6.64%	32,239			
107	JP7LDP120002	Multifamily	1-Jul-17	0.00		TX	4,960,000	5.56%	23,747			
108	JP7LDP120002	Multifamily	11-Aug-17	0.00		VA	4,850,000	6.20%	25,894			
109	JP7LDP120001	Industrial	1-Jul-27	0.00		DE	4,515,110	6.51%	33,948			
110	JP7LDP120001	Office	9-Jun-17	0.00		NY	4,500,000	5.94%	23,018			
111	JP7LDP120001	Retail	11-Jun-17	0.00		GA	4,420,000	5.95%	22,627			
112	JP7LDP120002	Multifamily	1-Jul-17	0.00		OH	4,320,000	5.84%	21,725			
113	JP7LDP120002	Multifamily	1-Jul-17	0.00		TX	4,290,000	5.56%	20,540			
* NOI and DSCR, if available and reportable under the terms of the trust agreement, are based on information obtained from the related borrower, and no other party to the agreement shall be held liable for the accuracy or methodology used to determine such figures.												
(1) Legend: A. In Grace Period 1. Delinquent 1 month 3. Delinquent 3+ months 5. Non Performing Matured Balloon 9. REO B. Late Payment but < 1 month delinq 2. Delinquent 2 months 4. Performing Matured Balloon 7. Foreclosure												

**J.P. Morgan Chase Commercial Mortgage Securities Corp.
Commercial Mortgage Pass-Through Certificates
Series 2007-LDP12**

Statement Date: 15-Nov-07
Payment Date: 15-Nov-07
Prior Payment: 15-Oct-07
Next Payment: 17-Dec-07
Record Date: 31-Oct-07

ABN AMRO Acct: 725003.1

Loan Level Detail

Disclosure Control #	Group	Property Type	Maturity Date	PFY DSCR	Operating Statement Date	Geo. Location	Ending Principal Balance	Note Rate	Scheduled P&I	Prepayment Amount	Prepayment Date	Loan Status Code (1)
114	JP7LDP120001	Industrial	5-Aug-17	0.00		TX	4,239,903	6.48%	26,807			B
115	JP7LDP120001	Industrial	5-Jul-17	0.00		CA	4,234,266	5.78%	24,869			
116	JP7LDP120001	Retail	5-Aug-17	0.00		TX	4,089,624	6.22%	25,164			
117	JP7LDP120001	Retail	5-Aug-17	0.00		DC	4,100,000	6.35%	22,401			
118	JP7LDP120001	Retail	11-Jun-17	0.00		NY	4,081,000	5.67%	19,925			
119	JP7LDP120001	Self Storage	1-Aug-17	0.00		TX	3,990,299	6.40%	25,010			
120	JP7LDP120002	Multifamily	1-May-17	0.00		IL	3,877,227	5.64%	22,488			
121	JP7LDP120001	Retail	9-Aug-17	0.00		NY	3,840,000	5.89%	19,460			
122	JP7LDP120001	Retail	9-Aug-17	0.00		TX	3,800,000	6.21%	20,317			
123	JP7LDP120001	Office	11-Jul-12	0.00		MI	3,733,000	6.53%	20,991			
124	JP7LDP120001	Retail	1-Jul-18	0.00		OH	3,513,935	6.45%	22,165			
125	JP7LDP120001	Retail	11-Jul-17	0.00		MI	3,386,000	6.36%	18,544			
126	JP7LDP120001	Self Storage	1-Jul-17	0.00		CO	3,325,000	6.50%	18,611			
127	JP7LDP120002	Mobile Home Park	11-Jul-12	0.00		CA	3,304,248	6.32%	20,562			
128	JP7LDP120001	Office	1-Jul-17	0.00		NE	3,238,543	5.98%	19,444			
129	JP7LDP120002	Mobile Home Park	11-Jul-12	0.00		AZ	3,090,562	6.57%	19,737			
130	JP7LDP120001	Other	11-Aug-17	0.00		FL	3,000,000	5.78%	14,932			
131	JP7LDP120001	Retail	1-Aug-17	0.00		KY	2,898,062	6.45%	33,414			
132	JP7LDP120001	Retail	7-Jun-17	0.00		IN	2,820,269	5.87%	18,065			
133	JP7LDP120001	Retail	7-Jul-17	0.00		CO	2,825,000	5.93%	14,430			
134	JP7LDP120001	Self Storage	11-Jun-17	0.00		NV	2,820,000	6.50%	15,784			
135	JP7LDP120001	Self Storage	11-Jun-17	0.00		TN	2,800,000	6.29%	15,166			
136	JP7LDP120001	Retail	5-Aug-17	0.00		NY	2,800,000	6.29%	15,154			
* NOI and DSCR, if available and reportable under the terms of the trust agreement, are based on information obtained from the related borrower, and no other party to the agreement shall be held liable for the accuracy or methodology used to determine such figures.												
(1) Legend: A. In Grace Period 1. Delinquent 1 month 3. Delinquent 3+ months 5. Non Performing Matured Balloon 9. REO B. Late Payment but < 1 month delinq 2. Delinquent 2 months 4. Performing Matured Balloon 7. Foreclosure												

**J.P. Morgan Chase Commercial Mortgage Securities Corp.
Commercial Mortgage Pass-Through Certificates
Series 2007-LDP12**

Statement Date: 15-Nov-07
Payment Date: 15-Nov-07
Prior Payment: 15-Oct-07
Next Payment: 17-Dec-07
Record Date: 31-Oct-07

ABN AMRO Acct: 725003.1

Loan Level Detail

Disclosure Control #	Group	Property Type	Maturity Date	PFY DSCR	Operating Statement Date	Geo. Location	Ending Principal Balance	Note Rate	Scheduled P&I	Prepayment Amount	Prepayment Date	Loan Status Code (1)
137	JP7LDP120001	Office	1-May-17	0.00		TX	2,645,434	5.92%	15,811			
138	JP7LDP120002	Multifamily	5-Aug-17	0.00		FL	2,493,987	6.43%	15,687			
139	JP7LDP120002	Multifamily	5-Aug-17	0.00		IL	2,457,000	6.41%	13,562			
140	JP7LDP120001	Mixed Use	11-Jul-17	0.00		FL	2,450,000	5.92%	12,490			
141	JP7LDP120001	Retail	11-Jun-17	0.00		IL	2,144,704	5.76%	12,590			
142	JP7LDP120002	Multifamily	5-Aug-17	0.00		IL	1,995,500	6.41%	11,015			
143	JP7LDP120003	Retail	7-May-17	0.00		OH	1,915,000	5.87%	9,672			B
144	JP7LDP120001	Retail	11-Aug-12	0.00		NY	1,843,425	6.67%	12,683			
145	JP7LDP120004	Retail	7-May-17	0.00		AL	1,755,000	5.87%	8,863			B
146	JP7LDP120005	Retail	7-May-17	0.00		AL	1,750,000	5.87%	8,838			B
147	JP7LDP120002	Multifamily	5-Aug-17	0.00		IL	1,735,500	6.41%	9,579			
148	JP7LDP120006	Retail	7-May-17	0.00		MS	1,655,000	5.87%	8,358			B
149	JP7LDP120007	Retail	7-May-17	0.00		KY	1,630,000	5.87%	8,232			B
150	JP7LDP120008	Retail	7-May-17	0.00		GA	1,555,000	5.87%	7,853			B
151	JP7LDP120009	Retail	7-May-17	0.00		TN	1,545,000	5.87%	7,803			B
152	JP7LDP120010	Retail	7-May-17	0.00		LA	1,540,000	5.87%	7,778			B
153	JP7LDP120011	Retail	7-May-17	0.00		TN	1,475,000	5.87%	7,449			B
154	JP7LDP120002	Mobile Home Park	11-Jul-17	0.00		FL	1,389,147	6.43%	10,380			
155	JP7LDP120012	Retail	7-May-17	0.00		MI	1,365,000	5.87%	6,894			B
156	JP7LDP120013	Retail	7-May-17	0.00		GA	1,305,000	5.87%	6,591			B
157	JP7LDP120014	Retail	7-May-17	0.00		AL	1,280,000	5.87%	6,465			B
158	JP7LDP120002	Multifamily	5-Jul-17	0.00		NC	1,256,237	6.65%	8,085			B
159	JP7LDP120015	Retail	7-May-17	0.00		IN	1,245,000	5.87%	6,288			B

* NOI and DSCR, if available and reportable under the terms of the trust agreement, are based on information obtained from the related borrower, and no other party to the agreement shall be held liable for the accuracy or methodology used to determine such figures.

(1) Legend: A. In Grace Period 1. Delinquent 1 month 3. Delinquent 3+ months 5. Non Performing Matured Balloon 9. REO
B. Late Payment but < 1 month delinq 2. Delinquent 2 months 4. Performing Matured Balloon 7. Foreclosure

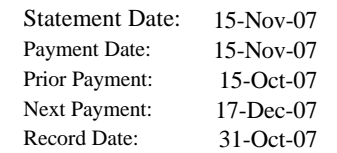
**J.P. Morgan Chase Commercial Mortgage Securities Corp.
Commercial Mortgage Pass-Through Certificates
Series 2007-LDP12**

Statement Date: 15-Nov-07
Payment Date: 15-Nov-07
Prior Payment: 15-Oct-07
Next Payment: 17-Dec-07
Record Date: 31-Oct-07

ABN AMRO Acct: 725003.1

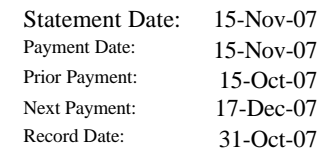
Loan Level Detail

Disclosure Control #	Group	Property Type	Maturity Date	PFY DSCR	Operating Statement Date	Geo. Location	Ending Principal Balance	Note Rate	Scheduled P&I	Prepayment Amount	Prepayment Date	Loan Status Code (1)
160	JP7LDP120002	Multifamily	5-Aug-17	0.00		IL	1,180,000	6.44%	6,544			B
161	JP7LDP120016	Retail	7-May-17	0.00		TX	1,165,000	5.87%	5,884			
162	JP7LDP120001	Retail	10-Aug-17	0.00		IN	800,000	6.49%	4,471			
163	JP7LDP120002	Multifamily	5-Aug-17	0.00		IL	669,500	6.82%	3,932			
							2,503,823,780		13,396,298	0		
* NOI and DSCR, if available and reportable under the terms of the trust agreement, are based on information obtained from the related borrower, and no other party to the agreement shall be held liable for the accuracy or methodology used to determine such figures.												
(1) Legend:	A. In Grace Period B. Late Payment but < 1 month delinq	1. Delinquent 1 month 2. Delinquent 2 months	3. Delinquent 3+ months 4. Performing Matured Balloon	5. Non Performing Matured Balloon 7. Foreclosure	9. REO							



Appraisal Reduction Detail

Page 32 of 42



Specially Serviced (Part I) ~ Loan Detail (End of Period)

Page 33 of 42

**J.P. Morgan Chase Commercial Mortgage Securities Corp.
Commercial Mortgage Pass-Through Certificates
Series 2007-LDP12**

Statement Date: 15-Nov-07
Payment Date: 15-Nov-07
Prior Payment: 15-Oct-07
Next Payment: 17-Dec-07
Record Date: 31-Oct-07

ABN AMRO Acct: 725003.1

Specially Serviced Loan Detail (Part II) ~ Servicer Comments (End of Period)

Disclosure Control #	Resolution Strategy	Comments

***J.P. Morgan Chase Commercial Mortgage Securities Corp.
Commercial Mortgage Pass-Through Certificates
Series 2007-LDP12***

Statement Date: 15-Nov-07
 Payment Date: 15-Nov-07
 Prior Payment: 15-Oct-07
 Next Payment: 17-Dec-07
 Record Date: 31-Oct-07

***ABN AMRO Acct: 725003.1
Modified Loan Detail***

Disclosure Control #	Ending Principal Balance	Modification Date	Cutoff Maturity Date	Modified Maturity Date	Modification Description

Modified Loan Detail includes loans whose terms, fees, penalties or payments have been waived or extended.

**J.P. Morgan Chase Commercial Mortgage Securities Corp.
Commercial Mortgage Pass-Through Certificates
Series 2007-LDP12**

Statement Date: 15-Nov-07
Payment Date: 15-Nov-07
Prior Payment: 15-Oct-07
Next Payment: 17-Dec-07
Record Date: 31-Oct-07

**ABN AMRO Acct: 725003.1
Maturity Extension Summary**

Loans which have had their Maturity Dates extended

Number of Loans:	1
Stated Principal Balance outstanding:	29,242,000.00
Weighted Average Extension Period:	300

Loans in the process of having their Maturity Dates extended

Number of Loans:	0
Stated Principal Balance outstanding:	0.00
Weighted Average Extension Period:	0

Loans in the process of having their Maturity Dates further extended

Number of Loans:	0
Cutoff Principal Balance:	0.00
Weighted Average Extension Period:	0

Loans paid-off that did experience Maturity Date extensions

Number of Loans:	0
Cutoff Principal Balance:	0.00
Weighted Average Extension Period:	0

Loans paid-off that did not experience Maturity Date extensions

Number of Loans:	0
Cutoff Principal Balance:	0.00

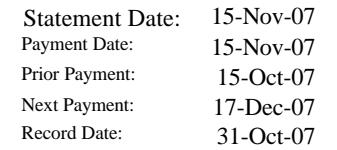


***J.P. Morgan Chase Commercial Mortgage Securities Corp.
Commercial Mortgage Pass-Through Certificates
Series 2007-LDP12***

Statement Date: 15-Nov-07
Payment Date: 15-Nov-07
Prior Payment: 15-Oct-07
Next Payment: 17-Dec-07
Record Date: 31-Oct-07

***ABN AMRO Acct: 725003.1
Defeased Loans***

Disclosure
Control #



J.P. Morgan Chase Commercial Mortgage Securities Corp.
Commercial Mortgage Pass-Through Certificates
Series 2007-LDP12

Statement Date: 15-Nov-07
Payment Date: 15-Nov-07
Prior Payment: 15-Oct-07
Next Payment: 17-Dec-07
Record Date: 31-Oct-07

ABN AMRO Acct: 725003.1
Bond/Collateral Realized Loss Reconciliation

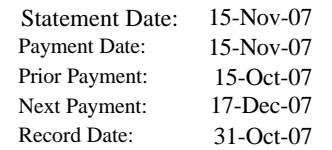
Prospectus ID	Period	Beginning Balance of the Loan at Liquidation	Aggregate Realized Loss on Loans	Prior Realized Loss Applied to Certificates	Amounts Covered by Overcollateralization and other Credit	Interest (Shortages)/ Excesses applied to Realized Losses	Modification Adjustments/Appraisal Reduction Adjustment	Additional (Recoveries)/ Expenses applied to Realized Losses	Current Realized Loss Applied to Certificates*	Recoveries of Realized Losses paid as Cash	(Recoveries)/ Realized Loss Applied to Certificate Interest
				A	B	C	D	E			

Cumulative

*In the Initial Period the Current Realized Loss Applied to Certificates will equal Aggregate Realized Loss on Loans - B - C - D + E instead of A - C - D + E

Description of Fields

A	Prior Realized Loss Applied to Certificates
B	Reduction to Realized Loss applied to bonds (could represent OC, insurance policies, reserve accounts, etc)
C	Amounts classified by the Master as interest adjustments from general collections on a loan with a Realized Loss
D	Adjustments that are based on principal haircut or future interest foregone due to modification
E	Realized Loss Adjustments, Supplemental Recoveries or Expenses on a previously liquidated loan



***J.P. Morgan Chase Commercial Mortgage Securities Corp.
Commercial Mortgage Pass-Through Certificates
Series 2007-LDP12***

Statement Date: 15-Nov-07
 Payment Date: 15-Nov-07
 Prior Payment: 15-Oct-07
 Next Payment: 17-Dec-07
 Record Date: 31-Oct-07

ABN AMRO Acct: 725003.1

Material Breaches and Material Document Defect Detail

Disclosure Control #	Ending Principal Balance	Material Breach Date	Material Breach and Material Document Defect Description

***J.P. Morgan Chase Commercial Mortgage Securities Corp.
Commercial Mortgage Pass-Through Certificates
Series 2007-LDP12***

Statement Date: 15-Nov-07
Payment Date: 15-Nov-07
Prior Payment: 15-Oct-07
Next Payment: 17-Dec-07
Record Date: 31-Oct-07

Notice to Investors

Effective October 1, 2007, Bank of America Corporation, parent corporation of Bank of America, N.A. (“Bank of America”) and Banc of America Securities LLC (“BAS”), has acquired ABN AMRO North America Holding Company, parent company of LaSalle Bank Corporation and LaSalle Bank National Association (“LaSalle”), from ABN AMRO Bank N.V. (the “Acquisition”).