



**Lehman XS Trust
Mortgage Pass-Through Certificates
Series 2007-14H**

Distribution Date: 26-Nov-07

ABN AMRO Acct : 724932.1

Payment Date:	26-Nov-07
Prior Payment:	25-Oct-07
Next Payment:	26-Dec-07
Record Date:	23-Nov-07
Distribution Count:	4
Closing Date:	31-Jul-07
First Pay. Date:	27-Aug-07
Rated Final Payment Date:	25-Jul-47
Determination Date:	19-Nov-07
Delinq Method:	OTS

Outside Parties To The Transaction

Depositor: Structured Asset Securities Corporation

Underwriter: Lehman Brothers Inc.

Master Servicer: Aurora Loan Services LLC

Rating Agency: Fitch/Standard & Poor's

Contact Information:

Analyst:	David Paravano	714.259.6247
	david.paravano@abnamro.com	
Administrator:	Mason Arion	312.992.2835
	mason.arion@abnamro.com	
LaSalle Website:	www.etrustee.net	

Effective October 1, 2007, Bank of America Corporation, parent corporation of Bank of America, N.A. ("Bank of America") and Banc of America Securities LLC ("BAS"), has acquired ABN AMRO North America Holding Company, parent company of LaSalle Bank Corporation and LaSalle Bank National Association ("LaSalle"), from ABN AMRO Bank N.V. (the "Acquisition").



**Lehman XS Trust
Mortgage Pass-Through Certificates
Series 2007-14H**

Table of Contents

<i>Content:</i>	<i>Pages</i>
Statement to Certificate Holders	3
Statement to Certificate Holders (Factors)	4
Pool/Non-Pool Funds Cash Reconciliation	5
Pool Detail and Performance Indicators	6
Bond Interest Reconciliation Part I	7
Bond Interest Reconciliation Part II	8-9
Bond Principal Reconciliation	10
Rating Information	11
15 Month Loan Status Summary Part I	12
15 Month Loan Status Summary Part II	13
15 Month Historical Payoff Summary	14
Prepayment Summary	15
Mortgage Loan Characteristics Part I	16
Mortgage Loan Characteristics Part II	17-19
Geographic Concentration	20
Current Period Realized Loss Detail	21
Historical Realized Loss Summary	22
Realized Loss Summary	23
Material Breaches Detail	24
Modified Loan Detail (Historical)	25
Historical Collateral Level REO Report	26
Substitution Detail History	27
Substitution Detail History Summary	28



Lehman XS Trust
Mortgage Pass-Through Certificates
Series 2007-14H

Distribution Date: 26-Nov-07
BOND PAYMENT

Class	CUSIP	Original Face Value ⁽¹⁾	Beginning Certificate Balance	Principal Payment	Principal Adjustment or Loss	Deferred Interest	Ending Certificate Balance	Interest Payment ⁽²⁾	Interest Adjustment	Pass-Through Rate
A1-1	52525LAQ3	208,000,000.00	196,028,537.69	2,772,280.33	0.00	0.00	193,256,257.36	903,038.13	0.00	5.1825000000%
A1-2	52525LAR1	9,636,000.00	9,636,000.00	0.00	0.00	0.00	9,636,000.00	46,017.25	0.00	5.3725000000%
A2-1-1	52525LAT7	261,999,000.00	241,694,396.67	4,702,019.73	0.00	0.00	236,992,376.94	1,102,663.55	0.00	5.1325000000%
A2-1-2	52525LAU4	32,752,000.00	30,213,759.90	587,790.60	0.00	0.00	29,625,969.30	137,841.89	0.00	5.1325000000%
A2-2	52525LAS9	120,522,000.00	120,522,000.00	0.00	0.00	0.00	120,522,000.00	564,846.44	0.00	5.2725000000%
A3	52525LAC4	78,920,000.00	78,920,000.00	0.00	0.00	0.00	78,920,000.00	380,394.40	0.00	5.4225000000%
A4	52525LAD2	70,323,000.00	66,454,756.03	895,785.01	0.00	0.00	65,558,971.02	308,497.75	0.00	5.2225000000%
AIO	52525LAP5	782,152,000.00 N	743,469,450.28	0.00	0.00	0.00	734,511,574.62	1,163,219.91	0.00	1.8775000000%
M1	52525LAE0	20,797,000.00	20,797,000.00	0.00	0.00	0.00	20,797,000.00	103,938.78	0.00	5.6225000000%
M2	52525LAF7	16,728,000.00	16,728,000.00	0.00	0.00	0.00	16,728,000.00	87,320.16	0.00	5.8725000000%
M3	52525LAG5	9,946,000.00	9,946,000.00	0.00	0.00	0.00	9,946,000.00	56,338.56	0.00	6.3725000000%
M4	52525LAH3	6,781,000.00	6,781,000.00	0.00	0.00	0.00	6,781,000.00	41,424.38	0.00	6.8725000000%
M5	52525LAJ9	8,590,000.00	8,590,000.00	0.00	0.00	0.00	8,590,000.00	52,475.36	0.00	6.8725000000%
M6	52525LAK6	6,781,000.00	6,781,000.00	0.00	0.00	0.00	6,781,000.00	41,424.38	0.00	6.8725000000%
M7	52525LAL4	7,685,000.00	7,685,000.00	0.00	0.00	0.00	7,685,000.00	46,946.81	0.00	6.8725000000%
M8	52525LAM2	6,329,000.00	6,329,000.00	0.00	0.00	0.00	6,329,000.00	38,663.16	0.00	6.8725000000%
M9	52525LAN0	5,425,000.00	5,425,000.00	0.00	0.00	0.00	5,425,000.00	33,140.72	0.00	6.8725000000%
M10	52525LAV2	5,877,000.00	5,877,000.00	0.00	0.00	0.00	5,877,000.00	35,901.94	0.00	6.8725000000%
P	9ABSDH95	100.00	100.00	0.00	0.00	0.00	100.00	2,024.03	2,024.03	N/A
X	9ABSDH96	904,221,465.93 N	865,535,094.28	0.00	0.00	0.00	856,577,218.62	515,227.73	515,227.73	N/A
LT-R	9ABSDH98	0.00	0.00	0.00	0.00	0.00	0.00	0.00	0.00	N/A
R	9ABSDH97	0.00	0.00	0.00	0.00	0.00	0.00	0.00	0.00	N/A
Total		877,091,100.00	838,408,550.29	8,957,875.67	0.00	0.00	829,450,674.62	5,661,345.33	517,251.76	
Total P&I Payment								14,619,221.00		

⁽¹⁾ N denotes notional balance not included in total ⁽²⁾ Accrued Interest plus/minus Interest Adjustment minus Deferred Interest equals Interest Payment



**Lehman XS Trust
Mortgage Pass-Through Certificates
Series 2007-14H**

Distribution Date: 26-Nov-07
Statement to Certificate Holders (FACTORS)
BOND PAYMENT

Class	CUSIP	Original Face Value	Beginning Certificate Balance *	Principal Payment *	Principal Adjustment or Loss	Deferred Interest *	Ending Certificate Balance *	Interest Payment *	Interest Adjustment*	Next Rate **
A1-1	52525LAQ3	208,000,000.00	942.444892740	13.328270817	0.000000000	0.000000000	929.116621923	4.341529471	0.000000000	5.09313000%
A1-2	52525LAR1	9,636,000.00	1000.000000000	0.000000000	0.000000000	0.000000000	1000.000000000	4.775555210	0.000000000	5.28313000%
A2-1-1	52525LAT7	261,999,000.00	922.501218211	17.946708690	0.000000000	0.000000000	904.554509521	4.208655567	0.000000000	5.04313000%
A2-1-2	52525LAU4	32,752,000.00	922.501218246	17.946708598	0.000000000	0.000000000	904.554509648	4.208655655	0.000000000	5.04313000%
A2-2	52525LAS9	120,522,000.00	1000.000000000	0.000000000	0.000000000	0.000000000	1000.000000000	4.686666667	0.000000000	5.18313000%
A3	52525LAC4	78,920,000.00	1000.000000000	0.000000000	0.000000000	0.000000000	1000.000000000	4.820000000	0.000000000	5.33313000%
A4	52525LAD2	70,323,000.00	944.993188999	12.738151245	0.000000000	0.000000000	932.255037754	4.386868450	0.000000000	5.13313000%
AIO	52525LAP5	782,152,000.00 N	950.543436928	0.000000000	0.000000000	0.000000000	939.090579095	1.487204418	0.000000000	N/A
M1	52525LAE0	20,797,000.00	1000.000000000	0.000000000	0.000000000	0.000000000	1000.000000000	4.997777564	0.000000000	5.53313000%
M2	52525LAF7	16,728,000.00	1000.000000000	0.000000000	0.000000000	0.000000000	1000.000000000	5.220000000	0.000000000	5.78313000%
M3	52525LAG5	9,946,000.00	1000.000000000	0.000000000	0.000000000	0.000000000	1000.000000000	5.664443998	0.000000000	6.28313000%
M4	52525LAH3	6,781,000.00	1000.000000000	0.000000000	0.000000000	0.000000000	1000.000000000	6.108889544	0.000000000	6.78313000%
M5	52525LAJ9	8,590,000.00	1000.000000000	0.000000000	0.000000000	0.000000000	1000.000000000	6.108889406	0.000000000	6.78313000%
M6	52525LAK6	6,781,000.00	1000.000000000	0.000000000	0.000000000	0.000000000	1000.000000000	6.108889544	0.000000000	6.78313000%
M7	52525LAL4	7,685,000.00	1000.000000000	0.000000000	0.000000000	0.000000000	1000.000000000	6.108888744	0.000000000	6.78313000%
M8	52525LAM2	6,329,000.00	1000.000000000	0.000000000	0.000000000	0.000000000	1000.000000000	6.108889240	0.000000000	6.78313000%
M9	52525LAN0	5,425,000.00	1000.000000000	0.000000000	0.000000000	0.000000000	1000.000000000	6.108888479	0.000000000	6.78313000%
M10	52525LAV2	5,877,000.00	1000.000000000	0.000000000	0.000000000	0.000000000	1000.000000000	6.108888889	0.000000000	6.78313000%
P	9ABSDH95	100.00	1000.000000000	0.000000000	0.000000000	0.000000000	1000.000000000	20240.300000000	20240.300000000	N/A
X	9ABSDH96	904,221,465.93 N	957.215822553	0.000000000	0.000000000	0.000000000	947.309095056	0.569802586	0.569802586	N/A
LT-R	9ABSDH98	0.00	0.000000000	0.000000000	0.000000000	0.000000000	0.000000000	0.000000000	0.000000000	N/A
R	9ABSDH97	0.00	0.000000000	0.000000000	0.000000000	0.000000000	0.000000000	0.000000000	0.000000000	N/A

* Per \$1,000 of Original Face Value ** Estimated



**Lehman XS Trust
Mortgage Pass-Through Certificates
Series 2007-14H**

***Distribution Date: 26-Nov-07
Cash Reconciliation Summary***

Pool Source of Funds		Non-Pool Source of Funds	
Interest Summary		Swap Agreement	
Interest Summary		Net Swap payment payable to the Swap Administrator	
Scheduled Interest	6,369,424.13		0.00
Fees	372,204.11	Net Swap payment payable to the Swap Provider	337,898.71
Remittance Interest	5,997,220.02		
Other Interest Proceeds/Shortfalls		Swap Termination payment payable to the Swap Administrator	
Prepayment Penalties	2,024.03		0.00
Other Interest Loss	0.00	Swap Termination payment payable to the Swap Provider	0.00
Other Interest Proceeds	0.00		
Non-advancing Interest	0.00		
Net PPIS/Relief Act Shortfall	0.00		
Modification Shortfall	0.00		
Other Interest Proceeds/Shortfalls	2,024.03		
Interest Adjusted	5,999,244.05		
Fee Summary		Cap Agreement	
Total Servicing Fees	180,964.80		
Total Trustee Fees	0.00	Amt Received Under the Cap Agreement	0.00
LPMI Fees	168,561.80		
Credit Manager's Fees	0.00		
Misc. Fees / Trust Expense	0.00		
Insurance Premium	22,677.51		
Total Fees	372,204.11		
Advances (Principal & Interest)		Senior Principal Distribution Amount	
Prior Month's Outstanding Advances	N/A		
Current Advances	N/A	Senior Principal Distribution Amount	8,957,875.66
Reimbursement of Prior Advances	N/A		
Outstanding Advances	N/A		
		FDP Premiums	
		FDP Premiums	0.00
		Insurance Proceeds	
		Insurance Proceeds	0.00
		P&I Due Certificate Holders	14,619,221.00

P&I Advances as of the end of the Due Period do not reflect the amount of advances remitted by the Servicer on the Servicer Remittance Date due to additional proceeds received between the end of the Due Period and the Servicer Remittance Date and netted from the P&I Advances stated as of the end of the Due Period.



Lehman XS Trust
Mortgage Pass-Through Certificates
Series 2007-14H

Distribution Date: 26-Nov-07
Pool Detail and Performance Indicators Total (All Loans)

Pool Detail				Performance Indicators				Misc/Additional Information				
Pool Level Information				Factors Impacting Principal Payment Rules				WA Rates/Life				
Historical	Amount	Count		Delinquency Levels	Num	Den	%		Fixed	Adj	Overall	
Cut-off Pool Balance	904,221,465.93	3,416		3 mo. Rolling Average	24,179,632	865,673,553	2.81%	WAC - Remit Current	9.44%	8.12%	8.35%	
Cum Scheduled Principal	487,277.70			6 mo. Rolling Average	18,159,624	871,027,840	2.11%	WAC - Remit Original	9.50%	8.15%	8.38%	
Cum Unscheduled Principal	47,156,969.61			12 mo. Rolling Average	18,159,624	871,027,840	2.11%	WAC - Current	9.69%	8.66%	8.83%	
Cum Liquidations	0.00			Loss Levels	Amount	Count		WAC - Original	9.75%	8.68%	8.86%	
Cum Repurchases	907,475.72			3 mo. Cum Loss	0.00	0		WAL - Current	349.92	353.38	352.80	
				6 mo. Cum loss	0.00	0		WAL - Original	353.16	356.34	355.79	
				12 mo. Cum Loss	0.00	0						
Current	Amount	Count	%	Triggers				Current Index Rate				4.872500%
Beginning Pool	865,535,094.28	3,234	95.72%					Next Index Rate				4.783130%
Scheduled Principal	119,947.89		0.01%									
Unscheduled Principal	8,526,890.53	34	0.94%									
Liquidations	0.00	0	0.00%	> Delinquency Trigger Event ⁽²⁾				YES				
Repurchases	311,037.24	1	0.03%	Delinquency Event Calc ⁽¹⁾				50,271,542.07	856,577,219	5.87%		
Ending Pool	856,577,218.62	3,199	94.73%	> Loss Trigger Event? ⁽³⁾				NO				
Average Loan Balance	267,764.06			Cumulative Loss					0	0.00%		
Current Loss Detail	Amount			> Overall Trigger Event?				YES				
Liquidation	0.00											
Realized Loss	0.00			Step Down Date								
Realized Loss Adjustment	0.00			Distribution Count					4			
Net Liquidation	0.00			Current Specified Enhancement % ⁽⁴⁾					14.25%			
				Step Down % ⁽⁵⁾					27.00%			
				% of Current Specified Enhancement % ⁽⁶⁾					25.93%			
Credit Enhancement	Amount	%		> Step Down Date?				NO				
Original OC	27,130,465.93	3.00%										
Target OC	27,126,644.00	3.00%										
Beginning OC	27,126,643.99			Extra Principal					0.00			
OC Amount per PSA	27,126,644.00	3.00%		Cumulative Extra Principal					0.00			
Ending OC	27,126,644.00			OC Release					0.00			
Mezz Certificates	94,939,000.00	10.50%										
OC Deficiency	0.00											
								Pool Composition				
								Properties		Balance	%Score	
								Cut-off LTV		837,311,130.88	96.68%	
								Cash Out/Refinance		220,382,559.74	25.45%	
								SFR		497,650,157.32	57.46%	
								Owner Occupied		628,934,569.25	72.62%	
										Min	Max	W A
								FICO		523	816	712.34

Legend: (1) 60 Days+, REO, BK, F/C % (2) (1) > (6) * (4), then TRUE (3) Condn: Cum Loss > specified thresholds (4) Mezzanine Certs + OC Amount / Ending Pool Bal (5) Defined Benchmark (6) Defined Benchmark (Used in Delinq Event Calc) (7) Condn: Distr Cnt > 36, (4) > (5)

Note: Delinquency and Loss Event Triggers may be flagged as "Yes" prior to the Step Down Date on account of the percentage thresholds being breached.



Lehman XS Trust
Mortgage Pass-Through Certificates
Series 2007-14H

Distribution Date: 26-Nov-07
Bond Interest Reconciliation - Part I

-- Accrual --					----- Outstanding -----									
Class	Method	Days	Opening Balance	Pass-Thru Rate	Accrual Certificate Interest	Total Interest Additions	Total Interest Deductions	Distributable Certificate Interest	Interest Payment Amount	Current Period (Shortfall) / Recovery	Remaining Int Carry-Forward Shortfall	Remaining Basis Risk Carry-Fwd Shortfall	Outstanding Relief Act / Prepayment Interest Shortfalls	Net Cap Rate in Effect Y/H
A1-1	Act/360	32	196,028,537.69	5.182500000%	903,038.13	0.00	0.00	903,038.13	903,038.13	0.00	0.00	0.00	0.00	No
A1-2	Act/360	32	9,636,000.00	5.372500000%	46,017.25	0.00	0.00	46,017.25	46,017.25	0.00	0.00	0.00	0.00	No
A2-1-1	Act/360	32	241,694,396.67	5.132500000%	1,102,663.55	0.00	0.00	1,102,663.55	1,102,663.55	0.00	0.00	0.00	0.00	No
A2-1-2	Act/360	32	30,213,759.90	5.132500000%	137,841.89	0.00	0.00	137,841.89	137,841.89	0.00	0.00	0.00	0.00	No
A2-2	Act/360	32	120,522,000.00	5.272500000%	564,846.44	0.00	0.00	564,846.44	564,846.44	0.00	0.00	0.00	0.00	No
A3	Act/360	32	78,920,000.00	5.422500000%	380,394.40	0.00	0.00	380,394.40	380,394.40	0.00	0.00	0.00	0.00	No
A4	Act/360	32	66,454,756.03	5.222500000%	308,497.75	0.00	0.00	308,497.75	308,497.75	0.00	0.00	0.00	0.00	No
AIO	30/360	30	743,469,450.28	1.877500000%	1,163,219.91	0.00	0.00	1,163,219.91	1,163,219.91	0.00	0.00	0.00	0.00	No
M1	Act/360	32	20,797,000.00	5.622500000%	103,938.78	0.00	0.00	103,938.78	103,938.78	0.00	0.00	0.00	0.00	No
M2	Act/360	32	16,728,000.00	5.872500000%	87,320.16	0.00	0.00	87,320.16	87,320.16	0.00	0.00	0.00	0.00	No
M3	Act/360	32	9,946,000.00	6.372500000%	56,338.56	0.00	0.00	56,338.56	56,338.56	0.00	0.00	0.00	0.00	No
M4	Act/360	32	6,781,000.00	6.872500000%	41,424.38	0.00	0.00	41,424.38	41,424.38	0.00	0.00	0.00	0.00	No
M5	Act/360	32	8,590,000.00	6.872500000%	52,475.36	0.00	0.00	52,475.36	52,475.36	0.00	0.00	0.00	0.00	No
M6	Act/360	32	6,781,000.00	6.872500000%	41,424.38	0.00	0.00	41,424.38	41,424.38	0.00	0.00	0.00	0.00	No
M7	Act/360	32	7,685,000.00	6.872500000%	46,946.81	0.00	0.00	46,946.81	46,946.81	0.00	0.00	0.00	0.00	No
M8	Act/360	32	6,329,000.00	6.872500000%	38,663.16	0.00	0.00	38,663.16	38,663.16	0.00	0.00	0.00	0.00	No
M9	Act/360	32	5,425,000.00	6.872500000%	33,140.72	0.00	0.00	33,140.72	33,140.72	0.00	0.00	0.00	0.00	No
M10	Act/360	32	5,877,000.00	6.872500000%	35,901.94	0.00	0.00	35,901.94	35,901.94	0.00	0.00	0.00	0.00	No
P			100.00	N/A	0.00	2,024.03	0.00	2,024.03	2,024.03	0.00	0.00	0.00	0.00	No
X-S			865,535,094.28	N/A	0.00	515,227.73	0.00	515,227.73	515,227.73	0.00	0.00	0.00	0.00	No
S-X			865,535,094.28	N/A	0.00	0.00	0.00	0.00	0.00	0.00	0.00	0.00	0.00	No
C-X			865,535,094.28	N/A	0.00	0.00	0.00	0.00	0.00	0.00	0.00	0.00	0.00	No
LT-R			0.00	N/A	0.00	0.00	0.00	0.00	0.00	0.00	0.00	0.00	0.00	N/A
R			0.00	N/A	0.00	0.00	0.00	0.00	0.00	0.00	0.00	0.00	0.00	N/A
Total			838,408,550.29		5,144,093.57	517,251.76	0.00	5,661,345.33	5,661,345.33	0.00	0.00	0.00	0.00	

⁽¹⁾ Basis Risk Carry-Forward Shortfall - difference between LIBOR plus margin and the Net Rate Cap.



**Lehman XS Trust
Mortgage Pass-Through Certificates
Series 2007-14H**

***Distribution Date: 26-Nov-07
Bond Interest Reconciliation - Part II***

----- Additions -----													----- Deductions -----	
Class	Record Date	Prior Interest Due Date	Current Interest Due Date	Cumulative Interest Payment	Interest Rate SWAP Agreement	Prepayment Premiums	Prior Int Carry-Fwd Shortfall	Prior Shortfall Reimbursement	Other Interest Proceeds ⁽¹⁾	Other Interest Losses	Current Int Carry-Fwd Shortfall ⁽²⁾	Current Basis Risk Carry-Fwd Shortfall		
A1-1	23-Nov-07	25-Oct-07	26-Nov-07	3,828,018.49	0.00	0.00	0.00	0.00	0.00	0.00	0.00	0.00		
A1-2	23-Nov-07	25-Oct-07	26-Nov-07	189,257.06	0.00	0.00	0.00	0.00	0.00	0.00	0.00	0.00		
A2-1-1	23-Nov-07	25-Oct-07	26-Nov-07	4,725,736.09	0.00	0.00	0.00	0.00	0.00	0.00	0.00	0.00		
A2-1-2	23-Nov-07	25-Oct-07	26-Nov-07	590,755.35	0.00	0.00	0.00	0.00	0.00	0.00	0.00	0.00		
A2-2	23-Nov-07	25-Oct-07	26-Nov-07	2,325,614.27	0.00	0.00	0.00	0.00	0.00	0.00	0.00	0.00		
A3	23-Nov-07	25-Oct-07	26-Nov-07	1,563,629.91	0.00	0.00	0.00	0.00	0.00	0.00	0.00	0.00		
A4	23-Nov-07	25-Oct-07	26-Nov-07	1,305,431.34	0.00	0.00	0.00	0.00	0.00	0.00	0.00	0.00		
AIO	23-Nov-07	1-Oct-07	1-Nov-07	3,904,551.32	0.00	0.00	0.00	0.00	0.00	0.00	0.00	0.00		
M1	23-Nov-07	25-Oct-07	26-Nov-07	426,374.59	0.00	0.00	0.00	0.00	0.00	0.00	0.00	0.00		
M2	23-Nov-07	25-Oct-07	26-Nov-07	357,357.71	0.00	0.00	0.00	0.00	0.00	0.00	0.00	0.00		
M3	23-Nov-07	25-Oct-07	26-Nov-07	229,604.10	0.00	0.00	0.00	0.00	0.00	0.00	0.00	0.00		
M4	23-Nov-07	25-Oct-07	26-Nov-07	168,218.25	0.00	0.00	0.00	0.00	0.00	0.00	0.00	0.00		
M5	23-Nov-07	25-Oct-07	26-Nov-07	213,094.65	0.00	0.00	0.00	0.00	0.00	0.00	0.00	0.00		
M6	23-Nov-07	25-Oct-07	26-Nov-07	168,218.25	0.00	0.00	0.00	0.00	0.00	0.00	0.00	0.00		
M7	23-Nov-07	25-Oct-07	26-Nov-07	190,644.03	0.00	0.00	0.00	0.00	0.00	0.00	0.00	0.00		
M8	23-Nov-07	25-Oct-07	26-Nov-07	157,005.35	0.00	0.00	0.00	0.00	0.00	0.00	0.00	0.00		
M9	23-Nov-07	25-Oct-07	26-Nov-07	134,579.55	0.00	0.00	0.00	0.00	0.00	0.00	0.00	0.00		
M10	23-Nov-07	25-Oct-07	26-Nov-07	145,792.46	0.00	0.00	0.00	0.00	0.00	0.00	0.00	0.00		
P	31-Oct-07	1-Oct-07	1-Nov-07	96,551.05	0.00	2,024.03	0.00	0.00	0.00	0.00	0.00	0.00		
X-S	31-Oct-07	1-Oct-07	1-Nov-07	3,376,454.20	0.00	0.00	0.00	0.00	515,227.73	0.00	0.00	0.00		
S-X	31-Oct-07	1-Oct-07	1-Nov-07	40,908.74	0.00	0.00	0.00	0.00	0.00	0.00	0.00	0.00		
C-X	31-Oct-07	1-Oct-07	1-Nov-07	0.00	0.00	0.00	0.00	0.00	0.00	0.00	0.00	0.00		
LT-R	31-Oct-07	1-Oct-07	1-Nov-07	0.00	0.00	0.00	0.00	0.00	0.00	0.00	0.00	0.00		
R	31-Oct-07	1-Oct-07	1-Nov-07	0.00	0.00	0.00	0.00	0.00	0.00	0.00	0.00	0.00		

⁽¹⁾ Other Interest Proceeds are additional interest amounts specifically allocated to the bond(s) and used in determining the bonds Distributable Interest.

⁽²⁾ Interest Carry-Forward Shortfall is unpaid interest with interest thereon.

⁽³⁾ Basis Risk Carry-Forward Shortfall - difference between LIBOR plus margin and the Net Rate Cap.



**Lehman XS Trust
Mortgage Pass-Through Certificates
Series 2007-14H**

***Distribution Date: 26-Nov-07
Bond Interest Reconciliation - Part II***

----- Additions -----													----- Deductions -----	
Class	Record Date	Prior Interest Due Date	Current Interest Due Date	Cumulative Interest Payment	Interest Rate SWAP Agreement	Prepayment Premiums	Prior Int Carry-Fwd Shortfall	Prior Shortfall Reimbursement	Other Interest Proceeds ⁽¹⁾	Other Interest Losses	Current Int Carry- Fwd Shortfall ⁽²⁾	Current Basis Risk Carry-Fwd Shortfall		
Total				24,137,796.76	0.00	2,024.03	0.00	0.00	515,227.73	0.00	0.00	0.00		

⁽¹⁾ Other Interest Proceeds are additional interest amounts specifically allocated to the bond(s) and used in determining the bonds Distributable Interest.

⁽²⁾ Interest Carry-Forward Shortfall is unpaid interest with interest thereon.

⁽³⁾ Basis Risk Carry-Forward Shortfall - difference between LIBOR plus margin and the Net Rate Cap.



**Lehman XS Trust
Mortgage Pass-Through Certificates
Series 2007-14H**

***Distribution Date: 26-Nov-07
Bond Principal Reconciliation***

----- Losses -----													- Credit Support -	
Class	Original Class Balance	Beginning Class Balance	Scheduled Principal Payment	Unscheduled Principal Payment	Extra Principal Payment	Cumulative Principal Payment	Prior Loss Reimburs.	Current Losses	Cumulative Losses	Interest on Losses	Ending Class Balance	Rated Final Maturity	Original	Current
A1-1	208,000,000.00	196,028,537.69	37,121.43	2,735,158.90	0.00	14,743,742.65	0.00	0.00	0.00	0.00	193,256,257.36	25-Jul-47	N/A	N/A
A1-2	9,636,000.00	9,636,000.00	0.00	0.00	0.00	0.00	0.00	0.00	0.00	0.00	9,636,000.00	25-Jul-47	N/A	N/A
A2-1-1	261,999,000.00	241,694,396.67	62,961.06	4,639,058.67	0.00	25,006,623.06	0.00	0.00	0.00	0.00	236,992,376.94	25-Jul-47	N/A	N/A
A2-1-2	32,752,000.00	30,213,759.90	7,870.64	579,919.96	0.00	3,126,030.70	0.00	0.00	0.00	0.00	29,625,969.30	25-Jul-47	N/A	N/A
A2-2	120,522,000.00	120,522,000.00	0.00	0.00	0.00	0.00	0.00	0.00	0.00	0.00	120,522,000.00	25-Jul-47	N/A	N/A
A3	78,920,000.00	78,920,000.00	0.00	0.00	0.00	0.00	0.00	0.00	0.00	0.00	78,920,000.00	25-Jul-47	N/A	N/A
A4	70,323,000.00	66,454,756.03	11,994.75	883,790.26	0.00	4,764,028.97	0.00	0.00	0.00	0.00	65,558,971.02	25-Jul-47	N/A	N/A
AIO	782,152,000.00	743,469,450.28	0.00	0.00	0.00	0.00	0.00	0.00	0.00	0.00	734,511,574.62	25-May-12	N/A	N/A
M1	20,797,000.00	20,797,000.00	0.00	0.00	0.00	0.00	0.00	0.00	0.00	0.00	20,797,000.00	25-Jul-47	N/A	N/A
M2	16,728,000.00	16,728,000.00	0.00	0.00	0.00	0.00	0.00	0.00	0.00	0.00	16,728,000.00	25-Jul-47	N/A	N/A
M3	9,946,000.00	9,946,000.00	0.00	0.00	0.00	0.00	0.00	0.00	0.00	0.00	9,946,000.00	25-Jul-47	N/A	N/A
M4	6,781,000.00	6,781,000.00	0.00	0.00	0.00	0.00	0.00	0.00	0.00	0.00	6,781,000.00	25-Jul-47	N/A	N/A
M5	8,590,000.00	8,590,000.00	0.00	0.00	0.00	0.00	0.00	0.00	0.00	0.00	8,590,000.00	25-Jul-47	N/A	N/A
M6	6,781,000.00	6,781,000.00	0.00	0.00	0.00	0.00	0.00	0.00	0.00	0.00	6,781,000.00	25-Jul-47	N/A	N/A
M7	7,685,000.00	7,685,000.00	0.00	0.00	0.00	0.00	0.00	0.00	0.00	0.00	7,685,000.00	25-Jul-47	N/A	N/A
M8	6,329,000.00	6,329,000.00	0.00	0.00	0.00	0.00	0.00	0.00	0.00	0.00	6,329,000.00	25-Jul-47	N/A	N/A
M9	5,425,000.00	5,425,000.00	0.00	0.00	0.00	0.00	0.00	0.00	0.00	0.00	5,425,000.00	25-Jul-47	N/A	N/A
M10	5,877,000.00	5,877,000.00	0.00	0.00	0.00	0.00	0.00	0.00	0.00	0.00	5,877,000.00	25-Jul-47	N/A	N/A
P	100.00	100.00	0.00	0.00	0.00	0.00	0.00	0.00	0.00	0.00	100.00	25-Jul-47	N/A	N/A
X-S	904,221,465.93	865,535,094.28	0.00	0.00	0.00	0.00	0.00	0.00	0.00	0.00	856,577,218.62	25-Jul-47	N/A	N/A
S-X	904,221,465.93	865,535,094.28	0.00	0.00	0.00	0.00	0.00	0.00	0.00	0.00	856,577,218.62	25-Jul-47	N/A	N/A
C-X	904,221,465.93	865,535,094.28	0.00	0.00	0.00	0.00	0.00	0.00	0.00	0.00	856,577,218.62	25-Jul-47	N/A	N/A
LT-R	0.00	0.00	0.00	0.00	0.00	0.00	0.00	0.00	0.00	0.00	0.00	25-Jul-47	N/A	N/A
R	0.00	0.00	0.00	0.00	0.00	0.00	0.00	0.00	0.00	0.00	0.00	25-Jul-47	N/A	N/A
Total	877,091,100.00	838,408,550.29	119,947.88	8,837,927.79	0.00	47,640,425.38	0.00	0.00	0.00	0.00	829,450,674.62			



**Lehman XS Trust
Mortgage Pass-Through Certificates
Series 2007-14H**

***Distribution Date: 26-Nov-07
Ratings Information***

Class	CUSIP	----- Original Ratings -----				----- Ratings Change / Change Date ⁽¹⁾ -----			
		Fitch	Moody's	DBRS	S&P	Fitch	Moody's	DBRS	S&P
A1-1	52525LAQ3	NR	Aaa	NR	AAA				
A1-2	52525LAR1	NR	Aaa	NR	AAA				
A2-1-1	52525LAT7	NR	Aaa	NR	AAA				
A2-1-2	52525LAU4	NR	Aaa	NR	AAA				
A2-2	52525LAS9	NR	Aaa	NR	AAA				
A3	52525LAC4	NR	Aaa	NR	AAA				
A4	52525LAD2	NR	Aaa	NR	AAA				
AIO	52525LAP5	NR	Aaa	NR	AAA				
M1	52525LAE0	NR	Aa1	NR	AA+				
M2	52525LAF7	NR	Aa2	NR	AA+				
M3	52525LAG5	NR	Aa3	NR	AA				
M4	52525LAH3	NR	A1	NR	AA				
M5	52525LAJ9	NR	A2	NR	AA				
M6	52525LAK6	NR	A3	NR	A+				
M7	52525LAL4	NR	Baa1	NR	A				
M8	52525LAM2	NR	Baa2	NR	A-				
M9	52525LAN0	NR	Baa3	NR	BBB+				
M10	52525LAV2	NR	NR	NR	BBB				
P	9ABSDH95	NR	NR	NR	NR				
X	9ABSDH96	NR	NR	NR	NR				

NR - Designates that the class was not rated by the rating agency.

⁽¹⁾ Changed ratings provided on this report are based on information provided by the applicable rating agency via electronic transmission. It shall be understood that this transmission will generally have been provided to LaSalle within 30 days of the payment date listed on this statement. Because ratings may have changed during the 30 day window, or may not be being provided by the rating agency in an electronic format and therefore not being updated on this report, LaSalle recommends that investors obtain current rating information directly from the rating agency.



**Lehman XS Trust
Mortgage Pass-Through Certificates
Series 2007-14H**

***Distribution Date: 26-Nov-07
Asset-Backed Facts ~ 15 Month Historical Loan Status Summary Part I (as of Cut-Off)***

Distribution Date	Count	Current Balance	Delinq 1 Month Count	Delinq 1 Month Balance	Delinq 2 Months Count	Delinq 2 Months Balance	Delinq 3+ Months Count	Delinq 3+ Months Balance	Bankruptcy Count	Bankruptcy Balance	Foreclosure Count	Foreclosure Balance	REO Count	REO Balance
Total (All Loans)														
26-Nov-07	2,926	764,082,272	120	42,223,405	79	27,758,427	4	1,681,290	4	612,717	65	20,166,859	1	52,250
25-Oct-07	3,054	805,302,252	108	38,152,487	68	21,455,426	2	127,929	2	497,000	0	0	0	0
25-Sep-07	3,274	872,608,349	6	2,112,999	0	0	0	0	1	187,000	0	0	0	0
27-Aug-07	3,336	886,563,603	2	427,500	0	0	0	0	1	99,598	0	0	0	0

Total (All Loans)														
26-Nov-07	91.47%	89.20%	3.75%	4.93%	2.47%	3.24%	0.13%	0.20%	0.13%	0.07%	2.03%	2.35%	0.03%	0.01%
25-Oct-07	94.43%	93.04%	3.34%	4.41%	2.10%	2.48%	0.06%	0.01%	0.06%	0.06%	0.00%	0.00%	0.00%	0.00%
25-Sep-07	99.79%	99.74%	0.18%	0.24%	0.00%	0.00%	0.00%	0.00%	0.03%	0.02%	0.00%	0.00%	0.00%	0.00%
27-Aug-07	99.91%	99.94%	0.06%	0.05%	0.00%	0.00%	0.00%	0.00%	0.03%	0.01%	0.00%	0.00%	0.00%	0.00%

Delinquency Balances are Exclusive of REO, Foreclosures and Bankruptcies.



Lehman XS Trust
Mortgage Pass-Through Certificates
Series 2007-14H

Distribution Date: 26-Nov-07
Asset-Backed Facts ~ 15 Month Historical Loan Status Summary Part II (as of Cut-Off)

Distribution Date	----- In Foreclosure and Delinquent -----								----- In REO and Delinquent -----								----- In Bankruptcy and Delinquent -----							
	Current		31-60 Days		61-90 Days		90 + Days		Current		31-60 Days		61-90 Days		90 + Days		Current		31-60 Days		61-90 Days		90 + Days	
	#	Balance	#	Balance	#	Balance	#	Balance	#	Balance	#	Balance	#	Balance	#	Balance	#	Balance	#	Balance	#	Balance	#	Balance
Total (All Loans)																								
26-Nov-07	0	0	0	0	2	534,990	63	19,631,869	0	0	0	0	0	0	1	52,250	0	0	3	302,717	0	0	1	310,000
25-Oct-07	0	0	0	0	0	0	0	0	0	0	0	0	0	0	0	0	0	0	1	187,000	1	310,000	0	0
25-Sep-07	0	0	0	0	0	0	0	0	0	0	0	0	0	0	0	0	1	187,000	0	0	0	0	0	0
27-Aug-07	0	0	0	0	0	0	0	0	0	0	0	0	0	0	0	0	1	99,598	0	0	0	0	0	0

Total (All Loans)																								
26-Nov-07	0.00%	0.00%	0.00%	0.00%	0.06%	0.06%	1.97%	2.29%	0.00%	0.00%	0.00%	0.00%	0.00%	0.00%	0.03%	0.01%	0.00%	0.00%	0.09%	0.04%	0.00%	0.00%	0.03%	0.04%
25-Oct-07	0.00%	0.00%	0.00%	0.00%	0.00%	0.00%	0.00%	0.00%	0.00%	0.00%	0.00%	0.00%	0.00%	0.00%	0.00%	0.00%	0.00%	0.00%	0.03%	0.02%	0.03%	0.04%	0.00%	0.00%
25-Sep-07	0.00%	0.00%	0.00%	0.00%	0.00%	0.00%	0.00%	0.00%	0.00%	0.00%	0.00%	0.00%	0.00%	0.00%	0.00%	0.00%	0.03%	0.02%	0.00%	0.00%	0.00%	0.00%	0.00%	0.00%
27-Aug-07	0.00%	0.00%	0.00%	0.00%	0.00%	0.00%	0.00%	0.00%	0.00%	0.00%	0.00%	0.00%	0.00%	0.00%	0.00%	0.00%	0.03%	0.01%	0.00%	0.00%	0.00%	0.00%	0.00%	0.00%



Lehman XS Trust
Mortgage Pass-Through Certificates
Series 2007-14H

Distribution Date: 26-Nov-07
Asset-Backed Facts ~ 15 Month Historical Payoff/Loss Summary

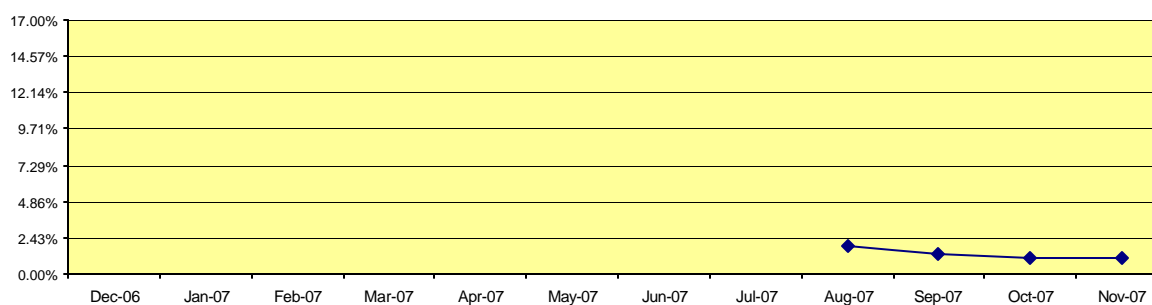
Distribution Date	Ending Pool		Payoffs		Insurance	Substitution	Liquidation	Realized Losses		Remaining Term	Curr Weighted Avg.	
	#	Balance	#	Balance	Proceeds	Proceeds	Proceeds	#	Amount	Life	Coupon	Remit
Total (All Loans)												
26-Nov-07	3,199	856,577,219	35	8,808,445	0.00	0.00	0.00	0	0	353	8.83%	8.35%
25-Oct-07	3,234	865,535,094	47	9,080,633	0.00	0.00	0.00	0	0	354	8.84%	8.36%
25-Sep-07	3,281	874,908,347	58	11,944,460	0.00	0.00	0.00	0	0	355	8.85%	8.37%
27-Aug-07	3,339	887,090,701	77	16,984,603	0.00	0.00	0.00	0	0	356	8.86%	8.38%

**Lehman XS Trust
Mortgage Pass-Through Certificates
Series 2007-14H**

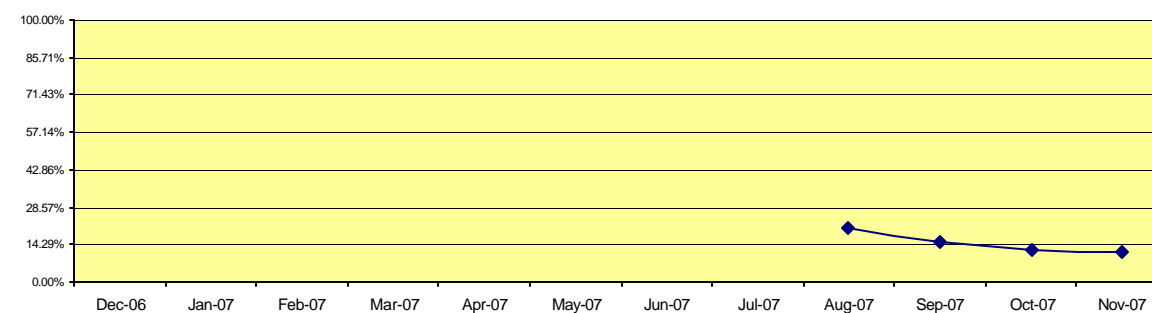
**Distribution Date: 26-Nov-07
Prepayment Summary
Total (All Loans)**

SMM (Single Monthly Mortality)
Total

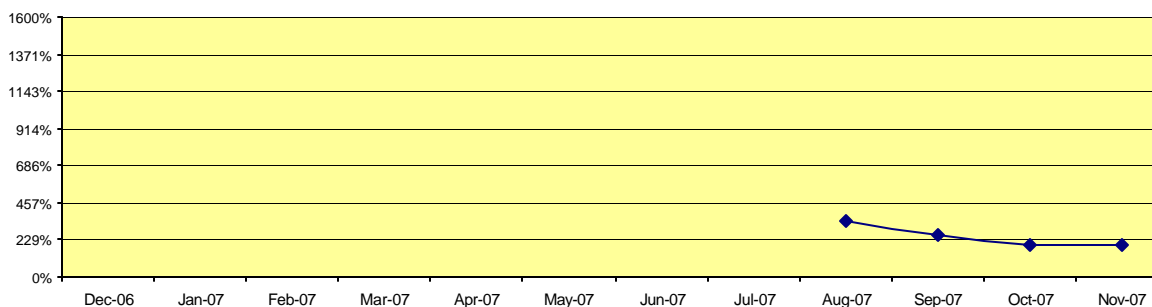
Current Period	1.02%
3-Month Average	1.15%
6-Month Average	1.33%
12-Month Average	1.33%
Average Since Cut-Off	1.33%


CPR (Conditional Prepayment Rate)
Total

Current Period	11.59%
3-Month Average	12.91%
6-Month Average	14.77%
12-Month Average	14.77%
Average Since Cut-Off	14.77%


PSA (Public Securities Association)
Total

Current Period	193%
3-Month Average	215%
6-Month Average	246%
12-Month Average	246%
Average Since Cut-Off	246%



SMM	Single Monthly Mortality	$(\text{Partial and Full Prepayments} + \text{Repurchases} + \text{Curtailments} + \text{Liquidations} + \text{Other Prin Proceeds}) / (\text{Beginning Collateral Bal} - \text{Scheduled Prin})$
CPR	Conditional Prepayment Rate	$1 - (1 - \text{SMM})^{12}$
PSA	Public Securities Association	$100 * \text{CPR} / (0.2 * \text{MIN}(30, \text{WAS}))$
WAS	Weighted Average Seasoning	$(\text{Original Term} - \text{Remaining Term}) * (\text{Current Scheduled Balance} / \text{Deal Scheduled Principal Balance})$



**Lehman XS Trust
Mortgage Pass-Through Certificates
Series 2007-14H**

***Distribution Date: 26-Nov-07
Mortgage Loan Characteristics Part I
Total (All Loans)***

Distribution by Current Ending Principal Balance

Min	Max	Count	% of Total	Balance	% of Total
0	to 76,000	329	10.28%	18,764,384	2.19%
76,000	to 106,000	266	8.32%	24,115,441	2.82%
106,000	to 136,000	282	8.82%	34,288,369	4.00%
136,000	to 166,000	308	9.63%	46,377,531	5.41%
166,000	to 196,000	214	6.69%	38,756,383	4.52%
196,000	to 228,000	206	6.44%	43,725,094	5.10%
228,000	to 285,000	345	10.78%	88,399,728	10.32%
285,000	to 342,000	270	8.44%	84,209,394	9.83%
342,000	to 399,000	170	5.31%	62,483,943	7.29%
399,000	to 456,000	262	8.19%	112,894,659	13.18%
456,000	to 515,000	230	7.19%	111,898,027	13.06%
515,000	to 1,258,000	317	9.91%	190,664,265	22.26%
		3,199	100.00%	856,577,219	100.00%

Distribution by Cut-off Principal Balance

Min	Max	Count	% of Total	Balance	% of Total
1,000	to 75,000	345	10.10%	19,252,253	2.13%
75,000	to 105,000	310	9.07%	27,814,096	3.08%
105,000	to 135,000	309	9.05%	37,462,472	4.14%
135,000	to 165,000	322	9.43%	48,336,882	5.35%
165,000	to 195,000	232	6.79%	41,781,941	4.62%
195,000	to 223,000	191	5.59%	39,994,491	4.42%
223,000	to 280,000	364	10.66%	91,599,101	10.13%
280,000	to 337,000	301	8.81%	92,733,215	10.26%
337,000	to 394,000	190	5.56%	69,068,502	7.64%
394,000	to 451,000	257	7.52%	109,723,316	12.13%
451,000	to 510,000	254	7.44%	122,369,469	13.53%
510,000	to 1,259,000	341	9.98%	204,085,728	22.57%
		3,416	100.00%	904,221,466	100.00%

Distribution by Current Mortgage Rate

Min	Max	Count	% of Total	Balance	% of Total
4.75%	to 7.44%	308	9.63%	119,285,722	13.93%
7.44%	to 7.78%	206	6.44%	74,588,504	8.71%
7.78%	to 8.13%	223	6.97%	71,482,296	8.35%
8.13%	to 8.47%	215	6.72%	68,884,090	8.04%
8.47%	to 8.81%	327	10.22%	92,026,609	10.74%
8.81%	to 9.20%	337	10.53%	88,004,415	10.27%
9.20%	to 9.50%	311	9.72%	67,558,969	7.89%
9.50%	to 9.80%	273	8.53%	58,847,690	6.87%
9.80%	to 10.09%	270	8.44%	58,883,213	6.87%
10.09%	to 10.39%	210	6.56%	45,080,805	5.26%
10.39%	to 10.72%	197	6.16%	42,698,177	4.98%
10.72%	to 15.63%	322	10.07%	69,236,729	8.08%
		3,199	100.00%	856,577,219	100.00%

Distribution by Original Mortgage Rate

Min	Max	Count	% of Total	Balance	% of Total
4.75%	to 7.38%	344	10.07%	124,373,692	13.75%
7.38%	to 7.73%	185	5.42%	64,581,602	7.14%
7.73%	to 8.09%	254	7.44%	81,476,767	9.01%
8.09%	to 8.45%	253	7.41%	77,896,036	8.61%
8.45%	to 8.81%	341	9.98%	95,120,832	10.52%
8.81%	to 9.18%	341	9.98%	88,264,691	9.76%
9.18%	to 9.47%	267	7.82%	57,862,815	6.40%
9.47%	to 9.77%	354	10.36%	76,642,634	8.48%
9.77%	to 10.06%	294	8.61%	63,966,997	7.07%
10.06%	to 10.36%	208	6.09%	45,706,262	5.05%
10.36%	to 10.69%	226	6.62%	49,631,828	5.49%
10.69%	to 15.63%	349	10.22%	78,697,308	8.70%
		3,416	100.00%	904,221,466	100.00%



Lehman XS Trust
Mortgage Pass-Through Certificates
Series 2007-14H

Distribution Date: 26-Nov-07
Mortgage Loan Characteristics Part II
Total (All Loans)

Distribution by Product Characteristics (Current)

Product Type	# of Loans	Ending Balance	% of Balance	WAMM	WAC
Adjustable	2,308	713,086,605	83.25%	353.38	8.65%
Fixed 1st Lien	891	143,490,613	16.75%	349.92	9.69%

Total 3,199 856,577,219 100.00%

Distribution by Product Characteristics (Cut-off)

Product Type	# of Loans	Original Principal Balance	% of Balance	WAMM	WAC
Adjustable	2,457	748,526,017	82.78%	360.06	8.66%
Fixed 1st Lien	959	155,695,449	17.22%	357.26	9.75%

Total 3,416 904,221,466 100.00%

Distribution by Property Types (Current)

Property Type	# of Loans	Ending Balance	% of Balance	WAMM	WAC
SF Unattached Dwelling	1,903	490,804,311	57.30%	352.49	8.68%
PUD	513	162,323,684	18.95%	353.82	8.70%
Multifamily	475	122,159,080	14.26%	352.87	9.42%
Condo - Low Facility	294	79,042,288	9.23%	352.94	9.03%
Manufactured Housing	11	1,402,671	0.16%	333.44	9.16%
Other	3	845,184	0.10%	350.83	8.77%

Total 3,199 856,577,219 100.00%

Distribution by Property Types (Cut-off)

Property Type	# of Loans	Ending Balance	% of Balance	WAMM	WAC
SF Unattached Dwelling	2,043	516,305,363	57.10%	359.48	8.69%
PUD	545	173,154,819	19.15%	359.90	8.76%
Multifamily	501	129,576,377	14.33%	359.28	9.46%
Condo - Low Facility	306	82,136,294	9.08%	360.00	9.05%
Manufactured Housing	18	2,203,084	0.24%	360.00	7.25%
Other	3	845,529	0.09%	360.00	8.77%

Total 3,416 904,221,466 100.00%



Lehman XS Trust
Mortgage Pass-Through Certificates
Series 2007-14H

Distribution Date: 26-Nov-07
Mortgage Loan Characteristics Part II
Total (All Loans)

Distribution by Occupancy Type (Current)

Occupancy Type	# of Loans	Ending Balance	% of Balance	WAMM	WAC
Owner Occupied - Primary Residence	1,645	562,004,890	65.61%	352.63	8.41%
Non-Owner Occupied	1,351	233,399,105	27.25%	353.06	9.72%
Owner Occupied - Secondary Residence	203	61,173,223	7.14%	353.44	9.24%

Total 3,199 856,577,219 100.00%

Distribution by Loan Purpose (Current)

Loan Purpose	# of Loans	Ending Balance	% of Balance	WAMM	WAC
Purchase	2,434	636,897,698	74.35%	353.55	9.10%
Refinance/Equity Takeout	497	144,636,378	16.89%	350.79	8.15%
Refinance/No Cash Out	265	74,601,120	8.71%	350.51	7.77%
Refinance Investment Property	3	442,023	0.05%	330.33	8.49%

Total 3,199 856,577,219 100.00%

Distribution by Occupancy Type (Cut-off)

Occupancy Type	# of Loans	Ending Balance	% of Balance	WAMM	WAC
Owner Occupied - Primary Residence	1,729	584,645,722	64.66%	359.62	8.41%
Non-Owner Occupied	1,476	255,711,379	28.28%	359.39	9.75%
Owner Occupied - Secondary Residence	211	63,864,365	7.06%	360.00	9.24%

Total 3,416 904,221,466 100.00%

Distribution by Loan Purpose (Cut-off)

Loan Purpose	# of Loans	Ending Balance	% of Balance	WAMM	WAC
Purchase	2,619	678,273,553	75.01%	359.78	9.14%
Refinance/Equity Takeout	510	147,337,947	16.29%	358.21	8.16%
Refinance/No Cash Out	284	78,166,536	8.64%	360.39	7.61%
Refinance Investment Property	3	443,431	0.05%	360.00	7.16%

Total 3,416 904,221,466 100.00%



Lehman XS Trust
Mortgage Pass-Through Certificates
Series 2007-14H

Distribution Date: 26-Nov-07
Mortgage Loan Characteristics Part II
Total (All Loans)

Distribution by Originator Concentration > 10% (Current)

Originator	# of Loans	Ending Balance	% of Balance	WAMM	WAC
Unknown	3,199	856,577,219	100.00%	352.80	8.82%

Distribution by Originator Concentration > 10% (Cut-off)

Originator	# of Loans	Ending Balance	% of Balance	WAMM	WAC
Unknown	3,416	904,221,466	100.00%	359.58	8.85%

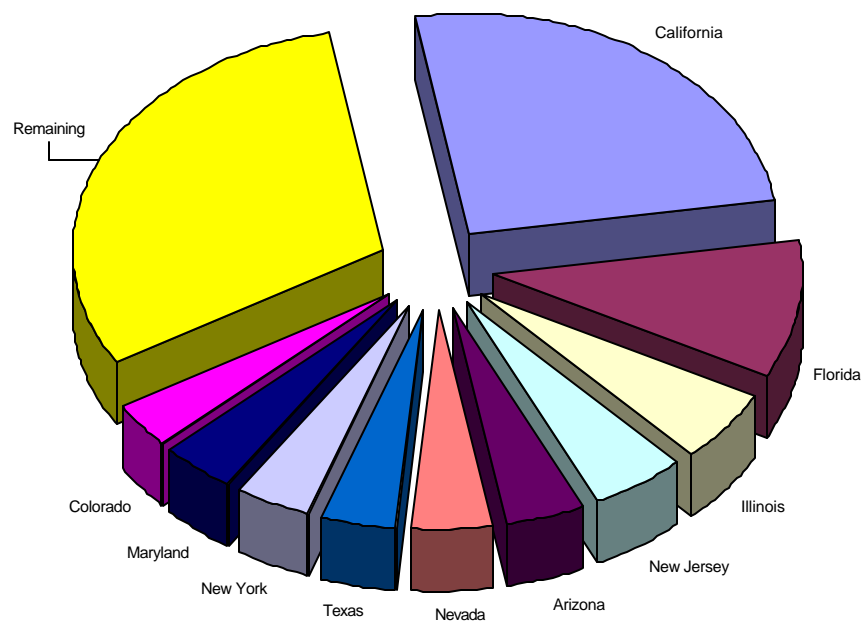
**Lehman XS Trust
Mortgage Pass-Through Certificates
Series 2007-14H**

***Distribution Date: 26-Nov-07
Geographic Concentration
Total (All Loans)***

Top 10 Current State Concentration

Geographic Distribution	# of Loans	Balance ⁽¹⁾	% of Balance	WAMM	WAC
California	473	217,477,316	25.39%	354	7.85%
Florida	311	86,382,118	10.08%	353	9.34%
Illinois	186	47,087,712	5.50%	354	9.47%
New Jersey	125	41,452,592	4.84%	354	9.37%
Arizona	119	35,405,623	4.13%	353	8.77%
Nevada	97	35,368,144	4.13%	354	8.71%
Texas	230	34,163,879	3.99%	351	9.39%
New York	86	33,647,822	3.93%	353	9.08%
Maryland	105	32,936,195	3.85%	354	8.97%
Colorado	116	28,839,020	3.37%	354	8.94%
Remaining	1,351	263,816,797	30.80%	351	9.14%

Top 10 Current State Concentration



Top 10 Original State Concentration

Geographic Distribution	# of Loans	Balance ⁽¹⁾	% of Balance	WAMM	WAC
California	485	222,591,632	24.62%	360	7.89%
Florida	316	88,633,800	9.80%	361	9.32%
Illinois	204	52,597,122	5.82%	360	9.46%
New Jersey	134	44,105,008	4.88%	360	9.40%
Arizona	128	38,016,168	4.20%	360	8.85%
Nevada	103	37,226,254	4.12%	360	8.75%
Texas	239	36,176,653	4.00%	359	9.38%
New York	88	34,557,539	3.82%	359	9.10%
Maryland	110	34,017,329	3.76%	360	9.02%
Colorado	130	32,108,029	3.55%	360	9.00%
Remaining	1,479	284,191,931	31.43%	359	9.13%

⁽¹⁾ Based on Current Period Ending Principal Balance



Lehman XS Trust
Mortgage Pass-Through Certificates
Series 2007-14H

Distribution Date: 26-Nov-07
Current Period Realized Loss Detail
Total (All Loans)

Disclosure Control #	Period	Original Liquidation Balance	Net Liquidation Proceeds	Loss-Loan Non- adjusted	Loss to Trust	Loss-Certs Non- adjusted	Subsequent Recov/(Exp)	Loss-Loan Adjusted	Loss-Certs Adjusted	Liq Type	Adj Type
No Realized Losses Reported for the Current Period											
Current Total		0.00	0.00	0.00	0.00	0.00	0.00	0.00	0.00		
Cumulative		0.00	0.00	0.00	0.00	0.00	0.00	0.00	0.00		

Liq. Type Code - Legend

Charge-off	C	REO
Matured	M	Short Pay
Repurchase	N	Third Party
Note Sale	O	Write-off
Paid in Full	P	Assigned

Adjustment Legend

Escrow Bal/Adv	1	Third Party	6
MREC	2	Charged Off/Matured	7
Rest'd Escrow	3	Side Note	8
Replacement Res.	4	Manual	9
Suspense	5		



Lehman XS Trust
Mortgage Pass-Through Certificates
Series 2007-14H

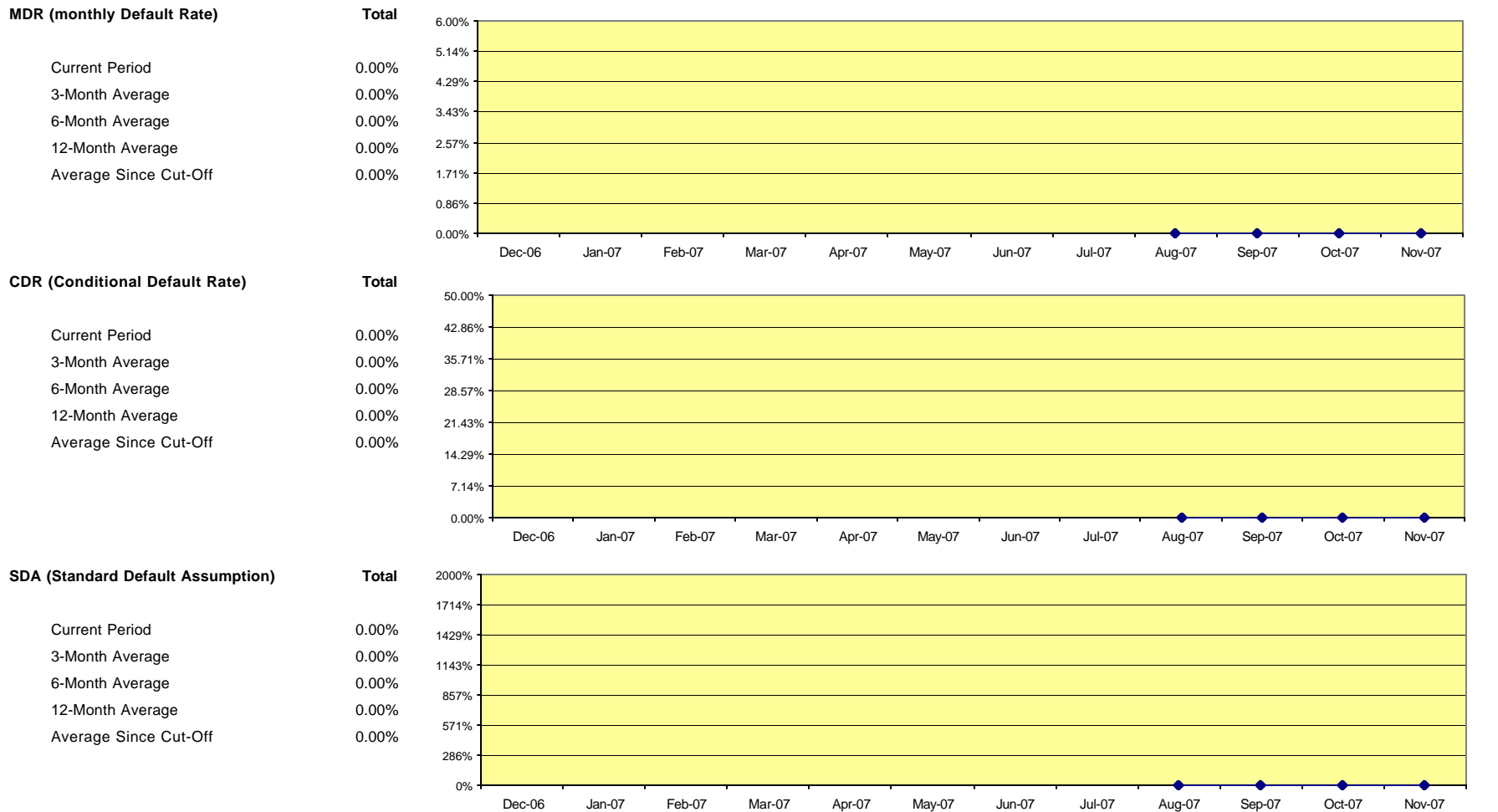
Distribution Date: 26-Nov-07
Historical Realized Loss Summary
Total (All Loans)

Distribution Date	----- Current Realized Loss -----				----- Previous Liquidations/Payoffs -----						Realized Loss Adjusted	Cumulative Realized Loss
	Beginning Scheduled Balance	Net Liquidation Proceeds	Realized Loss	Loan Count	Claims on Prior Liquidations		Recovery on Prior Liquidations		(Claims)/Recoveries on Prior Payoffs			
					Amount	Count	Amount	Count	Amount	Count		
26-Nov-07	0.00	0.00	0.00	0	0.00	0	0.00	0	0.00	0	0.00	0.00
25-Oct-07	0.00	0.00	0.00	0	0.00	0	0.00	0	0.00	0	0.00	0.00
25-Sep-07	0.00	0.00	0.00	0	0.00	0	0.00	0	0.00	0	0.00	0.00
27-Aug-07	0.00	0.00	0.00	0	0.00	0	0.00	0	0.00	0	0.00	0.00
Total	0.00	0.00	0.00	0	0.00	0	0.00	0	0.00	0	0.00	



**Lehman XS Trust
Mortgage Pass-Through Certificates
Series 2007-14H**

***Distribution Date: 26-Nov-07
Realized Loss Summary
Total (All Loans)***



MDR	Monthly Default Rate	(Beginning Principal Balance of Liquidated Loans) / (Total Beginning Principal Balance)
CDR	Conditional Default Rate	$1 - (1 - \text{MDR})^{12}$
SDA	Standard Default Assumption	If WAS=30 then CDR/(WAS*0.02) else if 30<WAS=60 then CDR/0.6 else if 60<WAS=120 then CDR/(0.6-((WAS-60)*0.0095)) else if WAS>120 then CDR/0.03
WAS	Weighted Average Seasoning	(Original Term - Remaining Term) * (Current Scheduled Balance / Deal Scheduled Principal Balance)



**Lehman XS Trust
Mortgage Pass-Through Certificates
Series 2007-14H**

***Distribution Date: 26-Nov-07
Material Breaches Detail***

Disclosure Control #	Loan Group #	Ending Principal Balance	Material Breach Date	Material Breach Description
<i>No Material Breaches Reported</i>				

Material breaches of pool asset representation or warranties or transaction covenants.



**Lehman XS Trust
Mortgage Pass-Through Certificates
Series 2007-14H**

***Distribution Date: 26-Nov-07
Modified Loan Detail
Total (All Loans)***

Disclosure Control #	Loan Group #	Modified Maturity Date	Cutoff Maturity Date	Modification Description
-------------------------	--------------	---------------------------	-------------------------	--------------------------

No Prior Loan Modification Reported

Modifications include any extensions or waivers to the mortgage loan terms, fees, penalties or payments during the preceding calendar month or that have become material over time.



**Lehman XS Trust
Mortgage Pass-Through Certificates
Series 2007-14H**

Distribution Date: 26-Nov-07
Historical Collateral Level REO Report
Total (All Loans)

Disclosure Control #	REO Date	City	State	Property Type	Actual Balance	Scheduled Balance	Recent Appraisal Value	Appraisal Date	Appraisal Reduction Amount	Date Liquidated	Liquidation Proceeds	Liquidation Expenses	Realized Loss
40341877	1-Nov-07	Kalamazoo	MI	SF Unattached Dwelling	52,250.00	52,250.00	0.00						
Total					52,250.00	52,250.00	0.00		0.00		0.00	0.00	0.00



Lehman XS Trust
Mortgage Pass-Through Certificates
Series 2007-14H

Distribution Date: 26-Nov-07
Substitution Detail History

- - - Loans Substituted Into Pool - - -

Investor #	Period	Beginning Principal Balance
------------	--------	-----------------------------

- - - - - Loans Substituted Out of Pool - - - - -

Investor #	Period	Beginning Principal Balance	Adjusted for Principal	Substitution Code
------------	--------	-----------------------------	------------------------	-------------------

No Substituted Loans Reported



Lehman XS Trust
Mortgage Pass-Through Certificates
Series 2007-14H

Distribution Date: 26-Nov-07
Substitution Detail History Summary

- - - Loans Substituted Into Pool - - -

- - - Loans Substituted Out of Pool - - -

Period	Count	Beginning Principal Balance	Count	Beginning Principal Balance	Adjusted for Principal	Difference Into vs. Out
<i>No History of Substituted Loans Reported</i>						