

Lehman XS Trust
Mortgage Pass-Through Certificates
Series 2007-14H

Distribution Date: 25-Sep-07

ABN AMRO Acct : 724932.1

Payment Date: 25-Sep-07
Prior Payment: 27-Aug-07
Next Payment: 25-Oct-07
Record Date: 24-Sep-07

Distribution Count: 2

Closing Date: 31-Jul-07
First Pay. Date: 27-Aug-07
Rated Final Payment Date: 25-Jul-47
Determination Date: 18-Sep-07

Delinq Method: OTS

Outside Parties To The Transaction

Depositor: Structured Asset Securities Corporation

Underwriter: Lehman Brothers Inc.

Master Servicer: Aurora Loan Services LLC

Rating Agency: Fitch/Standard & Poor's

Contact Information:

Analyst: David Paravano 714.259.6247
david.paravano@abnamro.com

Administrator: Mason Arion 312.992.2835
mason.arion@abnamro.com

LaSalle Website: www.etrustee.net

Lehman XS Trust
Mortgage Pass-Through Certificates
Series 2007-14H

Table of Contents

<i>Content:</i>	<i>Pages</i>
Statement to Certificate Holders	3
Statement to Certificate Holders (Factors)	4
Pool/Non-Pool Funds Cash Reconciliation	5
Pool Detail and Performance Indicators	6
Bond Interest Reconciliation Part I	7
Bond Interest Reconciliation Part II	8-9
Bond Principal Reconciliation	10
Rating Information	11
15 Month Loan Status Summary Part I	12
15 Month Loan Status Summary Part II	13
15 Month Historical Payoff Summary	14
Prepayment Summary	15
Mortgage Loan Characteristics Part I	16
Mortgage Loan Characteristics Part II	17-19
Geographic Concentration	20
Current Period Realized Loss Detail	21
Historical Realized Loss Summary	22
Realized Loss Summary	23
Material Breaches Detail	24
Modified Loan Detail (Historical)	25
Historical Collateral Level REO Report	26
Substitution Detail History	27
Substitution Detail History Summary	28

Lehman XS Trust
Mortgage Pass-Through Certificates
Series 2007-14H

Distribution Date: 25-Sep-07
BOND PAYMENT

Class	CUSIP	Original Face Value ⁽¹⁾	Beginning Certificate Balance	Principal Payment	Principal Adjustment or Loss	Deferred Interest	Ending Certificate Balance	Interest Payment ⁽²⁾	Interest Adjustment	Pass-Through Rate
A1-1	52525LAQ3	208,000,000.00	202,699,559.44	3,770,190.55	0.00	0.00	198,929,368.89	949,506.67	0.00	5.8150000000%
A1-2	52525LAR1	9,636,000.00	9,636,000.00	0.00	0.00	0.00	9,636,000.00	46,612.81	0.00	6.0050000000%
A2-1-1	52525LAT7	261,999,000.00	253,009,008.62	6,394,559.12	0.00	0.00	246,614,449.49	1,174,980.87	0.01	5.7650000000%
A2-1-2	52525LAU4	32,752,000.00	31,628,178.16	799,371.76	0.00	0.00	30,828,806.41	146,882.14	0.00	5.7650000000%
A2-2	52525LAS9	120,522,000.00	120,522,000.00	0.00	0.00	0.00	120,522,000.00	573,299.72	0.00	5.9050000000%
A3	52525LAC4	78,920,000.00	78,920,000.00	0.00	0.00	0.00	78,920,000.00	384,943.26	0.00	6.0550000000%
A4	52525LAD2	70,323,000.00	68,610,310.55	1,218,231.86	0.00	0.00	67,392,078.68	323,602.44	0.00	5.8550000000%
AIO	52525LAP5	782,152,000.00 N	765,025,056.75	0.00	0.00	0.00	752,842,703.46	793,713.50	0.00	1.2450000000%
M1	52525LAE0	20,797,000.00	20,797,000.00	0.00	0.00	0.00	20,797,000.00	104,790.88	0.00	6.2550000000%
M2	52525LAF7	16,728,000.00	16,728,000.00	0.00	0.00	0.00	16,728,000.00	87,657.04	0.00	6.5050000000%
M3	52525LAG5	9,946,000.00	9,946,000.00	0.00	0.00	0.00	9,946,000.00	56,124.45	0.00	7.0050000000%
M4	52525LAH3	6,781,000.00	6,781,000.00	0.00	0.00	0.00	6,781,000.00	40,995.85	0.00	7.5050000000%
M5	52525LAJ9	8,590,000.00	8,590,000.00	0.00	0.00	0.00	8,590,000.00	51,932.52	0.00	7.5050000000%
M6	52525LAK6	6,781,000.00	6,781,000.00	0.00	0.00	0.00	6,781,000.00	40,995.85	0.00	7.5050000000%
M7	52525LAL4	7,685,000.00	7,685,000.00	0.00	0.00	0.00	7,685,000.00	46,461.16	0.00	7.5050000000%
M8	52525LAM2	6,329,000.00	6,329,000.00	0.00	0.00	0.00	6,329,000.00	38,263.20	0.00	7.5050000000%
M9	52525LAN0	5,425,000.00	5,425,000.00	0.00	0.00	0.00	5,425,000.00	32,797.89	0.00	7.5050000000%
M10	52525LAV2	5,877,000.00	5,877,000.00	0.00	0.00	0.00	5,877,000.00	35,530.55	0.00	7.5050000000%
P	9ABSDH95	100.00	100.00	0.00	0.00	0.00	100.00	61,233.70	61,233.70	N/A
X	9ABSDH96	904,221,465.93 N	887,090,700.76	0.00	0.00	0.00	874,908,347.47	1,280,317.82	1,280,317.82	N/A
LT-R	9ABSDH98	0.00	0.00	0.00	0.00	0.00	0.00	0.00	0.00	N/A
R	9ABSDH97	0.00	0.00	0.00	0.00	0.00	0.00	0.00	0.00	N/A
Total		877,091,100.00	859,964,156.76	12,182,353.29	0.00	0.00	847,781,803.47	6,270,642.32	1,341,551.53	
Total P&I Payment								18,452,995.61		

⁽¹⁾ N denotes notional balance not included in total ⁽²⁾ Accrued Interest plus/minus Interest Adjustment minus Deferred Interest equals Interest Payment



Lehman XS Trust
Mortgage Pass-Through Certificates
Series 2007-14H

Distribution Date: 25-Sep-07
Statement to Certificate Holders (FACTORS)
BOND PAYMENT

Class	CUSIP	Original Face Value	Beginning Certificate Balance *	Principal Payment *	Principal Adjustment or Loss	Deferred Interest *	Ending Certificate Balance *	Interest Payment *	Interest Adjustment*	Next Rate **
A1-1	52525LAQ3	208,000,000.00	974.517112692	18.125916106	0.000000000	0.000000000	956.391196591	4.564935913	0.000000000	5.44125000%
A1-2	52525LAR1	9,636,000.00	1000.000000000	0.000000000	0.000000000	0.000000000	999.999999736	4.837360938	0.000000000	5.63125000%
A2-1-1	52525LAT7	261,999,000.00	965.686924828	24.406807354	0.000000000	0.000000000	941.280117460	4.484676926	0.000000038	5.39125000%
A2-1-2	52525LAU4	32,752,000.00	965.686924828	24.406807523	0.000000000	0.000000000	941.280117460	4.484676966	0.000000000	5.39125000%
A2-2	52525LAS9	120,522,000.00	999.999999979	0.000000000	0.000000000	0.000000000	1000.000000000	4.756805562	0.000000000	5.53125000%
A3	52525LAC4	78,920,000.00	1000.000000000	0.000000000	0.000000000	0.000000000	1000.000000000	4.877638875	0.000000000	5.68125000%
A4	52525LAD2	70,323,000.00	975.645386932	17.323377273	0.000000000	0.000000000	958.322009578	4.601658632	0.000000000	5.48125000%
AIO	52525LAP5	782,152,000.00 N	978.102794281	0.000000000	0.000000000	0.000000000	962.527364840	1.014781654	0.000000000	N/A
M1	52525LAE0	20,797,000.00	1000.000000000	0.000000000	0.000000000	0.000000000	1000.000000000	5.038749820	0.000000000	5.88125000%
M2	52525LAF7	16,728,000.00	1000.000000000	0.000000000	0.000000000	0.000000000	1000.000000000	5.240138690	0.000000000	6.13125000%
M3	52525LAG5	9,946,000.00	1000.000000000	0.000000000	0.000000000	0.000000000	1000.000000000	5.642916750	0.000000000	6.63125000%
M4	52525LAH3	6,781,000.00	1000.000000000	0.000000000	0.000000000	0.000000000	1000.000000000	6.045693850	0.000000000	7.13125000%
M5	52525LAJ9	8,590,000.00	1000.000000000	0.000000000	0.000000000	0.000000000	1000.000000000	6.045694994	0.000000000	7.13125000%
M6	52525LAK6	6,781,000.00	1000.000000000	0.000000000	0.000000000	0.000000000	1000.000000000	6.045693850	0.000000000	7.13125000%
M7	52525LAL4	7,685,000.00	1000.000000000	0.000000000	0.000000000	0.000000000	1000.000000000	6.045694209	0.000000000	7.13125000%
M8	52525LAM2	6,329,000.00	1000.000000000	0.000000000	0.000000000	0.000000000	1000.000000000	6.045694422	0.000000000	7.13125000%
M9	52525LAN0	5,425,000.00	1000.000000000	0.000000000	0.000000000	0.000000000	1000.000000000	6.045694009	0.000000000	7.13125000%
M10	52525LAV2	5,877,000.00	1000.000000000	0.000000000	0.000000000	0.000000000	1000.000000000	6.045695083	0.000000000	7.13125000%
P	9ABSDH95	100.00	1000.000000000	0.000000000	0.000000000	0.000000000	1000.000000000	612337.000000000	612337.000000000	N/A
X	9ABSDH96	904,221,465.93 N	981.054679837	0.000000000	0.000000000	0.000000000	967.581925928	1.415933893	1.415933893	N/A
LT-R	9ABSDH98	0.00	0.000000000	0.000000000	0.000000000	0.000000000	0.000000000	0.000000000	0.000000000	N/A
R	9ABSDH97	0.00	0.000000000	0.000000000	0.000000000	0.000000000	0.000000000	0.000000000	0.000000000	N/A

* Per \$1,000 of Original Face Value ** Estimated



**Lehman XS Trust
Mortgage Pass-Through Certificates
Series 2007-14H**

***Distribution Date: 25-Sep-07
Cash Reconciliation Summary***

Pool Source of Funds		Non-Pool Source of Funds	
Interest Summary		Swap Agreement	
Interest Summary		Net Swap payment payable to the Swap Administrator	
Scheduled Interest	6,540,714.66		44,974.72
Fees	376,280.74	Net Swap payment payable to the Swap Provider	
Remittance Interest	6,164,433.92		0.00
Other Interest Proceeds/Shortfalls		Swap Termination payment payable to the Swap Administrator	
Prepayment Penalties	61,233.70		0.00
Other Interest Loss	0.00	Swap Termination payment payable to the Swap Provider	
Other Interest Proceeds	0.00		0.00
Non-advancing Interest	0.00	Cap Agreement	
Net PPIS/Relief Act Shortfall	0.00	Amt Received Under the Cap Agreement	
Modification Shortfall	0.00		0.00
Other Interest Proceeds/Shortfalls	61,233.70	Senior Principal Distribution Amount	
Interest Adjusted	6,225,667.62		12,182,353.29
Fee Summary		FDP Premiums	
Total Servicing Fees	185,197.59		0.00
Total Trustee Fees	0.00	Insurance Proceeds	
LPMI Fees	170,305.92		0.00
Credit Manager's Fees	0.00	Insurance Proceeds	
Misc. Fees / Trust Expense	0.00		0.00
Insurance Premium	20,777.23	P&I Due Certificate Holders	
Total Fees	376,280.74		18,452,995.64
Advances (Principal & Interest)			
Prior Month's Outstanding Advances	N/A		
Current Advances	5,806,372.15		
Reimbursement of Prior Advances	5,806,372.15		
Outstanding Advances	N/A		

P&I Advances as of the end of the Due Period do not reflect the amount of advances remitted by the Servicer on the Servicer Remittance Date due to additional proceeds received between the end of the Due Period and the Servicer Remittance Date and netted from the P&I Advances stated as of the end of the Due Period.



Lehman XS Trust
Mortgage Pass-Through Certificates
Series 2007-14H

Distribution Date: 25-Sep-07
Pool Detail and Performance Indicators Total (All Loans)

Pool Detail				Performance Indicators				Misc/Additional Information			
Pool Level Information				Factors Impacting Principal Payment Rules				WA Rates/Life			
Historical	Amount	Count		Delinquency Levels	Num	Den	%		Fixed	Adj	Overall
Cut-off Pool Balance	904,221,465.93	3,416		3 mo. Rolling Average	143,299	880,999,524	0.02%	WAC - Remit Current	9.48%	8.14%	8.37%
Cum Scheduled Principal	246,711.65			6 mo. Rolling Average	143,299	880,999,524	0.02%	WAC - Remit Original	9.50%	8.15%	8.38%
Cum Unscheduled Principal	29,066,406.81			12 mo. Rolling Average	143,299	880,999,524	0.02%	WAC - Current	9.73%	8.66%	8.85%
Cum Liquidations	0.00			Loss Levels	Amount	Count		WAC - Original	9.75%	8.68%	8.86%
Cum Repurchases	596,438.48			3 mo. Cum Loss	0.00	0		WAL - Current	352.07	355.35	354.79
				6 mo. Cum loss	0.00	0		WAL - Original	353.16	356.34	355.79
				12 mo. Cum Loss	0.00	0					
Current	Amount	Count	%	Triggers				Current Index Rate			
Beginning Pool	887,090,700.76	3,339	98.11%					5.505000%			
Scheduled Principal	122,577.48		0.01%					Next Index Rate			
Unscheduled Principal	12,059,775.81	58	1.33%					5.131250%			
Liquidations	0.00	0	0.00%	> Delinquency Trigger Event ⁽²⁾				NO			
Repurchases	0.00	0	0.00%	Delinquency Event Calc ⁽¹⁾				187,000.00 874,908,347 0.02%			
Ending Pool	874,908,347.47	3,281	96.76%	> Loss Trigger Event? ⁽³⁾				NO			
				Cumulative Loss				0 0.00%			
Average Loan Balance	266,659.05			> Overall Trigger Event?				NO			
Current Loss Detail	Amount			Step Down Date				Pool Composition			
Liquidation	0.00			Distribution Count				Properties			
Realized Loss	0.00							Balance			
Realized Loss Adjustment	0.00			Current Specified Enhancement % ⁽⁴⁾				% /Score			
Net Liquidation	0.00			Step Down % ⁽⁵⁾				Cut-off LTV			
				% of Current Specified Enhancement % ⁽⁶⁾				Cash Out/Refinance			
Credit Enhancement	Amount	%		> Step Down Date?				SFR			
Original OC	27,130,465.93	3.00%						Owner Occupied			
Target OC	27,126,644.00	3.00%		Extra Principal				FICO			
Beginning OC	27,126,644.00			Cumulative Extra Principal				Min			
OC Amount per PSA	27,126,644.01	3.00%		OC Release				Max			
Ending OC	27,126,644.00							W A			
Mezz Certificates	94,939,000.00	10.50%						712.52			
OC Deficiency	0.00										

Legend: (1) 60 Days+, REO, BK, F/C % (3) Condn: Cum Loss > specified thresholds (5) Defined Benchmark (7) Condn: Distr Cnt > 36, (4) > (5)
(2) (1) > (6) * (4), then TRUE (4) Mezzanine Certs + OC Amount / Ending Pool Bal (6) Defined Benchmark (Used in Delinq Event Calc)

Note: Delinquency and Loss Event Triggers may be flagged as "Yes" prior to the Step Down Date on account of the percentage thresholds being breached.

Lehman XS Trust
Mortgage Pass-Through Certificates
Series 2007-14H

Distribution Date: 25-Sep-07
Bond Interest Reconciliation - Part I

-- Accrual --					----- Outstanding -----									
Class	Method	Days	Opening Balance	Pass-Thru Rate	Accrual Certificate Interest	Total Interest Additions	Total Interest Deductions	Distributable Certificate Interest	Interest Payment Amount	Current Period (Shortfall) / Recovery	Remaining Int Carry-Forward Shortfall	Remaining Basis Risk Carry-Fwd Shortfall	Outstanding Relief Act / Prepayment Interest Shortfalls	Net Cap Rate in Effect Y/N
A1-1	Act/360	29	202,699,559.44	5.815000000%	949,506.67	0.00	0.00	949,506.67	949,506.67	0.00	0.00	0.00	0.00	No
A1-2	Act/360	29	9,636,000.00	6.005000000%	46,612.81	0.00	0.00	46,612.81	46,612.81	0.00	0.00	0.00	0.00	No
A2-1-1	Act/360	29	253,009,008.62	5.765000000%	1,174,980.86	0.00	0.00	1,174,980.87	1,174,980.87	0.00	0.00	0.00	0.00	No
A2-1-2	Act/360	29	31,628,178.16	5.765000000%	146,882.14	0.00	0.00	146,882.14	146,882.14	0.00	0.00	0.00	0.00	No
A2-2	Act/360	29	120,522,000.00	5.905000000%	573,299.72	0.00	0.00	573,299.72	573,299.72	0.00	0.00	0.00	0.00	No
A3	Act/360	29	78,920,000.00	6.055000000%	384,943.26	0.00	0.00	384,943.26	384,943.26	0.00	0.00	0.00	0.00	No
A4	Act/360	29	68,610,310.55	5.855000000%	323,602.44	0.00	0.00	323,602.44	323,602.44	0.00	0.00	0.00	0.00	No
AIO	30/360	30	765,025,056.75	1.245000000%	793,713.50	0.00	0.00	793,713.50	793,713.50	0.00	0.00	0.00	0.00	No
M1	Act/360	29	20,797,000.00	6.255000000%	104,790.88	0.00	0.00	104,790.88	104,790.88	0.00	0.00	0.00	0.00	No
M2	Act/360	29	16,728,000.00	6.505000000%	87,657.04	0.00	0.00	87,657.04	87,657.04	0.00	0.00	0.00	0.00	No
M3	Act/360	29	9,946,000.00	7.005000000%	56,124.45	0.00	0.00	56,124.45	56,124.45	0.00	0.00	0.00	0.00	No
M4	Act/360	29	6,781,000.00	7.505000000%	40,995.85	0.00	0.00	40,995.85	40,995.85	0.00	0.00	0.00	0.00	No
M5	Act/360	29	8,590,000.00	7.505000000%	51,932.52	0.00	0.00	51,932.52	51,932.52	0.00	0.00	0.00	0.00	No
M6	Act/360	29	6,781,000.00	7.505000000%	40,995.85	0.00	0.00	40,995.85	40,995.85	0.00	0.00	0.00	0.00	No
M7	Act/360	29	7,685,000.00	7.505000000%	46,461.16	0.00	0.00	46,461.16	46,461.16	0.00	0.00	0.00	0.00	No
M8	Act/360	29	6,329,000.00	7.505000000%	38,263.20	0.00	0.00	38,263.20	38,263.20	0.00	0.00	0.00	0.00	No
M9	Act/360	29	5,425,000.00	7.505000000%	32,797.89	0.00	0.00	32,797.89	32,797.89	0.00	0.00	0.00	0.00	No
M10	Act/360	29	5,877,000.00	7.505000000%	35,530.55	0.00	0.00	35,530.55	35,530.55	0.00	0.00	0.00	0.00	No
P			100.00	N/A	0.00	61,233.70	0.00	61,233.70	61,233.70	0.00	0.00	0.00	0.00	No
X-S			887,090,700.76	N/A	0.00	1,235,343.12	0.00	1,235,343.12	1,235,343.12	0.00	0.00	0.00	0.00	No
S-X			887,090,700.76	N/A	0.00	44,974.70	0.00	44,974.70	44,974.70	0.00	0.00	0.00	0.00	No
C-X			887,090,700.76	N/A	0.00	0.00	0.00	0.00	0.00	0.00	0.00	0.00	0.00	No
LT-R			0.00	N/A	0.00	0.00	0.00	0.00	0.00	0.00	0.00	0.00	0.00	N/A
R			0.00	N/A	0.00	0.00	0.00	0.00	0.00	0.00	0.00	0.00	0.00	N/A
Total			859,964,156.76		4,929,090.79	1,341,551.52	0.00	6,270,642.32	6,270,642.32	0.00	0.00	0.00	0.00	

⁽¹⁾ Basis Risk Carry-Forward Shortfall - difference between LIBOR plus margin and the Net Rate Cap.

Lehman XS Trust
Mortgage Pass-Through Certificates
Series 2007-14H

Distribution Date: 25-Sep-07
Bond Interest Reconciliation - Part II

----- Additions -----													----- Deductions -----	
Class	Record Date	Prior Interest Due Date	Current Interest Due Date	Cumulative Interest Payment	Interest Rate SWAP Agreement	Prepayment Premiums	Prior Int Carry-Fwd Shortfall	Prior Shortfall Reimbursement	Other Interest Proceeds ⁽¹⁾	Other Interest Losses	Current Int Carry-Fwd Shortfall ⁽²⁾	Current Basis Risk Carry-Fwd Shortfall		
A1-1	24-Sep-07	27-Aug-07	25-Sep-07	2,022,960.00	0.00	0.00	0.00	0.00	0.00	0.00	0.00	0.00		
A1-2	24-Sep-07	27-Aug-07	25-Sep-07	98,020.87	0.00	0.00	0.00	0.00	0.00	0.00	0.00	0.00		
A2-1-1	24-Sep-07	27-Aug-07	25-Sep-07	2,515,105.75	0.00	0.00	0.00	0.00	0.00	0.00	0.00	0.00		
A2-1-2	24-Sep-07	27-Aug-07	25-Sep-07	314,408.62	0.00	0.00	0.00	0.00	0.00	0.00	0.00	0.00		
A2-2	24-Sep-07	27-Aug-07	25-Sep-07	1,205,236.74	0.00	0.00	0.00	0.00	0.00	0.00	0.00	0.00		
A3	24-Sep-07	27-Aug-07	25-Sep-07	809,598.63	0.00	0.00	0.00	0.00	0.00	0.00	0.00	0.00		
A4	24-Sep-07	27-Aug-07	25-Sep-07	689,106.23	0.00	0.00	0.00	0.00	0.00	0.00	0.00	0.00		
AIO	24-Sep-07	1-Aug-07	1-Sep-07	1,725,777.97	0.00	0.00	0.00	0.00	0.00	0.00	0.00	0.00		
M1	24-Sep-07	27-Aug-07	25-Sep-07	220,508.85	0.00	0.00	0.00	0.00	0.00	0.00	0.00	0.00		
M2	24-Sep-07	27-Aug-07	25-Sep-07	184,567.92	0.00	0.00	0.00	0.00	0.00	0.00	0.00	0.00		
M3	24-Sep-07	27-Aug-07	25-Sep-07	118,303.53	0.00	0.00	0.00	0.00	0.00	0.00	0.00	0.00		
M4	24-Sep-07	27-Aug-07	25-Sep-07	86,496.36	0.00	0.00	0.00	0.00	0.00	0.00	0.00	0.00		
M5	24-Sep-07	27-Aug-07	25-Sep-07	109,571.42	0.00	0.00	0.00	0.00	0.00	0.00	0.00	0.00		
M6	24-Sep-07	27-Aug-07	25-Sep-07	86,496.36	0.00	0.00	0.00	0.00	0.00	0.00	0.00	0.00		
M7	24-Sep-07	27-Aug-07	25-Sep-07	98,027.51	0.00	0.00	0.00	0.00	0.00	0.00	0.00	0.00		
M8	24-Sep-07	27-Aug-07	25-Sep-07	80,730.79	0.00	0.00	0.00	0.00	0.00	0.00	0.00	0.00		
M9	24-Sep-07	27-Aug-07	25-Sep-07	69,199.64	0.00	0.00	0.00	0.00	0.00	0.00	0.00	0.00		
M10	24-Sep-07	27-Aug-07	25-Sep-07	74,965.22	0.00	0.00	0.00	0.00	0.00	0.00	0.00	0.00		
P	31-Aug-07	25-Jul-07	1-Sep-07	77,625.85	0.00	61,233.70	0.00	0.00	0.00	0.00	0.00	0.00		
X-S	31-Aug-07	1-Aug-07	1-Sep-07	1,950,287.63	0.00	0.00	0.00	0.00	1,235,343.12	0.00	0.00	0.00		
S-X	31-Aug-07	1-Aug-07	1-Sep-07	44,974.70	0.00	0.00	0.00	0.00	44,974.70	0.00	0.00	0.00		
C-X	31-Aug-07	1-Aug-07	1-Sep-07	0.00	0.00	0.00	0.00	0.00	0.00	0.00	0.00	0.00		
LT-R	31-Aug-07	25-Jul-07	1-Sep-07	0.00	0.00	0.00	0.00	0.00	0.00	0.00	0.00	0.00		
R	31-Aug-07	25-Jul-07	1-Sep-07	0.00	0.00	0.00	0.00	0.00	0.00	0.00	0.00	0.00		

⁽¹⁾ Other Interest Proceeds are additional interest amounts specifically allocated to the bond(s) and used in determining the bonds Distributable Interest.

⁽²⁾ Interest Carry-Forward Shortfall is unpaid interest with interest thereon.

⁽³⁾ Basis Risk Carry-Forward Shortfall - difference between LIBOR plus margin and the Net Rate Cap.



Lehman XS Trust
Mortgage Pass-Through Certificates
Series 2007-14H

Distribution Date: 25-Sep-07
Bond Interest Reconciliation - Part II

----- Additions -----													----- Deductions -----	
Class	Record Date	Prior Interest Due Date	Current Interest Due Date	Cumulative Interest Payment	Interest Rate SWAP Agreement	Prepayment Premiums	Prior Int Carry-Fwd Shortfall	Prior Shortfall Reimbursement	Other Interest Proceeds ⁽¹⁾	Other Interest Losses	Current Int Carry- Fwd Shortfall ⁽²⁾	Current Basis Risk Carry-Fwd Shortfall		
Total				12,581,970.59	0.00	61,233.70	0.00	0.00	1,280,317.82	0.00	0.00	0.00		

⁽¹⁾ Other Interest Proceeds are additional interest amounts specifically allocated to the bond(s) and used in determining the bonds Distributable Interest.

⁽²⁾ Interest Carry-Forward Shortfall is unpaid interest with interest thereon.

⁽³⁾ Basis Risk Carry-Forward Shortfall - difference between LIBOR plus margin and the Net Rate Cap.



Lehman XS Trust
Mortgage Pass-Through Certificates
Series 2007-14H

Distribution Date: 25-Sep-07
Bond Principal Reconciliation

----- Losses -----													- Credit Support -	
Class	Original Class Balance	Beginning Class Balance	Scheduled Principal Payment	Unscheduled Principal Payment	Extra Principal Payment	Cumulative Principal Payment	Prior Loss Reimburs.	Current Losses	Cumulative Losses	Interest on Losses	Ending Class Balance	Rated Final Maturity	Original	Current
A1-1	208,000,000.00	202,699,559.44	37,935.24	3,732,255.31	0.00	9,070,631.11	0.00	0.00	0.00	0.00	198,929,368.89	25-Jul-47	N/A	N/A
A1-2	9,636,000.00	9,636,000.00	0.00	0.00	0.00	0.00	0.00	0.00	0.00	0.00	9,636,000.00	25-Jul-47	N/A	N/A
A2-1-1	261,999,000.00	253,009,008.62	64,341.34	6,330,217.78	0.00	15,384,550.50	0.00	0.00	0.00	0.00	246,614,449.49	25-Jul-47	N/A	N/A
A2-1-2	32,752,000.00	31,628,178.16	8,043.19	791,328.57	0.00	1,923,193.60	0.00	0.00	0.00	0.00	30,828,806.41	25-Jul-47	N/A	N/A
A2-2	120,522,000.00	120,522,000.00	0.00	0.00	0.00	0.00	0.00	0.00	0.00	0.00	120,522,000.00	25-Jul-47	N/A	N/A
A3	78,920,000.00	78,920,000.00	0.00	0.00	0.00	0.00	0.00	0.00	0.00	0.00	78,920,000.00	25-Jul-47	N/A	N/A
A4	70,323,000.00	68,610,310.55	12,257.71	1,205,974.15	0.00	2,930,921.31	0.00	0.00	0.00	0.00	67,392,078.68	25-Jul-47	N/A	N/A
AIO	782,152,000.00	765,025,056.75	0.00	0.00	0.00	0.00	0.00	0.00	0.00	0.00	752,842,703.46	25-May-12	N/A	N/A
M1	20,797,000.00	20,797,000.00	0.00	0.00	0.00	0.00	0.00	0.00	0.00	0.00	20,797,000.00	25-Jul-47	N/A	N/A
M2	16,728,000.00	16,728,000.00	0.00	0.00	0.00	0.00	0.00	0.00	0.00	0.00	16,728,000.00	25-Jul-47	N/A	N/A
M3	9,946,000.00	9,946,000.00	0.00	0.00	0.00	0.00	0.00	0.00	0.00	0.00	9,946,000.00	25-Jul-47	N/A	N/A
M4	6,781,000.00	6,781,000.00	0.00	0.00	0.00	0.00	0.00	0.00	0.00	0.00	6,781,000.00	25-Jul-47	N/A	N/A
M5	8,590,000.00	8,590,000.00	0.00	0.00	0.00	0.00	0.00	0.00	0.00	0.00	8,590,000.00	25-Jul-47	N/A	N/A
M6	6,781,000.00	6,781,000.00	0.00	0.00	0.00	0.00	0.00	0.00	0.00	0.00	6,781,000.00	25-Jul-47	N/A	N/A
M7	7,685,000.00	7,685,000.00	0.00	0.00	0.00	0.00	0.00	0.00	0.00	0.00	7,685,000.00	25-Jul-47	N/A	N/A
M8	6,329,000.00	6,329,000.00	0.00	0.00	0.00	0.00	0.00	0.00	0.00	0.00	6,329,000.00	25-Jul-47	N/A	N/A
M9	5,425,000.00	5,425,000.00	0.00	0.00	0.00	0.00	0.00	0.00	0.00	0.00	5,425,000.00	25-Jul-47	N/A	N/A
M10	5,877,000.00	5,877,000.00	0.00	0.00	0.00	0.00	0.00	0.00	0.00	0.00	5,877,000.00	25-Jul-47	N/A	N/A
P	100.00	100.00	0.00	0.00	0.00	0.00	0.00	0.00	0.00	0.00	100.00	25-Jul-47	N/A	N/A
X-S	904,221,465.93	887,090,700.76	0.00	0.00	0.00	0.00	0.00	0.00	0.00	0.00	874,908,347.47	25-Jul-47	N/A	N/A
S-X	904,221,465.93	887,090,700.76	0.00	0.00	0.00	0.00	0.00	0.00	0.00	0.00	874,908,347.47	25-Jul-47	N/A	N/A
C-X	904,221,465.93	887,090,700.76	0.00	0.00	0.00	0.00	0.00	0.00	0.00	0.00	874,908,347.47	25-Jul-47	N/A	N/A
LT-R	0.00	0.00	0.00	0.00	0.00	0.00	0.00	0.00	0.00	0.00	0.00	25-Jul-47	N/A	N/A
R	0.00	0.00	0.00	0.00	0.00	0.00	0.00	0.00	0.00	0.00	0.00	25-Jul-47	N/A	N/A
Total	877,091,100.00	859,964,156.76	122,577.48	12,059,775.81	0.00	29,309,296.52	0.00	0.00	0.00	0.00	847,781,803.47			

**Lehman XS Trust
Mortgage Pass-Through Certificates
Series 2007-14H**

***Distribution Date: 25-Sep-07
Ratings Information***

		----- Original Ratings -----				----- Ratings Change / Change Date ⁽¹⁾ -----			
Class	CUSIP	Fitch	Moody's	DBRS	S&P	Fitch	Moody's	DBRS	S&P
A1-1	52525LAQ3	NR	Aaa	NR	AAA				
A1-2	52525LAR1	NR	Aaa	NR	AAA				
A2-1-1	52525LAT7	NR	Aaa	NR	AAA				
A2-1-2	52525LAU4	NR	Aaa	NR	AAA				
A2-2	52525LAS9	NR	Aaa	NR	AAA				
A3	52525LAC4	NR	Aaa	NR	AAA				
A4	52525LAD2	NR	Aaa	NR	AAA				
AIO	52525LAP5	NR	Aaa	NR	AAA				
M1	52525LAE0	NR	Aa1	NR	AA+				
M2	52525LAF7	NR	Aa2	NR	AA+				
M3	52525LAG5	NR	Aa3	NR	AA				
M4	52525LAH3	NR	A1	NR	AA				
M5	52525LAJ9	NR	A2	NR	AA				
M6	52525LAK6	NR	A3	NR	A+				
M7	52525LAL4	NR	Baa1	NR	A				
M8	52525LAM2	NR	Baa2	NR	A-				
M9	52525LAN0	NR	Baa3	NR	BBB+				
M10	52525LAV2	NR	NR	NR	BBB				
P	9ABSDH95	NR	NR	NR	NR				
X	9ABSDH96	NR	NR	NR	NR				

NR - Designates that the class was not rated by the rating agency.

⁽¹⁾ Changed ratings provided on this report are based on information provided by the applicable rating agency via electronic transmission. It shall be understood that this transmission will generally have been provided to LaSalle within 30 days of the payment date listed on this statement. Because ratings may have changed during the 30 day window, or may not be being provided by the rating agency in an electronic format and therefore not being updated on this report, LaSalle recommends that investors obtain current rating information directly from the rating agency.



**Lehman XS Trust
Mortgage Pass-Through Certificates
Series 2007-14H**

***Distribution Date: 25-Sep-07
Asset-Backed Facts ~ 15 Month Historical Loan Status Summary Part I (as of Cut-Off)***

Distribution Date	Count	Current Balance	Delinq 1 Month Count	Delinq 1 Month Balance	Delinq 2 Months Count	Delinq 2 Months Balance	Delinq 3+ Months Count	Delinq 3+ Months Balance	Bankruptcy Count	Bankruptcy Balance	Foreclosure Count	Foreclosure Balance	REO Count	REO Balance
Total (All Loans)														
25-Sep-07	3,274	872,608,349	6	2,112,999	0	0	0	0	1	187,000	0	0	0	0
27-Aug-07	3,336	886,563,603	2	427,500	0	0	0	0	1	99,598	0	0	0	0

Total (All Loans)														
25-Sep-07	99.79%	99.74%	0.18%	0.24%	0.00%	0.00%	0.00%	0.00%	0.03%	0.02%	0.00%	0.00%	0.00%	0.00%
27-Aug-07	99.91%	99.94%	0.06%	0.05%	0.00%	0.00%	0.00%	0.00%	0.03%	0.01%	0.00%	0.00%	0.00%	0.00%

Delinquency Balances are Exclusive of REO, Foreclosures and Bankruptcies.



**Lehman XS Trust
Mortgage Pass-Through Certificates
Series 2007-14H**

Distribution Date: 25-Sep-07

Asset-Backed Facts ~ 15 Month Historical Loan Status Summary Part II (as of Cut-Off)

Distribution Date	----- In Foreclosure and Delinquent -----								----- In REO and Delinquent -----								----- In Bankruptcy and Delinquent -----							
	Current		31-60 Days		61-90 Days		90 + Days		Current		31-60 Days		61-90 Days		90 + Days		Current		31-60 Days		61-90 Days		90 + Days	
	#	Balance	#	Balance	#	Balance	#	Balance	#	Balance	#	Balance	#	Balance	#	Balance	#	Balance	#	Balance	#	Balance	#	Balance
Total (All Loans)																								
25-Sep-07	0	0	0	0	0	0	0	0	0	0	0	0	0	0	0	0	1	187,000	0	0	0	0	0	0
27-Aug-07	0	0	0	0	0	0	0	0	0	0	0	0	0	0	0	0	1	99,598	0	0	0	0	0	0

Total (All Loans)																								
25-Sep-07	0.00%	0.00%	0.00%	0.00%	0.00%	0.00%	0.00%	0.00%	0.00%	0.00%	0.00%	0.00%	0.00%	0.00%	0.00%	0.00%	0.03%	0.02%	0.00%	0.00%	0.00%	0.00%	0.00%	0.00%
27-Aug-07	0.00%	0.00%	0.00%	0.00%	0.00%	0.00%	0.00%	0.00%	0.00%	0.00%	0.00%	0.00%	0.00%	0.00%	0.00%	0.00%	0.03%	0.01%	0.00%	0.00%	0.00%	0.00%	0.00%	0.00%

Lehman XS Trust
Mortgage Pass-Through Certificates
Series 2007-14H

Distribution Date: 25-Sep-07
Asset-Backed Facts ~ 15 Month Historical Payoff/Loss Summary

Distribution Date	Ending Pool		Payoffs		Insurance	Substitution	Liquidation	Realized Losses		Remaining Term	Curr Weighted Avg.	
	#	Balance	#	Balance	Proceeds	Proceeds	Proceeds	#	Amount	Life	Coupon	Remit
<i>Total (All Loans)</i>												
25-Sep-07	3,281	874,908,347	58	11,944,460	0.00	0.00	0.00	0	0	355	8.85%	8.37%
27-Aug-07	3,339	887,090,701	77	16,984,603	0.00	0.00	0.00	0	0	356	8.86%	8.38%

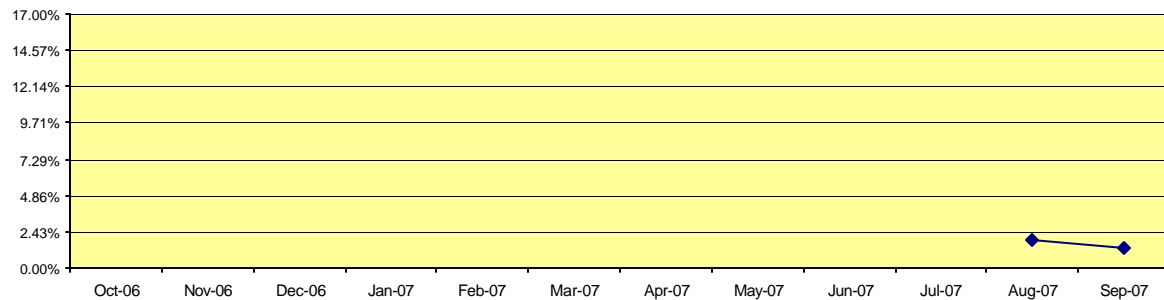
**Lehman XS Trust
Mortgage Pass-Through Certificates
Series 2007-14H**

***Distribution Date: 25-Sep-07
Prepayment Summary
Total (All Loans)***

SMM (Single Monthly Mortality)

Total


Current Period	1.36%
3-Month Average	1.62%
6-Month Average	1.62%
12-Month Average	1.62%
Average Since Cut-Off	1.62%



CPR (Conditional Prepayment Rate)

Total

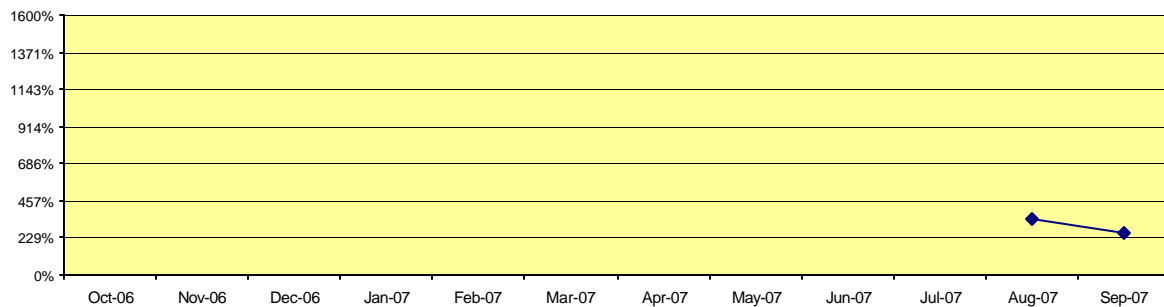
Current Period	15.15%
3-Month Average	17.76%
6-Month Average	17.76%
12-Month Average	17.76%
Average Since Cut-Off	17.76%



PSA (Public Securities Association)

Total

Current Period	252%
3-Month Average	296%
6-Month Average	296%
12-Month Average	296%
Average Since Cut-Off	296%



SMM	Single Monthly Mortality	$(\text{Partial and Full Prepayments} + \text{Repurchases} + \text{Curtailments} + \text{Liquidations} + \text{Other Prin Proceeds}) / (\text{Beginning Collateral Bal} - \text{Scheduled Prin})$
CPR	Conditional Prepayment Rate	$1 - (1 - \text{SMM})^{12}$
PSA	Public Securities Association	$100 * \text{CPR} / (0.2 * \text{MIN}(30, \text{WAS}))$
WAS	Weighted Average Seasoning	$(\text{Original Term} - \text{Remaining Term}) * (\text{Current Scheduled Balance} / \text{Deal Scheduled Principal Balance})$



**Lehman XS Trust
Mortgage Pass-Through Certificates
Series 2007-14H**

***Distribution Date: 25-Sep-07
Mortgage Loan Characteristics Part I
Total (All Loans)***

Distribution by Current Ending Principal Balance

Min	Max	Count	% of Total	Balance	% of Total
0	to 75,000	326	9.94%	18,204,999	2.08%
75,000	to 105,000	289	8.81%	25,934,658	2.96%
105,000	to 135,000	292	8.90%	35,411,591	4.05%
135,000	to 165,000	310	9.45%	46,534,847	5.32%
165,000	to 195,000	221	6.74%	39,772,371	4.55%
195,000	to 227,000	204	6.22%	42,977,013	4.91%
227,000	to 284,000	351	10.70%	89,257,621	10.20%
284,000	to 341,000	283	8.63%	87,746,655	10.03%
341,000	to 398,000	183	5.58%	67,098,991	7.67%
398,000	to 455,000	262	7.99%	112,711,434	12.88%
455,000	to 514,000	233	7.10%	113,094,263	12.93%
514,000	to 1,258,000	327	9.97%	196,163,905	22.42%
		3,281	100.00%	874,908,347	100.00%

Distribution by Cut-off Principal Balance

Min	Max	Count	% of Total	Balance	% of Total
1,000	to 75,000	345	10.10%	19,252,253	2.13%
75,000	to 105,000	310	9.07%	27,814,096	3.08%
105,000	to 135,000	309	9.05%	37,462,472	4.14%
135,000	to 165,000	322	9.43%	48,336,882	5.35%
165,000	to 195,000	232	6.79%	41,781,941	4.62%
195,000	to 223,000	191	5.59%	39,994,491	4.42%
223,000	to 280,000	364	10.66%	91,599,101	10.13%
280,000	to 337,000	301	8.81%	92,733,215	10.26%
337,000	to 394,000	190	5.56%	69,068,502	7.64%
394,000	to 451,000	257	7.52%	109,723,316	12.13%
451,000	to 510,000	254	7.44%	122,369,469	13.53%
510,000	to 1,259,000	341	9.98%	204,085,728	22.57%
		3,416	100.00%	904,221,466	100.00%

Distribution by Current Mortgage Rate

Min	Max	Count	% of Total	Balance	% of Total
4.75%	to 7.44%	321	9.78%	121,776,642	13.92%
7.44%	to 7.78%	210	6.40%	75,395,426	8.62%
7.78%	to 8.13%	232	7.07%	73,461,174	8.40%
8.13%	to 8.47%	218	6.64%	69,218,712	7.91%
8.47%	to 8.81%	333	10.15%	93,298,937	10.66%
8.81%	to 9.20%	345	10.52%	89,462,032	10.23%
9.20%	to 9.50%	318	9.69%	69,447,201	7.94%
9.50%	to 9.80%	279	8.50%	59,956,647	6.85%
9.80%	to 10.09%	275	8.38%	59,786,289	6.83%
10.09%	to 10.39%	212	6.46%	45,983,817	5.26%
10.39%	to 10.72%	204	6.22%	44,231,511	5.06%
10.72%	to 15.63%	334	10.18%	72,889,959	8.33%
		3,281	100.00%	874,908,347	100.00%

Distribution by Original Mortgage Rate

Min	Max	Count	% of Total	Balance	% of Total
4.75%	to 7.38%	344	10.07%	124,373,692	13.75%
7.38%	to 7.73%	185	5.42%	64,581,602	7.14%
7.73%	to 8.09%	254	7.44%	81,476,767	9.01%
8.09%	to 8.45%	253	7.41%	77,896,036	8.61%
8.45%	to 8.81%	341	9.98%	95,120,832	10.52%
8.81%	to 9.18%	341	9.98%	88,264,691	9.76%
9.18%	to 9.47%	267	7.82%	57,862,815	6.40%
9.47%	to 9.77%	354	10.36%	76,642,634	8.48%
9.77%	to 10.06%	294	8.61%	63,966,997	7.07%
10.06%	to 10.36%	208	6.09%	45,706,262	5.05%
10.36%	to 10.69%	226	6.62%	49,631,828	5.49%
10.69%	to 15.63%	349	10.22%	78,697,308	8.70%
		3,416	100.00%	904,221,466	100.00%



Lehman XS Trust
Mortgage Pass-Through Certificates
Series 2007-14H

Distribution Date: 25-Sep-07
Mortgage Loan Characteristics Part II
Total (All Loans)

Distribution by Product Characteristics (Current)

Product Type	# of Loans	Ending Balance	% of Balance	WAMM	WAC
Adjustable	2,361	725,168,770	82.89%	355.35	8.65%
Fixed 1st Lien	920	149,739,578	17.11%	352.07	9.71%

Total 3,281 874,908,347 100.00%

Distribution by Product Characteristics (Cut-off)

Product Type	# of Loans	Original Principal Balance	% of Balance	WAMM	WAC
Adjustable	2,457	748,526,017	82.78%	360.06	8.66%
Fixed 1st Lien	959	155,695,449	17.22%	357.26	9.75%

Total 3,416 904,221,466 100.00%

Distribution by Property Types (Current)

Property Type	# of Loans	Ending Balance	% of Balance	WAMM	WAC
SF Unattached Dwelling	1,962	501,812,748	57.36%	354.46	8.69%
PUD	520	164,803,796	18.84%	355.82	8.72%
Multifamily	484	125,508,408	14.35%	354.90	9.46%
Condo - Low Facility	299	80,268,622	9.17%	354.94	9.05%
Manufactured Housing	13	1,669,400	0.19%	335.62	8.03%
Other	3	845,373	0.10%	352.83	8.77%

Total 3,281 874,908,347 100.00%

Distribution by Property Types (Cut-off)

Property Type	# of Loans	Ending Balance	% of Balance	WAMM	WAC
SF Unattached Dwelling	2,043	516,305,363	57.10%	359.48	8.69%
PUD	545	173,154,819	19.15%	359.90	8.76%
Multifamily	501	129,576,377	14.33%	359.28	9.46%
Condo - Low Facility	306	82,136,294	9.08%	360.00	9.05%
Manufactured Housing	18	2,203,084	0.24%	360.00	7.25%
Other	3	845,529	0.09%	360.00	8.77%

Total 3,416 904,221,466 100.00%



**Lehman XS Trust
Mortgage Pass-Through Certificates
Series 2007-14H**

***Distribution Date: 25-Sep-07
Mortgage Loan Characteristics Part II
Total (All Loans)***

Distribution by Occupancy Type (Current)

Occupancy Type	# of Loans	Ending Balance	% of Balance	WAMM	WAC
Owner Occupied - Primary Residence	1,679	570,629,514	65.22%	354.58	8.41%
Non-Owner Occupied	1,395	241,781,292	27.64%	355.09	9.73%
Owner Occupied - Secondary Residence	207	62,497,542	7.14%	355.47	9.26%
Total	3,281	874,908,347	100.00%		

Distribution by Occupancy Type (Cut-off)

Occupancy Type	# of Loans	Ending Balance	% of Balance	WAMM	WAC
Owner Occupied - Primary Residence	1,729	584,645,722	64.66%	359.62	8.41%
Non-Owner Occupied	1,476	255,711,379	28.28%	359.39	9.75%
Owner Occupied - Secondary Residence	211	63,864,365	7.06%	360.00	9.24%
Total	3,416	904,221,466	100.00%		

Distribution by Loan Purpose (Current)

Loan Purpose	# of Loans	Ending Balance	% of Balance	WAMM	WAC
Purchase	2,505	652,920,409	74.63%	355.54	9.12%
Refinance/Equity Takeout	501	145,510,643	16.63%	352.79	8.15%
Refinance/No Cash Out	272	76,034,564	8.69%	352.29	7.71%
Refinance Investment Property	3	442,732	0.05%	332.33	8.49%
Total	3,281	874,908,347	100.00%		

Distribution by Loan Purpose (Cut-off)

Loan Purpose	# of Loans	Ending Balance	% of Balance	WAMM	WAC
Purchase	2,619	678,273,553	75.01%	359.78	9.14%
Refinance/Equity Takeout	510	147,337,947	16.29%	358.21	8.16%
Refinance/No Cash Out	284	78,166,536	8.64%	360.39	7.61%
Refinance Investment Property	3	443,431	0.05%	360.00	7.16%
Total	3,416	904,221,466	100.00%		



Lehman XS Trust
Mortgage Pass-Through Certificates
Series 2007-14H

Distribution Date: 25-Sep-07
Mortgage Loan Characteristics Part II
Total (All Loans)

Distribution by Originator Concentration > 10% (Current)

Originator	# of Loans	Ending Balance	% of Balance	WAMM	WAC
Unknown	3,281	874,908,347	100.00%	354.79	8.83%

Distribution by Originator Concentration > 10% (Cut-off)

Originator	# of Loans	Ending Balance	% of Balance	WAMM	WAC
Unknown	3,416	904,221,466	100.00%	359.58	8.85%

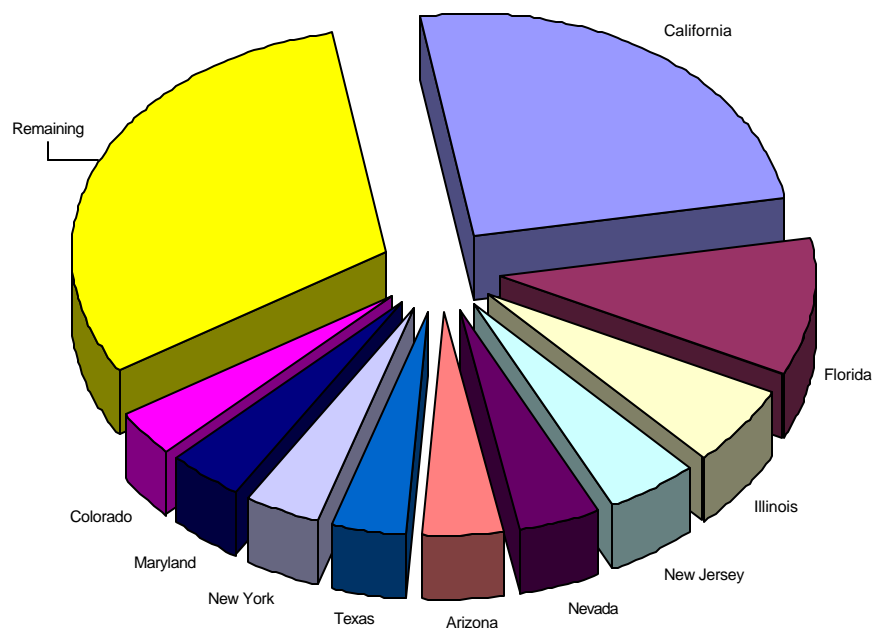
**Lehman XS Trust
Mortgage Pass-Through Certificates
Series 2007-14H**

***Distribution Date: 25-Sep-07
Geographic Concentration
Total (All Loans)***

Top 10 Current State Concentration

Geographic Distribution	# of Loans	Balance ⁽¹⁾	% of Balance	WAMM	WAC
California	478	219,491,358	25.09%	356	7.87%
Florida	313	86,887,916	9.93%	355	9.34%
Illinois	194	50,153,397	5.73%	355	9.47%
New Jersey	132	43,172,903	4.93%	356	9.37%
Nevada	99	35,798,177	4.09%	356	8.72%
Arizona	120	35,766,155	4.09%	355	8.77%
Texas	234	34,918,698	3.99%	353	9.37%
New York	86	33,660,603	3.85%	355	9.08%
Maryland	107	33,510,034	3.83%	356	8.99%
Colorado	119	29,555,962	3.38%	356	8.96%
Remaining	1,399	271,993,144	31.09%	353	9.14%

Top 10 Current State Concentration



Top 10 Original State Concentration

Geographic Distribution	# of Loans	Balance ⁽¹⁾	% of Balance	WAMM	WAC
California	485	222,591,632	24.62%	360	7.89%
Florida	316	88,633,800	9.80%	361	9.32%
Illinois	204	52,597,122	5.82%	360	9.46%
New Jersey	134	44,105,008	4.88%	360	9.40%
Arizona	128	38,016,168	4.20%	360	8.85%
Nevada	103	37,226,254	4.12%	360	8.75%
Texas	239	36,176,653	4.00%	359	9.38%
New York	88	34,557,539	3.82%	359	9.10%
Maryland	110	34,017,329	3.76%	360	9.02%
Colorado	130	32,108,029	3.55%	360	9.00%
Remaining	1,479	284,191,931	31.43%	359	9.13%

⁽¹⁾ Based on Current Period Ending Principal Balance



**Lehman XS Trust
Mortgage Pass-Through Certificates
Series 2007-14H**

***Distribution Date: 25-Sep-07
Current Period Realized Loss Detail
Total (All Loans)***

Disclosure Control #	Period	Original Liquidation Balance	Net Liquidation Proceeds	Loss-Loan Non- adjusted	Loss to Trust	Loss-Certs Non- adjusted	Subsequent Recov/(Exp)	Loss-Loan Adjusted	Loss-Certs Adjusted	Liq Type	Adj Type
Current Total		0.00	0.00	0.00	0.00	0.00	0.00	0.00	0.00		
Cumulative		0.00	0.00	0.00	0.00	0.00	0.00	0.00	0.00		

Liq. Type Code - Legend

Charge-off	C	REO
Matured	M	Short Pay
Repurchase	N	Third Party
Note Sale	O	Write-off
Paid in Full	P	Assigned

Adjustment Legend

Escrow Bal/Adv	1	Third Party	6
MREC	2	Charged Off/Matured	7
Rest'd Escrow	3	Side Note	8
Replacement Res.	4	Manual	9
Suspense	5		



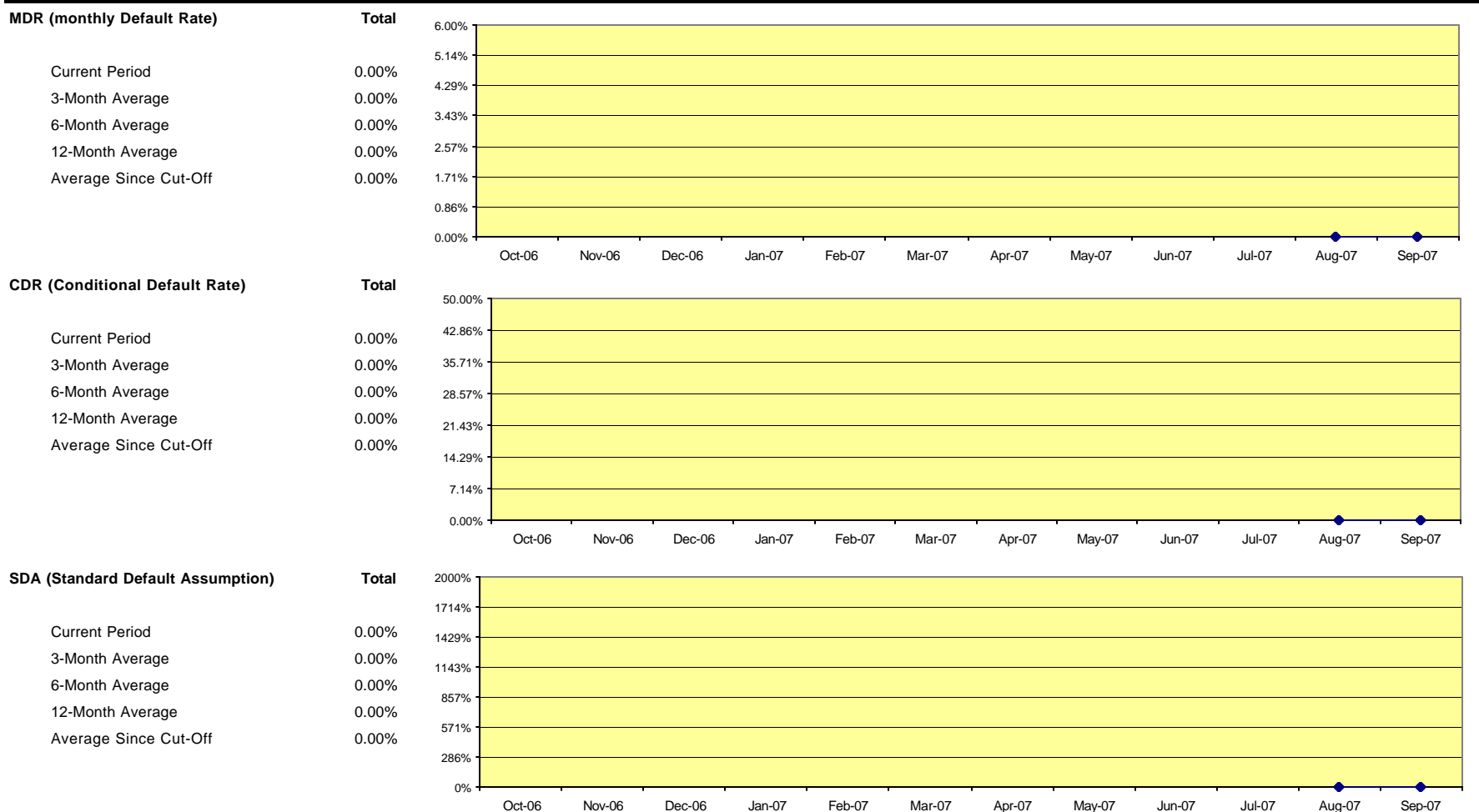
**Lehman XS Trust
Mortgage Pass-Through Certificates
Series 2007-14H**

***Distribution Date: 25-Sep-07
Historical Realized Loss Summary
Total (All Loans)***

Distribution Date	----- Current Realized Loss -----				----- Previous Liquidations/Payoffs -----						Realized Loss Adjusted	Cumulative Realized Loss
	Beginning Scheduled Balance	Net Liquidation Proceeds	Realized Loss	Loan Count	Claims on Prior Liquidations		Recovery on Prior Liquidations		(Claims)/Recoveries on Prior Payoffs			
					Amount	Count	Amount	Count	Amount	Count		
25-Sep-07	0.00	0.00	0.00	0	0.00	0	0.00	0	0.00	0	0.00	0.00
27-Aug-07	0.00	0.00	0.00	0	0.00	0	0.00	0	0.00	0	0.00	0.00
Total	0.00	0.00	0.00	0	0.00	0	0.00	0	0.00	0	0.00	

**Lehman XS Trust
Mortgage Pass-Through Certificates
Series 2007-14H**

***Distribution Date: 25-Sep-07
Realized Loss Summary
Total (All Loans)***



MDR	Monthly Default Rate	$(\text{Beginning Principal Balance of Liquidated Loans}) / (\text{Total Beginning Principal Balance})$
CDR	Conditional Default Rate	$1 - (1 - \text{MDR})^{12}$
SDA	Standard Default Assumption	If WAS=30 then $\text{CDR}/(\text{WAS} \times 0.02)$ else if $30 < \text{WAS} = 60$ then $\text{CDR}/0.6$ else if $60 < \text{WAS} = 120$ then $\text{CDR}/(0.6 - ((\text{WAS} - 60) \times 0.0095))$ else if $\text{WAS} > 120$ then $\text{CDR}/0.03$
WAS	Weighted Average Seasoning	$(\text{Original Term} - \text{Remaining Term}) \times (\text{Current Scheduled Balance} / \text{Deal Scheduled Principal Balance})$



**Lehman XS Trust
Mortgage Pass-Through Certificates
Series 2007-14H**

***Distribution Date: 25-Sep-07
Material Breaches Detail***

Disclosure Control #	Loan Group #	Ending Principal Balance	Material Breach Date	Material Breach Description
-------------------------	--------------	-----------------------------	-------------------------	-----------------------------

Material breaches of pool asset representation or warranties or transaction covenants.



**Lehman XS Trust
Mortgage Pass-Through Certificates
Series 2007-14H**

***Distribution Date: 25-Sep-07
Modified Loan Detail
Total (All Loans)***

Disclosure Control #	Loan Group #	Modified Maturity Date	Cutoff Maturity Date	Modification Description
-------------------------	--------------	---------------------------	-------------------------	--------------------------

Modifications include any extensions or waivers to the mortgage loan terms, fees, penalties or payments during the preceding calendar month or that have become material over time.



**Lehman XS Trust
Mortgage Pass-Through Certificates
Series 2007-14H**

Distribution Date: 25-Sep-07
Historical Collateral Level REO Report
Total (All Loans)

Disclosure Control #	REO Date	City	State	Property Type	Actual Balance	Scheduled Balance	Recent Appraisal Value	Appraisal Date	Appraisal Reduction Amount	Date Liquidated	Liquidation Proceeds	Liquidation Expenses	Realized Loss
0													
Total					0.00	0.00	0.00		0.00		0.00	0.00	0.00



Lehman XS Trust
Mortgage Pass-Through Certificates
Series 2007-14H

Distribution Date: 25-Sep-07
Substitution Detail History

- - - Loans Substituted Into Pool - - -

Investor #	Period	Beginning Principal Balance
------------	--------	-----------------------------

- - - - - Loans Substituted Out of Pool - - - - -

Investor #	Period	Beginning Principal Balance	Adjusted for Principal	Substitution Code
------------	--------	-----------------------------	------------------------	-------------------



Lehman XS Trust
Mortgage Pass-Through Certificates
Series 2007-14H

Distribution Date: 25-Sep-07
Substitution Detail History Summary

- - - Loans Substituted Into Pool - - -

- - - Loans Substituted Out of Pool - - -

Period	Count	Beginning Principal Balance	Count	Beginning Principal Balance	Adjusted for Principal	Difference Into vs. Out
--------	-------	-----------------------------	-------	-----------------------------	------------------------	----------------------------