

**Bear Stearns Asset Backed Securities I Trust
Asset-Backed Certificates
Series 2007-HE6**

Distribution Date: 25-Oct-07

ABN AMRO Acct : 724989.1

Payment Date: 25-Oct-07
Prior Payment: 25-Sep-07
Next Payment: 26-Nov-07
Record Date: 24-Oct-07

Distribution Count: 2

Closing Date: 30-Aug-07
First Pay. Date: 25-Sep-07
Rated Final Payment Date: 25-Aug-37
Determination Date: 15-Oct-07

Delinq Method: OTS

Outside Parties To The Transaction

Depositor: Bear Stearns Asset Backed Securities I LLC

Master Servicer: EMC Mortgage Corporation

Rating Agency: Moody's Investors Service/Moody's Investors Service, Inc./Standard & Poor's
Seller: EMC Mortgage Corporation

Underwriter: Bear Stearns Asset Backed Securities I LLC

Contact Information:

Analyst: Brandon Pankey 714.259.6205
brandon.pankey@abnamro.com
Administrator: Dimitrios Kostopoulos 312.992.2834
dimitrios.kostopoulos@abnamro.com
LaSalle Website: www.etrustee.net

Effective October 1, 2007, Bank of America Corporation, parent corporation of Bank of America, N.A. ("Bank of America") and Banc of America Securities LLC ("BAS"), has acquired ABN AMRO North America Holding Company, parent company of LaSalle Bank Corporation and LaSalle Bank National Association ("LaSalle"), from ABN AMRO Bank N.V. (the "Acquisition").



Bear Stearns Asset Backed Securities I Trust
Asset-Backed Certificates
Series 2007-HE6

Table of Contents

<i>Content:</i>	<i>Pages</i>
Statement to Certificate Holders	3
Statement to Certificate Holders (Factors)	4
Pool/Non-Pool Funds Cash Reconciliation	5
Cash Reconciliation Summary	6-7
Pool Detail and Performance Indicators	8-10
Delinquency Trigger Event Breakdown	11
Bond Interest Reconciliation Part I	12
Bond Interest Reconciliation Part II	13
Bond Principal Reconciliation	14
Rating Information	15
End of Month Balance Reporting	16-17
15 Month Loan Status Summary Part I	18-27
15 Month Loan Status Summary Part II	28-37
15 Month Historical Payoff Summary	38-41
Prepayment Summary	42
Mortgage Loan Characteristics Part I	43
Mortgage Loan Characteristics Part II	44-46
Geographic Concentration	47
Current Period Realized Loss Detail	48
Historical Realized Loss Summary	49-51
Realized Loss Summary	52
Material Breaches Detail	53
Modified Loan Detail (Current Period) Part I	54-56
Modified Loan Detail (Current Period) Part II	57-59
Historical Modification Loan Summary	60-62
Cumulative Summary For Prior Modifications	63
Repurchase Loan Detail (Current Period)	64-66
Historical Collateral Level REO Report	67-69
Substitution Detail History	70
Substitution Detail History Summary	71
Material Changes	72



**Bear Stearns Asset Backed Securities I Trust
Asset-Backed Certificates
Series 2007-HE6**

***Distribution Date: 25-Oct-07
BOND PAYMENT***

Class	CUSIP	Original Face Value ⁽¹⁾	Beginning Certificate Balance	Principal Payment	Principal Adjustment or Loss	Deferred Interest	Ending Certificate Balance	Interest Payment ⁽²⁾	Interest Adjustment	Pass-Through Rate
I-A-1	07387YAA1	182,835,000.00	179,117,126.28	645,239.47	0.00	0.00	178,471,886.80	952,492.64	0.00	6.3812500000%
I-A-2	07387YAB9	32,266,000.00	32,266,000.00	0.00	0.00	0.00	32,266,000.00	180,992.09	0.00	6.7312500000%
II-A	07387YAE3	291,210,000.00	289,034,604.19	1,911,106.97	0.00	0.00	287,123,497.21	1,488,829.29	0.00	6.1812500000%
M-1	07387YAG8	36,848,000.00	36,848,000.00	0.00	0.00	0.00	36,848,000.00	203,623.58	0.00	6.6312500000%
M-2	07387YAH6	18,779,000.00	18,779,000.00	0.00	0.00	0.00	18,779,000.00	107,685.83	0.00	6.8812500000%
M-3	07387YAJ2	14,527,000.00	14,527,000.00	0.00	0.00	0.00	14,527,000.00	86,329.72	0.00	7.1312500000%
M-4	07387YAK9	13,110,000.00	13,110,000.00	0.00	0.00	0.00	13,110,000.00	83,371.41	0.00	7.6312500000%
M-5	07387YAL7	13,818,000.00	13,818,000.00	0.00	0.00	0.00	13,818,000.00	87,873.84	0.00	7.6312500000%
M-6	07387YAM5	11,692,000.00	11,692,000.00	0.00	0.00	0.00	11,692,000.00	74,353.81	0.00	7.6312500000%
M-7	07387YAN3	12,047,000.00	12,047,000.00	0.00	0.00	0.00	12,047,000.00	76,611.39	0.00	7.6312500000%
M-8	07387YAP8	12,401,000.00	12,401,000.00	0.00	0.00	0.00	12,401,000.00	78,862.61	0.00	7.6312500000%
M-9	07387YAQ6	8,857,000.00	8,857,000.00	0.00	0.00	0.00	8,857,000.00	56,324.98	0.00	7.6312500000%
CE	07387YAW3	708,623,576.36 N	702,729,734.46	0.00	0.00	0.00	700,173,387.99	1,662,630.17	174,197.83	N/A
P	07387YAV5	100.00	100.00	0.00	0.00	0.00	100.00	17,921.45	17,921.45	N/A
R-1	07387YAR4	0.00	0.00	0.00	0.00	0.00	0.00	0.00	0.00	N/A
R-2	07387YAS2	0.00	0.00	0.00	0.00	0.00	0.00	0.00	0.00	N/A
R-3	07387YAT0	0.00	0.00	0.00	0.00	0.00	0.00	0.00	0.00	N/A
RX	07387YAU7	0.00	0.00	0.00	0.00	0.00	0.00	0.00	0.00	N/A
Total		648,390,100.00	642,496,830.44	2,556,346.44	0.00	0.00	639,940,483.99	5,157,902.81	192,119.28	
Total P&I Payment								7,714,249.25		

⁽¹⁾ N denotes notional balance not included in total ⁽²⁾ Accrued Interest plus/minus Interest Adjustment minus Deferred Interest equals Interest Payment



Bear Stearns Asset Backed Securities I Trust
Asset-Backed Certificates
Series 2007-HE6

Distribution Date: 25-Oct-07
Statement to Certificate Holders (FACTORS)
BOND PAYMENT

Class	CUSIP	Original Face Value	Beginning Certificate Balance *	Principal Payment *	Principal Adjustment or Loss	Deferred Interest *	Ending Certificate Balance *	Interest Payment *	Interest Adjustment*	Next Rate **
I-A-1	07387YAA1	182,835,000.00	979.665415690	3.529080701	0.000000000	0.000000000	976.136334955	5.209574972	0.000000000	6.12250000%
I-A-2	07387YAB9	32,266,000.00	999.999999937	0.000000000	0.000000000	0.000000000	999.999999858	5.609374884	0.000000000	6.47250000%
II-A	07387YAE3	291,210,000.00	992.529803883	6.562641977	0.000000000	0.000000000	985.967161883	5.112562378	0.000000000	5.92250000%
M-1	07387YAG8	36,848,000.00	999.999999935	0.000000000	0.000000000	0.000000000	999.999999935	5.526041576	0.000000000	6.37250000%
M-2	07387YAH6	18,779,000.00	999.999999872	0.000000000	0.000000000	0.000000000	999.999999872	5.734375100	0.000000000	6.62250000%
M-3	07387YAJ2	14,527,000.00	999.999999835	0.000000000	0.000000000	0.000000000	999.999999835	5.942708061	0.000000000	6.87250000%
M-4	07387YAK9	13,110,000.00	999.999999817	0.000000000	0.000000000	0.000000000	999.999999817	6.359375286	0.000000000	7.37250000%
M-5	07387YAL7	13,818,000.00	999.999999827	0.000000000	0.000000000	0.000000000	999.999999827	6.359374729	0.000000000	7.37250000%
M-6	07387YAM5	11,692,000.00	999.999999795	0.000000000	0.000000000	0.000000000	999.999999795	6.359374786	0.000000000	7.37250000%
M-7	07387YAN3	12,047,000.00	999.999999801	0.000000000	0.000000000	0.000000000	999.999999801	6.359374948	0.000000000	7.37250000%
M-8	07387YAP8	12,401,000.00	999.999999807	0.000000000	0.000000000	0.000000000	999.999999807	6.359375050	0.000000000	7.37250000%
M-9	07387YAQ6	8,857,000.00	999.999999729	0.000000000	0.000000000	0.000000000	999.999999729	6.359374506	0.000000000	7.37250000%
CE	07387YAW3	708,623,576.36 N	991.682690082	0.000000000	0.000000000	0.000000000	988.075208542	2.346281193	0.245825620	N/A
P	07387YAV5	100.00	1000.000000000	0.000000000	0.000000000	0.000000000	1000.000000000	179214.500000000	179214.500000000	N/A
R-1	07387YAR4	0.00	0.000000000	0.000000000	0.000000000	0.000000000	0.000000000	0.000000000	0.000000000	N/A
R-2	07387YAS2	0.00	0.000000000	0.000000000	0.000000000	0.000000000	0.000000000	0.000000000	0.000000000	N/A
R-3	07387YAT0	0.00	0.000000000	0.000000000	0.000000000	0.000000000	0.000000000	0.000000000	0.000000000	N/A
RX	07387YAU7	0.00	0.000000000	0.000000000	0.000000000	0.000000000	0.000000000	0.000000000	0.000000000	N/A

* Per \$1,000 of Original Face Value ** Estimated



Bear Stearns Asset Backed Securities I Trust
Asset-Backed Certificates
Series 2007-HE6

Distribution Date: 25-Oct-07
Cash Reconciliation Summary

Pool Source of Funds		Non-Pool Source of Funds	
Interest Summary		Reserve Fund	
Interest Summary		Beginning Balance	
Scheduled Interest	5,264,288.44	Withdrawal from Trust	0.00
Fees	298,329.66	Reimbursement from Waterfall	0.00
Remittance Interest	4,965,958.78	Ending Balance	5,000.00
Other Interest Proceeds/Shortfalls		Swap Agreement	
Prepayment Penalties	17,921.45	Net Swap payment payable to the Swap	
Other Interest Loss	0.00	Administrator	174,197.84
Other Interest Proceeds	0.00	Net Swap payment payable to the Swap Provider	0.00
Non-advancing Interest	0.00		
Net PPIS/Relief Act Shortfall	(175.28)	Swap Termination payment payable to the Swap	
Modification Shortfall	0.00	Administrator	0.00
Other Interest Proceeds/Shortfalls	17,746.17	Swap Termination payment payable to the Swap	0.00
Interest Adjusted	4,983,704.95	Provider	
Fee Summary			
Total Servicing Fees	290,138.42		
Total Trustee Fees	2,635.02		
LPMI Fees	5,556.22		
Credit Manager's Fees	0.00		
Misc. Fees / Trust Expense	0.00		
Insurance Premium	0.00		
Total Fees	298,329.66		
Advances (Principal & Interest)			
Prior Month's Outstanding Advances	3,834,797.65		
Current Advances	N/A		
Reimbursement of Prior Advances	N/A		
Outstanding Advances	5,917,813.53		
		P&I Due Certificate Holders	7,714,249.26

P&I Advances as of the end of the Due Period do not reflect the amount of advances remitted by the Servicer on the Servicer Remittance Date due to additional proceeds received between the end of the Due Period and the Servicer Remittance Date and netted from the P&I Advances stated as of the end of the Due Period.



Bear Stearns Asset Backed Securities I Trust
Asset-Backed Certificates
Series 2007-HE6

Distribution Date: 25-Oct-07
Cash Reconciliation Summary Group I Loans

	Fixed 1st Lien	Fixed 2nd Lien	ARM 228 1st Lien	ARM 327 1st Lien	Total
Interest Summary					
Scheduled Interest	551,981.20	6,101.05	1,454,118.13	175,541.86	2,187,742.24
Fees	31,258.13	257.00	82,267.69	12,948.89	126,731.71
Remittance Interest	520,723.07	5,844.05	1,371,850.44	162,592.97	2,061,010.53
Other Interest Proceeds/Shortfalls					
Prepayment Penalties	3,193.87	0.00	3,586.59	3,065.55	9,846.01
Other Interest Loss	0.00	0.00	0.00	0.00	0.00
Other Interest Proceeds	0.00	0.00	0.00	0.00	0.00
Non-advancing Interest	0.00	0.00	0.00	0.00	0.00
Net PPIS/Relief Act Shortfall	0.00	0.00	0.00	0.00	0.00
Modification Shortfall	0.00	0.00	0.00	0.00	0.00
Other Interest Proceeds/Shortfalls	3,193.87	0.00	3,586.59	3,065.55	9,846.01
Interest Adjusted	523,916.94	5,844.05	1,375,437.03	165,658.52	2,070,856.54
Principal Summary					
Scheduled Principal Distribution	35,351.70	309.41	60,330.54	5,593.69	101,585.34
Curtailments	3,056.77	256.05	1,462.08	589.17	5,364.07
Prepayments in Full	281,111.28	0.00	179,271.77	77,907.02	538,290.07
Liquidation Proceeds	0.00	0.00	0.00	0.00	0.00
Repurchase Proceeds	0.00	0.00	0.00	0.00	0.00
Other Principal Proceeds	0.00	0.00	0.00	0.00	0.00
Less Mod Losses	0.00	0.00	0.00	0.00	0.00
Remittance Principal	319,519.75	565.46	241,064.39	84,089.88	645,239.48
Fee Summary					
Total Servicing Fees	30,970.74	254.70	81,358.81	9,066.30	121,650.55
Total Trustee Fees	287.39	2.30	732.94	92.31	1,114.94
LPML Fees	0.00	0.00	175.94	3,790.28	3,966.22
Misc. Fees	0.00	0.00	0.00	0.00	0.00
Total Fees	31,258.13	257.00	82,267.69	12,948.89	126,731.71
Beginning Principal Balance	76,659,775.19	611,285.32	195,446,700.38	24,615,158.99	297,332,919.88
Ending Principal Balance	76,340,255.44	610,719.86	195,205,635.99	24,531,069.11	296,687,680.40
Advances (Principal & Interest)					
Prior Month's Outstanding Advances	394,578.36	14,458.71	818,145.08	103,663.82	1,330,845.97
Current Advances	N/A	N/A	N/A	N/A	N/A
Reimbursement of Prior Advances	N/A	N/A	N/A	N/A	N/A
Outstanding Advances	633,321.73	4,497.48	1,694,533.02	209,361.14	2,541,713.37



**Bear Stearns Asset Backed Securities I Trust
Asset-Backed Certificates
Series 2007-HE6**

Distribution Date: 25-Oct-07
Cash Reconciliation Summary Group II Loans

	Fixed 1st Lien	ARM 228 1st Lien	ARM 327 1st Lien	Total
Interest Summary				
Scheduled Interest	1,015,556.99	1,931,295.27	129,693.94	3,076,546.20
Fees	57,399.85	105,621.83	8,576.27	171,597.95
Remittance Interest	958,157.14	1,825,673.44	121,117.67	2,904,948.25
Other Interest Proceeds/Shortfalls				
Prepayment Penalties	6,743.25	1,332.19	0.00	8,075.44
Other Interest Loss	0.00	0.00	0.00	0.00
Other Interest Proceeds	0.00	0.00	0.00	0.00
Non-advancing Interest	0.00	0.00	0.00	0.00
Net PPIS/Relief Act Shortfall	0.00	(175.28)	0.00	(175.28)
Modification Shortfall	0.00	0.00	0.00	0.00
Other Interest Proceeds/Shortfalls	6,743.25	1,156.91	0.00	7,900.16
Interest Adjusted	964,900.39	1,826,830.35	121,117.67	2,912,848.41
Principal Summary				
Scheduled Principal Distribution	64,383.90	83,747.35	5,386.88	153,518.13
Curtailments	7,718.04	4,791.08	129.47	12,638.59
Prepayments in Full	395,376.73	1,349,573.54	0.00	1,744,950.27
Liquidation Proceeds	0.00	0.00	0.00	0.00
Repurchase Proceeds	0.00	0.00	0.00	0.00
Other Principal Proceeds	0.00	0.00	0.00	0.00
Less Mod Losses	0.00	0.00	0.00	0.00
Remittance Principal	467,478.67	1,438,111.97	5,516.35	1,911,106.99
Fee Summary				
Total Servicing Fees	56,887.83	104,679.87	6,920.17	168,487.87
Total Trustee Fees	512.02	941.96	66.10	1,520.08
LPMI Fees	0.00	0.00	1,590.00	1,590.00
Misc. Fees	0.00	0.00	0.00	0.00
Total Fees	57,399.85	105,621.83	8,576.27	171,597.95
Beginning Principal Balance	136,530,564.85	251,231,337.20	17,634,912.53	405,396,814.58
Ending Principal Balance	136,063,086.18	249,793,225.23	17,629,396.18	403,485,707.59
Advances (Principal & Interest)				
Prior Month's Outstanding Advances	975,842.69	1,454,831.20	73,277.79	2,503,951.68
Current Advances	N/A	N/A	N/A	N/A
Reimbursement of Prior Advances	N/A	N/A	N/A	N/A
Outstanding Advances	1,079,756.19	2,162,227.19	134,116.78	3,376,100.16



Bear Stearns Asset Backed Securities I Trust
Asset-Backed Certificates
Series 2007-HE6

Distribution Date: 25-Oct-07
Pool Detail and Performance Indicators Total (All Loans)

Pool Detail				Performance Indicators				Misc/Additional Information						
Pool Level Information				Factors Impacting Principal Payment Rules				WA Rates/Life						
Historical	Amount	Count		Delinquency Levels	Num	Den	%		Fixed	Adj	Overall			
Cut-off Pool Balance	708,623,576.36	3,074		3 mo. Rolling Average	4,436,984	701,451,561	0.63%	WAC - Remit Current	8.33%	8.54%	8.48%			
Cum Scheduled Principal	508,980.28			6 mo. Rolling Average	4,436,984	701,451,561	0.63%	WAC - Remit Original	8.33%	8.55%	8.48%			
Cum Unscheduled Principal	7,941,208.09			12 mo. Rolling Average	4,436,984	701,451,561	0.63%	WAC - Current	8.83%	9.06%	8.99%			
Cum Liquidations	0.00			Loss Levels	Amount	Count		WAC - Original	8.83%	9.06%	8.99%			
Cum Repurchases	0.00			3 mo. Cum Loss	0.00	0		WAL - Current	349.12	356.09	353.97			
				6 mo. Cum loss	0.00	0		WAL - Original	350.13	357.09	354.98			
				12 mo. Cum Loss	0.00	0								
Current	Amount	Count	%	Triggers				Current Index Rate				5.131250%		
Beginning Pool	702,729,734.46	3,059	99.17%					Next Index Rate				4.872500%		
Scheduled Principal	255,103.47		0.04%											
Unscheduled Principal	2,301,243.00	13	0.32%											
Liquidations	0.00	0	0.00%	> Delinquency Trigger Event ⁽²⁾				NO						
Repurchases	0.00	0	0.00%	Delinquency Event Calc ⁽¹⁾				8,196,310.46	700,173,388	1.17%				
Ending Pool	700,173,387.99	3,046	98.81%	> Loss Trigger Event? ⁽³⁾				NO						
	639,940,383.99			Cumulative Loss					0	0.00%				
Average Loan Balance	229,866.51			> Overall Trigger Event?				NO						
Current Loss Detail	Amount			Step Down Date				Pool Composition						
Liquidation	0.00			Distribution Count					2	Properties		Balance	%/Score	
Realized Loss	0.00			Current Specified Enhancement % ⁽⁴⁾					28.89%	Cut-off LTV		552,458,964.54	78.59%	
Realized Loss Adjustment	0.00			Step Down % ⁽⁵⁾					57.10%	Cash Out/Refinance		644,674,911.48	91.70%	
Net Liquidation	0.00			% of Current Specified Enhancement % ⁽⁶⁾					43.03%	SFR		626,473,678.63	89.12%	
Credit Enhancement	Amount	%		> Step Down Date?				NO				Owner Occupied	661,107,858.98	94.04%
Original OC	60,233,576.36	8.50%		Extra Principal					0.00	FICO		500	796	593.03
Target OC	60,233,004.00	8.50%		Cumulative Extra Principal					0.00					
Beginning OC	60,233,004.02			OC Release					0.00					
OC Amount per PSA	60,233,004.02	8.50%												
Ending OC	60,233,004.00													
Mezz Certificates	142,078,999.98	20.05%												

Legend: (1) 60 Days+, REO, BK, F/C % (3) Condn: Cum Loss > specified thresholds (5) Defined Benchmark (7) Condn: Distr Cnt > 36, (4) > (5)
(2) (1) > (6) * (4), then TRUE (4) Mezzanine Certs + OC Amount / Ending Pool Bal (6) Defined Benchmark (Used in Delinq Event Calc)

Note: Delinquency and Loss Event Triggers may be flagged as "Yes" prior to the Step Down Date on account of the percentage thresholds being breached.



Bear Stearns Asset Backed Securities I Trust
Asset-Backed Certificates
Series 2007-HE6

Distribution Date: 25-Oct-07
Delinquency Trigger Event Breakdown

Total (All Loans)

Delinquency Trigger Event	NO
Delinquency Trigger Threshold	12.43%
Delinquency Event Calc	1.17%

Numerator

60 - 89 Days Delinquent	7,355,098.11
90+ Days Delinquent	0.00
Foreclosure Balance	0.00
Bankruptcy Balance	841,212.35
REO Balance	0.00
12-month Repurchase Total ⁽¹⁾	0.00
12-month Modification Total	0.00
12-month Substitution Total	0.00
	8,196,310.46

Denominator

Ending Principal Balance	700,173,387.99
12-month Repurchase Total ⁽¹⁾	0.00
	700,173,387.99

⁽¹⁾ Loans other than breach of representations and warranties



Bear Stearns Asset Backed Securities I Trust
Asset-Backed Certificates
Series 2007-HE6

Distribution Date: 25-Oct-07
Bond Interest Reconciliation - Part I

-- Accrual --					----- Outstanding -----									
Class	Method	Days	Opening Balance	Pass-Thru Rate	Accrual Certificate Interest	Total Interest Additions	Total Interest Deductions	Distributable Certificate Interest	Interest Payment Amount	Current Period (Shortfall) / Recovery	Remaining Int Carry-Forward Shortfall	Remaining Basis Risk Carry-Fwd Shortfall	Outstanding Relief Act / Prepayment Interest Shortfalls	Net Cap Rate in Effect Y/N
I-A-1	Act/360	30	179,117,126.28	6.381250000%	952,492.64	0.00	0.00	952,492.64	952,492.64	0.00	0.00	0.00	0.00	No
I-A-2	Act/360	30	32,266,000.00	6.731250000%	180,992.09	0.00	0.00	180,992.09	180,992.09	0.00	0.00	0.00	0.00	No
II-A	Act/360	30	289,034,604.19	6.181250000%	1,488,829.29	0.00	0.00	1,488,829.29	1,488,829.29	0.00	0.00	0.00	0.00	No
M-1	Act/360	30	36,848,000.00	6.631250000%	203,623.58	0.00	0.00	203,623.58	203,623.58	0.00	0.00	0.00	0.00	No
M-2	Act/360	30	18,779,000.00	6.881250000%	107,685.83	0.00	0.00	107,685.83	107,685.83	0.00	0.00	0.00	0.00	No
M-3	Act/360	30	14,527,000.00	7.131250000%	86,329.72	0.00	0.00	86,329.72	86,329.72	0.00	0.00	0.00	0.00	No
M-4	Act/360	30	13,110,000.00	7.631250000%	83,371.41	0.00	0.00	83,371.41	83,371.41	0.00	0.00	0.00	0.00	No
M-5	Act/360	30	13,818,000.00	7.631250000%	87,873.84	0.00	0.00	87,873.84	87,873.84	0.00	0.00	0.00	0.00	No
M-6	Act/360	30	11,692,000.00	7.631250000%	74,353.81	0.00	0.00	74,353.81	74,353.81	0.00	0.00	0.00	0.00	No
M-7	Act/360	30	12,047,000.00	7.631250000%	76,611.39	0.00	0.00	76,611.39	76,611.39	0.00	0.00	0.00	0.00	No
M-8	Act/360	30	12,401,000.00	7.631250000%	78,862.61	0.00	0.00	78,862.61	78,862.61	0.00	0.00	0.00	0.00	No
M-9	Act/360	30	8,857,000.00	7.631250000%	56,324.98	0.00	0.00	56,324.98	56,324.98	0.00	0.00	0.00	0.00	No
CE	30/360	30	702,729,734.46	2.541686680%	1,488,432.34	174,197.86	0.00	1,662,630.17	1,662,630.17	0.00	0.00	0.00	0.00	No
P			100.00	N/A	0.00	17,921.45	0.00	17,921.45	17,921.45	0.00	0.00	0.00	0.00	No
R-1			0.00	N/A	0.00	0.00	0.00	0.00	0.00	0.00	0.00	0.00	0.00	N/A
R-2			0.00	N/A	0.00	0.00	0.00	0.00	0.00	0.00	0.00	0.00	0.00	N/A
R-3			0.00	N/A	0.00	0.00	0.00	0.00	0.00	0.00	0.00	0.00	0.00	N/A
RX			0.00	N/A	0.00	0.00	0.00	0.00	0.00	0.00	0.00	0.00	0.00	N/A
Total			642,496,830.44		4,965,783.53	192,119.31	0.00	5,157,902.81	5,157,902.81	0.00	0.00	0.00	0.00	

⁽¹⁾ Basis Risk Carry-Forward Shortfall - difference between LIBOR plus margin and the Net Rate Cap.



Bear Stearns Asset Backed Securities I Trust
Asset-Backed Certificates
Series 2007-HE6

Distribution Date: 25-Oct-07
Bond Interest Reconciliation - Part II

----- Additions -----													----- Deductions -----	
Class	Record Date	Prior Interest Due Date	Current Interest Due Date	Interest Rate SWAP Agreement	Deposits from YM Agreement	Prepayment Premiums	Prior Int Carry-Fwd Shortfall	Prior Shortfall Reimbursement	Other Interest Proceeds ⁽¹⁾	Other Interest Losses	Current Int Carry-Fwd Shortfall ⁽²⁾	Current Basis Risk Carry-Fwd Shortfall		
I-A-1	24-Oct-07	25-Sep-07	25-Oct-07	0.00	0.00	0.00	0.00	0.00	0.00	0.00	0.00	0.00		
I-A-2	24-Oct-07	25-Sep-07	25-Oct-07	0.00	0.00	0.00	0.00	0.00	0.00	0.00	0.00	0.00		
II-A	24-Oct-07	25-Sep-07	25-Oct-07	0.00	0.00	0.00	0.00	0.00	0.00	0.00	0.00	0.00		
M-1	24-Oct-07	25-Sep-07	25-Oct-07	0.00	0.00	0.00	0.00	0.00	0.00	0.00	0.00	0.00		
M-2	24-Oct-07	25-Sep-07	25-Oct-07	0.00	0.00	0.00	0.00	0.00	0.00	0.00	0.00	0.00		
M-3	24-Oct-07	25-Sep-07	25-Oct-07	0.00	0.00	0.00	0.00	0.00	0.00	0.00	0.00	0.00		
M-4	24-Oct-07	25-Sep-07	25-Oct-07	0.00	0.00	0.00	0.00	0.00	0.00	0.00	0.00	0.00		
M-5	24-Oct-07	25-Sep-07	25-Oct-07	0.00	0.00	0.00	0.00	0.00	0.00	0.00	0.00	0.00		
M-6	24-Oct-07	25-Sep-07	25-Oct-07	0.00	0.00	0.00	0.00	0.00	0.00	0.00	0.00	0.00		
M-7	24-Oct-07	25-Sep-07	25-Oct-07	0.00	0.00	0.00	0.00	0.00	0.00	0.00	0.00	0.00		
M-8	24-Oct-07	25-Sep-07	25-Oct-07	0.00	0.00	0.00	0.00	0.00	0.00	0.00	0.00	0.00		
M-9	24-Oct-07	25-Sep-07	25-Oct-07	0.00	0.00	0.00	0.00	0.00	0.00	0.00	0.00	0.00		
CE	28-Sep-07	1-Sep-07	1-Oct-07	0.00	0.00	0.00	0.00	0.00	174,197.86	0.00	0.00	0.00		
P	28-Sep-07	1-Sep-07	1-Oct-07	0.00	0.00	17,921.45	0.00	0.00	0.00	0.00	0.00	0.00		
R-1	28-Sep-07	1-Sep-07	1-Oct-07	0.00	0.00	0.00	0.00	0.00	0.00	0.00	0.00	0.00		
R-2	28-Sep-07	1-Sep-07	1-Oct-07	0.00	0.00	0.00	0.00	0.00	0.00	0.00	0.00	0.00		
R-3	28-Sep-07	1-Sep-07	1-Oct-07	0.00	0.00	0.00	0.00	0.00	0.00	0.00	0.00	0.00		
RX	28-Sep-07	1-Sep-07	1-Oct-07	0.00	0.00	0.00	0.00	0.00	0.00	0.00	0.00	0.00		
Total				0.00	0.00	17,921.45	0.00	0.00	174,197.86	0.00	0.00	0.00		

⁽¹⁾ Other Interest Proceeds are additional interest amounts specifically allocated to the bond(s) and used in determining the bonds Distributable Interest.

⁽²⁾ Interest Carry-Forward Shortfall is unpaid interest with interest thereon.

⁽³⁾ Basis Risk Carry-Forward Shortfall - difference between LIBOR plus margin and the Net Rate Cap.



**Bear Stearns Asset Backed Securities I Trust
Asset-Backed Certificates
Series 2007-HE6**

***Distribution Date: 25-Oct-07
Bond Principal Reconciliation***

----- L o s s e s -----														- Credit Support -	
Class	Original Class Balance	Beginning Class Balance	Scheduled Principal Payment	Unscheduled Principal Payment	Extra Principal Payment	Prior Loss Reimburs.	Current Losses	Cumulative Losses	Interest on Losses	Ending Class Balance	Rated Final Maturity	Original	Current		
I-A-1	182,835,000.00	179,117,126.28	101,585.34	543,654.13	0.00	0.00	0.00	0.00	0.00	178,471,886.80	25-Jun-37	28.55%	28.89%		
I-A-2	32,266,000.00	32,266,000.00	0.00	0.00	0.00	0.00	0.00	0.00	0.00	32,266,000.00	25-Aug-37	28.55%	28.89%		
II-A	291,210,000.00	289,034,604.19	153,518.13	1,757,588.84	0.00	0.00	0.00	0.00	0.00	287,123,497.21	25-Aug-37	28.55%	28.89%		
M-1	36,848,000.00	36,848,000.00	0.00	0.00	0.00	0.00	0.00	0.00	0.00	36,848,000.00	25-Aug-37	23.35%	23.63%		
M-2	18,779,000.00	18,779,000.00	0.00	0.00	0.00	0.00	0.00	0.00	0.00	18,779,000.00	25-Aug-37	20.70%	20.95%		
M-3	14,527,000.00	14,527,000.00	0.00	0.00	0.00	0.00	0.00	0.00	0.00	14,527,000.00	25-Aug-37	18.65%	18.88%		
M-4	13,110,000.00	13,110,000.00	0.00	0.00	0.00	0.00	0.00	0.00	0.00	13,110,000.00	25-Aug-37	16.80%	17.00%		
M-5	13,818,000.00	13,818,000.00	0.00	0.00	0.00	0.00	0.00	0.00	0.00	13,818,000.00	25-Aug-37	14.85%	15.03%		
M-6	11,692,000.00	11,692,000.00	0.00	0.00	0.00	0.00	0.00	0.00	0.00	11,692,000.00	25-Aug-37	13.20%	13.36%		
M-7	12,047,000.00	12,047,000.00	0.00	0.00	0.00	0.00	0.00	0.00	0.00	12,047,000.00	25-Aug-37	11.50%	11.64%		
M-8	12,401,000.00	12,401,000.00	0.00	0.00	0.00	0.00	0.00	0.00	0.00	12,401,000.00	25-Aug-37	9.75%	9.87%		
M-9	8,857,000.00	8,857,000.00	0.00	0.00	0.00	0.00	0.00	0.00	0.00	8,857,000.00	25-Aug-37	8.50%	8.60%		
CE	708,623,576.36	702,729,734.46	0.00	0.00	0.00	0.00	0.00	0.00	0.00	700,173,387.99	25-Aug-37	N/A	N/A		
P	100.00	100.00	0.00	0.00	0.00	0.00	0.00	0.00	0.00	100.00	25-Aug-37	N/A	N/A		
R-1	0.00	0.00	0.00	0.00	0.00	0.00	0.00	0.00	0.00	0.00	25-Aug-37	N/A	N/A		
R-2	0.00	0.00	0.00	0.00	0.00	0.00	0.00	0.00	0.00	0.00	25-Aug-37	N/A	N/A		
R-3	0.00	0.00	0.00	0.00	0.00	0.00	0.00	0.00	0.00	0.00	25-Aug-37	N/A	N/A		
RX	0.00	0.00	0.00	0.00	0.00	0.00	0.00	0.00	0.00	0.00	25-Aug-37	N/A	N/A		
Total	648,390,100.00	642,496,830.44	255,103.47	2,301,242.97	0.00	0.00	0.00	0.00	0.00	639,940,483.99					

**Bear Stearns Asset Backed Securities I Trust
Asset-Backed Certificates
Series 2007-HE6**

***Distribution Date: 25-Oct-07
Ratings Information***

Class	CUSIP	----- Original Ratings -----				----- Ratings Change / Change Date ⁽¹⁾ -----			
		Fitch	Moody's	DBRS	S&P	Fitch	Moody's	DBRS	S&P
I-A-1	07387YAA1	AAA	Aaa	NR	NR				
I-A-2	07387YAB9	AAA	Aaa	NR	NR				
II-A	07387YAE3	AAA	Aaa	NR	NR				
M-1	07387YAG8	AA+	Aa1	NR	NR				
M-2	07387YAH6	AA	Aa2	NR	NR				
M-3	07387YAJ2	AA-	Aa3	NR	NR				
M-4	07387YAK9	A+	A1	NR	NR				
M-5	07387YAL7	A	A2	NR	NR				
M-6	07387YAM5	A-	A3	NR	NR				
M-7	07387YAN3	BBB+	Baa1	NR	NR				
M-8	07387YAP8	BBB	Baa2	NR	NR				
M-9	07387YAQ6	BBB-	Baa3	NR	NR				
CE	07387YAW3	NR	NR	NR	NR				
P	07387YAV5	NR	NR	NR	NR				

NR - Designates that the class was not rated by the rating agency.

⁽¹⁾ Changed ratings provided on this report are based on information provided by the applicable rating agency via electronic transmission. It shall be understood that this transmission will generally have been provided to LaSalle within 30 days of the payment date listed on this statement. Because ratings may have changed during the 30 day window, or may not be being provided by the rating agency in an electronic format and therefore not being updated on this report, LaSalle recommends that investors obtain current rating information directly from the rating agency.



Bear Stearns Asset Backed Securities I Trust
Asset-Backed Certificates
Series 2007-HE6

Distribution Date: 25-Oct-07
End of Month Balance Reporting

Type	Count	Count (%)	Balance	Balance (%)	Arrears	Arrears (%)	F/C Quick Sale Value	REO Book Value
Total								
0	2940	96.1098%	673,294,518.63	96.0040%	0.00	0.0000%	0.00	0.00
30	80	2.6152%	19,828,742.98	2.8273%	0.00	0.0000%	0.00	0.00
60	28	0.9153%	7,355,098.11	1.0488%	0.00	0.0000%	0.00	0.00
BKY0	2	0.0654%	151,807.90	0.0216%	0.00	0.0000%	0.00	0.00
BKY30	2	0.0654%	620,497.97	0.0885%	0.00	0.0000%	0.00	0.00
BKY60	1	0.0327%	68,906.48	0.0098%	0.00	0.0000%	0.00	0.00
PIF	6	0.1961%	0.00	0.0000%	0.00	0.0000%	0.00	0.00

Total (Prior Month End):	3059	100.0000%	701,319,572.00	100.0000%	0.00	0.0000%	0.00	0.00
Delinq Total (Prior Month End):	111	3.6286%	27,873,245.00	3.9744%	0.00	0.0000%	0.00	0.00

Group 1								
0	1018	94.6977%	280,356,057.60	94.4180%	0.00	0.0000%	0.00	0.00
30	37	3.4419%	11,916,935.93	4.0134%	0.00	0.0000%	0.00	0.00
60	15	1.3953%	4,069,800.03	1.3706%	0.00	0.0000%	0.00	0.00
BKY0	1	0.0930%	62,318.16	0.0210%	0.00	0.0000%	0.00	0.00
BKY30	1	0.0930%	456,760.69	0.1538%	0.00	0.0000%	0.00	0.00
BKY60	1	0.0930%	68,906.48	0.0232%	0.00	0.0000%	0.00	0.00
PIF	2	0.1860%	0.00	0.0000%	0.00	0.0000%	0.00	0.00

Total (Prior Month End):	1075	100.0000%	296,930,778.00	100.0000%	0.00	0.0000%	0.00	0.00
Delinq Total (Prior Month End):	54	5.0233%	16,512,403.00	5.5610%	0.00	0.0000%	0.00	0.00



Bear Stearns Asset Backed Securities I Trust
Asset-Backed Certificates
Series 2007-HE6

Distribution Date: 25-Oct-07
End of Month Balance Reporting

Type	Count	Count (%)	Balance	Balance (%)	Arrears	Arrears (%)	F/C Quick Sale Value	REO Book Value
Group 2								
0	1922	96.8750%	392,938,461.03	97.1685%	0.00	0.0000%	0.00	0.00
30	43	2.1673%	7,911,807.05	1.9565%	0.00	0.0000%	0.00	0.00
60	13	0.6552%	3,285,298.08	0.8124%	0.00	0.0000%	0.00	0.00
BKY0	1	0.0504%	89,489.74	0.0221%	0.00	0.0000%	0.00	0.00
BKY30	1	0.0504%	163,737.28	0.0405%	0.00	0.0000%	0.00	0.00
PIF	4	0.2016%	0.00	0.0000%	0.00	0.0000%	0.00	0.00

Total (Prior Month End):	1984	100.0000%	404,388,793.00	100.0000%	0.00	0.0000%	0.00	0.00
Delinq Total (Prior Month End):	57	2.8730%	11,360,842.00	2.8094%	0.00	0.0000%	0.00	0.00



**Bear Stearns Asset Backed Securities I Trust
Asset-Backed Certificates
Series 2007-HE6**

Distribution Date: 25-Oct-07

Asset-Backed Facts ~ 15 Month Historical Loan Status Summary Part I (as of Cut-Off)

Distribution Date	Current Count	Current Balance	Delinq 1 Month Count	Delinq 1 Month Balance	Delinq 2 Months Count	Delinq 2 Months Balance	Delinq 3+ Months Count	Delinq 3+ Months Balance	Bankruptcy Count	Bankruptcy Balance	Foreclosure Count	Foreclosure Balance	REO Count	REO Balance
<i>Total (All Loans)</i>														
25-Oct-07	2,933	672,148,335	80	19,828,743	28	7,355,098	0	0	5	841,212	0	0	0	0
25-Sep-07	3,017	693,347,095	38	8,704,981	0	0	0	0	4	677,659	0	0	0	0

<i>Total (All Loans)</i>														
25-Oct-07	96.29%	96.00%	2.63%	2.83%	0.92%	1.05%	0.00%	0.00%	0.16%	0.12%	0.00%	0.00%	0.00%	0.00%
25-Sep-07	98.63%	98.66%	1.24%	1.24%	0.00%	0.00%	0.00%	0.00%	0.13%	0.10%	0.00%	0.00%	0.00%	0.00%

Delinquency Balances are Exclusive of REO, Foreclosures and Bankruptcies.



**Bear Stearns Asset Backed Securities I Trust
Asset-Backed Certificates
Series 2007-HE6**

Distribution Date: 25-Oct-07

Asset-Backed Facts ~ 15 Month Historical Loan Status Summary Part I (as of Cut-Off)

Distribution Date	Current Count	Current Balance	Delinq 1 Month Count	Delinq 1 Month Balance	Delinq 2 Months Count	Delinq 2 Months Balance	Delinq 3+ Months Count	Delinq 3+ Months Balance	Bankruptcy Count	Bankruptcy Balance	Foreclosure Count	Foreclosure Balance	REO Count	REO Balance
<i>Group I Loans - Total</i>														
25-Oct-07	1,016	280,112,959	37	11,916,936	15	4,069,800	0	0	3	587,985	0	0	0	0
25-Sep-07	1,053	292,326,002	19	4,418,777	0	0	0	0	3	588,141	0	0	0	0

<i>Group I Loans - Total</i>														
25-Oct-07	94.86%	94.41%	3.45%	4.02%	1.40%	1.37%	0.00%	0.00%	0.28%	0.20%	0.00%	0.00%	0.00%	0.00%
25-Sep-07	97.95%	98.32%	1.77%	1.49%	0.00%	0.00%	0.00%	0.00%	0.28%	0.20%	0.00%	0.00%	0.00%	0.00%

Delinquency Balances are Exclusive of REO, Foreclosures and Bankruptcies.



**Bear Stearns Asset Backed Securities I Trust
Asset-Backed Certificates
Series 2007-HE6**

Distribution Date: 25-Oct-07

Asset-Backed Facts ~ 15 Month Historical Loan Status Summary Part I (as of Cut-Off)

Distribution Date	Count	Current Balance	Delinq 1 Month Count	Delinq 1 Month Balance	Delinq 2 Months Count	Delinq 2 Months Balance	Delinq 3+ Months Count	Delinq 3+ Months Balance	Bankruptcy Count	Bankruptcy Balance	Foreclosure Count	Foreclosure Balance	REO Count	REO Balance
<i>Group I Fixed 1st Lien</i>														
25-Oct-07	306	72,010,460	9	3,083,763	2	658,047	0	0	3	587,985	0	0	0	0
25-Sep-07	315	75,221,331	4	850,303	0	0	0	0	3	588,141	0	0	0	0

<i>Group I Fixed 1st Lien</i>														
25-Oct-07	95.63%	94.33%	2.81%	4.04%	0.63%	0.86%	0.00%	0.00%	0.94%	0.77%	0.00%	0.00%	0.00%	0.00%
25-Sep-07	97.83%	98.12%	1.24%	1.11%	0.00%	0.00%	0.00%	0.00%	0.93%	0.77%	0.00%	0.00%	0.00%	0.00%

Delinquency Balances are Exclusive of REO, Foreclosures and Bankruptcies.



**Bear Stearns Asset Backed Securities I Trust
Asset-Backed Certificates
Series 2007-HE6**

Distribution Date: 25-Oct-07

Asset-Backed Facts ~ 15 Month Historical Loan Status Summary Part I (as of Cut-Off)

Distribution Date	Current		Delinq 1 Month		Delinq 2 Months		Delinq 3+ Months		Bankruptcy		Foreclosure		REO	
	Count	Balance	Count	Balance	Count	Balance	Count	Balance	Count	Balance	Count	Balance	Count	Balance
Group I Fixed 2nd Lien														
25-Oct-07	11	610,720	0	0	0	0	0	0	0	0	0	0	0	0
25-Sep-07	11	611,285	0	0	0	0	0	0	0	0	0	0	0	0

<i>Group I Fixed 2nd Lien</i>															
25-Oct-07	100.00%	100.00%		0.00%	0.00%	0.00%	0.00%	0.00%	0.00%	0.00%	0.00%	0.00%	0.00%	0.00%	0.00%
25-Sep-07	100.00%	100.00%		0.00%	0.00%	0.00%	0.00%	0.00%	0.00%	0.00%	0.00%	0.00%	0.00%	0.00%	0.00%

Delinquency Balances are Exclusive of REO, Foreclosures and Bankruptcies.



**Bear Stearns Asset Backed Securities I Trust
Asset-Backed Certificates
Series 2007-HE6**

Distribution Date: 25-Oct-07

Asset-Backed Facts ~ 15 Month Historical Loan Status Summary Part I (as of Cut-Off)

Distribution Date	Count	Current Balance	Delinq 1 Month Count	Delinq 1 Month Balance	Delinq 2 Months Count	Delinq 2 Months Balance	Delinq 3+ Months Count	Delinq 3+ Months Balance	Bankruptcy Count	Bankruptcy Balance	Foreclosure Count	Foreclosure Balance	REO Count	REO Balance
Group I ARM 228 1st Lien														
25-Oct-07	611	185,771,291	24	6,942,592	12	2,491,753	0	0	0	0	0	0	0	0
25-Sep-07	634	192,596,839	14	2,849,861	0	0	0	0	0	0	0	0	0	0

Group I ARM 228 1st Lien														
25-Oct-07	94.44%	95.17%	3.71%	3.56%	1.85%	1.28%	0.00%	0.00%	0.00%	0.00%	0.00%	0.00%	0.00%	0.00%
25-Sep-07	97.84%	98.54%	2.16%	1.46%	0.00%	0.00%	0.00%	0.00%	0.00%	0.00%	0.00%	0.00%	0.00%	0.00%

Delinquency Balances are Exclusive of REO, Foreclosures and Bankruptcies.



Bear Stearns Asset Backed Securities I Trust
Asset-Backed Certificates
Series 2007-HE6

Distribution Date: 25-Oct-07

Asset-Backed Facts ~ 15 Month Historical Loan Status Summary Part I (as of Cut-Off)

Distribution Date	Current		Delinq 1 Month		Delinq 2 Months		Delinq 3+ Months		Bankruptcy		Foreclosure		REO	
	Count	Balance	Count	Balance	Count	Balance	Count	Balance	Count	Balance	Count	Balance	Count	Balance
Group I ARM 327 1st Lien														
25-Oct-07	88	21,720,488	4	1,890,581	1	920,000	0	0	0	0	0	0	0	0
25-Sep-07	93	23,896,546	1	718,613	0	0	0	0	0	0	0	0	0	0

Group I ARM 327 1st Lien															
25-Oct-07	94.62%	88.54%	4.30%	7.71%	1.08%	3.75%	0.00%	0.00%	0.00%	0.00%	0.00%	0.00%	0.00%	0.00%	0.00%
25-Sep-07	98.94%	97.08%	1.06%	2.92%	0.00%	0.00%	0.00%	0.00%	0.00%	0.00%	0.00%	0.00%	0.00%	0.00%	0.00%

Delinquency Balances are Exclusive of REO, Foreclosures and Bankruptcies.



**Bear Stearns Asset Backed Securities I Trust
Asset-Backed Certificates
Series 2007-HE6**

Distribution Date: 25-Oct-07

Asset-Backed Facts ~ 15 Month Historical Loan Status Summary Part I (as of Cut-Off)

Distribution Date	Current		Delinq 1 Month		Delinq 2 Months		Delinq 3+ Months		Bankruptcy		Foreclosure		REO	
	Count	Balance	Count	Balance	Count	Balance	Count	Balance	Count	Balance	Count	Balance	Count	Balance
<i>Group II Loans - Total</i>														
25-Oct-07	1,917	392,035,375	43	7,911,807	13	3,285,298	0	0	2	253,227	0	0	0	0
25-Sep-07	1,964	401,021,093	19	4,286,203	0	0	0	0	1	89,518	0	0	0	0

<i>Group II Loans - Total</i>														
25-Oct-07	97.06%	97.16%	2.18%	1.96%	0.66%	0.81%	0.00%	0.00%	0.10%	0.06%	0.00%	0.00%	0.00%	0.00%
25-Sep-07	98.99%	98.92%	0.96%	1.06%	0.00%	0.00%	0.00%	0.00%	0.05%	0.02%	0.00%	0.00%	0.00%	0.00%

Delinquency Balances are Exclusive of REO, Foreclosures and Bankruptcies.



**Bear Stearns Asset Backed Securities I Trust
Asset-Backed Certificates
Series 2007-HE6**

Distribution Date: 25-Oct-07

Asset-Backed Facts ~ 15 Month Historical Loan Status Summary Part I (as of Cut-Off)

Distribution Date	Current		Delinq 1 Month		Delinq 2 Months		Delinq 3+ Months		Bankruptcy		Foreclosure		REO	
	Count	Balance	Count	Balance	Count	Balance	Count	Balance	Count	Balance	Count	Balance	Count	Balance
<i>Group II Fixed 1st Lien</i>														
25-Oct-07	737	133,669,059	14	2,140,801	0	0	0	0	2	253,227	0	0	0	0
25-Sep-07	751	136,140,924	3	300,123	0	0	0	0	1	89,518	0	0	0	0

<i>Group II Fixed 1st Lien</i>														
25-Oct-07	97.88%	98.24%	1.86%	1.57%	0.00%	0.00%	0.00%	0.00%	0.27%	0.19%	0.00%	0.00%	0.00%	0.00%
25-Sep-07	99.47%	99.71%	0.40%	0.22%	0.00%	0.00%	0.00%	0.00%	0.13%	0.07%	0.00%	0.00%	0.00%	0.00%

Delinquency Balances are Exclusive of REO, Foreclosures and Bankruptcies.



**Bear Stearns Asset Backed Securities I Trust
Asset-Backed Certificates
Series 2007-HE6**

Distribution Date: 25-Oct-07

Asset-Backed Facts ~ 15 Month Historical Loan Status Summary Part I (as of Cut-Off)

Distribution Date	Count	Current Balance	Delinq 1 Month Count	Delinq 1 Month Balance	Delinq 2 Months Count	Delinq 2 Months Balance	Delinq 3+ Months Count	Delinq 3+ Months Balance	Bankruptcy Count	Bankruptcy Balance	Foreclosure Count	Foreclosure Balance	REO Count	REO Balance
<i>Group II ARM 228 1st Lien</i>														
25-Oct-07	1,110	241,258,779	28	5,249,148	13	3,285,298	0	0	0	0	0	0	0	0
25-Sep-07	1,142	247,245,257	16	3,986,081	0	0	0	0	0	0	0	0	0	0

<i>Group II ARM 228 1st Lien</i>														
25-Oct-07	96.44%	96.58%	2.43%	2.10%	1.13%	1.32%	0.00%	0.00%	0.00%	0.00%	0.00%	0.00%	0.00%	0.00%
25-Sep-07	98.62%	98.41%	1.38%	1.59%	0.00%	0.00%	0.00%	0.00%	0.00%	0.00%	0.00%	0.00%	0.00%	0.00%

Delinquency Balances are Exclusive of REO, Foreclosures and Bankruptcies.



**Bear Stearns Asset Backed Securities I Trust
Asset-Backed Certificates
Series 2007-HE6**

Distribution Date: 25-Oct-07

Asset-Backed Facts ~ 15 Month Historical Loan Status Summary Part I (as of Cut-Off)

Distribution Date	Current		Delinq 1 Month		Delinq 2 Months		Delinq 3+ Months		Bankruptcy		Foreclosure		REO	
	Count	Balance	Count	Balance	Count	Balance	Count	Balance	Count	Balance	Count	Balance	Count	Balance
Group II ARM 327 1st Lien														
25-Oct-07	70	17,107,538	1	521,858	0	0	0	0	0	0	0	0	0	0
25-Sep-07	71	17,634,913	0	0	0	0	0	0	0	0	0	0	0	0

<i>Group II ARM 327 1st Lien</i>														
25-Oct-07	98.59%	97.04%	1.41%	2.96%	0.00%	0.00%	0.00%	0.00%	0.00%	0.00%	0.00%	0.00%	0.00%	0.00%
25-Sep-07	100.00%	100.00%	0.00%	0.00%	0.00%	0.00%	0.00%	0.00%	0.00%	0.00%	0.00%	0.00%	0.00%	0.00%

Delinquency Balances are Exclusive of REO, Foreclosures and Bankruptcies.



**Bear Stearns Asset Backed Securities I Trust
Asset-Backed Certificates
Series 2007-HE6**

Distribution Date: 25-Oct-07

Asset-Backed Facts ~ 15 Month Historical Loan Status Summary Part II (as of Cut-Off)

Distribution Date	----- In Foreclosure and Delinquent -----								----- In REO and Delinquent -----								----- In Bankruptcy and Delinquent -----							
	Current		31-60 Days		61-90 Days		90 + Days		Current		31-60 Days		61-90 Days		90 + Days		Current		31-60 Days		61-90 Days		90 + Days	
	#	Balance	#	Balance	#	Balance	#	Balance	#	Balance	#	Balance	#	Balance	#	Balance	#	Balance	#	Balance	#	Balance	#	Balance
<i>Total (All Loans)</i>																								
25-Oct-07	0	0	0	0	0	0	0	0	0	0	0	0	0	0	0	0	2	151,808	2	620,498	1	68,906	0	0
25-Sep-07	0	0	0	0	0	0	0	0	0	0	0	0	0	0	0	0	3	608,728	1	68,930	0	0	0	0

<i>Total (All Loans)</i>																								
25-Oct-07	0.00%	0.00%	0.00%	0.00%	0.00%	0.00%	0.00%	0.00%	0.00%	0.00%	0.00%	0.00%	0.00%	0.00%	0.00%	0.00%	0.07%	0.02%	0.07%	0.09%	0.03%	0.01%	0.00%	0.00%
25-Sep-07	0.00%	0.00%	0.00%	0.00%	0.00%	0.00%	0.00%	0.00%	0.00%	0.00%	0.00%	0.00%	0.00%	0.00%	0.00%	0.00%	0.10%	0.09%	0.03%	0.01%	0.00%	0.00%	0.00%	0.00%



**Bear Stearns Asset Backed Securities I Trust
Asset-Backed Certificates
Series 2007-HE6**

Distribution Date: 25-Oct-07

Asset-Backed Facts ~ 15 Month Historical Loan Status Summary Part II (as of Cut-Off)

Distribution Date	----- In Foreclosure and Delinquent -----								----- In REO and Delinquent -----								----- In Bankruptcy and Delinquent -----							
	Current		31-60 Days		61-90 Days		90 + Days		Current		31-60 Days		61-90 Days		90 + Days		Current		31-60 Days		61-90 Days		90 + Days	
	#	Balance	#	Balance	#	Balance	#	Balance	#	Balance	#	Balance	#	Balance	#	Balance	#	Balance	#	Balance	#	Balance	#	Balance
<i>Group I Loans - Total</i>																								
25-Oct-07	0	0	0	0	0	0	0	0	0	0	0	0	0	0	0	0	1	62,318	1	456,761	1	68,906	0	0
25-Sep-07	0	0	0	0	0	0	0	0	0	0	0	0	0	0	0	0	2	519,211	1	68,930	0	0	0	0

<i>Group I Loans - Total</i>																								
25-Oct-07	0.00%	0.00%	0.00%	0.00%	0.00%	0.00%	0.00%	0.00%	0.00%	0.00%	0.00%	0.00%	0.00%	0.00%	0.00%	0.00%	0.09%	0.02%	0.09%	0.15%	0.09%	0.02%	0.00%	0.00%
25-Sep-07	0.00%	0.00%	0.00%	0.00%	0.00%	0.00%	0.00%	0.00%	0.00%	0.00%	0.00%	0.00%	0.00%	0.00%	0.00%	0.00%	0.19%	0.17%	0.09%	0.02%	0.00%	0.00%	0.00%	0.00%



**Bear Stearns Asset Backed Securities I Trust
Asset-Backed Certificates
Series 2007-HE6**

Distribution Date: 25-Oct-07

Asset-Backed Facts ~ 15 Month Historical Loan Status Summary Part II (as of Cut-Off)

Distribution Date	----- In Foreclosure and Delinquent -----								----- In REO and Delinquent -----								----- In Bankruptcy and Delinquent -----							
	Current		31-60 Days		61-90 Days		90 + Days		Current		31-60 Days		61-90 Days		90 + Days		Current		31-60 Days		61-90 Days		90 + Days	
	#	Balance	#	Balance	#	Balance	#	Balance	#	Balance	#	Balance	#	Balance	#	Balance	#	Balance	#	Balance	#	Balance	#	Balance
<i>Group I Fixed 1st Lien</i>																								
25-Oct-07	0	0	0	0	0	0	0	0	0	0	0	0	0	0	0	0	1	62,318	1	456,761	1	68,906	0	0
25-Sep-07	0	0	0	0	0	0	0	0	0	0	0	0	0	0	0	0	2	519,211	1	68,930	0	0	0	0

<i>Group I Fixed 1st Lien</i>																								
25-Oct-07	0.00%	0.00%	0.00%	0.00%	0.00%	0.00%	0.00%	0.00%	0.00%	0.00%	0.00%	0.00%	0.00%	0.00%	0.00%	0.00%	0.31%	0.08%	0.31%	0.60%	0.31%	0.09%	0.00%	0.00%
25-Sep-07	0.00%	0.00%	0.00%	0.00%	0.00%	0.00%	0.00%	0.00%	0.00%	0.00%	0.00%	0.00%	0.00%	0.00%	0.00%	0.00%	0.62%	0.68%	0.31%	0.09%	0.00%	0.00%	0.00%	0.00%



Bear Stearns Asset Backed Securities I Trust
Asset-Backed Certificates
Series 2007-HE6

Distribution Date: 25-Oct-07

Asset-Backed Facts ~ 15 Month Historical Loan Status Summary Part II (as of Cut-Off)

Distribution Date	----- In Foreclosure and Delinquent -----								----- In REO and Delinquent -----								----- In Bankruptcy and Delinquent -----							
	Current		31-60 Days		61-90 Days		90 + Days		Current		31-60 Days		61-90 Days		90 + Days		Current		31-60 Days		61-90 Days		90 + Days	
	#	Balance	#	Balance	#	Balance	#	Balance	#	Balance	#	Balance	#	Balance	#	Balance	#	Balance	#	Balance	#	Balance	#	Balance
<i>Group I Fixed 2nd Lien</i>																								
25-Oct-07	0	0	0	0	0	0	0	0	0	0	0	0	0	0	0	0	0	0	0	0	0	0	0	0
25-Sep-07	0	0	0	0	0	0	0	0	0	0	0	0	0	0	0	0	0	0	0	0	0	0	0	0

<i>Group I Fixed 2nd Lien</i>																								
25-Oct-07	0.00%	0.00%	0.00%	0.00%	0.00%	0.00%	0.00%	0.00%	0.00%	0.00%	0.00%	0.00%	0.00%	0.00%	0.00%	0.00%	0.00%	0.00%	0.00%	0.00%	0.00%	0.00%	0.00%	0.00%
25-Sep-07	0.00%	0.00%	0.00%	0.00%	0.00%	0.00%	0.00%	0.00%	0.00%	0.00%	0.00%	0.00%	0.00%	0.00%	0.00%	0.00%	0.00%	0.00%	0.00%	0.00%	0.00%	0.00%	0.00%	0.00%



Bear Stearns Asset Backed Securities I Trust
Asset-Backed Certificates
Series 2007-HE6

Distribution Date: 25-Oct-07

Asset-Backed Facts ~ 15 Month Historical Loan Status Summary Part II (as of Cut-Off)

Distribution Date	----- In Foreclosure and Delinquent -----								----- In REO and Delinquent -----								----- In Bankruptcy and Delinquent -----							
	Current		31-60 Days		61-90 Days		90 + Days		Current		31-60 Days		61-90 Days		90 + Days		Current		31-60 Days		61-90 Days		90 + Days	
	#	Balance	#	Balance	#	Balance	#	Balance	#	Balance	#	Balance	#	Balance	#	Balance	#	Balance	#	Balance	#	Balance	#	Balance
<i>Group I ARM 228 1st Lien</i>																								
25-Oct-07	0	0	0	0	0	0	0	0	0	0	0	0	0	0	0	0	0	0	0	0	0	0	0	0
25-Sep-07	0	0	0	0	0	0	0	0	0	0	0	0	0	0	0	0	0	0	0	0	0	0	0	0

<i>Group I ARM 228 1st Lien</i>																								
25-Oct-07	0.00%	0.00%	0.00%	0.00%	0.00%	0.00%	0.00%	0.00%	0.00%	0.00%	0.00%	0.00%	0.00%	0.00%	0.00%	0.00%	0.00%	0.00%	0.00%	0.00%	0.00%	0.00%	0.00%	0.00%
25-Sep-07	0.00%	0.00%	0.00%	0.00%	0.00%	0.00%	0.00%	0.00%	0.00%	0.00%	0.00%	0.00%	0.00%	0.00%	0.00%	0.00%	0.00%	0.00%	0.00%	0.00%	0.00%	0.00%	0.00%	0.00%



Bear Stearns Asset Backed Securities I Trust
Asset-Backed Certificates
Series 2007-HE6

Distribution Date: 25-Oct-07

Asset-Backed Facts ~ 15 Month Historical Loan Status Summary Part II (as of Cut-Off)

Distribution Date	----- In Foreclosure and Delinquent -----								----- In REO and Delinquent -----								----- In Bankruptcy and Delinquent -----							
	Current		31-60 Days		61-90 Days		90 + Days		Current		31-60 Days		61-90 Days		90 + Days		Current		31-60 Days		61-90 Days		90 + Days	
	#	Balance	#	Balance	#	Balance	#	Balance	#	Balance	#	Balance	#	Balance	#	Balance	#	Balance	#	Balance	#	Balance	#	Balance
<i>Group I ARM 327 1st Lien</i>																								
25-Oct-07	0	0	0	0	0	0	0	0	0	0	0	0	0	0	0	0	0	0	0	0	0	0	0	0
25-Sep-07	0	0	0	0	0	0	0	0	0	0	0	0	0	0	0	0	0	0	0	0	0	0	0	0

<i>Group I ARM 327 1st Lien</i>																								
25-Oct-07	0.00%	0.00%	0.00%	0.00%	0.00%	0.00%	0.00%	0.00%	0.00%	0.00%	0.00%	0.00%	0.00%	0.00%	0.00%	0.00%	0.00%	0.00%	0.00%	0.00%	0.00%	0.00%	0.00%	0.00%
25-Sep-07	0.00%	0.00%	0.00%	0.00%	0.00%	0.00%	0.00%	0.00%	0.00%	0.00%	0.00%	0.00%	0.00%	0.00%	0.00%	0.00%	0.00%	0.00%	0.00%	0.00%	0.00%	0.00%	0.00%	0.00%



**Bear Stearns Asset Backed Securities I Trust
Asset-Backed Certificates
Series 2007-HE6**

Distribution Date: 25-Oct-07

Asset-Backed Facts ~ 15 Month Historical Loan Status Summary Part II (as of Cut-Off)

Distribution Date	----- In Foreclosure and Delinquent -----								----- In REO and Delinquent -----								----- In Bankruptcy and Delinquent -----							
	Current		31-60 Days		61-90 Days		90 + Days		Current		31-60 Days		61-90 Days		90 + Days		Current		31-60 Days		61-90 Days		90 + Days	
	#	Balance	#	Balance	#	Balance	#	Balance	#	Balance	#	Balance	#	Balance	#	Balance	#	Balance	#	Balance	#	Balance	#	Balance
<i>Group II Loans - Total</i>																								
25-Oct-07	0	0	0	0	0	0	0	0	0	0	0	0	0	0	0	0	1	89,490	1	163,737	0	0	0	0
25-Sep-07	0	0	0	0	0	0	0	0	0	0	0	0	0	0	0	0	1	89,518	0	0	0	0	0	0

<i>Group II Loans - Total</i>																								
25-Oct-07	0.00%	0.00%	0.00%	0.00%	0.00%	0.00%	0.00%	0.00%	0.00%	0.00%	0.00%	0.00%	0.00%	0.00%	0.00%	0.00%	0.05%	0.02%	0.05%	0.04%	0.00%	0.00%	0.00%	0.00%
25-Sep-07	0.00%	0.00%	0.00%	0.00%	0.00%	0.00%	0.00%	0.00%	0.00%	0.00%	0.00%	0.00%	0.00%	0.00%	0.00%	0.00%	0.05%	0.02%	0.00%	0.00%	0.00%	0.00%	0.00%	0.00%



**Bear Stearns Asset Backed Securities I Trust
Asset-Backed Certificates
Series 2007-HE6**

Distribution Date: 25-Oct-07

Asset-Backed Facts ~ 15 Month Historical Loan Status Summary Part II (as of Cut-Off)

Distribution Date	----- In Foreclosure and Delinquent -----								----- In REO and Delinquent -----								----- In Bankruptcy and Delinquent -----							
	Current		31-60 Days		61-90 Days		90 + Days		Current		31-60 Days		61-90 Days		90 + Days		Current		31-60 Days		61-90 Days		90 + Days	
	#	Balance	#	Balance	#	Balance	#	Balance	#	Balance	#	Balance	#	Balance	#	Balance	#	Balance	#	Balance	#	Balance	#	Balance
<i>Group II Fixed 1st Lien</i>																								
25-Oct-07	0	0	0	0	0	0	0	0	0	0	0	0	0	0	0	0	1	89,490	1	163,737	0	0	0	0
25-Sep-07	0	0	0	0	0	0	0	0	0	0	0	0	0	0	0	0	1	89,518	0	0	0	0	0	0

<i>Group II Fixed 1st Lien</i>																								
25-Oct-07	0.00%	0.00%	0.00%	0.00%	0.00%	0.00%	0.00%	0.00%	0.00%	0.00%	0.00%	0.00%	0.00%	0.00%	0.00%	0.00%	0.13%	0.07%	0.13%	0.12%	0.00%	0.00%	0.00%	0.00%
25-Sep-07	0.00%	0.00%	0.00%	0.00%	0.00%	0.00%	0.00%	0.00%	0.00%	0.00%	0.00%	0.00%	0.00%	0.00%	0.00%	0.00%	0.13%	0.07%	0.00%	0.00%	0.00%	0.00%	0.00%	0.00%



Bear Stearns Asset Backed Securities I Trust
Asset-Backed Certificates
Series 2007-HE6

Distribution Date: 25-Oct-07

Asset-Backed Facts ~ 15 Month Historical Loan Status Summary Part II (as of Cut-Off)

Distribution Date	----- In Foreclosure and Delinquent -----								----- In REO and Delinquent -----								----- In Bankruptcy and Delinquent -----							
	Current		31-60 Days		61-90 Days		90 + Days		Current		31-60 Days		61-90 Days		90 + Days		Current		31-60 Days		61-90 Days		90 + Days	
	#	Balance	#	Balance	#	Balance	#	Balance	#	Balance	#	Balance	#	Balance	#	Balance	#	Balance	#	Balance	#	Balance	#	Balance
<i>Group II ARM 228 1st Lien</i>																								
25-Oct-07	0	0	0	0	0	0	0	0	0	0	0	0	0	0	0	0	0	0	0	0	0	0	0	0
25-Sep-07	0	0	0	0	0	0	0	0	0	0	0	0	0	0	0	0	0	0	0	0	0	0	0	0

<i>Group II ARM 228 1st Lien</i>																								
25-Oct-07	0.00%	0.00%	0.00%	0.00%	0.00%	0.00%	0.00%	0.00%	0.00%	0.00%	0.00%	0.00%	0.00%	0.00%	0.00%	0.00%	0.00%	0.00%	0.00%	0.00%	0.00%	0.00%	0.00%	0.00%
25-Sep-07	0.00%	0.00%	0.00%	0.00%	0.00%	0.00%	0.00%	0.00%	0.00%	0.00%	0.00%	0.00%	0.00%	0.00%	0.00%	0.00%	0.00%	0.00%	0.00%	0.00%	0.00%	0.00%	0.00%	0.00%



Bear Stearns Asset Backed Securities I Trust
Asset-Backed Certificates
Series 2007-HE6

Distribution Date: 25-Oct-07

Asset-Backed Facts ~ 15 Month Historical Loan Status Summary Part II (as of Cut-Off)

Distribution Date	----- In Foreclosure and Delinquent -----								----- In REO and Delinquent -----								----- In Bankruptcy and Delinquent -----							
	Current		31-60 Days		61-90 Days		90 + Days		Current		31-60 Days		61-90 Days		90 + Days		Current		31-60 Days		61-90 Days		90 + Days	
	#	Balance	#	Balance	#	Balance	#	Balance	#	Balance	#	Balance	#	Balance	#	Balance	#	Balance	#	Balance	#	Balance	#	Balance
<i>Group II ARM 327 1st Lien</i>																								
25-Oct-07	0	0	0	0	0	0	0	0	0	0	0	0	0	0	0	0	0	0	0	0	0	0	0	0
25-Sep-07	0	0	0	0	0	0	0	0	0	0	0	0	0	0	0	0	0	0	0	0	0	0	0	0

<i>Group II ARM 327 1st Lien</i>																								
25-Oct-07	0.00%	0.00%	0.00%	0.00%	0.00%	0.00%	0.00%	0.00%	0.00%	0.00%	0.00%	0.00%	0.00%	0.00%	0.00%	0.00%	0.00%	0.00%	0.00%	0.00%	0.00%	0.00%	0.00%	0.00%
25-Sep-07	0.00%	0.00%	0.00%	0.00%	0.00%	0.00%	0.00%	0.00%	0.00%	0.00%	0.00%	0.00%	0.00%	0.00%	0.00%	0.00%	0.00%	0.00%	0.00%	0.00%	0.00%	0.00%	0.00%	0.00%



Bear Stearns Asset Backed Securities I Trust
Asset-Backed Certificates
Series 2007-HE6

Distribution Date: 25-Oct-07
Asset-Backed Facts ~ 15 Month Historical Payoff/Loss Summary

Distribution Date	Ending Pool		Payoffs		Insurance	Substitution	Liquidation	Realized Losses		Remaining Term	Curr Weighted Avg.	
	#	Balance	#	Balance	Proceeds	Proceeds	Proceeds	#	Amount	Life	Coupon	Remit
<i>Total (All Loans)</i>												
25-Oct-07	3,046	700,173,388	13	2,283,240	0.00	0.00	0.00	0	0	354	8.99%	8.48%
25-Sep-07	3,059	702,729,734	15	5,629,850	0.00	0.00	0.00	0	0	355	8.99%	8.48%

<i>Group I Fixed 1st Lien</i>												
25-Oct-07	320	76,340,255	2	281,111	0.00	0.00	0.00	0	0	346	8.64%	8.15%
25-Sep-07	322	76,659,775	3	875,680	0.00	0.00	0.00	0	0	347	8.64%	8.16%



Bear Stearns Asset Backed Securities I Trust
Asset-Backed Certificates
Series 2007-HE6

Distribution Date: 25-Oct-07
Asset-Backed Facts ~ 15 Month Historical Payoff/Loss Summary

Distribution Date	Ending Pool		Payoffs		Insurance	Substitution	Liquidation	Realized Losses		Remaining Term	Curr Weighted Avg.	
	#	Balance	#	Balance	Proceeds	Proceeds	Proceeds	#	Amount	Life	Coupon	Remit
Group I Fixed 2nd Lien												
25-Oct-07	11	610,720	0	0	0.00	0.00	0.00	0	0	316	11.98%	11.47%
25-Sep-07	11	611,285	0	0	0.00	0.00	0.00	0	0	318	11.98%	11.47%

<i>Group I ARM 228 1st Lien</i>												
25-Oct-07	647	195,205,636	1	179,272	0.00	0.00	0.00	0	0	356	8.93%	8.42%
25-Sep-07	648	195,446,700	5	2,737,245	0.00	0.00	0.00	0	0	357	8.93%	8.43%



Bear Stearns Asset Backed Securities I Trust
Asset-Backed Certificates
Series 2007-HE6

Distribution Date: 25-Oct-07
Asset-Backed Facts ~ 15 Month Historical Payoff/Loss Summary

Distribution Date	Ending Pool		Payoffs		Insurance	Substitution	Liquidation	Realized Losses		Remaining Term	Curr Weighted Avg.	
	#	Balance	#	Balance	Proceeds	Proceeds	Proceeds	#	Amount	Life	Coupon	Remit
Group I ARM 327 1st Lien												
25-Oct-07	93	24,531,069	1	77,907	0.00	0.00	0.00	0	0	355	8.56%	7.93%
25-Sep-07	94	24,615,159	0	0	0.00	0.00	0.00	0	0	356	8.56%	7.93%

<i>Group II Fixed 1st Lien</i>												
25-Oct-07	753	136,063,086	2	395,377	0.00	0.00	0.00	0	0	351	8.93%	8.42%
25-Sep-07	755	136,530,565	1	255,878	0.00	0.00	0.00	0	0	352	8.93%	8.42%



Bear Stearns Asset Backed Securities I Trust
Asset-Backed Certificates
Series 2007-HE6

Distribution Date: 25-Oct-07
Asset-Backed Facts ~ 15 Month Historical Payoff/Loss Summary

Distribution Date	Ending Pool		Payoffs		Insurance	Substitution	Liquidation	Realized Losses		Remaining Term	Curr Weighted Avg.	
	#	Balance	#	Balance	Proceeds	Proceeds	Proceeds	#	Amount	Life	Coupon	Remit
<i>Group II ARM 228 1st Lien</i>												
25-Oct-07	1,151	249,793,225	7	1,349,574	0.00	0.00	0.00	0	0	356	9.22%	8.72%
25-Sep-07	1,158	251,231,337	5	1,505,125	0.00	0.00	0.00	0	0	357	9.23%	8.72%

<i>Group II ARM 327 1st Lien</i>												
25-Oct-07	71	17,629,396	0	0	0.00	0.00	0.00	0	0	355	8.83%	8.24%
25-Sep-07	71	17,634,913	1	255,922	0.00	0.00	0.00	0	0	356	8.84%	8.26%



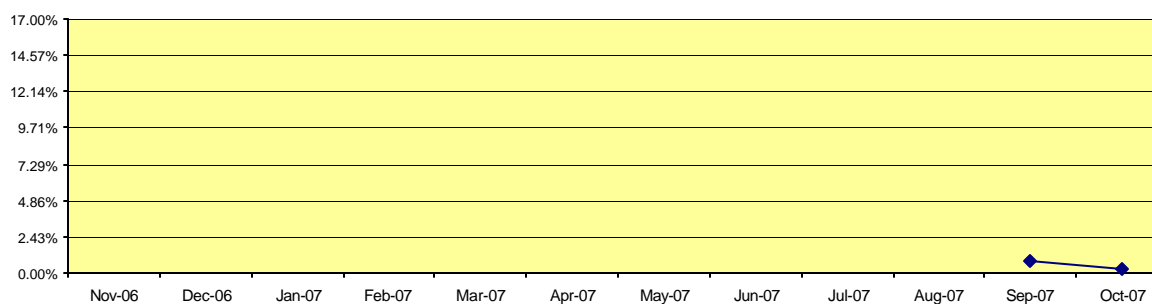
**Bear Stearns Asset Backed Securities I Trust
Asset-Backed Certificates
Series 2007-HE6**

**Distribution Date: 25-Oct-07
Prepayment Summary
Total (All Loans)**

SMM (Single Monthly Mortality)

Total


Current Period	0.33%
3-Month Average	0.56%
6-Month Average	0.56%
12-Month Average	0.56%
Average Since Cut-Off	0.56%



CPR (Conditional Prepayment Rate)

Total

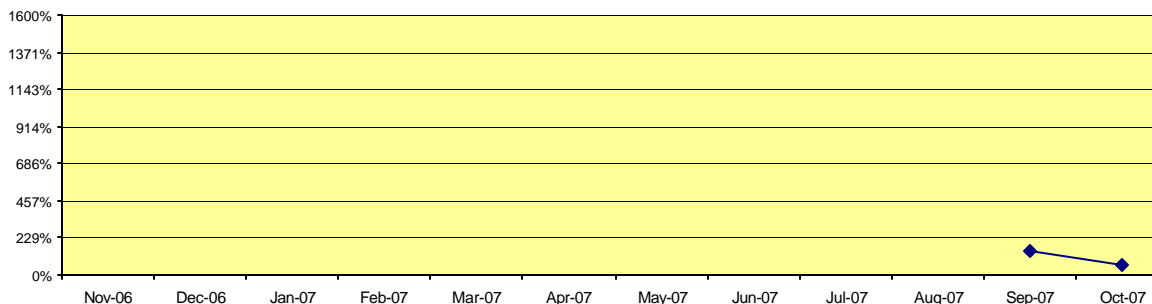
Current Period	3.86%
3-Month Average	6.50%
6-Month Average	6.50%
12-Month Average	6.50%
Average Since Cut-Off	6.50%



PSA (Public Securities Association)

Total

Current Period	64%
3-Month Average	108%
6-Month Average	108%
12-Month Average	108%
Average Since Cut-Off	108%



SMM	Single Monthly Mortality	$(\text{Partial and Full Prepayments} + \text{Repurchases} + \text{Curtailments} + \text{Liquidations} + \text{Other Prin Proceeds}) / (\text{Beginning Collateral Bal} - \text{Scheduled Prin})$
CPR	Conditional Prepayment Rate	$1 - (1 - \text{SMM})^{12}$
PSA	Public Securities Association	$100 * \text{CPR} / (0.2 * \text{MIN}(30, \text{WAS}))$
WAS	Weighted Average Seasoning	$(\text{Original Term} - \text{Remaining Term}) * (\text{Current Scheduled Balance} / \text{Deal Scheduled Principal Balance})$



**Bear Stearns Asset Backed Securities I Trust
Asset-Backed Certificates
Series 2007-HE6**

***Distribution Date: 25-Oct-07
Mortgage Loan Characteristics Part I
Total (All Loans)***

Distribution by Current Ending Principal Balance

Min	Max	Count	% of Total	Balance	% of Total
12,000	to 87,000	299	9.82%	20,339,527	2.90%
87,000	to 108,000	266	8.73%	26,163,782	3.74%
108,000	to 129,000	236	7.75%	27,947,754	3.99%
129,000	to 150,000	266	8.73%	37,124,111	5.30%
150,000	to 171,000	231	7.58%	37,164,521	5.31%
171,000	to 193,000	219	7.19%	39,698,765	5.67%
193,000	to 241,000	473	15.53%	101,604,442	14.51%
241,000	to 289,000	290	9.52%	76,325,293	10.90%
289,000	to 337,000	178	5.84%	55,352,884	7.91%
337,000	to 385,000	153	5.02%	54,778,192	7.82%
385,000	to 433,000	130	4.27%	53,087,131	7.58%
433,000	to 1,098,000	305	10.01%	170,586,986	24.36%
		3,046	100.00%	700,173,388	100.00%

Distribution by Cut-off Principal Balance

Min	Max	Count	% of Total	Balance	% of Total
12,000	to 87,000	302	9.82%	20,571,755	2.90%
87,000	to 108,000	266	8.65%	26,189,620	3.70%
108,000	to 129,000	235	7.64%	27,847,712	3.93%
129,000	to 150,000	267	8.69%	37,287,224	5.26%
150,000	to 171,000	232	7.55%	37,348,095	5.27%
171,000	to 194,000	237	7.71%	43,129,839	6.09%
194,000	to 242,000	473	15.39%	102,140,302	14.41%
242,000	to 290,000	292	9.50%	77,040,949	10.87%
290,000	to 338,000	181	5.89%	56,455,984	7.97%
338,000	to 386,000	152	4.94%	54,545,373	7.70%
386,000	to 433,000	127	4.13%	51,874,385	7.32%
433,000	to 1,455,000	310	10.08%	174,192,338	24.58%
		3,074	100.00%	708,623,576	100.00%

Distribution by Current Mortgage Rate

Min	Max	Count	% of Total	Balance	% of Total
5.75%	to 7.63%	310	10.18%	91,901,004	13.13%
7.63%	to 7.94%	177	5.81%	49,963,132	7.14%
7.94%	to 8.25%	215	7.06%	57,250,991	8.18%
8.25%	to 8.56%	205	6.73%	50,278,820	7.18%
8.56%	to 8.88%	274	9.00%	69,152,418	9.88%
8.88%	to 9.20%	346	11.36%	79,615,897	11.37%
9.20%	to 9.50%	275	9.03%	61,968,636	8.85%
9.50%	to 9.80%	237	7.78%	52,559,816	7.51%
9.80%	to 10.09%	298	9.78%	61,350,330	8.76%
10.09%	to 10.39%	203	6.66%	40,132,148	5.73%
10.39%	to 10.75%	205	6.73%	38,234,199	5.46%
10.75%	to 12.88%	301	9.88%	47,765,997	6.82%
		3,046	100.00%	700,173,388	100.00%

Distribution by Original Mortgage Rate

Min	Max	Count	% of Total	Balance	% of Total
5.75%	to 7.63%	312	10.15%	92,207,228	13.01%
7.63%	to 7.94%	177	5.76%	50,013,510	7.06%
7.94%	to 8.25%	219	7.12%	59,538,895	8.40%
8.25%	to 8.56%	208	6.77%	50,983,248	7.19%
8.56%	to 8.88%	278	9.04%	70,090,987	9.89%
8.88%	to 9.20%	349	11.35%	80,475,691	11.36%
9.20%	to 9.50%	276	8.98%	62,233,199	8.78%
9.50%	to 9.80%	237	7.71%	52,587,801	7.42%
9.80%	to 10.09%	301	9.79%	62,326,336	8.80%
10.09%	to 10.39%	206	6.70%	41,116,470	5.80%
10.39%	to 10.75%	208	6.77%	38,888,200	5.49%
10.75%	to 12.88%	303	9.86%	48,162,012	6.80%
		3,074	100.00%	708,623,576	100.00%



Bear Stearns Asset Backed Securities I Trust
Asset-Backed Certificates
Series 2007-HE6

Distribution Date: 25-Oct-07
Mortgage Loan Characteristics Part II
Total (All Loans)

Distribution by Product Characteristics (Current)

Product Type	# of Loans	Ending Balance	% of Balance	WAMM	WAC
Adjustable	1,962	487,159,327	69.58%	356.09	9.06%
Fixed 1st Lien	1,073	212,403,342	30.34%	349.22	8.82%
Fixed 2nd Lien	11	610,720	0.09%	316.11	11.98%

Total	3,046	700,173,388	100.00%		
-------	-------	-------------	---------	--	--

Distribution by Product Characteristics (Cut-off)

Product Type	# of Loans	Original Principal Balance	% of Balance	WAMM	WAC
Adjustable	1,982	493,580,836	69.65%	360.00	9.06%
Fixed 1st Lien	1,081	214,431,133	30.26%	356.23	8.82%
Fixed 2nd Lien	11	611,607	0.09%	328.50	11.98%

Total	3,074	708,623,576	100.00%		
-------	-------	-------------	---------	--	--

Distribution by Property Types (Current)

Property Type	# of Loans	Ending Balance	% of Balance	WAMM	WAC
SF Unattached Dwelling	2,758	621,659,853	88.79%	353.84	8.98%
Multifamily	173	51,921,280	7.42%	356.19	9.05%
PUD	66	16,374,780	2.34%	355.41	9.25%
Condo - High Facility	38	8,169,638	1.17%	346.29	8.95%
SF Attached Dwelling	11	2,047,836	0.29%	356.22	8.70%

Total	3,046	700,173,388	100.00%		
-------	-------	-------------	---------	--	--

Distribution by Property Types (Cut-off)

Property Type	# of Loans	Ending Balance	% of Balance	WAMM	WAC
SF Unattached Dwelling	2,783	629,440,901	88.83%	358.81	8.98%
Multifamily	174	52,236,478	7.37%	359.96	9.04%
PUD	67	16,641,858	2.35%	360.00	9.24%
Condo - High Facility	38	8,176,118	1.15%	350.50	8.95%
SF Attached Dwelling	12	2,128,222	0.30%	360.00	8.74%

Total	3,074	708,623,576	100.00%		
-------	-------	-------------	---------	--	--



Bear Stearns Asset Backed Securities I Trust
Asset-Backed Certificates
Series 2007-HE6

Distribution Date: 25-Oct-07
Mortgage Loan Characteristics Part II
Total (All Loans)

Distribution by Occupancy Type (Current)

Occupancy Type	# of Loans	Ending Balance	% of Balance	WAMM	WAC
Owner Occupied - Primary Residence	2,768	649,601,631	92.78%	353.96	8.96%
Non-Owner Occupied	246	41,670,767	5.95%	355.10	9.46%
Owner Occupied - Secondary Residence	32	8,900,991	1.27%	349.39	8.74%

Total 3,046 700,173,388 100.00%

Distribution by Occupancy Type (Cut-off)

Occupancy Type	# of Loans	Ending Balance	% of Balance	WAMM	WAC
Owner Occupied - Primary Residence	2,792	657,196,082	92.74%	358.75	8.96%
Non-Owner Occupied	250	42,518,047	6.00%	359.95	9.46%
Owner Occupied - Secondary Residence	32	8,909,447	1.26%	360.00	8.74%

Total 3,074 708,623,576 100.00%

Distribution by Loan Purpose (Current)

Loan Purpose	# of Loans	Ending Balance	% of Balance	WAMM	WAC
Refinance/Equity Takeout	2,285	526,494,874	75.19%	353.98	9.00%
Refinance/No Cash Out	518	115,560,407	16.50%	355.10	8.83%
Purchase	243	58,118,108	8.30%	351.70	9.17%

Total 3,046 700,173,388 100.00%

Distribution by Loan Purpose (Cut-off)

Loan Purpose	# of Loans	Ending Balance	% of Balance	WAMM	WAC
Refinance/Equity Takeout	2,306	532,699,171	75.17%	358.93	9.01%
Refinance/No Cash Out	522	116,652,553	16.46%	359.47	8.82%
Purchase	246	59,271,853	8.36%	356.67	9.19%

Total 3,074 708,623,576 100.00%



Bear Stearns Asset Backed Securities I Trust
Asset-Backed Certificates
Series 2007-HE6

Distribution Date: 25-Oct-07
Mortgage Loan Characteristics Part II
Total (All Loans)

Distribution by Originator Concentration > 10% (Current)

Originator	# of Loans	Ending Balance	% of Balance	WAMM	WAC
Encore Credit Corp	2,486	584,850,401	83.53%	354.20	8.99%

Distribution by Originator Concentration > 10% (Cut-off)

Originator	# of Loans	Ending Balance	% of Balance	WAMM	WAC
Encore Credit Corp	2,505	591,553,835	83.48%	358.92	8.99%

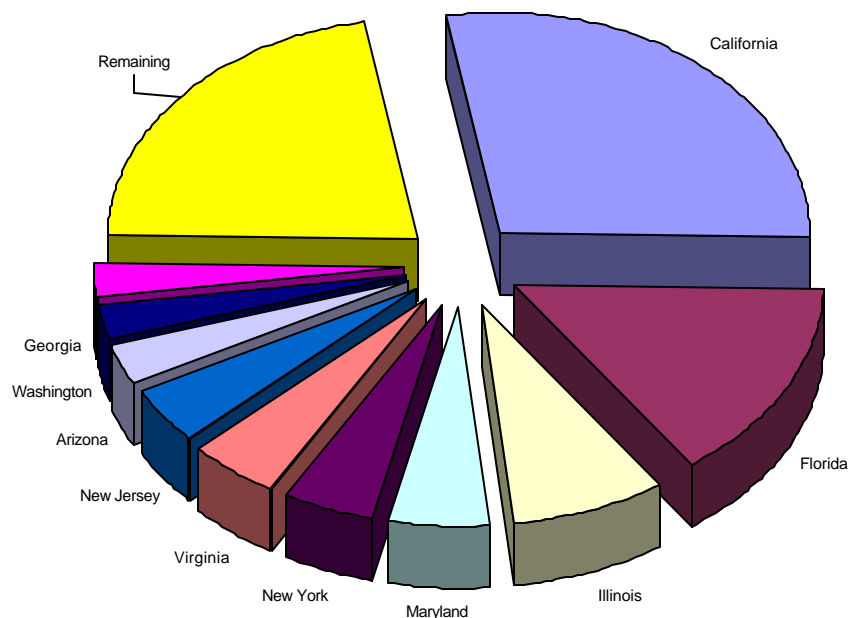
**Bear Stearns Asset Backed Securities I Trust
Asset-Backed Certificates
Series 2007-HE6**

***Distribution Date: 25-Oct-07
Geographic Concentration
Total (All Loans)***

Top 10 Current State Concentration

Geographic Distribution	# of Loans	Balance ⁽¹⁾	% of Balance	WAMM	WAC
California	529	196,607,596	28.08%	354	8.61%
Florida	515	105,482,146	15.07%	354	9.03%
Illinois	250	55,028,385	7.86%	355	9.20%
Maryland	162	38,137,117	5.45%	356	8.90%
New York	101	33,589,836	4.80%	353	9.08%
Virginia	167	32,806,240	4.69%	354	9.12%
New Jersey	100	28,229,678	4.03%	356	9.17%
Arizona	105	21,900,257	3.13%	356	8.77%
Washington	78	17,874,686	2.55%	352	8.76%
Georgia	97	16,985,982	2.43%	349	9.65%
Remaining	942	153,531,465	21.93%	353	9.30%

Top 10 Current State Concentration



Top 10 Original State Concentration

Geographic Distribution	# of Loans	Balance ⁽¹⁾	% of Balance	WAMM	WAC
California	533	199,581,713	28.16%	359	8.61%
Florida	515	105,560,017	14.90%	360	9.03%
Illinois	256	56,665,563	8.00%	359	9.19%
Maryland	166	38,914,096	5.49%	360	8.89%
New York	101	33,621,911	4.74%	358	9.08%
Virginia	168	32,902,483	4.64%	359	9.12%
New Jersey	103	28,906,473	4.08%	360	9.16%
Arizona	105	21,916,378	3.09%	360	8.77%
Washington	78	17,887,305	2.52%	358	8.76%
Georgia	98	17,223,847	2.43%	355	9.66%
Remaining	951	155,443,791	21.94%	358	9.31%

⁽¹⁾ Based on Current Period Ending Principal Balance



Bear Stearns Asset Backed Securities I Trust
Asset-Backed Certificates
Series 2007-HE6

Distribution Date: 25-Oct-07
Current Period Realized Loss Detail
Total (All Loans)

Disclosure Control #	Period	Original Liquidation Balance	Net Liquidation Proceeds	Loss-Loan Non- adjusted	Loss to Trust	Loss-Certs Non- adjusted	Subsequent Recov/(Exp)	Loss-Loan Adjusted	Loss-Certs Adjusted	Liq Type	Adj Type
Current Total		0.00	0.00	0.00	0.00	0.00	0.00	0.00	0.00		
Cumulative		0.00	0.00	0.00	0.00	0.00	0.00	0.00	0.00		

Liq. Type Code - Legend

Charge-off	C	REO
Matured	M	Short Pay
Repurchase	N	Third Party
Note Sale	O	Write-off
Paid in Full	P	Assigned

Adjustment Legend

Escrow Bal/Adv	1	Third Party	6
MREC	2	Charged Off/Matured	7
Rest'd Escrow	3	Side Note	8
Replacement Res.	4	Manual	9
Suspense	5		



Bear Stearns Asset Backed Securities I Trust
Asset-Backed Certificates
Series 2007-HE6

Distribution Date: 25-Oct-07
Historical Realized Loss Summary
Total (All Loans)

Distribution Date	----- Current Realized Loss -----				----- Previous Liquidations/Payoffs -----						Realized Loss Adjusted	Cumulative Realized Loss
	Beginning Scheduled Balance	Net Liquidation Proceeds	Realized Loss	Loan Count	Claims on Prior Liquidations		Recovery on Prior Liquidations		(Claims)/Recoveries on Prior Payoffs			
					Amount	Count	Amount	Count	Amount	Count		
25-Oct-07	0.00	0.00	0.00	0	0.00	0	0.00	0	0.00	0	0.00	0.00
25-Sep-07	0.00	0.00	0.00	0	0.00	0	0.00	0	0.00	0	0.00	0.00
Total	0.00	0.00	0.00	0	0.00	0	0.00	0	0.00	0	0.00	



**Bear Stearns Asset Backed Securities I Trust
Asset-Backed Certificates
Series 2007-HE6**

***Distribution Date: 25-Oct-07
Historical Realized Loss Summary
Group I Loans***

Distribution Date	----- Current Realized Loss -----				----- Previous Liquidations/Payoffs -----						Realized Loss Adjusted	Cumulative Realized Loss
	Beginning Scheduled Balance	Net Liquidation Proceeds	Realized Loss	Loan Count	Claims on Prior Liquidations		Recovery on Prior Liquidations		(Claims)/Recoveries on Prior Payoffs			
					Amount	Count	Amount	Count	Amount	Count		
25-Oct-07	0.00	0.00	0.00	0	0.00	0	0.00	0	0.00	0	0.00	0.00
25-Sep-07	0.00	0.00	0.00	0	0.00	0	0.00	0	0.00	0	0.00	0.00
Total	0.00	0.00	0.00	0	0.00	0	0.00	0	0.00	0	0.00	



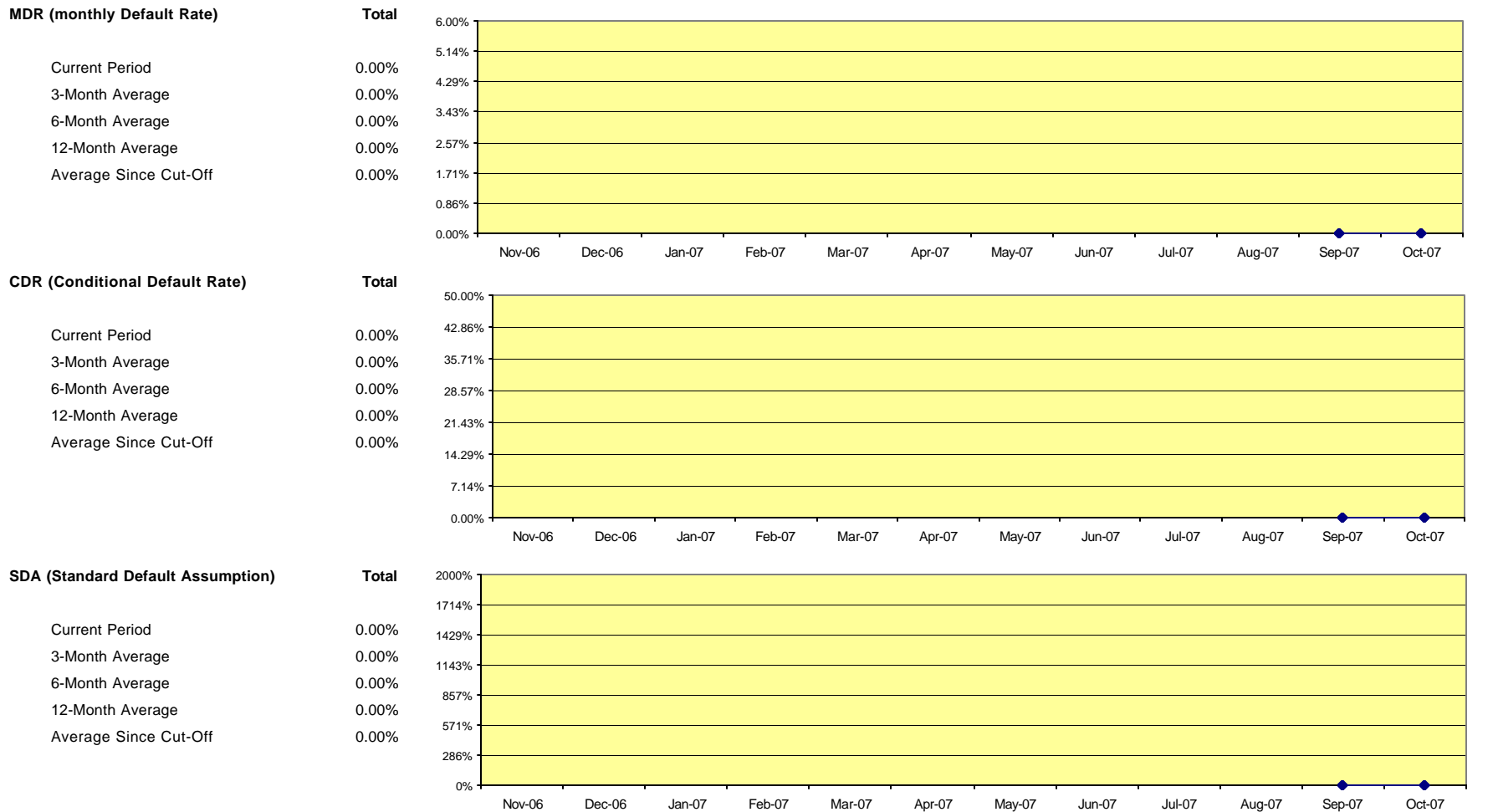
**Bear Stearns Asset Backed Securities I Trust
Asset-Backed Certificates
Series 2007-HE6**

***Distribution Date: 25-Oct-07
Historical Realized Loss Summary
Group II Loans***

Distribution Date	----- Current Realized Loss -----				----- Previous Liquidations/Payoffs -----						Realized Loss Adjusted	Cumulative Realized Loss
	Beginning Scheduled Balance	Net Liquidation Proceeds	Realized Loss	Loan Count	Claims on Prior Liquidations		Recovery on Prior Liquidations		(Claims)/Recoveries on Prior Payoffs			
					Amount	Count	Amount	Count	Amount	Count		
25-Oct-07	0.00	0.00	0.00	0	0.00	0	0.00	0	0.00	0	0.00	0.00
25-Sep-07	0.00	0.00	0.00	0	0.00	0	0.00	0	0.00	0	0.00	0.00
Total	0.00	0.00	0.00	0	0.00	0	0.00	0	0.00	0	0.00	

**Bear Stearns Asset Backed Securities I Trust
Asset-Backed Certificates
Series 2007-HE6**

***Distribution Date: 25-Oct-07
Realized Loss Summary
Total (All Loans)***



MDR	Monthly Default Rate	(Beginning Principal Balance of Liquidated Loans) / (Total Beginning Principal Balance)
CDR	Conditional Default Rate	$1 - (1 - \text{MDR})^{12}$
SDA	Standard Default Assumption	If WAS=30 then CDR/(WAS*0.02) else if 30<WAS=60 then CDR/0.6 else if 60<WAS=120 then CDR/(0.6-((WAS-60)*0.0095)) else if WAS>120 then CDR/0.03
WAS	Weighted Average Seasoning	(Original Term - Remaining Term) * (Current Scheduled Balance / Deal Scheduled Principal Balance)



**Bear Stearns Asset Backed Securities I Trust
Asset-Backed Certificates
Series 2007-HE6**

***Distribution Date: 25-Oct-07
Material Breaches Detail***

Disclosure Control #	Loan Group #	Ending Principal Balance	Material Breach Date	Material Breach Description
-------------------------	--------------	-----------------------------	-------------------------	-----------------------------

Material breaches of pool asset representation or warranties or transaction covenants.



**Bear Stearns Asset Backed Securities I Trust
Asset-Backed Certificates
Series 2007-HE6**

***Distribution Date: 25-Oct-07
EMC Serviced Modified Loan Detail (Current Period) - Part I
Total (All Loans)***

Disclosure Control #	Beginning Scheduled Balance	Current Scheduled Balance	Mod Description	Mod Date	# of Times Modified	Prior Mod Description	Pre-Mod Seasoning	Pre-Mod Loan Status
Total	0.00	0.00						



**Bear Stearns Asset Backed Securities I Trust
Asset-Backed Certificates
Series 2007-HE6**

***Distribution Date: 25-Oct-07
EMC Serviced Modified Loan Detail (Current Period) - Part I
Group I Loans***

Disclosure Control #	Beginning Scheduled Balance	Current Scheduled Balance	Mod Description	Mod Date	# of Times Modified	Prior Mod Description	Pre-Mod Seasoning	Pre-Mod Loan Status
Total	0.00	0.00						



**Bear Stearns Asset Backed Securities I Trust
Asset-Backed Certificates
Series 2007-HE6**

***Distribution Date: 25-Oct-07
EMC Serviced Modified Loan Detail (Current Period) - Part I
Group II Loans***

Disclosure Control #	Beginning Scheduled Balance	Current Scheduled Balance	Mod Description	Mod Date	# of Times Modified	Prior Mod Description	Pre-Mod Seasoning	Pre-Mod Loan Status
Total	0.00	0.00						



**Bear Stearns Asset Backed Securities I Trust
Asset-Backed Certificates
Series 2007-HE6**

***Distribution Date: 25-Oct-07
EMC Serviced Modified Loan Detail (Current Period) - Part II
Total (All Loans)***

Disclosure Control #	Beginning Scheduled Balance	Current Scheduled Balance	Pre-Mod Rate	Post-Mod Rate	Principal Forgiveness	Amount Capitalized	Amount Deferred	Pre-Mod Payment	Post-Mod Payment
Total	0.00	0.00			0.00	0.00	0.00	0.00	0.00

*The information provided is only for EMC serviced loans.



**Bear Stearns Asset Backed Securities I Trust
Asset-Backed Certificates
Series 2007-HE6**

***Distribution Date: 25-Oct-07
EMC Serviced Modified Loan Detail (Current Period) - Part II
Group I Loans***

Disclosure Control #	Beginning Scheduled Balance	Current Scheduled Balance	Pre-Mod Rate	Post-Mod Rate	Principal Forgiveness	Amount Capitalized	Amount Deferred	Pre-Mod Payment	Post-Mod Payment
Total	0.00	0.00			0.00	0.00	0.00	0.00	0.00

*The information provided is only for EMC serviced loans.



**Bear Stearns Asset Backed Securities I Trust
Asset-Backed Certificates
Series 2007-HE6**

***Distribution Date: 25-Oct-07
EMC Serviced Modified Loan Detail (Current Period) - Part II
Group II Loans***

Disclosure Control #	Beginning Scheduled Balance	Current Scheduled Balance	Pre-Mod Rate	Post-Mod Rate	Principal Forgiveness	Amount Capitalized	Amount Deferred	Pre-Mod Payment	Post-Mod Payment
Total	0.00	0.00			0.00	0.00	0.00	0.00	0.00

*The information provided is only for EMC serviced loans.



**Bear Stearns Asset Backed Securities I Trust
Asset-Backed Certificates
Series 2007-HE6**

***Distribution Date: 25-Oct-07
EMC Serviced Historical Modified Loan Detail
Total (All Loans)***

Period	Count	Beginning Scheduled Balance	Current Scheduled Balance	Principal Forgiveness	Amount Capitalized	Amount Deferred	Pre-Mod Payment	Post-Mod Payment
200710	0	0.00	0.00	0.00	0.00	0.00	0.00	0.00
200709	0	0.00	0.00	0.00	0.00	0.00	0.00	0.00
Total	0	0.00	0.00	0.00	0.00	0.00	0.00	0.00

*The information provided is only for EMC serviced loans.

DISCLAIMER: This information is unaudited, is for informational purposes only and does not constitute (i) investment advice or an offer to sell or a solicitation of an offer to buy any security, other investment or investment service, or (ii) a representation as to suitability of any security, other investment or investment service. Past performance is not a representation as to future results. EMC Mortgage Corporation does not review and assumes no responsibility for any information received from or created by any third parties; provided further, for modification reporting, data subsequent to May 1, 2007, is more robust than data prior to May 1, 2007.



**Bear Stearns Asset Backed Securities I Trust
Asset-Backed Certificates
Series 2007-HE6**

***Distribution Date: 25-Oct-07
EMC Serviced Historical Modified Loan Detail
Group I Loans***

Period	Count	Beginning Scheduled Balance	Current Scheduled Balance	Principal Foregiveness	Amount Capitalized	Amount Deferred	Pre-Mod Payment	Post-Mod Payment
200710	0	0.00	0.00	0.00	0.00	0.00	0.00	0.00
200709	0	0.00	0.00	0.00	0.00	0.00	0.00	0.00
Total	0	0.00	0.00	0.00	0.00	0.00	0.00	0.00

*The information provided is only for EMC serviced loans.

DISCLAIMER: This information is unaudited, is for informational purposes only and does not constitute (i) investment advice or an offer to sell or a solicitation of an offer to buy any security, other investment or investment service, or (ii) a representation as to suitability of any security, other investment or investment service. Past performance is not a representation as to future results. EMC Mortgage Corporation does not review and assumes no responsibility for any information received from or created by any third parties; provided further, for modification reporting, data subsequent to May 1, 2007, is more robust than data prior to May 1, 2007.



**Bear Stearns Asset Backed Securities I Trust
Asset-Backed Certificates
Series 2007-HE6**

***Distribution Date: 25-Oct-07
EMC Serviced Historical Modified Loan Detail
Group II Loans***

Period	Count	Beginning Scheduled Balance	Current Scheduled Balance	Principal Forgiveness	Amount Capitalized	Amount Deferred	Pre-Mod Payment	Post-Mod Payment
200710	0	0.00	0.00	0.00	0.00	0.00	0.00	0.00
200709	0	0.00	0.00	0.00	0.00	0.00	0.00	0.00
Total	0	0.00	0.00	0.00	0.00	0.00	0.00	0.00

*The information provided is only for EMC serviced loans.

DISCLAIMER: This information is unaudited, is for informational purposes only and does not constitute (i) investment advice or an offer to sell or a solicitation of an offer to buy any security, other investment or investment service, or (ii) a representation as to suitability of any security, other investment or investment service. Past performance is not a representation as to future results. EMC Mortgage Corporation does not review and assumes no responsibility for any information received from or created by any third parties; provided further, for modification reporting, data subsequent to May 1, 2007, is more robust than data prior to May 1, 2007.



**Bear Stearns Asset Backed Securities I Trust
Asset-Backed Certificates
Series 2007-HE6**

***Distribution Date: 25-Oct-07
EMC Serviced Cumulative Summary For Prior Modifications***

	Modification Type*	Loan Count	% of Orig Sched Balance	% of Current Balance
Total				

* For loans with combination modification

** The information provided is only for EMC serviced loans.

DISCLAIMER: This information is unaudited, is for informational purposes only and does not constitute (i) investment advice or an offer to sell or a solicitation of an offer to buy any security, other investment or investment service, or (ii) a representation as to suitability of any security, other investment or investment service. Past performance is not a representation as to future results. EMC Mortgage Corporation does not review and assumes no responsibility for any information received from or created by any third parties: provided further, for modification reporting, data subsequent to May 1, 2007, is more robust than data prior to May 1, 2007.



**Bear Stearns Asset Backed Securities I Trust
Asset-Backed Certificates
Series 2007-HE6**

***Distribution Date: 25-Oct-07
Current Period Repurchased Loan Detail
Total (All Loans)***

Disclosure Control #	State	Repurchase Date	Original Balance	Beginning Scheduled Balance	Current Rate	Current Payment	Repurchase Code
Total			0.00	0.00		0.00	
% of current Pool Balance			0.00 %	0.00 %		0.00 %	



**Bear Stearns Asset Backed Securities I Trust
Asset-Backed Certificates
Series 2007-HE6**

***Distribution Date: 25-Oct-07
Current Period Repurchased Loan Detail
Group I Loans***

Disclosure Control #	State	Repurchase Date	Original Balance	Beginning Scheduled Balance	Current Rate	Current Payment	Repurchase Code
Total			0.00	0.00		0.00	
% of current Pool Balance			0.00 %	0.00 %		0.00 %	



**Bear Stearns Asset Backed Securities I Trust
Asset-Backed Certificates
Series 2007-HE6**

***Distribution Date: 25-Oct-07
Current Period Repurchased Loan Detail
Group II Loans***

Disclosure Control #	State	Repurchase Date	Original Balance	Beginning Scheduled Balance	Current Rate	Current Payment	Repurchase Code
Total			0.00	0.00		0.00	
% of current Pool Balance			0.00 %	0.00 %		0.00 %	



Bear Stearns Asset Backed Securities I Trust
Asset-Backed Certificates
Series 2007-HE6

Distribution Date: 25-Oct-07
Historical Collateral Level REO Report
Total (All Loans)

Disclosure Control #	REO Date	City	State	Property Type	Actual Balance	Scheduled Balance	Recent Appraisal Value	Appraisal Date	Appraisal Reduction Amount	Date Liquidated	Liquidation Proceeds	Liquidation Expenses	Realized Loss
Total					0.00	0.00	0.00		0.00		0.00	0.00	0.00



Bear Stearns Asset Backed Securities I Trust
Asset-Backed Certificates
Series 2007-HE6

Distribution Date: 25-Oct-07
Historical Collateral Level REO Report
Group I Loans

Disclosure Control #	REO Date	City	State	Property Type	Actual Balance	Scheduled Balance	Recent Appraisal Value	Appraisal Date	Appraisal Reduction Amount	Date Liquidated	Liquidation Proceeds	Liquidation Expenses	Realized Loss
Total					0.00	0.00	0.00		0.00		0.00	0.00	0.00



**Bear Stearns Asset Backed Securities I Trust
Asset-Backed Certificates
Series 2007-HE6**

Distribution Date: 25-Oct-07
Historical Collateral Level REO Report
Group II Loans

Disclosure Control #	REO Date	City	State	Property Type	Actual Balance	Scheduled Balance	Recent Appraisal Value	Appraisal Date	Appraisal Reduction Amount	Date Liquidated	Liquidation Proceeds	Liquidation Expenses	Realized Loss
Total					0.00	0.00	0.00		0.00		0.00	0.00	0.00



Bear Stearns Asset Backed Securities I Trust
Asset-Backed Certificates
Series 2007-HE6

Distribution Date: 25-Oct-07
Substitution Detail History

- - - Loans Substituted Into Pool - - -

Investor #	Period	Beginning Principal Balance
------------	--------	-----------------------------

- - - - - Loans Substituted Out of Pool - - - - -

Investor #	Period	Beginning Principal Balance	Adjusted for Principal	Substitution Code
------------	--------	--------------------------------	------------------------	-------------------



Bear Stearns Asset Backed Securities I Trust
Asset-Backed Certificates
Series 2007-HE6

Distribution Date: 25-Oct-07
Substitution Detail History Summary

- - - Loans Substituted Into Pool - - -

- - - Loans Substituted Out of Pool - - -

Period	Count	Beginning Principal Balance	Count	Beginning Principal Balance	Adjusted for Principal	Difference Into vs. Out
--------	-------	-----------------------------	-------	-----------------------------	------------------------	----------------------------



Bear Stearns Asset Backed Securities I Trust
Asset-Backed Certificates
Series 2007-HE6

Distribution Date: 25-Oct-07
Material Changes
