



135 S. LaSalle Street, Suite 1625
Chicago, IL 60603
USA

**Citigroup Commercial Mortgage Securities Inc.
Commercial Mortgage Pass-Through Certificates
Series 2007-C6**

Statement Date: 15-Oct-07
Payment Date: 15-Oct-07
Prior Payment: 12-Sep-07
Next Payment: 13-Nov-07
Record Date: 28-Sep-07

Administrator:

Laura Kocha-Chaddha 312.904.0648
laura.kocha.chaddha@abnamro.com

**ABN AMRO Acct: 724923.1
Reporting Package Table of Contents**

Analyst:

David Paravano 714.259.6247
david.paravano@abnamro.com

Issue Id:	CCMT07C6
Monthly Data File Name:	CCMT07C6_200710_3.ZIP
Statements to Certificateholders	Page 2-7
Cash Reconciliation Summary	Page 8-10
Shortfall Summary Report	Page 11
Bond Interest Reconciliation	Page 12-13
Bond Interest Reconciliation	Page 14-15
Bond Principal Reconciliation	Page 16-17
Rating Information	Page 18-19
SWAP Summary	Page 20
Asset-Backed Facts ~ 15 Month Loan Status Summary	Page 21
Delinquent Loan Detail	Page 22-23
Asset-Backed Facts ~ 15 Month Loan Payoff/Loss Summary	Page 24
Historical Collateral Prepayment	Page 25
Mortgage Loan Characteristics	Page 26-28
Loan Level Detail	Page 29-42
Appraisal Reduction Detail	Page 43
Specially Serviced (Part I) - Loan Detail	Page 44
Specially Serviced (Part II) - Servicer Comments	Page 45
Modified Loan Detail	Page 46
Summary of Loan Maturity Extensions	Page 47
Realized Loss Detail	Page 48
Collateral Realized Loss	Page 49
Defeased Loans	Page 50
Historical REO Report	Page 51
Material Breaches Detail	Page 52
Closing Date:	31-Jul-2007
First Payment Date:	10-Aug-2007
Rated Final Payment Date:	10-Dec-2049
Determination Date:	9-Oct-2007
Trust Collection Period	
9/7/2007 - 10/9/2007	

Parties to the Transaction

Depositor: Citigroup Commercial Mortgage Securities Inc.
Underwriter: Banc of America Securities LLC/Capmark Securities Inc./CitiGroup Global Markets Inc./Lehman Brothers, Inc/PNC Capital Markets LLC
Master Servicer: Wachovia Bank, National Association/Capmark Finance Inc./Midland Loan Services, Inc.
Special Servicer: CWC Capital Asset Management LLC
Rating Agency: Fitch, Inc./Moody's Investors Service/Standard & Poor's Rating Services
Trustee: Wells Fargo Bank Minnesota, National Association

Information is available for this issue from the following sources

LaSalle Web Site	www.etrustee.net
Servicer Web Site	www.capmark.com, www.midlandls.com, www.wachovia.com
LaSalle Factor Line	800.246.5761



Citigroup Commercial Mortgage Securities Inc.
Commercial Mortgage Pass-Through Certificates
Series 2007-C6

Statement Date: 15-Oct-07
 Payment Date: 15-Oct-07
 Prior Payment: 12-Sep-07
 Next Payment: 13-Nov-07
 Record Date: 28-Sep-07

WAC: 5.731287%
 WAMM: 107
 Current Index: 5.806250%
 Next Index: 5.091250%

Bond Payment
ABN AMRO Acct: 724923.1

Class	Original Face Value (1)	Opening Balance	Principal Payment	Principal Adj. or Loss	Negative Amortization	Closing Balance	Interest Payment (2)	Interest Adjustment	Pass-Through Rate
CUSIP		Per \$ 1000	Per \$ 1000	Per \$ 1000	Per \$ 1000	Per \$ 1000	Per \$ 1000	Per \$ 1000	Next Rate(3)
A-1 17311QBE9	155,000,000.00	154,049,154.60 993.865513548	560,296.31 3.614814903	0.00 0.000000000	0.00 0.000000000	153,488,858.29 990.250698645	721,720.29 4.656259935	0.00 0.000000000	5.622000000%
A-2 17311QBF6	259,000,000.00	259,000,000.00 1000.000000000	0.00 0.000000000	0.00 0.000000000	0.00 0.000000000	259,000,000.00 1000.000000000	1,230,314.61 4.750249459	0.00 0.000000000	5.7002993494%
A-3 17311QBG4	387,000,000.00	387,000,000.00 1000.000000000	0.00 0.000000000	0.00 0.000000000	0.00 0.000000000	387,000,000.00 1000.000000000	1,838,346.54 4.750249457	0.00 0.000000000	5.7002993494%
A-3B 17311QBH2	126,300,000.00	126,300,000.00 1000.000000000	0.00 0.000000000	0.00 0.000000000	0.00 0.000000000	126,300,000.00 1000.000000000	599,956.51 4.750249485	0.00 0.000000000	5.7002993494%
A-SB 17311QBJ8	140,000,000.00	140,000,000.00 1000.000000000	0.00 0.000000000	0.00 0.000000000	0.00 0.000000000	140,000,000.00 1000.000000000	665,034.92 4.750249429	0.00 0.000000000	5.7002993494%
A-4 17311QBK5	1,573,002,000.00	1,573,002,000.00 1000.000000000	0.00 0.000000000	0.00 0.000000000	0.00 0.000000000	1,573,002,000.00 1000.000000000	7,472,151.90 4.750249459	0.00 0.000000000	5.7002993494%
A-4FL-REG	200,000,000.00	200,000,000.00 1000.000000000	0.00 0.000000000	0.00 0.000000000	0.00 0.000000000	200,000,000.00 1000.000000000	950,049.89 4.750249450	0.00 0.000000000	5.7002993494%
A-1A 17311QBL3	488,932,000.00	488,817,644.10 999.766110829	71,280.30 0.145787758	0.00 0.000000000	0.00 0.000000000	488,746,363.80 999.620323072	2,322,005.75 4.749138428	0.00 0.000000000	5.7002993494%
A-M 17311QBM1	425,605,000.00	425,605,000.00 1000.000000000	0.00 0.000000000	0.00 0.000000000	0.00 0.000000000	425,605,000.00 1000.000000000	2,021,729.92 4.750249457	0.00 0.000000000	5.7002993494%
A-MFL-REG	50,000,000.00	50,000,000.00 1000.000000000	0.00 0.000000000	0.00 0.000000000	0.00 0.000000000	50,000,000.00 1000.000000000	237,512.47 4.750249400	0.00 0.000000000	5.7002993494%
A-J 17311QBN9	248,319,000.00	248,319,000.00 1000.000000000	0.00 0.000000000	0.00 0.000000000	0.00 0.000000000	248,319,000.00 1000.000000000	1,179,577.20 4.750249477	0.00 0.000000000	5.7002993494%
A-JFL-REG	150,000,000.00	150,000,000.00 1000.000000000	0.00 0.000000000	0.00 0.000000000	0.00 0.000000000	150,000,000.00 1000.000000000	712,537.42 4.750249467	0.00 0.000000000	5.7002993494%
B 17311QBP4	23,780,000.00	23,780,000.00 1000.000000000	0.00 0.000000000	0.00 0.000000000	0.00 0.000000000	23,780,000.00 1000.000000000	112,960.93 4.750249369	0.00 0.000000000	5.7002993494%
C 17311QBQ2	71,341,000.00	71,341,000.00 1000.000000000	0.00 0.000000000	0.00 0.000000000	0.00 0.000000000	71,341,000.00 1000.000000000	338,887.55 4.750249506	0.00 0.000000000	5.7002993494%
D 17311QBR0	35,670,000.00	35,670,000.00 1000.000000000	0.00 0.000000000	0.00 0.000000000	0.00 0.000000000	35,670,000.00 1000.000000000	169,441.40 4.750249509	0.00 0.000000000	5.7002993494%
E 17311QBS8	29,725,000.00	29,725,000.00 1000.000000000	0.00 0.000000000	0.00 0.000000000	0.00 0.000000000	29,725,000.00 1000.000000000	141,201.17 4.750249622	0.00 0.000000000	5.7002993494%
F 17311QBT6	35,671,000.00	35,671,000.00 1000.000000000	0.00 0.000000000	0.00 0.000000000	0.00 0.000000000	35,671,000.00 1000.000000000	169,446.15 4.750249502	0.00 0.000000000	5.7002993494%

Notes: (1) N denotes notional balance not included in total (2) Accrued Interest Plus/Minus Interest Adjustment Minus Deferred Interest equals Interest Payment (3) Estimated. * Denotes Controlling Class

Citigroup Commercial Mortgage Securities Inc.
Commercial Mortgage Pass-Through Certificates
Series 2007-C6

Statement Date: 15-Oct-07
Payment Date: 15-Oct-07
Prior Payment: 12-Sep-07
Next Payment: 13-Nov-07
Record Date: 28-Sep-07

WAC: 5.731287%
WAMM: 107
Current Index: 5.806250%
Next Index: 5.091250%

Bond Payment
ABN AMRO Acct: 724923.1

Class	Original Face Value (1)	Opening Balance	Principal Payment	Principal Adj. or Loss	Negative Amortization	Closing Balance	Interest Payment (2)	Interest Adjustment	Pass-Through Rate
CUSIP		Per \$ 1000	Per \$ 1000	Per \$ 1000	Per \$ 1000	Per \$ 1000	Per \$ 1000	Per \$ 1000	Next Rate(3)
G 17311QAG5/U1738GAD0	47,560,000.00	47,560,000.00 1000.000000000	0.00 0.000000000	0.00 0.000000000	0.00 0.000000000	47,560,000.00 1000.000000000	225,921.86 4.750249369	0.00 0.000000000	5.7002993494%
H 17311QAJ9/U1738GAE8	53,506,000.00	53,506,000.00 1000.000000000	0.00 0.000000000	0.00 0.000000000	0.00 0.000000000	53,506,000.00 1000.000000000	254,166.85 4.750249505	0.00 0.000000000	5.7002993494%
J 17311QAL4/U1738GAF5	65,395,000.00	65,395,000.00 1000.000000000	0.00 0.000000000	0.00 0.000000000	0.00 0.000000000	65,395,000.00 1000.000000000	310,642.56 4.750249407	0.00 0.000000000	5.7002993494%
K 17311QAN0/U1738GAG3	53,506,000.00	53,506,000.00 1000.000000000	0.00 0.000000000	0.00 0.000000000	0.00 0.000000000	53,506,000.00 1000.000000000	254,166.85 4.750249505	0.00 0.000000000	5.7002993494%
L 17311QAQ3/U1738GAH1	11,890,000.00	11,890,000.00 1000.000000000	0.00 0.000000000	0.00 0.000000000	0.00 0.000000000	11,890,000.00 1000.000000000	53,594.18 4.507500421	0.00 0.000000000	5.4090000000%
M 17311QAS9/U1738GAJ7	11,890,000.00	11,890,000.00 1000.000000000	0.00 0.000000000	0.00 0.000000000	0.00 0.000000000	11,890,000.00 1000.000000000	53,594.18 4.507500421	0.00 0.000000000	5.4090000000%
N 17311QAU4/U1738GAK4	17,835,000.00	17,835,000.00 1000.000000000	0.00 0.000000000	0.00 0.000000000	0.00 0.000000000	17,835,000.00 1000.000000000	80,391.26 4.507499860	0.00 0.000000000	5.4090000000%
O 17311QAW0/U1738GAL2	11,891,000.00	11,891,000.00 1000.000000000	0.00 0.000000000	0.00 0.000000000	0.00 0.000000000	11,891,000.00 1000.000000000	53,598.68 4.507499790	0.00 0.000000000	5.4090000000%
P 17311QAY6/U1738GAM0	5,945,000.00	5,945,000.00 1000.000000000	0.00 0.000000000	0.00 0.000000000	0.00 0.000000000	5,945,000.00 1000.000000000	26,797.09 4.507500421	0.00 0.000000000	5.4090000000%
Q 17311QBA7/U1738GAN8	5,946,000.00	5,946,000.00 1000.000000000	0.00 0.000000000	0.00 0.000000000	0.00 0.000000000	5,946,000.00 1000.000000000	26,801.60 4.507500841	0.00 0.000000000	5.4090000000%
S 17311QBC3/U1738GAP3	71,340,403.00	71,340,403.00 1000.000000000	0.00 0.000000000	0.00 0.000000000	0.00 0.000000000	71,340,403.00 1000.000000000	321,566.87 4.507500049	0.00 0.000000000	5.4090000000%
X 17311QBU3	4,756,049,403.00 N	4,754,984,202.49 999.776032497	0.00 0.000000000	0.00 0.000000000	0.00 0.000000000	4,754,352,625.88 999.643238121	43,244.55 0.009092536	0.00 0.000000000	0.0109134884%
R 9ABSDH401	0.00	0.00 0.000000000	0.00 0.000000000	0.00 0.000000000	0.00 0.000000000	0.00 0.000000000	0.00 0.000000000	0.00 0.000000000	N/A
Total	4,756,049,403.00	4,754,984,201.70	631,576.61	0.00	0.00	4,754,352,625.09	22,587,361.15	0.00	

Total P&I Payment 23,218,937.76

Notes: (1) N denotes notional balance not included in total (2) Accrued Interest Plus/Minus Interest Adjustment Minus Deferred Interest equals Interest Payment (3) Estimated. * Denotes Controlling Class

**Citigroup Commercial Mortgage Securities Inc.
Commercial Mortgage Pass-Through Certificates
Series 2007-C6**

Statement Date: 15-Oct-07
Payment Date: 15-Oct-07
Prior Payment: 12-Sep-07
Next Payment: 13-Nov-07
Record Date: 28-Sep-07

WAC: 5.731287%
WAMM: 107
Current Index: 5.806250%
Next Index: 5.091250%

GT-Y

ABN AMRO Acct: 724923.1

Class	Original Face Value (1)	Opening Balance Per \$ 1000	Principal Payment Per \$ 1000	Principal Adj. or Loss Per \$ 1000	Negative Amortization Per \$ 1000	Closing Balance Per \$ 1000	Interest Payment (2) Per \$ 1000	Interest Adjustment Per \$ 1000	Pass-Through Rate Next Rate(3)
GT-Y 9ABSDH427	0.00	0.00 0.000000000	0.00 0.000000000	0.00 0.000000000	0.00 0.000000000	0.00 0.000000000	0.00 0.000000000	0.00 0.000000000	0.0000000000%
Total	0.00	0.00	0.00	0.00	0.00	0.00	0.00	0.00	

Total P&I Payment	0.00
-------------------	------



**Citigroup Commercial Mortgage Securities Inc.
Commercial Mortgage Pass-Through Certificates
Series 2007-C6**

Statement Date: 15-Oct-07
Payment Date: 15-Oct-07
Prior Payment: 12-Sep-07
Next Payment: 13-Nov-07
Record Date: 28-Sep-07

WAC: 5.731287%
WAMM: 107
Current Index: 5.806250%
Next Index: 5.091250%

A-4FL

ABN AMRO Acct: 724923.1

Class	Original Face Value (1)	Opening Balance	Principal Payment	Principal Adj. or Loss	Negative Amortization	Closing Balance	Interest Payment (2)	Interest Adjustment	Pass-Through Rate
CUSIP		Per \$ 1000	Per \$ 1000	Per \$ 1000	Per \$ 1000	Per \$ 1000	Per \$ 1000	Per \$ 1000	Next Rate(3)
A-4FL 17311QAA8/U1738GAA6	200,000,000.00	200,000,000.00 1000.000000000	0.00 0.000000000	0.00 0.000000000	0.00 0.000000000	200,000,000.00 1000.000000000	1,117,645.83 5.588229150	0.00 0.000000000	6.0962500000% 5.3812500000%
Total	200,000,000.00	200,000,000.00	0.00	0.00	0.00	200,000,000.00	1,117,645.83	0.00	

Total P&I Payment	1,117,645.83
-------------------	--------------



**Citigroup Commercial Mortgage Securities Inc.
Commercial Mortgage Pass-Through Certificates
Series 2007-C6**

Statement Date: 15-Oct-07
Payment Date: 15-Oct-07
Prior Payment: 12-Sep-07
Next Payment: 13-Nov-07
Record Date: 28-Sep-07

WAC: 5.731287%
WAMM: 107
Current Index: 5.806250%
Next Index: 5.091250%

**A-MFL
ABN AMRO Acct: 724923.1**

Class	Original Face Value (1)	Opening Balance	Principal Payment	Principal Adj. or Loss	Negative Amortization	Closing Balance	Interest Payment (2)	Interest Adjustment	Pass-Through Rate
CUSIP		Per \$ 1000	Per \$ 1000	Per \$ 1000	Per \$ 1000	Per \$ 1000	Per \$ 1000	Per \$ 1000	Next Rate(3)
A-MFL 17311QAC4/U1738GAB4	50,000,000.00	50,000,000.00 1000.000000000	0.00 0.000000000	0.00 0.000000000	0.00 0.000000000	50,000,000.00 1000.000000000	282,161.46 5.643229200	0.00 0.000000000	6.1562500000% 5.4412500000%
Total	50,000,000.00	50,000,000.00	0.00	0.00	0.00	50,000,000.00	282,161.46	0.00	

Total P&I Payment	282,161.46
-------------------	------------

Notes: (1) N denotes notional balance not included in total (2) Accrued Interest Plus/Minus Interest Adjustment Minus Deferred Interest equals Interest Payment (3) Estimated. * Denotes Controlling Class



**Citigroup Commercial Mortgage Securities Inc.
Commercial Mortgage Pass-Through Certificates
Series 2007-C6**

Statement Date: 15-Oct-07
Payment Date: 15-Oct-07
Prior Payment: 12-Sep-07
Next Payment: 13-Nov-07
Record Date: 28-Sep-07

WAC: 5.731287%
WAMM: 107
Current Index: 5.806250%
Next Index: 5.091250%

**A-JFL
ABN AMRO Acct: 724923.1**

Class	Original Face Value (1)	Opening Balance	Principal Payment	Principal Adj. or Loss	Negative Amortization	Closing Balance	Interest Payment (2)	Interest Adjustment	Pass-Through Rate
CUSIP		Per \$ 1000	Per \$ 1000	Per \$ 1000	Per \$ 1000	Per \$ 1000	Per \$ 1000	Per \$ 1000	Next Rate(3)
A-JFL 17311QAE0/U1738GAC2	150,000,000.00	150,000,000.00 1000.000000000	0.00 0.000000000	0.00 0.000000000	0.00 0.000000000	150,000,000.00 1000.000000000	856,109.38 5.707395867	0.00 0.000000000	6.2262500000% 5.5112500000%
Total	150,000,000.00	150,000,000.00	0.00	0.00	0.00	150,000,000.00	856,109.38	0.00	

Total P&I Payment	856,109.38
-------------------	------------

**Citigroup Commercial Mortgage Securities Inc.
Commercial Mortgage Pass-Through Certificates
Series 2007-C6**

Statement Date: 15-Oct-07
Payment Date: 15-Oct-07
Prior Payment: 12-Sep-07
Next Payment: 13-Nov-07
Record Date: 28-Sep-07

ABN AMRO Acct: 724923.1

Cash Reconciliation Summary

Interest Summary	
Current Scheduled Interest	20,994,490.20
Less Deferred Interest	0.00
Less PPIS Reducing Scheduled Int	0.00
Plus Gross Advance Interest	1,706,428.55
Less ASER Interest Adv Reduction	0.00
Less Other Interest Not Advanced	0.00
Less Other Adjustment	0.00
Total	22,700,918.75
Unscheduled Interest:	
Prepayment Penalties	0.00
Yield Maintenance Penalties	0.00
Other Interest Proceeds	5.42
Total	5.42

Less Fee Paid To Servicer	(111,660.97)
Less Fee Strips Paid by Servicer	0.00

Less Fees & Expenses Paid By/To Servicer	
Special Servicing Fees	0.00
Workout Fees	0.00
Liquidation Fees	0.00
Interest Due Serv on Advances	0.00
Non Recoverable Advances	0.00
Misc. Fees & Expenses	0.00
Total Unscheduled Fees & Expenses	0.00

Total Interest Due Trust	22,589,263.20
---------------------------------	----------------------

Less Fees & Expenses Paid By/To Trust	
Trustee Fee	(1,862.12)
Certificate Administrator Fee	(39.94)
Misc. Fees	0.00
Interest Reserve Withholding	0.00
Plus Interest Reserve Deposit	0.00
Total	(1,902.06)

Total Interest Due Certs	22,587,361.14
---------------------------------	----------------------

Principal Summary	
Scheduled Principal:	
Current Scheduled Principal	584,905.41
Advanced Scheduled Principal	46,671.20
Scheduled Principal	631,576.61
Unscheduled Principal:	
Curtailments	0.00
Prepayments in Full	0.00
Liquidation Proceeds	0.00
Repurchase Proceeds	0.00
Other Principal Proceeds	0.00
Total Unscheduled Principal	0.00
Remittance Principal	631,576.61

Remittance P&I Due Trust	23,220,839.81
-------------------------------------	----------------------

Remittance P&I Due Certs	23,218,937.75
-------------------------------------	----------------------

Pool Balance Summary		
	Balance	Count
Beginning Pool	4,754,984,202.49	318
Scheduled Principal	631,576.61	0
Unscheduled Principal	0.00	0
Deferred Interest	0.00	
Liquidations	0.00	0
Repurchases	0.00	0
Ending Pool	4,754,352,625.88	318

Non-P&I Servicing Advance Summary	
	Amount
Prior Outstanding	0.00
Plus Current Period	0.00
Less Recovered	0.00
Less Non Recovered	0.00
Ending Outstanding	0.00

Servicing Fee Summary	
Current Servicing Fees	111,660.97
Plus Fees Advanced for PPIS	0.00
Less Reduction for PPIS	0.00
Plus Delinquent Servicing Fees	9,234.19
Total Servicing Fees	120,895.16

Cumulative Prepayment Consideration Received	
Prepayment Premiums	0.00
Yield Maintenance	0.00
Other Interest	5.42

PPIS Summary	
Gross PPIS	0.00
Reduced by PPiE	0.00
Reduced by Shortfalls in Fees	0.00
Reduced by Other Amounts	0.00
PPIS Reducing Scheduled Interest	0.00
PPIS Reducing Servicing Fee	0.00
PPIS Due Certificate	0.00

Advance Summary (Advance Made by Servicer)		
	Principal	Interest
Prior Outstanding	19,327.39	2,215,801.47
Plus Current Period	46,671.20	1,706,428.55
Less Recovered	(19,327.39)	(2,215,801.47)
Less Non Recovered	0.00	0.00
Ending Outstanding	46,671.20	1,706,428.55

**Citigroup Commercial Mortgage Securities Inc.
Commercial Mortgage Pass-Through Certificates
Series 2007-C6**

Statement Date: 15-Oct-07
Payment Date: 15-Oct-07
Prior Payment: 12-Sep-07
Next Payment: 13-Nov-07
Record Date: 28-Sep-07

ABN AMRO Acct: 724923.1

Cash Reconciliation Summary Loan Group I

Interest Summary	
Current Scheduled Interest	18,986,498.27
Less Deferred Interest	0.00
Less PPIS Reducing Scheduled Int	0.00
Plus Gross Advance Interest	1,346,817.10
Less ASER Interest Adv Reduction	0.00
Less Other Interest Not Advanced	0.00
Less Other Adjustment	0.00
Total	20,333,315.37
Unscheduled Interest:	
Prepayment Penalties	0.00
Yield Maintenance Penalties	0.00
Other Interest Proceeds	0.00
Total	0.00

Less Fee Paid To Servicer	(99,911.71)
Less Fee Strips Paid by Servicer	0.00

Less Fees & Expenses Paid By/To Servicer	
Special Servicing Fees	0.00
Workout Fees	0.00
Liquidation Fees	0.00
Interest Due Serv on Advances	0.00
Non Recoverable Advances	0.00
Misc. Fees & Expenses	0.00
Total Unscheduled Fees & Expenses	0.00

Total Interest Due Trust	20,233,403.66
---------------------------------	----------------------

Less Fees & Expenses Paid By/To Trust	
Trustee Fee	(1,670.68)
Certificate Administrator Fee	(35.84)
Misc. Fees	0.00
Interest Reserve Withholding	0.00
Plus Interest Reserve Deposit	0.00
Total	(1,706.52)

Total Interest Due Certs	20,231,697.14
---------------------------------	----------------------

Principal Summary	
Scheduled Principal:	
Current Scheduled Principal	529,809.55
Advanced Scheduled Principal	30,486.76
Scheduled Principal	560,296.31
Unscheduled Principal:	
Curtailments	0.00
Prepayments in Full	0.00
Liquidation Proceeds	0.00
Repurchase Proceeds	0.00
Other Principal Proceeds	0.00
Total Unscheduled Principal	0.00
Remittance Principal	560,296.31

Remittance P&I Due Trust	20,793,699.97
-------------------------------------	----------------------

Remittance P&I Due Certs	20,791,993.45
-------------------------------------	----------------------

Pool Balance Summary		
	Balance	Count
Beginning Pool	4,266,165,833.04	268
Scheduled Principal	560,296.31	0
Unscheduled Principal	0.00	0
Deferred Interest	0.00	
Liquidations	0.00	0
Repurchases	0.00	0
Ending Pool	4,265,605,536.73	268

Non-P&I Servicing Advance Summary	
	Amount
Prior Outstanding	0.00
Plus Current Period	0.00
Less Recovered	0.00
Less Non Recovered	0.00
Ending Outstanding	0.00

Servicing Fee Summary	
Current Servicing Fees	99,911.71
Plus Fees Advanced for PPIS	0.00
Less Reduction for PPIS	0.00
Plus Delinquent Servicing Fees	7,017.72
Total Servicing Fees	106,929.43

Cumulative Prepayment Consideration Received	
Prepayment Premiums	0.00
Yield Maintenance	0.00
Other Interest	0.00

PPIS Summary	
Gross PPIS	0.00
Reduced by PPiE	0.00
Reduced by Shortfalls in Fees	0.00
Reduced by Other Amounts	0.00
PPIS Reducing Scheduled Interest	0.00
PPIS Reducing Servicing Fee	0.00
PPIS Due Certificate	0.00

Advance Summary (Advance Made by Servicer)		
	Principal	Interest
Prior Outstanding	7,495.62	2,011,336.26
Plus Current Period	30,486.76	1,346,817.10
Less Recovered	(7,495.62)	(2,011,336.26)
Less Non Recovered	0.00	0.00
Ending Outstanding	30,486.76	1,346,817.10

**Citigroup Commercial Mortgage Securities Inc.
Commercial Mortgage Pass-Through Certificates
Series 2007-C6**

Statement Date: 15-Oct-07
Payment Date: 15-Oct-07
Prior Payment: 12-Sep-07
Next Payment: 13-Nov-07
Record Date: 28-Sep-07

ABN AMRO Acct: 724923.1

Cash Reconciliation Summary Loan Group II

Interest Summary	
Current Scheduled Interest	2,007,991.93
Less Deferred Interest	0.00
Less PPIS Reducing Scheduled Int	0.00
Plus Gross Advance Interest	359,611.45
Less ASER Interest Adv Reduction	0.00
Less Other Interest Not Advanced	0.00
Less Other Adjustment	0.00
Total	2,367,603.38
Unscheduled Interest:	
Prepayment Penalties	0.00
Yield Maintenance Penalties	0.00
Other Interest Proceeds	5.42
Total	5.42

Less Fee Paid To Servicer	(11,749.26)
Less Fee Strips Paid by Servicer	0.00

Less Fees & Expenses Paid By/To Servicer	
Special Servicing Fees	0.00
Workout Fees	0.00
Liquidation Fees	0.00
Interest Due Serv on Advances	0.00
Non Recoverable Advances	0.00
Misc. Fees & Expenses	0.00
Total Unscheduled Fees & Expenses	0.00

Total Interest Due Trust	2,355,859.54
---------------------------------	---------------------

Less Fees & Expenses Paid By/To Trust	
Trustee Fee	(191.43)
Certificate Administrator Fee	(4.11)
Misc. Fees	0.00
Interest Reserve Withholding	0.00
Plus Interest Reserve Deposit	0.00
Total	(195.54)

Total Interest Due Certs	2,355,664.00
---------------------------------	---------------------

Principal Summary	
Scheduled Principal:	
Current Scheduled Principal	55,095.86
Advanced Scheduled Principal	16,184.44
Scheduled Principal	71,280.30
Unscheduled Principal:	
Curtailments	0.00
Prepayments in Full	0.00
Liquidation Proceeds	0.00
Repurchase Proceeds	0.00
Other Principal Proceeds	0.00
Total Unscheduled Principal	0.00
Remittance Principal	71,280.30

Remittance P&I Due Trust	2,427,139.84
-------------------------------------	---------------------

Remittance P&I Due Certs	2,426,944.30
-------------------------------------	---------------------

Pool Balance Summary		
	Balance	Count
Beginning Pool	488,818,369.45	50
Scheduled Principal	71,280.30	0
Unscheduled Principal	0.00	0
Deferred Interest	0.00	
Liquidations	0.00	0
Repurchases	0.00	0
Ending Pool	488,747,089.15	50

Non-P&I Servicing Advance Summary	
	Amount
Prior Outstanding	0.00
Plus Current Period	0.00
Less Recovered	0.00
Less Non Recovered	0.00
Ending Outstanding	0.00

Servicing Fee Summary	
Current Servicing Fees	11,749.26
Plus Fees Advanced for PPIS	0.00
Less Reduction for PPIS	0.00
Plus Delinquent Servicing Fees	2,216.47
Total Servicing Fees	13,965.73

Cumulative Prepayment Consideration Received	
Prepayment Premiums	0.00
Yield Maintenance	0.00
Other Interest	5.42

PPIS Summary	
Gross PPIS	0.00
Reduced by PPiE	0.00
Reduced by Shortfalls in Fees	0.00
Reduced by Other Amounts	0.00
PPIS Reducing Scheduled Interest	0.00
PPIS Reducing Servicing Fee	0.00
PPIS Due Certificate	0.00

Advance Summary (Advance Made by Servicer)		
	Principal	Interest
Prior Outstanding	11,831.77	204,465.21
Plus Current Period	16,184.44	359,611.45
Less Recovered	(11,831.77)	(204,465.21)
Less Non Recovered	0.00	0.00
Ending Outstanding	16,184.44	359,611.45

**Citigroup Commercial Mortgage Securities Inc.
Commercial Mortgage Pass-Through Certificates
Series 2007-C6**

Statement Date 15-Oct-07
Payment Date: 15-Oct-07
Prior Payment: 12-Sep-07
Next Payment: 13-Nov-07
Record Date: 28-Sep-07

**ABN AMRO Acct: 724923.1
Interest Adjustments Summary**

Shortfall Allocated to the Bonds:

Net Prepayment Int. Shortfalls Allocated to the Bonds	0.00
Special Servicing Fees	0.00
Workout Fees	0.00
Liquidation Fees	0.00
Legal Fees	0.00
Misc. Fees & Expenses Paid by/to Servicer	0.00
Interest Paid to Servicer on Outstanding Advances	0.00
ASER Interest Advance Reduction	0.00
Interest Not Advanced (Current Period)	0.00
Recoup of Prior Advances by Servicer	0.00
Servicing Fees Paid Servicer on Loans Not Advanced	0.00
Misc. Fees & Expenses Paid by Trust	0.00
Shortfall Due to Rate Modification	0.00
Other Interest Loss	0.00
Total Shortfall Allocated to the Bonds	0.00

Excess Allocated to the Bonds:

Other Interest Proceeds Due the Bonds	5.42
Prepayment Interest Excess Due the Bonds	0.00
Interest Income	0.00
Yield Maintenance Penalties Due the Bonds	0.00
Prepayment Penalties Due the Bonds	0.00
Recovered ASER Interest Due the Bonds	0.00
Recovered Interest Due the Bonds	0.00
ARD Excess Interest	0.00
Total Excess Allocated to the Bonds	5.42

Aggregate Interest Adjustment Allocated to the Bonds

Total Excess Allocated to the Bonds	5.42
Less Total Shortfall Allocated to the Bonds	0.00
Total Interest Adjustment to the Bonds	5.42

Citigroup Commercial Mortgage Securities Inc.
Commercial Mortgage Pass-Through Certificates
Series 2007-C6

Statement Date: 15-Oct-07
Payment Date: 15-Oct-07
Prior Payment: 12-Sep-07
Next Payment: 13-Nov-07
Record Date: 28-Sep-07

ABN AMRO Acct: 724923.1
Bond Interest Reconciliation Detail

Class	Accrual		Opening Balance	Pass-Through Rate	Accrued Certificate Interest	Total Interest Additions	Total Interest Deductions	Distributable Certificate Interest	Interest Payment Amount	Current Period Shortfall Recovery	Remaining Outstanding Interest Shortfalls	Credit Support	
	Method	Days										Original	Current (1)
A-1	30/360	30	154,049,154.60	5.622000%	721,720.29	0.00	0.00	721,720.29	721,720.29	0.00	0.00	30.00%	30.01%
A-2	30/360	30	259,000,000.00	5.700299%	1,230,314.61	0.00	0.00	1,230,314.61	1,230,314.61	0.00	0.00	30.00%	30.01%
A-3	30/360	30	387,000,000.00	5.700299%	1,838,346.54	0.00	0.00	1,838,346.54	1,838,346.54	0.00	0.00	30.00%	30.01%
A-3B	30/360	30	126,300,000.00	5.700299%	599,956.51	0.00	0.00	599,956.51	599,956.51	0.00	0.00	30.00%	30.01%
A-SB	30/360	30	140,000,000.00	5.700299%	665,034.92	0.00	0.00	665,034.92	665,034.92	0.00	0.00	30.00%	30.01%
A-4	30/360	30	1,573,002,000.00	5.700299%	7,472,151.90	0.00	0.00	7,472,151.90	7,472,151.90	0.00	0.00	30.00%	30.01%
A-1A	30/360	30	488,817,644.10	5.700299%	2,322,005.75	0.00	0.00	2,322,005.75	2,322,005.75	0.00	0.00	30.00%	30.01%
A-M	30/360	30	425,605,000.00	5.700299%	2,021,729.92	0.00	0.00	2,021,729.92	2,021,729.92	0.00	0.00	20.00%	20.01%
A-J	30/360	30	248,319,000.00	5.700299%	1,179,577.20	0.00	0.00	1,179,577.20	1,179,577.20	0.00	0.00	11.63%	11.63%
B	30/360	30	23,780,000.00	5.700299%	112,960.93	0.00	0.00	112,960.93	112,960.93	0.00	0.00	11.13%	11.13%
C	30/360	30	71,341,000.00	5.700299%	338,887.55	0.00	0.00	338,887.55	338,887.55	0.00	0.00	9.63%	9.63%
D	30/360	30	35,670,000.00	5.700299%	169,441.40	0.00	0.00	169,441.40	169,441.40	0.00	0.00	8.88%	8.88%
E	30/360	30	29,725,000.00	5.700299%	141,201.17	0.00	0.00	141,201.17	141,201.17	0.00	0.00	8.25%	8.25%
F	30/360	30	35,671,000.00	5.700299%	169,446.15	0.00	0.00	169,446.15	169,446.15	0.00	0.00	7.50%	7.50%
G	30/360	30	47,560,000.00	5.700299%	225,921.86	0.00	0.00	225,921.86	225,921.86	0.00	0.00	6.50%	6.50%
H	30/360	30	53,506,000.00	5.700299%	254,166.85	0.00	0.00	254,166.85	254,166.85	0.00	0.00	5.38%	5.38%
J	30/360	30	65,395,000.00	5.700299%	310,642.56	0.00	0.00	310,642.56	310,642.56	0.00	0.00	4.00%	4.00%
K	30/360	30	53,506,000.00	5.700299%	254,166.85	0.00	0.00	254,166.85	254,166.85	0.00	0.00	2.88%	2.88%
L	30/360	30	11,890,000.00	5.409000%	53,594.18	0.00	0.00	53,594.18	53,594.18	0.00	0.00	2.63%	2.63%
M	30/360	30	11,890,000.00	5.409000%	53,594.18	0.00	0.00	53,594.18	53,594.18	0.00	0.00	2.38%	2.38%
N	30/360	30	17,835,000.00	5.409000%	80,391.26	0.00	0.00	80,391.26	80,391.26	0.00	0.00	2.00%	2.00%
O	30/360	30	11,891,000.00	5.409000%	53,598.68	0.00	0.00	53,598.68	53,598.68	0.00	0.00	1.75%	1.75%
P	30/360	30	5,945,000.00	5.409000%	26,797.09	0.00	0.00	26,797.09	26,797.09	0.00	0.00	1.63%	1.63%
Q	30/360	30	5,946,000.00	5.409000%	26,801.60	0.00	0.00	26,801.60	26,801.60	0.00	0.00	1.50%	1.50%
S	30/360	30	71,340,403.00	5.409000%	321,566.87	0.00	0.00	321,566.87	321,566.87	0.00	0.00	0.00%	0.00%

(1) Determined as follows: (A) the ending balance of all the classes less (B) the sum of (i) the ending balance of the class and (ii) the ending balance of all classes which are not subordinate to the class divided by (A).

Citigroup Commercial Mortgage Securities Inc.
Commercial Mortgage Pass-Through Certificates
Series 2007-C6

Statement Date: 15-Oct-07
Payment Date: 15-Oct-07
Prior Payment: 12-Sep-07
Next Payment: 13-Nov-07
Record Date: 28-Sep-07

ABN AMRO Acct: 724923.1
Bond Interest Reconciliation Detail

Class	Accrual		Opening Balance	Pass-Through Rate	Accrued Certificate Interest	Total Interest Additions	Total Interest Deductions	Distributable Certificate Interest	Interest Payment Amount	Current Period Shortfall Recovery	Remaining Outstanding Interest Shortfalls	Credit Support	
	Method	Days										Original	Current (1)
X	30/360	30	4,754,984,202.49	0.010913%	43,244.55	0.00	0.00	43,244.55	43,244.55	0.00	0.00	NA	NA
Y	30/360	30	0.00	0.000000%	0.00	0.00	0.00	0.00	0.00	0.00	0.00	NA	NA
R			0.00	0.000000%	0.00	0.00	0.00	0.00	0.00	0.00	0.00	NA	NA
A-4FL	Act/360	33	200,000,000.00	6.096250%	1,117,645.83	0.00	0.00	1,117,645.83	1,117,645.83	0.00	0.00	30.00%	30.01%
A-MFL	Act/360	33	50,000,000.00	6.156250%	282,161.46	0.00	0.00	282,161.46	282,161.46	0.00	0.00	20.00%	20.01%
A-JFL	Act/360	33	150,000,000.00	6.226250%	856,109.38	0.00	0.00	856,109.38	856,109.38	0.00	0.00	11.63%	11.63%
					22,943,178.04	0.00	0.00	22,943,178.04	22,943,178.04	0.00	0.00		

(1) Determined as follows: (A) the ending balance of all the classes less (B) the sum of (i) the ending balance of the class and (ii) the ending balance of all classes which are not subordinate to the class divided by (A).

Citigroup Commercial Mortgage Securities Inc.
Commercial Mortgage Pass-Through Certificates
Series 2007-C6

Statement Date: 15-Oct-07
Payment Date: 15-Oct-07
Prior Payment: 12-Sep-07
Next Payment: 13-Nov-07
Record Date: 28-Sep-07

ABN AMRO Acct: 724923.1
Bond Interest Reconciliation Detail

Class	Prior Interest Due Date	Current Interest Due Date	Additions					Deductions			Distributable Certificate Interest	Interest Payment Amount
			Prior Interest Shortfall Due	Interest Accrual on Prior Shortfall	Prepayment Premiums	Yield Maintenance	Other Interest Proceeds (1)	Allocable PPIS	Deferred & Accretion Interest	Interest Loss Expense		
A-1	1-Sep-2007	1-Oct-2007	0.00	0.00	0.00	0.00	0.00	0.00	0.00	0.00	721,720.29	721,720.29
A-2	1-Sep-2007	1-Oct-2007	0.00	0.00	0.00	0.00	0.00	0.00	0.00	0.00	1,230,314.61	1,230,314.61
A-3	1-Sep-2007	1-Oct-2007	0.00	0.00	0.00	0.00	0.00	0.00	0.00	0.00	1,838,346.54	1,838,346.54
A-3B	1-Sep-2007	1-Oct-2007	0.00	0.00	0.00	0.00	0.00	0.00	0.00	0.00	599,956.51	599,956.51
A-SB	1-Sep-2007	1-Oct-2007	0.00	0.00	0.00	0.00	0.00	0.00	0.00	0.00	665,034.92	665,034.92
A-4	1-Sep-2007	1-Oct-2007	0.00	0.00	0.00	0.00	0.00	0.00	0.00	0.00	7,472,151.90	7,472,151.90
A-1A	1-Sep-2007	1-Oct-2007	0.00	0.00	0.00	0.00	0.00	0.00	0.00	0.00	2,322,005.75	2,322,005.75
A-M	1-Sep-2007	1-Oct-2007	0.00	0.00	0.00	0.00	0.00	0.00	0.00	0.00	2,021,729.92	2,021,729.92
A-J	1-Sep-2007	1-Oct-2007	0.00	0.00	0.00	0.00	0.00	0.00	0.00	0.00	1,179,577.20	1,179,577.20
B	1-Sep-2007	1-Oct-2007	0.00	0.00	0.00	0.00	0.00	0.00	0.00	0.00	112,960.93	112,960.93
C	1-Sep-2007	1-Oct-2007	0.00	0.00	0.00	0.00	0.00	0.00	0.00	0.00	338,887.55	338,887.55
D	1-Sep-2007	1-Oct-2007	0.00	0.00	0.00	0.00	0.00	0.00	0.00	0.00	169,441.40	169,441.40
E	1-Sep-2007	1-Oct-2007	0.00	0.00	0.00	0.00	0.00	0.00	0.00	0.00	141,201.17	141,201.17
F	1-Sep-2007	1-Oct-2007	0.00	0.00	0.00	0.00	0.00	0.00	0.00	0.00	169,446.15	169,446.15
G	1-Sep-2007	1-Oct-2007	0.00	0.00	0.00	0.00	0.00	0.00	0.00	0.00	225,921.86	225,921.86
H	1-Sep-2007	1-Oct-2007	0.00	0.00	0.00	0.00	0.00	0.00	0.00	0.00	254,166.85	254,166.85
J	1-Sep-2007	1-Oct-2007	0.00	0.00	0.00	0.00	0.00	0.00	0.00	0.00	310,642.56	310,642.56
K	1-Sep-2007	1-Oct-2007	0.00	0.00	0.00	0.00	0.00	0.00	0.00	0.00	254,166.85	254,166.85
L	1-Sep-2007	1-Oct-2007	0.00	0.00	0.00	0.00	0.00	0.00	0.00	0.00	53,594.18	53,594.18
M	1-Sep-2007	1-Oct-2007	0.00	0.00	0.00	0.00	0.00	0.00	0.00	0.00	53,594.18	53,594.18
N	1-Sep-2007	1-Oct-2007	0.00	0.00	0.00	0.00	0.00	0.00	0.00	0.00	80,391.26	80,391.26
O	1-Sep-2007	1-Oct-2007	0.00	0.00	0.00	0.00	0.00	0.00	0.00	0.00	53,598.68	53,598.68
P	1-Sep-2007	1-Oct-2007	0.00	0.00	0.00	0.00	0.00	0.00	0.00	0.00	26,797.09	26,797.09
Q	1-Sep-2007	1-Oct-2007	0.00	0.00	0.00	0.00	0.00	0.00	0.00	0.00	26,801.60	26,801.60
S	1-Sep-2007	1-Oct-2007	0.00	0.00	0.00	0.00	0.00	0.00	0.00	0.00	321,566.87	321,566.87

(1) Other Interest Proceeds are additional interest amounts specifically allocated to the bond(s) and used in determining the Bondholder's Distributable Interest.

**Citigroup Commercial Mortgage Securities Inc.
Commercial Mortgage Pass-Through Certificates
Series 2007-C6**

Statement Date: 15-Oct-07
Payment Date: 15-Oct-07
Prior Payment: 12-Sep-07
Next Payment: 13-Nov-07
Record Date: 28-Sep-07

**ABN AMRO Acct: 724923.1
Bond Interest Reconciliation Detail**

Class	Prior Interest Due Date	Current Interest Due Date	Additions					Deductions			Distributable Certificate Interest	Interest Payment Amount
			Prior Interest Shortfall Due	Interest Accrual on Prior Shortfall	Prepayment Premiums	Yield Maintenance	Other Interest Proceeds (1)	Allocable PPIS	Deferred & Accretion Interest	Interest Loss Expense		
X	1-Sep-2007	1-Oct-2007	0.00	0.00	0.00	0.00	0.00	0.00	0.00	0.00	43,244.55	43,244.55
Y	1-Sep-2007	1-Oct-2007	0.00	0.00	0.00	0.00	0.00	0.00	0.00	0.00	0.00	0.00
R	1-Sep-2007	1-Oct-2007	0.00	0.00	0.00	0.00	0.00	0.00	0.00	0.00	0.00	0.00
A-4FL	12-Sep-2007	15-Oct-2007	0.00	0.00	0.00	0.00	0.00	0.00	0.00	0.00	1,117,645.83	1,117,645.83
A-MFL	12-Sep-2007	15-Oct-2007	0.00	0.00	0.00	0.00	0.00	0.00	0.00	0.00	282,161.46	282,161.46
A-JFL	12-Sep-2007	15-Oct-2007	0.00	0.00	0.00	0.00	0.00	0.00	0.00	0.00	856,109.38	856,109.38
			0.00	0.00	0.00	0.00	0.00	0.00	0.00	0.00	22,943,178.04	22,943,178.04

(1) Other Interest Proceeds are additional interest amounts specifically allocated to the bond(s) and used in determining the Bondholder's Distributable Interest.



**Citigroup Commercial Mortgage Securities Inc.
Commercial Mortgage Pass-Through Certificates
Series 2007-C6**

Statement Date: 15-Oct-07
Payment Date: 15-Oct-07
Prior Payment: 12-Sep-07
Next Payment: 13-Nov-07
Record Date: 28-Sep-07

**ABN AMRO Acct: 724923.1
Bond Principal Reconciliation**

Class	Original Class Balance	Beginning Class Balance	Additions				Losses			Ending Class Balance	Rated Final Maturity	Credit Support	
			Scheduled Principal Payment	Unscheduled Principal Payment	Extra Principal Payment Amt	Prior Loss Reimburs.	Current Losses	Cumulative Losses	Interest on Losses			Original	Current
A-1	155,000,000.00	154,049,154.60	560,296.31	0.00	0.00	0.00	0.00	0.00	0.00	153,488,858.29	12/10/2049	30.00%	30.01%
A-2	259,000,000.00	259,000,000.00	0.00	0.00	0.00	0.00	0.00	0.00	0.00	259,000,000.00	12/10/2049	30.00%	30.01%
A-3	387,000,000.00	387,000,000.00	0.00	0.00	0.00	0.00	0.00	0.00	0.00	387,000,000.00	12/10/2049	30.00%	30.01%
A-3B	126,300,000.00	126,300,000.00	0.00	0.00	0.00	0.00	0.00	0.00	0.00	126,300,000.00	12/10/2049	30.00%	30.01%
A-SB	140,000,000.00	140,000,000.00	0.00	0.00	0.00	0.00	0.00	0.00	0.00	140,000,000.00	12/10/2049	30.00%	30.01%
A-4	1,573,002,000.00	1,573,002,000.00	0.00	0.00	0.00	0.00	0.00	0.00	0.00	1,573,002,000.00	12/10/2049	30.00%	30.01%
A-1A	488,932,000.00	488,817,644.10	71,280.30	0.00	0.00	0.00	0.00	0.00	0.00	488,746,363.80	12/10/2049	30.00%	30.01%
A-M	425,605,000.00	425,605,000.00	0.00	0.00	0.00	0.00	0.00	0.00	0.00	425,605,000.00	12/10/2049	20.00%	20.01%
A-J	248,319,000.00	248,319,000.00	0.00	0.00	0.00	0.00	0.00	0.00	0.00	248,319,000.00	12/10/2049	11.63%	11.63%
B	23,780,000.00	23,780,000.00	0.00	0.00	0.00	0.00	0.00	0.00	0.00	23,780,000.00	12/10/2049	11.13%	11.13%
C	71,341,000.00	71,341,000.00	0.00	0.00	0.00	0.00	0.00	0.00	0.00	71,341,000.00	12/10/2049	9.63%	9.63%
D	35,670,000.00	35,670,000.00	0.00	0.00	0.00	0.00	0.00	0.00	0.00	35,670,000.00	12/10/2049	8.88%	8.88%
E	29,725,000.00	29,725,000.00	0.00	0.00	0.00	0.00	0.00	0.00	0.00	29,725,000.00	12/10/2049	8.25%	8.25%
F	35,671,000.00	35,671,000.00	0.00	0.00	0.00	0.00	0.00	0.00	0.00	35,671,000.00	12/10/2049	7.50%	7.50%
G	47,560,000.00	47,560,000.00	0.00	0.00	0.00	0.00	0.00	0.00	0.00	47,560,000.00	12/10/2049	6.50%	6.50%
H	53,506,000.00	53,506,000.00	0.00	0.00	0.00	0.00	0.00	0.00	0.00	53,506,000.00	12/10/2049	5.38%	5.38%
J	65,395,000.00	65,395,000.00	0.00	0.00	0.00	0.00	0.00	0.00	0.00	65,395,000.00	12/10/2049	4.00%	4.00%
K	53,506,000.00	53,506,000.00	0.00	0.00	0.00	0.00	0.00	0.00	0.00	53,506,000.00	12/10/2049	2.88%	2.88%
L	11,890,000.00	11,890,000.00	0.00	0.00	0.00	0.00	0.00	0.00	0.00	11,890,000.00	12/10/2049	2.63%	2.63%
M	11,890,000.00	11,890,000.00	0.00	0.00	0.00	0.00	0.00	0.00	0.00	11,890,000.00	12/10/2049	2.38%	2.38%
N	17,835,000.00	17,835,000.00	0.00	0.00	0.00	0.00	0.00	0.00	0.00	17,835,000.00	12/10/2049	2.00%	2.00%
O	11,891,000.00	11,891,000.00	0.00	0.00	0.00	0.00	0.00	0.00	0.00	11,891,000.00	12/10/2049	1.75%	1.75%
P	5,945,000.00	5,945,000.00	0.00	0.00	0.00	0.00	0.00	0.00	0.00	5,945,000.00	12/10/2049	1.63%	1.63%

Citigroup Commercial Mortgage Securities Inc.
Commercial Mortgage Pass-Through Certificates
Series 2007-C6

Statement Date: 15-Oct-07
 Payment Date: 15-Oct-07
 Prior Payment: 12-Sep-07
 Next Payment: 13-Nov-07
 Record Date: 28-Sep-07

ABN AMRO Acct: 724923.1
Bond Principal Reconciliation

Class	Original Class Balance	Beginning Class Balance	Additions				Losses			Ending Class Balance	Rated Final Maturity	Credit Support	
			Scheduled Principal Payment	Unscheduled Principal Payment	Extra Principal Payment Amt	Prior Loss Reimburs.	Current Losses	Cumulative Losses	Interest on Losses			Original	Currentt
Q	5,946,000.00	5,946,000.00	0.00	0.00	0.00	0.00	0.00	0.00	0.00	5,946,000.00	12/10/2049	1.50%	1.50%
S	71,340,403.00	71,340,403.00	0.00	0.00	0.00	0.00	0.00	0.00	0.00	71,340,403.00	12/10/2049	0.00%	0.00%
Y	0.00	0.00	0.00	0.00	0.00	0.00	0.00	0.00	0.00	0.00	12/10/2049	NA	NA
R	0.00	0.00	0.00	0.00	0.00	0.00	0.00	0.00	0.00	0.00	12/10/2049	NA	NA
A-4FL	200,000,000.00	200,000,000.00	0.00	0.00	0.00	0.00	0.00	0.00	0.00	200,000,000.00	12/10/2049	30.00%	30.01%
A-MFL	50,000,000.00	50,000,000.00	0.00	0.00	0.00	0.00	0.00	0.00	0.00	50,000,000.00	12/10/2049	20.00%	20.01%
A-JFL	150,000,000.00	150,000,000.00	0.00	0.00	0.00	0.00	0.00	0.00	0.00	150,000,000.00	12/10/2049	11.63%	11.63%
	4,756,049,403.00	4,754,984,201.70	631,576.61	0.00	0.00	0.00	0.00	0.00	0.00	4,754,352,625.09			

**Citigroup Commercial Mortgage Securities Inc.
Commercial Mortgage Pass-Through Certificates
Series 2007-C6**

Statement Date: 15-Oct-07
Payment Date: 15-Oct-07
Prior Payment: 12-Sep-07
Next Payment: 13-Nov-07
Record Date: 28-Sep-07

ABN AMRO Acct: 724923.1

Rating Information

		Original Ratings			Rating Change/Change Date(1)		
Class	CUSIP	Fitch	Moody's	S&P	Fitch	Moody's	S&P
A-1	17311QBE9	AAA	Aaa	AAA			
A-2	17311QBF6	AAA	Aaa	AAA			
A-3	17311QBG4	AAA	Aaa	AAA			
A-3B	17311QBH2	AAA	Aaa	AAA			
A-SB	17311QBJ8	AAA	Aaa	AAA			
A-4	17311QBK5	AAA	Aaa	AAA			
A-1A	17311QBL3	AAA	Aaa	AAA			
A-M	17311QBM1	AAA	NR	AAA			
A-J	17311QBN9	AAA	NR	AAA			
B	17311QBP4	AA+	NR	AA+			
C	17311QBQ2	AA	NR	AA			
D	17311QBR0	AA-	NR	AA-			
E	17311QBS8	A+	NR	A+			
F	17311QBT6	A	NR	A			
G	17311QAG5	A-	NR	A-			
H	17311QAJ9	BBB+	NR	BBB+			
J	17311QAL4	BBB	NR	BBB			
K	17311QAN0	BBB-	NR	BBB-			
L	17311QAQ3	BB+	NR	BB+			
M	17311QAS9	BB	NR	BB			
N	17311QAU4	BB-	NR	BB-			
O	17311QAW0	B+	NR	B+			

NR - Designates that the class was not rated by the rating agency.

(1) Changed ratings provided on this report are based on information provided by the applicable rating agency via electronic transmission. It shall be understood that this transmission will generally have been provided to LaSalle within 30 days of the payment date listed on this statement. Because ratings may have changed during the 30 day window, or may not be being provided by the rating agency in an electronic format and therefore not being updated on this report, LaSalle recommends that investors obtain current rating information directly from the rating agency.

**Citigroup Commercial Mortgage Securities Inc.
Commercial Mortgage Pass-Through Certificates
Series 2007-C6**

Statement Date: 15-Oct-07
Payment Date: 15-Oct-07
Prior Payment: 12-Sep-07
Next Payment: 13-Nov-07
Record Date: 28-Sep-07

ABN AMRO Acct: 724923.1

Rating Information

		Original Ratings			Rating Change/Change Date(1)		
Class	CUSIP	Fitch	Moody's	S&P	Fitch	Moody's	S&P
P	17311QAY6	B	NR	B			
Q	17311QBA7	B-	NR	B-			
S	17311QBC3	NR	NR	NR			
X	17311QBU3	AAA	Aaa	AAA			
A-4FL	17311QAA8	AAA	Aaa	AAA			
A-MFL	17311QAC4	AAA	NR	AAA			
A-JFL	17311QAE0	AAA	NR	AAA			
GT-Y	9ABSDH427	NR	NR	NR			

NR - Designates that the class was not rated by the rating agency.

(1) Changed ratings provided on this report are based on information provided by the applicable rating agency via electronic transmission. It shall be understood that this transmission will generally have been provided to LaSalle within 30 days of the payment date listed on this statement. Because ratings may have changed during the 30 day window, or may not be being provided by the rating agency in an electronic format and therefore not being updated on this report, LaSalle recommends that investors obtain current rating information directly from the rating agency.

**Citigroup Commercial Mortgage Securities Inc.
Commercial Mortgage Pass-Through Certificates
Series 2007-C6**

Statement Date: 15-Oct-07
Payment Date: 15-Oct-07
Prior Payment: 12-Sep-07
Next Payment: 13-Nov-07
Record Date: 28-Sep-07

**ABN AMRO Acct: 724923.1
Other Related Information**

SWAP Calculations				
		Notional	Rate	Amount
Class A-4FL	Fixed Payer:	200,000,000.00	5.70030%	950,049.89
	Float Payer:	200,000,000.00	6.09625%	1,117,645.83
Class A-MFL	Fixed Payer:	50,000,000.00	5.70030%	237,512.47
	Float Payer:	50,000,000.00	6.15625%	282,161.46
Class A-JFL	Fixed Payer:	150,000,000.00	5.70030%	712,537.42
	Float Payer:	150,000,000.00	6.22625%	856,109.38
SWAP Contract				
	Amount Received	Amount Paid	Yield Maintenance Prepayment Premiums Paid	Shortfall Amount
Class A-4FL	167,595.94	0.00	0.00	0.00
Class A-MFL	44,648.99	0.00	0.00	0.00
Class A-JFL	143,571.96	0.00	0.00	0.00

**Citigroup Commercial Mortgage Securities Inc.
Commercial Mortgage Pass-Through Certificates
Series 2007-C6**

Statement Date: 15-Oct-07
Payment Date: 15-Oct-07
Prior Payment: 12-Sep-07
Next Payment: 13-Nov-07
Record Date: 28-Sep-07

**ABN AMRO Acct: 724923.1
Asset-Backed Facts ~ 15 Month Historical Loan Status Summary**

Distribution Date	Delinquency Aging Categories										Special Event Categories (1)					
	Delinq 1 Month		Delinq 2 Months		Delinq 3+ Months		Foreclosure		REO		Modifications		Specially Serviced		Bankruptcy	
	#	Balance	#	Balance	#	Balance	#	Balance	#	Balance	#	Balance	#	Balance	#	Balance
10/15/2007	0	0.00	0	0.00	0	0	0	0.00	0	0.00	0	0.00	0	0.00	0	0.00
	0.00%	0.00%	0.00%	0.00%	0.00%	0.00%	0.00%	0.00%	0.00%	0.00%	0.00%	0.00%	0.00%	0.00%	0.00%	0.00%
9/12/2007	0	0.00	0	0.00	0	0	0	0.00	0	0.00	0	0.00	0	0.00	0	0.00
	0.00%	0.00%	0.00%	0.00%	0.00%	0.00%	0.00%	0.00%	0.00%	0.00%	0.00%	0.00%	0.00%	0.00%	0.00%	0.00%
8/10/2007	0	0.00	0	0.00	0	0	0	0.00	0	0.00	0	0.00	0	0.00	0	0.00
	0.00%	0.00%	0.00%	0.00%	0.00%	0.00%	0.00%	0.00%	0.00%	0.00%	0.00%	0.00%	0.00%	0.00%	0.00%	0.00%

(1) Note: Modification, Specially Serviced & Bankruptcy Totals are Included in the Appropriate Delinquency Aging Category

**Citigroup Commercial Mortgage Securities Inc.
Commercial Mortgage Pass-Through Certificates
Series 2007-C6**


Statement Date: 15-Oct-07
Payment Date: 15-Oct-07
Prior Payment: 12-Sep-07
Next Payment: 13-Nov-07
Record Date: 28-Sep-07

ABN AMRO Acct: 724923.1

Delinquent Loan Detail

Disclosure Control #	Paid Thru Date	Current P&I Advance	Outstanding P&I Advances**	Out. Property Protection Advances	Loan Status Code (1)	Special Servicer Transfer Date	Foreclosure Date	Bankruptcy Date	REO Date
14	6-Sep-07	284,025.00	284,025.00	0.00	B				
31	6-Sep-07	145,886.66	145,886.66	0.00	B				
38	6-Sep-07	128,296.87	128,296.87	0.00	B				
46	6-Sep-07	101,182.67	101,182.67	0.00	B				
49	6-Sep-07	94,333.34	94,333.34	0.00	B				
54	6-Sep-07	84,320.00	84,320.00	0.00	B				
64	6-Sep-07	75,762.50	75,762.50	0.00	B				
72	6-Sep-07	91,694.49	91,694.49	0.00	B				
83	6-Sep-07	64,320.00	64,320.00	0.00	B				
84	1-Sep-07	61,069.16	61,069.16	0.00	B				
109	6-Sep-07	50,635.92	50,635.92	0.00	B				
111	6-Sep-07	46,605.41	46,605.41	0.00	B				
121	6-Sep-07	44,194.79	44,194.79	0.00	B				
128	6-Sep-07	42,856.67	42,856.67	0.00	B				
140	1-Sep-07	40,020.83	40,020.83	0.00	B				
152	6-Sep-07	38,066.67	38,066.67	0.00	B				
167	6-Sep-07	35,532.33	35,532.33	0.00	B				
173	1-Sep-07	36,108.33	36,108.33	0.00	B				
179	1-Sep-07	31,809.16	31,809.16	0.00	B				
190	6-Sep-07	28,700.00	28,700.00	0.00	B				
218	1-Sep-07	22,958.34	22,958.34	0.00	B				
219	1-Sep-07	31,894.40	31,894.40	0.00	B				
233	1-Sep-07	26,278.80	26,278.80	0.00	B				
234	1-Sep-07	25,819.94	25,819.94	0.00	B				
251	6-Sep-07	21,332.76	21,332.76	0.00	B				
269	1-Sep-07	14,350.00	14,350.00	0.00	B				
272	6-Sep-07	17,575.07	17,575.07	0.00	B				
(1) :Legend : A. In Grace Period 1. Delinq. 1 month 3. Delinquent 3 + months 5. Non Performing Matured Balloon 9. REO B. Late Payment but < 1 month delinq. 2. Delinq. 2 months 4. Performing Matured Balloon 7. Foreclosure									

** Outstanding P&I Advances include the current period P&I Advances and may include Servicer Advances.



Statement Date: 15-Oct-07
Payment Date: 15-Oct-07
Prior Payment: 12-Sep-07
Next Payment: 13-Nov-07
Record Date: 28-Sep-07

ABN AMRO Acct: 724923.1

Delinquent Loan Detail

**** Outstanding P&I Advances include the current period P&I Advances and may include Servicer Advances.**

**Citigroup Commercial Mortgage Securities Inc.
Commercial Mortgage Pass-Through Certificates
Series 2007-C6**

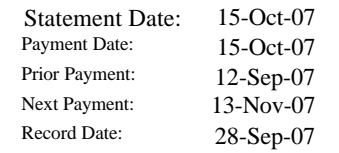
Statement Date: 15-Oct-07
Payment Date: 15-Oct-07
Prior Payment: 12-Sep-07
Next Payment: 13-Nov-07
Record Date: 28-Sep-07

ABN AMRO Acct: 724923.1

Asset-Backed Facts ~ 15 Month Historical Payoff/Loss Summary

Distribution Date	Ending Pool (1)		Payoffs (2)		Penalties		Appraisal Reduct. (2)		Liquidations (2)		Realized Losses (2)		Remaining Term		Curr Weighted Avg.	
	#	Balance	#	Balance	#	Amount	#	Balance	#	Balance	#	Amount	Life	Amort	Coupon	Remit
15-Oct-07	318	4,754,352,626	0	0	0	0	0	0	0	0	0	0	107	346	5.73%	5.70%
	100.00%	99.96%	0.00%	0.00%			0.00%	0.00%	0.00%	0.00%	0.00%	0.00%				
12-Sep-07	318	4,754,984,202	0	0	0	0	0	0	0	0	0	0	108	346	5.92%	5.89%
	100.00%	99.98%	0.00%	0.00%			0.00%	0.00%	0.00%	0.00%	0.00%	0.00%				
10-Aug-07	318	4,755,519,082	0	0	0	0	0	0	0	0	0	0	109	349	5.92%	5.89%
	100.00%	99.99%	0.00%	0.00%			0.00%	0.00%	0.00%	0.00%	0.00%	0.00%				

(1) Percentage based on pool as of cutoff. (2) Percentage based on pool as of beginning of period.



Page 25 of 54

**Citigroup Commercial Mortgage Securities Inc.
Commercial Mortgage Pass-Through Certificates
Series 2007-C6**

Statement Date: 15-Oct-07
Payment Date: 15-Oct-07
Prior Payment: 12-Sep-07
Next Payment: 13-Nov-07
Record Date: 28-Sep-07

**ABN AMRO Acct: 724923.1
Mortgage Loan Characteristics**

Distribution of Principal Balances

Current Scheduled Balance	# of Loans	Scheduled Balance	% of Balance	Weighted Average		
				Term	Coupon	PFY DSCR
100,000 to 8,800,000	185	873,506,326	18.37%	112	5.81%	0.00
8,800,000 to 16,800,000	71	847,468,584	17.83%	113	5.73%	0.00
16,800,000 to 24,800,000	24	474,511,822	9.98%	110	5.80%	0.00
24,800,000 to 32,800,000	9	261,326,200	5.50%	114	5.71%	0.00
32,800,000 to 40,800,000	8	294,724,000	6.20%	108	5.80%	0.00
40,800,000 to 48,800,000	3	137,265,694	2.89%	115	5.84%	0.00
48,800,000 to 56,800,000	2	105,000,000	2.21%	88	5.74%	0.00
56,800,000 to 64,800,000	4	244,350,000	5.14%	101	5.75%	0.00
64,800,000 to 72,800,000	3	207,250,000	4.36%	95	5.60%	0.00
72,800,000 to 80,800,000	1	75,000,000	1.58%	114	5.40%	0.00
80,800,000 to 88,800,000	2	173,000,000	3.64%	75	5.70%	0.00
88,800,000 to 96,800,000	0	0	0.00%	0	0.00%	0.00
96,800,000 to 104,800,000	1	100,000,000	2.10%	47	5.60%	0.00
104,800,000 to 112,800,000	0	0	0.00%	0	0.00%	0.00
112,800,000 to 120,800,000	1	120,300,000	2.53%	112	5.57%	0.00
120,800,000 to 128,800,000	1	123,150,000	2.59%	114	5.91%	0.00
128,800,000 & Above	3	717,500,000	15.09%	108	5.64%	0.00
318 4,754,352,626 100.00%						

Average Schedule Balance 14,950,794
Maximum Schedule Balance 442,500,000
Minimum Schedule Balance 1,079,157

Distribution of Remaining Term (Fully Amortizing)

Fully Amortizing Mortgage Loans	# of Loans	Scheduled Balance	% of Balance	Weighted Average		
				Term	Coupon	PFY DSCR
1 to 50	0	0	0.00%	0	0.00%	0.00
51 to 100	0	0	0.00%	0	0.00%	0.00
101 to 200	7	77,362,807	1.63%	116	5.98%	0.00
201 to 300	0	0	0.00%	0	0.00%	0.00
301 & Above	0	0	0.00%	0	0.00%	0.00
7 77,362,807 1.63%						

Minimum Remaining Term 112
Maximum Remaining Term 174

Distribution of Mortgage Interest Rates

Current Mortgage Interest Rate	# of Loans	Scheduled Balance	% of Balance	Weighted Average		
				Term	Coupon	PFY DSCR
5.000% to 5.200%	1	8,389,593	0.18%	55	5.02%	0.00
5.201% to 5.500%	19	574,212,191	12.08%	99	5.44%	0.00
5.501% to 5.750%	122	2,224,320,690	46.78%	107	5.62%	0.00
5.751% to 6.000%	125	1,454,976,383	30.60%	110	5.88%	0.00
6.001% to 6.250%	39	434,173,870	9.13%	108	6.12%	0.00
6.251% to 6.500%	8	49,169,820	1.03%	112	6.40%	0.00
6.501% to 6.750%	1	1,864,157	0.04%	116	6.71%	0.00
6.751% to 7.000%	3	7,245,923	0.15%	132	6.83%	0.00
7.001% to 7.250%	0	0	0.00%	0	0.00%	0.00
7.251% & Above	0	0	0.00%	0	0.00%	0.00
318 4,754,352,626 100.00%						

Minimum Mortgage Interest Rate 5.020%
Maximum Mortgage Interest Rate 6.900%

Distribution of Remaining Term (Balloon)

Balloon Mortgage Loans	# of Loans	Scheduled Balance	% of Balance	Weighted Average		
				Term	Coupon	PFY DSCR
1 to 70	14	376,276,503	7.91%	54	5.72%	0.00
71 to 90	10	407,240,000	8.57%	76	5.64%	0.00
91 to 110	5	63,333,187	1.33%	99	5.75%	0.00
111 to 130	280	3,811,962,787	80.18%	115	5.74%	0.00
131 to 150	1	6,938,914	0.15%	134	5.69%	0.00
151 to 170	0	0	0.00%	0	0.00%	0.00
171 to 190	1	11,238,428	0.24%	174	6.08%	0.00
191 & Above	0	0	0.00%	0	0.00%	0.00
311 4,676,989,819 98.37%						

Minimum Remaining Term 47
Maximum Remaining Term 174

Citigroup Commercial Mortgage Securities Inc.
Commercial Mortgage Pass-Through Certificates
Series 2007-C6

Statement Date: 15-Oct-07
Payment Date: 15-Oct-07
Prior Payment: 12-Sep-07
Next Payment: 13-Nov-07
Record Date: 28-Sep-07

ABN AMRO Acct: 724923.1
Mortgage Loan Characteristics

Distribution of DSCR (PFY)

Debt Service Coverage Ratio	# of Loans	Scheduled Balance	% of Balance	WAMM	WAC	PFY DSCR
1.000 1.125	0	0	0.00%	0	0.00%	0.00
1.126 1.250	0	0	0.00%	0	0.00%	0.00
1.251 1.375	0	0	0.00%	0	0.00%	0.00
1.376 1.500	0	0	0.00%	0	0.00%	0.00
1.501 1.625	0	0	0.00%	0	0.00%	0.00
1.626 1.750	0	0	0.00%	0	0.00%	0.00
1.751 1.875	0	0	0.00%	0	0.00%	0.00
1.876 2.000	0	0	0.00%	0	0.00%	0.00
2.001 2.125	0	0	0.00%	0	0.00%	0.00
2.126 2.250	0	0	0.00%	0	0.00%	0.00
2.251 2.375	0	0	0.00%	0	0.00%	0.00
2.376 2.500	0	0	0.00%	0	0.00%	0.00
2.501 2.625	0	0	0.00%	0	0.00%	0.00
2.626 2.750	0	0	0.00%	0	0.00%	0.00
2.751 & Above	0	0	0.00%	0	0.00%	0.00
Unknown	318	4,754,352,626	100.00%	107	5.73%	0.00
	318	4,754,352,626	100.00%			

Maximum DSCR 0.000

Minimum DSCR 0.000

Distribution of DSCR (Cutoff)

Debt Service Coverage Ratio	# of Loans	Scheduled Balance	% of Balance	WAMM	WAC	PFY DSCR
1.000 1.125	16	143,662,834	3.02%	104	5.73%	0.00
1.126 1.250	41	671,267,767	14.12%	114	5.78%	0.00
1.251 1.375	40	688,200,842	14.48%	103	5.64%	0.00
1.376 1.500	46	917,525,272	19.30%	112	5.72%	0.00
1.501 1.625	25	323,455,327	6.80%	92	5.64%	0.00
1.626 1.750	11	130,418,546	2.74%	113	5.93%	0.00
1.751 1.875	12	349,824,231	7.36%	86	5.58%	0.00
1.876 2.000	8	96,627,474	2.03%	115	5.78%	0.00
2.001 2.125	5	60,336,528	1.27%	82	5.74%	0.00
2.126 2.250	3	48,234,270	1.01%	115	5.67%	0.00
2.251 2.375	3	12,343,269	0.26%	116	5.83%	0.00
2.376 2.500	2	36,850,000	0.78%	116	5.54%	0.00
2.501 2.625	2	16,341,784	0.34%	85	5.25%	0.00
2.626 2.750	2	12,500,000	0.26%	115	5.49%	0.00
2.751 & Above	1	1,419,427	0.03%	116	5.72%	0.00
Unknown	101	1,245,345,057	26.19%	111	5.83%	0.00
	318	4,754,352,626	100.00%			

Maximum DSCR 5.450

Minimum DSCR 0.140

Geographic Distribution

Geographic Location	# of Loans	Scheduled Balance	% of Balance	WAMM	WAC	PFY DSCR
California	48	879,791,233	18.50%	108	5.68%	0.00
Others	16	796,924,849	16.76%	105	39.62%	0.00
Virginia	20	403,915,354	8.50%	115	5.84%	0.00
Pennsylvania	17	295,857,149	6.22%	105	5.76%	0.00
Illinois	10	257,532,116	5.42%	114	5.85%	0.00
North Carolina	12	190,116,788	4.00%	110	5.64%	0.00
Florida	21	173,685,550	3.65%	107	5.84%	0.00
Maryland	12	154,198,982	3.24%	93	5.90%	0.00
New Jersey	12	152,984,051	3.22%	116	5.79%	0.00
Texas	18	143,562,178	3.02%	114	5.76%	0.00
Georgia	7	137,955,000	2.90%	82	5.70%	0.00
Massachusetts	10	118,834,446	2.50%	104	5.69%	0.00
Oregon	6	108,600,000	2.28%	96	5.90%	0.00
Hawaii	1	100,000,000	2.10%	47	5.60%	0.00
Tennessee	6	79,097,307	1.66%	115	5.78%	0.00
New York	12	78,861,874	1.66%	114	5.72%	0.00
Utah	6	70,120,000	1.47%	115	5.64%	0.00
District of Columbia	3	57,400,000	1.21%	115	5.66%	0.00
Missouri	9	49,502,133	1.04%	116	5.85%	0.00
Michigan	5	48,985,519	1.03%	115	5.76%	0.00
Ohio	5	41,602,529	0.88%	103	5.68%	0.00
Nebraska	2	41,125,000	0.86%	116	6.08%	0.00
Nevada	4	40,751,852	0.86%	116	5.69%	0.00
Arizona	5	38,312,515	0.81%	116	5.72%	0.00
Minnesota	4	37,865,950	0.80%	115	5.66%	0.00
Connecticut	4	33,206,000	0.70%	115	5.75%	0.00
South Carolina	6	30,752,426	0.65%	116	5.72%	0.00
Delaware	6	29,295,000	0.62%	116	5.69%	0.00
Kentucky	7	24,535,592	0.52%	120	5.94%	0.00
Indiana	4	20,704,964	0.44%	116	5.86%	0.00
Arkansas	3	17,856,943	0.38%	115	5.90%	0.00
Rhode Island	1	17,265,000	0.36%	113	5.64%	0.00
Oklahoma	2	13,240,820	0.28%	116	5.81%	0.00
Alabama	2	13,136,643	0.28%	114	5.69%	0.00
Maine	1	10,000,000	0.21%	116	5.67%	0.00
New Hampshire	2	9,520,000	0.20%	116	5.73%	0.00
Mississippi	2	9,263,263	0.19%	91	6.02%	0.00
New Mexico	2	8,700,000	0.18%	116	5.87%	0.00
Colorado	2	8,500,000	0.18%	116	5.79%	0.00
Iowa	1	4,800,000	0.10%	115	5.83%	0.00
Kansas	1	4,279,578	0.09%	115	5.79%	0.00
Louisiana	1	1,714,022	0.04%	116	6.25%	0.00
	318	4,754,352,626	100.00%			

**Citigroup Commercial Mortgage Securities Inc.
Commercial Mortgage Pass-Through Certificates
Series 2007-C6**

Statement Date: 15-Oct-07
Payment Date: 15-Oct-07
Prior Payment: 12-Sep-07
Next Payment: 13-Nov-07
Record Date: 28-Sep-07

**ABN AMRO Acct: 724923.1
Mortgage Loan Characteristics**

Distribution of Property Types

Property Types	# of Loans	Scheduled Balance	% of Balance	WAMM	WAC	PFY DSCR
Retail	110	1,771,471,888	37.26%	112	5.69%	0.00
Office	73	1,236,335,820	26.00%	109	5.77%	0.00
Lodging	40	505,657,877	10.64%	113	5.79%	0.00
Multifamily	37	447,186,486	9.41%	111	5.79%	0.00
Industrial	21	374,262,535	7.87%	92	5.65%	0.00
Various	4	251,450,000	5.29%	60	5.59%	0.00
Mixed Use	10	71,929,567	1.51%	112	5.83%	0.00
Manufactured Housing	15	62,060,603	1.31%	108	5.90%	0.00
Self Storage	7	24,997,850	0.53%	116	5.98%	0.00
Other	1	9,000,000	0.19%	115	5.81%	0.00
	318	4,754,352,626	100.00%			

Distribution of Loan Seasoning

Number of Months	# of Loans	Scheduled Balance	% of Balance	WAMM	WAC	PFY DSCR
0 to 2	8	545,446,116	11.47%	111	5.68%	0.00
3 to 4	138	1,880,245,736	39.55%	108	5.78%	0.00
5 to 6	147	1,614,544,731	33.96%	113	5.72%	0.00
7 to 8	15	302,285,968	6.36%	109	5.68%	0.00
9 to 10	1	145,000,000	3.05%	75	5.46%	0.00
11 to 12	3	98,183,187	2.07%	75	5.97%	0.00
13 to 14	2	103,296,887	2.17%	47	5.62%	0.00
15 to 16	0	0	0.00%	0	0.00%	0.00
17 to 18	3	42,950,000	0.90%	95	5.83%	0.00
19 or More	1	22,400,000	0.47%	92	5.52%	0.00
	318	4,754,352,626	100.00%			

Distribution of Amortization Type

Amortization Type	# of Loans	Scheduled Balance	% of Balance	WAMM	WAC	PFY DSCR
Amortizing Balloon	94	540,465,525	11.37%	116	5.89%	0.00
ARD	8	124,000,879	2.61%	115	5.83%	0.00
Full Amortizing	1	1,961,928	0.04%	174	6.76%	0.00
IO Maturity Balloon	70	2,321,427,593	48.83%	103	5.66%	0.00
IO/Amortizing/Balloon	145	1,766,496,701	37.16%	109	5.77%	0.00
	318	4,754,352,626	100.00%			

Distribution of Year Loans Maturing

Year	# of Loans	Scheduled Balance	% of Balance	WAMM	WAC	PFY DSCR
2007	0	0	0.00%	0	0.00%	0.00
2008	0	0	0.00%	0	0.00%	0.00
2009	0	0	0.00%	0	0.00%	0.00
2010	0	0	0.00%	0	0.00%	0.00
2011	2	103,296,887	2.17%	47	5.62%	0.00
2012	12	272,979,616	5.74%	56	5.76%	0.00
2013	1	88,000,000	1.85%	71	5.96%	0.00
2014	9	319,240,000	6.71%	77	5.55%	0.00
2015	1	22,400,000	0.47%	92	5.52%	0.00
2016	4	40,933,187	0.86%	103	5.88%	0.00
2017	284	3,846,238,666	80.90%	115	5.74%	0.00
2018 & Greater	5	61,264,270	1.29%	131	6.06%	0.00
	318	4,754,352,626	100.00%			

**Citigroup Commercial Mortgage Securities Inc.
Commercial Mortgage Pass-Through Certificates
Series 2007-C6**

Statement Date: 15-Oct-07
Payment Date: 15-Oct-07
Prior Payment: 12-Sep-07
Next Payment: 13-Nov-07
Record Date: 28-Sep-07

ABN AMRO Acct: 724923.1

Loan Level Detail

Disclosure Control #	Group	Property Type	Maturity Date	PFY DSCR	Operating Statement Date	Geo. Location	Ending Principal Balance	Note Rate	Scheduled P&I	Prepayment Amount	Prepayment Date	Loan Status Code (1)
1	CCMT07C60001	Retail	5-Jul-17	0.00		XX	442,500,000	5.60%	2,065,000			
2	CCMT07C60001	Industrial	1-Jan-14	0.00		XX	145,000,000	5.46%	660,233			
3	CCMT07C60001	Office	6-Jun-17	0.00		VA	130,000,000	6.00%	650,000			
4	CCMT07C60002	Multifamily	1-Apr-17	0.00		IL	123,150,000	5.91%	606,514			
5	CCMT07C60001	Office	1-Feb-17	0.00		NC	120,300,000	5.57%	558,393			
6	CCMT07C60001	Various	1-Sep-11	0.00		HI	100,000,000	5.60%	466,896			
7	CCMT07C60001	Retail	6-Sep-13	0.00		CA	88,000,000	5.96%	436,847			
8	CCMT07C60001	Office	6-Jun-14	0.00		PA	85,000,000	5.44%	384,979			
9	CCMT07C60001	Lodging	1-Apr-17	0.00		CA	75,000,000	5.40%	337,500			
10	CCMT07C60001	Retail	1-May-17	0.00		NJ	71,000,000	5.60%	331,333			
11	CCMT07C60001	Various	1-Jun-12	0.00		GA	70,000,000	5.53%	322,467			
12	CCMT07C60001	Office	1-Jun-17	0.00		IL	66,250,000	5.68%	313,583			
13	CCMT07C60001	Retail	6-May-17	0.00		CA	64,000,000	5.58%	297,600			
14	CCMT07C60001	Retail	6-Apr-17	0.00		CA	63,000,000	5.43%	285,075			B
15	CCMT07C60001	Retail	1-Jun-17	0.00		PA	59,600,000	5.90%	293,033			
16	CCMT07C60001	Office	6-Jul-12	0.00		MD	57,750,000	6.15%	295,969			
17	CCMT07C60001	Office	1-Jun-17	0.00		VA	56,000,000	5.76%	268,800			
18	CCMT07C60001	Various	1-Jul-12	0.00		XX	49,000,000	5.72%	233,567			
19	CCMT07C60001	Office	1-Jun-17	0.00		VA	47,500,000	5.76%	228,000			
20	CCMT07C60001	Lodging	1-May-17	0.00		VA	46,000,000	5.59%	214,092			
21	CCMT07C60001	Lodging	1-Apr-17	0.00		CA	43,765,694	6.18%	268,916			
22	CCMT07C60001	Office	1-Apr-17	0.00		OR	40,000,000	6.20%	206,667			
23	CCMT07C60001	Office	1-Apr-17	0.00		MA	37,600,000	5.57%	174,527			
* NOI and DSCR, if available and reportable under the terms of the trust agreement, are based on information obtained from the related borrower, and no other party to the agreement shall be held liable for the accuracy or methodology used to determine such figures.												
(1) Legend: A. In Grace Period 1. Delinquent 1 month 3. Delinquent 3+ months 5. Non Performing Matured Balloon 9. REO B. Late Payment but < 1 month delinq 2. Delinquent 2 months 4. Performing Matured Balloon 7. Foreclosure												

**Citigroup Commercial Mortgage Securities Inc.
Commercial Mortgage Pass-Through Certificates
Series 2007-C6**

Statement Date: 15-Oct-07
Payment Date: 15-Oct-07
Prior Payment: 12-Sep-07
Next Payment: 13-Nov-07
Record Date: 28-Sep-07

ABN AMRO Acct: 724923.1

Loan Level Detail

Disclosure Control #	Group	Property Type	Maturity Date	PFY DSCR	Operating Statement Date	Geo. Location	Ending Principal Balance	Note Rate	Scheduled P&I	Prepayment Amount	Prepayment Date	Loan Status Code (1)
24	CCMT07C60001	Retail	6-Jun-17	0.00		CA	37,400,000	5.82%	181,390			
25	CCMT07C60001	Industrial	1-Mar-17	0.00		CA	37,220,000	5.42%	168,110			
26	CCMT07C60002	Multifamily	1-Jun-17	0.00		XX	37,000,000	5.87%	180,992			
27	CCMT07C60001	Retail	6-Jun-17	0.00		PA	36,504,000	6.15%	187,205			
28	CCMT07C60001	Industrial	1-Jul-12	0.00		OR	35,000,000	5.72%	166,833			
29	CCMT07C60001	Lodging	1-May-17	0.00		DC	34,000,000	5.61%	158,808			
30	CCMT07C60001	Various	1-Jun-17	0.00		TN	32,450,000	5.52%	149,270			
31	CCMT07C60001	Retail	6-May-17	0.00		CA	31,600,000	5.56%	146,413			B
32	CCMT07C60001	Retail	6-Apr-17	0.00		WA	30,350,000	5.52%	139,610			
33	CCMT07C60001	Office	1-May-17	0.00		CA	29,000,000	5.50%	132,917			
34	CCMT07C60001	Retail	6-Jun-17	0.00		MO	28,560,000	5.92%	140,896			
35	CCMT07C60001	Retail	11-Apr-16	0.00		CA	28,500,000	5.82%	138,106			
36	CCMT07C60001	Industrial	1-Jun-17	0.00		CA	27,146,200	5.84%	160,585			
37	CCMT07C60001	Office	6-Apr-17	0.00		GA	26,945,000	6.02%	135,062			
38	CCMT07C60002	Multifamily	6-Apr-17	0.00		TX	26,775,000	5.80%	129,413			B
39	CCMT07C60002	Multifamily	1-Jul-17	0.00		TX	24,700,000	5.65%	116,296			
40	CCMT07C60001	Retail	6-May-17	0.00		WA	23,266,822	5.70%	135,698			
41	CCMT07C60001	Office	6-Jan-14	0.00		MA	23,050,000	5.72%	109,833			
42	CCMT07C60001	Retail	1-May-17	0.00		FL	22,700,000	5.62%	106,312			
43	CCMT07C60002	Multifamily	11-Jun-15	0.00		CA	22,400,000	5.52%	103,040			
44	CCMT07C60001	Retail	1-May-17	0.00		IL	21,000,000	5.61%	98,175			
45	CCMT07C60001	Office	6-Jun-37	0.00		NE	20,794,000	6.08%	105,391			
46	CCMT07C60001	Retail	6-Apr-17	0.00		VA	20,720,000	5.88%	101,528			B
* NOI and DSCR, if available and reportable under the terms of the trust agreement, are based on information obtained from the related borrower, and no other party to the agreement shall be held liable for the accuracy or methodology used to determine such figures.												
(1) Legend: A. In Grace Period 1. Delinquent 1 month 3. Delinquent 3+ months 5. Non Performing Matured Balloon 9. REO B. Late Payment but < 1 month delinq 2. Delinquent 2 months 4. Performing Matured Balloon 7. Foreclosure												

**Citigroup Commercial Mortgage Securities Inc.
Commercial Mortgage Pass-Through Certificates
Series 2007-C6**

Statement Date: 15-Oct-07
Payment Date: 15-Oct-07
Prior Payment: 12-Sep-07
Next Payment: 13-Nov-07
Record Date: 28-Sep-07

ABN AMRO Acct: 724923.1

Loan Level Detail

Disclosure Control #	Group	Property Type	Maturity Date	PFY DSCR	Operating Statement Date	Geo. Location	Ending Principal Balance	Note Rate	Scheduled P&I	Prepayment Amount	Prepayment Date	Loan Status Code (1)
47	CCMT07C60001	Office	6-Jun-37	0.00		NE	20,331,000	6.08%	103,044			
48	CCMT07C60001	Retail	1-Jun-14	0.00		CA	20,200,000	5.70%	95,950			
49	CCMT07C60001	Retail	6-Mar-17	0.00		NY	20,000,000	5.68%	94,667			B
50	CCMT07C60001	Industrial	1-Jul-17	0.00		IL	20,000,000	6.46%	107,667			
51	CCMT07C60001	Lodging	1-Apr-17	0.00		MI	20,000,000	5.75%	95,833			
52	CCMT07C60001	Lodging	6-Apr-17	0.00		OR	19,750,000	5.73%	94,306			
53	CCMT07C60002	Multifamily	1-Mar-17	0.00		PA	19,200,000	5.98%	95,680			
54	CCMT07C60001	Retail	6-May-17	0.00		CA	18,600,000	5.46%	84,630			B
55	CCMT07C60001	Lodging	6-Jun-17	0.00		FL	17,635,000	6.14%	90,174			
56	CCMT07C60001	Lodging	1-Apr-17	0.00		DC	17,400,000	5.81%	84,245			
57	CCMT07C60001	Office	1-Feb-17	0.00		TN	17,300,000	6.10%	87,942			
58	CCMT07C60001	Retail	6-Mar-17	0.00		RI	17,265,000	5.64%	81,203			
59	CCMT07C60001	Lodging	6-Jun-17	0.00		GA	17,250,000	5.98%	85,963			
60	CCMT07C60001	Industrial	6-May-17	0.00		PA	17,000,000	5.77%	81,742			
61	CCMT07C60001	Retail	6-May-17	0.00		VA	17,000,000	5.82%	82,450			
62	CCMT07C60001	Mixed Use	6-May-17	0.00		CA	16,950,000	5.40%	76,275			
63	CCMT07C60001	Retail	1-Apr-17	0.00		TX	16,800,000	5.58%	78,120			
64	CCMT07C60001	Office	6-Apr-17	0.00		MD	16,500,000	5.56%	76,450			B
65	CCMT07C60002	Multifamily	6-Apr-17	0.00		UT	16,000,000	5.65%	75,367			
66	CCMT07C60001	Retail	1-Jun-17	0.00		MN	16,000,000	5.55%	74,000			
67	CCMT07C60001	Office	1-May-17	0.00		MN	15,922,720	5.71%	92,965			
68	CCMT07C60001	Retail	1-Jun-17	0.00		UT	15,650,000	5.61%	73,164			
69	CCMT07C60001	Retail	6-Mar-17	0.00		CA	15,400,000	5.65%	72,560			
* NOI and DSCR, if available and reportable under the terms of the trust agreement, are based on information obtained from the related borrower, and no other party to the agreement shall be held liable for the accuracy or methodology used to determine such figures.												
(1) Legend: A. In Grace Period 1. Delinquent 1 month 3. Delinquent 3+ months 5. Non Performing Matured Balloon 9. REO B. Late Payment but < 1 month delinq 2. Delinquent 2 months 4. Performing Matured Balloon 7. Foreclosure												

**Citigroup Commercial Mortgage Securities Inc.
Commercial Mortgage Pass-Through Certificates
Series 2007-C6**

Statement Date: 15-Oct-07
Payment Date: 15-Oct-07
Prior Payment: 12-Sep-07
Next Payment: 13-Nov-07
Record Date: 28-Sep-07

ABN AMRO Acct: 724923.1

Loan Level Detail

Disclosure Control #	Group	Property Type	Maturity Date	PFY DSCR	Operating Statement Date	Geo. Location	Ending Principal Balance	Note Rate	Scheduled P&I	Prepayment Amount	Prepayment Date	Loan Status Code (1)
70	CCMT07C60001	Office	1-Apr-17	0.00		MD	15,200,000	5.68%	71,947			B
71	CCMT07C60001	Retail	1-Jun-17	0.00		CA	15,100,000	5.45%	68,579			
72	CCMT07C60001	Lodging	6-Jun-17	0.00		FL	15,006,700	6.17%	91,945			
73	CCMT07C60001	Retail	6-Jul-17	0.00		WA	15,000,000	5.75%	71,875			
74	CCMT07C60001	Office	6-Feb-17	0.00		UT	14,420,000	5.71%	68,555			
75	CCMT07C60001	Retail	1-May-17	0.00		PA	14,300,000	5.53%	65,899			
76	CCMT07C60001	Retail	1-Apr-14	0.00		CA	14,200,000	5.94%	70,290			
77	CCMT07C60001	Office	1-May-17	0.00		CA	14,120,000	5.41%	63,658			B
78	CCMT07C60002	Manufactured Housing	1-Jul-17	0.00		NJ	14,100,000	6.01%	70,618			
79	CCMT07C60001	Lodging	1-Jun-17	0.00		FL	14,000,000	5.55%	64,750			
80	CCMT07C60001	Office	1-May-17	0.00		AR	13,650,000	5.80%	65,975			
81	CCMT07C60001	Retail	6-Apr-17	0.00		MD	13,500,000	5.98%	67,275			
82	CCMT07C60001	Retail	1-May-17	0.00		PA	13,500,000	5.77%	64,913			
83	CCMT07C60002	Multifamily	6-Mar-17	0.00		OH	13,400,000	5.78%	64,543			B
84	CCMT07C60001	Multifamily	1-May-17	0.00		AZ	13,300,000	5.53%	61,291			B
85	CCMT07C60001	Lodging	6-Apr-17	0.00		CA	13,173,074	5.79%	77,660			B
86	CCMT07C60001	Mixed Use	1-May-17	0.00		FL	13,176,000	5.88%	64,562			
87	CCMT07C60001	Office	6-Apr-17	0.00		CA	12,700,000	5.56%	58,790			
88	CCMT07C60001	Retail	1-Jun-12	0.00		FL	12,700,000	5.99%	63,394			
89	CCMT07C60001	Mixed Use	1-Jun-17	0.00		CA	12,700,000	6.15%	65,088			
90	CCMT07C60001	Retail	1-Jun-17	0.00		UT	12,700,000	5.61%	59,373			
91	CCMT07C60001	Office	1-Jul-17	0.00		CA	12,465,246	5.82%	73,503			
92	CCMT07C60001	Office	11-Mar-14	0.00		WA	12,200,000	5.89%	59,897			B
* NOI and DSCR, if available and reportable under the terms of the trust agreement, are based on information obtained from the related borrower, and no other party to the agreement shall be held liable for the accuracy or methodology used to determine such figures.												
(1) Legend: A. In Grace Period 1. Delinquent 1 month 3. Delinquent 3+ months 5. Non Performing Matured Balloon 9. REO B. Late Payment but < 1 month delinq 2. Delinquent 2 months 4. Performing Matured Balloon 7. Foreclosure												

**Citigroup Commercial Mortgage Securities Inc.
Commercial Mortgage Pass-Through Certificates
Series 2007-C6**

Statement Date: 15-Oct-07
Payment Date: 15-Oct-07
Prior Payment: 12-Sep-07
Next Payment: 13-Nov-07
Record Date: 28-Sep-07

ABN AMRO Acct: 724923.1

Loan Level Detail

Disclosure Control #	Group	Property Type	Maturity Date	PFY DSCR	Operating Statement Date	Geo. Location	Ending Principal Balance	Note Rate	Scheduled P&I	Prepayment Amount	Prepayment Date	Loan Status Code (1)
93	CCMT07C60001	Retail	1-May-17	0.00		NC	12,080,000	5.79%	58,286			
94	CCMT07C60001	Office	1-Jun-17	0.00		NV	12,000,000	5.62%	56,200			
95	CCMT07C60001	Office	1-Feb-17	0.00		TN	12,000,000	5.88%	58,820			
96	CCMT07C60001	Industrial	1-Jun-17	0.00		NJ	11,954,491	5.86%	70,870			
97	CCMT07C60001	Office	1-Jun-17	0.00		NV	11,600,000	5.71%	55,197			
98	CCMT07C60001	Retail	6-Apr-22	0.00		NJ	11,238,428	6.08%	68,313			
99	CCMT07C60001	Office	6-Jun-17	0.00		TN	11,250,000	5.81%	54,469			
100	CCMT07C60001	Office	6-Jun-17	0.00		MI	11,000,000	5.70%	52,250			
101	CCMT07C60001	Retail	1-May-17	0.00		TX	11,000,000	5.76%	52,800			
102	CCMT07C60001	Office	6-Jun-17	0.00		CA	10,956,228	5.64%	63,426			
103	CCMT07C60001	Lodging	6-May-17	0.00		VA	10,948,986	5.89%	65,175			
104	CCMT07C60002	Multifamily	6-Mar-17	0.00		PA	10,800,000	5.89%	53,010			
105	CCMT07C60001	Retail	1-May-17	0.00		FL	10,800,000	5.48%	49,320			
106	CCMT07C60001	Office	6-May-17	0.00		CA	10,699,004	5.79%	63,008			
107	CCMT07C60001	Retail	6-Jun-17	0.00		NY	10,700,000	5.54%	49,398			
108	CCMT07C60001	Retail	6-Feb-17	0.00		MD	10,700,000	5.63%	50,201			
109	CCMT07C60001	Retail	6-Feb-17	0.00		CA	10,540,000	5.82%	51,119			B
110	CCMT07C60001	Lodging	1-Jul-17	0.00		VA	10,470,807	5.82%	61,743			
111	CCMT07C60001	Office	6-Apr-17	0.00		VA	10,150,000	5.56%	47,028			B
112	CCMT07C60001	Office	6-Jul-17	0.00		OH	10,000,000	5.98%	49,792			
113	CCMT07C60001	Retail	1-May-17	0.00		MA	10,000,000	5.46%	45,500			
114	CCMT07C60001	Retail	1-Jun-17	0.00		CA	10,000,000	5.55%	46,250			
115	CCMT07C60001	Industrial	1-May-17	0.00		CA	10,000,000	5.62%	46,833			
* NOI and DSCR, if available and reportable under the terms of the trust agreement, are based on information obtained from the related borrower, and no other party to the agreement shall be held liable for the accuracy or methodology used to determine such figures.												
(1) Legend: A. In Grace Period 1. Delinquent 1 month 3. Delinquent 3+ months 5. Non Performing Matured Balloon 9. REO B. Late Payment but < 1 month delinq 2. Delinquent 2 months 4. Performing Matured Balloon 7. Foreclosure												

**Citigroup Commercial Mortgage Securities Inc.
Commercial Mortgage Pass-Through Certificates
Series 2007-C6**

Statement Date: 15-Oct-07
Payment Date: 15-Oct-07
Prior Payment: 12-Sep-07
Next Payment: 13-Nov-07
Record Date: 28-Sep-07

ABN AMRO Acct: 724923.1

Loan Level Detail

Disclosure Control #	Group	Property Type	Maturity Date	PFY DSCR	Operating Statement Date	Geo. Location	Ending Principal Balance	Note Rate	Scheduled P&I	Prepayment Amount	Prepayment Date	Loan Status Code (1)
116	CCMT07C60001	Retail	1-Jun-17	0.00		ME	10,000,000	5.67%	47,250			
117	CCMT07C60002	Multifamily	6-Apr-17	0.00		MA	9,940,020	5.64%	57,660			
118	CCMT07C60001	Office	1-Jun-17	0.00		CT	9,836,000	6.03%	49,426			
119	CCMT07C60002	Multifamily	1-Apr-17	0.00		AL	9,800,000	5.63%	45,978			
120	CCMT07C60002	Multifamily	1-May-12	0.00		NC	9,750,000	5.64%	45,825			
121	CCMT07C60001	Office	6-Apr-17	0.00		VA	9,625,000	5.56%	44,596			B
122	CCMT07C60001	Lodging	1-Apr-17	0.00		FL	9,600,000	5.75%	46,000			
123	CCMT07C60001	Office	6-Mar-17	0.00		MA	9,500,000	5.87%	46,471			
124	CCMT07C60001	Industrial	1-Jun-17	0.00		PA	9,500,000	5.99%	47,395			
125	CCMT07C60001	Office	6-Jun-17	0.00		NV	9,390,000	5.77%	45,127			
126	CCMT07C60001	Office	6-May-17	0.00		OK	9,355,879	5.84%	55,376			
127	CCMT07C60001	Retail	6-May-17	0.00		CA	9,200,000	5.78%	44,313			
128	CCMT07C60001	Retail	6-Apr-17	0.00		NC	9,200,000	5.64%	43,240			B
129	CCMT07C60001	Office	6-May-17	0.00		CT	9,000,000	5.46%	40,950			
130	CCMT07C60001	Retail	6-Mar-17	0.00		NY	9,000,000	5.49%	41,138			
131	CCMT07C60001	Other	6-May-17	0.00		MD	9,000,000	5.81%	43,538			
132	CCMT07C60001	Retail	6-Jun-17	0.00		SC	9,000,000	5.49%	41,175			
133	CCMT07C60001	Office	1-May-17	0.00		IN	9,000,000	5.64%	42,300			
134	CCMT07C60002	Manufactured Housing	1-Jun-14	0.00		FL	8,750,000	5.80%	42,292			
135	CCMT07C60001	Retail	1-Jun-17	0.00		PA	8,700,000	5.77%	41,833			
136	CCMT07C60001	Retail	1-Apr-17	0.00		MI	8,600,000	5.80%	41,567			
137	CCMT07C60002	Multifamily	6-Feb-17	0.00		CA	8,527,471	5.60%	49,349			
138	CCMT07C60001	Office	6-Apr-17	0.00		CA	8,500,000	5.61%	39,738			
* NOI and DSCR, if available and reportable under the terms of the trust agreement, are based on information obtained from the related borrower, and no other party to the agreement shall be held liable for the accuracy or methodology used to determine such figures.												
(1) Legend: A. In Grace Period 1. Delinquent 1 month 3. Delinquent 3+ months 5. Non Performing Matured Balloon 9. REO B. Late Payment but < 1 month delinq 2. Delinquent 2 months 4. Performing Matured Balloon 7. Foreclosure												

**Citigroup Commercial Mortgage Securities Inc.
Commercial Mortgage Pass-Through Certificates
Series 2007-C6**

Statement Date: 15-Oct-07
Payment Date: 15-Oct-07
Prior Payment: 12-Sep-07
Next Payment: 13-Nov-07
Record Date: 28-Sep-07

ABN AMRO Acct: 724923.1

Loan Level Detail

Disclosure Control #	Group	Property Type	Maturity Date	PFY DSCR	Operating Statement Date	Geo. Location	Ending Principal Balance	Note Rate	Scheduled P&I	Prepayment Amount	Prepayment Date	Loan Status Code (1)
139	CCMT07C60001	Office	1-May-17	0.00		WA	8,500,000	5.74%	40,658			B
140	CCMT07C60001	Office	1-Jun-17	0.00		MA	8,500,000	5.68%	40,233			
141	CCMT07C60001	Retail	1-May-12	0.00		OH	8,389,593	5.02%	35,096			
142	CCMT07C60001	Retail	6-Apr-17	0.00		CT	8,370,000	5.55%	38,676			
143	CCMT07C60001	Lodging	6-Jun-17	0.00		NC	8,267,894	5.77%	48,542			
144	CCMT07C60001	Industrial	1-Jun-12	0.00		GA	8,250,000	5.53%	38,005			
145	CCMT07C60001	Retail	6-May-17	0.00		NY	8,200,000	5.64%	38,513			
146	CCMT07C60001	Self Storage	1-Jun-17	0.00		CA	8,153,000	5.90%	40,086			
147	CCMT07C60001	Retail	6-Apr-17	0.00		WA	8,100,000	5.64%	38,070			
148	CCMT07C60001	Lodging	6-Apr-12	0.00		NJ	8,100,000	5.80%	39,150			
149	CCMT07C60001	Retail	6-Jun-17	0.00		MD	8,091,000	5.98%	40,320			B
150	CCMT07C60002	Multifamily	6-Mar-17	0.00		TX	8,070,000	5.23%	35,138			
151	CCMT07C60001	Lodging	6-Apr-17	0.00		VA	8,028,297	5.93%	51,817			
152	CCMT07C60002	Multifamily	6-Mar-17	0.00		PA	8,000,000	5.73%	38,200			
153	CCMT07C60001	Office	6-Jun-17	0.00		NH	8,000,000	5.73%	38,173			
154	CCMT07C60001	Lodging	6-Jun-17	0.00		FL	7,955,245	5.88%	50,959			
155	CCMT07C60001	Industrial	1-Jun-17	0.00		MA	7,952,191	5.49%	49,079			
156	CCMT07C60001	Industrial	1-Jun-17	0.00		OH	7,920,000	5.75%	37,950			
157	CCMT07C60001	Office	1-Jun-17	0.00		CA	7,900,000	5.66%	37,262			
158	CCMT07C60001	Lodging	6-Jun-17	0.00		NJ	7,835,000	6.14%	40,063			
159	CCMT07C60001	Lodging	1-Jun-17	0.00		NC	7,809,939	5.81%	46,051			
160	CCMT07C60002	Multifamily	1-Jun-17	0.00		DE	7,825,000	5.60%	36,517			
161	CCMT07C60001	Office	6-May-17	0.00		NV	7,761,852	5.65%	45,044			
* NOI and DSCR, if available and reportable under the terms of the trust agreement, are based on information obtained from the related borrower, and no other party to the agreement shall be held liable for the accuracy or methodology used to determine such figures.												
(1) Legend:	A. In Grace Period B. Late Payment but < 1 month delinq	1. Delinquent 1 month 2. Delinquent 2 months	3. Delinquent 3+ months 4. Performing Matured Balloon				5. Non Performing Matured Balloon 7. Foreclosure			9. REO		

**Citigroup Commercial Mortgage Securities Inc.
Commercial Mortgage Pass-Through Certificates
Series 2007-C6**

Statement Date: 15-Oct-07
Payment Date: 15-Oct-07
Prior Payment: 12-Sep-07
Next Payment: 13-Nov-07
Record Date: 28-Sep-07

ABN AMRO Acct: 724923.1

Loan Level Detail

Disclosure Control #	Group	Property Type	Maturity Date	PFY DSCR	Operating Statement Date	Geo. Location	Ending Principal Balance	Note Rate	Scheduled P&I	Prepayment Amount	Prepayment Date	Loan Status Code (1)
162	CCMT07C60001	Retail	6-May-17	0.00		NC	7,663,000	5.73%	36,559			
163	CCMT07C60001	Office	1-Apr-17	0.00		NY	7,600,000	5.61%	35,530			
164	CCMT07C60001	Retail	6-Jun-17	0.00		AZ	7,560,000	5.65%	35,595			
165	CCMT07C60001	Retail	6-Apr-17	0.00		CA	7,500,000	5.60%	34,969			
166	CCMT07C60001	Retail	1-Jul-17	0.00		DE	7,450,000	5.65%	35,077			
167	CCMT07C60002	Manufactured Housing	6-Apr-17	0.00		WA	7,400,000	5.80%	35,779			B
168	CCMT07C60001	Office	1-May-17	0.00		GA	7,400,000	5.56%	34,287			
169	CCMT07C60001	Office	6-Feb-17	0.00		CA	7,350,000	5.80%	35,525			
170	CCMT07C60001	Industrial	1-Jun-17	0.00		CA	7,250,000	5.64%	34,075			
171	CCMT07C60001	Multifamily	6-May-17	0.00		CA	7,200,000	5.54%	33,258			
172	CCMT07C60001	Retail	6-Mar-17	0.00		TX	7,200,000	5.47%	32,820			
173	CCMT07C60001	Office	1-Jun-17	0.00		NJ	7,000,000	6.21%	36,225			B
174	CCMT07C60001	Retail	1-Dec-18	0.00		IL	6,938,914	5.69%	48,906			
175	CCMT07C60001	Lodging	6-Jul-17	0.00		VA	6,833,432	6.41%	42,870			
176	CCMT07C60001	Lodging	1-Jun-17	0.00		VA	6,710,931	5.68%	42,180			
177	CCMT07C60001	Office	6-Jun-17	0.00		GA	6,695,000	5.94%	33,151			
178	CCMT07C60001	Office	1-Jun-17	0.00		SC	6,680,000	5.92%	32,955			
179	CCMT07C60001	Retail	1-May-17	0.00		CA	6,650,000	5.81%	32,197			B
180	CCMT07C60001	Mixed Use	1-May-14	0.00		FL	6,640,000	6.00%	33,200			
181	CCMT07C60002	Multifamily	1-May-17	0.00		WI	6,635,000	5.84%	32,290			
182	CCMT07C60001	Retail	6-Feb-17	0.00		MD	6,446,469	5.72%	37,788			
183	CCMT07C60001	Retail	1-Jun-17	0.00		CA	6,351,000	6.00%	31,755			
184	CCMT07C60002	Multifamily	1-Oct-16	0.00		TX	6,328,099	6.08%	38,701			
* NOI and DSCR, if available and reportable under the terms of the trust agreement, are based on information obtained from the related borrower, and no other party to the agreement shall be held liable for the accuracy or methodology used to determine such figures.												
(1) Legend: A. In Grace Period 1. Delinquent 1 month 3. Delinquent 3+ months 5. Non Performing Matured Balloon 9. REO B. Late Payment but < 1 month delinq 2. Delinquent 2 months 4. Performing Matured Balloon 7. Foreclosure												

**Citigroup Commercial Mortgage Securities Inc.
Commercial Mortgage Pass-Through Certificates
Series 2007-C6**

Statement Date: 15-Oct-07
Payment Date: 15-Oct-07
Prior Payment: 12-Sep-07
Next Payment: 13-Nov-07
Record Date: 28-Sep-07

ABN AMRO Acct: 724923.1

Loan Level Detail

Disclosure Control #	Group	Property Type	Maturity Date	PFY DSCR	Operating Statement Date	Geo. Location	Ending Principal Balance	Note Rate	Scheduled P&I	Prepayment Amount	Prepayment Date	Loan Status Code (1)	
185	CCMT07C60001	Mixed Use	6-Apr-17	0.00		TX	6,200,000	5.52%	28,494			B	
186	CCMT07C60002	Multifamily	1-Jun-17	0.00		CO	6,200,000	5.75%	29,708				
187	CCMT07C60001	Self Storage	1-Jul-17	0.00		AZ	6,180,088	5.90%	36,757				
188	CCMT07C60002	Manufactured Housing	1-May-17	0.00		CA	6,150,000	5.61%	28,751				
189	CCMT07C60001	Retail	6-Feb-17	0.00		NJ	6,072,029	5.96%	36,535				
190	CCMT07C60001	Retail	6-Apr-17	0.00		OR	6,000,000	5.80%	29,000				
191	CCMT07C60001	Lodging	6-Feb-17	0.00		CT	6,000,000	6.03%	30,150				
192	CCMT07C60001	Retail	1-Jun-17	0.00		DC	6,000,000	5.54%	27,700				
193	CCMT07C60001	Lodging	1-Oct-12	0.00		MA	6,000,000	6.23%	31,150				
194	CCMT07C60001	Retail	1-Jun-17	0.00		UT	6,000,000	5.61%	28,050				
195	CCMT07C60001	Lodging	6-Jun-17	0.00		MS	5,966,376	5.87%	38,183				
196	CCMT07C60001	Retail	1-May-17	0.00		AZ	5,972,427	5.93%	35,703				
197	CCMT07C60001	Lodging	6-May-17	0.00		MD	5,972,238	5.90%	35,588				
198	CCMT07C60001	Retail	6-May-17	0.00		FL	5,970,760	5.67%	34,710				
199	CCMT07C60001	Retail	1-Jul-17	0.00		IN	5,885,537	6.35%	36,712				
200	CCMT07C60001	Lodging	1-Jun-17	0.00		TX	5,800,000	6.17%	29,822				
201	CCMT07C60001	Retail	1-Jun-17	0.00		MI	5,760,000	5.79%	27,792				
202	CCMT07C60001	Industrial	1-May-12	0.00		IL	5,750,000	5.67%	27,169				
203	CCMT07C60001	Industrial	1-May-17	0.00		IL	5,650,000	5.69%	26,790				
204	CCMT07C60001	Office	1-Jul-17	0.00		NJ	5,584,104	5.73%	32,609				
205	CCMT07C60001	Industrial	1-May-17	0.00		CA	5,500,000	5.79%	26,538				
206	CCMT07C60002	Multifamily	1-Jun-17	0.00		KY	5,350,000	5.87%	26,170				
207	CCMT07C60001	Retail	1-Jun-17	0.00		UT	5,350,000	5.61%	25,011				
* NOI and DSCR, if available and reportable under the terms of the trust agreement, are based on information obtained from the related borrower, and no other party to the agreement shall be held liable for the accuracy or methodology used to determine such figures.													
(1) Legend:	A. In Grace Period B. Late Payment but < 1 month delinq	1. Delinquent 1 month 2. Delinquent 2 months	3. Delinquent 3+ months 4. Performing Matured Balloon	5. Non Performing Matured Balloon 7. Foreclosure	9. REO								

**Citigroup Commercial Mortgage Securities Inc.
Commercial Mortgage Pass-Through Certificates
Series 2007-C6**

Statement Date: 15-Oct-07
Payment Date: 15-Oct-07
Prior Payment: 12-Sep-07
Next Payment: 13-Nov-07
Record Date: 28-Sep-07

ABN AMRO Acct: 724923.1

Loan Level Detail

Disclosure Control #	Group	Property Type	Maturity Date	PFY DSCR	Operating Statement Date	Geo. Location	Ending Principal Balance	Note Rate	Scheduled P&I	Prepayment Amount	Prepayment Date	Loan Status Code (1)
208	CCMT07C60001	Office	1-Jul-17	0.00		NJ	5,350,000	5.67%	25,279			
209	CCMT07C60001	Retail	1-Jun-17	0.00		AZ	5,300,000	5.85%	25,838			
210	CCMT07C60001	Lodging	1-May-17	0.00		SC	5,259,289	5.69%	37,148			
211	CCMT07C60001	Office	1-May-17	0.00		KY	5,274,516	5.73%	30,862			
212	CCMT07C60001	Retail	6-Apr-17	0.00		FL	5,260,000	5.70%	24,994			
213	CCMT07C60001	Lodging	1-May-17	0.00		TX	5,225,597	5.88%	31,073			
214	CCMT07C60001	Office	1-May-17	0.00		FL	5,144,000	5.72%	24,520			
215	CCMT07C60001	Retail	6-Mar-17	0.00		NY	5,099,432	5.86%	32,733			
216	CCMT07C60001	Lodging	1-Jun-17	0.00		KY	5,081,166	5.98%	30,512			
217	CCMT07C60001	Industrial	6-Jun-17	0.00		NM	5,000,000	5.81%	24,208			
218	CCMT07C60001	Lodging	1-May-17	0.00		FL	5,000,000	5.53%	23,042			B
219	CCMT07C60001	Retail	1-May-17	0.00		WA	4,966,026	5.99%	32,185			B
220	CCMT07C60002	Multifamily	1-May-17	0.00		NY	4,900,000	6.05%	24,704			
221	CCMT07C60001	Office	1-Apr-17	0.00		VA	4,900,000	6.46%	26,378			
222	CCMT07C60001	Retail	6-Apr-17	0.00		MO	4,850,000	5.67%	22,916			
223	CCMT07C60002	Multifamily	1-May-17	0.00		IA	4,800,000	5.83%	23,320			
224	CCMT07C60002	Multifamily	1-May-17	0.00		NY	4,700,000	6.05%	23,696			
225	CCMT07C60001	Office	6-Jul-17	0.00		MD	4,586,333	5.53%	26,205			
226	CCMT07C60001	Lodging	1-May-17	0.00		NC	4,578,227	5.80%	26,991			
227	CCMT07C60001	Lodging	6-May-17	0.00		OR	4,550,000	5.63%	21,347			
228	CCMT07C60001	Office	6-Apr-17	0.00		MN	4,500,000	5.80%	21,750			
230	CCMT07C60001	Office	6-Jul-17	0.00		VA	4,387,148	5.61%	25,273			
231	CCMT07C60001	Office	6-Jul-17	0.00		TX	4,389,203	6.35%	27,367			
* NOI and DSCR, if available and reportable under the terms of the trust agreement, are based on information obtained from the related borrower, and no other party to the agreement shall be held liable for the accuracy or methodology used to determine such figures.												
(1) Legend: A. In Grace Period 1. Delinquent 1 month 3. Delinquent 3+ months 5. Non Performing Matured Balloon 9. REO B. Late Payment but < 1 month delinq 2. Delinquent 2 months 4. Performing Matured Balloon 7. Foreclosure												

**Citigroup Commercial Mortgage Securities Inc.
Commercial Mortgage Pass-Through Certificates
Series 2007-C6**

Statement Date: 15-Oct-07
Payment Date: 15-Oct-07
Prior Payment: 12-Sep-07
Next Payment: 13-Nov-07
Record Date: 28-Sep-07

ABN AMRO Acct: 724923.1

Loan Level Detail

Disclosure Control #	Group	Property Type	Maturity Date	PFY DSCR	Operating Statement Date	Geo. Location	Ending Principal Balance	Note Rate	Scheduled P&I	Prepayment Amount	Prepayment Date	Loan Status Code (1)
232	CCMT07C60001	Lodging	1-May-17	0.00		IN	4,400,000	5.69%	20,863			
233	CCMT07C60002	Multifamily	1-Jun-17	0.00		TN	4,383,787	5.99%	26,352			B
234	CCMT07C60002	Multifamily	1-May-17	0.00		NY	4,280,732	6.04%	25,891			B
235	CCMT07C60001	Lodging	6-May-17	0.00		KS	4,279,578	5.79%	25,189			
236	CCMT07C60001	Office	1-May-14	0.00		VA	4,200,000	5.50%	19,250			
237	CCMT07C60001	Retail	1-Jun-17	0.00		CA	4,100,000	5.71%	19,509			
238	CCMT07C60001	Retail	1-Jun-17	0.00		NC	4,009,903	5.91%	23,900			
239	CCMT07C60001	Office	1-May-17	0.00		DE	4,000,000	5.87%	19,567			
240	CCMT07C60001	Retail	1-May-17	0.00		IL	3,973,202	6.07%	25,943			
241	CCMT07C60001	Mixed Use	1-Jul-17	0.00		DE	3,900,000	5.65%	18,363			
242	CCMT07C60001	Retail	1-Jul-17	0.00		OK	3,884,941	5.73%	22,687			
243	CCMT07C60001	Retail	1-May-17	0.00		SC	3,881,707	5.84%	22,983			
244	CCMT07C60001	Retail	6-Sep-16	0.00		TX	3,855,088	6.13%	23,704			
245	CCMT07C60002	Multifamily	1-Apr-17	0.00		VA	2,306,648	5.83%	13,657			
246	CCMT07C60002	Multifamily	1-Apr-17	0.00		VA	1,391,943	5.83%	8,241			
247	CCMT07C60001	Retail	1-May-17	0.00		MA	3,700,000	5.72%	17,637			
248	CCMT07C60001	Office	1-Jun-17	0.00		MO	3,700,000	5.77%	17,791			
249	CCMT07C60001	Mixed Use	1-Jun-17	0.00		NM	3,700,000	5.96%	18,377			
250	CCMT07C60001	Lodging	1-May-17	0.00		SC	3,640,057	5.69%	25,711			
251	CCMT07C60001	Mixed Use	6-Mar-17	0.00		MI	3,625,519	5.79%	21,393			B
252	CCMT07C60002	Manufactured Housing	1-Jul-17	0.00		DE	3,600,000	5.75%	17,250			
253	CCMT07C60001	Retail	6-Jun-17	0.00		TX	3,585,829	5.69%	20,872			
254	CCMT07C60001	Retail	1-Jun-17	0.00		NC	3,520,000	5.67%	16,632			
* NOI and DSCR, if available and reportable under the terms of the trust agreement, are based on information obtained from the related borrower, and no other party to the agreement shall be held liable for the accuracy or methodology used to determine such figures.												
(1) Legend: A. In Grace Period 1. Delinquent 1 month 3. Delinquent 3+ months 5. Non Performing Matured Balloon 9. REO B. Late Payment but < 1 month delinq 2. Delinquent 2 months 4. Performing Matured Balloon 7. Foreclosure												

**Citigroup Commercial Mortgage Securities Inc.
Commercial Mortgage Pass-Through Certificates
Series 2007-C6**

Statement Date: 15-Oct-07
Payment Date: 15-Oct-07
Prior Payment: 12-Sep-07
Next Payment: 13-Nov-07
Record Date: 28-Sep-07

ABN AMRO Acct: 724923.1

Loan Level Detail

Disclosure Control #	Group	Property Type	Maturity Date	PFY DSCR	Operating Statement Date	Geo. Location	Ending Principal Balance	Note Rate	Scheduled P&I	Prepayment Amount	Prepayment Date	Loan Status Code (1)
255	CCMT07C60001	Retail	1-May-17	0.00		VA	3,504,299	6.06%	21,240			
256	CCMT07C60001	Retail	1-May-17	0.00		KY	3,483,471	5.81%	20,559			
257	CCMT07C60002	Multifamily	1-May-17	0.00		TX	3,482,443	5.54%	19,961			
258	CCMT07C60001	Retail	6-Apr-17	0.00		CA	3,400,000	5.84%	16,552			
259	CCMT07C60002	Manufactured Housing	1-May-17	0.00		FL	3,400,000	5.99%	16,972			
260	CCMT07C60001	Retail	1-Jun-17	0.00		MD	3,387,162	5.88%	20,123			
261	CCMT07C60001	Lodging	1-May-17	0.00		AL	3,336,643	5.86%	21,362			
262	CCMT07C60001	Retail	6-Apr-17	0.00		OR	3,300,000	5.70%	15,675			
263	CCMT07C60002	Multifamily	1-Sep-11	0.00		MS	3,296,887	6.28%	20,383			
264	CCMT07C60002	Multifamily	1-Jun-17	0.00		VA	3,237,864	5.93%	19,339			
265	CCMT07C60002	Manufactured Housing	1-May-17	0.00		PA	3,175,640	6.02%	19,167			
266	CCMT07C60001	Retail	6-Feb-17	0.00		TX	3,160,000	5.73%	15,089			
267	CCMT07C60001	Self Storage	1-Apr-17	0.00		WA	3,100,000	5.90%	15,242			
268	CCMT07C60001	Lodging	6-May-17	0.00		MD	3,065,780	5.92%	19,746			
269	CCMT07C60002	Multifamily	1-May-17	0.00		IL	3,000,000	5.76%	14,400			B
270	CCMT07C60001	Retail	1-May-17	0.00		CA	2,800,000	5.77%	13,463			
271	CCMT07C60001	Self Storage	1-May-17	0.00		AR	2,787,995	6.23%	17,204			
272	CCMT07C60001	Retail	6-Jun-17	0.00		TX	2,691,761	6.81%	17,620			B
273	CCMT07C60001	Mixed Use	6-Jun-17	0.00		MA	2,592,234	6.90%	17,124			B
274	CCMT07C60001	Retail	1-May-17	0.00		PA	2,550,000	5.95%	12,644			
275	CCMT07C60002	Manufactured Housing	1-Jul-17	0.00		DE	2,520,000	5.75%	12,075			
276	CCMT07C60001	Office	1-May-17	0.00		CA	2,500,000	5.60%	11,667			
277	CCMT07C60001	Office	1-Jun-17	0.00		NJ	2,500,000	6.03%	12,563			
* NOI and DSCR, if available and reportable under the terms of the trust agreement, are based on information obtained from the related borrower, and no other party to the agreement shall be held liable for the accuracy or methodology used to determine such figures.												
(1) Legend: A. In Grace Period 1. Delinquent 1 month 3. Delinquent 3+ months 5. Non Performing Matured Balloon 9. REO B. Late Payment but < 1 month delinq 2. Delinquent 2 months 4. Performing Matured Balloon 7. Foreclosure												

**Citigroup Commercial Mortgage Securities Inc.
Commercial Mortgage Pass-Through Certificates
Series 2007-C6**

Statement Date: 15-Oct-07
Payment Date: 15-Oct-07
Prior Payment: 12-Sep-07
Next Payment: 13-Nov-07
Record Date: 28-Sep-07

ABN AMRO Acct: 724923.1

Loan Level Detail

Disclosure Control #	Group	Property Type	Maturity Date	PFY DSCR	Operating Statement Date	Geo. Location	Ending Principal Balance	Note Rate	Scheduled P&I	Prepayment Amount	Prepayment Date	Loan Status Code (1)
278	CCMT07C60002	Manufactured Housing	1-May-17	0.00		FL	2,489,054	6.14%	15,215			B
279	CCMT07C60001	Retail	1-May-17	0.00		CA	2,475,000	6.06%	12,499			
280	CCMT07C60001	Mixed Use	1-Aug-17	0.00		FL	2,445,814	6.30%	15,165			
281	CCMT07C60001	Industrial	1-May-17	0.00		TX	2,435,000	5.76%	11,688			
282	CCMT07C60001	Office	6-Apr-17	0.00		PA	2,400,000	5.91%	11,814			
283	CCMT07C60001	Office	1-May-17	0.00		MO	2,344,000	5.80%	11,329			
284	CCMT07C60001	Office	1-May-17	0.00		MO	2,340,000	5.65%	11,018			
285	CCMT07C60001	Retail	1-May-17	0.00		MO	2,300,000	5.90%	11,308			
286	CCMT07C60002	Multifamily	1-Jun-17	0.00		CO	2,300,000	5.90%	11,308			
287	CCMT07C60001	Retail	1-Jun-17	0.00		SC	2,291,373	5.91%	13,657			
288	CCMT07C60002	Manufactured Housing	1-May-12	0.00		FL	2,290,023	6.18%	14,057			
289	CCMT07C60001	Industrial	1-May-17	0.00		PA	2,283,703	5.75%	14,469			
290	CCMT07C60001	Retail	1-May-17	0.00		PA	2,248,713	5.56%	12,917			
291	CCMT07C60001	Retail	11-Apr-16	0.00		NJ	2,250,000	5.77%	10,809			
292	CCMT07C60002	Manufactured Housing	1-Jun-17	0.00		KY	2,141,900	5.89%	12,739			
293	CCMT07C60001	Retail	1-May-17	0.00		WI	2,114,919	5.79%	12,455			
294	CCMT07C60001	Retail	1-Jun-17	0.00		MO	2,108,133	5.95%	12,619			
295	CCMT07C60001	Lodging	1-Apr-22	0.00		KY	1,961,928	6.76%	17,709			
296	CCMT07C60001	Industrial	1-May-17	0.00		CA	1,956,416	6.15%	11,971			
297	CCMT07C60002	Multifamily	1-Jun-17	0.00		OH	1,892,936	5.95%	11,330			B
298	CCMT07C60001	Retail	6-Jun-17	0.00		TX	1,864,157	6.71%	12,079			
299	CCMT07C60001	Office	1-Jun-17	0.00		MO	1,850,000	5.65%	8,710			
300	CCMT07C60001	Retail	1-Jun-17	0.00		IL	1,820,000	5.77%	8,751			
* NOI and DSCR, if available and reportable under the terms of the trust agreement, are based on information obtained from the related borrower, and no other party to the agreement shall be held liable for the accuracy or methodology used to determine such figures.												
(1) Legend: A. In Grace Period 1. Delinquent 1 month 3. Delinquent 3+ months 5. Non Performing Matured Balloon 9. REO B. Late Payment but < 1 month delinq 2. Delinquent 2 months 4. Performing Matured Balloon 7. Foreclosure												


**Citigroup Commercial Mortgage Securities Inc.
Commercial Mortgage Pass-Through Certificates
Series 2007-C6**

Statement Date: 15-Oct-07
Payment Date: 15-Oct-07
Prior Payment: 12-Sep-07
Next Payment: 13-Nov-07
Record Date: 28-Sep-07

ABN AMRO Acct: 724923.1

Loan Level Detail

Disclosure Control #	Group	Property Type	Maturity Date	PFY DSCR	Operating Statement Date	Geo. Location	Ending Principal Balance	Note Rate	Scheduled P&I	Prepayment Amount	Prepayment Date	Loan Status Code (1)
301	CCMT07C60002	Manufactured Housing	1-May-17	0.00		WI	1,792,082	6.12%	10,931			
302	CCMT07C60001	Retail	1-Apr-17	0.00		NY	1,785,024	5.96%	11,553			
303	CCMT07C60001	Self Storage	1-Jun-17	0.00		LA	1,714,022	6.25%	10,590			
304	CCMT07C60002	Manufactured Housing	1-Jun-17	0.00		TN	1,713,520	5.89%	10,191			
305	CCMT07C60001	Self Storage	1-Jun-17	0.00		FL	1,643,798	5.90%	9,787			
306	CCMT07C60001	Retail	6-Apr-17	0.00		NH	1,520,000	5.78%	7,321			B
307	CCMT07C60001	Industrial	1-Jun-17	0.00		NC	1,494,534	6.04%	9,032			
308	CCMT07C60001	Office	1-May-17	0.00		CA	1,492,900	5.80%	8,801			
309	CCMT07C60001	Office	1-May-17	0.00		MO	1,450,000	5.80%	7,008			
310	CCMT07C60002	Manufactured Housing	1-May-17	0.00		NC	1,443,291	5.90%	8,600			A
311	CCMT07C60002	Multifamily	1-May-17	0.00		MN	1,443,230	5.86%	8,563			
312	CCMT07C60002	Multifamily	1-Jun-17	0.00		IN	1,419,427	5.72%	8,289			B
313	CCMT07C60001	Self Storage	1-May-17	0.00		AR	1,418,947	6.27%	8,793			
314	CCMT07C60001	Retail	1-May-17	0.00		GA	1,415,000	5.87%	6,922			
315	CCMT07C60001	Retail	1-May-17	0.00		NY	1,400,000	5.94%	6,930			
316	CCMT07C60001	Retail	1-May-17	0.00		KY	1,242,612	6.20%	7,644			
317	CCMT07C60001	Office	1-Jul-17	0.00		NY	1,196,687	5.85%	7,079			
318	CCMT07C60002	Manufactured Housing	1-May-17	0.00		PA	1,095,094	6.06%	6,638			
319	CCMT07C60001	Retail	1-Apr-17	0.00		FL	1,079,157	6.13%	6,596			
							4,754,352,626		23,341,730	0		
* NOI and DSCR, if available and reportable under the terms of the trust agreement, are based on information obtained from the related borrower, and no other party to the agreement shall be held liable for the accuracy or methodology used to determine such figures.												
(1) Legend:	A. In Grace Period	1. Delinquent 1 month	3. Delinquent 3+ months				5. Non Performing Matured Balloon			9. REO		
	B. Late Payment but < 1 month delinq	2. Delinquent 2 months	4. Performing Matured Balloon				7. Foreclosure					



Statement Date: 15-Oct-07
Payment Date: 15-Oct-07
Prior Payment: 12-Sep-07
Next Payment: 13-Nov-07
Record Date: 28-Sep-07

ABN AMRO Acct: 724923.1
Specially Serviced (Part I) ~ Loan Detail (End of Period)

12-Oct-2007 - 15:18 (DG97-DH46) © 2007 LaSalle Bank N.A. Page 44 of 54

*Citigroup Commercial Mortgage Securities Inc.
Commercial Mortgage Pass-Through Certificates
Series 2007-C6*

Statement Date: 15-Oct-07
Payment Date: 15-Oct-07
Prior Payment: 12-Sep-07
Next Payment: 13-Nov-07
Record Date: 28-Sep-07

ABN AMRO Acct: 724923.1

Specially Serviced Loan Detail (Part II) ~ Servicer Comments (End of Period)

Disclosure Control #		Resolution Strategy	Comments

***Citigroup Commercial Mortgage Securities Inc.
Commercial Mortgage Pass-Through Certificates
Series 2007-C6***

Statement Date: 15-Oct-07
 Payment Date: 15-Oct-07
 Prior Payment: 12-Sep-07
 Next Payment: 13-Nov-07
 Record Date: 28-Sep-07

ABN AMRO Acct: 724923.1

Modified Loan Detail

Disclosure Control #	Ending Principal Balance	Modification Date	Cutoff Maturity Date	Modified Maturity Date	Modification Description

Modified Loan Detail includes loans whose terms, fees, penalties or payments have been waived or extended.

*Citigroup Commercial Mortgage Securities Inc.
Commercial Mortgage Pass-Through Certificates
Series 2007-C6*

Statement Date: 15-Oct-07
Payment Date: 15-Oct-07
Prior Payment: 12-Sep-07
Next Payment: 13-Nov-07
Record Date: 28-Sep-07

***ABN AMRO Acct: 724923.1
Maturity Extension Summary***

Loans which have had their Maturity Dates extended

Number of Loans:	6
Stated Principal Balance outstanding:	106,475,000.00
Weighted Average Extension Period:	92

Loans in the process of having their Maturity Dates extended

Number of Loans:	0
Stated Principal Balance outstanding:	0.00
Weighted Average Extension Period:	0

Loans in the process of having their Maturity Dates further extended

Number of Loans:	0
Cutoff Principal Balance:	0.00
Weighted Average Extension Period:	0

Loans paid-off that did experience Maturity Date extensions

Number of Loans:	0
Cutoff Principal Balance:	0.00
Weighted Average Extension Period:	0

Loans paid-off that did not experience Maturity Date extensions

Number of Loans:	0
Cutoff Principal Balance:	0.00

***Citigroup Commercial Mortgage Securities Inc.
Commercial Mortgage Pass-Through Certificates
Series 2007-C6***

Statement Date: 15-Oct-07
 Payment Date: 15-Oct-07
 Prior Payment: 12-Sep-07
 Next Payment: 13-Nov-07
 Record Date: 28-Sep-07

ABN AMRO Acct: 724923.1

Realized Loss Detail

Period	Disclosure Control #	Appraisal Date	Appraisal Value	Beginning Scheduled Balance	Gross Proceeds	Gross Proceeds as a % of Sched. Balance	Aggregate Liquidation Expenses *	Net Liquidation Proceeds	Net Proceeds as a % of Sched. Balance	Realized Loss
</										

**Citigroup Commercial Mortgage Securities Inc.
Commercial Mortgage Pass-Through Certificates
Series 2007-C6**

Statement Date: 15-Oct-07
Payment Date: 15-Oct-07
Prior Payment: 12-Sep-07
Next Payment: 13-Nov-07
Record Date: 28-Sep-07

**ABN AMRO Acct: 724923.1
Bond/Collateral Realized Loss Reconciliation**

Prospectus ID	Period	Beginning Balance of the Loan at Liquidation	Aggregate Realized Loss on Loans	Prior Realized Loss Applied to Certificates	Amounts Covered by Overcollateralization and other Credit	Interest (Shortages)/ Excesses applied to Realized Losses	Modification Adjustments/Appraisal Reduction Adjustment	Additional (Recoveries)/ Expenses applied to Realized Losses	Current Realized Loss Applied to Certificates*	Recoveries of Realized Losses paid as Cash	(Recoveries)/ Realized Loss Applied to Certificate Interest
				A	B	C	D	E			

Cumulative

*In the Initial Period the Current Realized Loss Applied to Certificates will equal Aggregate Realized Loss on Loans - B - C - D + E instead of A - C - D + E

Description of Fields

A	Prior Realized Loss Applied to Certificates
B	Reduction to Realized Loss applied to bonds (could represent OC, insurance policies, reserve accounts, etc)
C	Amounts classified by the Master as interest adjustments from general collections on a loan with a Realized Loss
D	Adjustments that are based on principal haircut or future interest foregone due to modification
E	Realized Loss Adjustments, Supplemental Recoveries or Expenses on a previously liquidated loan

*Citigroup Commercial Mortgage Securities Inc.
Commercial Mortgage Pass-Through Certificates
Series 2007-C6*

Statement Date: 15-Oct-07
Payment Date: 15-Oct-07
Prior Payment: 12-Sep-07
Next Payment: 13-Nov-07
Record Date: 28-Sep-07

*ABN AMRO Acct: 724923.1
Defeased Loans*

Disclosure
Control #

**ABN AMRO Acct: 724923.1
Historical Collateral Level REO Report**

Disclosure Control #	REO Date	City	State	Property Type	Book Value	Scheduled Balance	Recent Appraisal Value	Appraisal Date	Appraisal Reduction Amount	Date Liquidated	Liquidation Proceeds	Liquidation Expenses	Other Revenue Recovered	Realized Loss	Type (*)

***Citigroup Commercial Mortgage Securities Inc.
Commercial Mortgage Pass-Through Certificates
Series 2007-C6***

Statement Date: 15-Oct-07
 Payment Date: 15-Oct-07
 Prior Payment: 12-Sep-07
 Next Payment: 13-Nov-07
 Record Date: 28-Sep-07

***ABN AMRO Acct: 724923.1
Material Breaches and Material Document Defect Detail***

Disclosure Control #	Ending Principal Balance	Material Breach Date	Material Breach and Material Document Defect Description

*Citigroup Commercial Mortgage Securities Inc.
Commercial Mortgage Pass-Through Certificates
Series 2007-C6*

Statement Date: 15-Oct-07
Payment Date: 15-Oct-07
Prior Payment: 12-Sep-07
Next Payment: 13-Nov-07
Record Date: 28-Sep-07

*ABN AMRO Acct: 724923.1
Event of Default*

Disclosure
Control #

*Citigroup Commercial Mortgage Securities Inc.
Commercial Mortgage Pass-Through Certificates
Series 2007-C6*

Statement Date: 15-Oct-07
Payment Date: 15-Oct-07
Prior Payment: 12-Sep-07
Next Payment: 13-Nov-07
Record Date: 28-Sep-07

Notice to Investors

Effective October 1, 2007, Bank of America Corporation, parent corporation of Bank of America, N.A. (“Bank of America”) and Banc of America Securities LLC (“BAS”), has acquired ABN AMRO North America Holding Company, parent company of LaSalle Bank Corporation and LaSalle Bank National Association (“LaSalle”), from ABN AMRO Bank N.V. (the “Acquisition”).