



135 S. LaSalle Street, Suite 1625  
Chicago, IL 60603  
USA

**J.P. Morgan Chase Commercial Mortgage Securities Corp.**  
**Commercial Mortgage Pass-Through Certificates**  
**Series 2007-CIBC19**

Statement Date: 12-Jul-07  
Payment Date: 12-Jul-07  
Prior Payment: N/A  
Next Payment: 13-Aug-07  
Record Date: 29-Jun-07

**Administrator:**

Tim Cutsinger 312.904.6342  
tim.cutsinger@abnamro.com

**ABN AMRO Acct: 724786.1**  
**Reporting Package Table of Contents**

**Analyst:**

Dennis Yoon 714.259.6209  
dennis.yoon@abnamro.com

Issue Id:	JPCIBC19	Statements to Certificateholders	Page(s)	Closing Date:	14-Jun-2007
Monthly Data File Name:	JPCIBC19_200707_3.ZIP	Cash Reconciliation Summary	Page 2-3	First Payment Date:	12-Jul-2007
		Shortfall Summary Report	Page 4-6	Rated Final Payment Date:	12-Feb-2049
		Bond Interest Reconciliation	Page 7	Determination Date:	6-Jul-2007
		Bond Interest Reconciliation	Page 8-9		
		Bond Principal Reconciliation	Page 10-11		
		Rating Information	Page 12-13		
		Asset-Backed Facts ~ 15 Month Loan Status Summary	Page 14-15		
		Delinquent Loan Detail	Page 16-18		
		Asset-Backed Facts ~ 15 Month Loan Payoff/Loss Summary	Page 19-20		
		Historical Collateral Prepayment	Page 21-23		
		Defeased Loans	Page 24		
		Mortgage Loan Characteristics	Page 25		
		Loan Level Detail	Page 26-28		
		Appraisal Reduction Detail	Page 29-39		
		Specially Serviced (Part I) - Loan Detail	Page 40		
		Specially Serviced (Part II) - Servicer Comments	Page 41		
		Modified Loan Detail	Page 42		
		Summary of Loan Maturity Extensions	Page 43		
		Realized Loss Detail	Page 44		
		Historical REO Report	Page 45		
		Material Breaches Detail	Page 46-48		
			Page 49		

**Parties to the Transaction**

Depositor: J.P. Morgan Chase Commercial Mortgage Securities Corp.  
Master Servicer: Capmark Finance Inc./Wells Fargo Bank, National Association  
Rating Agency: Moody's Investors Service, Inc./Standard & Poor's  
Special Servicer: LNR Partners, Inc.

**Information is available for this issue from the following sources**

LaSalle Web Site	www.etrustee.net
Servicer Web Site	www.capmark.com,www.wellsfargo.com/cms
LaSalle Factor Line	800.246.5761



**J.P. Morgan Chase Commercial Mortgage Securities Corp.**  
**Commercial Mortgage Pass-Through Certificates**  
**Series 2007-CIBC19**

WAC: 5.772435%  
WAMM: 114

Statement Date: 12-Jul-07  
Payment Date: 12-Jul-07  
Prior Payment: N/A  
Next Payment: 13-Aug-07  
Record Date: 29-Jun-07

**Upper-Tier REMIC**  
**ABN AMRO Acct: 724786.1**

Class	Original Face Value (1)	Opening Balance	Principal Payment	Principal Adj. or Loss	Negative Amortization	Closing Balance	Interest Payment (2)	Interest Adjustment	Pass-Through Rate
CUSIP		Per \$ 1000	Per \$ 1000	Per \$ 1000	Per \$ 1000	Per \$ 1000	Per \$ 1000	Per \$ 1000	Next Rate(3)
A-1 46630VAA0	52,983,000.00	52,983,000.00 1000.000000000	661,077.34 12.477159466	0.00 0.000000000	0.00 0.000000000	52,321,922.66 987.522840534	244,516.55 4.615000094	0.00 0.000000000	5.5380000000% Fixed
A-2 46630VAB8	151,614,000.00	151,614,000.00 1000.000000000	0.00 0.000000000	0.00 0.000000000	0.00 0.000000000	151,614,000.00 1000.000000000	726,104.38 4.789164457	0.00 0.000000000	5.7469973438% 5.7469690114%
A-3 46630VAC6	180,000,000.00	180,000,000.00 1000.000000000	0.00 0.000000000	0.00 0.000000000	0.00 0.000000000	180,000,000.00 1000.000000000	862,049.60 4.789164444	0.00 0.000000000	5.7469973438% 5.7469690114%
A-4 46630VAD4	1,195,030,000.00	1,195,030,000.00 1000.000000000	0.00 0.000000000	0.00 0.000000000	0.00 0.000000000	1,195,030,000.00 1000.000000000	5,723,195.20 4.789164456	0.00 0.000000000	5.7469973438% 5.7469690114%
A-SB 46630VAE2	117,589,000.00	117,589,000.00 1000.000000000	0.00 0.000000000	0.00 0.000000000	0.00 0.000000000	117,589,000.00 1000.000000000	561,487.21 4.774997746	0.00 0.000000000	5.7299973438% 5.7299690114%
A-1A 46630VAF9	595,708,000.00	595,708,000.00 1000.000000000	89,433.41 0.150129610	0.00 0.000000000	0.00 0.000000000	595,618,566.59 999.849870390	2,852,943.58 4.789164456	0.00 0.000000000	5.7469973438% 5.7469690114%
X 46630VAG7	3,275,606,503.00 N	3,275,606,503.00 1000.000000000	0.00 0.000000000	0.00 0.000000000	0.00 0.000000000	3,274,855,992.25 999.770878844	33,577.03 0.010250630	0.00 0.000000000	0.0123007559%
A-M 46630VAJ1	327,561,000.00	327,561,000.00 1000.000000000	0.00 0.000000000	0.00 0.000000000	0.00 0.000000000	327,561,000.00 1000.000000000	1,568,743.50 4.789164461	0.00 0.000000000	5.7469973438% 5.7469690114%
A-J 46630VAL6	262,048,000.00	262,048,000.00 1000.000000000	0.00 0.000000000	0.00 0.000000000	0.00 0.000000000	262,048,000.00 1000.000000000	1,254,990.97 4.789164466	0.00 0.000000000	5.7469973438% 5.7469690114%
B 46630VAN2	24,567,000.00	24,567,000.00 1000.000000000	0.00 0.000000000	0.00 0.000000000	0.00 0.000000000	24,567,000.00 1000.000000000	117,655.40 4.789164326	0.00 0.000000000	5.7469973438% 5.7469690114%
C 46630VAP7	36,851,000.00	36,851,000.00 1000.000000000	0.00 0.000000000	0.00 0.000000000	0.00 0.000000000	36,851,000.00 1000.000000000	176,485.50 4.789164473	0.00 0.000000000	5.7469973438% 5.7469690114%
D 46630VAQ5	32,756,000.00	32,756,000.00 1000.000000000	0.00 0.000000000	0.00 0.000000000	0.00 0.000000000	32,756,000.00 1000.000000000	156,873.87 4.789164428	0.00 0.000000000	5.7469973438% 5.7469690114%
E 46630VAR3	49,134,000.00	49,134,000.00 1000.000000000	0.00 0.000000000	0.00 0.000000000	0.00 0.000000000	49,134,000.00 1000.000000000	235,310.81 4.789164530	0.00 0.000000000	5.7469973438% 5.7469690114%
F 46630VAS1/U48072AB5	36,851,000.00	36,851,000.00 1000.000000000	0.00 0.000000000	0.00 0.000000000	0.00 0.000000000	36,851,000.00 1000.000000000	176,485.50 4.789164473	0.00 0.000000000	5.7469973438% 5.7469690114%
G 46630VAT9/U48072AC3	40,945,000.00	40,945,000.00 1000.000000000	0.00 0.000000000	0.00 0.000000000	0.00 0.000000000	40,945,000.00 1000.000000000	196,092.34 4.789164489	0.00 0.000000000	5.7469973438% 5.7469690114%
H 46630VAU6/U48072AD1	32,756,000.00	32,756,000.00 1000.000000000	0.00 0.000000000	0.00 0.000000000	0.00 0.000000000	32,756,000.00 1000.000000000	156,873.87 4.789164428	0.00 0.000000000	5.7469973438% 5.7469690114%
J 46630VAV4/U48072AE9	40,945,000.00	40,945,000.00 1000.000000000	0.00 0.000000000	0.00 0.000000000	0.00 0.000000000	40,945,000.00 1000.000000000	196,092.34 4.789164489	0.00 0.000000000	5.7469973438% 5.7469690114%

Notes: (1) N denotes notional balance not included in total (2) Accrued Interest Plus/Minus Interest Adjustment Minus Deferred Interest equals Interest Payment (3) Estimated. \* Denotes Controlling Class



**J.P. Morgan Chase Commercial Mortgage Securities Corp.**  
**Commercial Mortgage Pass-Through Certificates**  
**Series 2007-CIBC19**

Statement Date: 12-Jul-07  
 Payment Date: 12-Jul-07  
 Prior Payment: N/A  
 Next Payment: 13-Aug-07  
 Record Date: 29-Jun-07

WAC: 5.772435%  
 WAMM: 114

**Upper-Tier REMIC**  
**ABN AMRO Acct: 724786.1**

Class	Original Face Value (1)	Opening Balance	Principal Payment	Principal Adj. or Loss	Negative Amortization	Closing Balance	Interest Payment (2)	Interest Adjustment	Pass-Through Rate
CUSIP		Per \$ 1000	Per \$ 1000	Per \$ 1000	Per \$ 1000	Per \$ 1000	Per \$ 1000	Per \$ 1000	Next Rate(3)
K 46630VAW2/U48072AF6	8,189,000.00	8,189,000.00 1000.000000000	0.00 0.000000000	0.00 0.000000000	0.00 0.000000000	8,189,000.00 1000.000000000	37,328.19 4.558333130	0.00 0.000000000	5.4700000000% 5.4700000000%
L 46630VAX0/U48072AG4	8,189,000.00	8,189,000.00 1000.000000000	0.00 0.000000000	0.00 0.000000000	0.00 0.000000000	8,189,000.00 1000.000000000	37,328.19 4.558333130	0.00 0.000000000	5.4700000000% 5.4700000000%
M 46630VAY8/U48072AH2	16,378,000.00	16,378,000.00 1000.000000000	0.00 0.000000000	0.00 0.000000000	0.00 0.000000000	16,378,000.00 1000.000000000	74,656.38 4.558333130	0.00 0.000000000	5.4700000000% 5.4700000000%
N 46630VAZ5/U48072AJ8	8,189,000.00	8,189,000.00 1000.000000000	0.00 0.000000000	0.00 0.000000000	0.00 0.000000000	8,189,000.00 1000.000000000	37,328.19 4.558333130	0.00 0.000000000	5.4700000000% 5.4700000000%
P 46630VBA9/U48072AK5	4,094,000.00	4,094,000.00 1000.000000000	0.00 0.000000000	0.00 0.000000000	0.00 0.000000000	4,094,000.00 1000.000000000	18,661.82 4.558334148	0.00 0.000000000	5.4700000000% 5.4700000000%
Q 46630VAH5/U48072AM1	12,284,000.00	12,284,000.00 1000.000000000	0.00 0.000000000	0.00 0.000000000	0.00 0.000000000	12,284,000.00 1000.000000000	55,994.57 4.558333605	0.00 0.000000000	5.4700000000% 5.4700000000%
NR 46630VBB7/U48072AL3	40,945,503.00	40,945,503.00 1000.000000000	0.00 0.000000000	0.00 0.000000000	0.00 0.000000000	40,945,503.00 1000.000000000	186,643.25 4.558333305	0.00 0.000000000	5.4700000000% 5.4700000000%
R 46630VBC5	0.00	0.00 0.000000000	0.00 0.000000000	0.00 0.000000000	0.00 0.000000000	0.00 0.000000000	0.00 0.000000000	0.00 0.000000000	N/A
LR 46630VBD3	0.00	0.00 0.000000000	0.00 0.000000000	0.00 0.000000000	0.00 0.000000000	0.00 0.000000000	0.00 0.000000000	0.00 0.000000000	N/A
Total	3,275,606,503.00	3,275,606,503.00	750,510.75	0.00	0.00	3,274,855,992.25	15,687,418.24	0.00	

Total P&I Payment	16,437,928.99
-------------------	---------------

Notes: (1) N denotes notional balance not included in total (2) Accrued Interest Plus/Minus Interest Adjustment Minus Deferred Interest equals Interest Payment (3) Estimated. \* Denotes Controlling Class

**J.P. Morgan Chase Commercial Mortgage Securities Corp.**  
**Commercial Mortgage Pass-Through Certificates**  
**Series 2007-CIBC19**

Statement Date: 12-Jul-07  
Payment Date: 12-Jul-07  
Prior Payment: N/A  
Next Payment: 13-Aug-07  
Record Date: 29-Jun-07

**ABN AMRO Acct: 724786.1**

**Cash Reconciliation Summary**

Interest Summary	
Current Scheduled Interest	13,865,939.34
Less Deferred Interest	0.00
Less PPIS Reducing Scheduled Int	0.00
Plus Gross Advance Interest	1,884,481.40
Less ASER Interest Adv Reduction	0.00
Less Other Interest Not Advanced	0.00
Less Other Adjustment	0.00
<b>Total</b>	<b>15,750,420.74</b>
<b>Unscheduled Interest:</b>	
Prepayment Penalties	0.00
Yield Maintenance Penalties	0.00
Other Interest Proceeds	0.00
<b>Total</b>	<b>0.00</b>

Less Fee Paid To Servicer	(61,282.93)
Less Fee Strips Paid by Servicer	0.00

<b>Less Fees &amp; Expenses Paid By/To Servicer</b>	
Special Servicing Fees	0.00
Workout Fees	0.00
Liquidation Fees	0.00
Interest Due Serv on Advances	0.00
Non Recoverable Advances	0.00
Misc. Fees & Expenses	0.00
<b>Total Unscheduled Fees &amp; Expenses</b>	<b>0.00</b>

<b>Total Interest Due Trust</b>	<b>15,689,137.81</b>
---------------------------------	----------------------

<b>Less Fees &amp; Expenses Paid By/To Trust</b>	
Trustee Fee	(1,719.58)
Fee Strips	0.00
Misc. Fees	0.00
Interest Reserve Withholding	0.00
Plus Interest Reserve Deposit	0.00
<b>Total</b>	<b>(1,719.58)</b>

<b>Total Interest Due Certs</b>	<b>15,687,418.23</b>
---------------------------------	----------------------

Principal Summary	
<b>Scheduled Principal:</b>	
Current Scheduled Principal	652,110.90
Advanced Scheduled Principal	98,399.85
<b>Scheduled Principal</b>	<b>750,510.75</b>
<b>Unscheduled Principal:</b>	
Curtailments	0.00
Prepayments in Full	0.00
Liquidation Proceeds	0.00
Repurchase Proceeds	0.00
Other Principal Proceeds	0.00
<b>Total Unscheduled Principal</b>	<b>0.00</b>
<b>Remittance Principal</b>	<b>750,510.75</b>

<b>Remittance P&amp;I Due Trust</b>	<b>16,439,648.56</b>
-------------------------------------	----------------------

<b>Remittance P&amp;I Due Certs</b>	<b>16,437,928.98</b>
-------------------------------------	----------------------

Pool Balance Summary		
	Balance	Count
Beginning Pool	3,275,606,503.66	241
Scheduled Principal	750,510.75	0
Unscheduled Principal	0.00	0
Deferred Interest	0.00	
Liquidations	0.00	0
Repurchases	0.00	0
<b>Ending Pool</b>	<b>3,274,855,992.91</b>	<b>241</b>

Non-P&I Servicing Advance Summary	
	Amount
Prior Outstanding	0.00
Plus Current Period	0.00
Less Recovered	0.00
Less Non Recovered	0.00
<b>Ending Outstanding</b>	<b>0.00</b>

Servicing Fee Summary	
Current Servicing Fees	61,282.93
Plus Fees Advanced for PPIS	0.00
Less Reduction for PPIS	0.00
Plus Delinquent Servicing Fees	6,433.67
<b>Total Servicing Fees</b>	<b>67,716.60</b>

Cumulative Prepayment Consideration Received	
Prepayment Premiums	0.00
Yield Maintenance	0.00
Other Interest	0.00

PPIS Summary	
Gross PPIS	0.00
Reduced by PPiE	0.00
Reduced by Shortfalls in Fees	0.00
Reduced by Other Amounts	0.00
<b>PPIS Reducing Scheduled Interest</b>	<b>0.00</b>
<b>PPIS Reducing Servicing Fee</b>	<b>0.00</b>
<b>PPIS Due Certificate</b>	<b>0.00</b>

Advance Summary (Advance Made by Servicer)		
	Principal	Interest
Prior Outstanding	0.00	0.00
Plus Current Period	98,399.85	1,884,481.40
Less Recovered	0.00	0.00
Less Non Recovered	0.00	0.00
<b>Ending Outstanding</b>	<b>98,399.85</b>	<b>1,884,481.40</b>

**J.P. Morgan Chase Commercial Mortgage Securities Corp.**  
**Commercial Mortgage Pass-Through Certificates**  
**Series 2007-CIBC19**

Statement Date: 12-Jul-07  
Payment Date: 12-Jul-07  
Prior Payment: N/A  
Next Payment: 13-Aug-07  
Record Date: 29-Jun-07

**ABN AMRO Acct: 724786.1**

**Cash Reconciliation Summary Loan Group I**

Interest Summary	
Current Scheduled Interest	11,421,837.09
Less Deferred Interest	0.00
Less PPIS Reducing Scheduled Int	0.00
Plus Gross Advance Interest	1,470,244.73
Less ASER Interest Adv Reduction	0.00
Less Other Interest Not Advanced	0.00
Less Other Adjustment	0.00
<b>Total</b>	<b>12,892,081.82</b>
<b>Unscheduled Interest:</b>	
Prepayment Penalties	0.00
Yield Maintenance Penalties	0.00
Other Interest Proceeds	0.00
<b>Total</b>	<b>0.00</b>

Less Fee Paid To Servicer	(51,896.16)
Less Fee Strips Paid by Servicer	0.00

<b>Less Fees &amp; Expenses Paid By/To Servicer</b>	
Special Servicing Fees	0.00
Workout Fees	0.00
Liquidation Fees	0.00
Interest Due Serv on Advances	0.00
Non Recoverable Advances	0.00
Misc. Fees & Expenses	0.00
<b>Total Unscheduled Fees &amp; Expenses</b>	<b>0.00</b>

<b>Total Interest Due Trust</b>	<b>12,840,185.66</b>
---------------------------------	----------------------

<b>Less Fees &amp; Expenses Paid By/To Trust</b>	
Trustee Fee	(1,406.88)
Fee Strips	0.00
Misc. Fees	0.00
Interest Reserve Withholding	0.00
Plus Interest Reserve Deposit	0.00
<b>Total</b>	<b>(1,406.88)</b>

<b>Total Interest Due Certs</b>	<b>12,838,778.78</b>
---------------------------------	----------------------

Principal Summary	
<b>Scheduled Principal:</b>	
Current Scheduled Principal	562,677.49
Advanced Scheduled Principal	98,399.85
<b>Scheduled Principal</b>	<b>661,077.34</b>
<b>Unscheduled Principal:</b>	
Curtailments	0.00
Prepayments in Full	0.00
Liquidation Proceeds	0.00
Repurchase Proceeds	0.00
Other Principal Proceeds	0.00
<b>Total Unscheduled Principal</b>	<b>0.00</b>
<b>Remittance Principal</b>	<b>661,077.34</b>

<b>Remittance P&amp;I Due Trust</b>	<b>13,501,263.00</b>
-------------------------------------	----------------------

<b>Remittance P&amp;I Due Certs</b>	<b>13,499,856.12</b>
-------------------------------------	----------------------

Pool Balance Summary		
	Balance	Count
Beginning Pool	2,679,897,967.72	182
Scheduled Principal	661,077.34	0
Unscheduled Principal	0.00	0
Deferred Interest	0.00	
Liquidations	0.00	0
Repurchases	0.00	0
<b>Ending Pool</b>	<b>2,679,236,890.38</b>	<b>182</b>

Non-P&I Servicing Advance Summary	
	Amount
Prior Outstanding	0.00
Plus Current Period	0.00
Less Recovered	0.00
Less Non Recovered	0.00
<b>Ending Outstanding</b>	<b>0.00</b>

Servicing Fee Summary	
Current Servicing Fees	51,896.16
Plus Fees Advanced for PPIS	0.00
Less Reduction for PPIS	0.00
Plus Delinquent Servicing Fees	4,982.00
<b>Total Servicing Fees</b>	<b>56,878.16</b>

Cumulative Prepayment Consideration Received	
Prepayment Premiums	0.00
Yield Maintenance	0.00
Other Interest	0.00

PPIS Summary	
Gross PPIS	0.00
Reduced by PPiE	0.00
Reduced by Shortfalls in Fees	0.00
Reduced by Other Amounts	0.00
<b>PPIS Reducing Scheduled Interest</b>	<b>0.00</b>
<b>PPIS Reducing Servicing Fee</b>	<b>0.00</b>
<b>PPIS Due Certificate</b>	<b>0.00</b>

Advance Summary (Advance Made by Servicer)		
	Principal	Interest
Prior Outstanding	0.00	0.00
Plus Current Period	98,399.85	1,470,244.73
Less Recovered	0.00	0.00
Less Non Recovered	0.00	0.00
<b>Ending Outstanding</b>	<b>98,399.85</b>	<b>1,470,244.73</b>

**J.P. Morgan Chase Commercial Mortgage Securities Corp.**  
**Commercial Mortgage Pass-Through Certificates**  
**Series 2007-CIBC19**

Statement Date: 12-Jul-07  
Payment Date: 12-Jul-07  
Prior Payment: N/A  
Next Payment: 13-Aug-07  
Record Date: 29-Jun-07

**ABN AMRO Acct: 724786.1**

**Cash Reconciliation Summary Loan Group II**

Interest Summary	
Current Scheduled Interest	2,444,102.25
Less Deferred Interest	0.00
Less PPIS Reducing Scheduled Int	0.00
Plus Gross Advance Interest	414,236.67
Less ASER Interest Adv Reduction	0.00
Less Other Interest Not Advanced	0.00
Less Other Adjustment	0.00
<b>Total</b>	<b>2,858,338.92</b>
<b>Unscheduled Interest:</b>	
Prepayment Penalties	0.00
Yield Maintenance Penalties	0.00
Other Interest Proceeds	0.00
<b>Total</b>	<b>0.00</b>

Less Fee Paid To Servicer	(9,386.77)
Less Fee Strips Paid by Servicer	0.00

Less Fees & Expenses Paid By/To Servicer	
Special Servicing Fees	0.00
Workout Fees	0.00
Liquidation Fees	0.00
Interest Due Serv on Advances	0.00
Non Recoverable Advances	0.00
Misc. Fees & Expenses	0.00
<b>Total Unscheduled Fees &amp; Expenses</b>	<b>0.00</b>

<b>Total Interest Due Trust</b>	<b>2,848,952.15</b>
---------------------------------	---------------------

Less Fees & Expenses Paid By/To Trust	
Trustee Fee	(312.70)
Fee Strips	0.00
Misc. Fees	0.00
Interest Reserve Withholding	0.00
Plus Interest Reserve Deposit	0.00
<b>Total</b>	<b>(312.70)</b>

<b>Total Interest Due Certs</b>	<b>2,848,639.45</b>
---------------------------------	---------------------

Principal Summary	
<b>Scheduled Principal:</b>	
Current Scheduled Principal	89,433.41
Advanced Scheduled Principal	0.00
<b>Scheduled Principal</b>	<b>89,433.41</b>
<b>Unscheduled Principal:</b>	
Curtailments	0.00
Prepayments in Full	0.00
Liquidation Proceeds	0.00
Repurchase Proceeds	0.00
Other Principal Proceeds	0.00
<b>Total Unscheduled Principal</b>	<b>0.00</b>
<b>Remittance Principal</b>	<b>89,433.41</b>

<b>Remittance P&amp;I Due Trust</b>	<b>2,938,385.56</b>
-------------------------------------	---------------------

<b>Remittance P&amp;I Due Certs</b>	<b>2,938,072.86</b>
-------------------------------------	---------------------

Pool Balance Summary		
	Balance	Count
Beginning Pool	595,708,535.94	59
Scheduled Principal	89,433.41	0
Unscheduled Principal	0.00	0
Deferred Interest	0.00	
Liquidations	0.00	0
Repurchases	0.00	0
<b>Ending Pool</b>	<b>595,619,102.53</b>	<b>59</b>

Non-P&I Servicing Advance Summary	
	Amount
Prior Outstanding	0.00
Plus Current Period	0.00
Less Recovered	0.00
Less Non Recovered	0.00
<b>Ending Outstanding</b>	<b>0.00</b>

Servicing Fee Summary	
Current Servicing Fees	9,386.77
Plus Fees Advanced for PPIS	0.00
Less Reduction for PPIS	0.00
Plus Delinquent Servicing Fees	1,451.67
<b>Total Servicing Fees</b>	<b>10,838.44</b>

Cumulative Prepayment Consideration Received	
Prepayment Premiums	0.00
Yield Maintenance	0.00
Other Interest	0.00

PPIS Summary	
Gross PPIS	0.00
Reduced by PPiE	0.00
Reduced by Shortfalls in Fees	0.00
Reduced by Other Amounts	0.00
<b>PPIS Reducing Scheduled Interest</b>	<b>0.00</b>
<b>PPIS Reducing Servicing Fee</b>	<b>0.00</b>
<b>PPIS Due Certificate</b>	<b>0.00</b>

Advance Summary (Advance Made by Servicer)		
	Principal	Interest
Prior Outstanding	0.00	0.00
Plus Current Period	0.00	414,236.67
Less Recovered	0.00	0.00
Less Non Recovered	0.00	0.00
<b>Ending Outstanding</b>	<b>0.00</b>	<b>414,236.67</b>

**J.P. Morgan Chase Commercial Mortgage Securities Corp.**  
**Commercial Mortgage Pass-Through Certificates**  
**Series 2007-CIBC19**

Statement Date 12-Jul-07  
 Payment Date: 12-Jul-07  
 Prior Payment: N/A  
 Next Payment: 13-Aug-07  
 Record Date: 29-Jun-07

**ABN AMRO Acct: 724786.1**  
**Interest Adjustments Summary**

**Shortfall Allocated to the Bonds:**

Net Prepayment Int. Shortfalls Allocated to the Bonds	0.00
Special Servicing Fees	0.00
Workout Fees	0.00
Liquidation Fees	0.00
Legal Fees	0.00
Misc. Fees & Expenses Paid by/to Servicer	0.00
Interest Paid to Servicer on Outstanding Advances	0.00
ASER Interest Advance Reduction	0.00
Interest Not Advanced (Current Period)	0.00
Recoup of Prior Advances by Servicer	0.00
Servicing Fees Paid Servicer on Loans Not Advanced	0.00
Misc. Fees & Expenses Paid by Trust	0.00
Shortfall Due to Rate Modification	0.00
Other Interest Loss	0.00
<b>Total Shortfall Allocated to the Bonds</b>	<b>0.00</b>

**Excess Allocated to the Bonds:**

Other Interest Proceeds Due the Bonds	0.00
Prepayment Interest Excess Due the Bonds	0.00
Interest Income	0.00
Yield Maintenance Penalties Due the Bonds	0.00
Prepayment Penalties Due the Bonds	0.00
Recovered ASER Interest Due the Bonds	0.00
Recovered Interest Due the Bonds	0.00
ARD Excess Interest	0.00
<b>Total Excess Allocated to the Bonds</b>	<b>0.00</b>

**Aggregate Interest Adjustment Allocated to the Bonds**

Total Excess Allocated to the Bonds	0.00
Less Total Shortfall Allocated to the Bonds	0.00
<b>Total Interest Adjustment to the Bonds</b>	<b>0.00</b>

**J.P. Morgan Chase Commercial Mortgage Securities Corp.**  
**Commercial Mortgage Pass-Through Certificates**  
**Series 2007-CIBC19**

Statement Date: 12-Jul-07  
Payment Date: 12-Jul-07  
Prior Payment: N/A  
Next Payment: 13-Aug-07  
Record Date: 29-Jun-07

**ABN AMRO Acct: 724786.1**  
**Bond Interest Reconciliation Detail**

Class	Accrual		Opening Balance	Pass-Through Rate	Accrued Certificate Interest	Total Interest Additions	Total Interest Deductions	Distributable Certificate Interest	Interest Payment Amount	Current Period Shortfall Recovery	Remaining Outstanding Interest Shortfalls	Credit Support	
	Method	Days										Original	Current (1)
A-1	30/360	30	52,983,000.00	5.538000%	244,516.55	0.00	0.00	244,516.55	244,516.55	0.00	0.00	30.00%	30.01%
A-2	30/360	30	151,614,000.00	5.746997%	726,104.38	0.00	0.00	726,104.38	726,104.38	0.00	0.00	30.00%	30.01%
A-3	30/360	30	180,000,000.00	5.746997%	862,049.60	0.00	0.00	862,049.60	862,049.60	0.00	0.00	30.00%	30.01%
A-4	30/360	30	1,195,030,000.00	5.746997%	5,723,195.20	0.00	0.00	5,723,195.20	5,723,195.20	0.00	0.00	30.00%	30.01%
A-SB	30/360	30	117,589,000.00	5.729997%	561,487.21	0.00	0.00	561,487.21	561,487.21	0.00	0.00	30.00%	30.01%
A-1A	30/360	30	595,708,000.00	5.746997%	2,852,943.58	0.00	0.00	2,852,943.58	2,852,943.58	0.00	0.00	30.00%	30.01%
X	30/360	30	3,275,606,503.00	0.012301%	33,577.03	0.00	0.00	33,577.03	33,577.03	0.00	0.00	NA	NA
A-M	30/360	30	327,561,000.00	5.746997%	1,568,743.50	0.00	0.00	1,568,743.50	1,568,743.50	0.00	0.00	20.00%	20.00%
A-J	30/360	30	262,048,000.00	5.746997%	1,254,990.97	0.00	0.00	1,254,990.97	1,254,990.97	0.00	0.00	12.00%	12.00%
B	30/360	30	24,567,000.00	5.746997%	117,655.40	0.00	0.00	117,655.40	117,655.40	0.00	0.00	11.25%	11.25%
C	30/360	30	36,851,000.00	5.746997%	176,485.50	0.00	0.00	176,485.50	176,485.50	0.00	0.00	10.13%	10.13%
D	30/360	30	32,756,000.00	5.746997%	156,873.87	0.00	0.00	156,873.87	156,873.87	0.00	0.00	9.13%	9.13%
E	30/360	30	49,134,000.00	5.746997%	235,310.81	0.00	0.00	235,310.81	235,310.81	0.00	0.00	7.63%	7.63%
F	30/360	30	36,851,000.00	5.746997%	176,485.50	0.00	0.00	176,485.50	176,485.50	0.00	0.00	6.50%	6.50%
G	30/360	30	40,945,000.00	5.746997%	196,092.34	0.00	0.00	196,092.34	196,092.34	0.00	0.00	5.25%	5.25%
H	30/360	30	32,756,000.00	5.746997%	156,873.87	0.00	0.00	156,873.87	156,873.87	0.00	0.00	4.25%	4.25%
J	30/360	30	40,945,000.00	5.746997%	196,092.34	0.00	0.00	196,092.34	196,092.34	0.00	0.00	3.00%	3.00%
K	30/360	30	8,189,000.00	5.470000%	37,328.19	0.00	0.00	37,328.19	37,328.19	0.00	0.00	2.75%	2.75%
L	30/360	30	8,189,000.00	5.470000%	37,328.19	0.00	0.00	37,328.19	37,328.19	0.00	0.00	2.50%	2.50%
M	30/360	30	16,378,000.00	5.470000%	74,656.38	0.00	0.00	74,656.38	74,656.38	0.00	0.00	2.00%	2.00%
N	30/360	30	8,189,000.00	5.470000%	37,328.19	0.00	0.00	37,328.19	37,328.19	0.00	0.00	1.75%	1.75%
P	30/360	30	4,094,000.00	5.470000%	18,661.82	0.00	0.00	18,661.82	18,661.82	0.00	0.00	1.63%	1.63%
Q	30/360	30	12,284,000.00	5.470000%	55,994.57	0.00	0.00	55,994.57	55,994.57	0.00	0.00	1.25%	1.25%
NR	30/360	30	40,945,503.00	5.470000%	186,643.25	0.00	0.00	186,643.25	186,643.25	0.00	0.00	0.00%	0.00%
R			0.00	0.000000%	0.00	0.00	0.00	0.00	0.00	0.00	0.00	NA	NA

(1) Determined as follows: (A) the ending balance of all the classes less (B) the sum of (i) the ending balance of the class and (ii) the ending balance of all classes which are not subordinate to the class divided by (A).



**J.P. Morgan Chase Commercial Mortgage Securities Corp.  
Commercial Mortgage Pass-Through Certificates  
Series 2007-CIBC19**

Statement Date: 12-Jul-07  
Payment Date: 12-Jul-07  
Prior Payment: N/A  
Next Payment: 13-Aug-07  
Record Date: 29-Jun-07

**ABN AMRO Acct: 724786.1  
Bond Interest Reconciliation Detail**

Class	Accrual		Opening Balance	Pass-Through Rate	Accrued Certificate Interest	Total Interest Additions	Total Interest Deductions	Distributable Certificate Interest	Interest Payment Amount	Current Period Shortfall Recovery	Remaining Outstanding Interest Shortfalls	Credit Support	
	Method	Days										Original	Current (1)
LR			0.00	0.000000%	0.00	0.00	0.00	0.00	0.00	0.00	0.00	NA	NA
					15,687,418.24	0.00	0.00	15,687,418.24	15,687,418.24	0.00	0.00		

(1) Determined as follows: (A) the ending balance of all the classes less (B) the sum of (i) the ending balance of the class and (ii) the ending balance of all classes which are not subordinate to the class divided by (A).

**J.P. Morgan Chase Commercial Mortgage Securities Corp.**  
**Commercial Mortgage Pass-Through Certificates**  
**Series 2007-CIBC19**

Statement Date: 12-Jul-07  
Payment Date: 12-Jul-07  
Prior Payment: N/A  
Next Payment: 13-Aug-07  
Record Date: 29-Jun-07

**ABN AMRO Acct: 724786.1**  
**Bond Interest Reconciliation Detail**

Class	Prior Interest Due Date	Current Interest Due Date	Additions					Deductions			Distributable Certificate Interest	Interest Payment Amount
			Prior Interest Shortfall Due	Interest Accrual on Prior Shortfall	Prepayment Premiums	Yield Maintenance	Other Interest Proceeds (1)	Allocable PPIS	Deferred & Accretion Interest	Interest Loss Expense		
A-1	1-Jun-2007	1-Jul-2007	0.00	0.00	0.00	0.00	0.00	0.00	0.00	0.00	244,516.55	244,516.55
A-2	1-Jun-2007	1-Jul-2007	0.00	0.00	0.00	0.00	0.00	0.00	0.00	0.00	726,104.38	726,104.38
A-3	1-Jun-2007	1-Jul-2007	0.00	0.00	0.00	0.00	0.00	0.00	0.00	0.00	862,049.60	862,049.60
A-4	1-Jun-2007	1-Jul-2007	0.00	0.00	0.00	0.00	0.00	0.00	0.00	0.00	5,723,195.20	5,723,195.20
A-SB	1-Jun-2007	1-Jul-2007	0.00	0.00	0.00	0.00	0.00	0.00	0.00	0.00	561,487.21	561,487.21
A-1A	1-Jun-2007	1-Jul-2007	0.00	0.00	0.00	0.00	0.00	0.00	0.00	0.00	2,852,943.58	2,852,943.58
X	1-Jun-2007	1-Jul-2007	0.00	0.00	0.00	0.00	0.00	0.00	0.00	0.00	33,577.03	33,577.03
A-M	1-Jun-2007	1-Jul-2007	0.00	0.00	0.00	0.00	0.00	0.00	0.00	0.00	1,568,743.50	1,568,743.50
A-J	1-Jun-2007	1-Jul-2007	0.00	0.00	0.00	0.00	0.00	0.00	0.00	0.00	1,254,990.97	1,254,990.97
B	1-Jun-2007	1-Jul-2007	0.00	0.00	0.00	0.00	0.00	0.00	0.00	0.00	117,655.40	117,655.40
C	1-Jun-2007	1-Jul-2007	0.00	0.00	0.00	0.00	0.00	0.00	0.00	0.00	176,485.50	176,485.50
D	1-Jun-2007	1-Jul-2007	0.00	0.00	0.00	0.00	0.00	0.00	0.00	0.00	156,873.87	156,873.87
E	1-Jun-2007	1-Jul-2007	0.00	0.00	0.00	0.00	0.00	0.00	0.00	0.00	235,310.81	235,310.81
F	1-Jun-2007	1-Jul-2007	0.00	0.00	0.00	0.00	0.00	0.00	0.00	0.00	176,485.50	176,485.50
G	1-Jun-2007	1-Jul-2007	0.00	0.00	0.00	0.00	0.00	0.00	0.00	0.00	196,092.34	196,092.34
H	1-Jun-2007	1-Jul-2007	0.00	0.00	0.00	0.00	0.00	0.00	0.00	0.00	156,873.87	156,873.87
J	1-Jun-2007	1-Jul-2007	0.00	0.00	0.00	0.00	0.00	0.00	0.00	0.00	196,092.34	196,092.34
K	1-Jun-2007	1-Jul-2007	0.00	0.00	0.00	0.00	0.00	0.00	0.00	0.00	37,328.19	37,328.19
L	1-Jun-2007	1-Jul-2007	0.00	0.00	0.00	0.00	0.00	0.00	0.00	0.00	37,328.19	37,328.19
M	1-Jun-2007	1-Jul-2007	0.00	0.00	0.00	0.00	0.00	0.00	0.00	0.00	74,656.38	74,656.38
N	1-Jun-2007	1-Jul-2007	0.00	0.00	0.00	0.00	0.00	0.00	0.00	0.00	37,328.19	37,328.19
P	1-Jun-2007	1-Jul-2007	0.00	0.00	0.00	0.00	0.00	0.00	0.00	0.00	18,661.82	18,661.82
Q	1-Jun-2007	1-Jul-2007	0.00	0.00	0.00	0.00	0.00	0.00	0.00	0.00	55,994.57	55,994.57
NR	1-Jun-2007	1-Jul-2007	0.00	0.00	0.00	0.00	0.00	0.00	0.00	0.00	186,643.25	186,643.25
R	1-Jun-2007	1-Jul-2007	0.00	0.00	0.00	0.00	0.00	0.00	0.00	0.00	0.00	0.00

(1) Other Interest Proceeds are additional interest amounts specifically allocated to the bond(s) and used in determining the Bondholder's Distributable Interest.

**J.P. Morgan Chase Commercial Mortgage Securities Corp.  
Commercial Mortgage Pass-Through Certificates  
Series 2007-CIBC19**

Statement Date: 12-Jul-07  
Payment Date: 12-Jul-07  
Prior Payment: N/A  
Next Payment: 13-Aug-07  
Record Date: 29-Jun-07

**ABN AMRO Acct: 724786.1  
Bond Interest Reconciliation Detail**

Class	Prior Interest Due Date	Current Interest Due Date	Additions					Deductions			Distributable Certificate Interest	Interest Payment Amount
			Prior Interest Shortfall Due	Interest Accrual on Prior Shortfall	Prepayment Premiums	Yield Maintenance	Other Interest Proceeds (1)	Allocable PPIS	Deferred & Accretion Interest	Interest Loss Expense		
LR	1-Jun-2007	1-Jul-2007	0.00	0.00	0.00	0.00	0.00	0.00	0.00	0.00	0.00	0.00
			0.00	0.00	0.00	0.00	0.00	0.00	0.00	0.00	15,687,418.24	15,687,418.24

(1) Other Interest Proceeds are additional interest amounts specifically allocated to the bond(s) and used in determining the Bondholder's Distributable Interest.



**J.P. Morgan Chase Commercial Mortgage Securities Corp.**  
**Commercial Mortgage Pass-Through Certificates**  
**Series 2007-CIBC19**

Statement Date: 12-Jul-07  
 Payment Date: 12-Jul-07  
 Prior Payment: N/A  
 Next Payment: 13-Aug-07  
 Record Date: 29-Jun-07

**ABN AMRO Acct: 724786.1**  
**Bond Principal Reconciliation**

Class	Original Class Balance	Beginning Class Balance	Additions				Losses			Ending Class Balance	Rated Final Maturity	Credit Support	
			Scheduled Principal Payment	Unscheduled Principal Payment	Extra Principal Payment Amt	Prior Loss Reimburs.	Current Losses	Cumulative Losses	Interest on Losses			Original	Current
A-1	52,983,000.00	52,983,000.00	661,077.34	0.00	0.00	0.00	0.00	0.00	0.00	52,321,922.66	2/12/2049	30.00%	30.01%
A-2	151,614,000.00	151,614,000.00	0.00	0.00	0.00	0.00	0.00	0.00	0.00	151,614,000.00	2/12/2049	30.00%	30.01%
A-3	180,000,000.00	180,000,000.00	0.00	0.00	0.00	0.00	0.00	0.00	0.00	180,000,000.00	2/12/2049	30.00%	30.01%
A-4	1,195,030,000.00	1,195,030,000.00	0.00	0.00	0.00	0.00	0.00	0.00	0.00	1,195,030,000.00	2/12/2049	30.00%	30.01%
A-SB	117,589,000.00	117,589,000.00	0.00	0.00	0.00	0.00	0.00	0.00	0.00	117,589,000.00	2/12/2049	30.00%	30.01%
A-1A	595,708,000.00	595,708,000.00	89,433.41	0.00	0.00	0.00	0.00	0.00	0.00	595,618,566.59	2/12/2049	30.00%	30.01%
A-M	327,561,000.00	327,561,000.00	0.00	0.00	0.00	0.00	0.00	0.00	0.00	327,561,000.00	2/12/2049	20.00%	20.00%
A-J	262,048,000.00	262,048,000.00	0.00	0.00	0.00	0.00	0.00	0.00	0.00	262,048,000.00	2/12/2049	12.00%	12.00%
B	24,567,000.00	24,567,000.00	0.00	0.00	0.00	0.00	0.00	0.00	0.00	24,567,000.00	2/12/2049	11.25%	11.25%
C	36,851,000.00	36,851,000.00	0.00	0.00	0.00	0.00	0.00	0.00	0.00	36,851,000.00	2/12/2049	10.13%	10.13%
D	32,756,000.00	32,756,000.00	0.00	0.00	0.00	0.00	0.00	0.00	0.00	32,756,000.00	2/12/2049	9.13%	9.13%
E	49,134,000.00	49,134,000.00	0.00	0.00	0.00	0.00	0.00	0.00	0.00	49,134,000.00	2/12/2049	7.63%	7.63%
F	36,851,000.00	36,851,000.00	0.00	0.00	0.00	0.00	0.00	0.00	0.00	36,851,000.00	2/12/2049	6.50%	6.50%
G	40,945,000.00	40,945,000.00	0.00	0.00	0.00	0.00	0.00	0.00	0.00	40,945,000.00	2/12/2049	5.25%	5.25%
H	32,756,000.00	32,756,000.00	0.00	0.00	0.00	0.00	0.00	0.00	0.00	32,756,000.00	2/12/2049	4.25%	4.25%
J	40,945,000.00	40,945,000.00	0.00	0.00	0.00	0.00	0.00	0.00	0.00	40,945,000.00	2/12/2049	3.00%	3.00%
K	8,189,000.00	8,189,000.00	0.00	0.00	0.00	0.00	0.00	0.00	0.00	8,189,000.00	2/12/2049	2.75%	2.75%
L	8,189,000.00	8,189,000.00	0.00	0.00	0.00	0.00	0.00	0.00	0.00	8,189,000.00	2/12/2049	2.50%	2.50%
M	16,378,000.00	16,378,000.00	0.00	0.00	0.00	0.00	0.00	0.00	0.00	16,378,000.00	2/12/2049	2.00%	2.00%
N	8,189,000.00	8,189,000.00	0.00	0.00	0.00	0.00	0.00	0.00	0.00	8,189,000.00	2/12/2049	1.75%	1.75%
P	4,094,000.00	4,094,000.00	0.00	0.00	0.00	0.00	0.00	0.00	0.00	4,094,000.00	2/12/2049	1.63%	1.63%
Q	12,284,000.00	12,284,000.00	0.00	0.00	0.00	0.00	0.00	0.00	0.00	12,284,000.00	2/12/2049	1.25%	1.25%
NR	40,945,503.00	40,945,503.00	0.00	0.00	0.00	0.00	0.00	0.00	0.00	40,945,503.00	2/12/2049	0.00%	0.00%

Statement Date:	12-Jul-07
Payment Date:	12-Jul-07
Prior Payment:	N/A
Next Payment:	13-Aug-07
Record Date:	29-Jun-07

***ABN AMRO Acct: 724786.1***  
***Bond Principal Reconciliation***

[illegible]

**J.P. Morgan Chase Commercial Mortgage Securities Corp.  
Commercial Mortgage Pass-Through Certificates  
Series 2007-CIBC19**

Statement Date: 12-Jul-07  
Payment Date: 12-Jul-07  
Prior Payment: N/A  
Next Payment: 13-Aug-07  
Record Date: 29-Jun-07

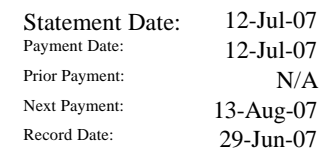
**ABN AMRO Acct: 724786.1**

**Rating Information**

		Original Ratings			Rating Change/Change Date(1)		
Class	CUSIP	Fitch	Moody's	S&P	Fitch	Moody's	S&P
A-1	46630VAA0	NR	Aaa	AAA			
A-2	46630VAB8	NR	Aaa	AAA			
A-3	46630VAC6	NR	Aaa	AAA			
A-4	46630VAD4	NR	Aaa	AAA			
A-SB	46630VAE2	NR	Aaa	AAA			
A-1A	46630VAF9	NR	Aaa	AAA			
X	46630VAG7	NR	Aaa	AAA			
A-M	46630VAJ1	NR	Aaa	AAA			
A-J	46630VAL6	NR	Aaa	AAA			
B	46630VAN2	NR	Aa1	AA+			
C	46630VAP7	NR	Aa2	AA			
D	46630VAQ5	NR	Aa3	AA-			
E	46630VAR3	NR	A2	A			
F	46630VAS1	NR	A3	A-			
G	46630VAT9	NR	Baa1	BBB+			
H	46630VAU6	NR	Baa2	BBB			
J	46630VAV4	NR	Baa3	BBB-			
K	46630VAW2	NR	Ba1	BB+			
L	46630VAX0	NR	Ba2	BB			
M	46630VAY8	NR	Ba3	BB-			
N	46630VAZ5	NR	B1	B+			
P	46630VBA9	NR	B2	B			

NR - Designates that the class was not rated by the rating agency.

(1) Changed ratings provided on this report are based on information provided by the applicable rating agency via electronic transmission. It shall be understood that this transmission will generally have been provided to LaSalle within 30 days of the payment date listed on this statement. Because ratings may have changed during the 30 day window, or may not be being provided by the rating agency in an electronic format and therefore not being updated on this report, LaSalle recommends that investors obtain current rating information directly from the rating agency.



**J.P. Morgan Chase Commercial Mortgage Securities Corp.  
Commercial Mortgage Pass-Through Certificates  
Series 2007-CIBC19**

Statement Date: 12-Jul-07  
Payment Date: 12-Jul-07  
Prior Payment: N/A  
Next Payment: 13-Aug-07  
Record Date: 29-Jun-07

**ABN AMRO Acct: 724786.1  
Asset-Backed Facts ~ 15 Month Historical Loan Status Summary**

Distribution Date	Delinquency Aging Categories										Special Event Categories (1)					
	Delinq 1 Month		Delinq 2 Months		Delinq 3+ Months		Foreclosure		REO		Modifications		Specially Serviced		Bankruptcy	
	#	Balance	#	Balance	#	Balance	#	Balance	#	Balance	#	Balance	#	Balance	#	Balance
7/12/2007	0	0.00	0	0.00	0	0	0	0.00	0	0.00	0	0.00	0	0.00	0	0.00
	0.00%	0.00%	0.00%	0.00%	0.00%	0.00%	0.00%	0.00%	0.00%	0.00%	0.00%	0.00%	0.00%	0.00%	0.00%	0.00%

(1) Note: Modification, Specially Serviced & Bankruptcy Totals are Included in the Appropriate Delinquency Aging Category



**J.P. Morgan Chase Commercial Mortgage Securities Corp.**  
**Commercial Mortgage Pass-Through Certificates**  
**Series 2007-CIBC19**

Statement Date: 12-Jul-07  
Payment Date: 12-Jul-07  
Prior Payment: N/A  
Next Payment: 13-Aug-07  
Record Date: 29-Jun-07

**ABN AMRO Acct: 724786.1**  
**Asset-Backed Facts ~ 15 Month Historical Loan Status Summary**  
**Loan Group I**

Distribution Date	Delinquency Aging Categories										Special Event Categories (1)					
	Delinq 1 Month		Delinq 2 Months		Delinq 3+ Months		Foreclosure		REO		Modifications		Specially Serviced		Bankruptcy	
	#	Balance	#	Balance	#	Balance	#	Balance	#	Balance	#	Balance	#	Balance	#	Balance
7/12/2007	0	0.00	0	0.00	0	0	0	0.00	0	0.00	0	0.00	0	0.00	0	0.00
	0.00%	0.00%	0.00%	0.00%	0.00%	0.00%	0.00%	0.00%	0.00%	0.00%	0.00%	0.00%	0.00%	0.00%	0.00%	0.00%

(1) Note: Modification, Specially Serviced & Bankruptcy Totals are Included in the Appropriate Delinquency Aging Category

**J.P. Morgan Chase Commercial Mortgage Securities Corp.**  
**Commercial Mortgage Pass-Through Certificates**  
**Series 2007-CIBC19**

Statement Date: 12-Jul-07  
 Payment Date: 12-Jul-07  
 Prior Payment: N/A  
 Next Payment: 13-Aug-07  
 Record Date: 29-Jun-07

**ABN AMRO Acct: 724786.1**  
**Asset-Backed Facts ~ 15 Month Historical Loan Status Summary**  
**Loan Group II**

Distribution Date	Delinquency Aging Categories										Special Event Categories (1)					
	Delinq 1 Month		Delinq 2 Months		Delinq 3+ Months		Foreclosure		REO		Modifications		Specially Serviced		Bankruptcy	
	#	Balance	#	Balance	#	Balance	#	Balance	#	Balance	#	Balance	#	Balance	#	Balance
7/12/2007	0	0.00	0	0.00	0	0	0	0.00	0	0.00	0	0.00	0	0.00	0	0.00
	0.00%	0.00%	0.00%	0.00%	0.00%	0.00%	0.00%	0.00%	0.00%	0.00%	0.00%	0.00%	0.00%	0.00%	0.00%	0.00%

(1) Note: Modification, Specially Serviced & Bankruptcy Totals are Included in the Appropriate Delinquency Aging Category

**J.P. Morgan Chase Commercial Mortgage Securities Corp.  
Commercial Mortgage Pass-Through Certificates  
Series 2007-CIBC19**

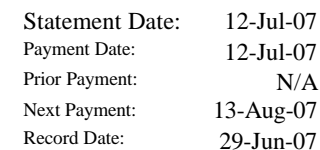
Statement Date: 12-Jul-07  
Payment Date: 12-Jul-07  
Prior Payment: N/A  
Next Payment: 13-Aug-07  
Record Date: 29-Jun-07

**ABN AMRO Acct: 724786.1**

**Delinquent Loan Detail**

Disclosure Control #	Paid Thru Date	Current P&I Advance	Outstanding P&I Advances**	Out. Property Protection Advances	Loan Status Code (1)	Special Servicer Transfer Date	Foreclosure Date	Bankruptcy Date	REO Date
8	1-Jun-07	259,404.71	259,404.71	0.00	A				
11	1-Jun-07	183,666.67	183,666.67	0.00	A				
13	1-Jun-07	173,983.34	173,983.34	0.00	A				
32	1-Jun-07	132,266.67	132,266.67	0.00	A				
34	1-Jun-07	116,783.34	116,783.34	0.00	A				
43	1-Jun-07	124,466.40	124,466.40	0.00	A				
50	1-Jun-07	81,055.00	81,055.00	0.00	A				
71	1-Jun-07	65,333.34	65,333.34	0.00	A				
80	1-Jun-07	58,102.50	58,102.50	0.00	A				
83	1-Jun-07	59,600.00	59,600.00	0.00	A				
84	1-Jun-07	56,100.00	56,100.00	0.00	A				
92	1-Jun-07	54,720.00	54,720.00	0.00	A				
100	1-Jun-07	46,447.50	46,447.50	0.00	A				
106	1-Jun-07	44,966.67	44,966.67	0.00	A				
113	1-Jun-07	41,873.33	41,873.33	0.00	A				
118	1-Jun-07	39,830.00	39,830.00	0.00	A				
131	1-Jun-07	38,823.33	38,823.33	0.00	A				
141	1-Jun-07	40,136.23	40,136.23	0.00	A				
147	1-Jun-07	37,658.99	37,658.99	0.00	A				
151	1-Jun-07	31,040.00	31,040.00	0.00	A				
155	1-Jun-07	46,678.72	46,678.72	0.00	A				
173	1-Jun-07	26,568.75	26,568.75	0.00	A				
175	1-Jun-07	26,550.00	26,550.00	0.00	A				
178	1-Jun-07	27,079.33	27,079.33	0.00	A				
189	1-Jun-07	29,154.25	29,154.25	0.00	A				
196	1-Jun-07	21,385.00	21,385.00	0.00	A				
199	1-Jun-07	21,150.00	21,150.00	0.00	A				
<b>(1) :Legend :</b> <b>A. In Grace Period</b> <b>1. Delinq. 1 month</b> <b>3. Delinquent 3 + months</b> <b>5. Non Performing Matured Balloon</b> <b>9. REO</b> <b>B. Late Payment but &lt; 1 month delinq.</b> <b>2. Delinq. 2 months</b> <b>4. Performing Matured Balloon</b> <b>7. Foreclosure</b>									

\*\* Outstanding P&I Advances include the current period P&I Advances and may include Servicer Advances.



### *Delinquent Loan Detail*

*\*\* Outstanding P&I Advances include the current period P&I Advances and may include Servicer Advances.*

**J.P. Morgan Chase Commercial Mortgage Securities Corp.  
Commercial Mortgage Pass-Through Certificates  
Series 2007-CIBC19**

Statement Date: 12-Jul-07  
Payment Date: 12-Jul-07  
Prior Payment: N/A  
Next Payment: 13-Aug-07  
Record Date: 29-Jun-07

**ABN AMRO Acct: 724786.1  
Asset-Backed Facts ~ 15 Month Historical Payoff/Loss Summary**

Distribution Date	Ending Pool (1)		Payoffs (2)		Penalties		Appraisal Reduct. (2)		Liquidations (2)		Realized Losses (2)		Remaining Term		Curr Weighted Avg.	
	#	Balance	#	Balance	#	Amount	#	Balance	#	Balance	#	Amount	Life	Amort	Coupon	Remit
12-Jul-07	241	3,274,855,993	0	0	0	0	0	0	0	0	0	0	114	351	5.77%	5.75%
	100.00%	99.98%	0.00%	0.00%			0.00%	0.00%	0.00%	0.00%	0.00%	0.00%				

(1) Percentage based on pool as of cutoff. (2) Percentage based on pool as of beginning of period.

**J.P. Morgan Chase Commercial Mortgage Securities Corp.  
Commercial Mortgage Pass-Through Certificates  
Series 2007-CIBC19**

Statement Date: 12-Jul-07  
Payment Date: 12-Jul-07  
Prior Payment: N/A  
Next Payment: 13-Aug-07  
Record Date: 29-Jun-07

**ABN AMRO Acct: 724786.1**

**Asset-Backed Facts ~ 15 Month Historical Payoff/Loss Summary  
Loan Group I**

Distribution Date	Ending Pool (1)		Payoffs (2)		Penalties		Appraisal Reduct. (2)		Liquidations (2)		Realized Losses (2)		Remaining Term		Curr Weighted Avg.	
	#	Balance	#	Balance	#	Amount	#	Balance	#	Balance	#	Amount	Life	Amort	Coupon	Remit
12-Jul-07	182	2,679,236,890	0	0	0	0	0	0	0	0	0	0	114	352	5.78%	5.75%
	75.52%	81.79%	0.00%	0.00%			0.00%	0.00%	0.00%	0.00%	0.00%	0.00%				

(1) Percentage based on pool as of cutoff. (2) Percentage based on pool as of beginning of period.

**J.P. Morgan Chase Commercial Mortgage Securities Corp.  
Commercial Mortgage Pass-Through Certificates  
Series 2007-CIBC19**

Statement Date: 12-Jul-07  
Payment Date: 12-Jul-07  
Prior Payment: N/A  
Next Payment: 13-Aug-07  
Record Date: 29-Jun-07

**ABN AMRO Acct: 724786.1**

**Asset-Backed Facts ~ 15 Month Historical Payoff/Loss Summary  
Loan Group II**

Distribution Date	Ending Pool (1)		Payoffs (2)		Penalties		Appraisal Reduct. (2)		Liquidations (2)		Realized Losses (2)		Remaining Term		Curr Weighted Avg.	
	#	Balance	#	Balance	#	Amount	#	Balance	#	Balance	#	Amount	Life	Amort	Coupon	Remit
12-Jul-07	59	595,619,103	0	0	0	0	0	0	0	0	0	0	116	344	5.76%	5.74%
	24.48%	18.18%	0.00%	0.00%			0.00%	0.00%	0.00%	0.00%	0.00%	0.00%				

(1) Percentage based on pool as of cutoff. (2) Percentage based on pool as of beginning of period.



***J.P. Morgan Chase Commercial Mortgage Securities Corp.  
Commercial Mortgage Pass-Through Certificates  
Series 2007-CIBC19***

Statement Date: 12-Jul-07  
Payment Date: 12-Jul-07  
Prior Payment: N/A  
Next Payment: 13-Aug-07  
Record Date: 29-Jun-07

***ABN AMRO Acct: 724786.1  
Historical Collateral Level Prepayment Report***

Disclosure Control #	Payoff Period	Initial Balance	Type	Payoff Amount	Penalty Amount	Prepayment Date	Maturity Date	Property Type	Geographic Location

Current  
Cumulative





***J.P. Morgan Chase Commercial Mortgage Securities Corp.  
Commercial Mortgage Pass-Through Certificates  
Series 2007-CIBC19***

Statement Date: 12-Jul-07  
Payment Date: 12-Jul-07  
Prior Payment: N/A  
Next Payment: 13-Aug-07  
Record Date: 29-Jun-07

***ABN AMRO Acct: 724786.1  
Defeased Loans***

Disclosure  
Control #

**J.P. Morgan Chase Commercial Mortgage Securities Corp.**  
**Commercial Mortgage Pass-Through Certificates**  
**Series 2007-CIBC19**

Statement Date: 12-Jul-07  
Payment Date: 12-Jul-07  
Prior Payment: N/A  
Next Payment: 13-Aug-07  
Record Date: 29-Jun-07

**ABN AMRO Acct: 724786.1**  
**Mortgage Loan Characteristics**

**Distribution of Principal Balances**

Current Scheduled Balance	# of Loans	Scheduled Balance	% of Balance	Weighted Average		
				Term	Coupon	PFY DSCR
0 to 3,000,000	11	27,066,721	0.83%	117	5.86%	0.00
3,000,000 to 4,000,000	19	68,182,771	2.08%	113	5.85%	0.00
4,000,000 to 5,000,000	25	111,034,294	3.39%	117	5.81%	0.00
5,000,000 to 7,000,000	49	287,987,871	8.79%	116	5.86%	0.00
7,000,000 to 10,000,000	40	339,058,930	10.35%	111	5.79%	0.00
10,000,000 to 15,000,000	31	380,103,031	11.61%	115	5.80%	0.00
15,000,000 to 25,000,000	35	641,700,109	19.59%	114	5.85%	0.00
25,000,000 to 50,000,000	25	823,271,414	25.14%	119	5.73%	0.00
50,000,000 to 150,000,000	5	371,450,851	11.34%	103	5.74%	0.00
150,000,000 & Above	1	225,000,000	6.87%	116	5.49%	0.00
241 3,274,855,993 100.00%						

Average Schedule Balance 13,588,614  
Maximum Schedule Balance 225,000,000  
Minimum Schedule Balance 996,906

**Distribution of Remaining Term (Fully Amortizing)**

Fully Amortizing Mortgage Loans	# of Loans	Scheduled Balance	% of Balance	Weighted Average		
				Term	Coupon	PFY DSCR
0 to 72	2	29,500,000	0.90%	58	5.89%	0.00
73 to 84	1	65,000,000	1.98%	81	5.84%	0.00
85 to 120	60	1,193,856,000	36.46%	117	5.64%	0.00
121 & Above	1	25,836,333	0.79%	237	6.08%	0.00
64 1,314,192,333 40.13%						

Minimum Remaining Term 57  
Maximum Remaining Term 237

**Distribution of Mortgage Interest Rates**

Current Mortgage Interest Rate	# of Loans	Scheduled Balance	% of Balance	Weighted Average		
				Term	Coupon	PFY DSCR
0.000% to 5.500%	4	377,000,000	11.51%	115	5.47%	0.00
5.500% to 5.750%	95	1,312,165,338	40.07%	117	5.66%	0.00
5.750% to 5.999%	113	1,253,415,839	38.27%	113	5.85%	0.00
6.000% to 6.250%	18	208,783,881	6.38%	112	6.14%	0.00
6.250% to 6.500%	6	78,414,227	2.39%	108	6.39%	0.00
6.500% & Above	5	45,076,709	1.38%	92	6.77%	0.00
241 3,274,855,993 100.00%						

Minimum Mortgage Interest Rate 5.396%  
Maximum Mortgage Interest Rate 7.600%

**Distribution of Remaining Term (Balloon)**

Balloon Mortgage Loans	# of Loans	Scheduled Balance	% of Balance	Weighted Average		
				Term	Coupon	PFY DSCR
0 to 72	9	140,530,760	4.29%	58	6.15%	0.00
73 to 84	1	3,960,000	0.12%	83	6.24%	0.00
85 to 120	166	1,810,788,639	55.29%	117	5.82%	0.00
121 & Above	1	5,384,261	0.16%	141	5.87%	0.00
177 1,960,663,660 59.87%						

Minimum Remaining Term 55  
Maximum Remaining Term 141

**J.P. Morgan Chase Commercial Mortgage Securities Corp.**  
**Commercial Mortgage Pass-Through Certificates**  
**Series 2007-CIBC19**

Statement Date: 12-Jul-07  
 Payment Date: 12-Jul-07  
 Prior Payment: N/A  
 Next Payment: 13-Aug-07  
 Record Date: 29-Jun-07

**ABN AMRO Acct: 724786.1**  
**Mortgage Loan Characteristics**

**Distribution of DSCR (PFY)**

Debt Service Coverage Ratio	# of Loans	Scheduled Balance	% of Balance	WAMM	WAC	PFY DSCR
1.000 1.100	0	0	0.00%	0	0.00%	0.00
1.100 1.200	0	0	0.00%	0	0.00%	0.00
1.200 1.300	0	0	0.00%	0	0.00%	0.00
1.300 1.400	0	0	0.00%	0	0.00%	0.00
1.400 1.500	0	0	0.00%	0	0.00%	0.00
1.500 1.700	0	0	0.00%	0	0.00%	0.00
1.700 2.000	0	0	0.00%	0	0.00%	0.00
2.000 & Above	0	0	0.00%	0	0.00%	0.00
Unknown	241	3,274,855,993	100.00%	114	5.77%	0.00
	241	3,274,855,993	100.00%			

Maximum DSCR 0.000

Minimum DSCR 0.000

**Distribution of DSCR (Cutoff)**

Debt Service Coverage Ratio	# of Loans	Scheduled Balance	% of Balance	WAMM	WAC	PFY DSCR
1.000 1.100	1	18,000,000	0.55%	116	5.84%	0.00
1.100 1.200	50	569,899,255	17.40%	114	5.85%	0.00
1.200 1.300	85	1,379,629,983	42.13%	115	5.71%	0.00
1.300 1.400	43	580,368,627	17.72%	105	5.84%	0.00
1.400 1.500	30	417,452,887	12.75%	124	5.78%	0.00
1.500 1.700	21	223,393,596	6.82%	114	5.81%	0.00
1.700 2.000	8	37,511,644	1.15%	117	5.72%	0.00
2.000 & Above	3	48,600,000	1.48%	107	5.45%	0.00
	241	3,274,855,993	100.00%			

Maximum DSCR 2.760

Minimum DSCR 1.060

**Geographic Distribution**

Geographic Location	# of Loans	Scheduled Balance	% of Balance	WAMM	WAC	PFY DSCR
New York	15	404,505,000	12.35%	117	5.63%	0.00
Texas	28	328,917,227	10.04%	114	5.87%	0.00
Pennsylvania	15	301,868,116	9.22%	110	5.78%	0.00
Illinois	19	288,882,566	8.82%	101	5.90%	0.00
Florida	13	266,600,408	8.14%	114	5.65%	0.00
California	19	223,590,805	6.83%	118	5.73%	0.00
Multiple States	5	147,000,000	4.49%	113	5.63%	0.00
Arizona	10	137,316,342	4.19%	109	5.94%	0.00
New Jersey	14	136,232,046	4.16%	118	5.78%	0.00
Ohio	9	117,734,173	3.60%	116	5.88%	0.00
Massachusetts	10	102,556,655	3.13%	108	5.79%	0.00
Utah	9	92,210,014	2.82%	117	5.71%	0.00
Indiana	8	88,843,000	2.71%	116	5.67%	0.00
Colorado	5	74,270,000	2.27%	117	5.72%	0.00
Michigan	9	70,037,398	2.14%	117	5.77%	0.00
Tennessee	2	64,700,000	1.98%	118	5.82%	0.00
Connecticut	3	62,795,230	1.92%	116	5.91%	0.00
Maryland	8	55,932,995	1.71%	112	5.80%	0.00
South Carolina	3	37,064,470	1.13%	201	6.27%	0.00
Louisiana	3	35,460,501	1.08%	118	5.71%	0.00
Kentucky	4	30,913,692	0.94%	114	6.00%	0.00
North Carolina	4	28,856,139	0.88%	119	5.73%	0.00
Oklahoma	2	25,100,000	0.77%	118	5.76%	0.00
Virginia	3	24,787,290	0.76%	118	5.68%	0.00
Washington	2	18,272,265	0.56%	118	5.70%	0.00
Georgia	3	16,637,202	0.51%	81	5.88%	0.00
Mississippi	3	15,042,520	0.46%	116	5.92%	0.00
Missouri	2	10,069,502	0.31%	117	5.74%	0.00
Wisconsin	1	9,525,000	0.29%	56	5.97%	0.00
North Dakota	2	9,500,000	0.29%	117	5.63%	0.00
Nevada	1	9,000,000	0.27%	117	5.75%	0.00
Oregon	1	8,640,000	0.26%	118	5.76%	0.00
Delaware	1	8,200,000	0.25%	118	5.78%	0.00
Nebraska	1	7,735,437	0.24%	118	5.88%	0.00
Minnesota	2	7,600,000	0.23%	117	5.64%	0.00
West Virginia	1	4,500,000	0.14%	119	5.74%	0.00
District of Columbia	1	3,960,000	0.12%	83	6.24%	0.00
	241	3,274,855,993	100.00%			

**J.P. Morgan Chase Commercial Mortgage Securities Corp.**  
**Commercial Mortgage Pass-Through Certificates**  
**Series 2007-CIBC19**

Statement Date: 12-Jul-07  
Payment Date: 12-Jul-07  
Prior Payment: N/A  
Next Payment: 13-Aug-07  
Record Date: 29-Jun-07

**ABN AMRO Acct: 724786.1**  
**Mortgage Loan Characteristics**

**Distribution of Property Types**

Property Types	# of Loans	Scheduled Balance	% of Balance	WAMM	WAC	PFY DSCR
Retail	72	909,865,439	27.78%	116	5.78%	0.00
Office	44	810,154,370	24.74%	112	5.70%	0.00
Lodging	25	426,850,407	13.03%	102	5.90%	0.00
Multifamily	36	393,885,103	12.03%	115	5.78%	0.00
Industrial	21	316,403,628	9.66%	125	5.77%	0.00
Manufactured Housing	22	198,262,000	6.05%	117	5.73%	0.00
Mixed Use	12	124,761,018	3.81%	118	5.83%	0.00
Self Storage	5	48,369,506	1.48%	118	5.66%	0.00
Various	3	42,654,523	1.30%	117	5.77%	0.00
Other	1	3,650,000	0.11%	119	5.87%	0.00
<b>241 3,274,855,993 100.00%</b>						

**Distribution of Loan Seasoning**

Number of Months	# of Loans	Scheduled Balance	% of Balance	WAMM	WAC	PFY DSCR
0 to 12	241	3,274,855,993	100.00%	114	5.77%	0.00
13 to 24	0	0	0.00%	0	0.00%	0.00
25 to 36	0	0	0.00%	0	0.00%	0.00
37 to 48	0	0	0.00%	0	0.00%	0.00
49 to 60	0	0	0.00%	0	0.00%	0.00
61 to 72	0	0	0.00%	0	0.00%	0.00
73 to 84	0	0	0.00%	0	0.00%	0.00
85 to 96	0	0	0.00%	0	0.00%	0.00
97 to 108	0	0	0.00%	0	0.00%	0.00
109 to 120	0	0	0.00%	0	0.00%	0.00
121 or More	0	0	0.00%	0	0.00%	0.00
<b>241 3,274,855,993 100.00%</b>						

**Distribution of Amortization Type**

Amortization Type	# of Loans	Scheduled Balance	% of Balance	WAMM	WAC	PFY DSCR
Amortizing Balloon	61	576,013,660	17.59%	108	5.93%	0.00
Full Amortizing	1	25,836,333	0.79%	237	6.08%	0.00
IO Maturity Balloon	63	1,288,356,000	39.34%	114	5.66%	0.00
IO/Amortizing/Balloon	116	1,384,650,000	42.28%	115	5.81%	0.00
<b>241 3,274,855,993 100.00%</b>						

**Distribution of Year Loans Maturing**

Year	# of Loans	Scheduled Balance	% of Balance	WAMM	WAC	PFY DSCR
2007	0	0	0.00%	0	0.00%	0.00
2008	0	0	0.00%	0	0.00%	0.00
2009	0	0	0.00%	0	0.00%	0.00
2010	0	0	0.00%	0	0.00%	0.00
2011	0	0	0.00%	0	0.00%	0.00
2012	11	170,030,760	5.19%	58	6.11%	0.00
2013	0	0	0.00%	0	0.00%	0.00
2014	2	68,960,000	2.11%	81	5.86%	0.00
2015	0	0	0.00%	0	0.00%	0.00
2016	5	72,410,815	2.21%	108	5.73%	0.00
2017	221	2,932,233,824	89.54%	117	5.75%	0.00
2018 & Greater	2	31,220,594	0.95%	220	6.04%	0.00
<b>241 3,274,855,993 100.00%</b>						

**J.P. Morgan Chase Commercial Mortgage Securities Corp.  
Commercial Mortgage Pass-Through Certificates  
Series 2007-CIBC19**

Statement Date: 12-Jul-07  
Payment Date: 12-Jul-07  
Prior Payment: N/A  
Next Payment: 13-Aug-07  
Record Date: 29-Jun-07

**ABN AMRO Acct: 724786.1**

**Loan Level Detail**

Disclosure Control #	Group	Property Type	Maturity Date	PFY DSCR	Operating Statement Date	Geo. Location	Ending Principal Balance	Note Rate	Scheduled P&I	Prepayment Amount	Prepayment Date	Loan Status Code (1)
1	JPCIBC190001	Office	1-Mar-17	0.00		NY	225,000,000	5.49%	1,029,938			
2	JPCIBC190001	Retail	1-Apr-17	0.00		FL	110,000,000	5.44%	498,254			
3	JPCIBC190001	Office	1-Apr-17	0.00		TX	85,000,000	5.80%	410,727			
4	JPCIBC190001	Office	1-Apr-14	0.00		PA	65,000,000	5.84%	316,333			
5	JPCIBC190001	Industrial	1-Apr-17	0.00		XX	60,000,000	5.71%	285,700			
6	JPCIBC190001	Lodging	1-Jun-12	0.00		IL	51,450,851	6.22%	316,090			
7	JPCIBC190001	Lodging	1-Apr-17	0.00		CO	45,000,000	5.67%	212,794			
8	JPCIBC190001	Lodging	1-Mar-17	0.00		CT	43,833,543	5.87%	260,136			A
9	JPCIBC190001	Lodging	1-Jun-17	0.00		PA	39,800,000	5.60%	185,816			
10	JPCIBC190001	Office	1-May-17	0.00		PA	38,000,000	5.74%	181,878			
11	JPCIBC190001	Lodging	1-May-17	0.00		TN	38,000,000	5.82%	184,300			A
12	JPCIBC190001	Office	1-Apr-17	0.00		PA	36,500,000	5.86%	178,250			
13	JPCIBC190002	Multifamily	1-May-17	0.00		NY	36,500,000	5.74%	174,592			A
14	JPCIBC190001	Retail	1-Mar-17	0.00		NY	35,500,000	5.67%	167,738			
15	JPCIBC190001	Retail	1-May-17	0.00		IL	35,432,000	5.70%	168,169			
16	JPCIBC190001	Industrial	1-Feb-16	0.00		XX	35,000,000	5.40%	157,383			
17	JPCIBC190001	Retail	1-Apr-17	0.00		IL	35,000,000	5.73%	167,253			
18	JPCIBC190002	Multifamily	1-Apr-17	0.00		NJ	34,766,235	5.60%	242,821			
19	JPCIBC190001	Various	1-Apr-17	0.00		XX	32,000,000	5.72%	152,533			
20	JPCIBC190001	Retail	1-Jun-17	0.00		OH	31,200,000	5.70%	148,070			
21	JPCIBC190001	Retail	1-Jun-17	0.00		PA	31,000,000	5.77%	149,123			
22	JPCIBC190001	Retail	1-May-17	0.00		FL	30,500,000	5.69%	144,621			
23	JPCIBC190001	Industrial	1-Mar-17	0.00		OH	29,600,000	5.88%	145,040			
* NOI and DSCR, if available and reportable under the terms of the trust agreement, are based on information obtained from the related borrower, and no other party to the agreement shall be held liable for the accuracy or methodology used to determine such figures.												
(1) Legend:      A. In Grace Period                      1. Delinquent 1 month                      3. Delinquent 3+ months                      5. Non Performing Matured Balloon                      9. REO B. Late Payment but < 1 month delinq                      2. Delinquent 2 months                      4. Performing Matured Balloon                      7. Foreclosure												

**J.P. Morgan Chase Commercial Mortgage Securities Corp.  
Commercial Mortgage Pass-Through Certificates  
Series 2007-CIBC19**

Statement Date: 12-Jul-07  
Payment Date: 12-Jul-07  
Prior Payment: N/A  
Next Payment: 13-Aug-07  
Record Date: 29-Jun-07

**ABN AMRO Acct: 724786.1**

**Loan Level Detail**

Disclosure Control #	Group	Property Type	Maturity Date	PFY DSCR	Operating Statement Date	Geo. Location	Ending Principal Balance	Note Rate	Scheduled P&I	Prepayment Amount	Prepayment Date	Loan Status Code (1)
24	JPCIBC190002	Multifamily	1-Mar-17	0.00		IN	29,200,000	5.59%	136,023			
25	JPCIBC190001	Retail	1-May-17	0.00		CA	27,000,000	5.66%	127,350			
26	JPCIBC190001	Retail	1-Apr-17	0.00		NJ	27,000,000	5.91%	132,975			
27	JPCIBC190001	Lodging	1-May-12	0.00		IL	26,923,303	5.76%	170,022			
28	JPCIBC190001	Industrial	1-Jun-17	0.00		TN	26,700,000	5.81%	129,273			
29	JPCIBC190001	Lodging	1-May-17	0.00		AZ	26,500,000	5.85%	129,188			
30	JPCIBC190002	Manufactured Housing	1-May-17	0.00		CA	26,480,000	5.62%	123,904			
31	JPCIBC190001	Industrial	1-Apr-27	0.00		SC	25,836,333	6.08%	187,474			
32	JPCIBC190001	Retail	1-May-17	0.00		TX	24,800,000	6.42%	132,680			A
33	JPCIBC190002	Multifamily	1-Jun-17	0.00		NY	24,700,000	6.21%	127,823			
34	JPCIBC190001	Retail	1-Apr-17	0.00		PA	24,500,000	5.74%	117,192			A
35	JPCIBC190001	Office	1-May-17	0.00		AZ	22,000,000	5.78%	105,967			
36	JPCIBC190001	Retail	1-Jun-17	0.00		IL	21,480,412	6.46%	135,330			
37	JPCIBC190002	Manufactured Housing	1-May-17	0.00		CA	21,350,000	5.62%	99,900			
38	JPCIBC190001	Lodging	1-Mar-17	0.00		FL	21,300,000	5.96%	105,852			
39	JPCIBC190001	Industrial	1-Nov-16	0.00		KY	21,000,000	5.98%	104,580			
40	JPCIBC190001	Retail	1-May-17	0.00		TX	21,000,000	5.62%	98,376			
41	JPCIBC190001	Mixed Use	1-Jun-17	0.00		AZ	21,000,000	6.05%	105,875			
42	JPCIBC190001	Office	1-May-17	0.00		UT	19,542,008	5.52%	120,595			
43	JPCIBC190001	Lodging	1-May-12	0.00		AZ	19,170,606	6.77%	124,786			A
44	JPCIBC190002	Multifamily	1-Mar-17	0.00		IN	19,100,000	5.59%	88,974			
45	JPCIBC190001	Office	1-May-17	0.00		UT	19,043,488	5.52%	117,519			
46	JPCIBC190001	Retail	1-Jun-17	0.00		PA	18,750,000	5.89%	92,031			
* NOI and DSCR, if available and reportable under the terms of the trust agreement, are based on information obtained from the related borrower, and no other party to the agreement shall be held liable for the accuracy or methodology used to determine such figures.												
(1) Legend:      A. In Grace Period                      1. Delinquent 1 month                      3. Delinquent 3+ months                      5. Non Performing Matured Balloon                      9. REO B. Late Payment but < 1 month delinq                      2. Delinquent 2 months                      4. Performing Matured Balloon                      7. Foreclosure												

**J.P. Morgan Chase Commercial Mortgage Securities Corp.  
Commercial Mortgage Pass-Through Certificates  
Series 2007-CIBC19**

Statement Date: 12-Jul-07  
Payment Date: 12-Jul-07  
Prior Payment: N/A  
Next Payment: 13-Aug-07  
Record Date: 29-Jun-07

**ABN AMRO Acct: 724786.1**

**Loan Level Detail**

Disclosure Control #	Group	Property Type	Maturity Date	PFY DSCR	Operating Statement Date	Geo. Location	Ending Principal Balance	Note Rate	Scheduled P&I	Prepayment Amount	Prepayment Date	Loan Status Code (1)	
47	JPCIBC190001	Self Storage	1-May-17	0.00		LA	18,463,595	5.67%	106,993			A	
48	JPCIBC190002	Multifamily	1-Mar-17	0.00		TX	18,000,000	5.84%	87,600				
49	JPCIBC190001	Mixed Use	1-Apr-17	0.00		CA	17,600,000	6.14%	90,083				
50	JPCIBC190002	Multifamily	1-May-17	0.00		AZ	17,400,000	5.61%	81,345				
51	JPCIBC190001	Retail	1-May-17	0.00		OK	16,750,000	5.79%	80,847				
52	JPCIBC190001	Retail	1-May-17	0.00		NJ	16,550,000	5.80%	79,985				
53	JPCIBC190001	Retail	1-May-17	0.00		TX	16,500,000	5.67%	77,963				
54	JPCIBC190001	Office	1-Apr-12	0.00		MA	16,500,000	5.61%	77,138				
55	JPCIBC190002	Multifamily	1-May-17	0.00		VA	16,000,000	5.64%	75,200				
56	JPCIBC190001	Retail	1-Jun-17	0.00		LA	16,000,000	5.70%	76,000				
57	JPCIBC190001	Industrial	1-Mar-17	0.00		OH	16,000,000	5.92%	78,933				
58	JPCIBC190001	Retail	1-Mar-17	0.00		TX	16,000,000	5.96%	79,467				
59	JPCIBC190001	Industrial	1-Jan-17	0.00		XX	15,800,000	5.66%	74,563				
60	JPCIBC190002	Manufactured Housing	1-Apr-17	0.00		IL	15,200,000	5.79%	73,355				
61	JPCIBC190002	Multifamily	1-Apr-17	0.00		FL	15,200,000	5.58%	70,642				
62	JPCIBC190001	Office	1-May-17	0.00		CA	15,000,000	5.68%	71,050				
63	JPCIBC190002	Multifamily	1-Apr-17	0.00		IL	15,000,000	5.77%	72,175				
64	JPCIBC190002	Multifamily	1-Apr-17	0.00		MA	15,000,000	5.96%	74,438				
65	JPCIBC190002	Manufactured Housing	1-May-17	0.00		CA	15,000,000	5.70%	71,250				
66	JPCIBC190001	Office	1-May-17	0.00		NY	15,000,000	5.54%	69,250				
67	JPCIBC190001	Retail	1-May-17	0.00		MA	14,700,000	5.69%	69,721				
68	JPCIBC190001	Retail	1-May-17	0.00		TX	14,373,076	5.90%	85,412				
69	JPCIBC190001	Retail	1-Feb-17	0.00		FL	14,200,000	5.89%	69,698				
* NOI and DSCR, if available and reportable under the terms of the trust agreement, are based on information obtained from the related borrower, and no other party to the agreement shall be held liable for the accuracy or methodology used to determine such figures.													
(1) Legend:	A. In Grace Period B. Late Payment but < 1 month delinq	1. Delinquent 1 month 2. Delinquent 2 months	3. Delinquent 3+ months 4. Performing Matured Balloon	5. Non Performing Matured Balloon 7. Foreclosure	9. REO								

**J.P. Morgan Chase Commercial Mortgage Securities Corp.  
Commercial Mortgage Pass-Through Certificates  
Series 2007-CIBC19**

Statement Date: 12-Jul-07  
Payment Date: 12-Jul-07  
Prior Payment: N/A  
Next Payment: 13-Aug-07  
Record Date: 29-Jun-07

**ABN AMRO Acct: 724786.1**

**Loan Level Detail**

Disclosure Control #	Group	Property Type	Maturity Date	PFY DSCR	Operating Statement Date	Geo. Location	Ending Principal Balance	Note Rate	Scheduled P&I	Prepayment Amount	Prepayment Date	Loan Status Code (1)
70	JPCIBC190001	Industrial	1-Apr-17	0.00		MI	14,172,000	5.62%	66,325			A
71	JPCIBC190001	Mixed Use	1-Apr-17	0.00		NY	14,000,000	5.62%	65,567			
72	JPCIBC190001	Office	1-Mar-17	0.00		AZ	13,500,000	5.66%	63,653			
73	JPCIBC190001	Industrial	1-Apr-17	0.00		CO	13,350,000	5.70%	63,413			
74	JPCIBC190002	Manufactured Housing	1-Apr-17	0.00		IL	13,280,000	5.79%	64,089			A
76	JPCIBC190001	Office	1-May-17	0.00		OH	13,107,377	6.53%	88,977			
77	JPCIBC190001	Lodging	1-Jun-12	0.00		FL	13,000,000	6.25%	67,708			
78	JPCIBC190001	Mixed Use	1-May-17	0.00		NY	13,000,000	5.77%	62,508			
79	JPCIBC190001	Retail	1-May-17	0.00		UT	12,974,096	5.61%	74,712			A
80	JPCIBC190001	Mixed Use	1-May-17	0.00		FL	12,700,000	5.51%	58,314			
81	JPCIBC190001	Self Storage	1-Apr-17	0.00		CA	12,500,000	5.68%	59,182			
82	JPCIBC190001	Office	1-May-17	0.00		MD	12,500,000	5.73%	59,651			
83	JPCIBC190001	Retail	1-Mar-17	0.00		FL	12,000,000	5.98%	59,800			A
84	JPCIBC190001	Mixed Use	1-May-17	0.00		CA	12,000,000	5.63%	56,300			A
85	JPCIBC190001	Office	1-Apr-17	0.00		TX	11,920,000	5.78%	57,415			A
86	JPCIBC190002	Manufactured Housing	1-Apr-17	0.00		IL	11,704,000	5.79%	56,484			
87	JPCIBC190001	Office	1-May-17	0.00		MI	11,680,000	5.72%	55,675			
88	JPCIBC190001	Office	1-Mar-17	0.00		UT	11,506,900	5.93%	68,744			
89	JPCIBC190001	Retail	1-Jun-17	0.00		CA	11,500,000	5.90%	56,513			A
90	JPCIBC190002	Multifamily	1-Mar-17	0.00		MI	11,500,000	5.85%	56,063			
91	JPCIBC190001	Retail	1-Mar-17	0.00		MA	11,500,000	5.56%	53,283			
92	JPCIBC190002	Multifamily	1-May-17	0.00		TX	11,400,000	5.78%	54,910			
93	JPCIBC190002	Multifamily	1-Mar-17	0.00		CT	11,000,000	5.84%	53,565			
* NOI and DSCR, if available and reportable under the terms of the trust agreement, are based on information obtained from the related borrower, and no other party to the agreement shall be held liable for the accuracy or methodology used to determine such figures.												
(1) Legend:	A. In Grace Period B. Late Payment but < 1 month delinq	1. Delinquent 1 month 2. Delinquent 2 months	3. Delinquent 3+ months 4. Performing Matured Balloon			5. Non Performing Matured Balloon 7. Foreclosure			9. REO			



**J.P. Morgan Chase Commercial Mortgage Securities Corp.  
Commercial Mortgage Pass-Through Certificates  
Series 2007-CIBC19**

Statement Date: 12-Jul-07  
Payment Date: 12-Jul-07  
Prior Payment: N/A  
Next Payment: 13-Aug-07  
Record Date: 29-Jun-07

**ABN AMRO Acct: 724786.1**

**Loan Level Detail**

Disclosure Control #	Group	Property Type	Maturity Date	PFY DSCR	Operating Statement Date	Geo. Location	Ending Principal Balance	Note Rate	Scheduled P&I	Prepayment Amount	Prepayment Date	Loan Status Code (1)
94	JPCIBC190001	Lodging	1-Jun-17	0.00		NC	10,484,543	5.87%	66,820			
95	JPCIBC190001	Office	1-Jun-17	0.00		FL	10,239,631	5.92%	60,901			
96	JPCIBC190001	Lodging	1-Apr-17	0.00		CA	10,230,000	5.74%	48,947			
97	JPCIBC190001	Mixed Use	1-May-17	0.00		MA	10,081,408	5.97%	60,360			
98	JPCIBC190001	Office	1-Apr-17	0.00		UT	10,000,000	5.70%	47,500			
99	JPCIBC190001	Office	1-Feb-17	0.00		FL	9,975,000	5.72%	47,560			
100	JPCIBC190001	Industrial	1-Apr-17	0.00		PA	9,900,000	5.65%	46,613			A
101	JPCIBC190001	Retail	1-Jun-17	0.00		MD	9,800,000	5.73%	46,795			
102	JPCIBC190001	Retail	1-Feb-12	0.00		GA	9,750,000	5.96%	48,425			
103	JPCIBC190001	Office	1-Apr-17	0.00		OH	9,650,663	5.68%	56,060			
104	JPCIBC190001	Retail	1-Jun-17	0.00		NY	9,600,000	5.82%	46,560			
105	JPCIBC190001	Office	1-Mar-12	0.00		WI	9,525,000	5.97%	47,387			
106	JPCIBC190001	Mixed Use	1-Apr-17	0.00		MA	9,500,000	5.70%	45,125			A
107	JPCIBC190001	Retail	1-Jun-17	0.00		CA	9,289,878	5.53%	52,980			
108	JPCIBC190002	Multifamily	1-Jun-17	0.00		WA	9,300,000	5.80%	44,950			
109	JPCIBC190001	Retail	1-Apr-17	0.00		MD	9,100,000	5.63%	42,671			
110	JPCIBC190001	Retail	1-Apr-17	0.00		NV	9,000,000	5.75%	43,125			
111	JPCIBC190001	Lodging	1-Apr-17	0.00		WA	8,972,265	5.60%	51,664			
112	JPCIBC190001	Industrial	1-Jun-17	0.00		NC	8,900,000	5.72%	42,423			
113	JPCIBC190002	Multifamily	1-Apr-17	0.00		TX	8,800,000	5.73%	42,020			A
114	JPCIBC190002	Manufactured Housing	1-Apr-17	0.00		IN	8,648,000	5.79%	41,735			
115	JPCIBC190001	Office	1-May-17	0.00		OR	8,640,000	5.76%	41,472			
116	JPCIBC190001	Office	1-Jun-17	0.00		NJ	8,600,000	5.67%	40,635			
* NOI and DSCR, if available and reportable under the terms of the trust agreement, are based on information obtained from the related borrower, and no other party to the agreement shall be held liable for the accuracy or methodology used to determine such figures.												
(1) Legend:      A. In Grace Period                      1. Delinquent 1 month                      3. Delinquent 3+ months                      5. Non Performing Matured Balloon                      9. REO B. Late Payment but < 1 month delinq                      2. Delinquent 2 months                      4. Performing Matured Balloon                      7. Foreclosure												

**J.P. Morgan Chase Commercial Mortgage Securities Corp.  
Commercial Mortgage Pass-Through Certificates  
Series 2007-CIBC19**

Statement Date: 12-Jul-07  
Payment Date: 12-Jul-07  
Prior Payment: N/A  
Next Payment: 13-Aug-07  
Record Date: 29-Jun-07

**ABN AMRO Acct: 724786.1**

**Loan Level Detail**

Disclosure Control #	Group	Property Type	Maturity Date	PFY DSCR	Operating Statement Date	Geo. Location	Ending Principal Balance	Note Rate	Scheduled P&I	Prepayment Amount	Prepayment Date	Loan Status Code (1)
117	JPCIBC190001	Office	1-Apr-17	0.00		TX	8,592,000	5.87%	42,058			A
118	JPCIBC190001	Office	1-May-17	0.00		TX	8,400,000	5.71%	39,970			
119	JPCIBC190001	Office	1-Apr-17	0.00		OK	8,350,000	5.70%	39,673			
120	JPCIBC190001	Lodging	1-Jun-17	0.00		MA	8,300,000	6.13%	42,403			
121	JPCIBC190001	Retail	1-Apr-17	0.00		PA	8,300,000	5.67%	39,218			
122	JPCIBC190001	Retail	1-May-17	0.00		DE	8,200,000	5.78%	39,497			
123	JPCIBC190001	Retail	1-May-17	0.00		IN	8,135,000	5.97%	40,465			
124	JPCIBC190002	Manufactured Housing	1-Apr-17	0.00		IL	8,120,000	5.79%	39,187			
125	JPCIBC190002	Manufactured Housing	1-Apr-17	0.00		IL	8,120,000	5.79%	39,187			
126	JPCIBC190002	Manufactured Housing	1-Apr-17	0.00		IL	8,000,000	5.79%	38,608			
127	JPCIBC190001	Lodging	1-Feb-17	0.00		CT	7,961,687	6.26%	49,309			A
128	JPCIBC190002	Multifamily	1-Mar-17	0.00		MI	7,800,000	5.85%	38,025			
129	JPCIBC190001	Lodging	1-May-17	0.00		NE	7,735,437	5.88%	45,857			
130	JPCIBC190001	Office	1-Apr-17	0.00		MI	7,600,000	5.86%	37,117			
131	JPCIBC190001	Retail	1-Jun-12	0.00		TX	7,600,000	6.15%	38,950			
132	JPCIBC190001	Retail	1-Feb-17	0.00		IN	7,500,000	5.62%	35,125			
133	JPCIBC190002	Multifamily	1-Jun-12	0.00		TX	7,500,000	6.18%	38,625			
134	JPCIBC190001	Retail	1-May-17	0.00		CA	7,426,000	5.89%	36,449			
135	JPCIBC190002	Manufactured Housing	1-Apr-17	0.00		IL	7,300,000	5.79%	35,230			
136	JPCIBC190002	Multifamily	1-May-17	0.00		MO	7,168,000	5.60%	33,463			
137	JPCIBC190001	Lodging	1-May-17	0.00		FL	7,000,000	5.46%	31,838			
138	JPCIBC190002	Multifamily	1-May-17	0.00		CO	7,000,000	5.92%	34,533			
139	JPCIBC190002	Multifamily	1-Dec-16	0.00		TX	6,988,366	6.42%	43,877			
* NOI and DSCR, if available and reportable under the terms of the trust agreement, are based on information obtained from the related borrower, and no other party to the agreement shall be held liable for the accuracy or methodology used to determine such figures.												
(1) Legend:	A. In Grace Period B. Late Payment but < 1 month delinq	1. Delinquent 1 month 2. Delinquent 2 months	3. Delinquent 3+ months 4. Performing Matured Balloon	5. Non Performing Matured Balloon 7. Foreclosure	9. REO							

**J.P. Morgan Chase Commercial Mortgage Securities Corp.  
Commercial Mortgage Pass-Through Certificates  
Series 2007-CIBC19**

Statement Date: 12-Jul-07  
Payment Date: 12-Jul-07  
Prior Payment: N/A  
Next Payment: 13-Aug-07  
Record Date: 29-Jun-07

**ABN AMRO Acct: 724786.1**

**Loan Level Detail**

Disclosure Control #	Group	Property Type	Maturity Date	PFY DSCR	Operating Statement Date	Geo. Location	Ending Principal Balance	Note Rate	Scheduled P&I	Prepayment Amount	Prepayment Date	Loan Status Code (1)	
140	JPCIBC190001	Retail	1-May-17	0.00		NJ	6,986,415	5.73%	40,766			A	
141	JPCIBC190001	Retail	1-May-17	0.00		NJ	6,906,538	5.72%	40,251				
142	JPCIBC190001	Retail	1-Feb-17	0.00		TX	6,846,289	6.14%	41,870				
143	JPCIBC190001	Retail	1-Jan-17	0.00		CA	6,640,000	5.82%	32,204				
144	JPCIBC190001	Lodging	1-Mar-17	0.00		PA	6,600,000	5.76%	31,669				
145	JPCIBC190002	Manufactured Housing	1-Apr-17	0.00		IL	6,560,000	5.82%	31,823			A	
146	JPCIBC190002	Manufactured Housing	1-Apr-17	0.00		ND	6,500,000	5.63%	30,490				
147	JPCIBC190001	Industrial	1-May-17	0.00		CA	6,487,327	5.71%	37,767				
148	JPCIBC190001	Office	1-Mar-17	0.00		MA	6,475,247	5.84%	38,305				
149	JPCIBC190002	Multifamily	1-Mar-17	0.00		MI	6,400,000	5.85%	31,200				
150	JPCIBC190001	Retail	1-Apr-17	0.00		MA	6,400,000	5.80%	30,933			A	
151	JPCIBC190002	Multifamily	1-Apr-17	0.00		MD	6,400,000	5.84%	31,147				
152	JPCIBC190001	Retail	1-Apr-17	0.00		FL	6,344,000	5.66%	29,923				
153	JPCIBC190001	Retail	1-Jun-17	0.00		CA	6,300,000	5.86%	30,765				
154	JPCIBC190002	Manufactured Housing	1-Apr-17	0.00		IL	6,230,000	5.79%	30,066				
155	JPCIBC190001	Retail	1-Apr-17	0.00		UT	6,212,930	6.55%	46,782			A	
156	JPCIBC190001	Office	1-Apr-17	0.00		AZ	6,200,000	5.91%	30,535				
157	JPCIBC190001	Lodging	1-May-17	0.00		MS	6,088,721	5.95%	36,377				
158	JPCIBC190001	Self Storage	1-May-17	0.00		TX	6,037,784	5.55%	34,537				
159	JPCIBC190001	Various	1-Apr-17	0.00		OH	5,982,523	5.87%	35,473				
160	JPCIBC190001	Retail	1-Jan-17	0.00		TX	5,900,000	5.90%	29,008				
161	JPCIBC190001	Self Storage	1-May-17	0.00		TX	5,868,127	5.55%	33,567				
162	JPCIBC190002	Multifamily	1-Apr-17	0.00		IN	5,800,000	5.63%	27,192				
* NOI and DSCR, if available and reportable under the terms of the trust agreement, are based on information obtained from the related borrower, and no other party to the agreement shall be held liable for the accuracy or methodology used to determine such figures.													
(1) Legend:	A. In Grace Period	1. Delinquent 1 month			3. Delinquent 3+ months			5. Non Performing Matured Balloon			9. REO		
	B. Late Payment but < 1 month delinq	2. Delinquent 2 months			4. Performing Matured Balloon			7. Foreclosure					

**J.P. Morgan Chase Commercial Mortgage Securities Corp.  
Commercial Mortgage Pass-Through Certificates  
Series 2007-CIBC19**

Statement Date: 12-Jul-07  
Payment Date: 12-Jul-07  
Prior Payment: N/A  
Next Payment: 13-Aug-07  
Record Date: 29-Jun-07

**ABN AMRO Acct: 724786.1**

**Loan Level Detail**

Disclosure Control #	Group	Property Type	Maturity Date	PFY DSCR	Operating Statement Date	Geo. Location	Ending Principal Balance	Note Rate	Scheduled P&I	Prepayment Amount	Prepayment Date	Loan Status Code (1)
163	JPCIBC190002	Manufactured Housing	1-Apr-17	0.00		IL	5,680,000	5.79%	27,412			
164	JPCIBC190001	Lodging	1-May-17	0.00		SC	5,639,246	5.82%	33,221			
165	JPCIBC190001	Office	1-Jun-12	0.00		MD	5,600,000	6.09%	28,420			
166	JPCIBC190001	Office	1-May-17	0.00		CO	5,600,000	5.86%	27,347			
167	JPCIBC190001	Retail	1-Apr-17	0.00		SC	5,588,891	7.60%	39,540			
168	JPCIBC190001	Office	1-May-17	0.00		MI	5,581,317	5.80%	32,820			
169	JPCIBC190001	Retail	1-Dec-16	0.00		TX	5,561,435	5.89%	33,189			
170	JPCIBC190001	Self Storage	1-Apr-17	0.00		NJ	5,500,000	5.78%	26,512			
171	JPCIBC190001	Lodging	1-May-17	0.00		NC	5,483,769	5.54%	33,892			
172	JPCIBC190001	Industrial	1-Feb-17	0.00		MS	5,471,766	5.89%	32,601			
173	JPCIBC190001	Retail	1-Mar-17	0.00		CA	5,450,000	5.87%	26,660			A
174	JPCIBC190001	Lodging	1-Mar-17	0.00		NJ	5,400,000	5.77%	25,972			
175	JPCIBC190001	Retail	1-Mar-17	0.00		PA	5,400,000	5.92%	26,640			A
176	JPCIBC190001	Office	1-Apr-19	0.00		CA	5,384,261	5.87%	31,915			
177	JPCIBC190001	Office	1-Mar-17	0.00		CA	5,378,339	5.60%	31,007			
178	JPCIBC190001	Industrial	1-May-17	0.00		NY	5,380,000	6.06%	27,169			A
179	JPCIBC190002	Manufactured Housing	1-Apr-17	0.00		IN	5,360,000	5.78%	25,823			
180	JPCIBC190002	Manufactured Housing	1-Apr-17	0.00		IL	5,280,000	5.79%	25,481			
181	JPCIBC190001	Mixed Use	1-Mar-17	0.00		NY	5,275,000	5.94%	26,111			
182	JPCIBC190001	Retail	1-Jun-17	0.00		NJ	5,250,000	5.80%	25,375			
183	JPCIBC190002	Multifamily	1-Apr-17	0.00		OH	5,200,000	5.63%	24,375			
184	JPCIBC190001	Retail	1-Apr-17	0.00		PA	5,200,000	5.76%	24,960			
185	JPCIBC190001	Retail	1-Apr-17	0.00		IN	5,100,000	5.74%	24,395			
* NOI and DSCR, if available and reportable under the terms of the trust agreement, are based on information obtained from the related borrower, and no other party to the agreement shall be held liable for the accuracy or methodology used to determine such figures.												
(1) Legend:      A. In Grace Period                      1. Delinquent 1 month                      3. Delinquent 3+ months                      5. Non Performing Matured Balloon                      9. REO B. Late Payment but < 1 month delinq                      2. Delinquent 2 months                      4. Performing Matured Balloon                      7. Foreclosure												

**J.P. Morgan Chase Commercial Mortgage Securities Corp.  
Commercial Mortgage Pass-Through Certificates  
Series 2007-CIBC19**

Statement Date: 12-Jul-07  
Payment Date: 12-Jul-07  
Prior Payment: N/A  
Next Payment: 13-Aug-07  
Record Date: 29-Jun-07

**ABN AMRO Acct: 724786.1**

**Loan Level Detail**

Disclosure Control #	Group	Property Type	Maturity Date	PFY DSCR	Operating Statement Date	Geo. Location	Ending Principal Balance	Note Rate	Scheduled P&I	Prepayment Amount	Prepayment Date	Loan Status Code (1)
186	JPCIBC190001	Office	1-Jun-17	0.00		UT	5,069,580	5.63%	29,231			
187	JPCIBC190002	Manufactured Housing	1-Apr-17	0.00		MN	5,000,000	5.65%	23,538			
188	JPCIBC190001	Retail	1-Jun-17	0.00		TX	4,894,810	5.67%	28,359			
189	JPCIBC190001	Retail	1-May-17	0.00		MD	4,882,995	5.97%	29,236			A
190	JPCIBC190001	Office	1-Apr-17	0.00		KY	4,774,460	6.04%	32,907			
191	JPCIBC190001	Retail	1-Feb-17	0.00		AZ	4,700,000	5.69%	22,286			
192	JPCIBC190001	Office	1-Apr-17	0.00		NY	4,700,000	5.81%	22,756			
193	JPCIBC190001	Various	1-May-17	0.00		PA	4,672,000	5.94%	23,126			
194	JPCIBC190002	Manufactured Housing	1-Apr-17	0.00		IL	4,650,000	5.79%	22,441			
195	JPCIBC190002	Multifamily	1-May-17	0.00		TX	4,600,000	5.75%	22,023			
196	JPCIBC190001	Office	1-Mar-17	0.00		NY	4,550,000	5.66%	21,461			A
197	JPCIBC190001	Lodging	1-Jun-17	0.00		WV	4,500,000	5.74%	21,508			
198	JPCIBC190001	Industrial	1-Apr-17	0.00		VA	4,500,000	5.71%	21,405			
199	JPCIBC190001	Office	1-Apr-17	0.00		TX	4,500,000	5.66%	21,225			A
200	JPCIBC190001	Retail	1-Jun-17	0.00		NJ	4,500,000	5.81%	21,788			
201	JPCIBC190001	Lodging	1-May-17	0.00		GA	4,487,202	5.75%	28,318			
202	JPCIBC190002	Multifamily	1-May-17	0.00		TX	4,400,000	5.83%	21,362			
203	JPCIBC190001	Industrial	1-May-17	0.00		NY	4,360,000	6.02%	21,873			A
204	JPCIBC190001	Industrial	1-Apr-17	0.00		VA	4,287,290	5.80%	25,230			A
205	JPCIBC190002	Multifamily	1-Apr-17	0.00		PA	4,250,000	5.60%	19,848			
206	JPCIBC190002	Manufactured Housing	1-Apr-17	0.00		XX	4,200,000	5.63%	19,702			
207	JPCIBC190002	Multifamily	1-Apr-17	0.00		TX	4,200,000	5.73%	20,055			A
208	JPCIBC190001	Office	1-Apr-17	0.00		NJ	4,183,762	6.47%	28,280			
* NOI and DSCR, if available and reportable under the terms of the trust agreement, are based on information obtained from the related borrower, and no other party to the agreement shall be held liable for the accuracy or methodology used to determine such figures.												
(1) Legend:      A. In Grace Period                      1. Delinquent 1 month                      3. Delinquent 3+ months                      5. Non Performing Matured Balloon                      9. REO B. Late Payment but < 1 month delinq                      2. Delinquent 2 months                      4. Performing Matured Balloon                      7. Foreclosure												

**J.P. Morgan Chase Commercial Mortgage Securities Corp.  
Commercial Mortgage Pass-Through Certificates  
Series 2007-CIBC19**

Statement Date: 12-Jul-07  
Payment Date: 12-Jul-07  
Prior Payment: N/A  
Next Payment: 13-Aug-07  
Record Date: 29-Jun-07

**ABN AMRO Acct: 724786.1**

**Loan Level Detail**

Disclosure Control #	Group	Property Type	Maturity Date	PFY DSCR	Operating Statement Date	Geo. Location	Ending Principal Balance	Note Rate	Scheduled P&I	Prepayment Amount	Prepayment Date	Loan Status Code (1)	
209	JPCIBC190001	Retail	1-May-17	0.00		FL	4,141,777	5.64%	23,919			A	
210	JPCIBC190002	Multifamily	1-Apr-17	0.00		MA	4,100,000	5.79%	19,788				
211	JPCIBC190001	Office	1-Apr-17	0.00		MD	4,000,000	5.80%	19,337				
212	JPCIBC190001	Retail	1-Jun-17	0.00		AZ	3,995,737	5.64%	23,067				
213	JPCIBC190001	Retail	1-Jun-17	0.00		PA	3,996,116	6.13%	24,317				
214	JPCIBC190001	Office	1-Jun-17	0.00		UT	4,000,000	5.88%	19,600				
215	JPCIBC190001	Retail	1-May-17	0.00		NJ	3,989,097	6.00%	25,772				
216	JPCIBC190001	Retail	1-Apr-17	0.00		NC	3,987,827	5.66%	23,115				
217	JPCIBC190001	Mixed Use	1-Apr-17	0.00		OH	3,982,610	5.77%	25,205				
218	JPCIBC190002	Multifamily	1-Jun-14	0.00		DC	3,960,000	6.24%	20,592				
219	JPCIBC190001	Industrial	1-Dec-16	0.00		UT	3,861,013	5.95%	25,009				
220	JPCIBC190001	Office	1-Mar-17	0.00		TX	3,785,338	5.78%	22,249				
221	JPCIBC190001	Other	1-Jun-17	0.00		MD	3,650,000	5.87%	17,855				
222	JPCIBC190001	Retail	1-Jun-17	0.00		NJ	3,600,000	5.80%	17,400				
223	JPCIBC190002	Multifamily	1-Apr-17	0.00		NY	3,500,000	5.92%	17,273				
224	JPCIBC190001	Industrial	1-Feb-17	0.00		MS	3,482,033	5.89%	20,746				
225	JPCIBC190002	Mixed Use	1-Apr-17	0.00		IL	3,472,000	5.79%	16,756				
226	JPCIBC190002	Multifamily	1-Mar-17	0.00		NY	3,440,000	5.57%	15,959				
227	JPCIBC190001	Retail	1-Mar-17	0.00		CO	3,320,000	5.83%	16,140				
228	JPCIBC190001	Retail	1-May-17	0.00		TX	3,150,000	5.85%	15,356				
229	JPCIBC190002	Multifamily	1-Apr-12	0.00		OH	3,011,000	5.88%	14,754				
230	JPCIBC190001	Retail	1-Jun-17	0.00		NJ	3,000,000	5.76%	14,400				
231	JPCIBC190002	Manufactured Housing	1-Apr-17	0.00		ND	3,000,000	5.64%	14,098				
* NOI and DSCR, if available and reportable under the terms of the trust agreement, are based on information obtained from the related borrower, and no other party to the agreement shall be held liable for the accuracy or methodology used to determine such figures.													
(1) Legend:	A. In Grace Period B. Late Payment but < 1 month delinq	1. Delinquent 1 month 2. Delinquent 2 months	3. Delinquent 3+ months 4. Performing Matured Balloon	5. Non Performing Matured Balloon 7. Foreclosure	9. REO								

**J.P. Morgan Chase Commercial Mortgage Securities Corp.  
Commercial Mortgage Pass-Through Certificates  
Series 2007-CIBC19**

Statement Date: 12-Jul-07  
Payment Date: 12-Jul-07  
Prior Payment: N/A  
Next Payment: 13-Aug-07  
Record Date: 29-Jun-07

**ABN AMRO Acct: 724786.1**

**Loan Level Detail**

Disclosure Control #	Group	Property Type	Maturity Date	PFY DSCR	Operating Statement Date	Geo. Location	Ending Principal Balance	Note Rate	Scheduled P&I	Prepayment Amount	Prepayment Date	Loan Status Code (1)
232	JPCIBC190001	Lodging	1-Mar-17	0.00		KY	2,989,233	6.11%	18,192			
233	JPCIBC190001	Retail	1-Mar-17	0.00		MI	2,988,215	5.70%	17,408			
234	JPCIBC190002	Multifamily	1-Mar-17	0.00		MO	2,901,502	6.09%	17,621			
235	JPCIBC190001	Retail	1-May-17	0.00		AZ	2,850,000	5.69%	13,514			
236	JPCIBC190002	Manufactured Housing	1-Apr-17	0.00		MN	2,600,000	5.63%	12,196			
237	JPCIBC190001	Retail	1-May-17	0.00		CA	2,575,000	5.79%	12,431			
238	JPCIBC190002	Multifamily	1-Apr-17	0.00		GA	2,400,000	5.81%	11,620			A
239	JPCIBC190001	Industrial	1-Mar-17	0.00		MI	2,315,866	5.70%	13,491			
240	JPCIBC190001	Retail	1-Apr-17	0.00		TX	2,300,000	5.76%	11,040			
241	JPCIBC190001	Mixed Use	1-Apr-17	0.00		KY	2,150,000	5.93%	10,624			
242	JPCIBC190001	Retail	1-Mar-17	0.00		LA	996,906	6.75%	6,486			
							3,274,855,993		16,507,365	0		
* NOI and DSCR, if available and reportable under the terms of the trust agreement, are based on information obtained from the related borrower, and no other party to the agreement shall be held liable for the accuracy or methodology used to determine such figures.												
(1) Legend:	A. In Grace Period	1. Delinquent 1 month	3. Delinquent 3+ months			5. Non Performing Matured Balloon			9. REO			
	B. Late Payment but < 1 month delinq	2. Delinquent 2 months	4. Performing Matured Balloon			7. Foreclosure						

***ABN AMRO Acct: 724786.1***  
***Appraisal Reduction Detail***

[illegible]



**J.P. Morgan Chase Commercial Mortgage Securities Corp.  
Commercial Mortgage Pass-Through Certificates  
Series 2007-CIBC19**

Statement Date: 12-Jul-07  
 Payment Date: 12-Jul-07  
 Prior Payment: N/A  
 Next Payment: 13-Aug-07  
 Record Date: 29-Jun-07

**ABN AMRO Acct: 724786.1**

**Specialty Serviced (Part I) ~ Loan Detail (End of Period)**

Disclosure Control #	Servicing Xfer Date	Loan Status Code(1)	Balance		Note Rate	Maturity Date	Remaining		Property Type	Geo. Location	NOI	DSCR	NOI Date
			Schedule	Actual			Life						
											Not Avail	Not Avail	Not Avail

(1) Legend:	A. P&I Adv - in Grace Period	1. P&I Adv - delinquent 1 month	3. P&I Adv - delinquent 3+ months	5. Non Performing Mat. Balloon	9. REO
	B. P&I Adv - < one month delinq	2. P&I Adv - delinquent 2 months	4. Mat. Balloon/Assumed P&I	7. Foreclosure	

***J.P. Morgan Chase Commercial Mortgage Securities Corp.  
Commercial Mortgage Pass-Through Certificates  
Series 2007-CIBC19***

Statement Date: 12-Jul-07  
 Payment Date: 12-Jul-07  
 Prior Payment: N/A  
 Next Payment: 13-Aug-07  
 Record Date: 29-Jun-07

***ABN AMRO Acct: 724786.1***

***Specially Serviced Loan Detail (Part II) ~ Servicer Comments (End of Period)***

Disclosure Control #	Resolution Strategy	Comments

***J.P. Morgan Chase Commercial Mortgage Securities Corp.  
Commercial Mortgage Pass-Through Certificates  
Series 2007-CIBC19***

Statement Date: 12-Jul-07  
 Payment Date: 12-Jul-07  
 Prior Payment: N/A  
 Next Payment: 13-Aug-07  
 Record Date: 29-Jun-07

***ABN AMRO Acct: 724786.1  
Modified Loan Detail***

Disclosure Control #	Ending Principal Balance	Modification Date	Cutoff Maturity Date	Modified Maturity Date	Modification Description

Modified Loan Detail includes loans whose terms, fees, penalties or payments have been waived or extended.

***J.P. Morgan Chase Commercial Mortgage Securities Corp.  
Commercial Mortgage Pass-Through Certificates  
Series 2007-CIBC19***

Statement Date: 12-Jul-07  
Payment Date: 12-Jul-07  
Prior Payment: N/A  
Next Payment: 13-Aug-07  
Record Date: 29-Jun-07

***ABN AMRO Acct: 724786.1  
Maturity Extension Summary***

**Loans which have had their Maturity Dates extended**

Number of Loans:	0
Stated Principal Balance outstanding:	0.00
Weighted Average Extension Period:	0

**Loans in the process of having their Maturity Dates extended**

Number of Loans:	0
Stated Principal Balance outstanding:	0.00
Weighted Average Extension Period:	0

**Loans in the process of having their Maturity Dates further extended**

Number of Loans:	0
Cutoff Principal Balance:	0.00
Weighted Average Extension Period:	0

**Loans paid-off that did experience Maturity Date extensions**

Number of Loans:	0
Cutoff Principal Balance:	0.00
Weighted Average Extension Period:	0

**Loans paid-off that did not experience Maturity Date extensions**

Number of Loans:	0
Cutoff Principal Balance:	0.00



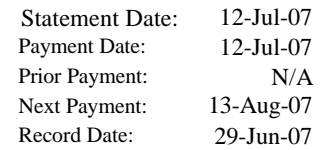
***J.P. Morgan Chase Commercial Mortgage Securities Corp.  
Commercial Mortgage Pass-Through Certificates  
Series 2007-CIBC19***

Statement Date: 12-Jul-07  
Payment Date: 12-Jul-07  
Prior Payment: N/A  
Next Payment: 13-Aug-07  
Record Date: 29-Jun-07

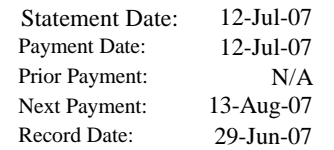
***ABN AMRO Acct: 724786.1***

***Realized Loss Detail***

Period	Disclosure Control #	Appraisal Date	Appraisal Value	Beginning Scheduled Balance	Gross Proceeds	Gross Proceeds as a % of Sched. Balance	Aggregate Liquidation Expenses *	Net Liquidation Proceeds	Net Proceeds as a % of Sched. Balance	Realized Loss









***J.P. Morgan Chase Commercial Mortgage Securities Corp.  
Commercial Mortgage Pass-Through Certificates  
Series 2007-CIBC19***

Statement Date: 12-Jul-07  
 Payment Date: 12-Jul-07  
 Prior Payment: N/A  
 Next Payment: 13-Aug-07  
 Record Date: 29-Jun-07

***ABN AMRO Acct: 724786.1***

***Material Breaches and Material Document Defect Detail***

Disclosure Control #	Ending Principal Balance	Material Breach Date	Material Breach and Material Document Defect Description