



101 Barclay, 4W  
New York, NY 10286

Officer: Michelle Penson  
212-815-3087

Associate: Steven Chrysanthis  
212-815-8318

# **CWMBS, Inc.** **CHL Mortgage Pass-Through Trust 2007-9** **Series 2007-9**

*Certificateholder Monthly Distribution Summary*

Class	Cusip	Class Description	Recombination Classes	Certificate Rate Type	Beginning Balance	Pass Through Rate (%)	Principal Distribution	Interest Distribution	Total Distribution	Current Realized Losses	Ending Balance	Cumulative Realized Losses
A-1	12544XAA3	Senior	<b>Exchange-60.05%</b> <b>Deposit-39.95%</b>	Fix-30/360	404,401,972.35	5.750000	718,271.38	1,937,759.45	2,656,030.83	0.00	403,683,700.97	0.00
A-2	12544XAB1	Senior		Fix-30/360	271,572,082.35	5.750000	718,271.38	1,301,282.89	2,019,554.27	0.00	270,853,810.97	0.00
A-3	12544XAM7	Senior		Var-30/360	49,995,208.33	5.372500	958.33	223,832.71	224,791.05	0.00	49,994,250.00	0.00
A-4	12544XAN5	Strip IO		Var-30/360	49,995,208.33	0.627500	0.00	26,143.33	26,143.33	0.00	49,994,250.00	0.00
A-5	12544XAP0	Strip PO		Fix-30/360	2,173,704.67	0.000000	41.67	0.00	41.67	0.00	2,173,663.00	0.00
A-6	12544XAQ8	Senior	<b>Exchange-100.00%</b> <b>Deposit- 0.00%</b>	Fix-30/360	111,653,089.95	5.750000	443,802.16	535,004.39	978,806.55	0.00	111,209,287.80	0.00
A-7	12544XAR6	Strip IO		Fix-30/360	14,563,446.52	5.750000	0.00	69,783.18	69,783.18	0.00	14,505,559.28	0.00
A-8	12544XAS4	Senior		Fix-30/360	111,653,089.95	5.250000	443,802.16	488,482.27	932,284.43	0.00	111,209,287.80	0.00
A-9	12544XAT2	Senior		Fix-30/360	111,653,089.95	5.500000	443,802.16	511,743.33	955,545.49	0.00	111,209,287.80	0.00
A-10	12544XAU9	Senior		Fix-30/360	111,653,089.95	5.000000	443,802.16	465,221.21	909,023.37	0.00	111,209,287.80	0.00
A-11	12544XAV7	Senior	<b>Deposit-39.95%</b> <b>Deposit-60.93%</b>	Fix-30/360	41,610,000.00	5.750000	0.00	199,381.25	199,381.25	0.00	41,610,000.00	0.00
A-12	12544XAW5	Senior		Fix-30/360	51,189,900.00	5.750000	0.00	245,284.94	245,284.94	0.00	51,189,900.00	0.00
A-13	12544XAX3	Senior		Fix-30/360	125,490,000.00	5.750000	0.00	601,306.25	601,306.25	0.00	125,490,000.00	0.00
A-14	12544XAY1	Senior		Fix-30/360	9,900,000.00	5.750000	0.00	47,437.50	47,437.50	0.00	9,900,000.00	0.00
A-15	12544XBA2	Senior		Fix-30/360	7,067,529.92	5.750000	28,092.24	33,865.25	61,957.48	0.00	7,039,437.68	0.00
PO	12544XAD7	Strip PO	N/A	Fix-30/360	2,701,883.25	0.000000	2,602.37	0.00	2,602.37	0.00	2,699,280.88	0.00
X	12544XAE5	Strip IO	N/A	Var-30/360	558,691,564.67	0.139086	0.00	64,755.23	64,755.23	0.00	557,622,011.98	0.00
A-R	12544XAC9	Senior	N/A	Fix-30/360	0.00	5.750000	0.00	0.07	0.07	0.00	0.00	0.00
M	12544XAF2	Mezzanine	N/A	Fix-30/360	10,812,093.36	5.750000	8,437.80	51,807.95	60,245.75	0.00	10,803,655.56	0.00
B-1	12544XAG0	Junior	N/A	Fix-30/360	3,836,549.26	5.750000	2,994.06	18,383.47	21,377.52	0.00	3,833,555.20	0.00
B-2	12544XAH8	Junior	N/A	Fix-30/360	2,092,663.23	5.750000	1,633.12	10,027.34	11,660.47	0.00	2,091,030.11	0.00
B-3	12544XAJ4	Junior	N/A	Fix-30/360	1,395,108.82	5.750000	1,088.75	6,684.90	7,773.65	0.00	1,394,020.07	0.00
B-4	12544XAK1	Junior	N/A	Fix-30/360	1,046,331.62	5.750000	816.56	5,013.67	5,830.23	0.00	1,045,515.05	0.00
B-5	12544XAL9	Junior	N/A	Fix-30/360	1,046,344.36	5.750000	816.57	5,013.73	5,830.30	0.00	1,045,527.79	0.00
Totals					693,582,489.12		1,209,555.01	3,375,224.87	4,584,779.88	0.00	692,372,934.11	0.00



101 Barclay, 4W  
New York, NY 10286

Officer: Michelle Penson  
212-815-3087  
Associate: Steven Chrysanthis  
212-815-8318

# CWMBS, Inc.

## CHL Mortgage Pass-Through Trust 2007-9

### Series 2007-9

*Principal Distribution Detail*

Class	Cusip	Original Certificate Balance	Beginning Certificate Balance	Accretion Principal	Net Principal Distribution	Current Realized Losses	Ending Certificate Balance	Ending Certificate Factor
A-1	12544XAA3	408,199,890.00	404,401,972.35	0.00	718,271.38	0.00	403,683,700.97	0.988936330
A-2	12544XAB1	275,370,000.00	271,572,082.35	0.00	718,271.38	0.00	270,853,810.97	0.983599560
A-3	12544XAM7	50,000,000.00	49,995,208.33	0.00	958.33	0.00	49,994,250.00	0.999885000
A-4	12544XAN5	50,000,000.00	49,995,208.33	0.00	0.00	0.00	49,994,250.00	0.999885000
A-5	12544XAP0	2,173,913.00	2,173,704.67	0.00	41.67	0.00	2,173,663.00	0.999885000
A-6	12544XAQ8	114,000,000.00	111,653,089.95	0.00	443,802.16	0.00	111,209,287.80	0.975520068
A-7	12544XAR6	14,869,565.00	14,563,446.52	0.00	0.00	0.00	14,505,559.28	0.975520083
A-8	12544XAS4	114,000,000.00	111,653,089.95	0.00	443,802.16	0.00	111,209,287.80	0.975520068
A-9	12544XAT2	114,000,000.00	111,653,089.95	0.00	443,802.16	0.00	111,209,287.80	0.975520068
A-10	12544XAU9	114,000,000.00	111,653,089.95	0.00	443,802.16	0.00	111,209,287.80	0.975520068
A-11	12544XAV7	41,610,000.00	41,610,000.00	0.00	0.00	0.00	41,610,000.00	1.000000000
A-12	12544XAW5	51,189,900.00	51,189,900.00	0.00	0.00	0.00	51,189,900.00	1.000000000
A-13	12544XAX3	125,490,000.00	125,490,000.00	0.00	0.00	0.00	125,490,000.00	1.000000000
A-14	12544XAY1	9,900,000.00	9,900,000.00	0.00	0.00	0.00	9,900,000.00	1.000000000
A-15	12544XBA2	7,216,087.00	7,067,529.92	0.00	28,092.24	0.00	7,039,437.68	0.975520068
PO	12544XAD7	2,749,987.33	2,701,883.25	0.00	2,602.37	0.00	2,699,280.88	0.981561207
X	12544XAE5	563,517,715.00	558,691,564.67	0.00	0.00	0.00	557,622,011.98	0.989537679
A-R	12544XAC9	100.00	0.00	0.00	0.00	0.00	0.00	0.000000000
M	12544XAF2	10,850,000.00	10,812,093.36	0.00	8,437.80	0.00	10,803,655.56	0.995728623
B-1	12544XAG0	3,850,000.00	3,836,549.26	0.00	2,994.06	0.00	3,833,555.20	0.995728623
B-2	12544XAH8	2,100,000.00	2,092,663.23	0.00	1,633.12	0.00	2,091,030.11	0.995728623
B-3	12544XAJ4	1,400,000.00	1,395,108.82	0.00	1,088.75	0.00	1,394,020.07	0.995728623
B-4	12544XAK1	1,050,000.00	1,046,331.62	0.00	816.56	0.00	1,045,515.05	0.995728623
B-5	12544XAL9	1,050,012.67	1,046,344.36	0.00	816.57	0.00	1,045,527.79	0.995728738
Totals		700,000,000.00	693,582,489.12	0.00	1,209,555.01	0.00	692,372,934.11	



101 Barclay, 4W  
New York, NY 10286

Officer: Michelle Penson  
212-815-3087  
Associate: Steven Chrysanthis  
212-815-8318

# **CWMBS, Inc.** **CHL Mortgage Pass-Through Trust 2007-9** **Series 2007-9**

## *Interest Distribution Detail*

Class	Beginning Certificate Balance	Pass Through Rate (%)	Effective Coupon (%)	Current Interest	Total Interest Due	Net Interest Shortfall	Interest Paid	Yield Supplemental Paid	Yield Supplemental After Distr
A-1	404,401,972.35	5.750000	5.750000	1,937,759.45	1,937,759.45	0.00	1,937,759.45	0.00	0.00
A-2	271,572,082.35	5.750000	5.750000	1,301,282.89	1,301,282.89	0.00	1,301,282.89	0.00	0.00
A-3	49,995,208.33	5.372500	5.372500	223,832.71	223,832.71	0.00	223,832.71	0.00	0.00
A-4	49,995,208.33	0.627500	0.627500	26,143.33	26,143.33	0.00	26,143.33	0.00	0.00
A-5	2,173,704.67	0.000000	0.000000	0.00	0.00	0.00	0.00	0.00	0.00
A-6	111,653,089.95	5.750000	5.750000	535,004.39	535,004.39	0.00	535,004.39	0.00	0.00
A-7	14,563,446.52	5.750000	5.750000	69,783.18	69,783.18	0.00	69,783.18	0.00	0.00
A-8	111,653,089.95	5.250000	5.250000	488,482.27	488,482.27	0.00	488,482.27	0.00	0.00
A-9	111,653,089.95	5.500000	5.500000	511,743.33	511,743.33	0.00	511,743.33	0.00	0.00
A-10	111,653,089.95	5.000000	5.000000	465,221.21	465,221.21	0.00	465,221.21	0.00	0.00
A-11	41,610,000.00	5.750000	5.750000	199,381.25	199,381.25	0.00	199,381.25	0.00	0.00
A-12	51,189,900.00	5.750000	5.750000	245,284.94	245,284.94	0.00	245,284.94	0.00	0.00
A-13	125,490,000.00	5.750000	5.750000	601,306.25	601,306.25	0.00	601,306.25	0.00	0.00
A-14	9,900,000.00	5.750000	5.750000	47,437.50	47,437.50	0.00	47,437.50	0.00	0.00
A-15	7,067,529.92	5.750000	5.750000	33,865.25	33,865.25	0.00	33,865.25	0.00	0.00
PO	2,701,883.25	0.000000	0.000000	0.00	0.00	0.00	0.00	0.00	0.00
X	558,691,564.67	0.139086	0.139086	64,755.23	64,755.23	0.00	64,755.23	0.00	0.00
A-R	0.00	5.750000	0.000000	0.00	0.00	0.00	0.07	0.00	0.00
M	10,812,093.36	5.750000	5.750000	51,807.95	51,807.95	0.00	51,807.95	0.00	0.00
B-1	3,836,549.26	5.750000	5.750000	18,383.47	18,383.47	0.00	18,383.47	0.00	0.00
B-2	2,092,663.23	5.750000	5.750000	10,027.34	10,027.34	0.00	10,027.34	0.00	0.00
B-3	1,395,108.82	5.750000	5.750000	6,684.90	6,684.90	0.00	6,684.90	0.00	0.00
B-4	1,046,331.62	5.750000	5.750000	5,013.67	5,013.67	0.00	5,013.67	0.00	0.00
B-5	1,046,344.36	5.750000	5.750000	5,013.73	5,013.73	0.00	5,013.73	0.00	0.00
Totals	693,582,489.12			3,375,224.80	3,375,224.80	0.00	3,375,224.87	0.00	0.00



101 Barclay, 4W  
New York, NY 10286

Officer: Michelle Penson  
212-815-3087  
Associate: Steven Chrysanthis  
212-815-8318

# CWMBS, Inc.

## CHL Mortgage Pass-Through Trust 2007-9

### Series 2007-9

*Current Payment Information*  
*Factors per \$1,000*

Class	Cusip	Original Certificate Balance	Beginning Certificate Balance	Principal Distribution	Interest Distribution	Ending Certificate Balance	Pass Through Rate (%)
A-1	12544XAA3	408,199,890.00	990.695936622	1.759606991	4.747084696	988.936329631	5.750000
A-2	12544XAB1	275,370,000.00	986.207946954	2.608386462	4.725579746	983.599560491	5.750000
A-3	12544XAM7	50,000,000.00	999.904166667	0.019166667	4.476654280	999.885000000	5.372500
A-4	12544XAN5	50,000,000.00	999.904166667	0.000000000	0.522866554	999.885000000	0.627500
A-5	12544XAP0	2,173,913.00	999.904166667	0.019166667	0.000000000	999.885000000	0.000000
A-6	12544XAQ8	114,000,000.00	979.413069780	3.893001399	4.693020959	975.520068381	5.750000
A-7	12544XAR6	14,869,565.00	979.413084098	0.000000000	4.693021028	975.520082643	5.750000
A-8	12544XAS4	114,000,000.00	979.413069780	3.893001399	4.284932180	975.520068381	5.250000
A-9	12544XAT2	114,000,000.00	979.413069780	3.893001399	4.488976570	975.520068381	5.500000
A-10	12544XAU9	114,000,000.00	979.413069780	3.893001399	4.080887791	975.520068381	5.000000
A-11	12544XAV7	41,610,000.00	1,000.000000000	0.000000000	4.791666667	1,000.000000000	5.750000
A-12	12544XAW5	51,189,900.00	1,000.000000000	0.000000000	4.791666667	1,000.000000000	5.750000
A-13	12544XAX3	125,490,000.00	1,000.000000000	0.000000000	4.791666667	1,000.000000000	5.750000
A-14	12544XAY1	9,900,000.00	1,000.000000000	0.000000000	4.791666667	1,000.000000000	5.750000
A-15	12544XBA2	7,216,087.00	979.413069780	3.893001399	4.693020959	975.520068381	5.750000
PO	12544XAD7	2,749,987.33	982.507526469	0.946319192	0.000000000	981.561207277	0.000000
X	12544XAE5	563,517,715.00	991.435672382	0.000000000	0.114912493	989.537679361	0.139086
A-R	12544XAC9	100.00	0.000000000	0.000000000	0.740968602	0.000000000	5.750000
M	12544XAF2	10,850,000.00	996.506300347	0.777677728	4.774926022	995.728622619	5.750000
B-1	12544XAG0	3,850,000.00	996.506300347	0.777677728	4.774926022	995.728622619	5.750000
B-2	12544XAH8	2,100,000.00	996.506300347	0.777677728	4.774926022	995.728622619	5.750000
B-3	12544XAJ4	1,400,000.00	996.506300347	0.777677728	4.774926022	995.728622619	5.750000
B-4	12544XAK1	1,050,000.00	996.506300347	0.777677728	4.774926022	995.728622619	5.750000
B-5	12544XAL9	1,050,012.67	996.506416029	0.777677818	4.774926577	995.728738211	5.750000
Totals		700,000,000.00	990.832127314	1.727935729	4.821749814	989.104191586	

101 Barclay, 4W  
New York, NY 10286

Officer: Michelle Penson  
212-815-3087  
Associate: Steven Chrysanthis  
212-815-8318



The BANK  
of NEW YORK

CWMBS, Inc.  
CHL Mortgage Pass-Through Trust 2007-9  
Series 2007-9

Pool Level Data

Distribution Date		11/26/07
Cut-off Date		05/01/07
Record Date		10/31/07
Determination Date		11/22/07
LIBOR Determination Date		10/23/07
Accrual Period 30/360	Begin	10/01/07
	End	11/01/07
Number of Days in 30/360 Accrual Period		30

Group I

One-Month Libor 4.87250%

Prefunding Detail

Target Funding Balance	700,000,000.00
Initial Funded Balance	583,466,347.73
Initial Unfunded Balance	116,533,652.27
Supplemental Loan Deposit from Prefunding Account	2,371.49
Final Unfunded Balance	116,531,280.78

Final Unfunded Amounts are passed through as  
Principal at the end of the Prefunding Period

Collateral Detail

Original Mortgage Loan Details

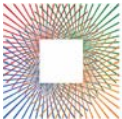
Original Aggregate Loan Count	962
Original Stated Principal Balance	700,000,000.00
Original Weighted Average Mortgage Rate	6.02462%
Original Weighted Average Net Mortgage Rate	5.83981%
Original Weighted Average Remaining Term	360

Current Mortgage Loan Details

Beginning Aggregate Loan Count	1,148
Loans Paid Off or otherwise removed pursuant to the PSA	1
Ending Aggregate Loan Count	1,147
Beginning Pool Stated Principal Balance	693,582,489.00
Scheduled Principal	541,174.78
Unscheduled Principal	668,380.23

101 Barclay, 4W  
New York, NY 10286

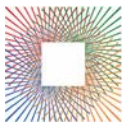
Officer: Michelle Penson  
212-815-3087  
Associate: Steven Chrysanthis  
212-815-8318



*The* **BANK**  
*of* **NEW YORK**

**CWMBS, Inc.**  
**CHL Mortgage Pass-Through Trust 2007-9**  
**Series 2007-9**

Realized Principal Losses	<u>0.00</u>
Ending Pool Stated Principal Balance	692,372,933.99



The BANK  
of NEW YORK

101 Barclay, 4W  
New York, NY 10286

Officer: Michelle Penson  
212-815-3087  
Associate: Steven Chrysanthis  
212-815-8318

CWMBS, Inc.  
CHL Mortgage Pass-Through Trust 2007-9  
Series 2007-9

Weighted Averages

Beginning Weighted Average Mortgage Rate	6.02467%
Beginning Weighted Average Net Mortgage Rate	5.83964%
Ending Weighted Average Mortgage Rate	6.02469%
Ending Weighted Average Net Mortgage Rate	5.83966%
Beginning Weighted Average Remaining Term to Maturity	354
Ending Weighted Average Remaining Term to Maturity	353

Loan Substitution

Aggregate Stated of Principal Balances Removed	0.00
Aggregate Stated of Principal Balance Added	<u>0.00</u>
Aggregate Principal Substitution Shortfall Amount	0.00

Fees of the Trust

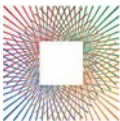
Gross Master Servicing Fee	101,147.45
Net Master Servicing Fee	101,147.45
Trustee Fee	5,201.87
Lpmi	<u>594.90</u>
Total Net Loan Fees	106,944.21

Servicer Advances

Principal Advances	2,078.72
Interest Advances	15,283.56
Reimbursement for Principal & Interest Advances	0.00
Reimbursement for Nonrecoverable Advances	<u>0.00</u>
Total Advances	17,362.28

101 Barclay, 4W  
New York, NY 10286

Officer: Michelle Penson  
212-815-3087  
Associate: Steven Chrysanthis  
212-815-8318



The BANK  
of NEW YORK

CWMBS, Inc.  
CHL Mortgage Pass-Through Trust 2007-9  
Series 2007-9

Mortgage Prepayment Details

Principal Balance of Loans Paid in Full	442,348.53
Prepayment Interest Excess	0.00
Prepayment Interest Shortfall	0.00
Compensating Interest	0.00
Net Prepayment Interest Shortfall	0.00
CPR %	1.15118%
SMM %	0.09644%

Net Interest Shortfalls

Net Prepayment Interest Shortfalls	0.00
Relief Act Reduction Shortfalls	0.00
Total Net Interest Shortfalls	0.00

NAS Principal Distribution Amount

Shift Percentage	0.00000%
Class A-13 & A-14 Priority Percentage	20.18783%
Class A-13 & A-14 Priority Amount	0.00



Officer: Michelle Penson  
212-815-3087  
Associate: Steven Chrysanthis  
212-815-8318



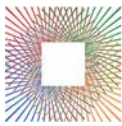
**CWMBS, Inc.**  
**CHL Mortgage Pass-Through Trust 2007-9**  
**Series 2007-9**

**Delinquency Information**

Delinquency Info		Group 1	
30-59 Days	Balance	2,589,736.50	0.37404%
	Loan Count	5	0.43592%
60-89 Days	Balance	0.00	0.00000%
	Loan Count	0	0.00000%
90+ Days	Balance	496,545.69	0.07172%
	Loan Count	1	0.08718%
Total	Balance	3,086,282.19	0.44575%
	Loan Count	6	0.52310%

Foreclosure Info		Group 1	
30-59 Days	Balance	0.00	0.00000%
	Loan Count	0	0.00000%
60-89 Days	Balance	0.00	0.00000%
	Loan Count	0	0.00000%
90+ Days	Balance	0.00	0.00000%
	Loan Count	0	0.00000%
Total	Balance	0.00	0.00000%
	Loan Count	0	0.00000%

Bankruptcy Info		Group 1	
30-59 Days	Balance	0.00	0.00000%
	Loan Count	0	0.00000%
60-89 Days	Balance	0.00	0.00000%
	Loan Count	0	0.00000%
90+ Days	Balance	0.00	0.00000%
	Loan Count	0	0.00000%
Total	Balance	0.00	0.00000%
	Loan Count	0	0.00000%



The BANK  
of NEW YORK

101 Barclay, 4W  
New York, NY 10286

Officer: Michelle Penson  
212-815-3087  
Associate: Steven Chrysanthis  
212-815-8318

CWMBS, Inc.  
CHL Mortgage Pass-Through Trust 2007-9  
Series 2007-9

REO Info		Group 1	
30-59 Days	Balance	0.00	0.00000%
	Loan Count	0	0.00000%
60-89 Days	Balance	0.00	0.00000%
	Loan Count	0	0.00000%
90+ Days	Balance	0.00	0.00000%
	Loan Count	0	0.00000%
Total	Balance	0.00	0.00000%
	Loan Count	0	0.00000%

Totals for Foreclosure Bankruptcy, REO		Group 1	
All	Balance	0.00	0.00000%
	Loan Count	0	0.00000%

Totals for Foreclosure,REO Bankruptcy, Delinquency		Group 1	
All	Balance	3,086,282.19	0.44575%
	Loan Count	6	0.52310%

60+ Delinquency, Foreclosure, Bankruptcy &  
REO Totals

Current	496,545.69
One-Month Prior	1,246,696.73
Two-Month Prior	749,650.00
Three-Month Prior	0.00
Four-Month Prior	0.00
Five-Month Prior	0.00
60+ Delinquency Average	415,482.07
Passing Delinquency Trigger Test	YES

101 Barclay, 4W  
New York, NY 10286

Officer: Michelle Penson  
212-815-3087  
Associate: Steven Chrysanthis  
212-815-8318



**CWMBS, Inc.**  
**CHL Mortgage Pass-Through Trust 2007-9**  
**Series 2007-9**

**Realized Loss Detail**

Current Period Realized Losses	0.00
Cumulative Realized Losses	0.00
Total Liquidated Loan Balance	0.00
Total Liquidated Proceeds	0.00
Subsequent Recoveries	0.00
Passing Cumulative Loss Test	YES
Monthly Default Rate	0.00000%
Conditional Default Rate	0.00000%

<u>Loan ID</u>	<u>Liquidation Balance</u>	<u>Liquidation Proceeds</u>	<u>Realized Loss</u>
<u>Group I</u>	N/A		

101 Barclay, 4W  
New York, NY 10286

Officer: Michelle Penson  
212-815-3087  
Associate: Steven Chrysanthis  
212-815-8318



**CWMBS, Inc.**  
**CHL Mortgage Pass-Through Trust 2007-9**  
**Series 2007-9**

**Available Funds**

**Interest**

Scheduled Interest Collected	3,482,169.08
Plus: Compensating Interest	0.00
Less: Master Servicer Fee	101,147.45
Less: Mortgage Loan Premiums	594.90
Less: Excess Master Servicing Fee	0.00
Total Interest Available	3,380,426.74

**Principal**

Scheduled Principal	541,174.78
Paid in Full Principal	442,348.53
Curtailment Principal	226,031.70
Liquidation Principal	0.00
Repurchased Principal	0.00
Substitution Adjustment Principal	0.00
Unanticipated Principal Recoveries	0.00
Total Principal Available	<u>1,209,555.01</u>

**Other Amounts**

Prepayment Penalties	0.00
Other Amounts	0.00
Total Other Remittance Amounts	0.00

<b>Total Available Funds</b>	<b>4,589,981.75</b>
------------------------------	---------------------

Officer: Michelle Penson  
212-815-3087  
Associate: Steven Chrysanthis  
212-815-8318



CWMBS, Inc.  
CHL Mortgage Pass-Through Trust 2007-9  
Series 2007-9

Distribution Summary

Amounts Available for Distribution

Total Servicer Remittance	4,589,981.75
Corridor Contract Proceeds Needed	0.00
Capitalized Interest	0.00
Supplemental Loan Deposit	0.00
Corridor Reserve Fund withdrawal	0.00
Principal Reserve Fund withdrawal	0.00
Other Amounts	0.00
Total Amounts Available	4,589,981.75

Distribution Payments

Trustee Fee	5,201.87
Class Payments	4,584,779.88
Total Payments	4,589,981.75

Trust Accounts

Distribution Account

Beginning Balance	0.00
Deposits	4,589,981.75
Withdrawals	4,589,981.75
Ending Balance	0.00

Supplemental Loan Account

Beginning Balance	0.00
Deposit	0.00
Withdrawal	0.00
Ending Balance	0.00

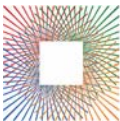
Capitalized Interest Account

Beginning Balance	0.00
Deposit	0.00
Withdrawal	0.00
Ending Balance	0.00

A Negative Ending Cap Int Balance Indicates  
an overdraft and money is due from the  
Depositor  
A Positive Ending Cap Int Balance Indicates  
a surplus and money is due to the Depositor

101 Barclay, 4W  
New York, NY 10286

Officer: Michelle Penson  
212-815-3087  
Associate: Steven Chrysanthis  
212-815-8318



The BANK  
of NEW YORK

CWMBS, Inc.  
CHL Mortgage Pass-Through Trust 2007-9  
Series 2007-9

Corridor Reserve Fund

Beginning Balance	996.83
Deposit	0.00
Withdrawal	0.00
Ending Balance	996.83

Exchangeable Certificates Distribution  
Account

Beginnning Balance	0.00
Deposit	2,573,849.79
Withdrawal	<u>2,573,849.79</u>
Ending Balance	0.00

Yield Supplemental Amounts Details

Yield Supplemental Amounts

<u>Class</u>	<u>Beginning Balance</u>	<u>Current Period Amount</u>	<u>Amount Paid</u>	<u>Ending Amount</u>
A-3	0.00	0.00	0.00	0.00
Total	--	--	--	--

Corridor Contract Amounts Available

<u>Contract</u>	<u>Beginning Amount</u>	<u>Current Period Amount</u>	<u>Ending Amount</u>
A-3	0.00	0.00	0.00
Total	--	--	--

101 Barclay, 4W  
New York, NY 10286

Officer: Michelle Penson  
212-815-3087  
Associate: Steven Chrysanthis  
212-815-8318



**CWMBS, Inc.**  
**CHL Mortgage Pass-Through Trust 2007-9**  
**Series 2007-9**

**Senior Principal Distribution Amounts**

**PO Principal Amounts**

Beginning PO Balance	2,701,883.25
PO Scheduled Principal	2,008.64
PO Prepayments & Recoveries	593.73
PO Liquidation Principal	0.00
PO Principal Loss	0.00
Ending PO Balance	2,699,280.89

**NON-PO Principal Amounts**

Beginning Non-PO Balance	690,880,605.75
Non-PO Scheduled Principal	539,166.14
Non-PO Prepayments & Recoveries	667,786.50
Non-PO Liquidation Principal	0.00
Non-PO Principal Loss	0.00
Ending Non-PO Balance	689,673,653.10

**Principal Distribution Amounts**

**Senior and Subordinate Percentages**

Senior Percentage Original	97.08856%
Senior Prepayment Percentage Original	100.00000%
Senior Percentage	97.07198%
Senior Prepayment Percentage	100.00000%
Subordinate Percentages	2.92802%
Subordinate Prepayment Percentage	0.00000%

**Principal Distribution Amounts**

Senior Principal Distribution Amount	1,191,165.78
Subordinate Principal Distribution Amount	15,786.87
PO Principal Distribution Amount	<u>2,602.37</u>
Total Principal Distribution Amount	1,209,555.01

101 Barclay, 4W  
New York, NY 10286

Officer: Michelle Penson  
212-815-3087  
Associate: Steven Chrysanthis  
212-815-8318



**CWMBS, Inc.**  
**CHL Mortgage Pass-Through Trust 2007-9**  
**Series 2007-9**

**Credit Enhancements**

**Subordination**

**Credit Support**

	<b><u>Original</u></b>	<b><u>Current</u></b>
Class A	1,429,899,877.33	1,409,471,194.69
Class A Percentage	98.600192%	98.586170%
Class M	10,850,000.00	10,803,655.56
Class M Percentage	0.748173%	0.755667%
Class B-1	3,850,000.00	3,833,555.20
Class B-1 Percentage	0.265481%	0.268140%
Class B-2	2,100,000.00	2,091,030.11
Class B-2 Percentage	0.144808%	0.146258%
Class B-3	1,400,000.00	1,394,020.07
Class B-3 Percentage	0.096538%	0.097505%
Class B-4	1,050,000.00	1,045,515.05
Class B-4 Percentage	0.072404%	0.073129%
Class B-5	1,050,012.67	1,045,527.79
Class B-5 Percentage	0.072405%	0.073130%



Officer: Michelle Penson  
212-815-3087  
Associate: Steven Chrysanthis  
212-815-8318



CWMBS, Inc.  
CHL Mortgage Pass-Through Trust 2007-9  
Series 2007-9

Stratification Tables

Issuance Coupon			Number of Items	Percent of Items	Principal Balance	Percent of Balance
< =		5.0	0	0.000	0.00	0.000
5.0	-	5.3	0	0.000	0.00	0.000
5.3	-	5.5	12	1.046	6,316,119.46	0.912
5.5	-	5.8	50	4.359	31,621,521.45	4.567
5.8	-	6.0	566	49.346	337,714,186.21	48.776
6.0	-	6.3	511	44.551	312,483,744.50	45.132
6.3	-	6.5	8	0.697	4,237,362.37	0.612
6.5	-	6.8	0	0.000	0.00	0.000
6.8	-	7.0	0	0.000	0.00	0.000
7.0	-	7.3	0	0.000	0.00	0.000
7.3	-	7.5	0	0.000	0.00	0.000
7.5	-	7.8	0	0.000	0.00	0.000
7.8	-	8.0	0	0.000	0.00	0.000
>		8.0	0	0.000	0.00	0.000
Wgt Ave / Total:			1147	100.000	692,372,933.99	100.000

Issuance Face			Number of Items	Percent of Items	Principal Balance	Percent of Balance
< =		0.00	191	16.652	115,717,321.46	16.713
0.00	-	100,000.00	0	0.000	0.00	0.000
100,000.00	-	200,000.00	0	0.000	0.00	0.000
200,000.00	-	300,000.00	0	0.000	0.00	0.000
300,000.00	-	400,000.00	0	0.000	0.00	0.000
400,000.00	-	500,000.00	321	27.986	147,980,182.88	21.373
500,000.00	-	600,000.00	311	27.114	169,245,841.65	24.444
600,000.00	-	700,000.00	141	12.293	90,476,943.47	13.068
700,000.00	-	800,000.00	66	5.754	48,729,523.18	7.038
800,000.00	-	900,000.00	37	3.226	31,451,667.08	4.543
900,000.00	-	1,000,000.00	44	3.836	42,749,952.57	6.174
1,000,000.00	-	1,100,000.00	7	0.610	7,373,774.67	1.065
1,100,000.00	-	1,200,000.00	7	0.610	8,035,661.44	1.161
1,200,000.00	-	1,300,000.00	9	0.785	11,161,908.14	1.612
1,300,000.00	-	1,400,000.00	3	0.262	4,088,326.61	0.590
1,400,000.00	-	1,500,000.00	7	0.610	10,283,955.21	1.485
1,500,000.00	-	1,600,000.00	0	0.000	0.00	0.000
1,600,000.00	-	1,700,000.00	2	0.174	3,306,875.63	0.478
1,700,000.00	-	1,800,000.00	1	0.087	1,771,000.00	0.256
1,800,000.00	-	1,900,000.00	0	0.000	0.00	0.000
1,900,000.00	-	2,000,000.00	0	0.000	0.00	0.000
>		2,000,000.00	0	0.000	0.00	0.000
Wgt Ave / Total:			1147	100.000	692,372,933.99	100.000

101 Barclay, 4W  
New York, NY 10286

Officer: Michelle Penson  
212-815-3087  
Associate: Steven Chrysanthis  
212-815-8318



**CWMBS, Inc.**  
**CHL Mortgage Pass-Through Trust 2007-9**  
**Series 2007-9**

Update Term		Number of Items	Percent of Items	Principal Balance	Percent of Balance
< =	120	0	0.000	0.00	0.000
120	- 180	0	0.000	0.00	0.000
180	- 300	3	0.262	1,429,358.43	0.206
300	- 360	1144	99.738	690,943,575.56	99.794
>	360	0	0.000	0.00	0.000
<b>Wgt Ave / Total:</b>		<b>1147</b>	<b>100.000</b>	<b>692,372,933.99</b>	<b>100.000</b>