

Bear Stearns Asset Backed Securities I Trust
Asset-Backed Certificates
Series 2007-HE4

Distribution Date: 26-Nov-07

ABN AMRO Acct : 724700.1

Payment Date: 26-Nov-07
Prior Payment: 25-Oct-07
Next Payment: 26-Dec-07
Record Date: 23-Nov-07

Distribution Count: 7

Closing Date: 30-Apr-07
First Pay. Date: 1-Jun-07
Rated Final Payment Date: 25-May-37
Determination Date: 15-Nov-07

Delinq Method: OTS

Outside Parties To The Transaction

Issuer: Bear Stearns & Co. Inc.

Depositor: Bear Stearns Asset Backed Securities, Inc.

Underwriter: Bear Stearns Asset Backed Securities, Inc.

Master Servicer: EMC Mortgage Corporation

Rating Agency: Standard & Poor's/Moody's Investors Service,
Inc./Fitch Ratings

Contact Information:

Analyst: Jeff Brown 714.259.6233
jeffrey.r.brown@bankofamerica.com
Administrator: Mason Arion 312.992.2835
mason.arion@abnamro.com
LaSalle Website: www.etrustee.net

Effective October 1, 2007, Bank of America Corporation, parent corporation of Bank of America, N.A. ("Bank of America") and Banc of America Securities LLC ("BAS"), has acquired ABN AMRO North America Holding Company, parent company of LaSalle Bank Corporation and LaSalle Bank National Association ("LaSalle"), from ABN AMRO Bank N.V. (the "Acquisition").

Bear Stearns Asset Backed Securities I Trust
Asset-Backed Certificates
Series 2007-HE4

Table of Contents

Content:	Pages
Statement to Certificate Holders	3
Statement to Certificate Holders (Factors)	4
Pool/Non-Pool Funds Cash Reconciliation	5
Cash Reconciliation Summary	6-7
Pool Detail and Performance Indicators	8-10
Bond Interest Reconciliation Part I	11
Bond Interest Reconciliation Part II	12
Bond Principal Reconciliation	13
Rating Information	14
End of Month Balance Reporting	15-16
15 Month Loan Status Summary Part I	17-27
15 Month Loan Status Summary Part II	28-38
15 Month Historical Payoff Summary	39-43
Prepayment Summary	44
Mortgage Loan Characteristics Part I	45
Mortgage Loan Characteristics Part II	46-48
Geographic Concentration	49
Current Period Realized Loss Detail	50
Historical Realized Loss Summary	51-53
Realized Loss Summary	54
Material Breaches Detail	55
Modified Loan Detail (Historical)	56
Historical Collateral Level REO Report	57-59
Substitution Detail History	60
Substitution Detail History Summary	61
Material Changes	62



Revised Date: 06-Dec-07

**Bear Stearns Asset Backed Securities I Trust
Asset-Backed Certificates
Series 2007-HE4**

**Distribution Date: 26-Nov-07
BOND PAYMENT**

Class	CUSIP	Original Face Value ⁽¹⁾	Beginning Certificate Balance	Principal Payment	Principal Adjustment or Loss	Deferred Interest	Ending Certificate Balance	Interest Payment ⁽²⁾	Interest Adjustment	Pass-Through Rate
I-A-1	07386RAA7	235,071,000.00	201,603,630.92	3,568,898.00	0.00	0.00	198,034,732.92	894,672.11	0.00	4.9925000000%
I-A-2	07386RAB5	92,309,000.00	92,309,000.00	0.00	0.00	0.00	92,309,000.00	415,390.50	0.00	5.0625000000%
I-A-3	07386RAC3	63,813,000.00	63,813,000.00	0.00	0.00	0.00	63,813,000.00	291,129.09	0.00	5.1325000000%
I-A-4	07386RAD1	39,919,000.00	39,919,000.00	0.00	0.00	0.00	39,919,000.00	185,312.87	0.00	5.2225000000%
II-A	07386RAE9	210,625,000.00	193,599,120.99	3,114,877.78	0.00	0.00	190,484,243.21	876,358.69	0.00	5.0925000000%
M-1	07386RAF6	53,007,000.00	53,007,000.00	0.00	0.00	0.00	53,007,000.00	250,782.01	0.00	5.3225000000%
M-2	07386RAG4	41,711,000.00	41,711,000.00	0.00	0.00	0.00	41,711,000.00	198,822.43	0.00	5.3625000000%
M-3	07386RAH2	13,469,000.00	13,469,000.00	0.00	0.00	0.00	13,469,000.00	66,117.83	0.01	5.5225000000%
M-4	07386RAJ8	13,469,000.00	13,469,000.00	0.00	0.00	0.00	13,469,000.00	71,505.43	0.01	5.9725000000%
M-5	07386RAK5	14,338,000.00	14,338,000.00	0.00	0.00	0.00	14,338,000.00	81,216.81	0.01	6.3725000000%
M-6	07386RAL3	6,517,000.00	6,517,000.00	0.00	0.00	0.00	6,517,000.00	39,811.63	0.00	6.8725000000%
M-7	07386RAM1	13,035,000.00	13,035,000.00	0.00	0.00	0.00	13,035,000.00	82,526.03	0.00	7.1225000000%
M-8	07386RAN9	9,993,000.00	9,993,000.00	0.00	0.00	0.00	9,993,000.00	63,266.79	0.00	7.1225000000%
M-9	07386RAP4	14,338,000.00	14,338,000.00	0.00	0.00	0.00	14,338,000.00	90,775.47	0.00	7.1225000000%
CE	07386RAV1	868,973,311.13 N	818,479,797.37	0.00	0.00	0.00	811,796,021.59	1,811,371.76	94,715.56	N/A
P	07386RAU3	100.00	100.00	0.00	0.00	0.00	100.00	41,136.31	41,136.31	N/A
R-1	07386RAQ2	0.00	0.00	0.00	0.00	0.00	0.00	0.00	0.00	N/A
R-2	07386RAR0	0.00	0.00	0.00	0.00	0.00	0.00	0.00	0.00	N/A
R-3	07386RAS8	0.00	0.00	0.00	0.00	0.00	0.00	0.00	0.00	N/A
RX	07386RAT6	0.00	0.00	0.00	0.00	0.00	0.00	0.00	0.00	N/A
Total		821,614,100.00	771,120,851.91	6,683,775.78	0.00	0.00	764,437,076.13	5,460,195.76	135,851.90	
Total P&I Payment								12,143,971.54		

⁽¹⁾ N denotes notional balance not included in total ⁽²⁾ Accrued Interest plus/minus Interest Adjustment minus Deferred Interest equals Interest Payment



Bear Stearns Asset Backed Securities I Trust
Asset-Backed Certificates
Series 2007-HE4

Revised Date: 06-Dec-07

Distribution Date: 26-Nov-07
Statement to Certificate Holders (FACTORS)
BOND PAYMENT

Class	CUSIP	Original Face Value	Beginning Certificate Balance *	Principal Payment *	Principal Adjustment or Loss	Deferred Interest *	Ending Certificate Balance *	Interest Payment *	Interest Adjustment*	Next Rate **
I-A-1	07386RAA7	235,071,000.00	857.628677804	15.182213034	0.000000000	0.000000000	842.446464770	3.805965474	0.000000000	4.90313000%
I-A-2	07386RAB5	92,309,000.00	1000.000000000	0.000000000	0.000000000	0.000000000	1000.000000000	4.500000000	0.000000000	4.97313000%
I-A-3	07386RAC3	63,813,000.00	1000.000000000	0.000000000	0.000000000	0.000000000	1000.000000000	4.562222274	0.000000000	5.04313000%
I-A-4	07386RAD1	39,919,000.00	1000.000000000	0.000000000	0.000000000	0.000000000	1000.000000000	4.642222250	0.000000000	5.13313000%
II-A	07386RAE9	210,625,000.00	919.164966125	14.788737234	0.000000000	0.000000000	904.376228890	4.160753424	0.000000000	5.00313000%
M-1	07386RAF6	53,007,000.00	1000.000000000	0.000000000	0.000000000	0.000000000	1000.000000000	4.731111174	0.000000000	5.23313000%
M-2	07386RAG4	41,711,000.00	1000.000000000	0.000000000	0.000000000	0.000000000	1000.000000000	4.766666587	0.000000000	5.27313000%
M-3	07386RAH2	13,469,000.00	1000.000000000	0.000000000	0.000000000	0.000000000	1000.000000000	4.908889301	0.000000742	5.43313000%
M-4	07386RAJ8	13,469,000.00	1000.000000000	0.000000000	0.000000000	0.000000000	1000.000000000	5.308889301	0.000000742	5.88313000%
M-5	07386RAK5	14,338,000.00	1000.000000000	0.000000000	0.000000000	0.000000000	1000.000000000	5.664444832	0.000000697	6.28313000%
M-6	07386RAL3	6,517,000.00	1000.000000000	0.000000000	0.000000000	0.000000000	1000.000000000	6.108889059	0.000000000	6.78313000%
M-7	07386RAM1	13,035,000.00	1000.000000000	0.000000000	0.000000000	0.000000000	1000.000000000	6.331110855	0.000000000	7.03313000%
M-8	07386RAN9	9,993,000.00	1000.000000000	0.000000000	0.000000000	0.000000000	1000.000000000	6.331110778	0.000000000	7.03313000%
M-9	07386RAP4	14,338,000.00	1000.000000000	0.000000000	0.000000000	0.000000000	1000.000000000	6.331111034	0.000000000	7.03313000%
CE	07386RAV1	868,973,311.13 N	941.892906130	0.000000000	0.000000000	0.000000000	934.201328386	2.084496424	0.108997088	N/A
P	07386RAU3	100.00	1000.000000000	0.000000000	0.000000000	0.000000000	1000.000000000	411363.100000000	411363.100000000	N/A
R-1	07386RAQ2	0.00	0.000000000	0.000000000	0.000000000	0.000000000	0.000000000	0.000000000	0.000000000	N/A
R-2	07386RAR0	0.00	0.000000000	0.000000000	0.000000000	0.000000000	0.000000000	0.000000000	0.000000000	N/A
R-3	07386RAS8	0.00	0.000000000	0.000000000	0.000000000	0.000000000	0.000000000	0.000000000	0.000000000	N/A
RX	07386RAT6	0.00	0.000000000	0.000000000	0.000000000	0.000000000	0.000000000	0.000000000	0.000000000	N/A

* Per \$1,000 of Original Face Value ** Estimated



Revised Date: 06-Dec-07

**Bear Stearns Asset Backed Securities I Trust
Asset-Backed Certificates
Series 2007-HE4**

**Distribution Date: 26-Nov-07
Cash Reconciliation Summary Group I Loans**

	Fixed 1st Lien	Fixed 2nd Lien	ARM 228 1st Lien	ARM 327 1st Lien	Total
Interest Summary					
Scheduled Interest	740,787.65	142,636.60	2,391,027.14	549,019.49	3,823,470.88
Fees	47,643.01	5,952.87	140,410.18	35,221.43	229,227.49
Remittance Interest	693,144.64	136,683.73	2,250,616.96	513,798.06	3,594,243.39
Other Interest Proceeds/Shortfalls					
Prepayment Penalties	7,309.19	0.00	21,773.88	2,078.16	31,161.23
Other Interest Loss	(141.00)	(52.50)	(108.00)	(261.33)	(562.83)
Other Interest Proceeds	0.00	0.00	0.00	0.00	0.00
Non-advancing Interest	0.00	(20,710.86)	0.00	0.00	(20,710.86)
Net PPIS/Relief Act Shortfall	0.00	0.00	0.00	0.00	0.00
Modification Shortfall	0.00	0.00	0.00	0.00	0.00
Other Interest Proceeds/Shortfalls	7,168.19	(20,763.36)	21,665.88	1,816.83	9,887.54
Interest Adjusted	700,312.83	115,920.37	2,272,282.84	515,614.89	3,604,130.93
Principal Summary					
Scheduled Principal Distribution	65,354.38	4,156.85	110,244.72	28,138.16	207,894.11
Curtailments	5,775.03	542.58	21,063.05	3,446.46	30,827.12
Prepayments in Full	389,408.58	163,087.25	2,033,855.58	464,886.96	3,051,238.37
Liquidation Proceeds	0.00	0.00	0.00	0.00	0.00
Repurchase Proceeds	278,938.35	0.00	0.00	0.00	278,938.35
Other Principal Proceeds	0.00	0.00	0.00	0.00	0.00
Less Mod Losses	0.00	0.00	0.00	0.00	0.00
Remittance Principal	739,476.34	167,786.68	2,165,163.35	496,471.58	3,568,897.95
Fee Summary					
Total Servicing Fees	47,643.01	5,952.87	140,410.18	35,221.43	229,227.49
Total Trustee Fees	0.00	0.00	0.00	0.00	0.00
LPMI Fees	0.00	0.00	0.00	0.00	0.00
Misc. Fees	0.00	0.00	0.00	0.00	0.00
Total Fees	47,643.01	5,952.87	140,410.18	35,221.43	229,227.49
Beginning Principal Balance	114,343,166.68	14,286,858.98	336,984,232.26	84,531,658.96	550,145,916.88
Ending Principal Balance	113,603,690.24	14,119,072.31	334,819,068.91	84,035,187.38	546,577,018.84
Advances (Principal & Interest)					
Prior Month's Outstanding Advances	440,109.26	178,402.27	2,127,387.73	360,098.64	3,105,997.90
Current Advances	N/A	N/A	N/A	N/A	N/A
Reimbursement of Prior Advances	N/A	N/A	N/A	N/A	N/A
Outstanding Advances	501,047.94	177,189.30	2,500,550.60	458,363.03	3,637,150.87



Revised Date: 06-Dec-07

Bear Stearns Asset Backed Securities I Trust
Asset-Backed Certificates
Series 2007-HE4

Distribution Date: 26-Nov-07
Cash Reconciliation Summary Group II Loans

	Fixed 1st Lien	Fixed 2nd Lien	ARM 228 1st Lien	ARM 327 1st Lien	Total
Interest Summary					
Scheduled Interest	450,970.63	62,197.36	1,228,419.11	128,329.98	1,869,917.08
Fees	28,804.10	2,712.99	72,513.06	7,775.55	111,805.70
Remittance Interest	422,166.53	59,484.37	1,155,906.05	120,554.43	1,758,111.38
Other Interest Proceeds/Shortfalls					
Prepayment Penalties	9,110.29	0.00	864.79	0.00	9,975.08
Other Interest Loss	(437.63)	(53.00)	(179.00)	(34.00)	(703.63)
Other Interest Proceeds	0.00	1,139.98	0.00	0.00	1,139.98
Non-advancing Interest	0.00	(7,173.47)	0.00	0.00	(7,173.47)
Net PPIS/Relief Act Shortfall	0.00	0.00	0.00	0.00	0.00
Modification Shortfall	0.00	0.00	0.00	0.00	0.00
Other Interest Proceeds/Shortfalls	8,672.66	(6,086.49)	685.79	(34.00)	3,237.96
Interest Adjusted	430,839.19	53,397.88	1,156,591.84	120,520.43	1,761,349.34
Principal Summary					
Scheduled Principal Distribution	42,532.23	2,642.41	64,870.36	7,615.26	117,660.26
Curtailments	212.00	609.70	10,922.37	843.90	12,587.97
Prepayments in Full	495,083.70	0.00	2,255,186.09	164,504.58	2,914,774.37
Liquidation Proceeds	0.00	0.00	0.00	0.00	0.00
Repurchase Proceeds	0.00	69,855.13	0.00	0.00	69,855.13
Other Principal Proceeds	0.00	0.00	0.00	0.00	0.00
Less Mod Losses	0.00	0.00	0.00	0.00	0.00
Remittance Principal	537,827.93	73,107.24	2,330,978.82	172,963.74	3,114,877.73
Fee Summary					
Total Servicing Fees	28,804.10	2,712.99	72,513.06	7,775.55	111,805.70
Total Trustee Fees	0.00	0.00	0.00	0.00	0.00
LPMI Fees	0.00	0.00	0.00	0.00	0.00
Misc. Fees	0.00	0.00	0.00	0.00	0.00
Total Fees	28,804.10	2,712.99	72,513.06	7,775.55	111,805.70
Beginning Principal Balance	69,129,695.52	6,511,210.97	174,031,608.19	18,661,365.81	268,333,880.49
Ending Principal Balance	68,591,867.59	6,438,103.72	171,700,629.37	18,488,402.07	265,219,002.75
Advances (Principal & Interest)					
Prior Month's Outstanding Advances	136,804.55	57,270.82	831,210.21	93,201.16	1,118,486.74
Current Advances	N/A	N/A	N/A	N/A	N/A
Reimbursement of Prior Advances	N/A	N/A	N/A	N/A	N/A
Outstanding Advances	160,556.29	68,619.82	1,035,841.80	106,629.94	1,371,647.85



Bear Stearns Asset Backed Securities I Trust
Asset-Backed Certificates
Series 2007-HE4

Revised Date: 06-Dec-07

Distribution Date: 26-Nov-07
Pool Detail and Performance Indicators Total (All Loans)

Pool Detail				Performance Indicators				Misc/Additional Information			
Pool Level Information				Factors Impacting Principal Payment Rules				WA Rates/Life			
Historical	Amount	Count		Delinquency Levels	Num	Den	%		Fixed	Adj	Overall
Cut-off Pool Balance	868,973,311.13	4,193		3 mo. Rolling Average	77,300,048	818,507,864	9.46%	WAC - Remit Current	7.70%	7.89%	7.85%
Cum Scheduled Principal	2,303,820.85			6 mo. Rolling Average	49,000,342	831,772,138	5.96%	WAC - Remit Original	7.74%	7.92%	7.88%
Cum Unscheduled Principal	54,098,618.29			12 mo. Rolling Average	42,080,922	836,172,486	5.12%	WAC - Current	8.20%	8.39%	8.35%
Cum Liquidations	774,806.09			Loss Levels	Amount	Count		WAC - Original	8.24%	8.42%	8.38%
Cum Repurchases	6,505,854.81			3 mo. Cum Loss	449,933.29	6		WAL - Current	338.18	350.89	347.72
				6 mo. Cum loss	449,933.29	6		WAL - Original	343.01	356.88	353.43
				12 mo. Cum Loss	449,933.29	6					
Current	Amount	Count	%	Triggers				Current Index Rate			
Beginning Pool	818,479,797.37	3,964	94.19%					4.872500%			
Scheduled Principal	325,554.37		0.04%					Next Index Rate			
Unscheduled Principal	6,009,427.93	35	0.69%					4.783130%			
Liquidations	0.00	0	0.00%	> Delinquency Trigger Event ⁽²⁾			YES				
Repurchases	348,793.48	2	0.04%	Delinquency Event Calc ⁽¹⁾	98,885,691.35	818,507,864	12.20%				
Ending Pool	811,796,021.59	3,927	93.42%	> Loss Trigger Event? ⁽³⁾			NO				
				Cumulative Loss		449,933	0.05%				
Average Loan Balance	206,721.68			> Overall Trigger Event?			YES				
Current Loss Detail	Amount			Step Down Date				Pool Composition			
Liquidation	0.00			Distribution Count	7			Properties	Balance	%/Score	
Realized Loss	0.00			Current Specified Enhancement % ⁽⁴⁾	27.99%			Cut-off LTV	666,787,558.87	81.26%	
Realized Loss Adjustment	0.00			Step Down % ⁽⁵⁾	52.30%			Cash Out/Refinance	662,717,489.59	80.76%	
Net Liquidation	0.00			% of Current Specified Enhancement % ⁽⁶⁾	30.50%			SFR	688,618,713.86	83.92%	
				> Step Down Date?			NO	Owner Occupied	777,602,489.77	94.76%	
Credit Enhancement	Amount	%							Min	Max	W A
Original OC	47,359,311.13	5.45%		Extra Principal	0.10			FICO	500	817	611.90
Target OC	47,359,045.46	5.45%		Cumulative Extra Principal	450,042.33						
Beginning OC	47,359,045.46			OC Release	0.00						
OC Amount per PSA	47,359,045.41	5.45%									
Ending OC	47,359,045.46										
Mezz Certificates	179,876,999.97	20.70%									

Legend: (1) 60 Days+, REO, BK, F/C % (3) Condn: Cum Loss > specified thresholds (5) Defined Benchmark (7) Condn: Distr Cnt > 36, (4) > (5)
(2) (1) > (6) * (4), then TRUE (4) Mezzanine Certs + OC Amount / Ending Pool Bal (6) Defined Benchmark (Used in Delinq Event Calc)
Note: Delinquency and Loss Event Triggers may be flagged as "Yes" prior to the Step Down Date on account of the percentage thresholds being breached.

Distribution Date: 26-Nov-07
Pool Detail and Performance Indicators Group I Loans

[illegible]

Legend: (1) 60 Days+, REO, BK, F/C % (3) Condn: Cum Loss > specified thresholds (5) Defined Benchmark (7) Condn: Distr Cnt > 36, (4) > (5)
(2) (1) > (6) * (4), then TRUE (4) Mezzanine Certs + OC Amount / Ending Pool Bal (6) Defined Benchmark (Used in Delinq Event Calc)
Note: Delinquency and Loss Event Triggers may be flagged as "Yes" prior to the Step Down Date on account of the percentage thresholds being breached.

Distribution Date: 26-Nov-07
Pool Detail and Performance Indicators Group II Loans

[illegible]

Legend: (1) 60 Days+, REO, BK, F/C % (3) Condn: Cum Loss > specified thresholds (5) Defined Benchmark (7) Condn: Distr Cnt > 36, (4) > (5)
(2) (1) > (6) * (4), then TRUE (4) Mezzanine Certs + OC Amount / Ending Pool Bal (6) Defined Benchmark (Used in Delinq Event Calc)
Note: Delinquency and Loss Event Triggers may be flagged as "Yes" prior to the Step Down Date on account of the percentage thresholds being breached.

**Bear Stearns Asset Backed Securities I Trust
Asset-Backed Certificates
Series 2007-HE4**

**Distribution Date: 26-Nov-07
Bond Interest Reconciliation - Part I**

-- Accrual --					----- Outstanding -----									
Class	Method	Days	Opening Balance	Pass-Thru Rate	Accrual Certificate Interest	Total Interest Additions	Total Interest Deductions	Distributable Certificate Interest	Interest Payment Amount	Current Period (Shortfall) / Recovery	Remaining Int Carry-Forward Shortfall	Remaining Basis Risk Carry-Fwd Shortfall	Outstanding Relief Act / Prepayment Interest Shortfalls	Net Cap Rate in Effect Y/N
I-A-1	Act/360	32	201,603,630.92	4.992500000%	894,672.11	0.00	0.00	894,672.11	894,672.11	0.00	0.00	0.00	0.00	No
I-A-2	Act/360	32	92,309,000.00	5.062500000%	415,390.50	0.00	0.00	415,390.50	415,390.50	0.00	0.00	0.00	0.00	No
I-A-3	Act/360	32	63,813,000.00	5.132500000%	291,129.09	0.00	0.00	291,129.09	291,129.09	0.00	0.00	0.00	0.00	No
I-A-4	Act/360	32	39,919,000.00	5.222500000%	185,312.87	0.00	0.00	185,312.87	185,312.87	0.00	0.00	0.00	0.00	No
II-A	Act/360	32	193,599,120.99	5.092500000%	876,358.69	0.00	0.00	876,358.69	876,358.69	0.00	0.00	0.00	0.00	No
M-1	Act/360	32	53,007,000.00	5.322500000%	250,782.01	0.00	0.00	250,782.01	250,782.01	0.00	0.00	0.00	0.00	No
M-2	Act/360	32	41,711,000.00	5.362500000%	198,822.43	0.00	0.00	198,822.43	198,822.43	0.00	0.00	0.00	0.00	No
M-3	Act/360	32	13,469,000.00	5.522500000%	66,117.82	0.00	0.00	66,117.83	66,117.83	0.00	0.00	0.00	0.00	No
M-4	Act/360	32	13,469,000.00	5.972500000%	71,505.42	0.00	0.00	71,505.43	71,505.43	0.00	0.00	0.00	0.00	No
M-5	Act/360	32	14,338,000.00	6.372500000%	81,216.80	0.00	0.00	81,216.81	81,216.81	0.00	0.00	0.00	0.00	No
M-6	Act/360	32	6,517,000.00	6.872500000%	39,811.63	0.00	0.00	39,811.63	39,811.63	0.00	0.00	0.00	0.00	No
M-7	Act/360	32	13,035,000.00	7.122500000%	82,526.03	0.00	0.00	82,526.03	82,526.03	0.00	0.00	0.00	0.00	No
M-8	Act/360	32	9,993,000.00	7.122500000%	63,266.79	0.00	0.00	63,266.79	63,266.79	0.00	0.00	0.00	0.00	No
M-9	Act/360	32	14,338,000.00	7.122500000%	90,775.47	0.00	0.00	90,775.47	90,775.47	0.00	0.00	0.00	0.00	No
CE			818,479,797.37	N/A	1,716,656.20	94,715.56	0.00	1,811,371.76	1,811,371.76	0.00	0.00	0.00	0.00	No
P			100.00	N/A	0.00	41,136.31	0.00	41,136.31	41,136.31	0.00	0.00	0.00	0.00	No
R-1			0.00	N/A	0.00	0.00	0.00	0.00	0.00	0.00	0.00	0.00	0.00	N/A
R-2			0.00	N/A	0.00	0.00	0.00	0.00	0.00	0.00	0.00	0.00	0.00	N/A
R-3			0.00	N/A	0.00	0.00	0.00	0.00	0.00	0.00	0.00	0.00	0.00	N/A
RX			0.00	N/A	0.00	0.00	0.00	0.00	0.00	0.00	0.00	0.00	0.00	N/A
Total			771,120,851.91		5,324,343.86	135,851.87	0.00	5,460,195.76	5,460,195.76	0.00	0.00	0.00	0.00	

⁽¹⁾ Basis Risk Carry-Forward Shortfall - difference between LIBOR plus margin and the Net Rate Cap.

**Bear Stearns Asset Backed Securities I Trust
Asset-Backed Certificates
Series 2007-HE4**

**Distribution Date: 26-Nov-07
Bond Interest Reconciliation - Part II**

----- Additions -----													----- Deductions -----	
Class	Record Date	Prior Interest Due Date	Current Interest Due Date	Interest Rate SWAP Agreement	Deposits from YM Agreement	Prepayment Premiums	Prior Int Carry-Fwd Shortfall	Prior Shortfall Reimbursement	Other Interest Proceeds ⁽¹⁾	Other Interest Losses	Current Int Carry-Fwd Shortfall ⁽²⁾	Current Basis Risk Carry-Fwd Shortfall		
I-A-1	23-Nov-07	25-Oct-07	26-Nov-07	0.00	0.00	0.00	0.00	0.00	0.00	0.00	0.00	0.00		
I-A-2	23-Nov-07	25-Oct-07	26-Nov-07	0.00	0.00	0.00	0.00	0.00	0.00	0.00	0.00	0.00		
I-A-3	23-Nov-07	25-Oct-07	26-Nov-07	0.00	0.00	0.00	0.00	0.00	0.00	0.00	0.00	0.00		
I-A-4	23-Nov-07	25-Oct-07	26-Nov-07	0.00	0.00	0.00	0.00	0.00	0.00	0.00	0.00	0.00		
II-A	23-Nov-07	25-Oct-07	26-Nov-07	0.00	0.00	0.00	0.00	0.00	0.00	0.00	0.00	0.00		
M-1	23-Nov-07	25-Oct-07	26-Nov-07	0.00	0.00	0.00	0.00	0.00	0.00	0.00	0.00	0.00		
M-2	23-Nov-07	25-Oct-07	26-Nov-07	0.00	0.00	0.00	0.00	0.00	0.00	0.00	0.00	0.00		
M-3	23-Nov-07	25-Oct-07	26-Nov-07	0.00	0.00	0.00	0.00	0.00	0.00	0.00	0.00	0.00		
M-4	23-Nov-07	25-Oct-07	26-Nov-07	0.00	0.00	0.00	0.00	0.00	0.00	0.00	0.00	0.00		
M-5	23-Nov-07	25-Oct-07	26-Nov-07	0.00	0.00	0.00	0.00	0.00	0.00	0.00	0.00	0.00		
M-6	23-Nov-07	25-Oct-07	26-Nov-07	0.00	0.00	0.00	0.00	0.00	0.00	0.00	0.00	0.00		
M-7	23-Nov-07	25-Oct-07	26-Nov-07	0.00	0.00	0.00	0.00	0.00	0.00	0.00	0.00	0.00		
M-8	23-Nov-07	25-Oct-07	26-Nov-07	0.00	0.00	0.00	0.00	0.00	0.00	0.00	0.00	0.00		
M-9	23-Nov-07	25-Oct-07	26-Nov-07	0.00	0.00	0.00	0.00	0.00	0.00	0.00	0.00	0.00		
CE	31-Oct-07	1-Oct-07	1-Nov-07	0.00	0.00	0.00	0.00	0.00	94,715.56	0.00	0.00	0.00		
P	31-Oct-07	1-Oct-07	1-Nov-07	0.00	0.00	41,136.31	0.00	0.00	0.00	0.00	0.00	0.00		
R-1	31-Oct-07	1-Oct-07	1-Nov-07	0.00	0.00	0.00	0.00	0.00	0.00	0.00	0.00	0.00		
R-2	31-Oct-07	1-Oct-07	1-Nov-07	0.00	0.00	0.00	0.00	0.00	0.00	0.00	0.00	0.00		
R-3	31-Oct-07	1-Oct-07	1-Nov-07	0.00	0.00	0.00	0.00	0.00	0.00	0.00	0.00	0.00		
RX	31-Oct-07	1-Oct-07	1-Nov-07	0.00	0.00	0.00	0.00	0.00	0.00	0.00	0.00	0.00		
Total				0.00	0.00	41,136.31	0.00	0.00	94,715.56	0.00	0.00	0.00		

⁽¹⁾ Other Interest Proceeds are additional interest amounts specifically allocated to the bond(s) and used in determining the bonds Distributable Interest.

⁽²⁾ Interest Carry-Forward Shortfall is unpaid interest with interest thereon.

⁽³⁾ Basis Risk Carry-Forward Shortfall - difference between LIBOR plus margin and the Net Rate Cap.

**Bear Stearns Asset Backed Securities I Trust
Asset-Backed Certificates
Series 2007-HE4**

Revised Date: 06-Dec-07

***Distribution Date: 26-Nov-07
Bond Principal Reconciliation***

----- L o s s e s -----												- Credit Support -	
Class	Original Class Balance	Beginning Class Balance	Scheduled Principal Payment	Unscheduled Principal Payment	Extra Principal Payment	Prior Loss Reimburs.	Current Losses	Cumulative Losses	Interest on Losses	Ending Class Balance	Rated Final Maturity	Original	Current
I-A-1	235,071,000.00	201,603,630.92	207,894.11	3,361,003.84	0.05	0.00	0.00	0.00	0.00	198,034,732.92	25-May-37	N/A	N/A
I-A-2	92,309,000.00	92,309,000.00	0.00	0.00	0.00	0.00	0.00	0.00	0.00	92,309,000.00	25-May-35	N/A	N/A
I-A-3	63,813,000.00	63,813,000.00	0.00	0.00	0.00	0.00	0.00	0.00	0.00	63,813,000.00	25-Feb-37	N/A	N/A
I-A-4	39,919,000.00	39,919,000.00	0.00	0.00	0.00	0.00	0.00	0.00	0.00	39,919,000.00	25-May-37	N/A	N/A
II-A	210,625,000.00	193,599,120.99	117,660.26	2,997,217.47	0.05	0.00	0.00	0.00	0.00	190,484,243.21	25-May-37	N/A	N/A
M-1	53,007,000.00	53,007,000.00	0.00	0.00	0.00	0.00	0.00	0.00	0.00	53,007,000.00	25-May-37	N/A	N/A
M-2	41,711,000.00	41,711,000.00	0.00	0.00	0.00	0.00	0.00	0.00	0.00	41,711,000.00	25-May-37	N/A	N/A
M-3	13,469,000.00	13,469,000.00	0.00	0.00	0.00	0.00	0.00	0.00	0.00	13,469,000.00	25-May-37	N/A	N/A
M-4	13,469,000.00	13,469,000.00	0.00	0.00	0.00	0.00	0.00	0.00	0.00	13,469,000.00	25-May-37	N/A	N/A
M-5	14,338,000.00	14,338,000.00	0.00	0.00	0.00	0.00	0.00	0.00	0.00	14,338,000.00	25-May-37	N/A	N/A
M-6	6,517,000.00	6,517,000.00	0.00	0.00	0.00	0.00	0.00	0.00	0.00	6,517,000.00	25-May-37	N/A	N/A
M-7	13,035,000.00	13,035,000.00	0.00	0.00	0.00	0.00	0.00	0.00	0.00	13,035,000.00	25-May-37	N/A	N/A
M-8	9,993,000.00	9,993,000.00	0.00	0.00	0.00	0.00	0.00	0.00	0.00	9,993,000.00	25-May-37	N/A	N/A
M-9	14,338,000.00	14,338,000.00	0.00	0.00	0.00	0.00	0.00	0.00	0.00	14,338,000.00	25-May-37	N/A	N/A
CE	868,973,311.13	818,479,797.37	0.00	0.00	0.00	0.00	0.00	0.00	0.00	811,796,021.59	25-May-37	N/A	N/A
P	100.00	100.00	0.00	0.00	0.00	0.00	0.00	0.00	0.00	100.00	25-May-37	N/A	N/A
R-1	0.00	0.00	0.00	0.00	0.00	0.00	0.00	0.00	0.00	0.00	25-May-37	N/A	N/A
R-2	0.00	0.00	0.00	0.00	0.00	0.00	0.00	0.00	0.00	0.00	25-May-37	N/A	N/A
R-3	0.00	0.00	0.00	0.00	0.00	0.00	0.00	0.00	0.00	0.00	25-May-37	N/A	N/A
RX	0.00	0.00	0.00	0.00	0.00	0.00	0.00	0.00	0.00	0.00	25-May-37	N/A	N/A
Total	821,614,100.00	771,120,851.91	325,554.37	6,358,221.31	0.10	0.00	0.00	0.00	0.00	764,437,076.13			

**Bear Stearns Asset Backed Securities I Trust
Asset-Backed Certificates
Series 2007-HE4**

**Distribution Date: 26-Nov-07
Ratings Information**

Class	CUSIP	----- Original Ratings -----				----- Ratings Change / Change Date ⁽¹⁾ -----			
		Fitch	Moody's	DBRS	S&P	Fitch	Moody's	DBRS	S&P
I-A-1	07386RAA7	NR	Aaa	NR	AAA				
I-A-2	07386RAB5	NR	Aaa	NR	AAA				
I-A-3	07386RAC3	NR	Aaa	NR	AAA				
I-A-4	07386RAD1	NR	Aaa	NR	AAA				
II-A	07386RAE9	NR	Aaa	NR	AAA				
M-1	07386RAF6	NR	Aa1	NR	AA+				
M-2	07386RAG4	NR	Aa2	NR	AA				
M-3	07386RAH2	NR	Aa3	NR	AA-				A+ 17-Oct-07
M-4	07386RAJ8	NR	A1	NR	A+				A 17-Oct-07
M-5	07386RAK5	NR	A2	NR	A				A- 17-Oct-07
M-6	07386RAL3	NR	A2	NR	A				BBB+ 17-Oct-07
M-7	07386RAM1	NR	A3	NR	BBB+				BBB 17-Oct-07
M-8	07386RAN9	NR	Baa1	NR	BBB				BBB- 17-Oct-07
M-9	07386RAP4	NR	Baa2	NR	BBB-				BB+ 17-Oct-07
CE	07386RAV1	NR	NR	NR	NR				
P	07386RAU3	NR	NR	NR	NR				

NR - Designates that the class was not rated by the rating agency.

⁽¹⁾ Changed ratings provided on this report are based on information provided by the applicable rating agency via electronic transmission. It shall be understood that this transmission will generally have been provided to LaSalle within 30 days of the payment date listed on this statement. Because ratings may have changed during the 30 day window, or may not be being provided by the rating agency in an electronic format and therefore not being updated on this report, LaSalle recommends that investors obtain current rating information directly from the rating agency.



Bear Stearns Asset Backed Securities I Trust
Asset-Backed Certificates
Series 2007-HE4

Revised Date: 06-Dec-07

Distribution Date: 26-Nov-07
End of Month Balance Reporting

Type	Count	Count (%)	Balance	Balance (%)	Arrears	Arrears (%)	F/C Quick Sale Value	REO Book Value
Total								
0	3251	82.0131%	662,765,832.74	81.4659%	0.00	0.0000%	0.00	0.00
30	254	6.4077%	51,898,390.21	6.3793%	0.00	0.0000%	0.00	0.00
60	142	3.5822%	31,739,586.72	3.9014%	0.00	0.0000%	0.00	0.00
90+	141	3.5570%	29,182,483.32	3.5871%	0.00	0.0000%	0.00	0.00
BKY0	4	0.1009%	521,555.14	0.0641%	0.00	0.0000%	0.00	0.00
BKY30	6	0.1514%	902,723.17	0.1110%	0.00	0.0000%	0.00	0.00
BKY60	2	0.0505%	320,422.52	0.0394%	0.00	0.0000%	0.00	0.00
BKY90+	4	0.1009%	512,988.11	0.0631%	0.00	0.0000%	0.00	0.00
F/C90+	127	3.2038%	33,706,058.43	4.1431%	0.00	0.0000%	0.00	0.00
PIF	26	0.6559%	0.00	0.0000%	0.00	0.0000%	0.00	0.00
REO90+	7	0.1766%	1,999,873.94	0.2458%	0.00	0.0000%	0.00	0.00

Total (Prior Month End):	3964	100.0000%	813,549,914.00	100.0000%	0.00	0.0000%	0.00	0.00
Delinq Total (Prior Month End):	683	17.2301%	150,262,526.00	18.4700%	0.00	0.0000%	0.00	0.00

Group 1								
0	2002	80.6933%	438,768,254.86	80.1763%	0.00	0.0000%	0.00	0.00
30	154	6.2072%	33,590,757.66	6.1381%	0.00	0.0000%	0.00	0.00
60	104	4.1919%	23,603,962.37	4.3132%	0.00	0.0000%	0.00	0.00
90+	100	4.0306%	21,884,571.13	3.9990%	0.00	0.0000%	0.00	0.00
BKY0	3	0.1209%	314,305.17	0.0574%	0.00	0.0000%	0.00	0.00
BKY30	4	0.1612%	644,351.92	0.1177%	0.00	0.0000%	0.00	0.00
BKY60	1	0.0403%	118,891.12	0.0217%	0.00	0.0000%	0.00	0.00
BKY90+	3	0.1209%	401,305.18	0.0733%	0.00	0.0000%	0.00	0.00
F/C90+	90	3.6276%	26,080,587.08	4.7657%	0.00	0.0000%	0.00	0.00
PIF	14	0.5643%	0.00	0.0000%	0.00	0.0000%	0.00	0.00
REO90+	6	0.2418%	1,847,199.53	0.3375%	0.00	0.0000%	0.00	0.00

Total (Prior Month End):	2481	100.0000%	547,254,186.00	100.0000%	0.00	0.0000%	0.00	0.00
Delinq Total (Prior Month End):	462	18.6215%	108,171,625.00	19.7662%	0.00	0.0000%	0.00	0.00

**Bear Stearns Asset Backed Securities I Trust
Asset-Backed Certificates
Series 2007-HE4**

Revised Date: 06-Dec-07

***Distribution Date: 26-Nov-07
End of Month Balance Reporting***

Type	Count	Count (%)	Balance	Balance (%)	Arrears	Arrears (%)	F/C Quick Sale Value	REO Book Value
Group 2								
0	1249	84.2212%	223,997,577.88	84.1161%	0.00	0.0000%	0.00	0.00
30	100	6.7431%	18,307,632.55	6.8749%	0.00	0.0000%	0.00	0.00
60	38	2.5624%	8,135,624.35	3.0551%	0.00	0.0000%	0.00	0.00
90+	41	2.7647%	7,297,912.19	2.7405%	0.00	0.0000%	0.00	0.00
BKY0	1	0.0674%	207,249.97	0.0778%	0.00	0.0000%	0.00	0.00
BKY30	2	0.1349%	258,371.25	0.0970%	0.00	0.0000%	0.00	0.00
BKY60	1	0.0674%	201,531.40	0.0757%	0.00	0.0000%	0.00	0.00
BKY90+	1	0.0674%	111,682.93	0.0419%	0.00	0.0000%	0.00	0.00
F/C90+	37	2.4949%	7,625,471.35	2.8635%	0.00	0.0000%	0.00	0.00
PIF	12	0.8092%	0.00	0.0000%	0.00	0.0000%	0.00	0.00
REO90+	1	0.0674%	152,674.41	0.0573%	0.00	0.0000%	0.00	0.00
<hr/>								
Total (Prior Month End):	1483	100.0000%	266,295,728.00	100.0000%	0.00	0.0000%	0.00	0.00
Delinq Total (Prior Month End):	221	14.9022%	42,090,900.00	15.8061%	0.00	0.0000%	0.00	0.00

**Bear Stearns Asset Backed Securities I Trust
Asset-Backed Certificates
Series 2007-HE4**

Distribution Date: 26-Nov-07

Asset-Backed Facts ~ 15 Month Historical Loan Status Summary Part I (as of Cut-Off)

Distribution Date	Current Count	Current Balance	Delinq 1 Month Count	Delinq 1 Month Balance	Delinq 2 Months Count	Delinq 2 Months Balance	Delinq 3+ Months Count	Delinq 3+ Months Balance	Bankruptcy Count	Bankruptcy Balance	Foreclosure Count	Foreclosure Balance	REO Count	REO Balance
Total (All Loans)														
26-Nov-07	3,241	661,176,445	253	51,733,886	142	31,739,587	141	29,182,483	16	2,257,689	127	33,706,058	7	1,999,874
25-Oct-07	3,368	687,182,399	258	54,060,649	131	30,416,983	179	40,694,682	13	1,745,177	14	4,176,217	1	203,691
25-Sep-07	3,566	729,388,626	191	40,081,444	110	27,240,686	106	21,790,342	13	2,106,119	14	4,176,914	3	463,642
27-Aug-07	3,740	765,611,649	158	37,912,896	78	16,370,259	62	13,323,767	5	473,153	0	0	2	259,990
25-Jul-07	3,867	798,886,023	126	26,216,180	61	11,186,951	11	1,170,653	2	170,501	23	6,284,850	0	0
25-Jun-07	3,973	823,123,868	113	21,256,712	54	12,473,545	0	0	4	388,238	0	0	0	0
25-May-07	4,082	845,041,787	84	16,968,386	0	0	0	0	4	564,399	0	0	0	0

Total (All Loans)														
26-Nov-07	82.53%	81.44%	6.44%	6.37%	3.62%	3.91%	3.59%	3.59%	0.41%	0.28%	3.23%	4.15%	0.18%	0.25%
25-Oct-07	84.96%	83.96%	6.51%	6.61%	3.30%	3.72%	4.52%	4.97%	0.33%	0.21%	0.35%	0.51%	0.03%	0.02%
25-Sep-07	89.08%	88.38%	4.77%	4.86%	2.75%	3.30%	2.65%	2.64%	0.32%	0.26%	0.35%	0.51%	0.07%	0.06%
27-Aug-07	92.46%	91.81%	3.91%	4.55%	1.93%	1.96%	1.53%	1.60%	0.12%	0.06%	0.00%	0.00%	0.05%	0.03%
25-Jul-07	94.55%	94.66%	3.08%	3.11%	1.49%	1.33%	0.27%	0.14%	0.05%	0.02%	0.56%	0.74%	0.00%	0.00%
25-Jun-07	95.87%	96.02%	2.73%	2.48%	1.30%	1.46%	0.00%	0.00%	0.10%	0.05%	0.00%	0.00%	0.00%	0.00%
25-May-07	97.89%	97.97%	2.01%	1.97%	0.00%	0.00%	0.00%	0.00%	0.10%	0.07%	0.00%	0.00%	0.00%	0.00%

Delinquency Balances are Exclusive of REO, Foreclosures and Bankruptcies.

**Bear Stearns Asset Backed Securities I Trust
Asset-Backed Certificates
Series 2007-HE4**

Distribution Date: 26-Nov-07

Asset-Backed Facts ~ 15 Month Historical Loan Status Summary Part I (as of Cut-Off)

Distribution Date	Current Count	Current Balance	Delinq 1 Month Count	Delinq 1 Month Balance	Delinq 2 Months Count	Delinq 2 Months Balance	Delinq 3+ Months Count	Delinq 3+ Months Balance	Bankruptcy Count	Bankruptcy Balance	Foreclosure Count	Foreclosure Balance	REO Count	REO Balance
Group I Loans - Total														
26-Nov-07	1,998	438,091,088	154	33,590,757	104	23,603,962	100	21,884,571	11	1,478,853	90	26,080,587	6	1,847,200
25-Oct-07	2,066	453,176,858	172	38,284,121	97	22,915,585	125	30,782,164	9	1,167,533	11	3,615,965	1	203,691
25-Sep-07	2,202	484,296,933	131	28,045,825	76	20,140,610	75	16,587,519	9	1,593,999	11	3,616,519	3	463,642
27-Aug-07	2,318	508,233,843	105	27,268,845	54	12,312,844	47	10,836,265	2	172,680	0	0	2	259,990
25-Jul-07	2,392	530,503,258	88	19,684,829	44	8,506,450	10	1,124,697	0	0	19	5,529,023	0	0
25-Jun-07	2,463	547,622,068	80	16,220,435	43	10,388,978	0	0	1	107,517	0	0	0	0
25-May-07	2,541	564,868,881	63	13,149,470	0	0	0	0	1	107,575	0	0	0	0

Group I Loans - Total														
26-Nov-07	81.12%	80.16%	6.23%	6.15%	4.22%	4.32%	4.06%	4.00%	0.45%	0.27%	3.65%	4.77%	0.24%	0.34%
25-Oct-07	83.27%	82.37%	6.93%	6.96%	3.91%	4.17%	5.04%	5.60%	0.36%	0.21%	0.44%	0.66%	0.04%	0.04%
25-Sep-07	87.83%	87.30%	5.23%	5.06%	3.03%	3.63%	2.99%	2.99%	0.36%	0.29%	0.44%	0.65%	0.12%	0.08%
27-Aug-07	91.69%	90.90%	4.15%	4.88%	2.14%	2.20%	1.86%	1.94%	0.08%	0.03%	0.00%	0.00%	0.08%	0.05%
25-Jul-07	93.69%	93.84%	3.45%	3.48%	1.72%	1.50%	0.39%	0.20%	0.00%	0.00%	0.74%	0.98%	0.00%	0.00%
25-Jun-07	95.21%	95.35%	3.09%	2.82%	1.66%	1.81%	0.00%	0.00%	0.04%	0.02%	0.00%	0.00%	0.00%	0.00%
25-May-07	97.54%	97.71%	2.42%	2.27%	0.00%	0.00%	0.00%	0.00%	0.04%	0.02%	0.00%	0.00%	0.00%	0.00%

Delinquency Balances are Exclusive of REO, Foreclosures and Bankruptcies.

**Bear Stearns Asset Backed Securities I Trust
Asset-Backed Certificates
Series 2007-HE4**

**Distribution Date: 26-Nov-07
Asset-Backed Facts ~ 15 Month Historical Loan Status Summary Part I (as of Cut-Off)**

Distribution Date	Count	Current Balance	Delinq 1 Month Count	Delinq 1 Month Balance	Delinq 2 Months Count	Delinq 2 Months Balance	Delinq 3+ Months Count	Delinq 3+ Months Balance	Bankruptcy Count	Bankruptcy Balance	Foreclosure Count	Foreclosure Balance	REO Count	REO Balance
Group I Loans														
26-Nov-07	491	99,520,951	27	4,830,355	13	3,185,654	9	2,169,055	2	184,157	16	3,217,570	2	495,950
25-Oct-07	500	101,091,005	31	6,782,800	10	1,850,779	20	4,072,512	1	49,866	1	292,514	1	203,691
25-Sep-07	518	105,547,009	21	3,868,786	11	2,228,309	14	2,634,230	1	49,881	1	292,719	1	203,739
27-Aug-07	542	110,153,178	14	2,321,502	9	1,534,128	10	2,297,769	0	0	0	0	0	0
25-Jul-07	550	111,255,447	15	2,806,782	8	1,663,326	1	174,977	0	0	3	643,691	0	0
25-Jun-07	558	113,127,645	17	3,438,298	4	580,663	0	0	0	0	0	0	0	0
25-May-07	572	115,762,481	9	1,700,101	0	0	0	0	0	0	0	0	0	0

Group I Loans														
26-Nov-07	87.68%	87.60%	4.82%	4.25%	2.32%	2.80%	1.61%	1.91%	0.36%	0.16%	2.86%	2.83%	0.36%	0.44%
25-Oct-07	88.65%	88.41%	5.50%	5.93%	1.77%	1.62%	3.55%	3.56%	0.18%	0.04%	0.18%	0.26%	0.18%	0.18%
25-Sep-07	91.36%	91.92%	3.70%	3.37%	1.94%	1.94%	2.47%	2.29%	0.18%	0.04%	0.18%	0.25%	0.18%	0.18%
27-Aug-07	94.26%	94.71%	2.43%	2.00%	1.57%	1.32%	1.74%	1.98%	0.00%	0.00%	0.00%	0.00%	0.00%	0.00%
25-Jul-07	95.32%	95.46%	2.60%	2.41%	1.39%	1.43%	0.17%	0.15%	0.00%	0.00%	0.52%	0.55%	0.00%	0.00%
25-Jun-07	96.37%	96.57%	2.94%	2.94%	0.69%	0.50%	0.00%	0.00%	0.00%	0.00%	0.00%	0.00%	0.00%	0.00%
25-May-07	98.45%	98.55%	1.55%	1.45%	0.00%	0.00%	0.00%	0.00%	0.00%	0.00%	0.00%	0.00%	0.00%	0.00%

Delinquency Balances are Exclusive of REO, Foreclosures and Bankruptcies.

**Bear Stearns Asset Backed Securities I Trust
Asset-Backed Certificates
Series 2007-HE4**

Distribution Date: 26-Nov-07

Asset-Backed Facts ~ 15 Month Historical Loan Status Summary Part I (as of Cut-Off)

Distribution Date	Count	Current Balance	Delinq 1 Month Count	Delinq 1 Month Balance	Delinq 2 Months Count	Delinq 2 Months Balance	Delinq 3+ Months Count	Delinq 3+ Months Balance	Bankruptcy Count	Bankruptcy Balance	Foreclosure Count	Foreclosure Balance	REO Count	REO Balance
Group I Loans														
26-Nov-07	182	10,282,458	11	808,490	11	833,006	28	2,176,673	1	18,445	0	0	0	0
25-Oct-07	188	10,862,720	17	1,176,147	10	657,276	19	1,572,266	1	18,450	0	0	0	0
25-Sep-07	202	11,772,767	14	921,729	9	728,884	17	1,433,373	2	148,254	0	0	0	0
27-Aug-07	219	12,880,538	8	673,404	8	587,926	10	901,114	0	0	0	0	0	0
25-Jul-07	219	13,192,009	10	632,935	11	796,825	8	726,089	0	0	0	0	0	0
25-Jun-07	227	13,810,450	14	916,398	10	934,871	0	0	0	0	0	0	0	0
25-May-07	238	14,651,702	14	1,084,976	0	0	0	0	0	0	0	0	0	0

Group I Loans														
26-Nov-07	78.11%	72.83%	4.72%	5.73%	4.72%	5.90%	12.02%	15.42%	0.43%	0.13%	0.00%	0.00%	0.00%	0.00%
25-Oct-07	80.00%	76.03%	7.23%	8.23%	4.26%	4.60%	8.09%	11.00%	0.43%	0.13%	0.00%	0.00%	0.00%	0.00%
25-Sep-07	82.79%	78.46%	5.74%	6.14%	3.69%	4.86%	6.97%	9.55%	0.82%	0.99%	0.00%	0.00%	0.00%	0.00%
27-Aug-07	89.39%	85.62%	3.27%	4.48%	3.27%	3.91%	4.08%	5.99%	0.00%	0.00%	0.00%	0.00%	0.00%	0.00%
25-Jul-07	88.31%	85.95%	4.03%	4.12%	4.44%	5.19%	3.23%	4.73%	0.00%	0.00%	0.00%	0.00%	0.00%	0.00%
25-Jun-07	90.44%	88.18%	5.58%	5.85%	3.98%	5.97%	0.00%	0.00%	0.00%	0.00%	0.00%	0.00%	0.00%	0.00%
25-May-07	94.44%	93.11%	5.56%	6.89%	0.00%	0.00%	0.00%	0.00%	0.00%	0.00%	0.00%	0.00%	0.00%	0.00%

Delinquency Balances are Exclusive of REO, Foreclosures and Bankruptcies.

**Bear Stearns Asset Backed Securities I Trust
Asset-Backed Certificates
Series 2007-HE4**

Distribution Date: 26-Nov-07

Asset-Backed Facts ~ 15 Month Historical Loan Status Summary Part I (as of Cut-Off)

Distribution Date	Current Count	Current Balance	Delinq 1 Month Count	Delinq 1 Month Balance	Delinq 2 Months Count	Delinq 2 Months Balance	Delinq 3+ Months Count	Delinq 3+ Months Balance	Bankruptcy Count	Bankruptcy Balance	Foreclosure Count	Foreclosure Balance	REO Count	REO Balance
Group I Loans														
26-Nov-07	1,033	258,075,378	96	23,875,501	62	14,695,749	57	15,894,120	7	1,098,853	61	19,828,219	4	1,351,249
25-Oct-07	1,073	268,337,815	103	24,743,925	63	17,628,030	74	22,324,661	7	1,099,217	8	2,850,585	0	0
25-Sep-07	1,161	289,760,247	77	19,193,100	48	15,298,036	38	11,360,022	6	1,395,864	8	2,850,803	1	76,376
27-Aug-07	1,225	306,065,593	67	20,294,723	31	9,073,494	23	6,756,051	2	172,680	0	0	1	76,394
25-Jul-07	1,276	323,093,290	54	14,519,716	21	5,355,281	1	223,630	0	0	13	4,228,409	0	0
25-Jun-07	1,325	337,346,285	39	9,796,797	24	7,233,531	0	0	1	107,517	0	0	0	0
25-May-07	1,369	349,314,304	33	8,329,568	0	0	0	0	1	107,575	0	0	0	0

Group I Loans														
26-Nov-07	78.26%	77.08%	7.27%	7.13%	4.70%	4.39%	4.32%	4.75%	0.53%	0.33%	4.62%	5.92%	0.30%	0.40%
25-Oct-07	80.80%	79.63%	7.76%	7.34%	4.74%	5.23%	5.57%	6.62%	0.53%	0.33%	0.60%	0.85%	0.00%	0.00%
25-Sep-07	86.71%	85.24%	5.75%	5.65%	3.58%	4.50%	2.84%	3.34%	0.45%	0.41%	0.60%	0.84%	0.07%	0.02%
27-Aug-07	90.81%	89.38%	4.97%	5.93%	2.30%	2.65%	1.70%	1.97%	0.15%	0.05%	0.00%	0.00%	0.07%	0.02%
25-Jul-07	93.48%	93.00%	3.96%	4.18%	1.54%	1.54%	0.07%	0.06%	0.00%	0.00%	0.95%	1.22%	0.00%	0.00%
25-Jun-07	95.39%	95.17%	2.81%	2.76%	1.73%	2.04%	0.00%	0.00%	0.07%	0.03%	0.00%	0.00%	0.00%	0.00%
25-May-07	97.58%	97.64%	2.35%	2.33%	0.00%	0.00%	0.00%	0.00%	0.07%	0.03%	0.00%	0.00%	0.00%	0.00%

Delinquency Balances are Exclusive of REO, Foreclosures and Bankruptcies.



**Bear Stearns Asset Backed Securities I Trust
Asset-Backed Certificates
Series 2007-HE4**

Revised Date: 06-Dec-07

***Distribution Date: 26-Nov-07
Asset-Backed Facts ~ 15 Month Historical Loan Status Summary Part I (as of Cut-Off)***

Distribution Date	Current Count	Current Balance	Delinq 1 Month Count	Delinq 1 Month Balance	Delinq 2 Months Count	Delinq 2 Months Balance	Delinq 3+ Months Count	Delinq 3+ Months Balance	Bankruptcy Count	Bankruptcy Balance	Foreclosure Count	Foreclosure Balance	REO Count	REO Balance
Group I Loans														
26-Nov-07	292	70,212,302	20	4,076,411	18	4,889,554	6	1,644,723	1	177,399	13	3,034,799	0	0
25-Oct-07	305	72,885,318	21	5,581,251	14	2,779,500	12	2,812,726	0	0	2	472,866	0	0
25-Sep-07	321	77,216,910	19	4,062,210	8	1,885,382	6	1,159,894	0	0	2	472,998	1	183,528
27-Aug-07	332	79,134,534	16	3,979,216	6	1,117,297	4	881,330	0	0	0	0	1	183,596
25-Jul-07	347	82,962,513	9	1,725,396	4	691,018	0	0	0	0	3	656,923	0	0
25-Jun-07	353	83,337,688	10	2,068,941	5	1,639,913	0	0	0	0	0	0	0	0
25-May-07	362	85,140,395	7	2,034,825	0	0	0	0	0	0	0	0	0	0

Group I Loans														
26-Nov-07	83.43%	83.55%	5.71%	4.85%	5.14%	5.82%	1.71%	1.96%	0.29%	0.21%	3.71%	3.61%	0.00%	0.00%
25-Oct-07	86.16%	86.22%	5.93%	6.60%	3.95%	3.29%	3.39%	3.33%	0.00%	0.00%	0.56%	0.56%	0.00%	0.00%
25-Sep-07	89.92%	90.86%	5.32%	4.78%	2.24%	2.22%	1.68%	1.36%	0.00%	0.00%	0.56%	0.56%	0.28%	0.22%
27-Aug-07	92.48%	92.78%	4.46%	4.67%	1.67%	1.31%	1.11%	1.03%	0.00%	0.00%	0.00%	0.00%	0.28%	0.22%
25-Jul-07	95.59%	96.43%	2.48%	2.01%	1.10%	0.80%	0.00%	0.00%	0.00%	0.00%	0.83%	0.76%	0.00%	0.00%
25-Jun-07	95.92%	95.74%	2.72%	2.38%	1.36%	1.88%	0.00%	0.00%	0.00%	0.00%	0.00%	0.00%	0.00%	0.00%
25-May-07	98.10%	97.67%	1.90%	2.33%	0.00%	0.00%	0.00%	0.00%	0.00%	0.00%	0.00%	0.00%	0.00%	0.00%

Delinquency Balances are Exclusive of REO, Foreclosures and Bankruptcies.



**Bear Stearns Asset Backed Securities I Trust
Asset-Backed Certificates
Series 2007-HE4**

Revised Date: 06-Dec-07

***Distribution Date: 26-Nov-07
Asset-Backed Facts ~ 15 Month Historical Loan Status Summary Part I (as of Cut-Off)***

Distribution Date	Current Count	Current Balance	Delinq 1 Month Count	Delinq 1 Month Balance	Delinq 2 Months Count	Delinq 2 Months Balance	Delinq 3+ Months Count	Delinq 3+ Months Balance	Bankruptcy Count	Bankruptcy Balance	Foreclosure Count	Foreclosure Balance	REO Count	REO Balance
Group II Loans - Total														
26-Nov-07	1,243	223,085,357	99	18,143,128	38	8,135,624	41	7,297,912	5	778,836	37	7,625,471	1	152,674
25-Oct-07	1,302	234,005,541	86	15,776,528	34	7,501,398	54	9,912,518	4	577,643	3	560,252	0	0
25-Sep-07	1,364	245,091,693	60	12,035,618	34	7,100,076	31	5,202,823	4	512,121	3	560,395	0	0
27-Aug-07	1,422	257,377,805	53	10,644,051	24	4,057,415	15	2,487,502	3	300,473	0	0	0	0
25-Jul-07	1,475	268,382,765	38	6,531,351	17	2,680,501	1	45,955	2	170,501	4	755,828	0	0
25-Jun-07	1,510	275,501,800	33	5,036,277	11	2,084,567	0	0	3	280,721	0	0	0	0
25-May-07	1,541	280,172,906	21	3,818,916	0	0	0	0	3	456,824	0	0	0	0

Group II Loans - Total														
26-Nov-07	84.90%	84.11%	6.76%	6.84%	2.60%	3.07%	2.80%	2.75%	0.34%	0.29%	2.53%	2.88%	0.07%	0.06%
25-Oct-07	87.80%	87.21%	5.80%	5.88%	2.29%	2.80%	3.64%	3.69%	0.27%	0.22%	0.20%	0.21%	0.00%	0.00%
25-Sep-07	91.18%	90.61%	4.01%	4.45%	2.27%	2.62%	2.07%	1.92%	0.27%	0.19%	0.20%	0.21%	0.00%	0.00%
27-Aug-07	93.74%	93.64%	3.49%	3.87%	1.58%	1.48%	0.99%	0.90%	0.20%	0.11%	0.00%	0.00%	0.00%	0.00%
25-Jul-07	95.97%	96.34%	2.47%	2.34%	1.11%	0.96%	0.07%	0.02%	0.13%	0.06%	0.26%	0.27%	0.00%	0.00%
25-Jun-07	96.98%	97.38%	2.12%	1.78%	0.71%	0.74%	0.00%	0.00%	0.19%	0.10%	0.00%	0.00%	0.00%	0.00%
25-May-07	98.47%	98.50%	1.34%	1.34%	0.00%	0.00%	0.00%	0.00%	0.19%	0.16%	0.00%	0.00%	0.00%	0.00%

Delinquency Balances are Exclusive of REO, Foreclosures and Bankruptcies.



**Bear Stearns Asset Backed Securities I Trust
Asset-Backed Certificates
Series 2007-HE4**

Revised Date: 06-Dec-07

***Distribution Date: 26-Nov-07
Asset-Backed Facts ~ 15 Month Historical Loan Status Summary Part I (as of Cut-Off)***

Distribution Date	Current		Delinq 1 Month		Delinq 2 Months		Delinq 3+ Months		Bankruptcy		Foreclosure		REO	
	Count	Balance	Count	Balance	Count	Balance	Count	Balance	Count	Balance	Count	Balance	Count	Balance
Group II Loans														
26-Nov-07	360	63,697,103	20	3,015,670	6	979,718	5	626,718	1	129,873	1	142,787	0	0
25-Oct-07	373	65,033,602	15	2,580,959	4	800,762	4	584,428	1	129,945	0	0	0	0
25-Sep-07	386	67,064,229	9	1,723,125	2	574,572	4	584,708	1	130,016	0	0	0	0
27-Aug-07	400	70,107,183	5	1,027,813	2	245,628	2	339,357	1	130,086	0	0	0	0
25-Jul-07	409	71,823,093	4	539,404	2	339,580	0	0	0	0	1	195,150	0	0
25-Jun-07	414	73,156,888	3	389,081	3	491,428	0	0	0	0	0	0	0	0
25-May-07	417	73,541,435	4	781,369	0	0	0	0	0	0	0	0	0	0

Group II Loans														
26-Nov-07	91.60%	92.86%	5.09%	4.40%	1.53%	1.43%	1.27%	0.91%	0.25%	0.19%	0.25%	0.21%	0.00%	0.00%
25-Oct-07	93.95%	94.07%	3.78%	3.73%	1.01%	1.16%	1.01%	0.85%	0.25%	0.19%	0.00%	0.00%	0.00%	0.00%
25-Sep-07	96.02%	95.70%	2.24%	2.46%	0.50%	0.82%	1.00%	0.83%	0.25%	0.19%	0.00%	0.00%	0.00%	0.00%
27-Aug-07	97.56%	97.57%	1.22%	1.43%	0.49%	0.34%	0.49%	0.47%	0.24%	0.18%	0.00%	0.00%	0.00%	0.00%
25-Jul-07	98.32%	98.53%	0.96%	0.74%	0.48%	0.47%	0.00%	0.00%	0.00%	0.00%	0.24%	0.27%	0.00%	0.00%
25-Jun-07	98.57%	98.81%	0.71%	0.53%	0.71%	0.66%	0.00%	0.00%	0.00%	0.00%	0.00%	0.00%	0.00%	0.00%
25-May-07	99.05%	98.95%	0.95%	1.05%	0.00%	0.00%	0.00%	0.00%	0.00%	0.00%	0.00%	0.00%	0.00%	0.00%

Delinquency Balances are Exclusive of REO, Foreclosures and Bankruptcies.



**Bear Stearns Asset Backed Securities I Trust
Asset-Backed Certificates
Series 2007-HE4**

Revised Date: 06-Dec-07

***Distribution Date: 26-Nov-07
Asset-Backed Facts ~ 15 Month Historical Loan Status Summary Part I (as of Cut-Off)***

Distribution Date	Current		Delinq 1 Month		Delinq 2 Months		Delinq 3+ Months		Bankruptcy		Foreclosure		REO	
	Count	Balance	Count	Balance	Count	Balance	Count	Balance	Count	Balance	Count	Balance	Count	Balance
Group II Loans														
26-Nov-07	101	4,753,118	11	646,611	2	185,284	12	853,090	0	0	0	0	0	0
25-Oct-07	109	5,190,066	6	467,972	3	263,341	9	589,833	0	0	0	0	0	0
25-Sep-07	114	5,632,990	4	291,322	4	259,587	5	330,362	1	45,955	0	0	0	0
27-Aug-07	116	5,895,782	6	388,125	4	248,853	3	161,351	1	41,576	0	0	0	0
25-Jul-07	123	6,320,115	4	247,203	2	115,396	1	45,955	1	41,588	0	0	0	0
25-Jun-07	126	6,520,549	5	241,921	2	165,839	0	0	1	41,600	0	0	0	0
25-May-07	132	6,867,340	4	218,100	0	0	0	0	0	0	0	0	0	0

Group II Loans														
26-Nov-07	80.16%	73.83%	8.73%	10.04%	1.59%	2.88%	9.52%	13.25%	0.00%	0.00%	0.00%	0.00%	0.00%	0.00%
25-Oct-07	85.83%	79.71%	4.72%	7.19%	2.36%	4.04%	7.09%	9.06%	0.00%	0.00%	0.00%	0.00%	0.00%	0.00%
25-Sep-07	89.06%	85.87%	3.13%	4.44%	3.13%	3.96%	3.91%	5.04%	0.78%	0.70%	0.00%	0.00%	0.00%	0.00%
27-Aug-07	89.23%	87.53%	4.62%	5.76%	3.08%	3.69%	2.31%	2.40%	0.77%	0.62%	0.00%	0.00%	0.00%	0.00%
25-Jul-07	93.89%	93.35%	3.05%	3.65%	1.53%	1.70%	0.76%	0.68%	0.76%	0.61%	0.00%	0.00%	0.00%	0.00%
25-Jun-07	94.03%	93.55%	3.73%	3.47%	1.49%	2.38%	0.00%	0.00%	0.75%	0.60%	0.00%	0.00%	0.00%	0.00%
25-May-07	97.06%	96.92%	2.94%	3.08%	0.00%	0.00%	0.00%	0.00%	0.00%	0.00%	0.00%	0.00%	0.00%	0.00%

Delinquency Balances are Exclusive of REO, Foreclosures and Bankruptcies.

**Bear Stearns Asset Backed Securities I Trust
Asset-Backed Certificates
Series 2007-HE4**

**Distribution Date: 26-Nov-07
Asset-Backed Facts ~ 15 Month Historical Loan Status Summary Part I (as of Cut-Off)**

Distribution Date	Count	Current Balance	Delinq 1 Month Count	Delinq 1 Month Balance	Delinq 2 Months Count	Delinq 2 Months Balance	Delinq 3+ Months Count	Delinq 3+ Months Balance	Bankruptcy Count	Bankruptcy Balance	Foreclosure Count	Foreclosure Balance	REO Count	REO Balance
Group II Loans														
26-Nov-07	693	139,593,777	59	12,860,468	29	6,789,757	20	4,949,468	3	447,431	34	6,907,054	1	152,674
25-Oct-07	730	148,742,441	56	10,973,756	22	5,297,200	38	8,010,261	3	447,699	3	560,252	0	0
25-Sep-07	768	156,153,235	40	8,554,531	24	5,340,293	21	4,135,463	2	336,149	3	560,395	0	0
27-Aug-07	802	163,445,478	38	8,302,295	18	3,562,934	9	1,834,422	1	128,811	0	0	0	0
25-Jul-07	838	171,563,802	26	5,199,648	12	2,073,073	0	0	1	128,914	3	560,678	0	0
25-Jun-07	858	176,178,723	22	4,004,371	4	815,153	0	0	2	239,121	0	0	0	0
25-May-07	880	180,078,599	8	1,844,211	0	0	0	0	3	456,824	0	0	0	0

Group II Loans														
26-Nov-07	82.60%	81.30%	7.03%	7.49%	3.46%	3.95%	2.38%	2.88%	0.36%	0.26%	4.05%	4.02%	0.12%	0.09%
25-Oct-07	85.68%	85.47%	6.57%	6.31%	2.58%	3.04%	4.46%	4.60%	0.35%	0.26%	0.35%	0.32%	0.00%	0.00%
25-Sep-07	89.51%	89.19%	4.66%	4.89%	2.80%	3.05%	2.45%	2.36%	0.23%	0.19%	0.35%	0.32%	0.00%	0.00%
27-Aug-07	92.40%	92.20%	4.38%	4.68%	2.07%	2.01%	1.04%	1.03%	0.12%	0.07%	0.00%	0.00%	0.00%	0.00%
25-Jul-07	95.23%	95.56%	2.95%	2.90%	1.36%	1.15%	0.00%	0.00%	0.11%	0.07%	0.34%	0.31%	0.00%	0.00%
25-Jun-07	96.84%	97.21%	2.48%	2.21%	0.45%	0.45%	0.00%	0.00%	0.23%	0.13%	0.00%	0.00%	0.00%	0.00%
25-May-07	98.77%	98.74%	0.90%	1.01%	0.00%	0.00%	0.00%	0.00%	0.34%	0.25%	0.00%	0.00%	0.00%	0.00%

Delinquency Balances are Exclusive of REO, Foreclosures and Bankruptcies.



**Bear Stearns Asset Backed Securities I Trust
Asset-Backed Certificates
Series 2007-HE4**

Revised Date: 06-Dec-07

***Distribution Date: 26-Nov-07
Asset-Backed Facts ~ 15 Month Historical Loan Status Summary Part I (as of Cut-Off)***

Distribution Date	Current		Delinq 1 Month		Delinq 2 Months		Delinq 3+ Months		Bankruptcy		Foreclosure		REO	
	Count	Balance	Count	Balance	Count	Balance	Count	Balance	Count	Balance	Count	Balance	Count	Balance
Group II Loans														
26-Nov-07	89	15,041,359	9	1,620,379	1	180,866	4	868,636	1	201,531	2	575,630	0	0
25-Oct-07	90	15,039,433	9	1,753,841	5	1,140,096	3	727,996	0	0	0	0	0	0
25-Sep-07	96	16,241,239	7	1,466,641	4	925,624	1	152,291	0	0	0	0	0	0
27-Aug-07	104	17,929,362	4	925,819	0	0	1	152,372	0	0	0	0	0	0
25-Jul-07	105	18,675,754	4	545,096	1	152,453	0	0	0	0	0	0	0	0
25-Jun-07	112	19,645,640	3	400,904	2	612,147	0	0	0	0	0	0	0	0
25-May-07	112	19,685,533	5	975,236	0	0	0	0	0	0	0	0	0	0

Group II Loans														
26-Nov-07	83.96%	81.36%	8.49%	8.76%	0.94%	0.98%	3.77%	4.70%	0.94%	1.09%	1.89%	3.11%	0.00%	0.00%
25-Oct-07	84.11%	80.59%	8.41%	9.40%	4.67%	6.11%	2.80%	3.90%	0.00%	0.00%	0.00%	0.00%	0.00%	0.00%
25-Sep-07	88.89%	86.45%	6.48%	7.81%	3.70%	4.93%	0.93%	0.81%	0.00%	0.00%	0.00%	0.00%	0.00%	0.00%
27-Aug-07	95.41%	94.33%	3.67%	4.87%	0.00%	0.00%	0.92%	0.80%	0.00%	0.00%	0.00%	0.00%	0.00%	0.00%
25-Jul-07	95.45%	96.40%	3.64%	2.81%	0.91%	0.79%	0.00%	0.00%	0.00%	0.00%	0.00%	0.00%	0.00%	0.00%
25-Jun-07	95.73%	95.10%	2.56%	1.94%	1.71%	2.96%	0.00%	0.00%	0.00%	0.00%	0.00%	0.00%	0.00%	0.00%
25-May-07	95.73%	95.28%	4.27%	4.72%	0.00%	0.00%	0.00%	0.00%	0.00%	0.00%	0.00%	0.00%	0.00%	0.00%

Delinquency Balances are Exclusive of REO, Foreclosures and Bankruptcies.



Bear Stearns Asset Backed Securities I Trust
Asset-Backed Certificates
Series 2007-HE4

Revised Date: 06-Dec-07

Distribution Date: 26-Nov-07
Asset-Backed Facts ~ 15 Month Historical Loan Status Summary Part II (as of Cut-Off)

Distribution Date	----- In Foreclosure and Delinquent -----								----- In REO and Delinquent -----								----- In Bankruptcy and Delinquent -----							
	Current		31-60 Days		61-90 Days		90 + Days		Current		31-60 Days		61-90 Days		90 + Days		Current		31-60 Days		61-90 Days		90 + Days	
	#	Balance	#	Balance	#	Balance	#	Balance	#	Balance	#	Balance	#	Balance	#	Balance	#	Balance	#	Balance	#	Balance	#	Balance
Total (All Loans)																								
26-Nov-07	0	0	0	0	0	0	127	33,706,058	0	0	0	0	0	0	7	1,999,874	4	521,555	6	902,723	2	320,423	4	512,988
25-Oct-07	0	0	0	0	0	0	14	4,176,217	0	0	0	0	0	0	1	203,691	7	1,110,631	3	298,760	2	193,347	1	142,438
25-Sep-07	0	0	0	0	0	0	14	4,176,914	0	0	0	0	0	0	3	463,642	9	1,769,154	2	148,487	0	0	2	188,478
27-Aug-07	0	0	0	0	0	0	0	0	0	0	0	0	0	0	2	259,990	5	473,153	0	0	0	0	0	0
25-Jul-07	0	0	0	0	0	0	23	6,284,850	0	0	0	0	0	0	0	0	2	170,501	0	0	0	0	0	0
25-Jun-07	0	0	0	0	0	0	0	0	0	0	0	0	0	0	0	0	3	278,133	0	0	1	110,106	0	0
25-May-07	0	0	0	0	0	0	0	0	0	0	0	0	0	0	0	0	3	454,277	1	110,122	0	0	0	0

Total (All Loans)																								
26-Nov-07	0.00%	0.00%	0.00%	0.00%	0.00%	0.00%	3.23%	4.15%	0.00%	0.00%	0.00%	0.00%	0.00%	0.00%	0.18%	0.25%	0.10%	0.06%	0.15%	0.11%	0.05%	0.04%	0.10%	0.06%
25-Oct-07	0.00%	0.00%	0.00%	0.00%	0.00%	0.00%	0.35%	0.51%	0.00%	0.00%	0.00%	0.00%	0.00%	0.00%	0.03%	0.02%	0.18%	0.14%	0.08%	0.04%	0.05%	0.02%	0.03%	0.02%
25-Sep-07	0.00%	0.00%	0.00%	0.00%	0.00%	0.00%	0.35%	0.51%	0.00%	0.00%	0.00%	0.00%	0.00%	0.00%	0.07%	0.06%	0.22%	0.21%	0.05%	0.02%	0.00%	0.00%	0.05%	0.02%
27-Aug-07	0.00%	0.00%	0.00%	0.00%	0.00%	0.00%	0.00%	0.00%	0.00%	0.00%	0.00%	0.00%	0.00%	0.00%	0.05%	0.03%	0.12%	0.06%	0.00%	0.00%	0.00%	0.00%	0.00%	0.00%
25-Jul-07	0.00%	0.00%	0.00%	0.00%	0.00%	0.00%	0.56%	0.74%	0.00%	0.00%	0.00%	0.00%	0.00%	0.00%	0.00%	0.00%	0.05%	0.02%	0.00%	0.00%	0.00%	0.00%	0.00%	0.00%
25-Jun-07	0.00%	0.00%	0.00%	0.00%	0.00%	0.00%	0.00%	0.00%	0.00%	0.00%	0.00%	0.00%	0.00%	0.00%	0.00%	0.00%	0.07%	0.03%	0.00%	0.00%	0.02%	0.01%	0.00%	0.00%
25-May-07	0.00%	0.00%	0.00%	0.00%	0.00%	0.00%	0.00%	0.00%	0.00%	0.00%	0.00%	0.00%	0.00%	0.00%	0.00%	0.00%	0.07%	0.05%	0.02%	0.01%	0.00%	0.00%	0.00%	0.00%



Bear Stearns Asset Backed Securities I Trust
Asset-Backed Certificates
Series 2007-HE4

Revised Date: 06-Dec-07

Distribution Date: 26-Nov-07
Asset-Backed Facts ~ 15 Month Historical Loan Status Summary Part II (as of Cut-Off)

Distribution Date	----- In Foreclosure and Delinquent -----								----- In REO and Delinquent -----								----- In Bankruptcy and Delinquent -----							
	Current		31-60 Days		61-90 Days		90 + Days		Current		31-60 Days		61-90 Days		90 + Days		Current		31-60 Days		61-90 Days		90 + Days	
	#	Balance	#	Balance	#	Balance	#	Balance	#	Balance	#	Balance	#	Balance	#	Balance	#	Balance	#	Balance	#	Balance	#	Balance
Group I Loans - Total																								
26-Nov-07	0	0	0	0	0	0	90	26,080,587	0	0	0	0	0	0	6	1,847,200	3	314,305	4	644,352	1	118,891	3	401,305
25-Oct-07	0	0	0	0	0	0	11	3,615,965	0	0	0	0	0	0	1	203,691	5	774,682	2	168,815	1	81,598	1	142,438
25-Sep-07	0	0	0	0	0	0	11	3,616,519	0	0	0	0	0	0	3	463,642	7	1,433,005	1	18,471	0	0	1	142,523
27-Aug-07	0	0	0	0	0	0	0	0	0	0	0	0	0	0	2	259,990	2	172,680	0	0	0	0	0	0
25-Jul-07	0	0	0	0	0	0	19	5,529,023	0	0	0	0	0	0	0	0	0	0	0	0	0	0	0	0
25-Jun-07	0	0	0	0	0	0	0	0	0	0	0	0	0	0	0	0	1	107,517	0	0	0	0	0	0
25-May-07	0	0	0	0	0	0	0	0	0	0	0	0	0	0	0	0	1	107,575	0	0	0	0	0	0

Group I Loans - Total																								
26-Nov-07	0.00%	0.00%	0.00%	0.00%	0.00%	0.00%	3.65%	4.77%	0.00%	0.00%	0.00%	0.00%	0.00%	0.00%	0.24%	0.34%	0.12%	0.06%	0.16%	0.12%	0.04%	0.02%	0.12%	0.07%
25-Oct-07	0.00%	0.00%	0.00%	0.00%	0.00%	0.00%	0.44%	0.66%	0.00%	0.00%	0.00%	0.00%	0.00%	0.00%	0.04%	0.04%	0.20%	0.14%	0.08%	0.03%	0.04%	0.01%	0.04%	0.03%
25-Sep-07	0.00%	0.00%	0.00%	0.00%	0.00%	0.00%	0.44%	0.65%	0.00%	0.00%	0.00%	0.00%	0.00%	0.00%	0.12%	0.08%	0.28%	0.26%	0.04%	0.00%	0.00%	0.00%	0.04%	0.03%
27-Aug-07	0.00%	0.00%	0.00%	0.00%	0.00%	0.00%	0.00%	0.00%	0.00%	0.00%	0.00%	0.00%	0.00%	0.00%	0.08%	0.05%	0.08%	0.03%	0.00%	0.00%	0.00%	0.00%	0.00%	0.00%
25-Jul-07	0.00%	0.00%	0.00%	0.00%	0.00%	0.00%	0.74%	0.98%	0.00%	0.00%	0.00%	0.00%	0.00%	0.00%	0.00%	0.00%	0.00%	0.00%	0.00%	0.00%	0.00%	0.00%	0.00%	0.00%
25-Jun-07	0.00%	0.00%	0.00%	0.00%	0.00%	0.00%	0.00%	0.00%	0.00%	0.00%	0.00%	0.00%	0.00%	0.00%	0.00%	0.00%	0.04%	0.02%	0.00%	0.00%	0.00%	0.00%	0.00%	0.00%
25-May-07	0.00%	0.00%	0.00%	0.00%	0.00%	0.00%	0.00%	0.00%	0.00%	0.00%	0.00%	0.00%	0.00%	0.00%	0.00%	0.00%	0.04%	0.02%	0.00%	0.00%	0.00%	0.00%	0.00%	0.00%



Bear Stearns Asset Backed Securities I Trust
Asset-Backed Certificates
Series 2007-HE4

Revised Date: 06-Dec-07

Distribution Date: 26-Nov-07
Asset-Backed Facts ~ 15 Month Historical Loan Status Summary Part II (as of Cut-Off)

Distribution Date	----- In Foreclosure and Delinquent -----								----- In REO and Delinquent -----								----- In Bankruptcy and Delinquent -----							
	Current		31-60 Days		61-90 Days		90 + Days		Current		31-60 Days		61-90 Days		90 + Days		Current		31-60 Days		61-90 Days		90 + Days	
	#	Balance	#	Balance	#	Balance	#	Balance	#	Balance	#	Balance	#	Balance	#	Balance	#	Balance	#	Balance	#	Balance	#	Balance
Group I Loans																								
26-Nov-07	0	0	0	0	0	0	16	3,217,570	0	0	0	0	0	0	2	495,950	0	0	2	184,157	0	0	0	0
25-Oct-07	0	0	0	0	0	0	1	292,514	0	0	0	0	0	0	1	203,691	0	0	1	49,866	0	0	0	0
25-Sep-07	0	0	0	0	0	0	1	292,719	0	0	0	0	0	0	1	203,739	1	49,881	0	0	0	0	0	0
27-Aug-07	0	0	0	0	0	0	0	0	0	0	0	0	0	0	0	0	0	0	0	0	0	0	0	0
25-Jul-07	0	0	0	0	0	0	3	643,691	0	0	0	0	0	0	0	0	0	0	0	0	0	0	0	0
25-Jun-07	0	0	0	0	0	0	0	0	0	0	0	0	0	0	0	0	0	0	0	0	0	0	0	0
25-May-07	0	0	0	0	0	0	0	0	0	0	0	0	0	0	0	0	0	0	0	0	0	0	0	0

Group I Loans																								
26-Nov-07	0.00%	0.00%	0.00%	0.00%	0.00%	0.00%	2.86%	2.83%	0.00%	0.00%	0.00%	0.00%	0.00%	0.00%	0.36%	0.44%	0.00%	0.00%	0.36%	0.16%	0.00%	0.00%	0.00%	0.00%
25-Oct-07	0.00%	0.00%	0.00%	0.00%	0.00%	0.00%	0.18%	0.26%	0.00%	0.00%	0.00%	0.00%	0.00%	0.00%	0.18%	0.18%	0.00%	0.00%	0.18%	0.04%	0.00%	0.00%	0.00%	0.00%
25-Sep-07	0.00%	0.00%	0.00%	0.00%	0.00%	0.00%	0.18%	0.25%	0.00%	0.00%	0.00%	0.00%	0.00%	0.00%	0.18%	0.18%	0.18%	0.04%	0.00%	0.00%	0.00%	0.00%	0.00%	0.00%
27-Aug-07	0.00%	0.00%	0.00%	0.00%	0.00%	0.00%	0.00%	0.00%	0.00%	0.00%	0.00%	0.00%	0.00%	0.00%	0.00%	0.00%	0.00%	0.00%	0.00%	0.00%	0.00%	0.00%	0.00%	0.00%
25-Jul-07	0.00%	0.00%	0.00%	0.00%	0.00%	0.00%	0.52%	0.55%	0.00%	0.00%	0.00%	0.00%	0.00%	0.00%	0.00%	0.00%	0.00%	0.00%	0.00%	0.00%	0.00%	0.00%	0.00%	0.00%
25-Jun-07	0.00%	0.00%	0.00%	0.00%	0.00%	0.00%	0.00%	0.00%	0.00%	0.00%	0.00%	0.00%	0.00%	0.00%	0.00%	0.00%	0.00%	0.00%	0.00%	0.00%	0.00%	0.00%	0.00%	0.00%
25-May-07	0.00%	0.00%	0.00%	0.00%	0.00%	0.00%	0.00%	0.00%	0.00%	0.00%	0.00%	0.00%	0.00%	0.00%	0.00%	0.00%	0.00%	0.00%	0.00%	0.00%	0.00%	0.00%	0.00%	0.00%



Bear Stearns Asset Backed Securities I Trust
Asset-Backed Certificates
Series 2007-HE4

Revised Date: 06-Dec-07

Distribution Date: 26-Nov-07
Asset-Backed Facts ~ 15 Month Historical Loan Status Summary Part II (as of Cut-Off)

Distribution Date	----- In Foreclosure and Delinquent -----								----- In REO and Delinquent -----								----- In Bankruptcy and Delinquent -----							
	Current		31-60 Days		61-90 Days		90 + Days		Current		31-60 Days		61-90 Days		90 + Days		Current		31-60 Days		61-90 Days		90 + Days	
	#	Balance	#	Balance	#	Balance	#	Balance	#	Balance	#	Balance	#	Balance	#	Balance	#	Balance	#	Balance	#	Balance	#	Balance
Group I Loans																								
26-Nov-07	0	0	0	0	0	0	0	0	0	0	0	0	0	0	0	0	0	0	1	18,445	0	0	0	0
25-Oct-07	0	0	0	0	0	0	0	0	0	0	0	0	0	0	0	0	1	18,450	0	0	0	0	0	0
25-Sep-07	0	0	0	0	0	0	0	0	0	0	0	0	0	0	0	0	1	129,783	1	18,471	0	0	0	0
27-Aug-07	0	0	0	0	0	0	0	0	0	0	0	0	0	0	0	0	0	0	0	0	0	0	0	0
25-Jul-07	0	0	0	0	0	0	0	0	0	0	0	0	0	0	0	0	0	0	0	0	0	0	0	0
25-Jun-07	0	0	0	0	0	0	0	0	0	0	0	0	0	0	0	0	0	0	0	0	0	0	0	0
25-May-07	0	0	0	0	0	0	0	0	0	0	0	0	0	0	0	0	0	0	0	0	0	0	0	0

Group I Loans																								
26-Nov-07	0.00%	0.00%	0.00%	0.00%	0.00%	0.00%	0.00%	0.00%	0.00%	0.00%	0.00%	0.00%	0.00%	0.00%	0.00%	0.00%	0.00%	0.00%	0.43%	0.13%	0.00%	0.00%	0.00%	0.00%
25-Oct-07	0.00%	0.00%	0.00%	0.00%	0.00%	0.00%	0.00%	0.00%	0.00%	0.00%	0.00%	0.00%	0.00%	0.00%	0.00%	0.00%	0.43%	0.13%	0.00%	0.00%	0.00%	0.00%	0.00%	0.00%
25-Sep-07	0.00%	0.00%	0.00%	0.00%	0.00%	0.00%	0.00%	0.00%	0.00%	0.00%	0.00%	0.00%	0.00%	0.00%	0.00%	0.00%	0.41%	0.86%	0.41%	0.12%	0.00%	0.00%	0.00%	0.00%
27-Aug-07	0.00%	0.00%	0.00%	0.00%	0.00%	0.00%	0.00%	0.00%	0.00%	0.00%	0.00%	0.00%	0.00%	0.00%	0.00%	0.00%	0.00%	0.00%	0.00%	0.00%	0.00%	0.00%	0.00%	0.00%
25-Jul-07	0.00%	0.00%	0.00%	0.00%	0.00%	0.00%	0.00%	0.00%	0.00%	0.00%	0.00%	0.00%	0.00%	0.00%	0.00%	0.00%	0.00%	0.00%	0.00%	0.00%	0.00%	0.00%	0.00%	0.00%
25-Jun-07	0.00%	0.00%	0.00%	0.00%	0.00%	0.00%	0.00%	0.00%	0.00%	0.00%	0.00%	0.00%	0.00%	0.00%	0.00%	0.00%	0.00%	0.00%	0.00%	0.00%	0.00%	0.00%	0.00%	0.00%
25-May-07	0.00%	0.00%	0.00%	0.00%	0.00%	0.00%	0.00%	0.00%	0.00%	0.00%	0.00%	0.00%	0.00%	0.00%	0.00%	0.00%	0.00%	0.00%	0.00%	0.00%	0.00%	0.00%	0.00%	0.00%



Bear Stearns Asset Backed Securities I Trust
Asset-Backed Certificates
Series 2007-HE4

Revised Date: 06-Dec-07

Distribution Date: 26-Nov-07
Asset-Backed Facts ~ 15 Month Historical Loan Status Summary Part II (as of Cut-Off)

Distribution Date	----- In Foreclosure and Delinquent -----								----- In REO and Delinquent -----								----- In Bankruptcy and Delinquent -----							
	Current		31-60 Days		61-90 Days		90 + Days		Current		31-60 Days		61-90 Days		90 + Days		Current		31-60 Days		61-90 Days		90 + Days	
	#	Balance	#	Balance	#	Balance	#	Balance	#	Balance	#	Balance	#	Balance	#	Balance	#	Balance	#	Balance	#	Balance	#	Balance
Group I Loans																								
26-Nov-07	0	0	0	0	0	0	61	19,828,219	0	0	0	0	0	0	4	1,351,249	3	314,305	1	441,750	1	118,891	2	223,906
25-Oct-07	0	0	0	0	0	0	8	2,850,585	0	0	0	0	0	0	0	0	4	756,232	1	118,949	1	81,598	1	142,438
25-Sep-07	0	0	0	0	0	0	8	2,850,803	0	0	0	0	0	0	1	76,376	5	1,253,341	0	0	0	0	1	142,523
27-Aug-07	0	0	0	0	0	0	0	0	0	0	0	0	0	0	1	76,394	2	172,680	0	0	0	0	0	0
25-Jul-07	0	0	0	0	0	0	13	4,228,409	0	0	0	0	0	0	0	0	0	0	0	0	0	0	0	0
25-Jun-07	0	0	0	0	0	0	0	0	0	0	0	0	0	0	0	0	1	107,517	0	0	0	0	0	0
25-May-07	0	0	0	0	0	0	0	0	0	0	0	0	0	0	0	0	1	107,575	0	0	0	0	0	0

Group I Loans																								
26-Nov-07	0.00%	0.00%	0.00%	0.00%	0.00%	0.00%	4.62%	5.92%	0.00%	0.00%	0.00%	0.00%	0.00%	0.00%	0.30%	0.40%	0.23%	0.09%	0.08%	0.13%	0.08%	0.04%	0.15%	0.07%
25-Oct-07	0.00%	0.00%	0.00%	0.00%	0.00%	0.00%	0.60%	0.85%	0.00%	0.00%	0.00%	0.00%	0.00%	0.00%	0.00%	0.00%	0.30%	0.22%	0.08%	0.04%	0.08%	0.02%	0.08%	0.04%
25-Sep-07	0.00%	0.00%	0.00%	0.00%	0.00%	0.00%	0.60%	0.84%	0.00%	0.00%	0.00%	0.00%	0.00%	0.00%	0.07%	0.02%	0.37%	0.37%	0.00%	0.00%	0.00%	0.00%	0.07%	0.04%
27-Aug-07	0.00%	0.00%	0.00%	0.00%	0.00%	0.00%	0.00%	0.00%	0.00%	0.00%	0.00%	0.00%	0.00%	0.00%	0.07%	0.02%	0.15%	0.05%	0.00%	0.00%	0.00%	0.00%	0.00%	0.00%
25-Jul-07	0.00%	0.00%	0.00%	0.00%	0.00%	0.00%	0.95%	1.22%	0.00%	0.00%	0.00%	0.00%	0.00%	0.00%	0.00%	0.00%	0.00%	0.00%	0.00%	0.00%	0.00%	0.00%	0.00%	0.00%
25-Jun-07	0.00%	0.00%	0.00%	0.00%	0.00%	0.00%	0.00%	0.00%	0.00%	0.00%	0.00%	0.00%	0.00%	0.00%	0.00%	0.00%	0.07%	0.03%	0.00%	0.00%	0.00%	0.00%	0.00%	0.00%
25-May-07	0.00%	0.00%	0.00%	0.00%	0.00%	0.00%	0.00%	0.00%	0.00%	0.00%	0.00%	0.00%	0.00%	0.00%	0.00%	0.00%	0.07%	0.03%	0.00%	0.00%	0.00%	0.00%	0.00%	0.00%



Bear Stearns Asset Backed Securities I Trust
Asset-Backed Certificates
Series 2007-HE4

Revised Date: 06-Dec-07

Distribution Date: 26-Nov-07
Asset-Backed Facts ~ 15 Month Historical Loan Status Summary Part II (as of Cut-Off)

Distribution Date	----- In Foreclosure and Delinquent -----								----- In REO and Delinquent -----								----- In Bankruptcy and Delinquent -----							
	Current		31-60 Days		61-90 Days		90 + Days		Current		31-60 Days		61-90 Days		90 + Days		Current		31-60 Days		61-90 Days		90 + Days	
	#	Balance	#	Balance	#	Balance	#	Balance	#	Balance	#	Balance	#	Balance	#	Balance	#	Balance	#	Balance	#	Balance	#	Balance
Group I Loans																								
26-Nov-07	0	0	0	0	0	0	13	3,034,799	0	0	0	0	0	0	0	0	0	0	0	0	0	0	1	177,399
25-Oct-07	0	0	0	0	0	0	2	472,866	0	0	0	0	0	0	0	0	0	0	0	0	0	0	0	0
25-Sep-07	0	0	0	0	0	0	2	472,998	0	0	0	0	0	0	1	183,528	0	0	0	0	0	0	0	0
27-Aug-07	0	0	0	0	0	0	0	0	0	0	0	0	0	0	1	183,596	0	0	0	0	0	0	0	0
25-Jul-07	0	0	0	0	0	0	3	656,923	0	0	0	0	0	0	0	0	0	0	0	0	0	0	0	0
25-Jun-07	0	0	0	0	0	0	0	0	0	0	0	0	0	0	0	0	0	0	0	0	0	0	0	0
25-May-07	0	0	0	0	0	0	0	0	0	0	0	0	0	0	0	0	0	0	0	0	0	0	0	0

Group I Loans																								
26-Nov-07	0.00%	0.00%	0.00%	0.00%	0.00%	0.00%	3.71%	3.61%	0.00%	0.00%	0.00%	0.00%	0.00%	0.00%	0.00%	0.00%	0.00%	0.00%	0.00%	0.00%	0.00%	0.00%	0.29%	0.21%
25-Oct-07	0.00%	0.00%	0.00%	0.00%	0.00%	0.00%	0.56%	0.56%	0.00%	0.00%	0.00%	0.00%	0.00%	0.00%	0.00%	0.00%	0.00%	0.00%	0.00%	0.00%	0.00%	0.00%	0.00%	0.00%
25-Sep-07	0.00%	0.00%	0.00%	0.00%	0.00%	0.00%	0.56%	0.56%	0.00%	0.00%	0.00%	0.00%	0.00%	0.00%	0.28%	0.22%	0.00%	0.00%	0.00%	0.00%	0.00%	0.00%	0.00%	0.00%
27-Aug-07	0.00%	0.00%	0.00%	0.00%	0.00%	0.00%	0.00%	0.00%	0.00%	0.00%	0.00%	0.00%	0.00%	0.00%	0.28%	0.22%	0.00%	0.00%	0.00%	0.00%	0.00%	0.00%	0.00%	0.00%
25-Jul-07	0.00%	0.00%	0.00%	0.00%	0.00%	0.00%	0.83%	0.76%	0.00%	0.00%	0.00%	0.00%	0.00%	0.00%	0.00%	0.00%	0.00%	0.00%	0.00%	0.00%	0.00%	0.00%	0.00%	0.00%
25-Jun-07	0.00%	0.00%	0.00%	0.00%	0.00%	0.00%	0.00%	0.00%	0.00%	0.00%	0.00%	0.00%	0.00%	0.00%	0.00%	0.00%	0.00%	0.00%	0.00%	0.00%	0.00%	0.00%	0.00%	0.00%
25-May-07	0.00%	0.00%	0.00%	0.00%	0.00%	0.00%	0.00%	0.00%	0.00%	0.00%	0.00%	0.00%	0.00%	0.00%	0.00%	0.00%	0.00%	0.00%	0.00%	0.00%	0.00%	0.00%	0.00%	0.00%



Bear Stearns Asset Backed Securities I Trust
Asset-Backed Certificates
Series 2007-HE4

Revised Date: 06-Dec-07

Distribution Date: 26-Nov-07
Asset-Backed Facts ~ 15 Month Historical Loan Status Summary Part II (as of Cut-Off)

Distribution Date	----- In Foreclosure and Delinquent -----								----- In REO and Delinquent -----								----- In Bankruptcy and Delinquent -----							
	Current		31-60 Days		61-90 Days		90 + Days		Current		31-60 Days		61-90 Days		90 + Days		Current		31-60 Days		61-90 Days		90 + Days	
	#	Balance	#	Balance	#	Balance	#	Balance	#	Balance	#	Balance	#	Balance	#	Balance	#	Balance	#	Balance	#	Balance	#	Balance
Group II Loans - Total																								
26-Nov-07	0	0	0	0	0	0	37	7,625,471	0	0	0	0	0	0	1	152,674	1	207,250	2	258,371	1	201,531	1	111,683
25-Oct-07	0	0	0	0	0	0	3	560,252	0	0	0	0	0	0	0	0	2	335,950	1	129,945	1	111,749	0	0
25-Sep-07	0	0	0	0	0	0	3	560,395	0	0	0	0	0	0	0	0	2	336,149	1	130,016	0	0	1	45,955
27-Aug-07	0	0	0	0	0	0	0	0	0	0	0	0	0	0	0	0	3	300,473	0	0	0	0	0	0
25-Jul-07	0	0	0	0	0	0	4	755,828	0	0	0	0	0	0	0	0	2	170,501	0	0	0	0	0	0
25-Jun-07	0	0	0	0	0	0	0	0	0	0	0	0	0	0	0	0	2	170,615	0	0	1	110,106	0	0
25-May-07	0	0	0	0	0	0	0	0	0	0	0	0	0	0	0	0	2	346,702	1	110,122	0	0	0	0

Group II Loans - Total																								
26-Nov-07	0.00%	0.00%	0.00%	0.00%	0.00%	0.00%	2.53%	2.88%	0.00%	0.00%	0.00%	0.00%	0.00%	0.00%	0.07%	0.06%	0.07%	0.08%	0.14%	0.10%	0.07%	0.08%	0.07%	0.04%
25-Oct-07	0.00%	0.00%	0.00%	0.00%	0.00%	0.00%	0.20%	0.21%	0.00%	0.00%	0.00%	0.00%	0.00%	0.00%	0.00%	0.00%	0.13%	0.13%	0.07%	0.05%	0.07%	0.04%	0.00%	0.00%
25-Sep-07	0.00%	0.00%	0.00%	0.00%	0.00%	0.00%	0.20%	0.21%	0.00%	0.00%	0.00%	0.00%	0.00%	0.00%	0.00%	0.00%	0.13%	0.12%	0.07%	0.05%	0.00%	0.00%	0.07%	0.02%
27-Aug-07	0.00%	0.00%	0.00%	0.00%	0.00%	0.00%	0.00%	0.00%	0.00%	0.00%	0.00%	0.00%	0.00%	0.00%	0.00%	0.00%	0.20%	0.11%	0.00%	0.00%	0.00%	0.00%	0.00%	0.00%
25-Jul-07	0.00%	0.00%	0.00%	0.00%	0.00%	0.00%	0.26%	0.27%	0.00%	0.00%	0.00%	0.00%	0.00%	0.00%	0.00%	0.00%	0.13%	0.06%	0.00%	0.00%	0.00%	0.00%	0.00%	0.00%
25-Jun-07	0.00%	0.00%	0.00%	0.00%	0.00%	0.00%	0.00%	0.00%	0.00%	0.00%	0.00%	0.00%	0.00%	0.00%	0.00%	0.00%	0.13%	0.06%	0.00%	0.00%	0.06%	0.04%	0.00%	0.00%
25-May-07	0.00%	0.00%	0.00%	0.00%	0.00%	0.00%	0.00%	0.00%	0.00%	0.00%	0.00%	0.00%	0.00%	0.00%	0.00%	0.00%	0.13%	0.12%	0.06%	0.04%	0.00%	0.00%	0.00%	0.00%



Bear Stearns Asset Backed Securities I Trust
Asset-Backed Certificates
Series 2007-HE4

Revised Date: 06-Dec-07

Distribution Date: 26-Nov-07
Asset-Backed Facts ~ 15 Month Historical Loan Status Summary Part II (as of Cut-Off)

Distribution Date	----- In Foreclosure and Delinquent -----								----- In REO and Delinquent -----								----- In Bankruptcy and Delinquent -----							
	Current		31-60 Days		61-90 Days		90 + Days		Current		31-60 Days		61-90 Days		90 + Days		Current		31-60 Days		61-90 Days		90 + Days	
	#	Balance	#	Balance	#	Balance	#	Balance	#	Balance	#	Balance	#	Balance	#	Balance	#	Balance	#	Balance	#	Balance	#	Balance
Group II Loans																								
26-Nov-07	0	0	0	0	0	0	1	142,787	0	0	0	0	0	0	0	0	0	0	1	129,873	0	0	0	0
25-Oct-07	0	0	0	0	0	0	0	0	0	0	0	0	0	0	0	0	0	0	1	129,945	0	0	0	0
25-Sep-07	0	0	0	0	0	0	0	0	0	0	0	0	0	0	0	0	0	0	1	130,016	0	0	0	0
27-Aug-07	0	0	0	0	0	0	0	0	0	0	0	0	0	0	0	0	1	130,086	0	0	0	0	0	0
25-Jul-07	0	0	0	0	0	0	1	195,150	0	0	0	0	0	0	0	0	0	0	0	0	0	0	0	0
25-Jun-07	0	0	0	0	0	0	0	0	0	0	0	0	0	0	0	0	0	0	0	0	0	0	0	0
25-May-07	0	0	0	0	0	0	0	0	0	0	0	0	0	0	0	0	0	0	0	0	0	0	0	0

Group II Loans																								
26-Nov-07	0.00%	0.00%	0.00%	0.00%	0.00%	0.00%	0.25%	0.21%	0.00%	0.00%	0.00%	0.00%	0.00%	0.00%	0.00%	0.00%	0.00%	0.00%	0.25%	0.19%	0.00%	0.00%	0.00%	0.00%
25-Oct-07	0.00%	0.00%	0.00%	0.00%	0.00%	0.00%	0.00%	0.00%	0.00%	0.00%	0.00%	0.00%	0.00%	0.00%	0.00%	0.00%	0.00%	0.00%	0.25%	0.19%	0.00%	0.00%	0.00%	0.00%
25-Sep-07	0.00%	0.00%	0.00%	0.00%	0.00%	0.00%	0.00%	0.00%	0.00%	0.00%	0.00%	0.00%	0.00%	0.00%	0.00%	0.00%	0.00%	0.00%	0.25%	0.19%	0.00%	0.00%	0.00%	0.00%
27-Aug-07	0.00%	0.00%	0.00%	0.00%	0.00%	0.00%	0.00%	0.00%	0.00%	0.00%	0.00%	0.00%	0.00%	0.00%	0.00%	0.00%	0.24%	0.18%	0.00%	0.00%	0.00%	0.00%	0.00%	0.00%
25-Jul-07	0.00%	0.00%	0.00%	0.00%	0.00%	0.00%	0.24%	0.27%	0.00%	0.00%	0.00%	0.00%	0.00%	0.00%	0.00%	0.00%	0.00%	0.00%	0.00%	0.00%	0.00%	0.00%	0.00%	0.00%
25-Jun-07	0.00%	0.00%	0.00%	0.00%	0.00%	0.00%	0.00%	0.00%	0.00%	0.00%	0.00%	0.00%	0.00%	0.00%	0.00%	0.00%	0.00%	0.00%	0.00%	0.00%	0.00%	0.00%	0.00%	0.00%
25-May-07	0.00%	0.00%	0.00%	0.00%	0.00%	0.00%	0.00%	0.00%	0.00%	0.00%	0.00%	0.00%	0.00%	0.00%	0.00%	0.00%	0.00%	0.00%	0.00%	0.00%	0.00%	0.00%	0.00%	0.00%



Bear Stearns Asset Backed Securities I Trust
Asset-Backed Certificates
Series 2007-HE4

Revised Date: 06-Dec-07

Distribution Date: 26-Nov-07
Asset-Backed Facts ~ 15 Month Historical Loan Status Summary Part II (as of Cut-Off)

Distribution Date	----- In Foreclosure and Delinquent -----								----- In REO and Delinquent -----								----- In Bankruptcy and Delinquent -----							
	Current		31-60 Days		61-90 Days		90 + Days		Current		31-60 Days		61-90 Days		90 + Days		Current		31-60 Days		61-90 Days		90 + Days	
	#	Balance	#	Balance	#	Balance	#	Balance	#	Balance	#	Balance	#	Balance	#	Balance	#	Balance	#	Balance	#	Balance	#	Balance
Group II Loans																								
26-Nov-07	0	0	0	0	0	0	0	0	0	0	0	0	0	0	0	0	0	0	0	0	0	0	0	0
25-Oct-07	0	0	0	0	0	0	0	0	0	0	0	0	0	0	0	0	0	0	0	0	0	0	0	0
25-Sep-07	0	0	0	0	0	0	0	0	0	0	0	0	0	0	0	0	0	0	0	0	0	1	45,955	
27-Aug-07	0	0	0	0	0	0	0	0	0	0	0	0	0	0	0	0	1	41,576	0	0	0	0	0	0
25-Jul-07	0	0	0	0	0	0	0	0	0	0	0	0	0	0	0	0	1	41,588	0	0	0	0	0	0
25-Jun-07	0	0	0	0	0	0	0	0	0	0	0	0	0	0	0	0	1	41,600	0	0	0	0	0	0
25-May-07	0	0	0	0	0	0	0	0	0	0	0	0	0	0	0	0	0	0	0	0	0	0	0	0

Group II Loans																								
26-Nov-07	0.00%	0.00%	0.00%	0.00%	0.00%	0.00%	0.00%	0.00%	0.00%	0.00%	0.00%	0.00%	0.00%	0.00%	0.00%	0.00%	0.00%	0.00%	0.00%	0.00%	0.00%	0.00%	0.00%	0.00%
25-Oct-07	0.00%	0.00%	0.00%	0.00%	0.00%	0.00%	0.00%	0.00%	0.00%	0.00%	0.00%	0.00%	0.00%	0.00%	0.00%	0.00%	0.00%	0.00%	0.00%	0.00%	0.00%	0.00%	0.00%	0.00%
25-Sep-07	0.00%	0.00%	0.00%	0.00%	0.00%	0.00%	0.00%	0.00%	0.00%	0.00%	0.00%	0.00%	0.00%	0.00%	0.00%	0.00%	0.00%	0.00%	0.00%	0.00%	0.00%	0.00%	0.78%	0.70%
27-Aug-07	0.00%	0.00%	0.00%	0.00%	0.00%	0.00%	0.00%	0.00%	0.00%	0.00%	0.00%	0.00%	0.00%	0.00%	0.00%	0.00%	0.77%	0.62%	0.00%	0.00%	0.00%	0.00%	0.00%	0.00%
25-Jul-07	0.00%	0.00%	0.00%	0.00%	0.00%	0.00%	0.00%	0.00%	0.00%	0.00%	0.00%	0.00%	0.00%	0.00%	0.00%	0.00%	0.76%	0.61%	0.00%	0.00%	0.00%	0.00%	0.00%	0.00%
25-Jun-07	0.00%	0.00%	0.00%	0.00%	0.00%	0.00%	0.00%	0.00%	0.00%	0.00%	0.00%	0.00%	0.00%	0.00%	0.00%	0.00%	0.75%	0.60%	0.00%	0.00%	0.00%	0.00%	0.00%	0.00%
25-May-07	0.00%	0.00%	0.00%	0.00%	0.00%	0.00%	0.00%	0.00%	0.00%	0.00%	0.00%	0.00%	0.00%	0.00%	0.00%	0.00%	0.00%	0.00%	0.00%	0.00%	0.00%	0.00%	0.00%	0.00%



Bear Stearns Asset Backed Securities I Trust
Asset-Backed Certificates
Series 2007-HE4

Revised Date: 06-Dec-07

Distribution Date: 26-Nov-07
Asset-Backed Facts ~ 15 Month Historical Loan Status Summary Part II (as of Cut-Off)

Distribution Date	----- In Foreclosure and Delinquent -----								----- In REO and Delinquent -----								----- In Bankruptcy and Delinquent -----							
	Current		31-60 Days		61-90 Days		90 + Days		Current		31-60 Days		61-90 Days		90 + Days		Current		31-60 Days		61-90 Days		90 + Days	
	#	Balance	#	Balance	#	Balance	#	Balance	#	Balance	#	Balance	#	Balance	#	Balance	#	Balance	#	Balance	#	Balance	#	Balance
Group II Loans																								
26-Nov-07	0	0	0	0	0	0	34	6,907,054	0	0	0	0	0	0	1	152,674	1	207,250	1	128,498	0	0	1	111,683
25-Oct-07	0	0	0	0	0	0	3	560,252	0	0	0	0	0	0	0	0	2	335,950	0	0	1	111,749	0	0
25-Sep-07	0	0	0	0	0	0	3	560,395	0	0	0	0	0	0	0	0	2	336,149	0	0	0	0	0	0
27-Aug-07	0	0	0	0	0	0	0	0	0	0	0	0	0	0	0	0	1	128,811	0	0	0	0	0	0
25-Jul-07	0	0	0	0	0	0	3	560,678	0	0	0	0	0	0	0	0	1	128,914	0	0	0	0	0	0
25-Jun-07	0	0	0	0	0	0	0	0	0	0	0	0	0	0	0	0	1	129,016	0	0	1	110,106	0	0
25-May-07	0	0	0	0	0	0	0	0	0	0	0	0	0	0	0	0	2	346,702	1	110,122	0	0	0	0

Group II Loans																								
26-Nov-07	0.00%	0.00%	0.00%	0.00%	0.00%	0.00%	4.05%	4.02%	0.00%	0.00%	0.00%	0.00%	0.00%	0.00%	0.12%	0.09%	0.12%	0.12%	0.12%	0.07%	0.00%	0.00%	0.12%	0.07%
25-Oct-07	0.00%	0.00%	0.00%	0.00%	0.00%	0.00%	0.35%	0.32%	0.00%	0.00%	0.00%	0.00%	0.00%	0.00%	0.00%	0.00%	0.23%	0.19%	0.00%	0.00%	0.12%	0.06%	0.00%	0.00%
25-Sep-07	0.00%	0.00%	0.00%	0.00%	0.00%	0.00%	0.35%	0.32%	0.00%	0.00%	0.00%	0.00%	0.00%	0.00%	0.00%	0.00%	0.23%	0.19%	0.00%	0.00%	0.00%	0.00%	0.00%	0.00%
27-Aug-07	0.00%	0.00%	0.00%	0.00%	0.00%	0.00%	0.00%	0.00%	0.00%	0.00%	0.00%	0.00%	0.00%	0.00%	0.00%	0.00%	0.12%	0.07%	0.00%	0.00%	0.00%	0.00%	0.00%	0.00%
25-Jul-07	0.00%	0.00%	0.00%	0.00%	0.00%	0.00%	0.34%	0.31%	0.00%	0.00%	0.00%	0.00%	0.00%	0.00%	0.00%	0.00%	0.11%	0.07%	0.00%	0.00%	0.00%	0.00%	0.00%	0.00%
25-Jun-07	0.00%	0.00%	0.00%	0.00%	0.00%	0.00%	0.00%	0.00%	0.00%	0.00%	0.00%	0.00%	0.00%	0.00%	0.00%	0.00%	0.11%	0.07%	0.00%	0.00%	0.11%	0.06%	0.00%	0.00%
25-May-07	0.00%	0.00%	0.00%	0.00%	0.00%	0.00%	0.00%	0.00%	0.00%	0.00%	0.00%	0.00%	0.00%	0.00%	0.00%	0.00%	0.22%	0.19%	0.11%	0.06%	0.00%	0.00%	0.00%	0.00%



Bear Stearns Asset Backed Securities I Trust
Asset-Backed Certificates
Series 2007-HE4

Revised Date: 06-Dec-07

Distribution Date: 26-Nov-07
Asset-Backed Facts ~ 15 Month Historical Loan Status Summary Part II (as of Cut-Off)

Distribution Date	----- In Foreclosure and Delinquent -----								----- In REO and Delinquent -----								----- In Bankruptcy and Delinquent -----							
	Current		31-60 Days		61-90 Days		90 + Days		Current		31-60 Days		61-90 Days		90 + Days		Current		31-60 Days		61-90 Days		90 + Days	
	#	Balance	#	Balance	#	Balance	#	Balance	#	Balance	#	Balance	#	Balance	#	Balance	#	Balance	#	Balance	#	Balance	#	Balance
Group II Loans																								
26-Nov-07	0	0	0	0	0	0	2	575,630	0	0	0	0	0	0	0	0	0	0	0	0	1	201,531	0	0
25-Oct-07	0	0	0	0	0	0	0	0	0	0	0	0	0	0	0	0	0	0	0	0	0	0	0	0
25-Sep-07	0	0	0	0	0	0	0	0	0	0	0	0	0	0	0	0	0	0	0	0	0	0	0	0
27-Aug-07	0	0	0	0	0	0	0	0	0	0	0	0	0	0	0	0	0	0	0	0	0	0	0	0
25-Jul-07	0	0	0	0	0	0	0	0	0	0	0	0	0	0	0	0	0	0	0	0	0	0	0	0
25-Jun-07	0	0	0	0	0	0	0	0	0	0	0	0	0	0	0	0	0	0	0	0	0	0	0	0
25-May-07	0	0	0	0	0	0	0	0	0	0	0	0	0	0	0	0	0	0	0	0	0	0	0	0

Group II Loans																								
26-Nov-07	0.00%	0.00%	0.00%	0.00%	0.00%	0.00%	1.89%	3.11%	0.00%	0.00%	0.00%	0.00%	0.00%	0.00%	0.00%	0.00%	0.00%	0.00%	0.00%	0.00%	0.94%	1.09%	0.00%	0.00%
25-Oct-07	0.00%	0.00%	0.00%	0.00%	0.00%	0.00%	0.00%	0.00%	0.00%	0.00%	0.00%	0.00%	0.00%	0.00%	0.00%	0.00%	0.00%	0.00%	0.00%	0.00%	0.00%	0.00%	0.00%	0.00%
25-Sep-07	0.00%	0.00%	0.00%	0.00%	0.00%	0.00%	0.00%	0.00%	0.00%	0.00%	0.00%	0.00%	0.00%	0.00%	0.00%	0.00%	0.00%	0.00%	0.00%	0.00%	0.00%	0.00%	0.00%	0.00%
27-Aug-07	0.00%	0.00%	0.00%	0.00%	0.00%	0.00%	0.00%	0.00%	0.00%	0.00%	0.00%	0.00%	0.00%	0.00%	0.00%	0.00%	0.00%	0.00%	0.00%	0.00%	0.00%	0.00%	0.00%	0.00%
25-Jul-07	0.00%	0.00%	0.00%	0.00%	0.00%	0.00%	0.00%	0.00%	0.00%	0.00%	0.00%	0.00%	0.00%	0.00%	0.00%	0.00%	0.00%	0.00%	0.00%	0.00%	0.00%	0.00%	0.00%	0.00%
25-Jun-07	0.00%	0.00%	0.00%	0.00%	0.00%	0.00%	0.00%	0.00%	0.00%	0.00%	0.00%	0.00%	0.00%	0.00%	0.00%	0.00%	0.00%	0.00%	0.00%	0.00%	0.00%	0.00%	0.00%	0.00%
25-May-07	0.00%	0.00%	0.00%	0.00%	0.00%	0.00%	0.00%	0.00%	0.00%	0.00%	0.00%	0.00%	0.00%	0.00%	0.00%	0.00%	0.00%	0.00%	0.00%	0.00%	0.00%	0.00%	0.00%	0.00%

**Bear Stearns Asset Backed Securities I Trust
Asset-Backed Certificates
Series 2007-HE4**

***Distribution Date: 26-Nov-07
Asset-Backed Facts ~ 15 Month Historical Payoff/Loss Summary***

Distribution Date	Ending Pool #	Ending Pool Balance	Payoffs #	Payoffs Balance	Insurance Proceeds	Substitution Proceeds	Liquidation Proceeds	Realized Losses #	Realized Losses Amount	Remaining Term Life	Curr Weighted Avg. Coupon	Remit
Total (All Loans)												
26-Nov-07	3,927	811,796,022	37	6,314,806	0.00	0.00	0.00	0	0	348	8.35%	7.85%
25-Oct-07	3,964	818,479,797	34	5,968,234	0.00	0.00	(21,874.59)	5	448,407	349	8.35%	7.85%
25-Sep-07	4,003	825,247,772	41	7,988,308	0.00	0.00	346,747.39	1	1,527	350	8.36%	7.86%
27-Aug-07	4,045	833,951,715	45	9,622,068	0.00	0.00	0.00	0	0	351	8.36%	7.86%
25-Jul-07	4,090	843,915,158	54	12,978,078	0.00	0.00	0.00	0	0	351	8.37%	7.87%
25-Jun-07	4,144	857,242,364	26	4,965,134	0.00	0.00	0.00	0	0	352	8.37%	7.87%
25-May-07	4,170	862,574,572	23	6,020,788	0.00	0.00	0.00	0	0	353	8.38%	7.88%

Group I Loans												
26-Nov-07	560	113,603,690	4	668,347	0.00	0.00	0.00	0	0	347	7.77%	7.27%
25-Oct-07	564	114,343,167	3	410,801	0.00	0.00	0.00	0	0	348	7.78%	7.28%
25-Sep-07	567	114,824,671	8	1,412,484	0.00	0.00	0.00	0	0	349	7.78%	7.28%
27-Aug-07	575	116,306,578	2	167,328	0.00	0.00	0.00	0	0	350	7.78%	7.28%
25-Jul-07	577	116,544,223	2	534,210	0.00	0.00	0.00	0	0	351	7.78%	7.28%
25-Jun-07	579	117,146,606	2	247,106	0.00	0.00	0.00	0	0	352	7.78%	7.28%
25-May-07	581	117,462,581	3	579,812	0.00	0.00	0.00	0	0	353	7.78%	7.28%

**Bear Stearns Asset Backed Securities I Trust
Asset-Backed Certificates
Series 2007-HE4**

***Distribution Date: 26-Nov-07
Asset-Backed Facts ~ 15 Month Historical Payoff/Loss Summary***

Distribution Date	Ending Pool #	Ending Pool Balance	Payoffs #	Payoffs Balance	Insurance Proceeds	Substitution Proceeds	Liquidation Proceeds	Realized Losses #	Realized Losses Amount	Remaining Term Life	Curr Weighted Avg. Coupon	Remit
Group I Loans												
26-Nov-07	233	14,119,072	2	163,087	0.00	0.00	0.00	0	0	261	11.98%	11.48%
25-Oct-07	235	14,286,859	4	285,587	0.00	0.00	(21,874.59)	5	448,407	261	11.97%	11.47%
25-Sep-07	244	15,005,007	1	32,584	0.00	0.00	0.00	0	0	261	11.97%	11.47%
27-Aug-07	245	15,042,982	3	299,557	0.00	0.00	0.00	0	0	262	11.97%	11.47%
25-Jul-07	248	15,347,859	3	308,648	0.00	0.00	0.00	0	0	261	11.96%	11.46%
25-Jun-07	251	15,661,718	1	68,929	0.00	0.00	0.00	0	0	260	11.97%	11.47%
25-May-07	252	15,736,678	0	0	0.00	0.00	0.00	0	0	261	11.97%	11.47%

Group I Loans												
26-Nov-07	1,320	334,819,069	8	2,033,856	0.00	0.00	0.00	0	0	351	8.51%	8.01%
25-Oct-07	1,328	336,984,232	11	2,822,538	0.00	0.00	0.00	0	0	352	8.52%	8.02%
25-Sep-07	1,339	339,934,448	10	2,380,593	0.00	0.00	0.00	0	0	353	8.52%	8.02%
27-Aug-07	1,349	342,438,935	16	4,873,294	0.00	0.00	0.00	0	0	354	8.52%	8.02%
25-Jul-07	1,365	347,420,325	24	6,950,671	0.00	0.00	0.00	0	0	355	8.53%	8.03%
25-Jun-07	1,389	354,484,131	14	3,131,276	0.00	0.00	0.00	0	0	356	8.53%	8.03%
25-May-07	1,403	357,751,447	13	4,047,100	0.00	0.00	0.00	0	0	357	8.54%	8.04%

**Bear Stearns Asset Backed Securities I Trust
Asset-Backed Certificates
Series 2007-HE4**

***Distribution Date: 26-Nov-07
Asset-Backed Facts ~ 15 Month Historical Payoff/Loss Summary***

Distribution Date	Ending Pool #	Ending Pool Balance	Payoffs #	Payoffs Balance	Insurance Proceeds	Substitution Proceeds	Liquidation Proceeds	Realized Losses #	Realized Losses Amount	Remaining Term Life	Curr Weighted Avg. Coupon	Avg. Remit
Group I Loans												
26-Nov-07	350	84,035,187	4	464,887	0.00	0.00	0.00	0	0	350	7.79%	7.29%
25-Oct-07	354	84,531,659	3	417,659	0.00	0.00	0.00	0	0	351	7.80%	7.30%
25-Sep-07	357	84,980,921	2	283,517	0.00	0.00	0.00	0	0	352	7.80%	7.30%
27-Aug-07	359	85,295,974	4	710,322	0.00	0.00	0.00	0	0	353	7.82%	7.32%
25-Jul-07	363	86,035,849	5	980,595	0.00	0.00	0.00	0	0	354	7.83%	7.33%
25-Jun-07	368	87,046,542	1	97,548	0.00	0.00	0.00	0	0	355	7.83%	7.33%
25-May-07	369	87,175,220	3	779,290	0.00	0.00	0.00	0	0	356	7.83%	7.33%

Group II Loans												
26-Nov-07	393	68,591,868	4	495,084	0.00	0.00	0.00	0	0	345	7.83%	7.33%
25-Oct-07	397	69,129,696	5	893,854	0.00	0.00	0.00	0	0	346	7.83%	7.33%
25-Sep-07	402	70,076,649	8	1,720,869	0.00	0.00	0.00	0	0	347	7.84%	7.34%
27-Aug-07	410	71,850,067	6	1,000,013	0.00	0.00	0.00	0	0	348	7.84%	7.34%
25-Jul-07	416	72,897,226	4	1,088,951	0.00	0.00	0.00	0	0	349	7.86%	7.36%
25-Jun-07	420	74,037,398	1	236,333	0.00	0.00	0.00	0	0	350	7.86%	7.36%
25-May-07	421	74,322,804	2	198,034	0.00	0.00	0.00	0	0	352	7.85%	7.35%

**Bear Stearns Asset Backed Securities I Trust
Asset-Backed Certificates
Series 2007-HE4**

***Distribution Date: 26-Nov-07
Asset-Backed Facts ~ 15 Month Historical Payoff/Loss Summary***

Distribution Date	Ending Pool #	Ending Pool Balance	Payoffs #	Payoffs Balance	Insurance Proceeds	Substitution Proceeds	Liquidation Proceeds	Realized Losses #	Realized Losses Amount	Remaining Term Life	Curr Weighted Avg. Coupon	Remit
Group II Loans												
26-Nov-07	126	6,438,104	1	69,855	0.00	0.00	0.00	0	0	276	11.46%	10.96%
25-Oct-07	127	6,511,211	1	45,955	0.00	0.00	0.00	0	0	276	11.46%	10.96%
25-Sep-07	128	6,560,216	2	171,962	0.00	0.00	0.00	0	0	277	11.48%	10.98%
27-Aug-07	130	6,735,688	1	31,548	0.00	0.00	0.00	0	0	275	11.47%	10.97%
25-Jul-07	131	6,770,257	3	196,949	0.00	0.00	0.00	0	0	276	11.47%	10.97%
25-Jun-07	134	6,969,909	2	112,169	0.00	0.00	0.00	0	0	276	11.49%	10.99%
25-May-07	136	7,085,440	0	0	0.00	0.00	0.00	0	0	275	11.49%	10.99%

Group II Loans												
26-Nov-07	839	171,700,629	13	2,255,186	0.00	0.00	0.00	0	0	351	8.47%	7.97%
25-Oct-07	852	174,031,608	6	975,388	0.00	0.00	0.00	0	0	352	8.47%	7.97%
25-Sep-07	858	175,080,067	9	1,775,359	0.00	0.00	346,747.39	1	1,527	353	8.47%	7.97%
27-Aug-07	868	177,273,940	12	2,180,386	0.00	0.00	0.00	0	0	354	8.47%	7.97%
25-Jul-07	880	179,526,116	6	1,640,554	0.00	0.00	0.00	0	0	355	8.48%	7.98%
25-Jun-07	886	181,237,368	5	1,071,773	0.00	0.00	0.00	0	0	356	8.48%	7.98%
25-May-07	891	182,379,633	2	416,551	0.00	0.00	0.00	0	0	357	8.48%	7.98%

**Bear Stearns Asset Backed Securities I Trust
Asset-Backed Certificates
Series 2007-HE4**

***Distribution Date: 26-Nov-07
Asset-Backed Facts ~ 15 Month Historical Payoff/Loss Summary***

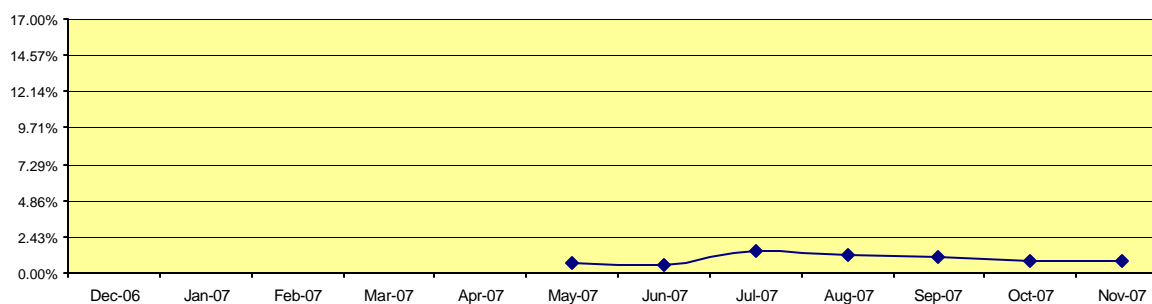
Distribution Date	Ending Pool #	Ending Pool Balance	Payoffs #	Payoffs Balance	Insurance Proceeds	Substitution Proceeds	Liquidation Proceeds	Realized Losses #	Realized Losses Amount	Remaining Term Life	Curr Weighted Avg. Coupon	Remit
Group II Loans												
26-Nov-07	106	18,488,402	1	164,505	0.00	0.00	0.00	0	0	350	8.25%	7.75%
25-Oct-07	107	18,661,366	1	116,453	0.00	0.00	0.00	0	0	351	8.24%	7.74%
25-Sep-07	108	18,785,794	1	210,939	0.00	0.00	0.00	0	0	352	8.25%	7.75%
27-Aug-07	109	19,007,552	1	359,618	0.00	0.00	0.00	0	0	353	8.26%	7.76%
25-Jul-07	110	19,373,303	7	1,277,499	0.00	0.00	0.00	0	0	354	8.29%	7.79%
25-Jun-07	117	20,658,691	0	0	0.00	0.00	0.00	0	0	355	8.29%	7.79%
25-May-07	117	20,660,769	0	0	0.00	0.00	0.00	0	0	356	8.29%	7.79%

Bear Stearns Asset Backed Securities I Trust
Asset-Backed Certificates
Series 2007-HE4

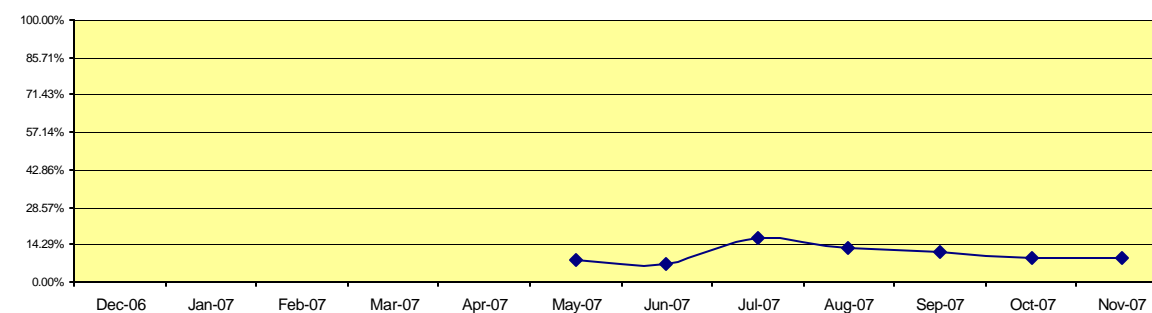
Distribution Date: 26-Nov-07
Prepayment Summary
Total (All Loans)

SMM (Single Monthly Mortality)
Total

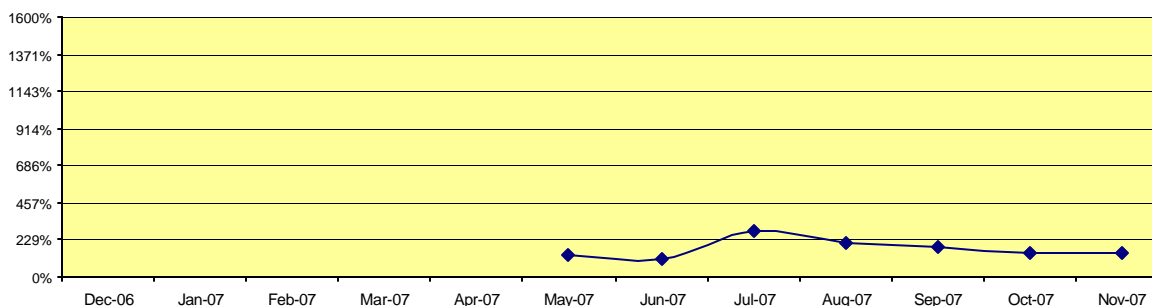
Current Period	0.78%
3-Month Average	0.85%
6-Month Average	0.97%
12-Month Average	0.93%
Average Since Cut-Off	0.93%


CPR (Conditional Prepayment Rate)
Total

Current Period	8.94%
3-Month Average	9.77%
6-Month Average	10.95%
12-Month Average	10.54%
Average Since Cut-Off	10.54%


PSA (Public Securities Association)
Total

Current Period	149%
3-Month Average	163%
6-Month Average	182%
12-Month Average	176%
Average Since Cut-Off	176%



SMM	Single Monthly Mortality	(Partial and Full Prepayments + Repurchases + Curtailments + Liquidations + Other Prin Proceeds) / (Beginning Collateral Bal - Scheduled Prin)
CPR	Conditional Prepayment Rate	$1 - (1 - \text{SMM})^{12}$
PSA	Public Securities Association	$100 * \text{CPR} / (0.2 * \text{MIN}(30, \text{WAS}))$
WAS	Weighted Average Seasoning	$(\text{Original Term} - \text{Remaining Term}) * (\text{Current Scheduled Balance} / \text{Deal Scheduled Principal Balance})$



**Bear Stearns Asset Backed Securities I Trust
Asset-Backed Certificates
Series 2007-HE4**

Revised Date: 06-Dec-07

**Distribution Date: 26-Nov-07
Mortgage Loan Characteristics Part I
Total (All Loans)**

Distribution by Current Ending Principal Balance

Min	Max	Count	% of Total	Balance	% of Total
13,000	to 65,000	397	10.11%	18,055,898	2.22%
65,000	to 87,000	260	6.62%	19,971,424	2.46%
87,000	to 109,000	289	7.36%	28,369,012	3.49%
109,000	to 131,000	335	8.53%	40,291,351	4.96%
131,000	to 153,000	338	8.61%	48,176,013	5.93%
153,000	to 176,000	343	8.73%	56,579,805	6.97%
176,000	to 218,000	519	13.22%	101,826,216	12.54%
218,000	to 260,000	399	10.16%	95,192,555	11.73%
260,000	to 302,000	295	7.51%	82,669,120	10.18%
302,000	to 344,000	207	5.27%	66,549,118	8.20%
344,000	to 388,000	152	3.87%	55,488,133	6.84%
388,000	to 1,000,000	393	10.01%	198,627,377	24.47%
		3,927	100.00%	811,796,022	100.00%

Distribution by Cut-off Principal Balance

Min	Max	Count	% of Total	Balance	% of Total
13,000	to 66,000	424	10.11%	19,535,231	2.25%
66,000	to 88,000	274	6.53%	21,237,578	2.44%
88,000	to 110,000	327	7.80%	32,528,267	3.74%
110,000	to 132,000	364	8.68%	44,198,066	5.09%
132,000	to 154,000	350	8.35%	50,228,973	5.78%
154,000	to 177,000	365	8.70%	60,535,485	6.97%
177,000	to 220,000	575	13.71%	113,787,582	13.09%
220,000	to 263,000	413	9.85%	99,603,314	11.46%
263,000	to 306,000	316	7.54%	89,556,089	10.31%
306,000	to 349,000	216	5.15%	70,466,129	8.11%
349,000	to 390,000	150	3.58%	55,392,580	6.37%
390,000	to 1,000,000	419	9.99%	211,904,017	24.39%
		4,193	100.00%	868,973,311	100.00%

Distribution by Current Mortgage Rate

Min	Max	Count	% of Total	Balance	% of Total
5.50%	to 6.81%	389	9.91%	101,305,740	12.48%
6.81%	to 7.17%	216	5.50%	56,441,838	6.95%
7.17%	to 7.53%	259	6.60%	64,404,922	7.93%
7.53%	to 7.89%	318	8.10%	81,437,926	10.03%
7.89%	to 8.25%	400	10.19%	98,400,755	12.12%
8.25%	to 8.63%	386	9.83%	86,778,607	10.69%
8.63%	to 9.06%	523	13.32%	109,998,620	13.55%
9.06%	to 9.50%	406	10.34%	81,954,501	10.10%
9.50%	to 9.94%	284	7.23%	50,525,337	6.22%
9.94%	to 10.38%	203	5.17%	31,464,462	3.88%
10.38%	to 10.83%	149	3.79%	19,813,232	2.44%
10.83%	to 14.66%	394	10.03%	29,270,083	3.61%
		3,927	100.00%	811,796,022	100.00%

Distribution by Original Mortgage Rate

Min	Max	Count	% of Total	Balance	% of Total
5.25%	to 6.84%	411	9.80%	107,210,890	12.34%
6.84%	to 7.20%	238	5.68%	61,494,297	7.08%
7.20%	to 7.56%	269	6.42%	68,459,486	7.88%
7.56%	to 7.92%	345	8.23%	85,591,755	9.85%
7.92%	to 8.28%	404	9.64%	100,131,803	11.52%
8.28%	to 8.65%	453	10.80%	103,011,550	11.85%
8.65%	to 9.08%	527	12.57%	109,987,898	12.66%
9.08%	to 9.52%	426	10.16%	86,160,831	9.92%
9.52%	to 9.95%	342	8.16%	62,201,521	7.16%
9.95%	to 10.39%	198	4.72%	30,676,893	3.53%
10.39%	to 10.84%	157	3.74%	21,965,297	2.53%
10.84%	to 14.66%	423	10.09%	32,081,090	3.69%
		4,193	100.00%	868,973,311	100.00%



Bear Stearns Asset Backed Securities I Trust
Asset-Backed Certificates
Series 2007-HE4

Revised Date: 06-Dec-07

Distribution Date: 26-Nov-07
Mortgage Loan Characteristics Part II
Total (All Loans)

Distribution by Product Characteristics (Current)

Product Type	# of Loans	Ending Balance	% of Balance	WAMM	WAC
Adjustable	2,615	609,043,288	75.02%	350.89	8.39%
Fixed 1st Lien	953	182,195,558	22.44%	346.38	7.79%
Fixed 2nd Lien	359	20,557,176	2.53%	265.56	11.81%

Total	3,927	811,796,022	100.00%		
-------	-------	-------------	---------	--	--

Distribution by Product Characteristics (Cut-off)

Product Type	# of Loans	Original Principal Balance	% of Balance	WAMM	WAC
Adjustable	2,798	653,454,768	75.20%	360.00	8.42%
Fixed 1st Lien	1,007	192,686,019	22.17%	355.59	7.81%
Fixed 2nd Lien	388	22,832,524	2.63%	269.90	11.82%

Total	4,193	868,973,311	100.00%		
-------	-------	-------------	---------	--	--

Distribution by Property Types (Current)

Property Type	# of Loans	Ending Balance	% of Balance	WAMM	WAC
SF Unattached Dwelling	3,304	678,842,489	83.62%	347.92	8.31%
PUD	332	71,547,425	8.81%	346.00	8.50%
Multifamily	154	38,833,677	4.78%	350.44	8.46%
Condo - High Facility	122	20,049,392	2.47%	343.05	8.55%
SF Attached Dwelling	15	2,523,038	0.31%	336.67	8.47%

Total	3,927	811,796,022	100.00%		
-------	-------	-------------	---------	--	--

Distribution by Property Types (Cut-off)

Property Type	# of Loans	Ending Balance	% of Balance	WAMM	WAC
SF Unattached Dwelling	3,526	726,568,495	83.61%	356.80	8.34%
PUD	354	75,985,852	8.74%	355.11	8.55%
Multifamily	164	41,322,058	4.76%	359.47	8.51%
Condo - High Facility	132	22,318,255	2.57%	353.06	8.59%
SF Attached Dwelling	17	2,778,650	0.32%	347.43	8.54%

Total	4,193	868,973,311	100.00%		
-------	-------	-------------	---------	--	--



Bear Stearns Asset Backed Securities I Trust
Asset-Backed Certificates
Series 2007-HE4

Revised Date: 06-Dec-07

Distribution Date: 26-Nov-07
Mortgage Loan Characteristics Part II
Total (All Loans)

Distribution by Occupancy Type (Current)

Occupancy Type	# of Loans	Ending Balance	% of Balance	WAMM	WAC
Owner Occupied - Primary Residence	3,639	761,569,514	93.81%	347.64	8.31%
Non-Owner Occupied	252	41,467,519	5.11%	348.88	8.90%
Owner Occupied - Secondary Residence	36	8,758,989	1.08%	348.79	8.63%

Total 3,927 811,796,022 100.00%

Distribution by Occupancy Type (Cut-off)

Occupancy Type	# of Loans	Ending Balance	% of Balance	WAMM	WAC
Owner Occupied - Primary Residence	3,880	814,151,582	93.69%	356.55	8.34%
Non-Owner Occupied	273	45,224,245	5.20%	358.06	8.93%
Owner Occupied - Secondary Residence	40	9,597,484	1.10%	358.63	8.68%

Total 4,193 868,973,311 100.00%

Distribution by Loan Purpose (Current)

Loan Purpose	# of Loans	Ending Balance	% of Balance	WAMM	WAC
Refinance/Equity Takeout	2,543	560,618,388	69.06%	349.09	8.21%
Purchase	927	156,483,636	19.28%	342.36	8.94%
Refinance/No Cash Out	457	94,693,997	11.66%	348.42	8.13%

Total 3,927 811,796,022 100.00%

Distribution by Loan Purpose (Cut-off)

Loan Purpose	# of Loans	Ending Balance	% of Balance	WAMM	WAC
Refinance/Equity Takeout	2,729	602,327,858	69.31%	358.06	8.25%
Purchase	988	168,198,396	19.36%	351.28	8.97%
Refinance/No Cash Out	476	98,447,057	11.33%	357.25	8.14%

Total 4,193 868,973,311 100.00%



Bear Stearns Asset Backed Securities I Trust
Asset-Backed Certificates
Series 2007-HE4

Revised Date: 06-Dec-07

Distribution Date: 26-Nov-07
Mortgage Loan Characteristics Part II
Total (All Loans)

Distribution by Originator Concentration > 10% (Current)

Originator	# of Loans	Ending Balance	% of Balance	WAMM	WAC
Unknown	3,927	811,796,022	100.00%	347.72	8.34%

Distribution by Originator Concentration > 10% (Cut-off)

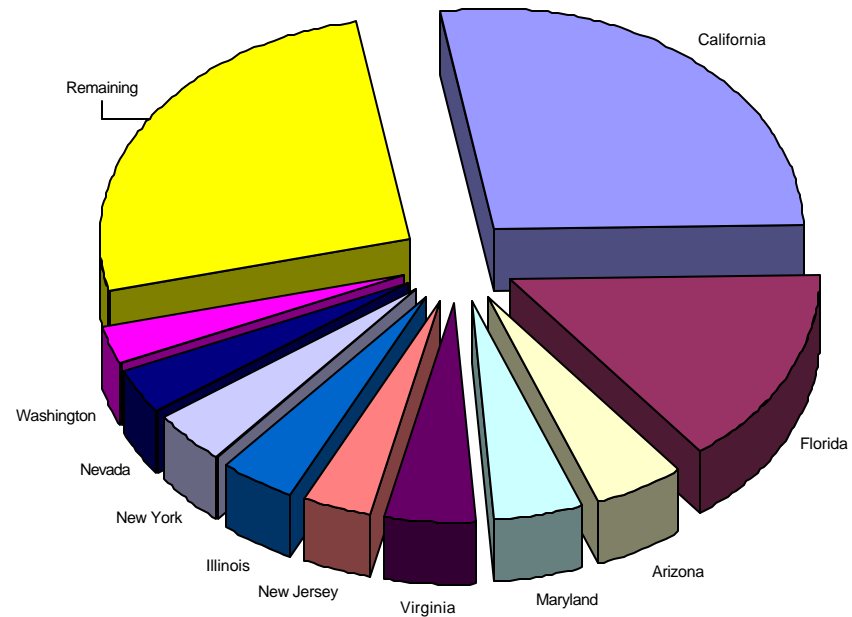
Originator	# of Loans	Ending Balance	% of Balance	WAMM	WAC
Unknown	4,193	868,973,311	100.00%	356.65	8.38%

**Bear Stearns Asset Backed Securities I Trust
Asset-Backed Certificates
Series 2007-HE4**

**Distribution Date: 26-Nov-07
Geographic Concentration
Total (All Loans)**

Top 10 Current State Concentration

Geographic Distribution	# of Loans	Balance ⁽¹⁾	% of Balance	WAMM	WAC
California	740	223,180,842	27.49%	348	7.91%
Florida	614	118,602,555	14.61%	348	8.38%
Arizona	198	40,089,963	4.94%	349	8.11%
Maryland	141	37,627,717	4.64%	349	8.48%
Virginia	186	37,237,111	4.59%	348	8.32%
New Jersey	115	31,418,428	3.87%	351	8.71%
Illinois	162	30,856,129	3.80%	350	8.70%
New York	141	30,789,169	3.79%	348	8.39%
Nevada	123	27,837,131	3.43%	345	8.20%
Washington	95	21,100,262	2.60%	347	8.17%
Remaining	1,412	213,056,714	26.25%	346	8.73%

Top 10 Current State Concentration

Top 10 Original State Concentration

Geographic Distribution	# of Loans	Balance ⁽¹⁾	% of Balance	WAMM	WAC
California	787	236,164,108	27.18%	356	7.94%
Florida	642	124,414,669	14.32%	357	8.40%
Maryland	173	44,354,864	5.10%	358	8.51%
Arizona	204	41,785,288	4.81%	357	8.18%
Illinois	194	39,375,142	4.53%	358	8.80%
Virginia	199	39,060,785	4.50%	357	8.35%
New Jersey	135	35,986,352	4.14%	360	8.66%
New York	146	31,969,654	3.68%	358	8.41%
Nevada	126	28,393,282	3.27%	354	8.22%
Georgia	142	22,852,213	2.63%	356	9.10%
Remaining	1,445	224,616,953	25.85%	356	8.65%

⁽¹⁾ Based on Current Period Ending Principal Balance



Bear Stearns Asset Backed Securities I Trust
Asset-Backed Certificates
Series 2007-HE4

Revised Date: 06-Dec-07

Distribution Date: 26-Nov-07
Current Period Realized Loss Detail
Total (All Loans)

Disclosure Control #	Period	Original Liquidation Balance	Net Liquidation Proceeds	Loss-Loan Non- adjusted	Loss to Trust	Loss-Certs Non- adjusted	Subsequent Recov/(Exp)	Loss-Loan Adjusted	Loss-Certs Adjusted	Liq Type	Adj Type
<i>No Realized Losses Reported for the Current Period</i>											
Current Total		0.00	0.00	0.00	0.00	0.00	0.00	0.00	0.00		
Cumulative		774,896.41	324,963.12	428,058.70	21,874.59	449,933.29	0.00	428,058.70	449,933.29		

Liq. Type Code - Legend

Charge-off	C	REO
Matured	M	Short Pay
Repurchase	N	Third Party
Note Sale	O	Write-off
Paid in Full	P	Assigned

Adjustment Legend

Escrow Bal/Adv	1	Third Party	6
MREC	2	Charged Off/Matured	7
Rest'd Escrow	3	Side Note	8
Replacement Res.	4	Manual	9
Suspense	5		



**Bear Stearns Asset Backed Securities I Trust
Asset-Backed Certificates
Series 2007-HE4**

Revised Date: 06-Dec-07

***Distribution Date: 26-Nov-07
Historical Realized Loss Summary
Total (All Loans)***

Distribution Date	----- Current Realized Loss -----				----- Previous Liquidations/Payoffs -----						Realized Loss Adjusted	Cumulative Realized Loss
	Beginning Scheduled Balance	Net Liquidation Proceeds	Realized Loss	Loan Count	Claims on Prior Liquidations		Recovery on Prior Liquidations		(Claims)/Recoveries on Prior Payoffs			
					Amount	Count	Amount	Count	Amount	Count		
26-Nov-07	0.00	0.00	0.00	0	0.00	0	0.00	0	0.00	0	0.00	449,933.29
25-Oct-07	426,532.01	(21,874.59)	448,406.60	5	0.00	0	0.00	0	0.00	0	448,406.60	449,933.29
25-Sep-07	348,364.40	346,837.71	1,526.69	1	0.00	0	0.00	0	0.00	0	1,526.69	1,526.69
27-Aug-07	0.00	0.00	0.00	0	0.00	0	0.00	0	0.00	0	0.00	0.00
25-Jul-07	0.00	0.00	0.00	0	0.00	0	0.00	0	0.00	0	0.00	0.00
25-Jun-07	0.00	0.00	0.00	0	0.00	0	0.00	0	0.00	0	0.00	0.00
25-May-07	0.00	0.00	0.00	0	0.00	0	0.00	0	0.00	0	0.00	0.00
Total	774,896.41	324,963.12	449,933.29	6	0.00	0	0.00	0	0.00	0	449,933.29	



**Bear Stearns Asset Backed Securities I Trust
Asset-Backed Certificates
Series 2007-HE4**

Revised Date: 06-Dec-07

***Distribution Date: 26-Nov-07
Historical Realized Loss Summary
Group I Loans***

Distribution Date	----- Current Realized Loss -----				----- Previous Liquidations/Payoffs -----						Realized Loss Adjusted	Cumulative Realized Loss
	Beginning Scheduled Balance	Net Liquidation Proceeds	Realized Loss	Loan Count	Claims on Prior Liquidations		Recovery on Prior Liquidations		(Claims)/Recoveries on Prior Payoffs			
					Amount	Count	Amount	Count	Amount	Count		
26-Nov-07	0.00	0.00	0.00	0	0.00	0	0.00	0	0.00	0	0.00	448,406.60
25-Oct-07	426,532.01	(21,874.59)	448,406.60	5	0.00	0	0.00	0	0.00	0	448,406.60	448,406.60
25-Sep-07	0.00	0.00	0.00	0	0.00	0	0.00	0	0.00	0	0.00	0.00
27-Aug-07	0.00	0.00	0.00	0	0.00	0	0.00	0	0.00	0	0.00	0.00
25-Jul-07	0.00	0.00	0.00	0	0.00	0	0.00	0	0.00	0	0.00	0.00
25-Jun-07	0.00	0.00	0.00	0	0.00	0	0.00	0	0.00	0	0.00	0.00
25-May-07	0.00	0.00	0.00	0	0.00	0	0.00	0	0.00	0	0.00	0.00
Total	426,532.01	(21,874.59)	448,406.60	5	0.00	0	0.00	0	0.00	0	448,406.60	



**Bear Stearns Asset Backed Securities I Trust
Asset-Backed Certificates
Series 2007-HE4**

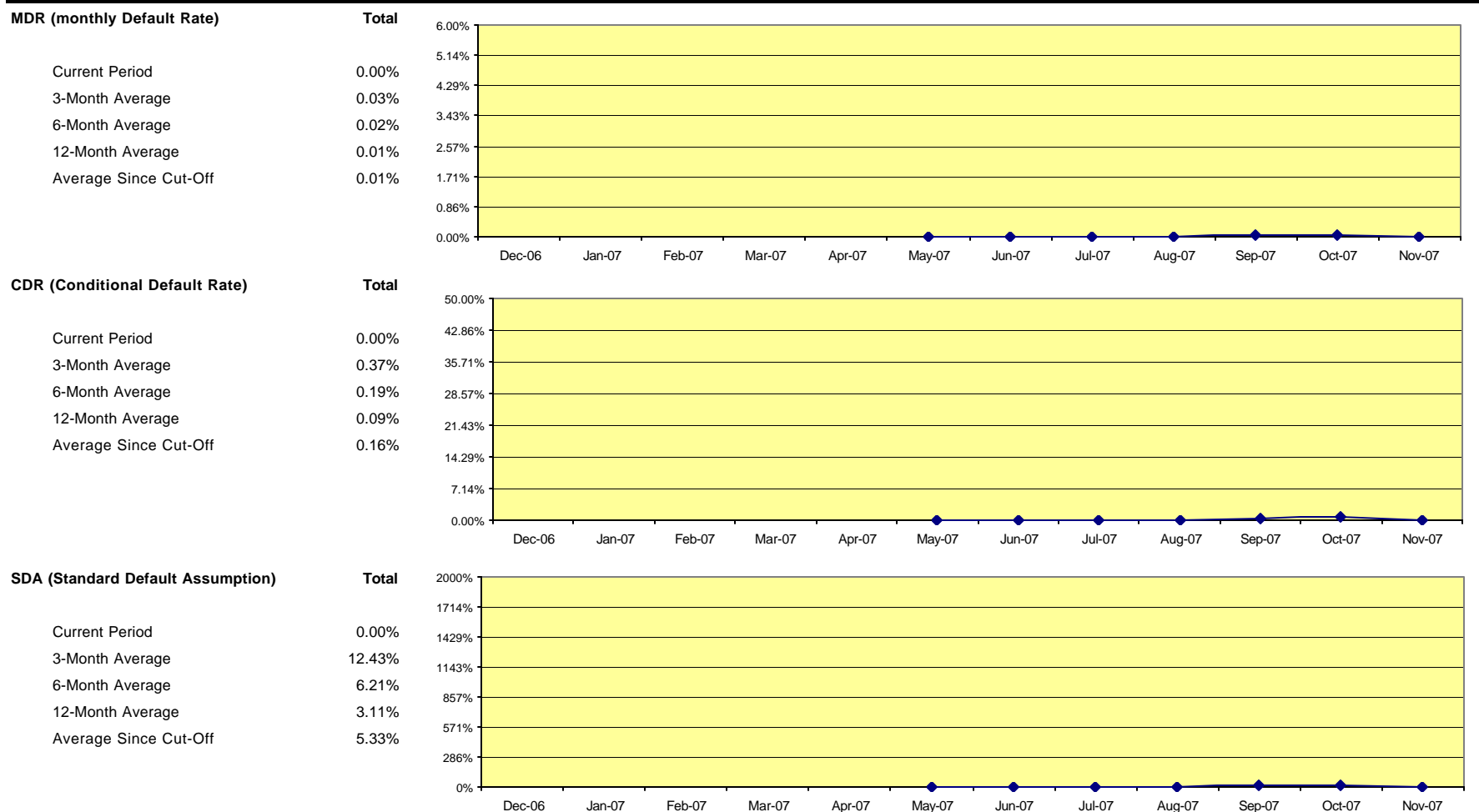
Revised Date: 06-Dec-07

***Distribution Date: 26-Nov-07
Historical Realized Loss Summary
Group II Loans***

Distribution Date	----- Current Realized Loss -----				----- Previous Liquidations/Payoffs -----						Realized Loss Adjusted	Cumulative Realized Loss
	Beginning Scheduled Balance	Net Liquidation Proceeds	Realized Loss	Loan Count	Claims on Prior Liquidations		Recovery on Prior Liquidations		(Claims)/Recoveries on Prior Payoffs			
					Amount	Count	Amount	Count	Amount	Count		
26-Nov-07	0.00	0.00	0.00	0	0.00	0	0.00	0	0.00	0	0.00	1,526.69
25-Oct-07	0.00	0.00	0.00	0	0.00	0	0.00	0	0.00	0	0.00	1,526.69
25-Sep-07	348,364.40	346,837.71	1,526.69	1	0.00	0	0.00	0	0.00	0	1,526.69	1,526.69
27-Aug-07	0.00	0.00	0.00	0	0.00	0	0.00	0	0.00	0	0.00	0.00
25-Jul-07	0.00	0.00	0.00	0	0.00	0	0.00	0	0.00	0	0.00	0.00
25-Jun-07	0.00	0.00	0.00	0	0.00	0	0.00	0	0.00	0	0.00	0.00
25-May-07	0.00	0.00	0.00	0	0.00	0	0.00	0	0.00	0	0.00	0.00
Total	348,364.40	346,837.71	1,526.69	1	0.00	0	0.00	0	0.00	0	1,526.69	

Bear Stearns Asset Backed Securities I Trust
Asset-Backed Certificates
Series 2007-HE4

Distribution Date: 26-Nov-07
Realized Loss Summary
Total (All Loans)



MDR	Monthly Default Rate	$(\text{Beginning Principal Balance of Liquidated Loans}) / (\text{Total Beginning Principal Balance})$
CDR	Conditional Default Rate	$1 - (1 - \text{MDR})^{12}$
SDA	Standard Default Assumption	If WAS=30 then $\text{CDR}/(\text{WAS} \times 0.02)$ else if $30 < \text{WAS} \leq 60$ then $\text{CDR}/0.6$ else if $60 < \text{WAS} \leq 120$ then $\text{CDR}/(0.6 - ((\text{WAS} - 60) \times 0.0095))$ else if $\text{WAS} > 120$ then $\text{CDR}/0.03$
WAS	Weighted Average Seasoning	$(\text{Original Term} - \text{Remaining Term}) \times (\text{Current Scheduled Balance} / \text{Deal Scheduled Principal Balance})$



Revised Date: 06-Dec-07

**Bear Stearns Asset Backed Securities I Trust
Asset-Backed Certificates
Series 2007-HE4**

***Distribution Date: 26-Nov-07
Material Breaches Detail***

Disclosure Control #	Loan Group #	Ending Principal Balance	Material Breach Date	Material Breach Description
-------------------------	--------------	-----------------------------	-------------------------	-----------------------------

No Material Breaches Reported

Material breaches of pool asset representation or warranties or transaction covenants.



**Bear Stearns Asset Backed Securities I Trust
Asset-Backed Certificates
Series 2007-HE4**

Revised Date: 06-Dec-07

***Distribution Date: 26-Nov-07
Modified Loan Detail
Total (All Loans)***

Disclosure Control #	Loan Group #	Modified Maturity Date	Cutoff Maturity Date	Modification Description
17035791	Group I Loans	1-Mar-37	1-Mar-37	Principal capitalized by 2,455.67.

Modifications include any extensions or waivers to the mortgage loan terms, fees, penalties or payments during the preceding calendar month or that have become material over time.

**Bear Stearns Asset Backed Securities I Trust
Asset-Backed Certificates
Series 2007-HE4**

Distribution Date: 26-Nov-07
Historical Collateral Level REO Report
Total (All Loans)

Disclosure Control #	REO Date	City	State	Property Type	Actual Balance	Scheduled Balance	Recent Appraisal Value	Appraisal Date	Appraisal Reduction Amount	Date Liquidated	Liquidation Proceeds	Liquidation Expenses	Realized Loss
17035546	31-Oct-07		CA	SF Unattached Dwelling	432,000.00	432,000.00	0.00						
16852350	30-Oct-07		CA	SF Unattached Dwelling	464,000.00	464,000.00	0.00						
16819133	25-Oct-07		AZ	PUD	224,000.00	224,000.00	0.00						
17010046	23-Oct-07		NV	SF Unattached Dwelling	231,867.60	231,249.46	0.00						
17009479	23-Oct-07		CA	SF Unattached Dwelling	294,113.42	292,307.75	0.00						
17039427	4-Oct-07		FL	SF Unattached Dwelling	152,881.35	152,674.41	0.00						
17009477	27-Aug-07	Minneapolis	MN	SF Unattached Dwelling	204,065.20	203,642.32	0.00						
Total					2,002,927.57	1,999,873.94	0.00		0.00		0.00	0.00	0.00



Bear Stearns Asset Backed Securities I Trust
Asset-Backed Certificates
Series 2007-HE4

Revised Date: 06-Dec-07

Distribution Date: 26-Nov-07
Historical Collateral Level REO Report
Group I Loans

Disclosure Control #	REO Date	City	State	Property Type	Actual Balance	Scheduled Balance	Recent Appraisal Value	Appraisal Date	Appraisal Reduction Amount	Date Liquidated	Liquidation Proceeds	Liquidation Expenses	Realized Loss
17035546	31-Oct-07		CA	SF Unattached Dwelling	432,000.00	432,000.00	0.00						
16852350	30-Oct-07		CA	SF Unattached Dwelling	464,000.00	464,000.00	0.00						
16819133	25-Oct-07		AZ	PUD	224,000.00	224,000.00	0.00						
17009479	23-Oct-07		CA	SF Unattached Dwelling	294,113.42	292,307.75	0.00						
17010046	23-Oct-07		NV	SF Unattached Dwelling	231,867.60	231,249.46	0.00						
17009477	27-Aug-07	Minneapolis	MN	SF Unattached Dwelling	204,065.20	203,642.32	0.00						
Total					1,850,046.22	1,847,199.53	0.00		0.00		0.00	0.00	0.00



**Bear Stearns Asset Backed Securities I Trust
Asset-Backed Certificates
Series 2007-HE4**

Revised Date: 06-Dec-07

***Distribution Date: 26-Nov-07
Historical Collateral Level REO Report
Group II Loans***

Disclosure Control #	REO Date	City	State	Property Type	Actual Balance	Scheduled Balance	Recent Appraisal Value	Appraisal Date	Appraisal Reduction Amount	Date Liquidated	Liquidation Proceeds	Liquidation Expenses	Realized Loss
17039427	4-Oct-07		FL	SF Unattached Dwelling	152,881.35	152,674.41	0.00						
Total					152,881.35	152,674.41	0.00		0.00		0.00	0.00	0.00



**Bear Stearns Asset Backed Securities I Trust
Asset-Backed Certificates
Series 2007-HE4**

Revised Date: 06-Dec-07

***Distribution Date: 26-Nov-07
Substitution Detail History***

- - - Loans Substituted Into Pool - - -

- - - - - Loans Substituted Out of Pool - - - - -

Investor #	Period	Beginning Principal Balance	Investor #	Period	Beginning Principal Balance	Adjusted for Principal	Substitution Code
<i>No Substituted Loans Reported</i>							



**Bear Stearns Asset Backed Securities I Trust
Asset-Backed Certificates
Series 2007-HE4**

Revised Date: 06-Dec-07

***Distribution Date: 26-Nov-07
Substitution Detail History Summary***

- - - Loans Substituted Into Pool - - -

- - - Loans Substituted Out of Pool - - -

Period	Count	Beginning Principal Balance	Count	Beginning Principal Balance	Adjusted for Principal	Difference Into vs. Out
<i>No History of Substituted Loans Reported</i>						



**Bear Stearns Asset Backed Securities I Trust
Asset-Backed Certificates
Series 2007-HE4**

Revised Date: 06-Dec-07

*Distribution Date: 26-Nov-07
Material Changes*

No Material Changes Reported