



COUNTRYWIDE REVOLVING HOME EQUITY LOAN TRUST NOTES
Series 2007-B
Distribution Date: 11/15/2007

Table of Contents

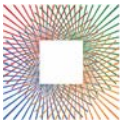
Table Of Contents	Page #
1. Monthly Distribution Summary	1
2. Principal Distribution Detail	2
3. Interest Distribution Detail	3
4. Bond Factor Detail	4
5. Collateral Statement	5
6. Payment Waterfall	6
7. Distribution Summary & Reconciliation	7
8. Overcollateralization Details	8
9. Realized Losses	9
10. Realized Losses Loan Details	9-11
11. Delinquency Information	12
12. Foreclosure Loan Details	13
13. REO Loan Details	14
14. Bankruptcy Loan Details	15

Issuance Information	
Sponsor & Master Servicer:	Countrywide Home Loans Inc.
Indenture Trustee	Bank of New York Mellon
Owner Trustee	Wilmington Trust Company
Note Insurer	Financial Security Assurance Inc.
Custodian:	Treasury Bank, NA
Underwriter(s):	Countrywide Securities Corporation

Trustee Contacts		
Officer:	Rafael Martinez	713-483-6044
Address:	The Bank of New York Mellon 601 Travis, 16th Floor Houston, TX 77002	

Countrywide Contacts		
Contact:	Mortgage Investor Relations	818-225-4444
Address:	Countrywide Financial Corporation 4500 Park Granada Calabasas, CA 91302	
Email:	CWMIR@countrywide.com	

Issuance Dates			
Cutoff Date			03/22/07
Record Date			11/14/07
Determination Date			11/09/07
First Distribution Date			05/15/07
Accrual Period 30/360	Begin		10/01/07
	End		11/01/07
Number of Days in Accrual Period			30
Accrual Period Actual Day	Begin		10/15/07
	End		11/15/07
Number of Days in Actual Accrual Period			31



The BANK
of NEW YORK

601 Travis, 6th Floor
Houston, TX 77002

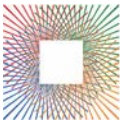
Officer: Rafael Martinez
713-483-6044

COUNTRYWIDE REVOLVING HOME EQUITY LOAN TRUST NOTES

SERIES 2007-B

Certificateholder Monthly Distribution Summary

Class	Cusip	Class Description	Certificate Rate Type	Beginning Balance	Pass Through Rate (%)	Principal Distribution	Interest Distribution	Total Distribution	Current Realized Losses	Ending Balance	Cumulative Realized Losses
A	12669XAE4	Senior	Var-Act/360	822,476,500.97	5.241250	17,026,674.59	3,712,082.05	20,738,756.64	0.00	805,449,826.38	0.00
EP	12669XAD6	Senior	Fix-30/360	0.00	0.000000	0.00	0.00	0.00	0.00	0.00	0.00
R1	12669XAB0	Senior	Fix-30/360	0.00	0.000000	0.00	0.00	0.00	0.00	0.00	0.00
R2	12669XAC8	Senior	Fix-30/360	0.00	0.000000	0.00	0.00	0.00	0.00	0.00	0.00
C	12669XAA2	Residual	Fix-30/360	825,284,673.79	0.000000	0.00	1.70	1.70	0.00	805,449,826.38	0.00
Totals				822,476,500.97		17,026,674.59	3,712,083.75	20,738,758.34	0.00	805,449,826.38	0.00



The BANK
of NEW YORK

601 Travis, 6th Floor
Houston, TX 77002

Officer: Rafael Martinez
713-483-6044

COUNTRYWIDE REVOLVING HOME EQUITY LOAN TRUST NOTES

SERIES 2007-B

Principal Distribution Detail

Class	Cusip	Original Certificate Balance	Beginning Certificate Balance	Net Principal Distribution	Current Realized Losses	Ending Certificate Balance	Ending Certificate Factor
A	12669XAE4	950,000,000.00	822,476,500.97	17,026,674.59	0.00	805,449,826.38	0.847841923
EP	12669XAD6	0.00	0.00	0.00	0.00	0.00	0.000000000
R1	12669XAB0	0.00	0.00	0.00	0.00	0.00	0.000000000
R2	12669XAC8	100.00	0.00	0.00	0.00	0.00	0.000000000
C	12669XAA2	950,000,000.00	825,284,673.79	0.00	0.00	805,449,826.38	0.847841923
Totals		950,000,100.00	822,476,500.97	17,026,674.59	0.00	805,449,826.38	



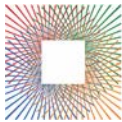
601 Travis, 6th Floor
 Houston, TX 77002
 Officer: Rafael Martinez
 713-483-6044

COUNTRYWIDE REVOLVING HOME EQUITY LOAN TRUST NOTES

SERIES 2007-B

Interest Distribution Detail

Class	Beginning Certificate Balance	Pass Through Rate (%)	Effective Coupon (%)	Current Interest	Total Interest Due	Net Rate Carryover Paid	Interest Paid	Net Rate Carryover After Dist.
A	822,476,500.97	5.241250	5.241250	3,712,082.05	3,712,082.05	0.00	3,712,082.05	0.00
EP	0.00	0.000000	0.000000	0.00	0.00	0.00	0.00	0.00
R1	0.00	0.000000	0.000000	0.00	0.00	0.00	0.00	0.00
R2	0.00	0.000000	0.000000	0.00	0.00	0.00	0.00	0.00
C	825,284,673.79	0.000000	0.000002	0.00	0.00	0.00	1.70	0.00
Totals	822,476,500.97			3,712,082.05	3,712,082.05	0.00	3,712,083.75	0.00



The BANK
of NEW YORK

601 Travis, 6th Floor
Houston, TX 77002

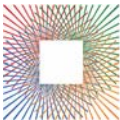
Officer: Rafael Martinez
713-483-6044

COUNTRYWIDE REVOLVING HOME EQUITY LOAN TRUST NOTES

SERIES 2007-B

Current Payment Information
Factors per \$1,000

Class	Cusip	Original Certificate Balance	Beginning Certificate Balance	Principal Distribution	Interest Distribution	Ending Certificate Balance	Pass Through Rate (%)
A	12669XAE4	950,000,000.00	865.764737863	17.922815358	3.907454789	847.841922505	5.241250
EP	12669XAD6	0.00	0.000000000	0.000000000	0.000000000	0.000000000	0.000000
R1	12669XAB0	0.00	0.000000000	0.000000000	0.000000000	0.000000000	0.000000
R2	12669XAC8	100.00	0.000000000	0.000000000	0.000000000	0.000000000	0.000000
C	12669XAA2	950,000,000.00	868.720709253	0.000000000	0.000001789	847.841922505	0.000000
Totals		950,000,100.00	865.764646730	17.922813471	3.907456168	847.841833259	



COUNTRYWIDE REVOLVING HOME EQUITY LOAN TRUST NOTES
SERIES 2007-B

Collateral Statement

Beginning Loan Count	13,114
Ending Loan Count	13,530
Beginning Collateral Balance	825,284,673.79
Principal Collected	-20,342,633.95
Repurchased Principal	-993,690.96
Charge-Offs	-8,760,556.64
Additional Balances	<u>10,262,034.14</u>
Ending Collateral Balance	805,449,826.38
Net Interest Collected	6,261,857.86
Principal Collected Net of Additional Balances	11,074,290.77
Charged-off Loan Proceeds	<u>16,614.73</u>
Servicer Remittance	17,352,763.36
Master Servicer Fees	343,868.61
Owner Trustee Fee	0.00
Indenture Trustee Fee	0.00
Loan Mortgage Insurance	0.00
Bond Insurance Premium	82,247.65
Floating Allocation Percentage	100.000000%
Investor Interest Collections	6,261,857.86
Transferor Interest Collections	0.00
Investor Principal Collections	11,074,290.77
Transferor Principal Collections	0.00
Average Daily Loan Balance	825,723,415.54
Weighted Average Daily Line of Credit	162,952.84
Weighted Average Daily Coupon	9.645%
Weighted Average Daily Net Coupon	9.146%
Weighted Average Daily Margin	1.896%
Balance of Loans with Credit Limit Modification	0.00
Balance of Loans with Margin Modification	0.00
Balance of Loans with Credit Limit and Margin Modifications	0.00
Rapid Amortization Event	NO
Rapid Amortization Period	NO

COUNTRYWIDE REVOLVING HOME EQUITY LOAN TRUST NOTES
SERIES 2007-B



Payments

Section 8.03(a) Investor Interest Collections

(i) Owner Trustee and Intenture Trustee Fees	0.00
(i) Insurance Premium	82,247.65
(iii) Aggregate Investor Interest	3,712,082.05
(iv) Investor Loss Amounts	5,935,769.09
(v) Unreimbursed Credit Enhancement Draws	0.00
(vi) Accelerated Principal Payment Amount	0.00
(vii) Credit Enhancer Payments	0.00
(viii) Master Servicer Payments pursuant to SSA	0.00
(ix) Basis Risk Carryforward Payment	0.00
(x) Remaining, to the Transferor	0.00

Section 8.03(b) Principal Collections

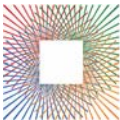
Net Draw Payment to R1	0.00
Scheduled Principal Payment	11,074,290.77
Overcollateralization Step Down Amount	0.00

Section 8.03(c) Subordinate Collections

Unpaid Owner Trustee and Indenture Trustee Fees	0.00
Unpaid Insurance Premiums	0.00
Unpaid Aggregate Investor Interest	0.00
Unpaid Investor Loss Amounts	0.00
Transferor Interest Collections Paid	0.00
Transferor Principal Paid	0.00

Section 8.03(g) Charged-off Loan Proceeds

(i) Unreimbursed Credit Enhancement Draws	0.00
(ii) Investor Loss Amount and class R1 payment	16,614.73
(iii) to Class E-P	0.00
Total Payments	20,821,004.29



COUNTRYWIDE REVOLVING HOME EQUITY LOAN TRUST NOTES
SERIES 2007-B

Distribution Summary & Reconciliation

Distribution Summary

Investor Loss Amount	5,952,383.82
Accelerated Principal	0.00
Scheduled Principal Payment Amount	<u>11,074,290.77</u>
Total Class A Principal Payment	17,026,674.59
One-Month Libor	5.09125%
Class A Margin	0.15000%
Interest Formula Interest Rate	5.24125%
Maximum Class Interest Rate	<u>8.69584%</u>
Class Coupon	5.24125%
Aggregate Investor Interest	3,712,082.05
Basis Risk Payments	0.00
Interest Shortfall Paid	<u>0.00</u>
Total Class A Interest Payment	3,712,082.05
Total Class A Payments	20,738,756.64
Transferor Interest Collections	0.00
Transferor Principal Collections	0.00
Additional Balances	0.00
Remaining Investor Interest Collections	0.00
Overcollateralization Step-Down Amount	0.00
Earnings from Basis Risk Reserve	<u>1.70</u>
Total Trans Class Payment	1.70

Servicer Reconciliation

Servicer Remittance	17,352,763.36
Earnings from Basis Risk Reserve	1.70
Credit Enhancement Draw Amount	3,468,240.93
Insurance Premium	-82,247.65
Reimbursement of Credit Enhancement Draw Amount	-0.00
Total Class Payments	<u>-20,738,758.34</u>
Remaining	0.00



COUNTRYWIDE REVOLVING HOME EQUITY LOAN TRUST NOTES
SERIES 2007-B

Overcollateralization Details

Step Down Reached on November 2009 NO

Step Down Trigger Tests

Current Delinquency Rolling Average Rate [60+ (Delinquency, REO, Foreclosure)] 2.778%
Current Delinquency Rolling Trigger Threshold 4.500%
Delinquency Rate Step Down Event in Effect? NO

Current Cumulative Loss Percentage 1.359%
Cumulative Loss Test Trigger Threshold 100.000%
Cumulative Loss Step Down Test in Effect? NO

Step Down Trigger Test in Effect? (Either one of Above Step Down Tests Fails) NO

Required Transferor Subordinate Amount

Original Note Balance 950,000,000.00
Ending Loan Group Balance 805,449,826.38
OC Floor (0.50%*Orig. Note Balance) 4,750,000.00

Prior to Step-Down Date, [2.95%*Orig Note Bal] 33,725,000.00
After Step-Down Date, [0.50%*Orig Balance MAX 5.9% End Balance] 47,521,539.76

If Trigger Step Down Event Pursuant to its Respective Threshold [Last Month's RTSA] 28,025,000.00

Final Subordinate Transferor Requirement 28,025,000.00

Overcollateralization Details

OC Beginning Amount -5,952,383.82
OC Requirement 28,025,000.00
OC Deficiency Beginning 33,977,383.82
OC Excess 0.00
OC Reduction 0.00

OC Ending Amount 0.00
OC Deficiency Ending 28,025,000.00

Excess Interest (Investor Interest - Owner Trustee Fee - Indenture Trustee Fee - Premium - Note Interest) 2,467,528.16



COUNTRYWIDE REVOLVING HOME EQUITY LOAN TRUST NOTES
SERIES 2007-B

Credit Enhancement Draw Details

Unreimbursed Credit Enhancement Draws	0.00
Interest on Unreimbursed Draws	0.00
Additional Draws	3,468,240.93
Reimbursement of Draws	-0.00
Remaining Credit Enhancement Draws	3,468,240.93
If Aggregate Credit Enhancement Draws exceed 1% of Original Note Balance then Rapid Amortization Event is in Effect	
Aggregate Credit Enhancement Draws	3,468,240.93
1% of Original Note Balance	9,500,000.00

Additional Details

Net Draws	0.00
Net Draws Principal Payment	0.00
Remaining Net Draws	0.00
Charged-off Loan Proceeds	16,614.73

Realized Losses

Investor Loss Amounts	5,952,383.82
Investor Loss Amounts Paid	5,952,383.82
Investor Loss Amounts Unpaid	0.00
Current Realized Principal Losses	8,760,556.64
Cumulative Realized Principal Losses	12,910,816.48
Current CDR	12.142%

Loss Details

Loan ID	Liquidation Balance	Liquidation Proceeds	Realized Loss	Previous Status	Current Note Rate	State	Post Recovery Losses
Group I							
149729236	140,000.00	0.00	140,000.00	DEL	10.250	FL	0.00
3947229	20,000.00	0.00	20,000.00	DEL	10.250	AZ	0.00
20465505	94,900.00	0.00	94,900.00	DEL	13.500	NV	0.00



COUNTRYWIDE REVOLVING HOME EQUITY LOAN TRUST NOTES
SERIES 2007-B

<u>Loan ID</u>	<u>Liquidation Balance</u>	<u>Liquidation Proceeds</u>	<u>Realized Loss</u>	<u>Previous Status</u>	<u>Current Note Rate</u>	<u>State</u>	<u>Post Recovery Losses</u>
127164421	74,250.00	0.00	74,250.00	DEL	11.375	NY	0.00
141295163	38,800.00	0.00	38,800.00	DEL	11.875	FL	0.00
144929864	500,000.00	0.00	500,000.00	DEL	11.000	FL	0.00
147863288	55,475.00	0.00	55,475.00	DEL	12.850	CA	0.00
148701407	126,178.76	0.00	126,178.76	DEL	12.825	FL	0.00
148736643	71,350.00	0.00	71,350.00	DEL	13.375	VA	0.00
149043598	66,000.00	0.00	66,000.00	DEL	10.125	CA	0.00
149146627	51,300.00	0.00	51,300.00	DEL	10.000	CO	0.00
149435399	200,000.00	0.00	200,000.00	DEL	11.875	IL	0.00
157115960	165,988.88	0.00	165,988.88	DEL	14.750	CA	0.00
157439919	32,000.00	0.00	32,000.00	DEL	9.375	MA	0.00
157507570	73,000.00	0.00	73,000.00	DEL	10.000	CA	0.00
157526556	126,000.00	0.00	126,000.00	DEL	12.500	CA	0.00
157566915	62,000.00	0.00	62,000.00	DEL	10.000	FL	0.00
157633336	82,000.00	0.00	82,000.00	DEL	13.375	NJ	0.00
157661422	132,000.00	0.00	132,000.00	DEL	11.750	IL	0.00
157671823	550,000.00	0.00	550,000.00	DEL	12.750	CA	0.00
157846607	22,500.00	0.00	22,500.00	DEL	13.125	MI	0.00
157890516	16,000.00	0.00	16,000.00	DEL	12.500	CA	0.00
157914724	144,800.00	0.00	144,800.00	DEL	13.000	CA	0.00
157955408	122,500.00	0.00	122,500.00	DEL	11.250	CA	0.00
158073513	83,274.00	0.00	83,274.00	DEL	10.500	CO	0.00
158223515	63,000.00	0.00	63,000.00	DEL	11.250	FL	0.00
158229499	187,500.00	0.00	187,500.00	DEL	10.375	CA	0.00
158304622	142,800.00	0.00	142,800.00	DEL	10.875	CA	0.00
158320774	112,500.00	0.00	112,500.00	DEL	7.750	KY	0.00
158325627	270,000.00	0.00	270,000.00	DEL	11.750	CA	0.00
158363936	35,800.00	0.00	35,800.00	DEL	11.250	FL	0.00
158388176	220,500.00	0.00	220,500.00	DEL	11.875	CA	0.00
158437333	278,750.00	0.00	278,750.00	DEL	10.250	CA	0.00
158789409	77,950.00	0.00	77,950.00	DEL	11.625	CA	0.00
158790481	440,000.00	0.00	440,000.00	DEL	9.750	CA	0.00
158899639	87,900.00	0.00	87,900.00	DEL	11.500	CA	0.00
158942237	14,000.00	0.00	14,000.00	DEL	15.875	FL	0.00
158977325	272,200.00	0.00	272,200.00	DEL	12.750	CA	0.00
159013378	525,000.00	0.00	525,000.00	DEL	10.250	FL	0.00
159080340	330,000.00	0.00	330,000.00	DEL	9.750	CO	0.00
159103853	137,000.00	0.00	137,000.00	DEL	11.750	WI	0.00
159306556	58,980.00	0.00	58,980.00	DEL	9.375	CA	0.00
159577576	561,000.00	0.00	561,000.00	DEL	9.250	CA	0.00
163447728	25,440.00	0.00	25,440.00	DEL	9.750	FL	0.00
163527656	80,000.00	0.00	80,000.00	DEL	12.500	NJ	0.00



COUNTRYWIDE REVOLVING HOME EQUITY LOAN TRUST NOTES
SERIES 2007-B

<u>Loan ID</u>	<u>Liquidation Balance</u>	<u>Liquidation Proceeds</u>	<u>Realized Loss</u>	<u>Previous Status</u>	<u>Current Note Rate</u>	<u>State</u>	<u>Post Recovery Losses</u>
163858636	64,120.00	0.00	64,120.00	DEL	12.000	CT	0.00
163966311	149,400.00	0.00	149,400.00	DEL	10.875	FL	0.00
164254562	137,000.00	0.00	137,000.00	DEL	12.000	FL	0.00
164259810	119,000.00	0.00	119,000.00	DEL	12.125	CA	0.00
164271444	97,000.00	0.00	97,000.00	DEL	11.500	AZ	0.00
164358044	71,000.00	0.00	71,000.00	DEL	11.250	NJ	0.00
164364053	116,250.00	0.00	116,250.00	DEL	12.875	MI	0.00
164439715	40,000.00	0.00	40,000.00	DEL	9.250	FL	0.00
164591736	90,000.00	0.00	90,000.00	DEL	11.250	FL	0.00
164641408	301,500.00	0.00	301,500.00	DEL	14.000	GA	0.00
164901091	180,000.00	0.00	180,000.00	DEL	14.000	GA	0.00
165070021	37,650.00	0.00	37,650.00	DEL	11.375	FL	0.00
165779843	387,000.00	0.00	387,000.00	DEL	11.500	GA	0.00



COUNTRYWIDE REVOLVING HOME EQUITY LOAN TRUST NOTES
SERIES 2007-B

Delinquency Status														
Group 1 - Delinquency Status														
DELINQUENT			BANKRUPTCY			FORECLOSURE			REO			TOTAL		
Days	Count	Scheduled Balance	Days	Count	Scheduled Balance	Days	Count	Scheduled Balance	Days	Count	Scheduled Balance	Days	Count	Scheduled Balance
			1 - 29	2	172,816	1 - 29	0	0	1 - 29	0	0	1 - 29	2	172,816
30 - 59	233	20,857,271	30 - 59	1	39,800	30 - 59	0	0	30 - 59	0	0	30 - 59	234	20,897,071
60 - 89	125	11,530,131	60 - 89	5	277,621	60 - 89	0	0	60 - 89	0	0	60 - 89	130	11,807,752
90 - 179	200	21,132,125	90 - 179	12	652,302	90 - 179	2	149,928	90 - 179	3	94,600	90 - 179	217	22,028,955
180 - 269	0	0	180 - 269	0	0	180 - 269	0	0	180 - 269	0	0	180 - 269	0	0
270 - 359	0	0	270 - 359	0	0	270 - 359	0	0	270 - 359	0	0	270 - 359	0	0
360+	0	0	360+	0	0	360+	0	0	360+	0	0	360+	0	0
	558	53,519,527		20	1,142,539		2	149,928		3	94,600		583	54,906,594
Days	Count	Scheduled Balance	Days	Count	Scheduled Balance	Days	Count	Scheduled Balance	Days	Count	Scheduled Balance	Days	Count	Scheduled Balance
30 - 59	1.722%	2.527%	1 - 29	0.015%	0.021%	1 - 29	0.000%	0.000%	1 - 29	0.000%	0.000%	1 - 29	0.015%	0.021%
60 - 89	0.924%	1.397%	30 - 59	0.007%	0.005%	30 - 59	0.000%	0.000%	30 - 59	0.000%	0.000%	30 - 59	1.729%	2.532%
90 - 179	1.478%	2.561%	60 - 89	0.037%	0.034%	60 - 89	0.000%	0.000%	60 - 89	0.000%	0.000%	60 - 89	0.961%	1.431%
180 - 269	0.000%	0.000%	90 - 179	0.089%	0.079%	90 - 179	0.015%	0.018%	90 - 179	0.022%	0.011%	90 - 179	1.604%	2.669%
270 - 359	0.000%	0.000%	180 - 269	0.000%	0.000%	180 - 269	0.000%	0.000%	180 - 269	0.000%	0.000%	180 - 269	0.000%	0.000%
360+	0.000%	0.000%	270 - 359	0.000%	0.000%	270 - 359	0.000%	0.000%	270 - 359	0.000%	0.000%	270 - 359	0.000%	0.000%
	4.124%	6.485%	360+	0.000%	0.000%	360+	0.000%	0.000%	360+	0.000%	0.000%	360+	0.000%	0.000%
				0.148%	0.138%		0.015%	0.018%		0.022%	0.011%		4.309%	6.653%

Note: Beginning with the remittance report of 11/15/07 forward, the delinquency buckets above do not include Bankruptcies, Foreclosures and REOs.



COUNTRYWIDE REVOLVING HOME EQUITY LOAN TRUST NOTES
SERIES 2007-B

Foreclosure Loan Details

<u>Loan ID</u>	<u>Status</u>	<u>Current Balance</u>	<u>Current Note Rate</u>	<u>Original LTV</u>	<u>State</u>	<u>Property Type</u>	<u>Lien Status</u>
<u>Group I</u>							
164722332	New	49,928.29	8.000	69.52%	WA	Low-Rise Condo	Second
159233429	New	100,000.00	8.500	67.15%	AZ	PUD	Second
New Total		149,928.29					



COUNTRYWIDE REVOLVING HOME EQUITY LOAN TRUST NOTES
SERIES 2007-B

REO Loan Details

<u>Loan ID</u>	<u>Status</u>	<u>Current Balance</u>	<u>Current Note Rate</u>	<u>Original LTV</u>	<u>State</u>	<u>Property Type</u>	<u>Lien Status</u>
<u>Group I</u>							
158293797	New	34,600.00	14.375	100.00%	MI	Single Family	Second
157922021	New	36,000.00	9.750	100.00%	CO	Single Family	Second
New Total		70,600.00					
157405714	Existing	24,000.00	15.250	100.00%	MI	Single Family	Second
Exist Total		24,000.00					
Total		94,600.00					



COUNTRYWIDE REVOLVING HOME EQUITY LOAN TRUST NOTES
SERIES 2007-B

Bankruptcy Loan Details

<u>Loan ID</u>	<u>Status</u>	<u>Current Balance</u>	<u>Current Note Rate</u>	<u>Original LTV</u>	<u>State</u>	<u>Property Type</u>	<u>Lien Status</u>
<u>Group I</u>							
157843911	New	63,500.00	10.000	90.00%	GA	Single Family	Second
157578844	New	25,780.00	12.250	100.00%	NC	Single Family	Second
114787157	New	114,866.75	10.875	94.52%	CA	PUD	Second
9826657	New	93,750.00	11.500	95.00%	SC	Low-Rise Condo	Second
136618757	New	59,874.67	11.750	81.46%	TN	Single Family	Second
5488458	New	100,000.00	10.250	90.00%	MS	Single Family	Second
164490785	New	21,800.00	10.000	87.79%	CA	Single Family	Second
163940679	New	39,800.32	8.750	79.95%	MN	Single Family	Second
<u>New Total</u>		<u>519,371.74</u>					
164442163	Existing	37,500.00	8.750	95.00%	ID	PUD	Second
163805532	Existing	18,947.00	12.125	89.83%	TX	Single Family	Second
159155898	Existing	66,968.35	11.250	100.00%	IL	Low-Rise Condo	Second
158807210	Existing	70,000.00	10.750	90.00%	FL	Single Family	Second
158503034	Existing	49,196.27	11.750	100.00%	AZ	PUD	Second
158404351	Existing	69,000.00	8.750	100.00%	PA	PUD	Second
158127534	Existing	21,764.42	9.250	90.00%	FL	Low-Rise Condo	Second
158109565	Existing	123,619.88	9.750	99.64%	CO	Single Family	Second
157783273	Existing	28,932.59	10.625	90.00%	FL	Single Family	Second
157690411	Existing	8,490.00	11.250	90.00%	PA	Single Family	Second
157103962	Existing	100,438.29	11.000	89.97%	WA	Single Family	Second
131435603	Existing	28,310.68	13.375	99.10%	MD	Single Family	Second
<u>Exist Total</u>		<u>623,167.48</u>					
<u>Total</u>		<u>1,142,539.22</u>					