

**Merrill Lynch Mortgage Investors Trust  
 Mortgage Loan Asset-Backed Certificates  
 Series 2007-SD1**

**Distribution Date: 25-Jun-07**

**ABN AMRO Acct : 724801.1**

<b>Payment Date:</b> 25-Jun-07	<b>Content:</b>	<b>Pages</b>	<b>Contact Information:</b>
<b>Prior Payment:</b> N/A	Statement to Certificate Holders	2	Analyst: Dennis Yoon 714.259.6209 dennis.yoon@abnamro.com
<b>Next Payment:</b> 25-Jul-07	Statement to Certificate Holders (Factors)	3	Administrator: Robert Waddell 312.904.6257 robert.waddell@abnamro.com
<b>Record Date:</b> 11-Jun-07	Pool/Non-Pool Funds Cash Reconciliation	4	LaSalle Website: <a href="http://www.etrustee.net">www.etrustee.net</a>
<b>Distribution Count:</b> 1	Cash Reconciliation Summary	5	
<b>Closing Date:</b> 11-Jun-07	Pool Detail and Performance Indicators	6	<b>Outside Parties To The Transaction</b>
<b>First Pay. Date:</b> 25-Jun-07	Bond Interest Reconciliation Part I	7	Depositor: Merrill Lynch Mortgage Investors, Inc.
<b>Rated Final Payment Date:</b> 25-Feb-37	Bond Interest Reconciliation Part II	8	Underwriter: Merrill Lynch & Company
<b>Determination Date:</b> 15-Jun-07	Bond Principal Reconciliation	9	Master Servicer: Wilshire Credit Corporation
<b>Delinq Method:</b> OTS	Rating Information	10	Rating Agency: Fitch/Standard & Poor's Rating Services
	15 Month Loan Status Summary Part I	11-13	
	15 Month Loan Status Summary Part II	14-16	
	15 Month Historical Payoff Summary	17-18	
	Prepayment Premium Loan Detail	19	
	Prepayment Summary	20	
	Mortgage Loan Characteristics Part I	21	
	Mortgage Loan Characteristics Part II	22-24	
	Geographic Concentration	25	
	Current Period Realized Loss Detail	26	
	Historical Realized Loss Summary	27	
	Realized Loss Summary	28	
	Servicemembers Civil Relief Act	29	
	Material Breaches Detail	30	
	Modified Loan Detail	31	
	Collateral Asset Changes	32	
	Historical Collateral Level REO Report	33	
	Substitution Detail History	34	
	Substitution Detail History Summary	35	

**Merrill Lynch Mortgage Investors Trust  
Mortgage Loan Asset-Backed Certificates  
Series 2007-SD1**

***Distribution Date: 25-Jun-07  
Bond Payments***

Class	CUSIP	Original Face Value <sup>(1)</sup>	Beginning Certificate Balance	Principal Payment	Principal Adjustment or Loss	Deferred Interest	Ending Certificate Balance	Interest Payment <sup>(2)</sup>	Interest Adjustment	Pass-Through Rate
A	590232AA2	246,297,000.00	246,297,000.00	2,539,399.10	0.00	0.00	243,757,600.90	552,663.10	0.00	5.7700000000%
M-1	590232AB0	41,752,000.00	41,752,000.00	0.00	0.00	0.00	41,752,000.00	100,181.60	0.00	6.1700000000%
M-2	590232AC8	21,833,000.00	21,833,000.00	0.00	0.00	0.00	21,833,000.00	66,396.58	0.00	7.8200000000%
M-3	590232AD6	19,344,000.00	19,344,000.00	0.00	0.00	0.00	19,344,000.00	120,900.00	0.00	7.5000000000%
B	590232AE4/U5626AAA5	25,089,000.00	25,089,000.00	0.00	0.00	0.00	25,089,000.00	156,806.25	0.00	7.5000000000%
C	590232AG9	383,044,109.65 <b>N</b>	383,044,109.65	0.00	0.00	0.00	380,503,908.90	1,954,425.31	358,004.96	N/A
P	590232AF1	0.00	0.00	0.00	0.00	0.00	0.00	19,256.22	19,256.22	N/A
R	590232AH7	100.00	100.00	100.00	0.00	0.00	0.00	0.22	0.00	5.7700000000%
Total		354,315,100.00	354,315,100.00	2,539,499.10	0.00	0.00	351,775,600.90	2,970,629.28	377,261.18	
Total P&I Payment								5,510,128.38		

<sup>(1)</sup> N denotes notional balance not included in total <sup>(2)</sup> Accrued Interest plus/minus Interest Adjustment minus Deferred Interest equals Interest Payment



**Merrill Lynch Mortgage Investors Trust  
Mortgage Loan Asset-Backed Certificates  
Series 2007-SD1**

***Distribution Date: 25-Jun-07***  
***Statement to Certificate Holders (FACTORS)***  
***Bond Payments***

Class	CUSIP	Original Face Value	Beginning Certificate Balance *	Principal Payment *	Principal Adjustment or Loss	Deferred Interest *	Ending Certificate Balance *	Interest Payment *	Interest Adjustment*	Next Rate **
A	590232AA2	246,297,000.00	1000.000000000	10.310312752	0.000000000	0.000000000	989.689687248	2.243888882	0.000000000	5.77000000%
M-1	590232AB0	41,752,000.00	1000.000000000	0.000000000	0.000000000	0.000000000	1000.000000000	2.399444338	0.000000000	6.17000000%
M-2	590232AC8	21,833,000.00	1000.000000000	0.000000000	0.000000000	0.000000000	1000.000000000	3.041111162	0.000000000	7.82000000%
M-3	590232AD6	19,344,000.00	1000.000000000	0.000000000	0.000000000	0.000000000	1000.000000000	6.250000000	0.000000000	7.50000000%
B	590232AE4/U5626AAA5	25,089,000.00	1000.000000000	0.000000000	0.000000000	0.000000000	1000.000000000	6.250000000	0.000000000	7.50000000%
C	590232AG9	383,044,109.65 N	1000.000000000	0.000000000	0.000000000	0.000000000	993.368385818	5.102350515	0.934631159	N/A
P	590232AF1	0.00	0.000000000	0.000000000	0.000000000	0.000000000	0.000000000	0.000000000	0.000000000	N/A
R	590232AH7	100.00	1000.000000000	1000.000000000	0.000000000	0.000000000	0.000000000	2.200000000	0.000000000	N/A

\* Per \$1,000 of Original Face Value \*\* Estimated



**Merrill Lynch Mortgage Investors Trust  
Mortgage Loan Asset-Backed Certificates  
Series 2007-SD1**

***Distribution Date: 25-Jun-07  
Cash Reconciliation Summary***

Pool Source of Funds		Non-Pool Source of Funds	
Interest Summary		Arrearages	
<b>Interest Summary</b>		<b>Arrearages</b>	
Scheduled Interest	2,752,272.32	Arrearage Collections	362,268.96
Fees	159,605.87	Distribution to Certificates	362,268.96
<b>Remittance Interest</b>	<b>2,592,666.45</b>	<b>Corridor Contract Payment</b>	<b>0.00</b>
<b>Other Interest Proceeds/Shortfalls</b>			
Prepayment Penalties	19,256.22		
Other Interest Loss	0.00		
Other Interest Proceeds	0.00		
Non-advancing Interest	(4,264.00)		
Non-Supported Interest Shortfall	0.00		
Relief Act Shortfall	0.00		
Modification Shortfall	0.00		
Other Interest Proceeds/Shortfalls	14,992.22		
<b>Interest Adjusted</b>	<b>2,607,658.67</b>		
<b>Fee Summary</b>			
Total Servicing Fees	159,605.87		
Total Trustee Fees	0.00		
LPMI Fees	0.00		
Credit Manager's Fees	0.00		
Unpaid Serv Fees (Charged-off Loans)	0.00		
Misc. Fees / Trust Expense	0.00		
Insurance Premium	0.00		
<b>Total Fees</b>	<b>159,605.87</b>		
<b>Advances (Principal &amp; Interest)</b>			
Prior Month's Outstanding Advances	N/A		
Current Advances	2,660,392.81		
Reimbursement of Prior Advances	N/A		
Outstanding Advances	2,660,392.81	<b>P&amp;I Due Certificate Holders</b>	<b>5,510,128.38</b>

P&I Advances as of the end of the Due Period do not reflect the amount of advances remitted by the Servicer on the Servicer Remittance Date due to additional proceeds received between the end of the Due Period and the Servicer Remittance Date and netted from the P&I Advances stated as of the end of the Due Period.



**Merrill Lynch Mortgage Investors Trust  
Mortgage Loan Asset-Backed Certificates  
Series 2007-SD1**

***Distribution Date: 25-Jun-07  
Cash Reconciliation Summary Group I***

	Fixed	ARM	Total
<b>Interest Summary</b>			
Scheduled Interest	818,644.14	1,933,628.18	2,752,272.32
Fees	44,422.59	115,183.28	159,605.87
Remittance Interest	774,221.55	1,818,444.90	2,592,666.45
<b>Other Interest Proceeds/Shortfalls</b>			
Prepayment Penalties	1,117.60	18,138.62	19,256.22
Other Interest Loss	0.00	0.00	0.00
Other Interest Proceeds	0.00	0.00	0.00
Non-advancing Interest	(673.00)	(3,591.00)	(4,264.00)
Net PPIS/Relief Act Shortfall	0.00	0.00	0.00
Modification Shortfall	0.00	0.00	0.00
Other Interest Proceeds/Shortfalls	444.60	14,547.62	14,992.22
<b>Interest Adjusted</b>	<b>774,666.15</b>	<b>1,832,992.52</b>	<b>2,607,658.67</b>
<b>Principal Summary</b>			
Scheduled Principal Distribution	81,633.75	98,253.05	179,886.80
Curtailments	11,733.51	7,270.97	19,004.48
Prepayments in Full	373,182.08	1,968,127.39	2,341,309.47
Liquidation Proceeds	0.00	0.00	0.00
Repurchase Proceeds	0.00	0.00	0.00
Other Principal Proceeds	0.00	0.00	0.00
Less Mod Losses	0.00	0.00	0.00
Remittance Principal	466,549.34	2,073,651.41	2,540,200.75
<b>Fee Summary</b>			
Total Servicing Fees	44,422.59	115,183.28	159,605.87
Total Trustee Fees	0.00	0.00	0.00
LPMI Fees	0.00	0.00	0.00
Misc. Fees	0.00	0.00	0.00
Total Fees	44,422.59	115,183.28	159,605.87
<b>Beginning Principal Balance</b>	<b>106,606,706.19</b>	<b>276,437,403.46</b>	<b>383,044,109.65</b>
<b>Ending Principal Balance</b>	<b>106,140,156.85</b>	<b>274,363,752.05</b>	<b>380,503,908.90</b>



**Merrill Lynch Mortgage Investors Trust  
Mortgage Loan Asset-Backed Certificates  
Series 2007-SD1**

**Distribution Date: 25-Jun-07  
Pool Detail and Performance Indicators Total (All Loans)**

Pool Detail				Performance Indicators				Misc/Additional Information			
Pool Level Information				Factors Impacting Principal Payment Rules				WA Rates/Life			
Historical	Amount	Count		Delinquency Levels	Num	Den	%		Fixed	Adj	Overall
Cut-off Pool Balance	383,044,109.65	2,433		3 mo. Rolling Average	39,105,851	380,503,909	10.28%	WAC - Remit Current	8.72%	7.89%	8.12%
Cum Scheduled Principal	179,886.80			6 mo. Rolling Average	39,105,851	380,503,909	10.28%	WAC - Remit Original	8.72%	7.89%	8.12%
Cum Unscheduled Principal	2,360,313.95			12 mo. Rolling Average	39,105,851	380,503,909	10.28%	WAC - Current	9.21%	8.39%	8.62%
Cum Liquidations	0.00			Loss Levels	Amount	Count		WAC - Original	9.22%	8.39%	8.62%
Cum Repurchases	0.00			3 mo. Cum Loss	0.00	0		WAL - Current	294.88	348.65	333.65
				6 mo. Cum loss	0.00	0		WAL - Original	294.88	348.65	333.65
				12 mo. Cum Loss	0.00	0					
Current	Amount	Count	%								
Beginning Pool	383,044,109.65	2,433	100.00%					Current Index Rate			5.320000%
Scheduled Principal	179,886.80		0.05%	Triggers				Next Index Rate			5.320000%
Unscheduled Principal	2,360,313.95	9	0.62%								
Liquidations	0.00	0	0.00%	> Delinquency Trigger Event <sup>(2)</sup>			YES	Prepayment Charges			
Repurchases	0.00	0	0.00%	Delinquency Event Calc <sup>(1)</sup>	39,105,850.61	380,503,909	10.28%		Amount	Count	
Ending Pool	380,503,908.90	2,424	99.34%					Current	19,256.22		4
				> Loss Trigger Event? <sup>(3)</sup>			NO	Cumulative	19,256.22		4
				Cumulative Loss		0	0.00%				
Ending Actual Balance	380,793,025.61			> Overall Trigger Event?			NO				
Average Loan Balance	156,973.56										
				Pool Composition							
Current Loss Detail	Amount			Step Down Date				Properties	Balance	%Score	
Liquidation	0.00			Distribution Count	1			Cut-off LTV	334,407,246.44	87.30%	
Realized Loss	0.00			Required Percentage <sup>(4)</sup>	35.94%			Cash Out/Refinance	222,116,866.16	57.99%	
Realized Loss Adjustment	0.00			Step Down % <sup>(5)</sup>	28.60%			SFR	292,995,356.26	76.49%	
Net Liquidation	0.00			% of Required Percentage <sup>(6)</sup>	N/A			Owner Occupied	366,051,018.21	95.56%	
Credit Enhancement	Amount	%		> Step Down Date?			NO		Min	Max	W A
Original OC	28,729,009.65	7.50%		Extra Principal	0.00			FICO	379	806	585.04
Target OC	28,728,308.00	7.50%		Cumulative Extra Principal	0.00						
Beginning OC	28,729,009.65			OC Release	701.65						
Ending OC	28,728,308.00										
Most Senior Certificates	246,297,100.00										

**Legend:** (1) 60 Days+, REO, BK, F/C % (3) Condin: Cum Loss > specified thresholds (5) Defined Benchmark  
(2) (1) > (6) \* (4), then TRUE (4) (Ending Pool Bal - Most Senior Certs) / Ending Pool Bal (6) Defined Benchmark (Used in Delinq Event Calc)  
**Note:** Delinquency and Loss Event Triggers may be flagged as "Yes" prior to the Step Down Date on account of the percentage thresholds being breached.



**Merrill Lynch Mortgage Investors Trust  
Mortgage Loan Asset-Backed Certificates  
Series 2007-SD1**

***Distribution Date: 25-Jun-07  
Bond Interest Reconciliation***

-- Accrual --					----- Recovered -----							----- Outstanding -----		
Class	Method	Days	Opening Balance	Pass-Thru Rate	Accrual Certificate Interest	Total Interest Additions	Total Interest Deductions	Distributable Certificate Interest	Interest Payment Amount	Interest Carry- Forward Amount	Floating Rate Certificate Carry- Over	Interest Carry- Forward Amount	Floating Rate Certificate Carry- Over	Net Cap Rate in Effect Y/N
A	Act/360	14	246,297,000.00	5.770000000%	552,663.10	0.00	0.00	552,663.10	552,663.10	0.00	0.00	0.00	0.00	No
M-1	Act/360	14	41,752,000.00	6.170000000%	100,181.60	0.00	0.00	100,181.60	100,181.60	0.00	0.00	0.00	0.00	No
M-2	Act/360	14	21,833,000.00	7.820000000%	66,396.58	0.00	0.00	66,396.58	66,396.58	0.00	0.00	0.00	0.00	No
M-3	30/360	30	19,344,000.00	7.500000000%	120,900.00	0.00	0.00	120,900.00	120,900.00	0.00	0.00	0.00	0.00	No
B	30/360	30	25,089,000.00	7.500000000%	156,806.25	0.00	0.00	156,806.25	156,806.25	0.00	0.00	0.00	0.00	No
C			383,044,109.65	N/A	1,596,420.35	362,268.96	0.00	1,954,425.31	1,954,425.31	0.00	0.00	0.00	0.00	N/A
P			0.00	N/A	0.00	19,256.22	0.00	19,256.22	19,256.22	0.00	0.00	0.00	0.00	N/A
R	Act/360	14	100.00	5.770000000%	0.22	0.00	0.00	0.22	0.22	0.00	0.00	0.00	0.00	No
Total			354,315,100.00		2,593,368.10	381,525.18	0.00	2,970,629.28	2,970,629.28	0.00	0.00	0.00	0.00	



**Merrill Lynch Mortgage Investors Trust  
Mortgage Loan Asset-Backed Certificates  
Series 2007-SD1**

***Distribution Date: 25-Jun-07  
Bond Interest Reconciliation - Part II***

				----- REMIC -----		----- Non-REMIC -----				----- Deductions -----			
Class	Record Date	Prior Interest Due Date	Current Interest Due Date	Accrual Certificate Interest	Interest Carry-Forward	Supplemental Interest Trust	Payments From Cap Contracts	Prepayment Premiums	Floating Rate Certificate Carry-Over	Other Interest Proceeds <sup>(1)</sup>	Non-Supported Interest Shortfall	Interest Carry-Forward <sup>(2)</sup>	Floating Rate Certificate Carry-Over
A	11-Jun-07	11-Jun-07	25-Jun-07	552,663.10	0.00	0.00	0.00	0.00	0.00	0.00	0.00	0.00	0.00
M-1	11-Jun-07	11-Jun-07	25-Jun-07	100,181.60	0.00	0.00	0.00	0.00	0.00	0.00	0.00	0.00	0.00
M-2	11-Jun-07	11-Jun-07	25-Jun-07	66,396.58	0.00	0.00	0.00	0.00	0.00	0.00	0.00	0.00	0.00
M-3	11-Jun-07	1-May-07	1-Jun-07	120,900.00	0.00	0.00	0.00	0.00	0.00	0.00	0.00	0.00	0.00
B	11-Jun-07	1-May-07	1-Jun-07	156,806.25	0.00	0.00	0.00	0.00	0.00	0.00	0.00	0.00	0.00
C	11-Jun-07	1-May-07	1-Jun-07	1,596,420.35	0.00	0.00	0.00	0.00	0.00	362,268.96	0.00	0.00	0.00
P	11-Jun-07	1-May-07	1-Jun-07	0.00	0.00	0.00	0.00	19,256.22	0.00	0.00	0.00	0.00	0.00
R	11-Jun-07	11-Jun-07	25-Jun-07	0.22	0.00	0.00	0.00	0.00	0.00	0.00	0.00	0.00	0.00
Total				2,593,368.10	0.00	0.00	0.00	19,256.22	0.00	362,268.96	0.00	0.00	0.00

<sup>(1)</sup> Other Interest Proceeds are additional interest amounts specifically allocated to the bond(s) and used in determining the bonds Distributable Interest.

<sup>(2)</sup> Interest Carry-Forward Shortfall is unpaid interest with interest thereon.



**Merrill Lynch Mortgage Investors Trust  
Mortgage Loan Asset-Backed Certificates  
Series 2007-SD1**

***Distribution Date: 25-Jun-07  
Bond Principal Reconciliation***

----- L o s s e s -----												- Credit Support -	
Class	Original Class Balance	Beginning Class Balance	Scheduled Principal Payment	Unscheduled Principal Payment	Extra Principal Payment	Prior Loss Reimburs.	Current Losses	Cumulative Losses	Interest on Losses	Ending Class Balance	Rated Final Maturity	Original	Current
A	246,297,000.00	246,297,000.00	179,786.80	2,359,612.30	0.00	0.00	0.00	0.00	0.00	243,757,600.90	25-Feb-37	35.70%	35.94%
M-1	41,752,000.00	41,752,000.00	0.00	0.00	0.00	0.00	0.00	0.00	0.00	41,752,000.00	25-Feb-37	24.80%	24.97%
M-2	21,833,000.00	21,833,000.00	0.00	0.00	0.00	0.00	0.00	0.00	0.00	21,833,000.00	25-Feb-37	19.10%	19.23%
M-3	19,344,000.00	19,344,000.00	0.00	0.00	0.00	0.00	0.00	0.00	0.00	19,344,000.00	25-Feb-37	14.05%	14.14%
B	25,089,000.00	25,089,000.00	0.00	0.00	0.00	0.00	0.00	0.00	0.00	25,089,000.00	25-Feb-37	7.50%	7.55%
C	383,044,109.65	383,044,109.65	0.00	0.00	0.00	0.00	0.00	0.00	0.00	380,503,908.90	25-Feb-37	N/A	N/A
P	0.00	0.00	0.00	0.00	0.00	0.00	0.00	0.00	0.00	0.00	25-Feb-37	N/A	N/A
R	100.00	100.00	100.00	0.00	0.00	0.00	0.00	0.00	0.00	0.00	25-Feb-37	35.70%	N/A
Total	354,315,100.00	354,315,100.00	179,886.80	2,359,612.30	0.00	0.00	0.00	0.00	0.00	351,775,600.90			



**Merrill Lynch Mortgage Investors Trust  
Mortgage Loan Asset-Backed Certificates  
Series 2007-SD1**

***Distribution Date: 25-Jun-07  
Ratings Information***

Class	CUSIP	----- Original Ratings -----				----- Ratings Change / Change Date <sup>(1)</sup> -----			
		Fitch	Moody's	DBRS	S&P	Fitch	Moody's	DBRS	S&P
A	590232AA2	AAA	NR	NR	AAA				
M-1	590232AB0	AA	NR	NR	AA				
M-2	590232AC8	A	NR	NR	A				
M-3	590232AD6	BBB	NR	NR	BBB				
B	590232AE4	BB	NR	NR	BB				
C	590232AG9	NR	NR	NR	NR				
P	590232AF1	NR	NR	NR	NR				
R	590232AH7	AAA	NR	NR	AAA				

NR - Designates that the class was not rated by the rating agency.

<sup>(1)</sup> Changed ratings provided on this report are based on information provided by the applicable rating agency via electronic transmission. It shall be understood that this transmission will generally have been provided to LaSalle within 30 days of the payment date listed on this statement. Because ratings may have changed during the 30 day window, or may not be being provided by the rating agency in an electronic format and therefore not being updated on this report, LaSalle recommends that investors obtain current rating information directly from the rating agency.



**Merrill Lynch Mortgage Investors Trust  
Mortgage Loan Asset-Backed Certificates  
Series 2007-SD1**

***Distribution Date: 25-Jun-07***

***Asset-Backed Facts ~ 15 Month Historical Loan Status Summary Part I (as of Cut-Off)***

Distribution Date	Current		Delinq 1 Month		Delinq 2 Months		Delinq 3+ Months		Bankruptcy		Foreclosure		REO	
	Count	Balance	Count	Balance	Count	Balance	Count	Balance	Count	Balance	Count	Balance	Count	Balance
<b><i>Total (All Loans)</i></b>														
25-Jun-07	1,877	295,711,531	260	45,686,527	95	15,588,049	57	8,670,514	111	10,049,850	24	4,797,438	0	0

<b><i>Total (All Loans)</i></b>														
25-Jun-07	77.43%	77.72%	10.73%	12.01%	3.92%	4.10%	2.35%	2.28%	4.58%	2.64%	0.99%	1.26%	0.00%	0.00%

Delinquency Balances are Exclusive of REO, Foreclosures and Bankruptcies.



**Merrill Lynch Mortgage Investors Trust  
Mortgage Loan Asset-Backed Certificates  
Series 2007-SD1**

***Distribution Date: 25-Jun-07***

***Asset-Backed Facts ~ 15 Month Historical Loan Status Summary Part I (as of Cut-Off)***

Distribution Date	Current		Delinq 1 Month		Delinq 2 Months		Delinq 3+ Months		Bankruptcy		Foreclosure		REO	
	Count	Balance	Count	Balance	Count	Balance	Count	Balance	Count	Balance	Count	Balance	Count	Balance
<b><i>Group I - Fixed</i></b>														
25-Jun-07	919	87,320,708	105	9,513,781	32	3,445,655	16	1,039,225	71	4,392,234	2	428,553	0	0

<b><i>Group I - Fixed</i></b>														
25-Jun-07	80.26%	82.27%	9.17%	8.96%	2.79%	3.25%	1.40%	0.98%	6.20%	4.14%	0.17%	0.40%	0.00%	0.00%

Delinquency Balances are Exclusive of REO, Foreclosures and Bankruptcies.



**Merrill Lynch Mortgage Investors Trust  
Mortgage Loan Asset-Backed Certificates  
Series 2007-SD1**

***Distribution Date: 25-Jun-07***

***Asset-Backed Facts ~ 15 Month Historical Loan Status Summary Part I (as of Cut-Off)***

Distribution Date	Current		Delinq 1 Month		Delinq 2 Months		Delinq 3+ Months		Bankruptcy		Foreclosure		REO	
	Count	Balance	Count	Balance	Count	Balance	Count	Balance	Count	Balance	Count	Balance	Count	Balance
<b><i>Group I - ARM</i></b>														
25-Jun-07	958	208,390,823	155	36,172,746	63	12,142,394	41	7,631,289	40	5,657,615	22	4,368,885	0	0

<b><i>Group I - ARM</i></b>														
25-Jun-07	74.90%	75.95%	12.12%	13.18%	4.93%	4.43%	3.21%	2.78%	3.13%	2.06%	1.72%	1.59%	0.00%	0.00%

Delinquency Balances are Exclusive of REO, Foreclosures and Bankruptcies.



**Merrill Lynch Mortgage Investors Trust  
Mortgage Loan Asset-Backed Certificates  
Series 2007-SD1**

***Distribution Date: 25-Jun-07***

***Asset-Backed Facts ~ 15 Month Historical Loan Status Summary Part II (as of Cut-Off)***

Distribution Date	----- In Foreclosure and Delinquent -----								----- In REO and Delinquent -----								----- In Bankruptcy and Delinquent -----							
	Current		31-60 Days		61-90 Days		90 + Days		Current		31-60 Days		61-90 Days		90 + Days		Current		31-60 Days		61-90 Days		90 + Days	
	#	Balance	#	Balance	#	Balance	#	Balance	#	Balance	#	Balance	#	Balance	#	Balance	#	Balance	#	Balance	#	Balance	#	Balance
<b><i>Total (All Loans)</i></b>																								
25-Jun-07	0	0	4	981,267	1	113,483	19	3,702,688	0	0	0	0	0	0	0	0	55	4,207,512	11	931,110	9	475,695	36	4,435,534

<b><i>Total (All Loans)</i></b>																								
25-Jun-07	0.00%	0.00%	0.17%	0.26%	0.04%	0.03%	0.78%	0.97%	0.00%	0.00%	0.00%	0.00%	0.00%	0.00%	0.00%	0.00%	2.27%	1.11%	0.45%	0.24%	0.37%	0.13%	1.49%	1.17%



Merrill Lynch Mortgage Investors Trust  
Mortgage Loan Asset-Backed Certificates  
Series 2007-SD1

**Distribution Date: 25-Jun-07**

**Asset-Backed Facts ~ 15 Month Historical Loan Status Summary Part II (as of Cut-Off)**

Distribution Date	----- In Foreclosure and Delinquent -----								----- In REO and Delinquent -----								----- In Bankruptcy and Delinquent -----							
	Current		31-60 Days		61-90 Days		90 + Days		Current		31-60 Days		61-90 Days		90 + Days		Current		31-60 Days		61-90 Days		90 + Days	
	#	Balance	#	Balance	#	Balance	#	Balance	#	Balance	#	Balance	#	Balance	#	Balance	#	Balance	#	Balance	#	Balance	#	Balance
<b>Group I - Fixed</b>																								
25-Jun-07	0	0	0	0	0	0	2	428,553	0	0	0	0	0	0	0	0	48	2,837,641	5	190,759	5	103,573	13	1,260,261

<b>Group I - Fixed</b>																								
25-Jun-07	0.00%	0.00%	0.00%	0.00%	0.00%	0.00%	0.17%	0.40%	0.00%	0.00%	0.00%	0.00%	0.00%	0.00%	0.00%	0.00%	4.19%	2.67%	0.44%	0.18%	0.44%	0.10%	1.14%	1.19%



Merrill Lynch Mortgage Investors Trust  
Mortgage Loan Asset-Backed Certificates  
Series 2007-SD1

**Distribution Date: 25-Jun-07**

**Asset-Backed Facts ~ 15 Month Historical Loan Status Summary Part II (as of Cut-Off)**

Distribution Date	----- In Foreclosure and Delinquent -----								----- In REO and Delinquent -----								----- In Bankruptcy and Delinquent -----							
	Current		31-60 Days		61-90 Days		90 + Days		Current		31-60 Days		61-90 Days		90 + Days		Current		31-60 Days		61-90 Days		90 + Days	
	#	Balance	#	Balance	#	Balance	#	Balance	#	Balance	#	Balance	#	Balance	#	Balance	#	Balance	#	Balance	#	Balance	#	Balance
<b>Group I - ARM</b>																								
25-Jun-07	0	0	4	981,267	1	113,483	17	3,274,135	0	0	0	0	0	0	0	0	7	1,369,870	6	740,351	4	372,122	23	3,175,272

<b>Group I - ARM</b>																								
25-Jun-07	0.00%	0.00%	0.31%	0.36%	0.08%	0.04%	1.33%	1.19%	0.00%	0.00%	0.00%	0.00%	0.00%	0.00%	0.00%	0.00%	0.55%	0.50%	0.47%	0.27%	0.31%	0.14%	1.80%	1.16%



**Merrill Lynch Mortgage Investors Trust  
Mortgage Loan Asset-Backed Certificates  
Series 2007-SD1**

***Distribution Date: 25-Jun-07  
Asset-Backed Facts ~ 15 Month Historical Payoff/Loss Summary***

Distribution Date	Ending Pool		Payoffs		Insurance	Substitution	Liquidation	Realized Losses		Remaining Term	Curr Weighted Avg.	
	#	Balance	#	Balance	Proceeds	Proceeds	Proceeds	#	Amount	Life	Coupon	Remit
<b><i>Total (All Loans)</i></b>												
25-Jun-07	2,424	380,503,909	9	2,341,309	0.00	0.00	0.00	0	0	334	8.62%	8.12%

<b><i>Group I - Fixed</i></b>												
25-Jun-07	1,145	106,140,157	2	373,182	0.00	0.00	0.00	0	0	295	9.21%	8.71%



**Merrill Lynch Mortgage Investors Trust  
Mortgage Loan Asset-Backed Certificates  
Series 2007-SD1**

***Distribution Date: 25-Jun-07  
Asset-Backed Facts ~ 15 Month Historical Payoff/Loss Summary***

Distribution Date	Ending Pool		Payoffs		Insurance	Substitution	Liquidation	Realized Losses		Remaining Term	Curr Weighted Avg.	
	#	Balance	#	Balance	Proceeds	Proceeds	Proceeds	#	Amount	Life	Coupon	Remit
Group I - ARM												
25-Jun-07	1,279	274,363,752	7	1,968,127	0.00	0.00	0.00	0	0	349	8.39%	7.89%



**Merrill Lynch Mortgage Investors Trust**  
**Mortgage Loan Asset-Backed Certificates**  
**Series 2007-SD1**

***Distribution Date: 25-Jun-07***  
***Prepayment Premium Loan Detail for Current Period***

Disclosure Control #	Original Principal Balance	Beginning Principal Balance	Payoff Amount	Current Gross Rate	Prepayment Premium
1324	200,000.00	198,987.99	198,987.99	7.05%	9,949.40
1543	135,000.00	134,835.36	134,835.36	6.25%	4,045.06
1893	29,000.00	28,843.25	28,843.25	9.70%	1,117.60
2003	415,000.00	414,416.47	414,416.47	7.79%	4,144.16
Current Total	779,000.00	777,083.07	777,083.07		19,256.22
Cumulative Total					

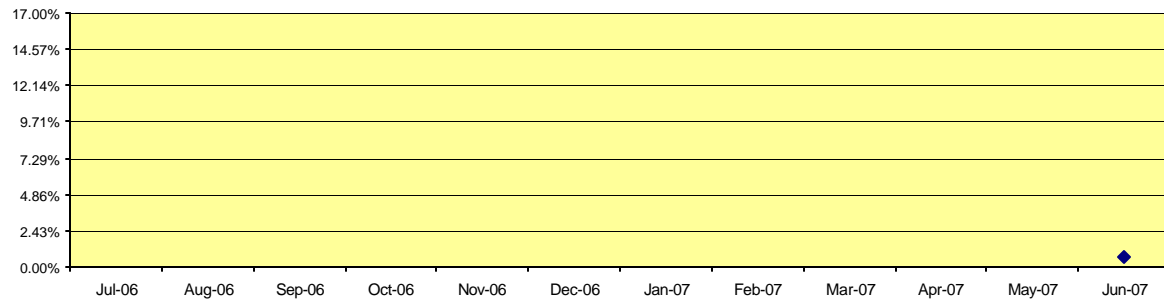
**Merrill Lynch Mortgage Investors Trust  
Mortgage Loan Asset-Backed Certificates  
Series 2007-SD1**

***Distribution Date: 25-Jun-07  
Prepayment Summary***

**SMM (Single Monthly Mortality)**

**Total**

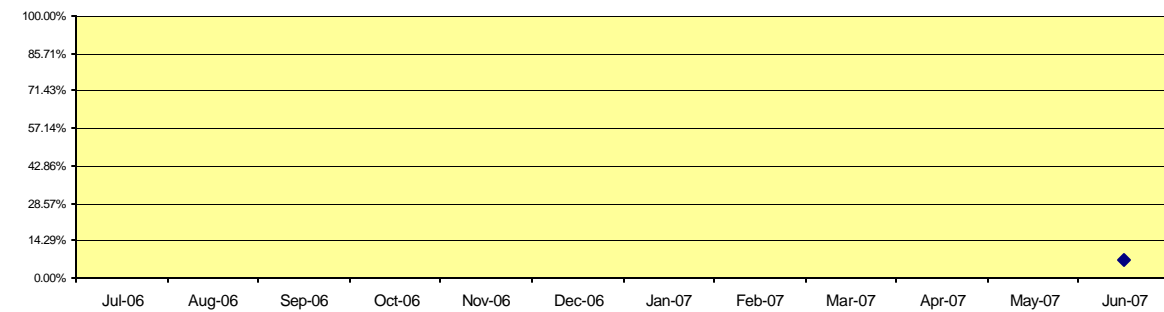
Current Period	0.62%
3-Month Average	0.62%
6-Month Average	0.62%
12-Month Average	0.62%
Average Since Cut-Off	0.62%



**CPR (Conditional Prepayment Rate)**

**Total**

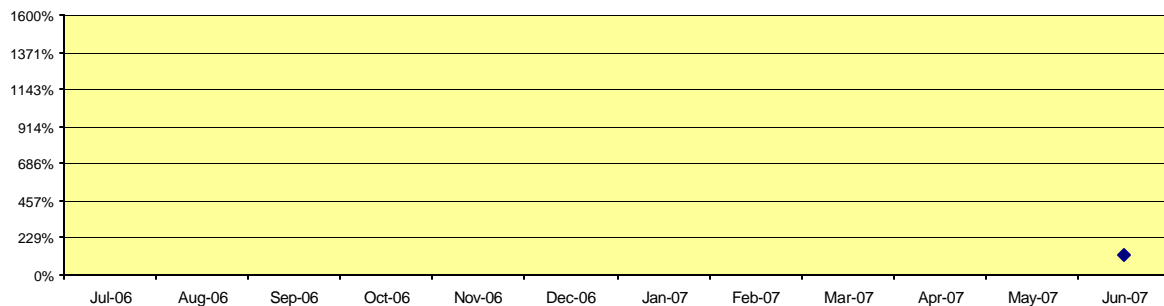
Current Period	7.15%
3-Month Average	7.15%
6-Month Average	7.15%
12-Month Average	7.15%
Average Since Cut-Off	7.15%



**PSA (Public Securities Association)**

**Total**

Current Period	119%
3-Month Average	119%
6-Month Average	119%
12-Month Average	119%
Average Since Cut-Off	119%



SMM	Single Monthly Mortality	(Partial and Full Prepayments + Repurchases + Curtailments + Liquidations + Other Prin Proceeds) / (Beginning Collateral Bal - Scheduled Prin)
CPR	Conditional Prepayment Rate	$1 - (1 - \text{SMM})^{12}$
PSA	Public Securities Association	$100 * \text{CPR} / (0.2 * \text{MIN}(30, \text{WAS}))$
WAS	Weighted Average Seasoning	$(\text{Original Term} - \text{Remaining Term}) * (\text{Current Scheduled Balance} / \text{Deal Scheduled Principal Balance})$

**Merrill Lynch Mortgage Investors Trust  
Mortgage Loan Asset-Backed Certificates  
Series 2007-SD1**

***Distribution Date: 25-Jun-07  
Mortgage Loan Characteristics Part I***

**Distribution by Current Ending Principal Balance**

Min	Max	Count	% of Total	Balance	% of Total
10,000	to 31,000	244	10.07%	5,593,488	1.47%
31,000	to 47,000	196	8.09%	7,587,148	1.99%
47,000	to 63,000	246	10.15%	13,480,552	3.54%
63,000	to 79,000	194	8.00%	13,720,645	3.61%
79,000	to 95,000	185	7.63%	16,036,039	4.21%
95,000	to 111,000	151	6.23%	15,579,281	4.09%
111,000	to 157,000	362	14.93%	47,766,537	12.55%
157,000	to 203,000	228	9.41%	40,747,344	10.71%
203,000	to 249,000	164	6.77%	36,705,742	9.65%
249,000	to 295,000	114	4.70%	30,907,939	8.12%
295,000	to 340,000	99	4.08%	31,541,347	8.29%
340,000	to 1,203,000	241	9.94%	120,837,848	31.76%
		2,424	100.00%	380,503,909	100.00%

**Distribution by Cut-off Principal Balance**

Min	Max	Count	% of Total	Balance	% of Total
10,000	to 31,000	245	10.07%	5,637,731	1.47%
31,000	to 47,000	194	7.97%	7,500,047	1.96%
47,000	to 63,000	248	10.19%	13,587,392	3.55%
63,000	to 79,000	194	7.97%	13,729,895	3.58%
79,000	to 95,000	184	7.56%	15,950,587	4.16%
95,000	to 111,000	152	6.25%	15,684,963	4.09%
111,000	to 157,000	363	14.92%	47,927,875	12.51%
157,000	to 203,000	231	9.49%	41,345,479	10.79%
203,000	to 249,000	164	6.74%	36,723,606	9.59%
249,000	to 295,000	116	4.77%	31,509,876	8.23%
295,000	to 342,000	98	4.03%	31,258,930	8.16%
342,000	to 1,203,000	244	10.03%	122,187,728	31.90%
		2,433	100.00%	383,044,110	100.00%

**Distribution by Current Mortgage Rate**

Min	Max	Count	% of Total	Balance	% of Total
5.00%	to 7.25%	265	10.93%	72,087,785	18.95%
7.25%	to 7.64%	147	6.06%	36,827,889	9.68%
7.64%	to 8.03%	202	8.33%	45,574,568	11.98%
8.03%	to 8.42%	146	6.02%	30,438,758	8.00%
8.42%	to 8.81%	233	9.61%	44,093,147	11.59%
8.81%	to 9.26%	219	9.03%	37,626,477	9.89%
9.26%	to 9.80%	280	11.55%	37,397,564	9.83%
9.80%	to 10.34%	228	9.41%	27,485,673	7.22%
10.34%	to 10.89%	174	7.18%	17,056,281	4.48%
10.89%	to 11.44%	136	5.61%	9,601,655	2.52%
11.44%	to 12.00%	159	6.56%	10,221,720	2.69%
12.00%	to 21.50%	235	9.69%	12,092,392	3.18%
		2,424	100.00%	380,503,909	100.00%

**Distribution by Original Mortgage Rate**

Min	Max	Count	% of Total	Balance	% of Total
5.00%	to 7.19%	235	9.66%	66,027,063	17.24%
7.19%	to 7.58%	159	6.54%	39,681,998	10.36%
7.58%	to 7.97%	172	7.07%	37,747,390	9.85%
7.97%	to 8.36%	197	8.10%	41,899,129	10.94%
8.36%	to 8.75%	240	9.86%	45,878,432	11.98%
8.75%	to 9.20%	216	8.88%	37,807,864	9.87%
9.20%	to 9.75%	301	12.37%	41,476,415	10.83%
9.75%	to 10.30%	232	9.54%	27,080,191	7.07%
10.30%	to 10.84%	148	6.08%	14,857,931	3.88%
10.84%	to 11.39%	147	6.04%	10,141,602	2.65%
11.39%	to 11.98%	104	4.27%	6,004,016	1.57%
11.98%	to 21.50%	282	11.59%	14,442,077	3.77%
		2,433	100.00%	383,044,110	100.00%



**Merrill Lynch Mortgage Investors Trust**  
**Mortgage Loan Asset-Backed Certificates**  
**Series 2007-SD1**

***Distribution Date: 25-Jun-07***  
***Mortgage Loan Characteristics Part II***

**Distribution by Product Characteristics (Current)**

Product Type	# of Loans	Ending Balance	% of Balance	WAMM	WAC
Adjustable	1,279	274,363,752	72.11%	348.65	8.40%
Fixed 1st Lien	523	71,070,474	18.68%	321.69	8.17%
Fixed 2nd Lien	622	35,069,683	9.22%	240.56	11.35%

Total 2,424 380,503,909 100.00%

**Distribution by Product Characteristics (Cut-off)**

Product Type	# of Loans	Original Principal Balance	% of Balance	WAMM	WAC
Adjustable	1,286	276,437,403	72.17%	360.52	8.32%
Fixed 1st Lien	524	71,487,529	18.66%	342.94	8.19%
Fixed 2nd Lien	623	35,119,177	9.17%	252.98	11.35%

Total 2,433 383,044,110 100.00%

**Distribution by Property Types (Current)**

Property Type	# of Loans	Ending Balance	% of Balance	WAMM	WAC
SF Unattached Dwelling	1,890	281,541,451	73.99%	332.37	8.68%
PUD	187	33,271,460	8.74%	336.74	8.43%
Multifamily	135	32,602,229	8.57%	340.23	8.40%
Condo - High Facility	129	22,053,122	5.80%	337.76	8.54%
SF Attached Dwelling	63	9,350,202	2.46%	339.28	8.61%
Manufactured Housing	20	1,685,445	0.44%	275.00	8.94%

Total 2,424 380,503,909 100.00%

**Distribution by Property Types (Cut-off)**

Property Type	# of Loans	Ending Balance	% of Balance	WAMM	WAC
SF Unattached Dwelling	1,896	283,444,387	74.00%	346.24	8.61%
PUD	189	33,678,536	8.79%	349.59	8.41%
Multifamily	135	32,622,038	8.52%	352.57	8.38%
Condo - High Facility	129	22,060,213	5.76%	349.53	8.54%
SF Attached Dwelling	64	9,550,970	2.49%	355.67	8.57%
Manufactured Housing	20	1,687,967	0.44%	319.17	8.94%

Total 2,433 383,044,110 100.00%



**Merrill Lynch Mortgage Investors Trust  
Mortgage Loan Asset-Backed Certificates  
Series 2007-SD1**

***Distribution Date: 25-Jun-07  
Mortgage Loan Characteristics Part II***

**Distribution by Occupancy Type (Current)**

Occupancy Type	# of Loans	Ending Balance	% of Balance	WAMM	WAC
Owner Occupied - Primary Residence	2,278	358,717,218	94.27%	333.52	8.62%
Non-Owner Occupied	121	16,977,439	4.46%	333.51	8.76%
Owner Occupied - Secondary Residence	25	4,809,252	1.26%	343.72	8.42%

Total	2,424	380,503,909	100.00%
-------	-------	-------------	---------

**Distribution by Loan Purpose (Current)**

Loan Purpose	# of Loans	Ending Balance	% of Balance	WAMM	WAC
Refinance/Equity Takeout	1,055	181,476,004	47.69%	335.05	8.49%
Purchase	1,156	159,370,319	41.88%	330.91	8.81%
Refinance/No Cash Out	206	39,066,792	10.27%	338.67	8.49%
Unknown	7	590,794	0.16%	309.40	10.60%

Total	2,424	380,503,909	100.00%
-------	-------	-------------	---------

**Distribution by Occupancy Type (Cut-off)**

Occupancy Type	# of Loans	Ending Balance	% of Balance	WAMM	WAC
Owner Occupied - Primary Residence	2,287	361,239,840	94.31%	347.14	8.57%
Non-Owner Occupied	121	16,993,091	4.44%	350.30	8.60%
Owner Occupied - Secondary Residence	25	4,811,178	1.26%	354.55	8.42%

Total	2,433	383,044,110	100.00%
-------	-------	-------------	---------

**Distribution by Loan Purpose (Cut-off)**

Loan Purpose	# of Loans	Ending Balance	% of Balance	WAMM	WAC
Refinance/Equity Takeout	1,060	183,030,660	47.78%	350.58	8.45%
Purchase	1,160	160,336,185	41.86%	342.53	8.76%
Refinance/No Cash Out	206	39,086,206	10.20%	352.70	8.35%
Unknown	7	591,058	0.15%	317.95	10.60%

Total	2,433	383,044,110	100.00%
-------	-------	-------------	---------



**Merrill Lynch Mortgage Investors Trust  
Mortgage Loan Asset-Backed Certificates  
Series 2007-SD1**

***Distribution Date: 25-Jun-07  
Mortgage Loan Characteristics Part II***

---

**Distribution by Originator Concentration > 10% (Current)**

Originator	# of Loans	Ending Balance	% of Balance	WAMM	WAC
Ownit	398	64,788,524	17.03%	350.16	8.30%
Mortgage Lenders Network	462	61,833,503	16.25%	310.06	8.58%
Accredited Home Lenders	278	49,238,611	12.94%	345.06	8.82%

**Distribution by Originator Concentration > 10% (Cut-off)**

Originator	# of Loans	Ending Balance	% of Balance	WAMM	WAC
Ownit	399	64,934,431	16.95%	357.61	8.30%
Mortgage Lenders Network	463	62,089,688	16.21%	331.11	8.55%
Accredited Home Lenders	278	49,260,830	12.86%	359.70	8.78%

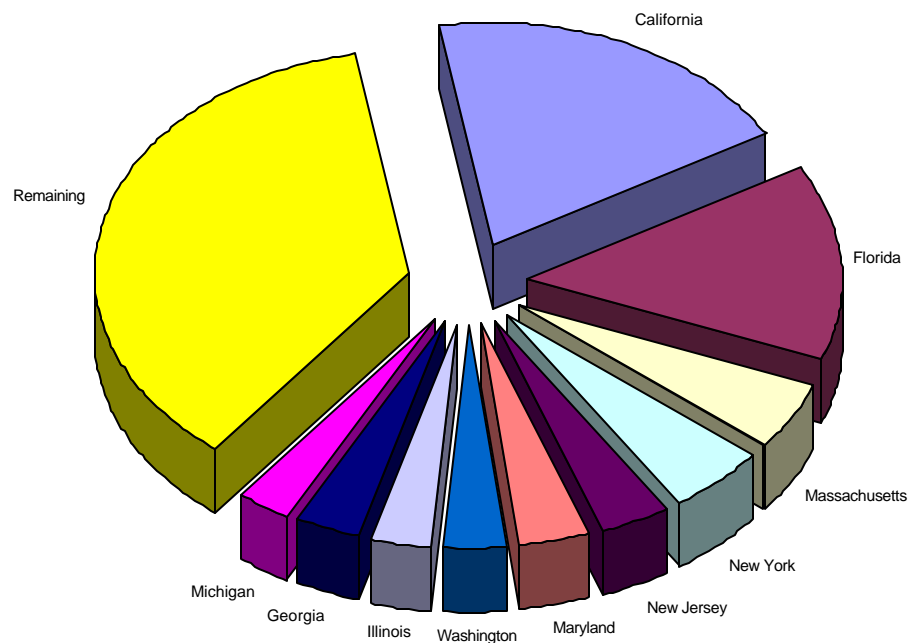
**Merrill Lynch Mortgage Investors Trust  
Mortgage Loan Asset-Backed Certificates  
Series 2007-SD1**

***Distribution Date: 25-Jun-07  
Geographic Concentration***

**Top 10 Current State Concentration**

Geographic Distribution	# of Loans	Balance <sup>(1)</sup>	% of Balance	WAMM	WAC
California	295	74,472,229	19.57%	336	8.37%
Florida	282	53,577,504	14.08%	341	8.53%
Massachusetts	76	18,802,400	4.94%	341	8.20%
New York	91	18,790,468	4.94%	332	8.05%
New Jersey	53	14,176,671	3.73%	339	8.61%
Maryland	68	13,491,063	3.55%	333	8.13%
Washington	75	12,862,444	3.38%	344	8.39%
Illinois	95	11,951,889	3.14%	314	9.22%
Georgia	106	11,777,577	3.10%	329	9.19%
Michigan	94	10,587,133	2.78%	339	8.84%
Remaining	1,189	140,014,531	36.80%	329	8.89%

**Top 10 Current State Concentration**



**Top 10 Original State Concentration**

Geographic Distribution	# of Loans	Balance <sup>(1)</sup>	% of Balance	WAMM	WAC
California	296	74,904,383	19.56%	347	8.35%
Florida	284	53,937,535	14.08%	353	8.50%
New York	93	19,702,066	5.14%	346	8.02%
Massachusetts	76	18,812,402	4.91%	353	8.14%
New Jersey	53	14,183,281	3.70%	351	8.44%
Maryland	68	13,500,795	3.52%	350	8.13%
Washington	75	12,863,737	3.36%	354	8.39%
Illinois	97	12,437,195	3.25%	332	9.19%
Georgia	106	11,783,811	3.08%	345	9.18%
Michigan	94	10,592,935	2.77%	354	8.68%
Remaining	1,191	140,325,970	36.63%	345	8.81%

<sup>(1)</sup> Based on Current Period Ending Principal Balance





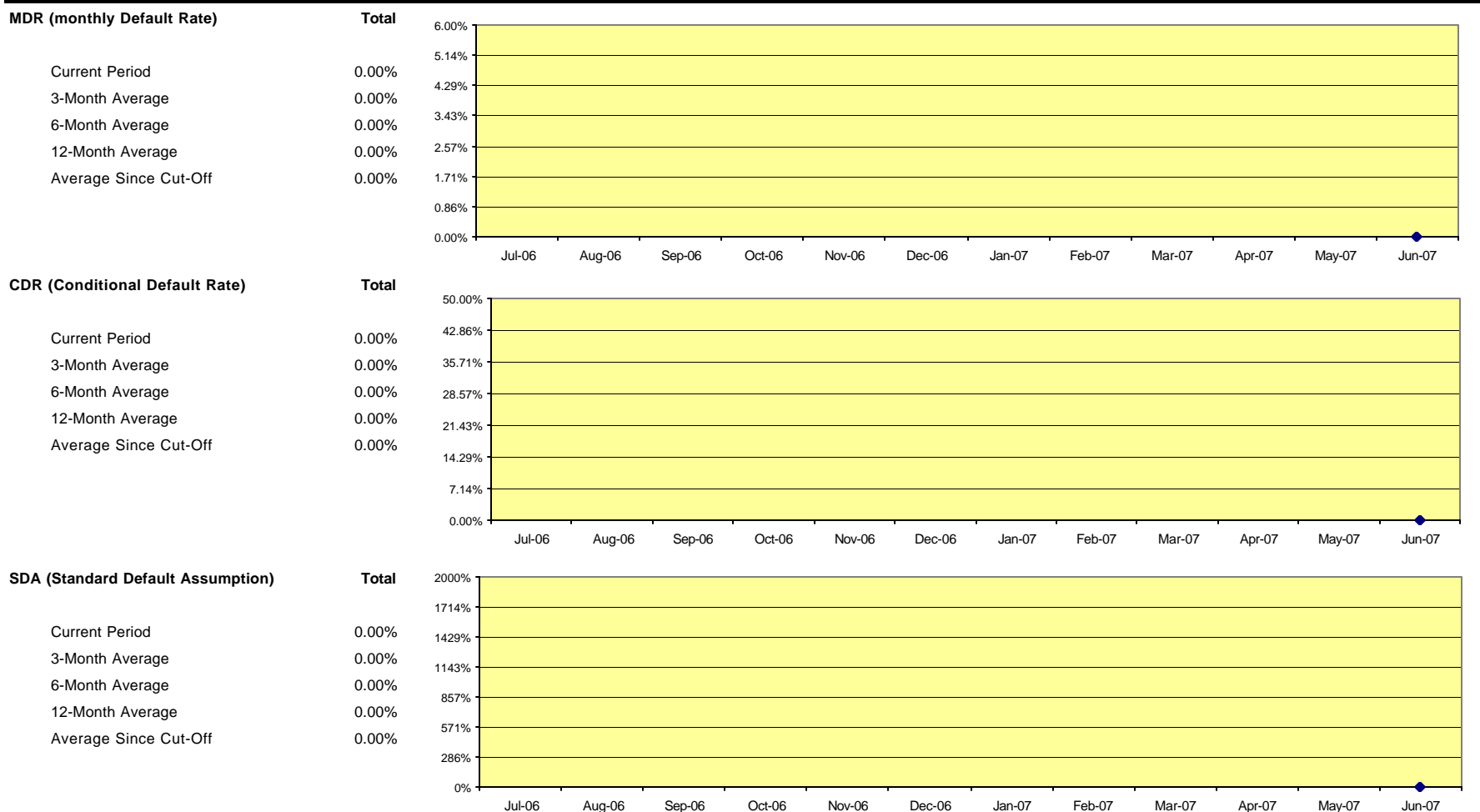
**Merrill Lynch Mortgage Investors Trust  
Mortgage Loan Asset-Backed Certificates  
Series 2007-SD1**

***Distribution Date: 25-Jun-07***  
***Historical Realized Loss Summary***  
***Total (All Loans)***

Distribution Date	----- Current Realized Loss -----				----- Previous Liquidations/Payoffs -----						Realized Loss Adjusted	Cumulative Realized Loss
	Beginning Scheduled Balance	Net Liquidation Proceeds	Realized Loss	Loan Count	Claims on Prior Liquidations		Recovery on Prior Liquidations		(Claims)/Recoveries on Prior Payoffs			
					Amount	Count	Amount	Count	Amount	Count		
25-Jun-07	0.00	0.00	0.00	0	0.00	0	0.00	0	0.00	0	0.00	0.00
Total	0.00	0.00	0.00	0	0.00	0	0.00	0	0.00	0	0.00	

**Merrill Lynch Mortgage Investors Trust  
Mortgage Loan Asset-Backed Certificates  
Series 2007-SD1**

***Distribution Date: 25-Jun-07  
Realized Loss Summary***



MDR	Monthly Default Rate	(Beginning Principal Balance of Liquidated Loans) / (Total Beginning Principal Balance)
CDR	Conditional Default Rate	$1 - (1 - \text{MDR})^{12}$
SDA	Standard Default Assumption	If WAS=30 then $\text{CDR}/(\text{WAS} \times 0.02)$ else if $30 < \text{WAS} = 60$ then $\text{CDR}/0.6$ else if $60 < \text{WAS} = 120$ then $\text{CDR}/(0.6 - ((\text{WAS} - 60) \times 0.0095))$ else if $\text{WAS} > 120$ then $\text{CDR}/0.03$
WAS	Weighted Average Seasoning	$(\text{Original Term} - \text{Remaining Term}) \times (\text{Current Scheduled Balance} / \text{Deal Scheduled Principal Balance})$



**Merrill Lynch Mortgage Investors Trust  
Mortgage Loan Asset-Backed Certificates  
Series 2007-SD1**

***Distribution Date: 25-Jun-07  
Servicemembers Civil Relief Act  
Total (All Loans)***

---

Disclosure Control #	Beginning Balance	Scheduled Principal	Unscheduled Principal	Ending balance	Loan Rate	P&I Amount	Scheduled Interest	Interest Received	Relief Act Interest Shortfall
Total									

---



**Merrill Lynch Mortgage Investors Trust  
Mortgage Loan Asset-Backed Certificates  
Series 2007-SD1**

***Distribution Date: 25-Jun-07  
Material Breaches Detail***

---

Disclosure Control #	Loan Group #	Ending Principal Balance	Material Breach Date	Material Breach Description
-------------------------	--------------	-----------------------------	-------------------------	-----------------------------

---

Material breaches of pool asset representation or warranties or transaction covenants.



**Merrill Lynch Mortgage Investors Trust  
Mortgage Loan Asset-Backed Certificates  
Series 2007-SD1**

***Distribution Date: 25-Jun-07  
Modified Loan Detail***

---

Disclosure Control #	Loan Group #	Modified Maturity Date	Cutoff Maturity Date	Modification Description
1010041617	Group I - Fixed		1-May-11	Loan interest rate modified to 0%

---

Modifications include any extensions or waivers to the mortgage loan terms, fees, penalties or payments during the preceding calendar month or that have become material over time.



**Merrill Lynch Mortgage Investors Trust  
Mortgage Loan Asset-Backed Certificates  
Series 2007-SD1**

***Distribution Date: 25-Jun-07  
Collateral Asset Changes***

---

Disclosure  
Control #

Beginning Principal Balance

Description



**Merrill Lynch Mortgage Investors Trust  
Mortgage Loan Asset-Backed Certificates  
Series 2007-SD1**

***Distribution Date: 25-Jun-07  
Historical Collateral Level REO Report***

---

Disclosure Control #	REO Date	City	State	Property Type	Actual Balance	Scheduled Balance	Recent Appraisal Value	Appraisal Date	Appraisal Reduction Amount	Date Liquidated	Liquidation Proceeds	Liquidation Expenses	Realized Loss
Total					0.00	0.00	0.00		0.00		0.00	0.00	0.00

---



Merrill Lynch Mortgage Investors Trust  
Mortgage Loan Asset-Backed Certificates  
Series 2007-SD1

*Distribution Date: 25-Jun-07*  
*Substitution Detail History*

---

- - - Loans Substituted Into Pool - - -

Investor #	Period	Beginning Principal Balance
------------	--------	-----------------------------

- - - - - Loans Substituted Out of Pool - - - - -

Investor #	Period	Beginning Principal Balance	Adjusted for Principal	Substitution Code
------------	--------	-----------------------------	------------------------	-------------------

