



135 S. LaSalle Street, Suite 1625
Chicago, IL 60603
USA

***LB-UBS Commercial Mortgage Trust
Commercial Mortgage Pass-Through Certificates
Series 2007-C1***

Statement Date: 17-Sep-07
Payment Date: 17-Sep-07
Prior Payment: 17-Aug-07
Next Payment: 17-Oct-07
Record Date: 31-Aug-07

Administrator:

Nick Xeros 312.904.0708
nick.xeros@abnamro.com

***ABN AMRO Acct: 724493.1
Reporting Package Table of Contents***

Analyst:

Jeff Brown 714.259.6233
jeffrey.r.brown@abnamro.com

Issue Id:	LUBS07C1
Monthly Data File Name:	LUBS07C1_200709_3.ZIP
Statements to Certificateholders	Page(s) Page 2-3
Cash Reconciliation Summary	Page 4-7
Shortfall Summary Report	Page 8
Bond Interest Reconciliation	Page 9-10
Bond Interest Reconciliation	Page 11-12
Bond Principal Reconciliation	Page 13-14
Rating Information	Page 15-16
Asset-Backed Facts ~ 15 Month Loan Status Summary	Page 17-20
Delinquent Loan Detail	Page 21-22
Asset-Backed Facts ~ 15 Month Loan Payoff/Loss Summary	Page 23-26
Historical Collateral Prepayment	Page 27
Mortgage Loan Characteristics	Page 28-30
Loan Level Detail	Page 31-37
Appraisal Reduction Detail	Page 38
Specially Serviced (Part I) - Loan Detail	Page 39
Specially Serviced (Part II) - Servicer Comments	Page 40
Modified Loan Detail	Page 41
Summary of Loan Maturity Extensions	Page 42
Collateral Realized Loss	Page 43
Historical REO Report	Page 44
Material Breaches Detail	Page 45
Other Related Information	Page 46
Closing Date:	27-Feb-2007
First Payment Date:	16-Mar-2007
Rated Final Payment Date:	17-Feb-2040
Determination Date:	11-Sep-2007
Trust Collection Period	
8/14/2007 - 9/11/2007	

Parties to the Transaction

Depositor: Structured Asset Securities Corporation II
Master Servicer: KeyCorp Real Estate Capital Markets, Inc.
Underwriter: Lehman Brothers Inc./Wachovia Capital Markets, LLC/UBS Global Asset Management (US) Inc.
Special Servicer: Midland Loan Services, Inc.
Rating Agency: Fitch Ratings/Standard & Poor's Rating Services

Information is available for this issue from the following sources

LaSalle Web Site	www.etrustee.net
Servicer Web Site	www.key.com/key2cre
LaSalle Factor Line	800.246.5761

LB-UBS Commercial Mortgage Trust
Commercial Mortgage Pass-Through Certificates
Series 2007-C1

WAC: 6.129510%
WAMM: 98

Statement Date: 17-Sep-07
Payment Date: 17-Sep-07
Prior Payment: 17-Aug-07
Next Payment: 17-Oct-07
Record Date: 31-Aug-07

REMIC III
ABN AMRO Acct: 724493.1

Class	Original Face Value (1)	Opening Balance	Principal Payment	Principal Adj. or Loss	Negative Amortization	Closing Balance	Interest Payment (2)	Interest Adjustment	Pass-Through Rate
CUSIP		Per \$ 1000	Per \$ 1000	Per \$ 1000	Per \$ 1000	Per \$ 1000	Per \$ 1000	Per \$ 1000	Next Rate(3)
A-1 50179AAA5	62,000,000.00	57,131,963.41 921.483280806	713,235.30 11.503795161	0.00 0.000000000	0.00 0.000000000	56,418,728.11 909.979485645	256,665.35 4.139763710	0.00 0.000000000	5.3910000000% Fixed
A-2 50179AAB3	211,000,000.00	211,000,000.00 1000.000000000	0.00 0.000000000	0.00 0.000000000	0.00 0.000000000	211,000,000.00 1000.000000000	935,081.66 4.431666635	0.00 0.000000000	5.3180000000% Fixed
A-3 50179AAC1	225,000,000.00	225,000,000.00 1000.000000000	0.00 0.000000000	0.00 0.000000000	0.00 0.000000000	225,000,000.00 1000.000000000	1,012,125.00 4.498333333	0.00 0.000000000	5.3980000000% Fixed
A-AB 50179AAD9	95,000,000.00	95,000,000.00 1000.000000000	0.00 0.000000000	0.00 0.000000000	0.00 0.000000000	95,000,000.00 1000.000000000	427,737.50 4.502500000	0.00 0.000000000	5.4030000000% Fixed
A-4 50179AAE7	1,156,051,000.00	1,156,051,000.00 1000.000000000	0.00 0.000000000	0.00 0.000000000	0.00 0.000000000	1,156,051,000.00 1000.000000000	5,225,350.52 4.520000000	0.00 0.000000000	5.4240000000% Fixed
A-1A 50179AAF4	850,172,000.00	850,027,841.68 999.830436288	21,187.52 0.024921451	0.00 0.000000000	0.00 0.000000000	850,006,654.16 999.805514837	3,818,750.07 4.491738225	0.00 0.000000000	5.3910000000% Fixed
A-M 50179AAG2	371,318,000.00	371,318,000.00 1000.000000000	0.00 0.000000000	0.00 0.000000000	0.00 0.000000000	371,318,000.00 1000.000000000	1,687,949.74 4.545833329	0.00 0.000000000	5.4550000000% Fixed
A-J 50179AAH0	315,620,000.00	315,620,000.00 1000.000000000	0.00 0.000000000	0.00 0.000000000	0.00 0.000000000	315,620,000.00 1000.000000000	1,442,383.40 4.570000000	0.00 0.000000000	5.4840000000% Fixed
B 50179AAJ6	27,849,000.00	27,849,000.00 1000.000000000	0.00 0.000000000	0.00 0.000000000	0.00 0.000000000	27,849,000.00 1000.000000000	127,966.16 4.595000180	0.00 0.000000000	5.5140000000% Fixed
C 50179AAK3	55,697,000.00	55,697,000.00 1000.000000000	0.00 0.000000000	0.00 0.000000000	0.00 0.000000000	55,697,000.00 1000.000000000	256,809.58 4.610833259	0.00 0.000000000	5.5330000000% Fixed
D 50179AAL1	37,132,000.00	37,132,000.00 1000.000000000	0.00 0.000000000	0.00 0.000000000	0.00 0.000000000	37,132,000.00 1000.000000000	172,137.76 4.635833244	0.00 0.000000000	5.5630000000% Fixed
E 50179AAM9	18,566,000.00	18,566,000.00 1000.000000000	0.00 0.000000000	0.00 0.000000000	0.00 0.000000000	18,566,000.00 1000.000000000	86,362.84 4.651666487	0.00 0.000000000	5.5820000000% Fixed
F 50179AAN7	32,490,000.00	32,490,000.00 1000.000000000	0.00 0.000000000	0.00 0.000000000	0.00 0.000000000	32,490,000.00 1000.000000000	151,944.90 4.676666667	0.00 0.000000000	5.6120000000% Fixed
G 50179AAS6/U5140EAB2/50179ABG1	32,491,000.00	32,491,000.00 1000.000000000	0.00 0.000000000	0.00 0.000000000	0.00 0.000000000	32,491,000.00 1000.000000000	152,734.77 4.700833154	0.00 0.000000000	5.6410000000% Fixed
H 50179AAT4/U5140EAC0/50179ABH9	41,773,000.00	41,773,000.00 1000.000000000	0.00 0.000000000	0.00 0.000000000	0.00 0.000000000	41,773,000.00 1000.000000000	205,586.29 4.921511263	0.00 0.000000000	5.9058000000% Fixed
J 50179AAU1/U5140EAD8/50179ABJ5	41,773,000.00	41,773,000.00 1000.000000000	0.00 0.000000000	0.00 0.000000000	0.00 0.000000000	41,773,000.00 1000.000000000	209,067.38 5.004844756	0.00 0.000000000	6.0058000000% Fixed
K 50179AAV9/U5140EAE6/50179ABK2	51,056,000.00	51,056,000.00 1000.000000000	0.00 0.000000000	0.00 0.000000000	0.00 0.000000000	51,056,000.00 1000.000000000	260,207.48 5.096511282	0.00 0.000000000	6.1158000000% Fixed

Notes: (1) N denotes notional balance not included in total (2) Accrued Interest Plus/Minus Interest Adjustment Minus Deferred Interest equals Interest Payment (3) Estimated. * Denotes Controlling Class

14-Sep-2007 - 09:51 (AN35-AN99, AP01) © 2007 LaSalle Bank N.A.



LB-UBS Commercial Mortgage Trust
Commercial Mortgage Pass-Through Certificates
Series 2007-C1

Statement Date: 17-Sep-07
 Payment Date: 17-Sep-07
 Prior Payment: 17-Aug-07
 Next Payment: 17-Oct-07
 Record Date: 31-Aug-07

WAC: 6.129510%
 WAMM: 98

REMIC III
ABN AMRO Acct: 724493.1

Class	Original Face Value (1)	Opening Balance	Principal Payment	Principal Adj. or Loss	Negative Amortization	Closing Balance	Interest Payment (2)	Interest Adjustment	Pass-Through Rate
CUSIP		Per \$ 1000	Per \$ 1000	Per \$ 1000	Per \$ 1000	Per \$ 1000	Per \$ 1000	Per \$ 1000	Next Rate(3)
L	9,283,000.00	9,283,000.00	0.00	0.00	0.00	9,283,000.00	40,148.98	0.00	5.1900000000%
50179AAW7/U5140EAF3/50179ABL0		1000.000000000	0.000000000	0.000000000	0.000000000	1000.000000000	4.325000539	0.000000000	Fixed
M	9,283,000.00	9,283,000.00	0.00	0.00	0.00	9,283,000.00	40,148.98	0.00	5.1900000000%
50179AAX5/U5140EAG1/50179ABM8		1000.000000000	0.000000000	0.000000000	0.000000000	1000.000000000	4.325000539	0.000000000	Fixed
N	9,283,000.00	9,283,000.00	0.00	0.00	0.00	9,283,000.00	40,148.98	0.00	5.1900000000%
50179AAY3/U5140EAH9/50179ABN6		1000.000000000	0.000000000	0.000000000	0.000000000	1000.000000000	4.325000539	0.000000000	Fixed
P	4,642,000.00	4,642,000.00	0.00	0.00	0.00	4,642,000.00	20,076.65	0.00	5.1900000000%
50179AAZ0/U5140EAJ5/50179ABP1		1000.000000000	0.000000000	0.000000000	0.000000000	1000.000000000	4.325000000	0.000000000	Fixed
Q	9,283,000.00	9,283,000.00	0.00	0.00	0.00	9,283,000.00	40,148.98	0.00	5.1900000000%
50179ABA4/U5140EAK2/50179ABQ9		1000.000000000	0.000000000	0.000000000	0.000000000	1000.000000000	4.325000539	0.000000000	Fixed
S	9,283,000.00	9,283,000.00	0.00	0.00	0.00	9,283,000.00	40,148.98	0.00	5.1900000000%
50179ABB2/U5140EAL0/50179ABR7		1000.000000000	0.000000000	0.000000000	0.000000000	1000.000000000	4.325000539	0.000000000	Fixed
T	37,131,833.00	37,131,833.00	0.00	0.00	0.00	37,131,833.00	160,296.39	(298.79)	5.1900000000%
50179ABC0/U5140EAM8/50179ABSS		1000.000000000	0.000000000	0.000000000	0.000000000	1000.000000000	4.316953327	(0.008046734)	Fixed
BMP	33,457,011.00	34,508,779.92	0.00	0.00	185,604.28	34,694,384.20	148,527.27	186.71	11.2379200000%
50179ABD8/U5140EAN6/50179ABT3		1031.436428078	0.000000000	0.000000000	5.547545177	1036.983973255	4.439346659	0.005580594	Fixed
XCL	928,294,208.00 N	927,041,159.52	0.00	0.00	0.00	926,857,553.82	51,613.70	0.00	0.0668108884%
50179AAR8/U5140EAA4/50179ABF3		998.650160190	0.000000000	0.000000000	0.000000000	998.452371920	0.055600584	0.000000000	
XCP	861,922,250.00 N	861,922,250.00	0.00	0.00	0.00	861,922,250.00	470,492.78	0.00	0.6550374348%
50179AAP2		1000.000000000	0.000000000	0.000000000	0.000000000	1000.000000000	0.545864525	0.000000000	
XW	2,784,882,625.00 N	2,781,123,478.57	0.00	0.00	0.00	2,780,572,661.45	1,566,319.46	0.00	0.6758359935%
50179AAQ0		998.650159831	0.000000000	0.000000000	0.000000000	998.452371562	0.562436437	0.000000000	
R-III	0.00	0.00	0.00	0.00	0.00	0.00	0.00	0.00	0.0000000000%
50179ABX4/U5140EAR7/50179ABY2		0.000000000	0.000000000	0.000000000	0.000000000	0.000000000	0.000000000	0.000000000	Fixed
Total	3,746,633,844.00	3,742,673,418.01	734,422.82	0.00	185,604.28	3,742,124,599.47	19,046,931.55	(112.08)	

Total P&I Payment	19,781,354.37
-------------------	---------------

Notes: (1) N denotes notional balance not included in total (2) Accrued Interest Plus/Minus Interest Adjustment Minus Deferred Interest equals Interest Payment (3) Estimated. * Denotes Controlling Class

LB-UBS Commercial Mortgage Trust
Commercial Mortgage Pass-Through Certificates
Series 2007-C1

Statement Date: 17-Sep-07
Payment Date: 17-Sep-07
Prior Payment: 17-Aug-07
Next Payment: 17-Oct-07
Record Date: 31-Aug-07

ABN AMRO Acct: 724493.1

Cash Reconciliation Summary

Interest Summary	
Current Scheduled Interest	13,560,134.79
Less Deferred Interest	0.00
Less PPIS Reducing Scheduled Int	0.00
Plus Gross Advance Interest	5,533,393.04
Less ASER Interest Adv Reduction	0.00
Less Other Interest Not Advanced	0.00
Less Other Adjustment	0.00
Total	19,093,527.83
Unscheduled Interest:	
Prepayment Penalties	0.00
Yield Maintenance Penalties	0.00
Other Interest Proceeds	0.00
Total	0.00

Less Fee Paid To Servicer	(44,782.88)
Less Fee Strips Paid by Servicer	0.00

Less Fees & Expenses Paid By/To Servicer	
Special Servicing Fees	0.00
Workout Fees	0.00
Liquidation Fees	0.00
Interest Due Serv on Advances	(112.09)
Non Recoverable Advances	0.00
Misc. Fees & Expenses	0.00
Total Unscheduled Fees & Expenses	(112.09)

Total Interest Due Trust	19,048,632.86
---------------------------------	----------------------

Less Fees & Expenses Paid By/To Trust	
Trustee Fee	(1,701.31)
Fee Strips	0.00
Misc. Fees	0.00
Interest Reserve Withholding	0.00
Plus Interest Reserve Deposit	0.00
Total	(1,701.31)

Total Interest Due Certs	19,046,931.55
---------------------------------	----------------------

Principal Summary	
Scheduled Principal:	
Current Scheduled Principal	178,058.32
Advanced Scheduled Principal	556,364.51
Scheduled Principal	734,422.83
Unscheduled Principal:	
Curtailments	(0.01)
Prepayments in Full	0.00
Liquidation Proceeds	0.00
Repurchase Proceeds	0.00
Other Principal Proceeds	0.00
Total Unscheduled Principal	(0.01)
Remittance Principal	734,422.82

Remittance P&I Due Trust	19,783,055.68
-------------------------------------	----------------------

Remittance P&I Due Certs	19,781,354.37
-------------------------------------	----------------------

Pool Balance Summary		
	Balance	Count
Beginning Pool	3,742,673,419.74	146
Scheduled Principal	734,422.83	0
Unscheduled Principal	(0.01)	0
Deferred Interest	0.00	
Liquidations	0.00	0
Repurchases	0.00	0
Ending Pool	3,742,124,601.20	146

Non-P&I Servicing Advance Summary	
	Amount
Prior Outstanding	0.00
Plus Current Period	0.00
Less Recovered	0.00
Less Non Recovered	0.00
Ending Outstanding	0.00

Servicing Fee Summary	
Current Servicing Fees	44,782.88
Plus Fees Advanced for PPIS	0.00
Less Reduction for PPIS	0.00
Plus Delinquent Servicing Fees	23,768.78
Total Servicing Fees	68,551.66

Cumulative Prepayment Consideration Received	
Prepayment Premiums	0.00
Yield Maintenance	0.00
Other Interest	0.00

PPIS Summary	
Gross PPIS	0.00
Reduced by PPiE	0.00
Reduced by Shortfalls in Fees	0.00
Reduced by Other Amounts	0.00
PPIS Reducing Scheduled Interest	0.00
PPIS Reducing Servicing Fee	0.00
PPIS Due Certificate	0.00

Advance Summary (Advance Made by Servicer)		
	Principal	Interest
Prior Outstanding	4,464.67	771,063.79
Plus Current Period	556,364.51	5,533,393.04
Less Recovered	(4,464.67)	(771,063.79)
Less Non Recovered	0.00	0.00
Ending Outstanding	556,364.51	5,533,393.04

LB-UBS Commercial Mortgage Trust
Commercial Mortgage Pass-Through Certificates
Series 2007-C1

Statement Date: 17-Sep-07
Payment Date: 17-Sep-07
Prior Payment: 17-Aug-07
Next Payment: 17-Oct-07
Record Date: 31-Aug-07

ABN AMRO Acct: 724493.1

Cash Reconciliation Summary Loan Group I

Interest Summary	
Current Scheduled Interest	10,184,143.80
Less Deferred Interest	0.00
Less PPIS Reducing Scheduled Int	0.00
Plus Gross Advance Interest	4,433,141.02
Less ASER Interest Adv Reduction	0.00
Less Other Interest Not Advanced	0.00
Less Other Adjustment	0.00
Total	14,617,284.82
Unscheduled Interest:	
Prepayment Penalties	0.00
Yield Maintenance Penalties	0.00
Other Interest Proceeds	0.00
Total	0.00

Less Fee Paid To Servicer	(33,663.91)
Less Fee Strips Paid by Servicer	0.00

Less Fees & Expenses Paid By/To Servicer	
Special Servicing Fees	0.00
Workout Fees	0.00
Liquidation Fees	0.00
Interest Due Serv on Advances	(108.66)
Non Recoverable Advances	0.00
Misc. Fees & Expenses	0.00
Total Unscheduled Fees & Expenses	(108.66)

Total Interest Due Trust	14,583,512.25
---------------------------------	----------------------

Less Fees & Expenses Paid By/To Trust	
Trustee Fee	(1,329.03)
Fee Strips	0.00
Misc. Fees	0.00
Interest Reserve Withholding	0.00
Plus Interest Reserve Deposit	0.00
Total	(1,329.03)

Total Interest Due Certs	14,582,183.22
---------------------------------	----------------------

Principal Summary	
Scheduled Principal:	
Current Scheduled Principal	156,870.80
Advanced Scheduled Principal	556,364.51
Scheduled Principal	713,235.31
Unscheduled Principal:	
Curtailments	0.00
Prepayments in Full	0.00
Liquidation Proceeds	0.00
Repurchase Proceeds	0.00
Other Principal Proceeds	0.00
Total Unscheduled Principal	0.00
Remittance Principal	713,235.31

Remittance P&I Due Trust	15,296,747.56
-------------------------------------	----------------------

Remittance P&I Due Certs	15,295,418.53
-------------------------------------	----------------------

Pool Balance Summary		
	Balance	Count
Beginning Pool	2,858,136,737.19	105
Scheduled Principal	713,235.31	0
Unscheduled Principal	0.00	0
Deferred Interest	0.00	
Liquidations	0.00	0
Repurchases	0.00	0
Ending Pool	2,857,423,501.88	105

Non-P&I Servicing Advance Summary	
	Amount
Prior Outstanding	0.00
Plus Current Period	0.00
Less Recovered	0.00
Less Non Recovered	0.00
Ending Outstanding	0.00

Servicing Fee Summary	
Current Servicing Fees	33,663.91
Plus Fees Advanced for PPIS	0.00
Less Reduction for PPIS	0.00
Plus Delinquent Servicing Fees	19,672.75
Total Servicing Fees	53,336.66

Cumulative Prepayment Consideration Received	
Prepayment Premiums	0.00
Yield Maintenance	0.00
Other Interest	0.00

PPIS Summary	
Gross PPIS	0.00
Reduced by PPiE	0.00
Reduced by Shortfalls in Fees	0.00
Reduced by Other Amounts	0.00
PPIS Reducing Scheduled Interest	0.00
PPIS Reducing Servicing Fee	0.00
PPIS Due Certificate	0.00

Advance Summary (Advance Made by Servicer)		
	Principal	Interest
Prior Outstanding	4,464.67	242,176.02
Plus Current Period	556,364.51	4,433,141.02
Less Recovered	(4,464.67)	(242,176.02)
Less Non Recovered	0.00	0.00
Ending Outstanding	556,364.51	4,433,141.02

LB-UBS Commercial Mortgage Trust
Commercial Mortgage Pass-Through Certificates
Series 2007-C1

Statement Date: 17-Sep-07
 Payment Date: 17-Sep-07
 Prior Payment: 17-Aug-07
 Next Payment: 17-Oct-07
 Record Date: 31-Aug-07

ABN AMRO Acct: 724493.1

Cash Reconciliation Summary Loan Group II

Interest Summary	
Current Scheduled Interest	3,375,990.99
Less Deferred Interest	0.00
Less PPIS Reducing Scheduled Int	0.00
Plus Gross Advance Interest	951,895.41
Less ASER Interest Adv Reduction	0.00
Less Other Interest Not Advanced	0.00
Less Other Adjustment	0.00
Total	4,327,886.40
Unscheduled Interest:	
Prepayment Penalties	0.00
Yield Maintenance Penalties	0.00
Other Interest Proceeds	0.00
Total	0.00

Less Fee Paid To Servicer	(11,118.97)
Less Fee Strips Paid by Servicer	0.00

Less Fees & Expenses Paid By/To Servicer	
Special Servicing Fees	0.00
Workout Fees	0.00
Liquidation Fees	0.00
Interest Due Serv on Advances	(3.43)
Non Recoverable Advances	0.00
Misc. Fees & Expenses	0.00
Total Unscheduled Fees & Expenses	(3.43)

Total Interest Due Trust	4,316,764.00
---------------------------------	---------------------

Less Fees & Expenses Paid By/To Trust	
Trustee Fee	(356.23)
Fee Strips	0.00
Misc. Fees	0.00
Interest Reserve Withholding	0.00
Plus Interest Reserve Deposit	0.00
Total	(356.23)

Total Interest Due Certs	4,316,407.77
---------------------------------	---------------------

Principal Summary	
Scheduled Principal:	
Current Scheduled Principal	21,187.52
Advanced Scheduled Principal	0.00
Scheduled Principal	21,187.52
Unscheduled Principal:	
Curtailments	0.00
Prepayments in Full	0.00
Liquidation Proceeds	0.00
Repurchase Proceeds	0.00
Other Principal Proceeds	0.00
Total Unscheduled Principal	0.00
Remittance Principal	21,187.52

Remittance P&I Due Trust	4,337,951.52
-------------------------------------	---------------------

Remittance P&I Due Certs	4,337,595.29
-------------------------------------	---------------------

Pool Balance Summary		
	Balance	Count
Beginning Pool	850,027,902.63	40
Scheduled Principal	21,187.52	0
Unscheduled Principal	0.00	0
Deferred Interest	0.00	
Liquidations	0.00	0
Repurchases	0.00	0
Ending Pool	850,006,715.11	40

Non-P&I Servicing Advance Summary	
	Amount
Prior Outstanding	0.00
Plus Current Period	0.00
Less Recovered	0.00
Less Non Recovered	0.00
Ending Outstanding	0.00

Servicing Fee Summary	
Current Servicing Fees	11,118.97
Plus Fees Advanced for PPIS	0.00
Less Reduction for PPIS	0.00
Plus Delinquent Servicing Fees	3,873.17
Total Servicing Fees	14,992.14

Cumulative Prepayment Consideration Received	
Prepayment Premiums	0.00
Yield Maintenance	0.00
Other Interest	0.00

PPIS Summary	
Gross PPIS	0.00
Reduced by PPiE	0.00
Reduced by Shortfalls in Fees	0.00
Reduced by Other Amounts	0.00
PPIS Reducing Scheduled Interest	0.00
PPIS Reducing Servicing Fee	0.00
PPIS Due Certificate	0.00

Advance Summary (Advance Made by Servicer)		
	Principal	Interest
Prior Outstanding	0.00	528,887.77
Plus Current Period	0.00	951,895.41
Less Recovered	0.00	(528,887.77)
Less Non Recovered	0.00	0.00
Ending Outstanding	0.00	951,895.41

LB-UBS Commercial Mortgage Trust
Commercial Mortgage Pass-Through Certificates
Series 2007-C1

Statement Date: 17-Sep-07
Payment Date: 17-Sep-07
Prior Payment: 17-Aug-07
Next Payment: 17-Oct-07
Record Date: 31-Aug-07

ABN AMRO Acct: 724493.1

Cash Reconciliation Summary Bethany Maryland Portfolio

Interest Summary	
Current Scheduled Interest	0.00
Less Deferred Interest	0.00
Less PPIS Reducing Scheduled Int	0.00
Plus Gross Advance Interest	148,356.61
Less ASER Interest Adv Reduction	0.00
Less Other Interest Not Advanced	0.00
Less Other Adjustment	0.00
Total	148,356.61
Unscheduled Interest:	
Prepayment Penalties	0.00
Yield Maintenance Penalties	0.00
Other Interest Proceeds	0.00
Total	0.00

Less Fee Paid To Servicer	0.00
Less Fee Strips Paid by Servicer	0.00
Less Fees & Expenses Paid By/To Servicer	
Special Servicing Fees	0.00
Workout Fees	0.00
Liquidation Fees	0.00
Interest Due Serv on Advances	0.00
Non Recoverable Advances	0.00
Misc. Fees & Expenses	0.00
Total Unscheduled Fees & Expenses	0.00
Total Interest Due Trust	148,356.61

Less Fees & Expenses Paid By/To Trust	
Trustee Fee	(16.05)
Fee Strips	0.00
Misc. Fees	0.00
Interest Reserve Withholding	0.00
Plus Interest Reserve Deposit	0.00
Total	(16.05)
Total Interest Due Certs	148,340.56

Principal Summary	
Scheduled Principal:	
Current Scheduled Principal	0.00
Advanced Scheduled Principal	0.00
Scheduled Principal	0.00
Unscheduled Principal:	
Curtailments	(0.01)
Prepayments in Full	0.00
Liquidation Proceeds	0.00
Repurchase Proceeds	0.00
Other Principal Proceeds	0.00
Total Unscheduled Principal	(0.01)
Remittance Principal	(0.01)

Remittance P&I Due Trust	148,356.60
Remittance P&I Due Certs	148,340.55

Pool Balance Summary		
	Balance	Count
Beginning Pool	34,508,779.92	1
Scheduled Principal	0.00	0
Unscheduled Principal	(0.01)	0
Deferred Interest	0.00	
Liquidations	0.00	0
Repurchases	0.00	0
Ending Pool	34,694,384.21	1

Non-P&I Servicing Advance Summary	
	Amount
Prior Outstanding	0.00
Plus Current Period	0.00
Less Recovered	0.00
Less Non Recovered	0.00
Ending Outstanding	0.00

Servicing Fee Summary	
Current Servicing Fees	0.00
Plus Fees Advanced for PPIS	0.00
Less Reduction for PPIS	0.00
Plus Delinquent Servicing Fees	222.86
Total Servicing Fees	222.86

Cumulative Prepayment Consideration Received	
Prepayment Premiums	0.00
Yield Maintenance	0.00
Other Interest	0.00

PPIS Summary	
Gross PPIS	0.00
Reduced by PPiE	0.00
Reduced by Shortfalls in Fees	0.00
Reduced by Other Amounts	0.00
PPIS Reducing Scheduled Interest	0.00
PPIS Reducing Servicing Fee	0.00
PPIS Due Certificate	0.00

Advance Summary (Advance Made by Servicer)		
	Principal	Interest
Prior Outstanding	0.00	0.00
Plus Current Period	0.00	148,356.61
Less Recovered	0.00	0.00
Less Non Recovered	0.00	0.00
Ending Outstanding	0.00	148,356.61

**LB-UBS Commercial Mortgage Trust
Commercial Mortgage Pass-Through Certificates
Series 2007-C1**

Statement Date: 17-Sep-07
Payment Date: 17-Sep-07
Prior Payment: 17-Aug-07
Next Payment: 17-Oct-07
Record Date: 31-Aug-07

**ABN AMRO Acct: 724493.1
Interest Adjustments Summary**

Shortfall Allocated to the Bonds:

Net Prepayment Int. Shortfalls Allocated to the Bonds	0.00
Special Servicing Fees	0.00
Workout Fees	0.00
Liquidation Fees	0.00
Legal Fees	0.00
Misc. Fees & Expenses Paid by/to Servicer	0.00
Interest Paid to Servicer on Outstanding Advances	112.09
ASER Interest Advance Reduction	0.00
Interest Not Advanced (Current Period)	0.00
Recoup of Prior Advances by Servicer	0.00
Servicing Fees Paid Servicer on Loans Not Advanced	0.00
Misc. Fees & Expenses Paid by Trust	0.00
Shortfall Due to Rate Modification	0.00
Other Interest Loss	0.00
Total Shortfall Allocated to the Bonds	112.09

Excess Allocated to the Bonds:

Other Interest Proceeds Due the Bonds	0.00
Prepayment Interest Excess Due the Bonds	0.00
Interest Income	0.00
Yield Maintenance Penalties Due the Bonds	0.00
Prepayment Penalties Due the Bonds	0.00
Recovered ASER Interest Due the Bonds	0.00
Recovered Interest Due the Bonds	0.00
ARD Excess Interest	0.00
Total Excess Allocated to the Bonds	0.00

Aggregate Interest Adjustment Allocated to the Bonds

Total Excess Allocated to the Bonds	0.00
Less Total Shortfall Allocated to the Bonds	(112.09)
Total Interest Adjustment to the Bonds	(112.09)

LB-UBS Commercial Mortgage Trust
Commercial Mortgage Pass-Through Certificates
Series 2007-C1

Statement Date: 17-Sep-07
Payment Date: 17-Sep-07
Prior Payment: 17-Aug-07
Next Payment: 17-Oct-07
Record Date: 31-Aug-07

ABN AMRO Acct: 724493.1
Bond Interest Reconciliation Detail

Class	Accrual		Opening Balance	Pass-Through Rate	Accrued Certificate Interest	Total Interest Additions	Total Interest Deductions	Distributable Certificate Interest	Interest Payment Amount	Current Period Shortfall Recovery	Remaining Outstanding Interest Shortfalls	Credit Support	
	Method	Days										Original	Current (1)
A-1	30/360	30	57,131,963.41	5.391000%	256,665.35	0.00	0.00	256,665.35	256,665.35	0.00	0.00	24.83%	24.87%
A-2	30/360	30	211,000,000.00	5.318000%	935,081.66	0.00	0.00	935,081.66	935,081.66	0.00	0.00	24.83%	24.87%
A-3	30/360	30	225,000,000.00	5.398000%	1,012,125.00	0.00	0.00	1,012,125.00	1,012,125.00	0.00	0.00	24.83%	24.87%
A-AB	30/360	30	95,000,000.00	5.403000%	427,737.50	0.00	0.00	427,737.50	427,737.50	0.00	0.00	24.83%	24.87%
A-4	30/360	30	1,156,051,000.00	5.424000%	5,225,350.52	0.00	0.00	5,225,350.52	5,225,350.52	0.00	0.00	24.83%	24.87%
A-1A	30/360	30	850,027,841.68	5.391000%	3,818,750.07	0.00	0.00	3,818,750.07	3,818,750.07	0.00	0.00	24.83%	24.87%
A-M	30/360	30	371,318,000.00	5.455000%	1,687,949.74	0.00	0.00	1,687,949.74	1,687,949.74	0.00	0.00	14.09%	14.12%
A-J	30/360	30	315,620,000.00	5.484000%	1,442,383.40	0.00	0.00	1,442,383.40	1,442,383.40	0.00	0.00	4.97%	4.97%
B	30/360	30	27,849,000.00	5.514000%	127,966.16	0.00	0.00	127,966.16	127,966.16	0.00	0.00	4.16%	4.17%
C	30/360	30	55,697,000.00	5.533000%	256,809.58	0.00	0.00	256,809.58	256,809.58	0.00	0.00	2.55%	2.55%
D	30/360	30	37,132,000.00	5.563000%	172,137.76	0.00	0.00	172,137.76	172,137.76	0.00	0.00	1.48%	1.48%
E	30/360	30	18,566,000.00	5.582000%	86,362.84	0.00	0.00	86,362.84	86,362.84	0.00	0.00	0.94%	0.94%
F	30/360	30	32,490,000.00	5.612000%	151,944.90	0.00	0.00	151,944.90	151,944.90	0.00	0.00	0.00%	0.00%
G	30/360	30	32,491,000.00	5.641000%	152,734.77	0.00	0.00	152,734.77	152,734.77	0.00	0.00	0.00%	0.00%
H	30/360	30	41,773,000.00	5.905800%	205,586.29	0.00	0.00	205,586.29	205,586.29	0.00	0.00	0.00%	0.00%
J	30/360	30	41,773,000.00	6.005800%	209,067.38	0.00	0.00	209,067.38	209,067.38	0.00	0.00	0.00%	0.00%
K	30/360	30	51,056,000.00	6.115800%	260,207.48	0.00	0.00	260,207.48	260,207.48	0.00	0.00	0.00%	0.00%
L	30/360	30	9,283,000.00	5.190000%	40,148.98	0.00	0.00	40,148.98	40,148.98	0.00	0.00	0.00%	0.00%
M	30/360	30	9,283,000.00	5.190000%	40,148.98	0.00	0.00	40,148.98	40,148.98	0.00	0.00	0.00%	0.00%
N	30/360	30	9,283,000.00	5.190000%	40,148.98	0.00	0.00	40,148.98	40,148.98	0.00	0.00	0.00%	0.00%
P	30/360	30	4,642,000.00	5.190000%	20,076.65	0.00	0.00	20,076.65	20,076.65	0.00	0.00	0.00%	0.00%
Q	30/360	30	9,283,000.00	5.190000%	40,148.98	0.00	0.00	40,148.98	40,148.98	0.00	0.00	0.00%	0.00%
S	30/360	30	9,283,000.00	5.190000%	40,148.98	0.00	0.00	40,148.98	40,148.98	0.00	0.00	0.00%	0.00%
T	30/360	30	37,131,833.00	5.190000%	160,595.18	0.00	0.00	160,595.18	160,296.39	-298.79	298.79	0.00%	0.00%
BMP	Act/360	31	34,508,779.92	11.237920%	333,944.84	0.00	0.00	148,527.27	148,527.27	0.00	0.00	NA	NA

(1) Determined as follows: (A) the ending balance of all the classes less (B) the sum of (i) the ending balance of the class and (ii) the ending balance of all classes which are not subordinate to the class divided by (A).

**LB-UBS Commercial Mortgage Trust
Commercial Mortgage Pass-Through Certificates
Series 2007-C1**

Statement Date: 17-Sep-07
Payment Date: 17-Sep-07
Prior Payment: 17-Aug-07
Next Payment: 17-Oct-07
Record Date: 31-Aug-07

**ABN AMRO Acct: 724493.1
Bond Interest Reconciliation Detail**

Class	Accrual		Opening Balance	Pass-Through Rate	Accrued Certificate Interest	Total Interest Additions	Total Interest Deductions	Distributable Certificate Interest	Interest Payment Amount	Current Period Shortfall Recovery	Remaining Outstanding Interest Shortfalls	Credit Support	
	Method	Days										Original	Current (1)
XCL	30/360	30	927,041,159.52	0.066811%	51,613.70	0.00	0.00	51,613.70	51,613.70	0.00	0.00	NA	NA
XCP	30/360	30	861,922,250.00	0.655037%	470,492.78	0.00	0.00	470,492.78	470,492.78	0.00	0.00	NA	NA
XW	30/360	30	2,781,123,478.57	0.675836%	1,566,319.46	0.00	0.00	1,566,319.46	1,566,319.46	0.00	0.00	NA	NA
R-III	30/360	30	0.00	0.000000%	0.00	0.00	0.00	0.00	0.00	0.00	0.00	NA	NA
					19,232,647.91	0.00	0.00	19,047,230.34	19,046,931.55	-298.79	298.79		

(1) Determined as follows: (A) the ending balance of all the classes less (B) the sum of (i) the ending balance of the class and (ii) the ending balance of all classes which are not subordinate to the class divided by (A).

LB-UBS Commercial Mortgage Trust
Commercial Mortgage Pass-Through Certificates
Series 2007-C1

Statement Date: 17-Sep-07
Payment Date: 17-Sep-07
Prior Payment: 17-Aug-07
Next Payment: 17-Oct-07
Record Date: 31-Aug-07

ABN AMRO Acct: 724493.1
Bond Interest Reconciliation Detail

Class	Prior Interest Due Date	Current Interest Due Date	Additions					Deductions			Distributable Certificate Interest	Interest Payment Amount
			Prior Interest Shortfall Due	Interest Accrual on Prior Shortfall	Prepayment Premiums	Yield Maintenance	Other Interest Proceeds (1)	Allocable PPIS	Deferred & Accretion Interest	Interest Loss Expense		
A-1	16-Aug-2007	16-Sep-2007	0.00	0.00	0.00	0.00	0.00	0.00	0.00	0.00	256,665.35	256,665.35
A-2	16-Aug-2007	16-Sep-2007	0.00	0.00	0.00	0.00	0.00	0.00	0.00	0.00	935,081.66	935,081.66
A-3	16-Aug-2007	16-Sep-2007	0.00	0.00	0.00	0.00	0.00	0.00	0.00	0.00	1,012,125.00	1,012,125.00
A-AB	16-Aug-2007	16-Sep-2007	0.00	0.00	0.00	0.00	0.00	0.00	0.00	0.00	427,737.50	427,737.50
A-4	16-Aug-2007	16-Sep-2007	0.00	0.00	0.00	0.00	0.00	0.00	0.00	0.00	5,225,350.52	5,225,350.52
A-1A	16-Aug-2007	16-Sep-2007	0.00	0.00	0.00	0.00	0.00	0.00	0.00	0.00	3,818,750.07	3,818,750.07
A-M	16-Aug-2007	16-Sep-2007	0.00	0.00	0.00	0.00	0.00	0.00	0.00	0.00	1,687,949.74	1,687,949.74
A-J	16-Aug-2007	16-Sep-2007	0.00	0.00	0.00	0.00	0.00	0.00	0.00	0.00	1,442,383.40	1,442,383.40
B	16-Aug-2007	16-Sep-2007	0.00	0.00	0.00	0.00	0.00	0.00	0.00	0.00	127,966.16	127,966.16
C	16-Aug-2007	16-Sep-2007	0.00	0.00	0.00	0.00	0.00	0.00	0.00	0.00	256,809.58	256,809.58
D	16-Aug-2007	16-Sep-2007	0.00	0.00	0.00	0.00	0.00	0.00	0.00	0.00	172,137.76	172,137.76
E	16-Aug-2007	16-Sep-2007	0.00	0.00	0.00	0.00	0.00	0.00	0.00	0.00	86,362.84	86,362.84
F	16-Aug-2007	16-Sep-2007	0.00	0.00	0.00	0.00	0.00	0.00	0.00	0.00	151,944.90	151,944.90
G	16-Aug-2007	16-Sep-2007	0.00	0.00	0.00	0.00	0.00	0.00	0.00	0.00	152,734.77	152,734.77
H	16-Aug-2007	16-Sep-2007	0.00	0.00	0.00	0.00	0.00	0.00	0.00	0.00	205,586.29	205,586.29
J	16-Aug-2007	16-Sep-2007	0.00	0.00	0.00	0.00	0.00	0.00	0.00	0.00	209,067.38	209,067.38
K	16-Aug-2007	16-Sep-2007	0.00	0.00	0.00	0.00	0.00	0.00	0.00	0.00	260,207.48	260,207.48
L	16-Aug-2007	16-Sep-2007	0.00	0.00	0.00	0.00	0.00	0.00	0.00	0.00	40,148.98	40,148.98
M	16-Aug-2007	16-Sep-2007	0.00	0.00	0.00	0.00	0.00	0.00	0.00	0.00	40,148.98	40,148.98
N	16-Aug-2007	16-Sep-2007	0.00	0.00	0.00	0.00	0.00	0.00	0.00	0.00	40,148.98	40,148.98
P	16-Aug-2007	16-Sep-2007	0.00	0.00	0.00	0.00	0.00	0.00	0.00	0.00	20,076.65	20,076.65
Q	16-Aug-2007	16-Sep-2007	0.00	0.00	0.00	0.00	0.00	0.00	0.00	0.00	40,148.98	40,148.98
S	16-Aug-2007	16-Sep-2007	0.00	0.00	0.00	0.00	0.00	0.00	0.00	0.00	40,148.98	40,148.98
T	16-Aug-2007	16-Sep-2007	0.00	0.00	0.00	0.00	0.00	0.00	0.00	0.00	160,595.18	160,296.39
BMP	16-Aug-2007	16-Sep-2007	0.00	0.00	0.00	0.00	0.00	0.00	185,604.28	0.00	148,527.27	148,527.27

(1) Other Interest Proceeds are additional interest amounts specifically allocated to the bond(s) and used in determining the Bondholder's Distributable Interest.

**LB-UBS Commercial Mortgage Trust
Commercial Mortgage Pass-Through Certificates
Series 2007-C1**

Statement Date: 17-Sep-07
Payment Date: 17-Sep-07
Prior Payment: 17-Aug-07
Next Payment: 17-Oct-07
Record Date: 31-Aug-07

**ABN AMRO Acct: 724493.1
Bond Interest Reconciliation Detail**

Class	Prior Interest Due Date	Current Interest Due Date	Additions					Deductions			Distributable Certificate Interest	Interest Payment Amount
			Prior Interest Shortfall Due	Interest Accrual on Prior Shortfall	Prepayment Premiums	Yield Maintenance	Other Interest Proceeds (1)	Allocable PPIS	Deferred & Accretion Interest	Interest Loss Expense		
XCL	16-Aug-2007	16-Sep-2007	0.00	0.00	0.00	0.00	0.00	0.00	0.00	0.00	51,613.70	51,613.70
XCP	16-Aug-2007	16-Sep-2007	0.00	0.00	0.00	0.00	0.00	0.00	0.00	0.00	470,492.78	470,492.78
XW	16-Aug-2007	16-Sep-2007	0.00	0.00	0.00	0.00	0.00	0.00	0.00	0.00	1,566,319.46	1,566,319.46
R-III	16-Aug-2007	16-Sep-2007	0.00	0.00	0.00	0.00	0.00	0.00	0.00	0.00	0.00	0.00
			0.00	0.00	0.00	0.00	0.00	0.00	185,604.28	0.00	19,047,230.34	19,046,931.55

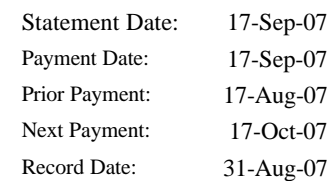
(1) Other Interest Proceeds are additional interest amounts specifically allocated to the bond(s) and used in determining the Bondholder's Distributable Interest.

LB-UBS Commercial Mortgage Trust
Commercial Mortgage Pass-Through Certificates
Series 2007-C1

Statement Date: 17-Sep-07
Payment Date: 17-Sep-07
Prior Payment: 17-Aug-07
Next Payment: 17-Oct-07
Record Date: 31-Aug-07

ABN AMRO Acct: 724493.1
Bond Principal Reconciliation

Class	Original Class Balance	Beginning Class Balance	Additions				Losses			Ending Class Balance	Rated Final Maturity	Credit Support	
			Scheduled Principal Payment	Unscheduled Principal Payment	Extra Principal Payment Amt	Prior Loss Reimburs.	Current Losses	Cumulative Losses	Interest on Losses			Original	Current
A-1	62,000,000.00	57,131,963.41	713,235.30	0.00	0.00	0.00	0.00	0.00	0.00	56,418,728.11	2/17/2040	24.83%	24.87%
A-2	211,000,000.00	211,000,000.00	0.00	0.00	0.00	0.00	0.00	0.00	0.00	211,000,000.00	2/17/2040	24.83%	24.87%
A-3	225,000,000.00	225,000,000.00	0.00	0.00	0.00	0.00	0.00	0.00	0.00	225,000,000.00	2/17/2040	24.83%	24.87%
A-AB	95,000,000.00	95,000,000.00	0.00	0.00	0.00	0.00	0.00	0.00	0.00	95,000,000.00	2/17/2040	24.83%	24.87%
A-4	1,156,051,000.00	1,156,051,000.00	0.00	0.00	0.00	0.00	0.00	0.00	0.00	1,156,051,000.00	2/17/2040	24.83%	24.87%
A-1A	850,172,000.00	850,027,841.68	21,187.52	0.00	0.00	0.00	0.00	0.00	0.00	850,006,654.16	2/17/2040	24.83%	24.87%
A-M	371,318,000.00	371,318,000.00	0.00	0.00	0.00	0.00	0.00	0.00	0.00	371,318,000.00	2/17/2040	14.09%	14.12%
A-J	315,620,000.00	315,620,000.00	0.00	0.00	0.00	0.00	0.00	0.00	0.00	315,620,000.00	2/17/2040	4.97%	4.97%
B	27,849,000.00	27,849,000.00	0.00	0.00	0.00	0.00	0.00	0.00	0.00	27,849,000.00	2/17/2040	4.16%	4.17%
C	55,697,000.00	55,697,000.00	0.00	0.00	0.00	0.00	0.00	0.00	0.00	55,697,000.00	2/17/2040	2.55%	2.55%
D	37,132,000.00	37,132,000.00	0.00	0.00	0.00	0.00	0.00	0.00	0.00	37,132,000.00	2/17/2040	1.48%	1.48%
E	18,566,000.00	18,566,000.00	0.00	0.00	0.00	0.00	0.00	0.00	0.00	18,566,000.00	2/17/2040	0.94%	0.94%
F	32,490,000.00	32,490,000.00	0.00	0.00	0.00	0.00	0.00	0.00	0.00	32,490,000.00	2/17/2040	0.00%	0.00%
G	32,491,000.00	32,491,000.00	0.00	0.00	0.00	0.00	0.00	0.00	0.00	32,491,000.00	2/17/2040	0.00%	0.00%
H	41,773,000.00	41,773,000.00	0.00	0.00	0.00	0.00	0.00	0.00	0.00	41,773,000.00	2/17/2040	0.00%	0.00%
J	41,773,000.00	41,773,000.00	0.00	0.00	0.00	0.00	0.00	0.00	0.00	41,773,000.00	2/17/2040	0.00%	0.00%
K	51,056,000.00	51,056,000.00	0.00	0.00	0.00	0.00	0.00	0.00	0.00	51,056,000.00	2/17/2040	0.00%	0.00%
L	9,283,000.00	9,283,000.00	0.00	0.00	0.00	0.00	0.00	0.00	0.00	9,283,000.00	2/17/2040	0.00%	0.00%
M	9,283,000.00	9,283,000.00	0.00	0.00	0.00	0.00	0.00	0.00	0.00	9,283,000.00	2/17/2040	0.00%	0.00%
N	9,283,000.00	9,283,000.00	0.00	0.00	0.00	0.00	0.00	0.00	0.00	9,283,000.00	2/17/2040	0.00%	0.00%
P	4,642,000.00	4,642,000.00	0.00	0.00	0.00	0.00	0.00	0.00	0.00	4,642,000.00	2/17/2040	0.00%	0.00%
Q	9,283,000.00	9,283,000.00	0.00	0.00	0.00	0.00	0.00	0.00	0.00	9,283,000.00	2/17/2040	0.00%	0.00%
S	9,283,000.00	9,283,000.00	0.00	0.00	0.00	0.00	0.00	0.00	0.00	9,283,000.00	2/17/2040	0.00%	0.00%



**LB-UBS Commercial Mortgage Trust
Commercial Mortgage Pass-Through Certificates
Series 2007-C1**

Statement Date: 17-Sep-07
Payment Date: 17-Sep-07
Prior Payment: 17-Aug-07
Next Payment: 17-Oct-07
Record Date: 31-Aug-07

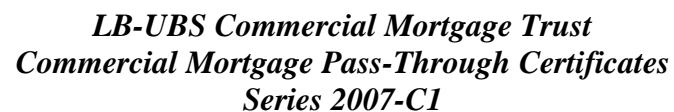
ABN AMRO Acct: 724493.1

Rating Information

		Original Ratings			Rating Change/Change Date(1)		
Class	CUSIP	Fitch	Moody's	S&P	Fitch	Moody's	S&P
A-1	50179AAA5	AAA		AAA			
A-2	50179AAB3	AAA		AAA			
A-3	50179AAC1	AAA		AAA			
A-AB	50179AAD9	AAA		AAA			
A-4	50179AAE7	AAA		AAA			
A-1A	50179AAF4	AAA		AAA			
A-M	50179AAG2	AAA		AAA			
A-J	50179AAH0	AAA		AAA			
B	50179AAJ6	AA+		AA+			
C	50179AAK3	AA		AA			
D	50179AAL1	AA-		AA-			
E	50179AAM9	A+		A+			
F	50179AAN7	A		A			
G	50179AAS6	A-		A-			
H	50179AAT4	BBB+		BBB+			
J	50179AAU1	BBB		BBB			
K	50179AAV9	BBB-		BBB-			
L	50179AAW7	BB+		BB+			
M	50179AAX5	BB		BB			
N	50179AAY3	BB-		BB-			
P	50179AAZ0	NR		B+			
Q	50179ABA4	NR		B			

NR - Designates that the class was not rated by the rating agency.

(1) Changed ratings provided on this report are based on information provided by the applicable rating agency via electronic transmission. It shall be understood that this transmission will generally have been provided to LaSalle within 30 days of the payment date listed on this statement. Because ratings may have changed during the 30 day window, or may not be being provided by the rating agency in an electronic format and therefore not being updated on this report, LaSalle recommends that investors obtain current rating information directly from the rating agency.



Statement Date: 17-Sep-07
Payment Date: 17-Sep-07
Prior Payment: 17-Aug-07
Next Payment: 17-Oct-07
Record Date: 31-Aug-07

Rating Information

NR - Designates that the class was not rated by the rating agency.

(1) Changed ratings provided on this report are based on information provided by the applicable rating agency via electronic transmission. It shall be understood that this transmission will generally have been provided to LaSalle within 30 days of the payment date listed on this statement. Because ratings may have changed during the 30 day window, or may not be being provided by the rating agency in an electronic format and therefore not being updated on this report, LaSalle recommends that investors obtain current rating information directly from the rating agency.

LB-UBS Commercial Mortgage Trust
Commercial Mortgage Pass-Through Certificates
Series 2007-C1

Statement Date: 17-Sep-07
Payment Date: 17-Sep-07
Prior Payment: 17-Aug-07
Next Payment: 17-Oct-07
Record Date: 31-Aug-07

ABN AMRO Acct: 724493.1
Asset-Backed Facts ~ 15 Month Historical Loan Status Summary

Distribution Date	Delinquency Aging Categories										Special Event Categories (1)					
	Delinq 1 Month		Delinq 2 Months		Delinq 3+ Months		Foreclosure		REO		Modifications		Specially Serviced		Bankruptcy	
	#	Balance	#	Balance	#	Balance	#	Balance	#	Balance	#	Balance	#	Balance	#	Balance
9/17/2007	0	0.00	0	0.00	0	0.00	0	0.00	0	0.00	0	0.00	0	0.00	0	0.00
	0.00%	0.00%	0.00%	0.00%	0.00%	0.00%	0.00%	0.00%	0.00%	0.00%	0.00%	0.00%	0.00%	0.00%	0.00%	0.00%
8/17/2007	0	0.00	0	0.00	0	0.00	0	0.00	0	0.00	0	0.00	0	0.00	0	0.00
	0.00%	0.00%	0.00%	0.00%	0.00%	0.00%	0.00%	0.00%	0.00%	0.00%	0.00%	0.00%	0.00%	0.00%	0.00%	0.00%
7/17/2007	0	0.00	0	0.00	0	0.00	0	0.00	0	0.00	0	0.00	0	0.00	0	0.00
	0.00%	0.00%	0.00%	0.00%	0.00%	0.00%	0.00%	0.00%	0.00%	0.00%	0.00%	0.00%	0.00%	0.00%	0.00%	0.00%
6/15/2007	0	0.00	0	0.00	0	0.00	0	0.00	0	0.00	0	0.00	0	0.00	0	0.00
	0.00%	0.00%	0.00%	0.00%	0.00%	0.00%	0.00%	0.00%	0.00%	0.00%	0.00%	0.00%	0.00%	0.00%	0.00%	0.00%
5/17/2007	0	0.00	0	0.00	0	0.00	0	0.00	0	0.00	0	0.00	0	0.00	0	0.00
	0.00%	0.00%	0.00%	0.00%	0.00%	0.00%	0.00%	0.00%	0.00%	0.00%	0.00%	0.00%	0.00%	0.00%	0.00%	0.00%
4/17/2007	0	0.00	0	0.00	0	0.00	0	0.00	0	0.00	0	0.00	0	0.00	0	0.00
	0.00%	0.00%	0.00%	0.00%	0.00%	0.00%	0.00%	0.00%	0.00%	0.00%	0.00%	0.00%	0.00%	0.00%	0.00%	0.00%
3/16/2007	0	0.00	0	0.00	0	0.00	0	0.00	0	0.00	0	0.00	0	0.00	0	0.00
	0.00%	0.00%	0.00%	0.00%	0.00%	0.00%	0.00%	0.00%	0.00%	0.00%	0.00%	0.00%	0.00%	0.00%	0.00%	0.00%

(1) Note: Modification, Specially Serviced & Bankruptcy Totals are Included in the Appropriate Delinquency Aging Category

LB-UBS Commercial Mortgage Trust
Commercial Mortgage Pass-Through Certificates
Series 2007-C1

Statement Date: 17-Sep-07
 Payment Date: 17-Sep-07
 Prior Payment: 17-Aug-07
 Next Payment: 17-Oct-07
 Record Date: 31-Aug-07

ABN AMRO Acct: 724493.1
Asset-Backed Facts ~ 15 Month Historical Loan Status Summary
Loan Group I

Distribution Date	Delinquency Aging Categories										Special Event Categories (1)					
	Delinq 1 Month		Delinq 2 Months		Delinq 3+ Months		Foreclosure		REO		Modifications		Specially Serviced		Bankruptcy	
	#	Balance	#	Balance	#	Balance	#	Balance	#	Balance	#	Balance	#	Balance	#	Balance
9/17/2007	0	0.00	0	0.00	0	0.00	0	0.00	0	0.00	0	0.00	0	0.00	0	0.00
	0.00%	0.00%	0.00%	0.00%	0.00%	0.00%	0.00%	0.00%	0.00%	0.00%	0.00%	0.00%	0.00%	0.00%	0.00%	0.00%
8/17/2007	0	0.00	0	0.00	0	0.00	0	0.00	0	0.00	0	0.00	0	0.00	0	0.00
	0.00%	0.00%	0.00%	0.00%	0.00%	0.00%	0.00%	0.00%	0.00%	0.00%	0.00%	0.00%	0.00%	0.00%	0.00%	0.00%
7/17/2007	0	0.00	0	0.00	0	0.00	0	0.00	0	0.00	0	0.00	0	0.00	0	0.00
	0.00%	0.00%	0.00%	0.00%	0.00%	0.00%	0.00%	0.00%	0.00%	0.00%	0.00%	0.00%	0.00%	0.00%	0.00%	0.00%
6/15/2007	0	0.00	0	0.00	0	0.00	0	0.00	0	0.00	0	0.00	0	0.00	0	0.00
	0.00%	0.00%	0.00%	0.00%	0.00%	0.00%	0.00%	0.00%	0.00%	0.00%	0.00%	0.00%	0.00%	0.00%	0.00%	0.00%
5/17/2007	0	0.00	0	0.00	0	0.00	0	0.00	0	0.00	0	0.00	0	0.00	0	0.00
	0.00%	0.00%	0.00%	0.00%	0.00%	0.00%	0.00%	0.00%	0.00%	0.00%	0.00%	0.00%	0.00%	0.00%	0.00%	0.00%
4/17/2007	0	0.00	0	0.00	0	0.00	0	0.00	0	0.00	0	0.00	0	0.00	0	0.00
	0.00%	0.00%	0.00%	0.00%	0.00%	0.00%	0.00%	0.00%	0.00%	0.00%	0.00%	0.00%	0.00%	0.00%	0.00%	0.00%
3/16/2007	0	0.00	0	0.00	0	0.00	0	0.00	0	0.00	0	0.00	0	0.00	0	0.00
	0.00%	0.00%	0.00%	0.00%	0.00%	0.00%	0.00%	0.00%	0.00%	0.00%	0.00%	0.00%	0.00%	0.00%	0.00%	0.00%

(1) Note: Modification, Specially Serviced & Bankruptcy Totals are Included in the Appropriate Delinquency Aging Category

LB-UBS Commercial Mortgage Trust
Commercial Mortgage Pass-Through Certificates
Series 2007-C1

Statement Date: 17-Sep-07
 Payment Date: 17-Sep-07
 Prior Payment: 17-Aug-07
 Next Payment: 17-Oct-07
 Record Date: 31-Aug-07

ABN AMRO Acct: 724493.1
Asset-Backed Facts ~ 15 Month Historical Loan Status Summary
Loan Group II

Distribution Date	Delinquency Aging Categories					Special Event Categories (1)										
	Delinq 1 Month		Delinq 2 Months		Delinq 3+ Months		Foreclosure		REO		Modifications		Specially Serviced		Bankruptcy	
	#	Balance	#	Balance	#	Balance	#	Balance	#	Balance	#	Balance	#	Balance	#	Balance
9/17/2007	0	0.00	0	0.00	0	0	0	0.00	0	0.00	0	0.00	0	0.00	0	0.00
	0.00%	0.00%	0.00%	0.00%	0.00%	0.00%	0.00%	0.00%	0.00%	0.00%	0.00%	0.00%	0.00%	0.00%	0.00%	0.00%
8/17/2007	0	0.00	0	0.00	0	0	0	0.00	0	0.00	0	0.00	0	0.00	0	0.00
	0.00%	0.00%	0.00%	0.00%	0.00%	0.00%	0.00%	0.00%	0.00%	0.00%	0.00%	0.00%	0.00%	0.00%	0.00%	0.00%
7/17/2007	0	0.00	0	0.00	0	0	0	0.00	0	0.00	0	0.00	0	0.00	0	0.00
	0.00%	0.00%	0.00%	0.00%	0.00%	0.00%	0.00%	0.00%	0.00%	0.00%	0.00%	0.00%	0.00%	0.00%	0.00%	0.00%
6/15/2007	0	0.00	0	0.00	0	0	0	0.00	0	0.00	0	0.00	0	0.00	0	0.00
	0.00%	0.00%	0.00%	0.00%	0.00%	0.00%	0.00%	0.00%	0.00%	0.00%	0.00%	0.00%	0.00%	0.00%	0.00%	0.00%
5/17/2007	0	0.00	0	0.00	0	0	0	0.00	0	0.00	0	0.00	0	0.00	0	0.00
	0.00%	0.00%	0.00%	0.00%	0.00%	0.00%	0.00%	0.00%	0.00%	0.00%	0.00%	0.00%	0.00%	0.00%	0.00%	0.00%
4/17/2007	0	0.00	0	0.00	0	0	0	0.00	0	0.00	0	0.00	0	0.00	0	0.00
	0.00%	0.00%	0.00%	0.00%	0.00%	0.00%	0.00%	0.00%	0.00%	0.00%	0.00%	0.00%	0.00%	0.00%	0.00%	0.00%
3/16/2007	0	0.00	0	0.00	0	0	0	0.00	0	0.00	0	0.00	0	0.00	0	0.00
	0.00%	0.00%	0.00%	0.00%	0.00%	0.00%	0.00%	0.00%	0.00%	0.00%	0.00%	0.00%	0.00%	0.00%	0.00%	0.00%

(1) Note: Modification, Specially Serviced & Bankruptcy Totals are Included in the Appropriate Delinquency Aging Category

LB-UBS Commercial Mortgage Trust
Commercial Mortgage Pass-Through Certificates
Series 2007-C1

Statement Date: 17-Sep-07
Payment Date: 17-Sep-07
Prior Payment: 17-Aug-07
Next Payment: 17-Oct-07
Record Date: 31-Aug-07

ABN AMRO Acct: 724493.1
Asset-Backed Facts ~ 15 Month Historical Loan Status Summary
Bethany Maryland Portfolio

Distribution Date	Delinquency Aging Categories					Special Event Categories (1)										
	Delinq 1 Month		Delinq 2 Months		Delinq 3+ Months		Foreclosure		REO		Modifications		Specially Serviced		Bankruptcy	
	#	Balance	#	Balance	#	Balance	#	Balance	#	Balance	#	Balance	#	Balance	#	Balance
9/17/2007	0	0.00	0	0.00	0	0	0	0.00	0	0.00	0	0.00	0	0.00	0	0.00
	0.00%	0.00%	0.00%	0.00%	0.00%	0.00%	0.00%	0.00%	0.00%	0.00%	0.00%	0.00%	0.00%	0.00%	0.00%	0.00%
8/17/2007	0	0.00	0	0.00	0	0	0	0.00	0	0.00	0	0.00	0	0.00	0	0.00
	0.00%	0.00%	0.00%	0.00%	0.00%	0.00%	0.00%	0.00%	0.00%	0.00%	0.00%	0.00%	0.00%	0.00%	0.00%	0.00%
7/17/2007	0	0.00	0	0.00	0	0	0	0.00	0	0.00	0	0.00	0	0.00	0	0.00
	0.00%	0.00%	0.00%	0.00%	0.00%	0.00%	0.00%	0.00%	0.00%	0.00%	0.00%	0.00%	0.00%	0.00%	0.00%	0.00%
6/15/2007	0	0.00	0	0.00	0	0	0	0.00	0	0.00	0	0.00	0	0.00	0	0.00
	0.00%	0.00%	0.00%	0.00%	0.00%	0.00%	0.00%	0.00%	0.00%	0.00%	0.00%	0.00%	0.00%	0.00%	0.00%	0.00%
5/17/2007	0	0.00	0	0.00	0	0	0	0.00	0	0.00	0	0.00	0	0.00	0	0.00
	0.00%	0.00%	0.00%	0.00%	0.00%	0.00%	0.00%	0.00%	0.00%	0.00%	0.00%	0.00%	0.00%	0.00%	0.00%	0.00%
4/17/2007	0	0.00	0	0.00	0	0	0	0.00	0	0.00	0	0.00	0	0.00	0	0.00
	0.00%	0.00%	0.00%	0.00%	0.00%	0.00%	0.00%	0.00%	0.00%	0.00%	0.00%	0.00%	0.00%	0.00%	0.00%	0.00%
3/16/2007	0	0.00	0	0.00	0	0	0	0.00	0	0.00	0	0.00	0	0.00	0	0.00
	0.00%	0.00%	0.00%	0.00%	0.00%	0.00%	0.00%	0.00%	0.00%	0.00%	0.00%	0.00%	0.00%	0.00%	0.00%	0.00%

(1) Note: Modification, Specially Serviced & Bankruptcy Totals are Included in the Appropriate Delinquency Aging Category

**LB-UBS Commercial Mortgage Trust
Commercial Mortgage Pass-Through Certificates
Series 2007-C1**

Statement Date: 17-Sep-07
Payment Date: 17-Sep-07
Prior Payment: 17-Aug-07
Next Payment: 17-Oct-07
Record Date: 31-Aug-07

ABN AMRO Acct: 724493.1

Delinquent Loan Detail

Disclosure Control #	Paid Thru Date	Current P&I Advance	Outstanding P&I Advances**	Out. Property Protection Advances	Loan Status Code (1)	Special Servicer Transfer Date	Foreclosure Date	Bankruptcy Date	REO Date
4	11-Aug-07	1,476,990.00	1,476,990.00	0.00	A				
7	11-Aug-07	713,984.38	713,984.38	0.00	A				
11	11-Aug-07	873,553.21	873,553.21	0.00	B				
12	11-Aug-07	312,000.00	312,000.00	0.00	B				
13	11-Aug-07	270,936.11	270,936.11	0.00	B				
16	11-Aug-07	303,154.46	303,154.46	0.00	B				
17	11-Aug-07	232,733.33	232,733.33	0.00	B				
31	11-Aug-07	101,138.89	101,138.89	0.00	B				
36	11-Aug-07	91,968.11	91,968.11	0.00	B				
38	11-Aug-07	89,424.03	89,424.03	0.00	B				
41	11-Aug-07	80,597.92	80,597.92	0.00	B				
42	11-Aug-07	79,253.75	79,253.75	0.00	B				
43	11-Aug-07	82,279.85	82,279.85	0.00	B				
44	11-Aug-07	85,360.18	85,360.18	0.00	B				
49	11-Aug-07	68,943.75	68,943.75	0.00	B				
53	11-Aug-07	63,319.45	63,319.45	0.00	B				
59	11-Aug-07	53,080.42	53,080.42	0.00	B				
69	11-Aug-07	43,962.50	43,962.50	0.00	B				
72	11-Aug-07	39,336.31	39,336.31	0.00	B				
79	11-Aug-07	31,887.17	31,887.17	0.00	A				
84	11-Aug-07	29,277.97	29,277.97	0.00	B				
86	11-Aug-07	30,190.23	30,190.23	0.00	B				
89	11-Aug-07	26,818.75	26,818.75	0.00	B				
90	11-Aug-07	26,585.42	26,585.42	0.00	B				
91	11-Aug-07	33,266.94	33,266.94	0.00	B				
92	11-Aug-07	26,266.67	26,266.67	0.00	B				
94	11-Aug-07	24,307.38	24,307.38	0.00	B				
(1) :Legend : A. In Grace Period 1. Delinq. 1 month 3. Delinquent 3 + months 5. Non Performing Matured Balloon 9. REO B. Late Payment but < 1 month delinq. 2. Delinq. 2 months 4. Performing Matured Balloon 7. Foreclosure									

** Outstanding P&I Advances include the current period P&I Advances and may include Servicer Advances.

**LB-UBS Commercial Mortgage Trust
Commercial Mortgage Pass-Through Certificates
Series 2007-C1**

Statement Date: 17-Sep-07
Payment Date: 17-Sep-07
Prior Payment: 17-Aug-07
Next Payment: 17-Oct-07
Record Date: 31-Aug-07

ABN AMRO Acct: 724493.1

Delinquent Loan Detail

Disclosure Control #	Paid Thru Date	Current P&I Advance	Outstanding P&I Advances**	Out. Property Protection Advances	Loan Status Code (1)	Special Servicer Transfer Date	Foreclosure Date	Bankruptcy Date	REO Date
95	11-Aug-07	28,615.04	28,615.04	0.00	B				
98	11-Aug-07	22,688.07	22,688.07	0.00	B				
10A	11-Aug-07	276,104.84	276,104.84	0.00	B				
10B	11-Aug-07	76,012.66	76,012.66	0.00	B				
10D	11-Aug-07	57,009.50	57,009.50	0.00	B				
10E	11-Aug-07	8,942.66	8,942.66	0.00	B				
110	11-Aug-07	19,216.39	19,216.39	0.00	B				
111	11-Aug-07	18,954.61	18,954.61	0.00	A				
114	11-Aug-07	18,406.51	18,406.51	0.00	B				
116	11-Aug-07	24,493.79	24,493.79	0.00	A				
122	11-Aug-07	16,204.45	16,204.45	0.00	A				
123	11-Aug-07	16,116.00	16,116.00	0.00	B				
125	11-Aug-07	16,157.02	16,157.02	0.00	A				
127	11-Aug-07	17,326.00	17,326.00	0.00	B				
130	11-Aug-07	12,320.00	12,320.00	0.00	A				
131	11-Aug-07	12,157.33	12,157.33	0.00	B				
132	11-Aug-07	10,058.89	10,058.89	0.00	A				
142	11-Aug-07	148,356.61	148,356.61	0.00					
Total		6,089,757.55	6,089,757.55						
(1) :Legend : A. In Grace Period 1. Delinq. 1 month 3. Delinquent 3 + months 5. Non Performing Matured Balloon 9. REO B. Late Payment but < 1 month delinq. 2. Delinq. 2 months 4. Performing Matured Balloon 7. Foreclosure									

** Outstanding P&I Advances include the current period P&I Advances and may include Servicer Advances.

**LB-UBS Commercial Mortgage Trust
Commercial Mortgage Pass-Through Certificates
Series 2007-C1**

Statement Date: 17-Sep-07
Payment Date: 17-Sep-07
Prior Payment: 17-Aug-07
Next Payment: 17-Oct-07
Record Date: 31-Aug-07

**ABN AMRO Acct: 724493.1
Asset-Backed Facts ~ 15 Month Historical Payoff/Loss Summary**

Distribution Date	Ending Pool (1)		Payoffs (2)		Penalties		Appraisal Reduct. (2)		Liquidations (2)		Realized Losses (2)		Remaining Term		Curr Weighted Avg.	
	#	Balance	#	Balance	#	Amount	#	Balance	#	Balance	#	Amount	Life	Amort	Coupon	Remit
17-Sep-07	146	3,742,124,601	0	0	0	0	0	0	0	0	0	0	98	321	6.13%	6.11%
	,866.67%	99.88%	0.00%	0.00%			0.00%	0.00%	0.00%	0.00%	0.00%	0.00%				
17-Aug-07	146	3,742,673,420	0	0	0	0	0	0	0	0	0	0	99	322	6.13%	6.11%
	,866.67%	99.89%	0.00%	0.00%			0.00%	0.00%	0.00%	0.00%	0.00%	0.00%				
17-Jul-07	146	3,743,219,665	0	0	0	0	0	0	0	0	0	0	100	323	5.93%	5.91%
	,866.67%	99.91%	0.00%	0.00%			0.00%	0.00%	0.00%	0.00%	0.00%	0.00%				
15-Jun-07	146	3,743,905,659	0	0	0	0	0	0	0	0	0	0	101	324	6.13%	6.11%
	,866.67%	99.93%	0.00%	0.00%			0.00%	0.00%	0.00%	0.00%	0.00%	0.00%				
17-May-07	146	3,744,877,941	0	0	0	0	0	0	0	0	0	0	102	325	5.99%	5.97%
	,866.67%	99.95%	0.00%	0.00%			0.00%	0.00%	0.00%	0.00%	0.00%	0.00%				
17-Apr-07	142	3,745,415,085	0	0	0	0	0	0	0	0	0	0	103	326	6.19%	6.17%
	,733.33%	99.97%	0.00%	0.00%			0.00%	0.00%	0.00%	0.00%	0.00%	0.00%				
16-Mar-07	142	3,745,803,669	0	0	0	0	0	0	0	0	0	0	104	326	5.49%	5.47%
	,733.33%	99.98%	0.00%	0.00%			0.00%	0.00%	0.00%	0.00%	0.00%	0.00%				

(1) Percentage based on pool as of cutoff. (2) Percentage based on pool as of beginning of period.

**LB-UBS Commercial Mortgage Trust
Commercial Mortgage Pass-Through Certificates
Series 2007-C1**

Statement Date: 17-Sep-07
Payment Date: 17-Sep-07
Prior Payment: 17-Aug-07
Next Payment: 17-Oct-07
Record Date: 31-Aug-07

**ABN AMRO Acct: 724493.1
Asset-Backed Facts ~ 15 Month Historical Payoff/Loss Summary
Loan Group I**

Distribution Date	Ending Pool (1)		Payoffs (2)		Penalties		Appraisal Reduct. (2)		Liquidations (2)		Realized Losses (2)		Remaining Term		Curr Weighted Avg.	
	#	Balance	#	Balance	#	Amount	#	Balance	#	Balance	#	Amount	Life	Amort	Coupon	Remit
17-Sep-07	105	2,857,423,502	0	0	0	0	0	0	0	0	0	0	104	318	6.15%	6.12%
	,500.00%	76.27%	0.00%	0.00%			0.00%	0.00%	0.00%	0.00%	0.00%	0.00%				
17-Aug-07	105	2,858,136,737	0	0	0	0	0	0	0	0	0	0	105	319	6.15%	6.12%
	,500.00%	76.29%	0.00%	0.00%			0.00%	0.00%	0.00%	0.00%	0.00%	0.00%				
17-Jul-07	105	2,858,846,514	0	0	0	0	0	0	0	0	0	0	106	320	5.95%	5.92%
	,500.00%	76.30%	0.00%	0.00%			0.00%	0.00%	0.00%	0.00%	0.00%	0.00%				
15-Jun-07	105	2,859,685,399	0	0	0	0	0	0	0	0	0	0	107	321	0.62%	6.12%
	,500.00%	76.33%	0.00%	0.00%			0.00%	0.00%	0.00%	0.00%	0.00%	0.00%				
17-May-07	105	2,860,387,663	0	0	0	0	0	0	0	0	0	0	108	322	5.95%	5.92%
	,500.00%	76.35%	0.00%	0.00%			0.00%	0.00%	0.00%	0.00%	0.00%	0.00%				
17-Apr-07	105	2,861,219,312	0	0	0	0	0	0	0	0	0	0	110	323	6.14%	6.12%
	,500.00%	76.37%	0.00%	0.00%			0.00%	0.00%	0.00%	0.00%	0.00%	0.00%				
16-Mar-07	105	2,861,914,111	0	0	0	0	0	0	0	0	0	0	111	323	5.55%	5.53%
	,500.00%	76.39%	0.00%	0.00%			0.00%	0.00%	0.00%	0.00%	0.00%	0.00%				

(1) Percentage based on pool as of cutoff. (2) Percentage based on pool as of beginning of period.

**LB-UBS Commercial Mortgage Trust
Commercial Mortgage Pass-Through Certificates
Series 2007-C1**

Statement Date: 17-Sep-07
Payment Date: 17-Sep-07
Prior Payment: 17-Aug-07
Next Payment: 17-Oct-07
Record Date: 31-Aug-07

**ABN AMRO Acct: 724493.1
Asset-Backed Facts ~ 15 Month Historical Payoff/Loss Summary
Loan Group II**

Distribution Date	Ending Pool (1)		Payoffs (2)		Penalties		Appraisal Reduct. (2)		Liquidations (2)		Realized Losses (2)		Remaining Term		Curr Weighted Avg.	
	#	Balance	#	Balance	#	Amount	#	Balance	#	Balance	#	Amount	Life	Amort	Coupon	Remit
17-Sep-07	40	850,006,715	0	0	0	0	0	0	0	0	0	0	79	352	6.12%	6.09%
	,333.33%	22.69%	0.00%	0.00%			0.00%	0.00%	0.00%	0.00%	0.00%	0.00%				
17-Aug-07	40	850,027,903	0	0	0	0	0	0	0	0	0	0	80	353	6.12%	6.09%
	,333.33%	22.69%	0.00%	0.00%			0.00%	0.00%	0.00%	0.00%	0.00%	0.00%				
17-Jul-07	40	850,048,983	0	0	0	0	0	0	0	0	0	0	81	354	5.92%	5.90%
	,333.33%	22.69%	0.00%	0.00%			0.00%	0.00%	0.00%	0.00%	0.00%	0.00%				
15-Jun-07	40	850,073,822	0	0	0	0	0	0	0	0	0	0	82	355	6.12%	6.09%
	,333.33%	22.69%	0.00%	0.00%			0.00%	0.00%	0.00%	0.00%	0.00%	0.00%				
17-May-07	40	850,094,670	0	0	0	0	0	0	0	0	0	0	83	356	5.92%	5.90%
	,333.33%	22.69%	0.00%	0.00%			0.00%	0.00%	0.00%	0.00%	0.00%	0.00%				
17-Apr-07	36	850,119,285	0	0	0	0	0	0	0	0	0	0	83	357	6.12%	6.09%
	,200.00%	22.69%	0.00%	0.00%			0.00%	0.00%	0.00%	0.00%	0.00%	0.00%				
16-Mar-07	36	850,139,902	0	0	0	0	0	0	0	0	0	0	84	358	5.52%	5.50%
	,200.00%	22.69%	0.00%	0.00%			0.00%	0.00%	0.00%	0.00%	0.00%	0.00%				

(1) Percentage based on pool as of cutoff. (2) Percentage based on pool as of beginning of period.

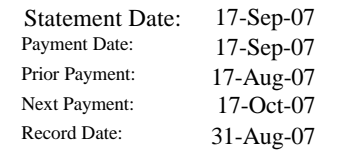
**LB-UBS Commercial Mortgage Trust
Commercial Mortgage Pass-Through Certificates
Series 2007-C1**

Statement Date: 17-Sep-07
Payment Date: 17-Sep-07
Prior Payment: 17-Aug-07
Next Payment: 17-Oct-07
Record Date: 31-Aug-07

**ABN AMRO Acct: 724493.1
Asset-Backed Facts ~ 15 Month Historical Payoff/Loss Summary
Bethany Maryland Portfolio**

Distribution Date	Ending Pool (1)		Payoffs (2)		Penalties		Appraisal Reduct. (2)		Liquidations (2)		Realized Losses (2)		Remaining Term		Curr Weighted Avg.	
	#	Balance	#	Balance	#	Amount	#	Balance	#	Balance	#	Amount	Life	Amort	Coupon	Remit
17-Sep-07	1	34,694,384	0	0	0	0	0	0	0	0	0	0	51		5.17%	5.16%
	33.33%	0.93%	0.00%	0.00%			0.00%	0.00%	0.00%	0.00%	0.00%	0.00%				
17-Aug-07	1	34,508,780	0	0	0	0	0	0	0	0	0	0	52		5.17%	5.16%
	33.33%	0.92%	0.00%	0.00%			0.00%	0.00%	0.00%	0.00%	0.00%	0.00%				
17-Jul-07	1	34,324,169	0	0	0	0	0	0	0	0	0	0	53		5.00%	4.99%
	33.33%	0.92%	0.00%	0.00%			0.00%	0.00%	0.00%	0.00%	0.00%	0.00%				
15-Jun-07	1	34,146,437	0	0	0	0	0	0	0	0	0	0	54		5.10%	5.09%
	33.33%	0.91%	0.00%	0.00%			0.00%	0.00%	0.00%	0.00%	0.00%	0.00%				
17-May-07	1	34,395,608	0	0	0	0	0	0	0	0	0	0	55		11.24%	11.24%
	33.33%	0.92%	0.00%	0.00%			0.00%	0.00%	0.00%	0.00%	0.00%	0.00%				
17-Apr-07	1	34,076,488	0	0	0	0	0	0	0	0	0	0	56		11.62%	11.62%
	33.33%	0.91%	0.00%	0.00%			0.00%	0.00%	0.00%	0.00%	0.00%	0.00%				
16-Mar-07	1	33,749,656	0	0	0	0	0	0	0	0	0	0	57		0.00%	-0.02%
	33.33%	0.90%	0.00%	0.00%			0.00%	0.00%	0.00%	0.00%	0.00%	0.00%				

(1) Percentage based on pool as of cutoff. (2) Percentage based on pool as of beginning of period.



LB-UBS Commercial Mortgage Trust
Commercial Mortgage Pass-Through Certificates
Series 2007-C1

Statement Date: 17-Sep-07
Payment Date: 17-Sep-07
Prior Payment: 17-Aug-07
Next Payment: 17-Oct-07
Record Date: 31-Aug-07

ABN AMRO Acct: 724493.1
Mortgage Loan Characteristics

Distribution of Principal Balances

Current Scheduled Balance	# of Loans	Scheduled Balance	% of Balance	Weighted Average		
				Term	Coupon	PFY DSCR
0 to 2,000,000	11	18,913,726	0.51%	106	6.12%	0.00
2,000,000 to 4,000,000	26	88,065,717	2.35%	108	5.95%	0.00
4,000,000 to 6,000,000	23	112,778,809	3.01%	110	5.92%	0.00
6,000,000 to 8,000,000	12	84,789,897	2.27%	106	5.92%	0.00
8,000,000 to 10,000,000	9	81,953,120	2.19%	118	5.83%	0.32
10,000,000 to 15,000,000	19	229,856,807	6.14%	102	5.92%	0.07
15,000,000 to 20,000,000	15	266,664,053	7.13%	98	5.88%	0.00
20,000,000 to 25,000,000	6	142,600,000	3.81%	111	5.79%	0.00
25,000,000 to 50,000,000	10	383,985,564	10.26%	87	6.44%	0.34
50,000,000 to 75,000,000	5	276,791,664	7.40%	98	5.87%	0.00
75,000,000 to 100,000,000	1	79,045,245	2.11%	103	5.59%	0.00
100,000,000 to 125,000,000	3	337,280,000	9.01%	71	6.11%	0.00
125,000,000 & Above	6	1,639,400,000	43.81%	102	5.96%	0.00
146 3,742,124,601 100.00%						

Average Schedule Balance 25,630,990
Maximum Schedule Balance 362,000,000
Minimum Schedule Balance 1,225,000

Distribution of Remaining Term (Fully Amortizing)

Fully Amortizing Mortgage Loans	# of Loans	Scheduled Balance	% of Balance	Weighted Average		
				Term	Coupon	PFY DSCR
0 to 60	0	0	0.00%	0	0.00%	0.00
61 to 84	0	0	0.00%	0	0.00%	0.00
85 to 120	1	79,045,245	2.11%	103	5.59%	0.00
121 to 144	0	0	0.00%	0	0.00%	0.00
145 & Above	0	0	0.00%	0	0.00%	0.00
1 79,045,245 2.11%						

Distribution of Mortgage Interest Rates

Current Mortgage Interest Rate	# of Loans	Scheduled Balance	% of Balance	Weighted Average		
				Term	Coupon	PFY DSCR
0.000% to 5.500%	1	29,438,051	0.79%	112	5.27%	4.50
5.501% to 5.750%	39	1,536,523,745	41.06%	102	5.67%	0.00
5.751% to 6.000%	59	679,972,442	18.17%	104	5.86%	0.03
6.001% to 6.250%	27	631,315,971	16.87%	97	6.05%	0.04
6.251% to 6.500%	11	587,776,879	15.71%	100	6.39%	0.00
6.501% & Above	9	277,097,513	7.40%	58	7.18%	0.00
146 3,742,124,601 100.00%						

Minimum Mortgage Interest Rate 5.265%
Maximum Mortgage Interest Rate 11.246%

Distribution of Remaining Term (Balloon)

Balloon Mortgage Loans	# of Loans	Scheduled Balance	% of Balance	Weighted Average		
				Term	Coupon	PFY DSCR
0 to 60	18	714,765,715	19.10%	51	6.33%	0.00
61 to 84	3	224,865,417	6.01%	76	6.42%	0.00
85 to 120	122	2,698,268,224	72.11%	112	5.87%	0.07
121 to 144	1	15,680,000	0.42%	135	6.38%	0.00
145 & Above	1	9,500,000	0.25%	171	6.45%	0.00
145 3,663,079,356 97.89%						

Minimum Remaining Term 49
Maximum Remaining Term 171

LB-UBS Commercial Mortgage Trust
Commercial Mortgage Pass-Through Certificates
Series 2007-C1

Statement Date: 17-Sep-07
Payment Date: 17-Sep-07
Prior Payment: 17-Aug-07
Next Payment: 17-Oct-07
Record Date: 31-Aug-07

ABN AMRO Acct: 724493.1
Mortgage Loan Characteristics

Distribution of DSCR (PFY)

Debt Service Coverage Ratio	# of Loans	Scheduled Balance	% of Balance	WAMM	WAC	PFY DSCR
Unknown	143	3,690,678,157	98.63%	98	6.00%	0.00
	143	3,690,678,157	98.63%			

Maximum DSCR 4.500
Minimum DSCR 1.350

Distribution of DSCR (Cutoff)

Debt Service Coverage Ratio	# of Loans	Scheduled Balance	% of Balance	WAMM	WAC	PFY DSCR
0.000 1.190	15	1,138,125,017	30.41%	98	5.88%	0.02
1.200 1.290	68	1,116,458,951	29.83%	95	5.93%	0.02
1.300 1.399	14	118,081,776	3.16%	115	5.89%	0.00
1.400 1.499	22	137,032,216	3.66%	103	5.84%	0.00
1.500 1.599	12	374,932,000	10.02%	111	6.23%	0.00
1.600 1.699	9	594,111,345	15.88%	99	6.15%	0.00
1.700 1.799	1	20,000,000	0.53%	112	5.95%	0.00
1.800 1.899	0	0	0.00%	0	0.00%	0.00
1.900 1.999	1	79,045,245	2.11%	103	5.59%	0.00
2.000 & Above	4	164,338,051	4.39%	65	6.36%	0.81
	146	3,742,124,601	100.00%			

Maximum DSCR 4.450
Minimum DSCR 1.060

Geographic Distribution

Geographic Location	# of Loans	Scheduled Balance	% of Balance	WAMM	WAC	PFY DSCR
Undefined	44	1,117,462,033	29.86%	86	6.16%	0.12
Nebraska	17	775,686,102	20.73%	109	5.73%	0.00
California	18	637,970,352	17.05%	102	6.10%	0.03
Massachusetts	6	577,477,636	15.43%	92	6.02%	0.00
Florida	19	266,685,446	7.13%	103	5.77%	0.00
Illinois	9	87,726,480	2.34%	111	5.85%	0.00
Michigan	10	60,848,058	1.63%	120	6.03%	0.00
Ohio	5	56,332,524	1.51%	111	5.86%	0.00
Colorado	5	36,900,000	0.99%	111	5.96%	0.00
Alabama	2	26,450,000	0.71%	126	6.08%	0.00
Washington	2	22,714,053	0.61%	110	5.87%	0.00
Prince Edward Island	3	21,427,917	0.57%	92	6.04%	1.23
Indiana	4	20,944,000	0.56%	111	5.85%	0.00
Utah	1	20,000,000	0.53%	112	5.70%	0.00
Oregon	1	13,500,000	0.36%	112	5.95%	0.00
	146	3,742,124,601	100.00%			

ABN AMRO Acct: 724493.1
Mortgage Loan Characteristics

Distribution of Property Types

[illegible]

Distribution of Loan Seasoning

Number of Months	# of Loans	Scheduled Balance	% of Balance	WAMM	WAC	PFY DSCR
	0	0	0.00%			

Distribution of Amortization Type

[illegible]

Distribution of Year Loans Maturing

Year	# of Loans	Scheduled Balance	% of Balance	WAMM	WAC	PFY DSCR
2007	0	0	0.00%	0	0.00%	0.00
2008	0	0	0.00%	0	0.00%	0.00
2009	0	0	0.00%	0	0.00%	0.00
2010	0	0	0.00%	0	0.00%	0.00
2011	13	554,865,715	14.83%	51	6.48%	0.00
2012	5	159,900,000	4.27%	52	5.81%	0.00
2013	1	3,400,000	0.09%	75	5.77%	0.00
2014	2	221,465,417	5.92%	76	6.43%	0.00
2015	0	0	0.00%	0	0.00%	0.00
2016	62	678,261,984	18.13%	110	5.81%	0.00
2017	61	2,099,051,486	56.09%	112	5.88%	0.08
2018 & Greater	2	25,180,000	0.67%	149	6.41%	0.00
	146	3,742,124,601	100.00%			

**LB-UBS Commercial Mortgage Trust
Commercial Mortgage Pass-Through Certificates
Series 2007-C1**

Statement Date: 17-Sep-07
Payment Date: 17-Sep-07
Prior Payment: 17-Aug-07
Next Payment: 17-Oct-07
Record Date: 31-Aug-07

ABN AMRO Acct: 724493.1

Loan Level Detail

Disclosure Control #	Group	Property Type	Maturity Date	PFY DSCR	Operating Statement Date	Geo. Location	Ending Principal Balance	Note Rate	Scheduled P&I	Prepayment Amount	Prepayment Date	Loan Status Code (1)
1	LUBS07C10001	Office	11-Jan-17	0.00		Ma	362,000,000	5.66%	1,764,036			
2	LUBS07C10001	Office	11-Jan-17	0.00		Ne	340,000,000	5.68%	1,662,978			
3	LUBS07C10001		11-Jan-17	0.00		Ca	300,000,000	6.05%	1,561,883			
4	LUBS07C10001	Office	11-Jan-17	0.00		Di	270,000,000	6.37%	1,481,490			A
5	LUBS07C10001	Office	11-Jan-14	0.00		Mu	217,000,000	6.44%	1,202,451			
6	LUBS07C10002	Office	11-Dec-11	0.00		Ma	150,400,000	5.73%	741,956			
7	LUBS07C10001	Office	11-Nov-11	0.00		Mu	125,000,000	6.65%	716,068			A
8	LUBS07C10001	Office	11-Jan-17	0.00		Ne	110,000,000	5.57%	527,413			
9	LUBS07C10002	Office	11-Dec-11	0.00		Te	102,280,000	6.02%	529,900			
11	LUBS07C10001	Mixed Use	11-Nov-16	0.00		Ne	79,045,245	5.59%	874,216			B
12	LUBS07C10001	Mixed Use	11-Jan-12	0.00		Te	64,000,000	5.70%	314,133			B
13	LUBS07C10001	Mixed Use	11-Jan-17	0.00		Ne	55,000,000	5.74%	271,853			B
14	LUBS07C10002	Mixed Use	11-Dec-16	0.00		Fl	54,000,000	5.79%	269,235			
15	LUBS07C10001		11-Feb-17	0.00		Ca	52,500,000	6.34%	286,395			
16	LUBS07C10001		11-Jan-17	0.00		Il	51,291,664	5.82%	304,010			B
17	LUBS07C10002		11-Dec-16	0.00		Ca	48,000,000	5.65%	233,533			B
18	LUBS07C10002		11-Feb-17	0.00		Ne	45,900,000	6.16%	243,474			
19	LUBS07C10002		11-Jan-12	0.00		Te	44,000,000	5.80%	219,756			
20	LUBS07C10001		11-Dec-16	0.00		Oh	43,000,000	5.87%	217,168			
21	LUBS07C10002		11-Nov-11	0.00		Ne	30,000,000	6.05%	156,292			
22	LUBS07C10001		11-Jan-17	0.00		Ca	29,803,129	6.68%	193,186			
23	LUBS07C10001		1-Jan-17	4.50	31-Dec-06	Ke	29,438,051	5.27%	202,405			
24	LUBS07C10001		11-Jan-17	0.00		Fl	29,750,000	5.52%	141,412			

* NOI and DSCR, if available and reportable under the terms of the trust agreement, are based on information obtained from the related borrower, and no other party to the agreement shall be held liable for the accuracy or methodology used to determine such figures.

(1) Legend: A. In Grace Period 1. Delinquent 1 month 3. Delinquent 3+ months 5. Non Performing Matured Balloon 9. REO
B. Late Payment but < 1 month delinq 2. Delinquent 2 months 4. Performing Matured Balloon 7. Foreclosure

**LB-UBS Commercial Mortgage Trust
Commercial Mortgage Pass-Through Certificates
Series 2007-C1**

Statement Date: 17-Sep-07
Payment Date: 17-Sep-07
Prior Payment: 17-Aug-07
Next Payment: 17-Oct-07
Record Date: 31-Aug-07

ABN AMRO Acct: 724493.1

Loan Level Detail

Disclosure Control #	Group	Property Type	Maturity Date	PFY DSCR	Operating Statement Date	Geo. Location	Ending Principal Balance	Note Rate	Scheduled P&I	Prepayment Amount	Prepayment Date	Loan Status Code (1)
25	LUBS07C10001		11-Jan-17	0.00		Fl	25,000,000	5.68%	122,278			
26	LUBS07C10002		11-Nov-16	0.00		Ma	25,000,000	5.78%	124,431			
27	LUBS07C10001		11-Nov-16	0.00		Fl	23,920,000	5.85%	120,497			
28	LUBS07C10002		11-Jan-17	0.00		Fl	23,680,000	5.77%	117,657			
29	LUBS07C10001		11-Jan-17	0.00		Ca	23,000,000	5.96%	118,041			
30	LUBS07C10001		11-Dec-16	0.00		Ca	22,000,000	5.73%	108,552			
31	LUBS07C10001		11-Jan-17	0.00		Co	20,000,000	5.95%	102,472			B
32	LUBS07C10001		11-Jan-17	0.00		Ut	20,000,000	5.70%	98,167			
33	LUBS07C10002		11-Jan-17	0.00		Ne	20,000,000	6.04%	104,022			
34	LUBS07C10002		11-Jan-12	0.00		Ca	19,250,000	5.87%	97,303			
35	LUBS07C10001		11-Dec-16	0.00		Ne	19,000,000	5.55%	90,804			
36	LUBS07C10002		11-Jan-17	0.00		Te	18,100,000	5.92%	92,270			B
37	LUBS07C10001		11-Dec-16	0.00		Ne	18,100,000	5.82%	90,711			
38	LUBS07C10001		11-Jan-17	0.00		Rh	18,025,000	5.80%	90,025			B
39	LUBS07C10002		11-Nov-16	0.00		Wa	17,824,053	5.87%	106,419			
40	LUBS07C10002		11-Jan-12	0.00		Fl	16,700,000	5.98%	85,996			
41	LUBS07C10002		11-Dec-11	0.00		Fl	16,500,000	5.75%	81,698			B
42	LUBS07C10001		11-Jan-17	0.00		Rh	15,975,000	5.80%	79,786			B
43	LUBS07C10001		11-Jan-12	0.00		Vi	15,950,000	6.01%	82,546			B
44	LUBS07C10001		11-Dec-18	0.00		AL	15,680,000	6.38%	86,144			B
45	LUBS07C10002		11-Dec-16	0.00		Te	15,560,000	5.89%	78,919			
46	LUBS07C10001		11-Jan-17	0.00		Fl	14,750,000	5.70%	72,398			
47	LUBS07C10001		11-Jan-17	0.00		Fl	14,500,000	5.70%	71,171			
* NOI and DSCR, if available and reportable under the terms of the trust agreement, are based on information obtained from the related borrower, and no other party to the agreement shall be held liable for the accuracy or methodology used to determine such figures.												
(1) Legend: A. In Grace Period 1. Delinquent 1 month 3. Delinquent 3+ months 5. Non Performing Matured Balloon 9. REO B. Late Payment but < 1 month delinq 2. Delinquent 2 months 4. Performing Matured Balloon 7. Foreclosure												

**LB-UBS Commercial Mortgage Trust
Commercial Mortgage Pass-Through Certificates
Series 2007-C1**

Statement Date: 17-Sep-07
Payment Date: 17-Sep-07
Prior Payment: 17-Aug-07
Next Payment: 17-Oct-07
Record Date: 31-Aug-07

ABN AMRO Acct: 724493.1

Loan Level Detail

Disclosure Control #	Group	Property Type	Maturity Date	PFY DSCR	Operating Statement Date	Geo. Location	Ending Principal Balance	Note Rate	Scheduled P&I	Prepayment Amount	Prepayment Date	Loan Status Code (1)
48	LUBS07C10001		11-Dec-16	0.00		Ca	13,600,000	5.82%	68,159			
49	LUBS07C10001		11-Jan-17	0.00		Or	13,500,000	5.95%	69,169			B
50	LUBS07C10001		11-Nov-16	0.00		Ne	13,200,000	6.03%	68,541			
51	LUBS07C10002		11-Dec-16	0.00		Te	13,100,000	5.89%	66,442			
52	LUBS07C10001		11-Jan-17	1.35	31-Dec-06	Ca	12,651,807	5.94%	75,952			
53	LUBS07C10001		11-Dec-16	0.00		Ca	12,500,000	5.96%	64,153			B
54	LUBS07C10001		11-Dec-16	0.00		Io	12,085,000	5.68%	59,109			
55	LUBS07C10001		11-Dec-16	0.00		Io	11,622,000	5.68%	56,844			
56	LUBS07C10001		11-Dec-16	0.00		Ka	11,203,000	5.68%	54,795			
57	LUBS07C10001		11-Jan-17	0.00		AL	10,770,000	5.65%	52,399			
58	LUBS07C10001		11-Nov-16	0.00		Ne	10,500,000	6.03%	54,521			
59	LUBS07C10001		11-Dec-16	0.00		Mi	10,500,000	5.89%	53,255			B
60	LUBS07C10002		11-Jan-17	0.00		Fl	10,400,000	5.77%	51,674			
61	LUBS07C10001		11-Dec-16	0.00		Io	10,375,000	5.68%	50,745			
62	LUBS07C10002		11-Jan-17	0.00		Te	9,550,000	5.56%	45,723			
63	LUBS07C10001		11-Dec-21	0.00		Mi	9,500,000	6.45%	52,765			
64	LUBS07C10001		11-Feb-17	2.81	31-Dec-06	Pe	9,356,586	6.01%	56,538			
65	LUBS07C10001		11-Dec-16	0.00		Ne	9,243,000	5.68%	45,209			
66	LUBS07C10002		11-Jan-17	0.00		Te	9,150,000	5.56%	43,808			
67	LUBS07C10001		11-Aug-16	0.00		Mi	9,053,534	6.19%	48,266			
68	LUBS07C10002		11-Jan-17	0.00		Te	9,000,000	5.56%	43,090			
69	LUBS07C10001		11-Dec-16	0.00		Ca	9,000,000	5.75%	44,563			B
70	LUBS07C10002		11-Feb-17	0.00		Te	8,100,000	5.69%	39,688			
* NOI and DSCR, if available and reportable under the terms of the trust agreement, are based on information obtained from the related borrower, and no other party to the agreement shall be held liable for the accuracy or methodology used to determine such figures.												
(1) Legend: A. In Grace Period 1. Delinquent 1 month 3. Delinquent 3+ months 5. Non Performing Matured Balloon 9. REO B. Late Payment but < 1 month delinq 2. Delinquent 2 months 4. Performing Matured Balloon 7. Foreclosure												

**LB-UBS Commercial Mortgage Trust
Commercial Mortgage Pass-Through Certificates
Series 2007-C1**

Statement Date: 17-Sep-07
Payment Date: 17-Sep-07
Prior Payment: 17-Aug-07
Next Payment: 17-Oct-07
Record Date: 31-Aug-07

ABN AMRO Acct: 724493.1

Loan Level Detail

Disclosure Control #	Group	Property Type	Maturity Date	PFY DSCR	Operating Statement Date	Geo. Location	Ending Principal Balance	Note Rate	Scheduled P&I	Prepayment Amount	Prepayment Date	Loan Status Code (1)
71	LUBS07C10001		11-Nov-16	0.00		Ne	7,800,000	6.03%	40,502			
72	LUBS07C10001		11-Dec-16	0.00		Fl	7,700,000	6.01%	39,850			B
73	LUBS07C10001		11-Aug-16	0.00		Il	7,586,669	6.19%	40,446			
74	LUBS07C10001		11-Jan-17	0.00		Fl	7,550,000	5.71%	37,123			
75	LUBS07C10002		11-Dec-16	0.00		Te	7,520,000	5.89%	38,141			
76	LUBS07C10001		11-Dec-16	0.00		In	7,484,000	5.60%	36,090			
77	LUBS07C10001		11-Dec-11	0.00		Pe	7,291,331	6.27%	45,351			
78	LUBS07C10001		11-Jan-17	0.00		Ge	6,900,000	5.97%	35,472			
79	LUBS07C10002		11-Dec-16	0.00		Te	6,600,000	5.63%	31,997			A
80	LUBS07C10001		11-Jan-17	0.00		Io	6,228,897	5.98%	40,514			
81	LUBS07C10001		11-Dec-16	0.00		Mi	6,100,000	5.93%	31,149			
82	LUBS07C10001		11-Jan-17	0.00		Ne	6,029,000	5.78%	30,008			
83	LUBS07C10002		11-Dec-16	0.00		Te	5,800,000	5.89%	29,417			
84	LUBS07C10002		11-Jan-17	0.00		In	5,610,000	6.08%	29,371			B
85	LUBS07C10001		11-Jan-17	0.00		Ge	5,610,000	5.74%	27,729			
86	LUBS07C10001		11-Dec-16	0.00		Ca	5,600,000	6.28%	30,284			B
87	LUBS07C10001		11-Nov-16	0.00		Mi	5,545,145	5.86%	33,072			
88	LUBS07C10002		11-Jan-17	0.00		Co	5,450,000	5.99%	28,111			
89	LUBS07C10001		11-Nov-16	0.00		Co	5,250,000	6.00%	27,125			B
90	LUBS07C10001		11-Dec-16	0.00		Il	5,250,000	5.90%	26,673			B
91	LUBS07C10001		11-Jan-17	0.00		Mi	5,141,698	6.02%	33,567			B
92	LUBS07C10002		11-Sep-16	0.00		Te	5,000,000	6.12%	26,350			B
93	LUBS07C10001		11-Dec-16	0.00		Ne	5,000,000	6.04%	25,984			
* NOI and DSCR, if available and reportable under the terms of the trust agreement, are based on information obtained from the related borrower, and no other party to the agreement shall be held liable for the accuracy or methodology used to determine such figures.												
(1) Legend: A. In Grace Period 1. Delinquent 1 month 3. Delinquent 3+ months 5. Non Performing Matured Balloon 9. REO B. Late Payment but < 1 month delinq 2. Delinquent 2 months 4. Performing Matured Balloon 7. Foreclosure												

**LB-UBS Commercial Mortgage Trust
Commercial Mortgage Pass-Through Certificates
Series 2007-C1**

Statement Date: 17-Sep-07
Payment Date: 17-Sep-07
Prior Payment: 17-Aug-07
Next Payment: 17-Oct-07
Record Date: 31-Aug-07

ABN AMRO Acct: 724493.1

Loan Level Detail

Disclosure Control #	Group	Property Type	Maturity Date	PFY DSCR	Operating Statement Date	Geo. Location	Ending Principal Balance	Note Rate	Scheduled P&I	Prepayment Amount	Prepayment Date	Loan Status Code (1)
94	LUBS07C10001		11-Oct-16	0.00		Wa	4,890,000	5.85%	24,633			B
95	LUBS07C10001		11-Dec-16	0.00		So	4,837,049	5.82%	28,696			B
96	LUBS07C10001		11-Jan-17	0.00		Pe	4,780,000	5.74%	23,626			
97	LUBS07C10001		11-Nov-16	0.00		In	4,550,000	5.94%	23,273			
98	LUBS07C10002	Office	11-Dec-16	0.00		Te	4,550,000	5.81%	22,764			B
99	LUBS07C10001	Mixed Use	11-Jan-14	0.00		Ca	4,465,417	5.95%	26,835			
100	LUBS07C10001	Mixed Use	11-Jan-17	0.00		Il	4,428,500	5.75%	21,927			
101	LUBS07C10001	Mixed Use	11-Jan-17	0.00		No	4,300,000	5.78%	21,402			
102	LUBS07C10001	Mixed Use	11-Jan-17	0.00		Mi	4,274,000	5.87%	21,604			
103	LUBS07C10001	Mixed Use	11-Dec-16	0.00		Oh	4,250,000	5.90%	21,592			
104	LUBS07C10001	Mixed Use	11-Jan-17	0.00		Il	4,125,000	5.71%	20,282			
105	LUBS07C10001	Mixed Use	11-Nov-16	0.00		Fl	4,072,000	6.07%	21,267			
106	LUBS07C10001	Mixed Use	11-Jan-17	0.00		Il	4,000,000	5.71%	19,668			
107	LUBS07C10001	Mixed Use	11-Jan-17	0.00		Il	3,969,647	6.01%	24,008			
108	LUBS07C10001	Mixed Use	11-Jan-17	0.00		Mi	3,910,000	5.78%	19,461			
109	LUBS07C10001	Mixed Use	11-Jan-17	0.00		Il	3,875,000	5.71%	19,053			
10A	LUBS07C10002	Mixed Use	11-Dec-11	0.00		CA	49,400,000	6.51%	276,928			B
10B	LUBS07C10002	Mixed Use	11-Dec-11	0.00		CA	13,600,000	6.51%	76,239			B
10C	LUBS07C10002	Mixed Use	11-Dec-11	0.00		CA	10,800,000	6.51%	60,543			
10D	LUBS07C10002	Mixed Use	11-Dec-11	0.00		CA	10,200,000	6.51%	57,180			B
10E	LUBS07C10002	Mixed Use	11-Dec-11	0.00		CA	1,600,000	6.51%	8,969			B
110	LUBS07C10001	Mixed Use	11-Oct-16	0.00		Co	3,800,000	5.95%	19,470			B
111	LUBS07C10001	Mixed Use	11-Dec-16	0.00		Fl	3,800,000	5.87%	19,208			A

* NOI and DSCR, if available and reportable under the terms of the trust agreement, are based on information obtained from the related borrower, and no other party to the agreement shall be held liable for the accuracy or methodology used to determine such figures.

(1) Legend:	A. In Grace Period	1. Delinquent 1 month	3. Delinquent 3+ months	5. Non Performing Matured Balloon	9. REO
	B. Late Payment but < 1 month delinq	2. Delinquent 2 months	4. Performing Matured Balloon	7. Foreclosure	

**LB-UBS Commercial Mortgage Trust
Commercial Mortgage Pass-Through Certificates
Series 2007-C1**

Statement Date: 17-Sep-07
Payment Date: 17-Sep-07
Prior Payment: 17-Aug-07
Next Payment: 17-Oct-07
Record Date: 31-Aug-07

ABN AMRO Acct: 724493.1

Loan Level Detail

Disclosure Control #	Group	Property Type	Maturity Date	PFY DSCR	Operating Statement Date	Geo. Location	Ending Principal Balance	Note Rate	Scheduled P&I	Prepayment Amount	Prepayment Date	Loan Status Code (1)
112	LUBS07C10002	Mixed Use	11-Jan-17	0.00		Ma	3,771,892	6.13%	23,101			
113	LUBS07C10001	Mixed Use	11-Dec-16	0.00		Ne	3,768,857	6.15%	23,151			
114	LUBS07C10002	Mixed Use	11-Jan-17	0.00		Oh	3,730,000	5.75%	18,469			B
115	LUBS07C10001	Mixed Use	11-Nov-16	0.00		Mi	3,663,680	5.85%	21,828			
116	LUBS07C10001	Mixed Use	11-Nov-16	0.00		Te	3,602,413	6.46%	24,554			A
117	LUBS07C10002	Mixed Use	11-Nov-16	0.00		Fl	3,600,000	6.10%	18,910			
118	LUBS07C10001	Mixed Use	11-Feb-17	0.00		Te	3,466,641	6.25%	23,088			
119	LUBS07C10001	Mixed Use	11-Dec-13	0.00		Fl	3,400,000	5.77%	16,893			
120	LUBS07C10001	Mixed Use	11-Dec-16	0.00		Oh	3,369,754	5.77%	19,885			
121	LUBS07C10001	Mixed Use	11-Dec-16	0.00		In	3,300,000	5.91%	16,794			
122	LUBS07C10001	Mixed Use	11-Dec-16	0.00		Il	3,200,000	5.90%	16,258			A
123	LUBS07C10001	Mixed Use	11-Jan-17	0.00		Mi	3,160,000	6.00%	16,327			B
124	LUBS07C10001	Mixed Use	11-Jan-17	0.00		So	3,150,000	5.83%	15,814			
125	LUBS07C10001	Mixed Use	11-Oct-11	0.00		Fl	3,100,000	6.13%	16,364			A
126	LUBS07C10001	Mixed Use	11-Jan-17	0.00		Ne	3,100,000	5.78%	15,429			
127	LUBS07C10001	Mixed Use	11-Nov-16	0.00		Fl	2,872,832	6.07%	17,518			B
128	LUBS07C10002	Mixed Use	11-Jan-17	0.00		Te	2,860,000	5.75%	14,161			
129	LUBS07C10001	Mixed Use	11-Dec-16	0.00		Te	2,720,000	6.37%	14,920			
130	LUBS07C10001	Office	11-Dec-16	0.00		Vi	2,475,000	5.80%	12,361			A
131	LUBS07C10001	Office	11-Nov-16	0.00		Co	2,400,000	5.96%	12,317			B
132	LUBS07C10001	Office	11-Jan-17	0.00		Te	2,000,000	5.86%	10,092			A
133	LUBS07C10001		11-Jan-17	0.00		Ge	2,000,000	6.58%	11,332			
134	LUBS07C10001	Office	11-Oct-16	0.00		Te	2,000,000	6.32%	10,884			
* NOI and DSCR, if available and reportable under the terms of the trust agreement, are based on information obtained from the related borrower, and no other party to the agreement shall be held liable for the accuracy or methodology used to determine such figures.												
(1) Legend: A. In Grace Period 1. Delinquent 1 month 3. Delinquent 3+ months 5. Non Performing Matured Balloon 9. REO B. Late Payment but < 1 month delinq 2. Delinquent 2 months 4. Performing Matured Balloon 7. Foreclosure												

**LB-UBS Commercial Mortgage Trust
Commercial Mortgage Pass-Through Certificates
Series 2007-C1**

Statement Date: 17-Sep-07
Payment Date: 17-Sep-07
Prior Payment: 17-Aug-07
Next Payment: 17-Oct-07
Record Date: 31-Aug-07

ABN AMRO Acct: 724493.1

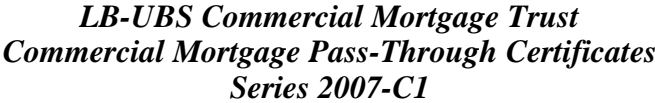
Loan Level Detail

Disclosure Control #	Group	Property Type	Maturity Date	PFY DSCR	Operating Statement Date	Geo. Location	Ending Principal Balance	Note Rate	Scheduled P&I	Prepayment Amount	Prepayment Date	Loan Status Code (1)
135	LUBS07C10002	Industrial	11-Dec-16	0.00		Oh	1,982,770	5.92%	11,888			
136	LUBS07C10001	Mixed Use	11-Nov-16	0.00		Ge	1,883,135	6.32%	11,785			
137	LUBS07C10001	Mixed Use	11-Nov-16	0.00		Te	1,782,847	5.99%	10,780			
138	LUBS07C10001	Mixed Use	11-Jan-17	0.00		Ma	1,611,360	5.90%	10,403			
139	LUBS07C10002	Mixed Use	11-Jan-17	0.00		Te	1,438,000	5.75%	7,120			
140	LUBS07C10001	Mixed Use	11-Feb-17	0.00		Fl	1,390,614	6.03%	8,421			
141	LUBS07C10001	Mixed Use	11-Dec-16	0.00		Te	1,225,000	6.05%	6,382			
142	LUBS07C10003	Office	11-Dec-11	0.00		Ma	34,694,384	11.25%	148,579			
							3,742,124,601		19,851,719	0		
* NOI and DSCR, if available and reportable under the terms of the trust agreement, are based on information obtained from the related borrower, and no other party to the agreement shall be held liable for the accuracy or methodology used to determine such figures.												
(1) Legend:	A. In Grace Period	1. Delinquent 1 month	3. Delinquent 3+ months			5. Non Performing Matured Balloon			9. REO			
	B. Late Payment but < 1 month delinq	2. Delinquent 2 months	4. Performing Matured Balloon			7. Foreclosure						

Statement Date: 17-Sep-07
Payment Date: 17-Sep-07
Prior Payment: 17-Aug-07
Next Payment: 17-Oct-07
Record Date: 31-Aug-07

ABN AMRO Acct: 724493.1

[illegible]



Statement Date: 17-Sep-07
Payment Date: 17-Sep-07
Prior Payment: 17-Aug-07
Next Payment: 17-Oct-07
Record Date: 31-Aug-07

ABN AMRO Acct: 724493.1
Specially Serviced (Part I) ~ Loan Detail (End of Period)

(1) Legend:	A. P&I Adv - in Grace Period	1. P&I Adv - delinquent 1 month	3. P&I Adv - delinquent 3+ months	5. Non Performing Mat. Balloon	9. REO
	B. P&I Adv - < one month delinq	2. P&I Adv - delinquent 2 months	4. Mat. Balloon/Assumed P&I	7. Foreclosure	

***LB-UBS Commercial Mortgage Trust
Commercial Mortgage Pass-Through Certificates
Series 2007-C1***

Statement Date: 17-Sep-07
 Payment Date: 17-Sep-07
 Prior Payment: 17-Aug-07
 Next Payment: 17-Oct-07
 Record Date: 31-Aug-07

ABN AMRO Acct: 724493.1

Specially Serviced Loan Detail (Part II) ~ Servicer Comments (End of Period)

Disclosure Control #	Resolution Strategy	Comments

***LB-UBS Commercial Mortgage Trust
Commercial Mortgage Pass-Through Certificates
Series 2007-C1***

Statement Date: 17-Sep-07
 Payment Date: 17-Sep-07
 Prior Payment: 17-Aug-07
 Next Payment: 17-Oct-07
 Record Date: 31-Aug-07

***ABN AMRO Acct: 724493.1
Modified Loan Detail***

Disclosure Control #	Ending Principal Balance	Modification Date	Cutoff Maturity Date	Modified Maturity Date	Modification Description

Modified Loan Detail includes loans whose terms, fees, penalties or payments have been waived or extended.

***LB-UBS Commercial Mortgage Trust
Commercial Mortgage Pass-Through Certificates
Series 2007-C1***

Statement Date: 17-Sep-07
Payment Date: 17-Sep-07
Prior Payment: 17-Aug-07
Next Payment: 17-Oct-07
Record Date: 31-Aug-07

***ABN AMRO Acct: 724493.1
Maturity Extension Summary***

Loans which have had their Maturity Dates extended

Number of Loans:	0
Stated Principal Balance outstanding:	0.00
Weighted Average Extension Period:	0

Loans in the process of having their Maturity Dates extended

Number of Loans:	0
Stated Principal Balance outstanding:	0.00
Weighted Average Extension Period:	0

Loans in the process of having their Maturity Dates further extended

Number of Loans:	0
Cutoff Principal Balance:	0.00
Weighted Average Extension Period:	0

Loans paid-off that did experience Maturity Date extensions

Number of Loans:	0
Cutoff Principal Balance:	0.00
Weighted Average Extension Period:	0

Loans paid-off that did not experience Maturity Date extensions

Number of Loans:	0
Cutoff Principal Balance:	0.00

***LB-UBS Commercial Mortgage Trust
Commercial Mortgage Pass-Through Certificates
Series 2007-C1***

Statement Date: 17-Sep-07
Payment Date: 17-Sep-07
Prior Payment: 17-Aug-07
Next Payment: 17-Oct-07
Record Date: 31-Aug-07

***ABN AMRO Acct: 724493.1
Bond/Collateral Realized Loss Reconciliation***

Prospectus ID	Period	Beginning Balance of the Loan at Liquidation	Aggregate Realized Loss on Loans	Prior Realized Loss Applied to Certificates	Amounts Covered by Overcollateralization and other Credit	Interest (Shortages)/ Excesses applied to Realized Losses	Modification Adjustments/Appraisal Reduction Adjustment	Additional (Recoveries)/ Expenses applied to Realized Losses	Current Realized Loss Applied to Certificates*	Recoveries of Realized Losses paid as Cash	(Recoveries)/ Realized Loss Applied to Certificate Interest
				A	B	C	D	E			

Cumulative

*In the Initial Period the Current Realized Loss Applied to Certificates will equal Aggregate Realized Loss on Loans - B - C - D + E instead of A - C - D + E

Description of Fields

A	Prior Realized Loss Applied to Certificates
B	Reduction to Realized Loss applied to bonds (could represent OC, insurance policies, reserve accounts, etc)
C	Amounts classified by the Master as interest adjustments from general collections on a loan with a Realized Loss
D	Adjustments that are based on principal haircut or future interest foregone due to modification
E	Realized Loss Adjustments, Supplemental Recoveries or Expenses on a previously liquidated loan

Statement Date: 17-Sep-07
Payment Date: 17-Sep-07
Prior Payment: 17-Aug-07
Next Payment: 17-Oct-07
Record Date: 31-Aug-07

ABN AMRO Acct: 724493.1
Historical Collateral Level REO Report

Disclosure Control #		REO Date

City	State	Property Type	Book Value	Scheduled Balance	Recent Appraisal Value	Appraisal Date	Appraisal Reduction Amount

Date Liquidated	Liquidation Proceeds	Liquidation Expenses	Other Revenue Recovered	Realized Loss	Type (*)

***LB-UBS Commercial Mortgage Trust
Commercial Mortgage Pass-Through Certificates
Series 2007-C1***

Statement Date: 17-Sep-07
 Payment Date: 17-Sep-07
 Prior Payment: 17-Aug-07
 Next Payment: 17-Oct-07
 Record Date: 31-Aug-07

***ABN AMRO Acct: 724493.1
Material Breaches and Material Document Defect Detail***

Disclosure Control #	Ending Principal Balance	Material Breach Date	Material Breach and Material Document Defect Description

***LB-UBS Commercial Mortgage Trust
Commercial Mortgage Pass-Through Certificates
Series 2007-C1***

Statement Date: 17-Sep-07
Payment Date: 17-Sep-07
Prior Payment: 17-Aug-07
Next Payment: 17-Oct-07
Record Date: 31-Aug-07

ABN AMRO Acct: 724493.1

Legend

Until this statement/report is filed with the Commission with respect to the Trust pursuant to Section 15(d) of the Securities Exchange Act of 1934, as amended, the recipient hereof shall be deemed to keep the information contained herein confidential and such information will not, without the prior consent of the Master Servicer or the Trustee, be disclosed by such recipient or by its officers, directors, partners, employees, agents or representatives in any manner whatsoever, in whole or in part.