



135 S. LaSalle Street, Suite 1625
Chicago, IL 60603
USA

***Credit Suisse First Boston Mortgage Securities Corp.
Commercial Mortgage Pass-Through Certificates
Series 2006-C4***

Revised Date: 27-Mar-07
Payment Date: 17-Nov-06
Prior Payment: 17-Oct-06
Next Payment: 15-Dec-06
Record Date: 31-Oct-06

Administrator:

Scott Kallback 312.904.5444
scott.kallback@abnamro.com

***ABN AMRO Acct: 724103.1
Reporting Package Table of Contents***

Analyst:

Julie Ji 714.259.6832
Julie.Ji@abnamro.com

Issue Id:	CS2006C4
Monthly Data File Name:	CS2006C4_200611_3.ZIP
Statements to Certificateholders	Page 2-5
Cash Reconciliation Summary	Page 6-8
Shortfall Summary Report	Page 9
Bond Interest Reconciliation	Page 10-11
Rating Information	Page 12-13
SWAP Summary	Page 14
Asset-Backed Facts ~ 15 Month Loan Status Summary	Page 15
Delinquent Loan Detail	Page 16-17
Asset-Backed Facts ~ 15 Month Loan Payoff/Loss Summary	Page 18
Historical Collateral Prepayment	Page 19
Mortgage Loan Characteristics	Page 20-22
Loan Level Detail	Page 23-38
Appraisal Reduction Detail	Page 39
Specially Serviced (Part I) - Loan Detail	Page 40
Specially Serviced (Part II) - Servicer Comments	Page 41
Modified Loan Detail	Page 42
Realized Loss Detail	Page 43
Collateral Realized Loss	Page 44
Historical REO Report	Page 45
Material Breaches Detail	Page 46
NOI	Page 47

Closing Date:	28-Sep-2006
First Payment Date:	17-Oct-2006
Rated Final Payment Date:	16-Sep-2039
Determination Date:	13-Nov-2006
Trust Collection Period	
10/12/2006 - 11/13/2006	

Parties to the Transaction

Master Servicer: KeyCorp Real Estate Capital Markets, Inc./NCB, FSB
Rating Agency: Fitch Ratings/Moody's Investors Service, Inc./Standard & Poor's Ratings Services
Special Servicer: LNR Partners, Inc./National Consumer Cooperative Bank
Underwriter: Credit Suisse First Boston, New York

Information is available for this issue from the following sources

LaSalle Web Site	www.etrustee.net
LaSalle Factor Line	800.246.5761

Credit Suisse First Boston Mortgage Securities Corp.
Commercial Mortgage Pass-Through Certificates
Series 2006-C4

Revised Date: 27-Mar-07
 Payment Date: 17-Nov-06
 Prior Payment: 17-Oct-06
 Next Payment: 15-Dec-06
 Record Date: 31-Oct-06

WAC: 6.330730%
 WAMM: 115
 Current Index: 5.320000%
 Next Index: 5.320000%

Upper-Tier REMIC
ABN AMRO Acct: 724103.1

Class	Original Face Value (1)	Opening Balance	Principal Payment	Principal Adj. or Loss	Negative Amortization	Closing Balance	Interest Payment (2)	Interest Adjustment	Pass-Through Rate
CUSIP		Per \$ 1000	Per \$ 1000	Per \$ 1000	Per \$ 1000	Per \$ 1000	Per \$ 1000	Per \$ 1000	Next Rate(3)
A-1 22545MAA5	68,884,000.00	68,165,648.21 989.571572644	613,556.91 8.907103391	0.00 0.000000000	0.00 0.000000000	67,552,091.30 980.664469253	271,015.26 3.934371644	0.00 0.000000000	4.7710000000% Fixed
A-2 22545MAB3	92,000,000.00	92,000,000.00 1000.000000000	0.00 0.000000000	0.00 0.000000000	0.00 0.000000000	92,000,000.00 1000.000000000	411,010.00 4.467500000	0.00 0.000000000	5.3610000000% Fixed
A-AB 22545MAC1	156,000,000.00	156,000,000.00 1000.000000000	0.00 0.000000000	0.00 0.000000000	0.00 0.000000000	156,000,000.00 1000.000000000	707,070.00 4.532500000	0.00 0.000000000	5.4390000000% Fixed
A-3 22545MAD9	1,812,000,000.00	1,812,000,000.00 1000.000000000	0.00 0.000000000	0.00 0.000000000	0.00 0.000000000	1,812,000,000.00 1000.000000000	8,255,170.00 4.555833333	0.00 0.000000000	5.4670000000% Fixed
A-1-A 22545MAE7	712,280,000.00	712,122,272.32 999.778559443	137,297.81 0.192758199	0.00 0.000000000	0.00 0.000000000	711,984,974.51 999.585801244	3,240,156.34 4.548992445	0.00 0.000000000	5.4600000000% Fixed
A-4FL-REG 22545MBC0	150,000,000.00	150,000,000.00 1000.000000000	0.00 0.000000000	0.00 0.000000000	0.00 0.000000000	150,000,000.00 1000.000000000	683,500.00 4.556666667	0.00 0.000000000	5.4680000000% Fixed
A-M 22545MAF4	427,309,000.00	427,309,000.00 1000.000000000	0.00 0.000000000	0.00 0.000000000	0.00 0.000000000	427,309,000.00 1000.000000000	1,961,704.40 4.590833333	0.00 0.000000000	5.5090000000% Fixed
A-J 22545MAG2	341,847,000.00	341,847,000.00 1000.000000000	0.00 0.000000000	0.00 0.000000000	0.00 0.000000000	341,847,000.00 1000.000000000	1,577,623.91 4.615000000	0.00 0.000000000	5.5380000000%
B 22545MAH0/U12668AA4/22545MBD8	26,707,000.00	26,707,000.00 1000.000000000	0.00 0.000000000	0.00 0.000000000	0.00 0.000000000	26,707,000.00 1000.000000000	123,920.48 4.640000000	0.00 0.000000000	5.5680000000%
C 22545MAJ6/U12668AB2/22545MBE6	64,097,000.00	64,097,000.00 1000.000000000	0.00 0.000000000	0.00 0.000000000	0.00 0.000000000	64,097,000.00 1000.000000000	294,953.03 4.601666667	0.00 0.000000000	5.5220000000%
D 22545MAK3/U12668AC0/22545MBF3	37,389,000.00	37,389,000.00 1000.000000000	0.00 0.000000000	0.00 0.000000000	0.00 0.000000000	37,389,000.00 1000.000000000	175,011.68 4.680833333	0.00 0.000000000	5.6170000000%
E 22545MAL1/U12668AD8/22545MBG1	21,366,000.00	21,366,000.00 1000.000000000	0.00 0.000000000	0.00 0.000000000	0.00 0.000000000	21,366,000.00 1000.000000000	100,544.84 4.705833333	0.00 0.000000000	5.6470000000%
F 22545MAM9/U12668AE6/22545MBH9	48,072,000.00	48,072,000.00 1000.000000000	0.00 0.000000000	0.00 0.000000000	0.00 0.000000000	48,072,000.00 1000.000000000	227,020.02 4.722500000	0.00 0.000000000	5.6670000000%
G 22545MAN7/U12668AF3/22545MBJ5	42,731,000.00	42,731,000.00 1000.000000000	0.00 0.000000000	0.00 0.000000000	0.00 0.000000000	42,731,000.00 1000.000000000	203,898.09 4.771666667	0.00 0.000000000	5.7260000000%
H 22545MAP2/U12668AG1/22545MBK2	48,072,000.00	48,072,000.00 1000.000000000	0.00 0.000000000	0.00 0.000000000	0.00 0.000000000	48,072,000.00 1000.000000000	236,874.78 4.927500000	0.00 0.000000000	5.9130000000%
J 22545MAQ0/U12668AH9/22545MBL0	48,072,000.00	48,072,000.00 1000.000000000	0.00 0.000000000	0.00 0.000000000	0.00 0.000000000	48,072,000.00 1000.000000000	240,840.72 5.010000000	0.00 0.000000000	6.0120000000%
K 22545MAR8/U12668AJ5/22545MBM8	53,414,000.00	53,414,000.00 1000.000000000	0.00 0.000000000	0.00 0.000000000	0.00 0.000000000	53,414,000.00 1000.000000000	280,249.32 5.246739054	0.00 0.000000000	6.2960868653%

Notes: (1) N denotes notional balance not included in total (2) Accrued Interest Plus/Minus Interest Adjustment Minus Deferred Interest equals Interest Payment (3) Estimated. * Denotes Controlling Class



Credit Suisse First Boston Mortgage Securities Corp.
Commercial Mortgage Pass-Through Certificates
Series 2006-C4

Revised Date: 27-Mar-07
 Payment Date: 17-Nov-06
 Prior Payment: 17-Oct-06
 Next Payment: 15-Dec-06
 Record Date: 31-Oct-06

WAC: 6.330730%
 WAMM: 115
 Current Index: 5.320000%
 Next Index: 5.320000%

Upper-Tier REMIC
ABN AMRO Acct: 724103.1

Class	Original Face Value (1)	Opening Balance	Principal Payment	Principal Adj. or Loss	Negative Amortization	Closing Balance	Interest Payment (2)	Interest Adjustment	Pass-Through Rate
CUSIP		Per \$ 1000	Per \$ 1000	Per \$ 1000	Per \$ 1000	Per \$ 1000	Per \$ 1000	Per \$ 1000	Next Rate(3)
L 22545MAS6/U12668AK2/22545MBN6	10,683,000.00	10,683,000.00 1000.000000000	0.00 0.000000000	0.00 0.000000000	0.00 0.000000000	10,683,000.00 1000.000000000	45,830.07 4.290000000	0.00 0.000000000	5.1480000000%
M 22545MAT4/U12668AL0/22545MBP1	16,024,000.00	16,024,000.00 1000.000000000	0.00 0.000000000	0.00 0.000000000	0.00 0.000000000	16,024,000.00 1000.000000000	68,742.96 4.290000000	0.00 0.000000000	5.1480000000%
N 22545MAU1/U12668AM8/22545MBQ9	16,024,000.00	16,024,000.00 1000.000000000	0.00 0.000000000	0.00 0.000000000	0.00 0.000000000	16,024,000.00 1000.000000000	68,742.96 4.290000000	0.00 0.000000000	5.1480000000%
O 22545MAV9/U12668AN6/22545MBR7	5,341,000.00	5,341,000.00 1000.000000000	0.00 0.000000000	0.00 0.000000000	0.00 0.000000000	5,341,000.00 1000.000000000	22,912.89 4.290000000	0.00 0.000000000	5.1480000000%
P 22545MAW7/U12668AP1/22545MBS5	10,683,000.00	10,683,000.00 1000.000000000	0.00 0.000000000	0.00 0.000000000	0.00 0.000000000	10,683,000.00 1000.000000000	45,830.07 4.290000000	0.00 0.000000000	5.1480000000%
Q 22545MAX5/U12668AQ9/22545MBT3	10,683,000.00	10,683,000.00 1000.000000000	0.00 0.000000000	0.00 0.000000000	0.00 0.000000000	10,683,000.00 1000.000000000	45,830.07 4.290000000	0.00 0.000000000	5.1480000000%
S 22545MAY3/U12668AR7/22545MBU0	53,413,953.00	53,413,953.00 1000.000000000	0.00 0.000000000	0.01 0.000000187	0.00 0.000000000	53,413,953.00 1000.000000000	229,145.85 4.289999920	0.00 0.000000000	5.1480000000%
A-X 22545MAZ0/U12668AS5/22545MBV8	4,273,091,953.00 N	4,272,215,873.68 999.794977658	0.00 0.000000000	0.00 0.000000000	0.00 0.000000000	4,271,465,018.96 999.619260700	240,119.26 0.056193329	0.00 0.000000000	0.0674458230%
A-SP 22545MBA4/U12668AT3/22545MBW6	4,039,124,000.00 N	4,039,124,000.00 1000.000000000	0.00 0.000000000	0.00 0.000000000	0.00 0.000000000	4,039,124,000.00 1000.000000000	2,657,484.89 0.657935950	0.00 0.000000000	0.7895231399%
A-Y 22545MBB2/U12668AU0/22545MBX4	119,355,537.00 N	119,285,845.31 999.416100067	0.00 0.000000000	0.00 0.000000000	0.00 0.000000000	119,228,848.30 998.938560345	10,249.35 0.085872403	0.00 0.000000000	0.1031070880%
R 9ABS65769	0.00	0.00 0.000000000	0.00 0.000000000	0.00 0.000000000	0.00 0.000000000	0.00 0.000000000	0.00 0.000000000	0.00 0.000000000	N/A
R-I 9ABS75180	0.00	0.00 0.000000000	0.00 0.000000000	0.00 0.000000000	0.00 0.000000000	0.00 0.000000000	0.00 0.000000000	0.00 0.000000000	N/A
Total	4,273,091,953.00	4,272,215,873.53	750,854.72	0.01	0.00	4,271,465,018.81	22,425,451.22	0.00	

Total P&I Payment	23,176,305.94
-------------------	---------------

Notes: (1) N denotes notional balance not included in total (2) Accrued Interest Plus/Minus Interest Adjustment Minus Deferred Interest equals Interest Payment (3) Estimated. * Denotes Controlling Class

Credit Suisse First Boston Mortgage Securities Corp.
Commercial Mortgage Pass-Through Certificates
Series 2006-C4

Revised Date: 27-Mar-07
 Payment Date: 17-Nov-06
 Prior Payment: 17-Oct-06
 Next Payment: 15-Dec-06
 Record Date: 31-Oct-06

WAC: 6.330730%
 WAMM: 115
 Current Index: 5.320000%
 Next Index: 5.320000%

Loan REMIC
ABN AMRO Acct: 724103.1

Class	Original Face Value (1)		Opening Balance	Principal Payment	Principal Adj. or Loss	Negative Amortization	Closing Balance	Interest Payment (2)	Interest Adjustment	Pass-Through Rate
CUSIP			Per \$ 1000	Per \$ 1000	Per \$ 1000	Per \$ 1000	Per \$ 1000	Per \$ 1000	Per \$ 1000	Next Rate(3)
LR-M	60,000,000.00	N	60,000,000.00 1000.000000000	0.00 0.000000000	0.00 0.000000000	0.00 0.000000000	60,000,000.00 1000.000000000	255,512.33 4.258538889	0.00 0.000000000	5.1102466667%
LR 9ABS75172	0.00		0.00 0.000000000	0.00 0.000000000	0.00 0.000000000	0.00 0.000000000	0.00 0.000000000	0.01 0.000000000	0.01 0.000000000	N/A
Total	0.00		0.00	0.00	0.00	0.00	0.00	255,512.34	0.01	

Total P&I Payment	255,512.34
-------------------	------------



Credit Suisse First Boston Mortgage Securities Corp.
Commercial Mortgage Pass-Through Certificates
Series 2006-C4

Revised Date: 27-Mar-07
 Payment Date: 17-Nov-06
 Prior Payment: 17-Oct-06
 Next Payment: 15-Dec-06
 Record Date: 31-Oct-06

WAC: 6.330730%
 WAMM: 115
 Current Index: 5.320000%
 Next Index: 5.320000%

Grantor Trust
ABN AMRO Acct: 724103.1

Class CUSIP	Original Face Value (1)	Opening Balance Per \$ 1000	Principal Payment Per \$ 1000	Principal Adj. or Loss Per \$ 1000	Negative Amortization Per \$ 1000	Closing Balance Per \$ 1000	Interest Payment (2) Per \$ 1000	Interest Adjustment Per \$ 1000	Pass-Through Rate Next Rate(3)
A-4FL 22545MBC0	150,000,000.00	150,000,000.00 1000.000000000	0.00 0.000000000	0.00 0.000000000	0.00 0.000000000	150,000,000.00 1000.000000000	710,416.67 4.736111111	0.00 0.000000000	5.5000000000% 5.5000000000%
R 9ABSAD83	0.00	0.00 0.000000000	0.00 0.000000000	0.00 0.000000000	0.00 0.000000000	0.00 0.000000000	0.00 0.000000000	0.00 0.000000000	N/A
V 9ABS65777	0.00	0.00 0.000000000	0.00 0.000000000	0.00 0.000000000	0.00 0.000000000	0.00 0.000000000	0.00 0.000000000	0.00 0.000000000	N/A
Total	150,000,000.00	150,000,000.00	0.00	0.00	0.00	150,000,000.00	710,416.67	0.00	

Total P&I Payment	710,416.67
-------------------	------------

Notes: (1) N denotes notional balance not included in total (2) Accrued Interest Plus/Minus Interest Adjustment Minus Deferred Interest equals Interest Payment (3) Estimated. * Denotes Controlling Class

Credit Suisse First Boston Mortgage Securities Corp.
Commercial Mortgage Pass-Through Certificates
Series 2006-C4

Revised Date: 27-Mar-07
 Payment Date: 17-Nov-06
 Prior Payment: 17-Oct-06
 Next Payment: 15-Dec-06
 Record Date: 31-Oct-06

ABN AMRO Acct: 724103.1

Cash Reconciliation Summary

Interest Summary	
Current Scheduled Interest	21,285,384.66
Less Deferred Interest	0.00
Less PPIS Reducing Scheduled Int	0.00
Plus Gross Advance Interest	1,240,439.45
Less ASER Interest Adv Reduction	0.00
Less Other Interest Not Advanced	0.00
Less Other Adjustment	0.00
Total	22,525,824.11
Unscheduled Interest:	
Prepayment Penalties	0.00
Yield Maintenance Penalties	0.00
Other Interest Proceeds	0.00
Total	0.00

Less Fee Paid To Servicer	(98,167.49)
Less Fee Strips Paid by Servicer	0.00

Less Fees & Expenses Paid By/To Servicer	
Special Servicing Fees	0.00
Workout Fees	0.00
Liquidation Fees	0.00
Interest Due Serv on Advances	0.00
Non Recoverable Advances	0.00
Misc. Fees & Expenses	0.00
Total Unscheduled Fees & Expenses	0.00

Total Interest Due Trust	22,427,656.62
---------------------------------	----------------------

Less Fees & Expenses Paid By/To Trust	
Trustee Fee	(2,205.39)
Fee Strips	0.00
Misc. Fees	0.00
Interest Reserve Withholding	0.00
Plus Interest Reserve Deposit	0.00
Total	(2,205.39)

Total Interest Due Certs	22,425,451.23
---------------------------------	----------------------

Principal Summary	
Scheduled Principal:	
Current Scheduled Principal	678,037.05
Advanced Scheduled Principal	72,817.64
Scheduled Principal	750,854.69
Unscheduled Principal:	
Curtailments	0.03
Prepayments in Full	0.00
Liquidation Proceeds	0.00
Repurchase Proceeds	0.00
Other Principal Proceeds	0.00
Total Unscheduled Principal	0.03
Remittance Principal	750,854.72

Remittance P&I Due Trust	23,178,511.34
-------------------------------------	----------------------

Remittance P&I Due Certs	23,176,305.95
-------------------------------------	----------------------

Pool Balance Summary		
	Balance	Count
Beginning Pool	4,272,215,873.68	360
Scheduled Principal	750,854.69	0
Unscheduled Principal	0.03	0
Deferred Interest	0.00	
Liquidations	0.00	0
Repurchases	0.00	0
Ending Pool	4,271,465,018.96	360

Non-P&I Servicing Advance Summary	
	Amount
Prior Outstanding	0.00
Plus Current Period	0.00
Less Recovered	0.00
Less Non Recovered	0.00
Ending Outstanding	0.00

Servicing Fee Summary	
Current Servicing Fees	98,167.49
Plus Fees Advanced for PPIS	0.00
Less Reduction for PPIS	0.00
Plus Delinquent Servicing Fees	12,714.85
Total Servicing Fees	110,882.34

Cumulative Prepayment Consideration Received	
Prepayment Premiums	0.00
Yield Maintenance	0.00
Other Interest	0.00

PPIS Summary	
Gross PPIS	0.00
Reduced by PPIS	0.00
Reduced by Shortfalls in Fees	0.00
Reduced by Other Amounts	0.00
PPIS Reducing Scheduled Interest	0.00
PPIS Reducing Servicing Fee	0.00
PPIS Due Certificate	0.00

Advance Summary (Advance Made by Servicer)		
	Principal	Interest
Prior Outstanding	0.00	0.00
Plus Current Period	72,817.64	1,240,439.45
Less Recovered	0.00	0.00
Less Non Recovered	0.00	0.00
Ending Outstanding	72,817.64	1,240,439.45

Credit Suisse First Boston Mortgage Securities Corp.
Commercial Mortgage Pass-Through Certificates
Series 2006-C4

Revised Date: 27-Mar-07
Payment Date: 17-Nov-06
Prior Payment: 17-Oct-06
Next Payment: 15-Dec-06
Record Date: 31-Oct-06

ABN AMRO Acct: 724103.1

Cash Reconciliation Summary Loan Group 1

Interest Summary	
Current Scheduled Interest	17,659,163.62
Less Deferred Interest	0.00
Less PPIS Reducing Scheduled Int	0.00
Plus Gross Advance Interest	1,132,088.44
Less ASER Interest Adv Reduction	0.00
Less Other Interest Not Advanced	0.00
Less Other Adjustment	0.00
Total	18,791,252.06
Unscheduled Interest:	
Prepayment Penalties	0.00
Yield Maintenance Penalties	0.00
Other Interest Proceeds	0.00
Total	0.00

Less Fee Paid To Servicer	(79,895.04)
Less Fee Strips Paid by Servicer	0.00

Less Fees & Expenses Paid By/To Servicer	
Special Servicing Fees	0.00
Workout Fees	0.00
Liquidation Fees	0.00
Interest Due Serv on Advances	0.00
Non Recoverable Advances	0.00
Misc. Fees & Expenses	0.00
Total Unscheduled Fees & Expenses	0.00

Total Interest Due Trust	18,711,357.02
---------------------------------	----------------------

Less Fees & Expenses Paid By/To Trust	
Trustee Fee	(1,835.06)
Fee Strips	0.00
Misc. Fees	0.00
Interest Reserve Withholding	0.00
Plus Interest Reserve Deposit	0.00
Total	(1,835.06)

Total Interest Due Certs	18,709,521.96
---------------------------------	----------------------

Principal Summary	
Scheduled Principal:	
Current Scheduled Principal	552,058.48
Advanced Scheduled Principal	60,790.21
Scheduled Principal	612,848.69
Unscheduled Principal:	
Curtailments	(0.01)
Prepayments in Full	0.00
Liquidation Proceeds	0.00
Repurchase Proceeds	0.00
Other Principal Proceeds	0.00
Total Unscheduled Principal	(0.01)
Remittance Principal	612,848.68

Remittance P&I Due Trust	19,324,205.70
-------------------------------------	----------------------

Remittance P&I Due Certs	19,322,370.64
-------------------------------------	----------------------

Pool Balance Summary		
	Balance	Count
Beginning Pool	3,555,195,256.96	267
Scheduled Principal	612,848.69	0
Unscheduled Principal	(0.01)	0
Deferred Interest	0.00	
Liquidations	0.00	0
Repurchases	0.00	0
Ending Pool	3,554,582,408.28	267

Non-P&I Servicing Advance Summary	
	Amount
Prior Outstanding	0.00
Plus Current Period	0.00
Less Recovered	0.00
Less Non Recovered	0.00
Ending Outstanding	0.00

Servicing Fee Summary	
Current Servicing Fees	79,895.04
Plus Fees Advanced for PPIS	0.00
Less Reduction for PPIS	0.00
Plus Delinquent Servicing Fees	11,481.86
Total Servicing Fees	91,376.90

Cumulative Prepayment Consideration Received	
Prepayment Premiums	0.00
Yield Maintenance	0.00
Other Interest	0.00

PPIS Summary	
Gross PPIS	0.00
Reduced by PPiE	0.00
Reduced by Shortfalls in Fees	0.00
Reduced by Other Amounts	0.00
PPIS Reducing Scheduled Interest	0.00
PPIS Reducing Servicing Fee	0.00
PPIS Due Certificate	0.00

Advance Summary (Advance Made by Servicer)		
	Principal	Interest
Prior Outstanding	0.00	0.00
Plus Current Period	60,790.21	1,132,088.44
Less Recovered	0.00	0.00
Less Non Recovered	0.00	0.00
Ending Outstanding	60,790.21	1,132,088.44

Credit Suisse First Boston Mortgage Securities Corp.
Commercial Mortgage Pass-Through Certificates
Series 2006-C4

Revised Date: 27-Mar-07
 Payment Date: 17-Nov-06
 Prior Payment: 17-Oct-06
 Next Payment: 15-Dec-06
 Record Date: 31-Oct-06

ABN AMRO Acct: 724103.1

Cash Reconciliation Summary Loan Group 2

Interest Summary	
Current Scheduled Interest	3,308,397.58
Less Deferred Interest	0.00
Less PPIS Reducing Scheduled Int	0.00
Plus Gross Advance Interest	108,351.01
Less ASER Interest Adv Reduction	0.00
Less Other Interest Not Advanced	0.00
Less Other Adjustment	0.00
Total	3,416,748.59
Unscheduled Interest:	
Prepayment Penalties	0.00
Yield Maintenance Penalties	0.00
Other Interest Proceeds	0.00
Total	0.00

Less Fee Paid To Servicer	(14,082.95)
Less Fee Strips Paid by Servicer	0.00

Less Fees & Expenses Paid By/To Servicer	
Special Servicing Fees	0.00
Workout Fees	0.00
Liquidation Fees	0.00
Interest Due Serv on Advances	0.00
Non Recoverable Advances	0.00
Misc. Fees & Expenses	0.00
Total Unscheduled Fees & Expenses	0.00

Total Interest Due Trust	3,402,665.64
---------------------------------	---------------------

Less Fees & Expenses Paid By/To Trust	
Trustee Fee	(338.91)
Fee Strips	0.00
Misc. Fees	0.00
Interest Reserve Withholding	0.00
Plus Interest Reserve Deposit	0.00
Total	(338.91)

Total Interest Due Certs	3,402,326.73
---------------------------------	---------------------

Principal Summary	
Scheduled Principal:	
Current Scheduled Principal	97,460.08
Advanced Scheduled Principal	12,027.43
Scheduled Principal	109,487.51
Unscheduled Principal:	
Curtailments	0.04
Prepayments in Full	0.00
Liquidation Proceeds	0.00
Repurchase Proceeds	0.00
Other Principal Proceeds	0.00
Total Unscheduled Principal	0.04
Remittance Principal	109,487.55

Remittance P&I Due Trust	3,512,153.19
-------------------------------------	---------------------

Remittance P&I Due Certs	3,511,814.28
-------------------------------------	---------------------

Pool Balance Summary		
	Balance	Count
Beginning Pool	656,102,093.52	71
Scheduled Principal	109,487.51	0
Unscheduled Principal	0.04	0
Deferred Interest	0.00	
Liquidations	0.00	0
Repurchases	0.00	0
Ending Pool	655,992,605.97	71

Non-P&I Servicing Advance Summary	
	Amount
Prior Outstanding	0.00
Plus Current Period	0.00
Less Recovered	0.00
Less Non Recovered	0.00
Ending Outstanding	0.00

Servicing Fee Summary	
Current Servicing Fees	14,082.95
Plus Fees Advanced for PPIS	0.00
Less Reduction for PPIS	0.00
Plus Delinquent Servicing Fees	1,232.99
Total Servicing Fees	15,315.94

Cumulative Prepayment Consideration Received	
Prepayment Premiums	0.00
Yield Maintenance	0.00
Other Interest	0.00

PPIS Summary	
Gross PPIS	0.00
Reduced by PPiE	0.00
Reduced by Shortfalls in Fees	0.00
Reduced by Other Amounts	0.00
PPIS Reducing Scheduled Interest	0.00
PPIS Reducing Servicing Fee	0.00
PPIS Due Certificate	0.00

Advance Summary (Advance Made by Servicer)		
	Principal	Interest
Prior Outstanding	0.00	0.00
Plus Current Period	12,027.43	108,351.01
Less Recovered	0.00	0.00
Less Non Recovered	0.00	0.00
Ending Outstanding	12,027.43	108,351.01

***Credit Suisse First Boston Mortgage Securities Corp.
Commercial Mortgage Pass-Through Certificates
Series 2006-C4***

Revised Date: 27-Mar-07
 Payment Date: 17-Nov-06
 Prior Payment: 17-Oct-06
 Next Payment: 15-Dec-06
 Record Date: 31-Oct-06

***ABN AMRO Acct: 724103.1
Interest Adjustments Summary***

Shortfall Allocated to the Bonds:

Net Prepayment Int. Shortfalls Allocated to the Bonds	0.00
Special Servicing Fees	0.00
Workout Fees	0.00
Liquidation Fees	0.00
Legal Fees	0.00
Misc. Fees & Expenses Paid by/to Servicer	0.00
Interest Paid to Servicer on Outstanding Advances	0.00
ASER Interest Advance Reduction	0.00
Interest Not Advanced (Current Period)	0.00
Recoup of Prior Advances by Servicer	0.00
Servicing Fees Paid Servicer on Loans Not Advanced	0.00
Misc. Fees & Expenses Paid by Trust	0.00
Shortfall Due to Rate Modification	0.00
Other Interest Loss	0.00
Total Shortfall Allocated to the Bonds	0.00

Excess Allocated to the Bonds:

Other Interest Proceeds Due the Bonds	0.00
Prepayment Interest Excess Due the Bonds	0.00
Interest Income	0.00
Yield Maintenance Penalties Due the Bonds	0.00
Prepayment Penalties Due the Bonds	0.00
Recovered ASER Interest Due the Bonds	0.00
Recovered Interest Due the Bonds	0.00
ARD Excess Interest	0.00
Total Excess Allocated to the Bonds	0.00

Aggregate Interest Adjustment Allocated to the Bonds

Total Excess Allocated to the Bonds	0.00
Less Total Shortfall Allocated to the Bonds	0.00
Total Interest Adjustment to the Bonds	0.00

Credit Suisse First Boston Mortgage Securities Corp.
Commercial Mortgage Pass-Through Certificates
Series 2006-C4

Revised Date: 27-Mar-07
Payment Date: 17-Nov-06
Prior Payment: 17-Oct-06
Next Payment: 15-Dec-06
Record Date: 31-Oct-06

ABN AMRO Acct: 724103.1
Bond Interest Reconciliation Detail

Class	Accrual		Opening Balance	Pass-Through Rate	Accrued Certificate Interest	Total Interest Additions	Total Interest Deductions	Distributable Certificate Interest	Interest Payment Amount	Current Period Shortfall Recovery	Remaining Outstanding Interest Shortfalls	Credit Support	
	Method	Days										Original	Current (1)
A-1	30/360	30	68,165,648.21	4.771000%	271,015.26	0.00	0.00	271,015.26	271,015.26	0.00	0.00	30.00%	30.01%
A-2	30/360	30	92,000,000.00	5.361000%	411,010.00	0.00	0.00	411,010.00	411,010.00	0.00	0.00	30.00%	30.01%
A-AB	30/360	30	156,000,000.00	5.439000%	707,070.00	0.00	0.00	707,070.00	707,070.00	0.00	0.00	30.00%	30.01%
A-3	30/360	30	1,812,000,000.00	5.467000%	8,255,170.00	0.00	0.00	8,255,170.00	8,255,170.00	0.00	0.00	30.00%	30.01%
A-1-A	30/360	30	712,122,272.32	5.460000%	3,240,156.34	0.00	0.00	3,240,156.34	3,240,156.34	0.00	0.00	30.00%	30.01%
A-M	30/360	30	427,309,000.00	5.509000%	1,961,704.40	0.00	0.00	1,961,704.40	1,961,704.40	0.00	0.00	20.00%	20.01%
A-J	30/360	30	341,847,000.00	5.538000%	1,577,623.91	0.00	0.00	1,577,623.91	1,577,623.91	0.00	0.00	12.00%	12.00%
B	30/360	30	26,707,000.00	5.568000%	123,920.48	0.00	0.00	123,920.48	123,920.48	0.00	0.00	11.38%	11.38%
C	30/360	30	64,097,000.00	5.522000%	294,953.03	0.00	0.00	294,953.03	294,953.03	0.00	0.00	9.88%	9.88%
D	30/360	30	37,389,000.00	5.617000%	175,011.68	0.00	0.00	175,011.68	175,011.68	0.00	0.00	9.00%	9.00%
E	30/360	30	21,366,000.00	5.647000%	100,544.84	0.00	0.00	100,544.84	100,544.84	0.00	0.00	8.50%	8.50%
F	30/360	30	48,072,000.00	5.667000%	227,020.02	0.00	0.00	227,020.02	227,020.02	0.00	0.00	7.38%	7.38%
G	30/360	30	42,731,000.00	5.726000%	203,898.09	0.00	0.00	203,898.09	203,898.09	0.00	0.00	6.38%	6.38%
H	30/360	30	48,072,000.00	5.913000%	236,874.78	0.00	0.00	236,874.78	236,874.78	0.00	0.00	5.25%	5.25%
J	30/360	30	48,072,000.00	6.012000%	240,840.72	0.00	0.00	240,840.72	240,840.72	0.00	0.00	4.13%	4.13%
K	30/360	30	53,414,000.00	6.296087%	280,249.32	0.00	0.00	280,249.32	280,249.32	0.00	0.00	2.88%	2.88%
L	30/360	30	10,683,000.00	5.148000%	45,830.07	0.00	0.00	45,830.07	45,830.07	0.00	0.00	2.63%	2.63%
M	30/360	30	16,024,000.00	5.148000%	68,742.96	0.00	0.00	68,742.96	68,742.96	0.00	0.00	2.25%	2.25%
N	30/360	30	16,024,000.00	5.148000%	68,742.96	0.00	0.00	68,742.96	68,742.96	0.00	0.00	1.88%	1.88%
O	30/360	30	5,341,000.00	5.148000%	22,912.89	0.00	0.00	22,912.89	22,912.89	0.00	0.00	1.75%	1.75%
P	30/360	30	10,683,000.00	5.148000%	45,830.07	0.00	0.00	45,830.07	45,830.07	0.00	0.00	1.50%	1.50%
Q	30/360	30	10,683,000.00	5.148000%	45,830.07	0.00	0.00	45,830.07	45,830.07	0.00	0.00	1.25%	1.25%
S	30/360	30	53,413,953.00	5.148000%	229,145.85	0.00	0.00	229,145.85	229,145.85	0.00	0.00	0.00%	0.00%
A-X	30/360	30	4,272,215,873.68	0.067446%	240,119.26	0.00	0.00	240,119.26	240,119.26	0.00	0.00	NA	NA
A-SP	30/360	30	4,039,124,000.00	0.789523%	2,657,484.89	0.00	0.00	2,657,484.89	2,657,484.89	0.00	0.00	NA	NA

(1) Determined as follows: (A) the ending balance of all the classes less (B) the sum of (i) the ending balance of the class and (ii) the ending balance of all classes which are not subordinate to the class divided by (A).

***Credit Suisse First Boston Mortgage Securities Corp.
Commercial Mortgage Pass-Through Certificates
Series 2006-C4***

Revised Date: 27-Mar-07
 Payment Date: 17-Nov-06
 Prior Payment: 17-Oct-06
 Next Payment: 15-Dec-06
 Record Date: 31-Oct-06

***ABN AMRO Acct: 724103.1
Bond Interest Reconciliation Detail***

Class	Accrual		Opening Balance	Pass-Through Rate	Accrued Certificate Interest	Total Interest Additions	Total Interest Deductions	Distributable Certificate Interest	Interest Payment Amount	Current Period Shortfall Recovery	Remaining Outstanding Interest Shortfalls	Credit Support	
	Method	Days										Original	Current (1)
A-Y	30/360	30	119,285,845.31	0.103107%	10,249.35	0.00	0.00	10,249.35	10,249.35	0.00	0.00	NA	NA
R	30/360	30	0.00	0.000000%	0.00	0.00	0.00	0.00	0.00	0.00	0.00	NA	NA
LR	30/360	30	0.00	0.000000%	0.00	0.01	0.00	0.01	0.01	0.00	0.00	NA	NA
A-4FL	Act/360	31	150,000,000.00	5.500000%	710,416.67	0.00	0.00	710,416.67	710,416.67	0.00	0.00	NA	NA
					22,452,367.89	0.01	0.00	22,452,367.89	22,452,367.89	0.00	0.00		

(1) Determined as follows: (A) the ending balance of all the classes less (B) the sum of (i) the ending balance of the class and (ii) the ending balance of all classes which are not subordinate to the class divided by (A).

**Credit Suisse First Boston Mortgage Securities Corp.
Commercial Mortgage Pass-Through Certificates
Series 2006-C4**

Revised Date: 27-Mar-07
Payment Date: 17-Nov-06
Prior Payment: 17-Oct-06
Next Payment: 15-Dec-06
Record Date: 31-Oct-06

ABN AMRO Acct: 724103.1

Rating Information

		Original Ratings			Rating Change/Change Date(1)		
Class	CUSIP	Fitch	Moody's	S&P	Fitch	Moody's	S&P
A-1	22545MAA5	AAA	Aaa	AAA			
A-2	22545MAB3	AAA	Aaa	AAA			
A-AB	22545MAC1	AAA	Aaa	AAA			
A-3	22545MAD9	AAA	Aaa	AAA			
A-1-A	22545MAE7	AAA	Aaa	AAA			
A-X	22545MAZ0	AAA	Aaa	AAA			
A-SP	22545MBA4	AAA	Aaa	AAA			
A-Y	22545MBB2	AAA	Aaa	AAA			
A-M	22545MAF4	AAA	Aaa	AAA			
A-J	22545MAG2	AAA	Aaa	AAA			
B	22545MAH0	AA+	Aa1	AA+			
C	22545MAJ6	AA	Aa2	AA			
D	22545MAK3	AA-	Aa3	AA-			
E	22545MAL1	A+	A1	A+			
F	22545MAM9	A	A2	A			
G	22545MAN7	A-	A3	A-			
H	22545MAP2	BBB+	Baa1	BBB+			
J	22545MAQ0	BBB	Baa2	BBB			
K	22545MAR8	BBB-	Baa3	BBB-			
L	22545MAS6	BB+	Ba1	BB+			
M	22545MAT4	BB	Ba2	BB			
N	22545MAU1	BB-	Ba3	BB-			

NR - Designates that the class was not rated by the rating agency.

(1) Changed ratings provided on this report are based on information provided by the applicable rating agency via electronic transmission. It shall be understood that this transmission will generally have been provided to LaSalle within 30 days of the payment date listed on this statement. Because ratings may have changed during the 30 day window, or may not be being provided by the rating agency in an electronic format and therefore not being updated on this report, LaSalle recommends that investors obtain current rating information directly from the rating agency.

***Credit Suisse First Boston Mortgage Securities Corp.
Commercial Mortgage Pass-Through Certificates
Series 2006-C4***

Revised Date:	27-Mar-07
Payment Date:	17-Nov-06
Prior Payment:	17-Oct-06
Next Payment:	15-Dec-06
Record Date:	31-Oct-06

***ABN AMRO Acct: 724103.1
Other Related Information***

SWAP Payments				
		Notional	Rate	Amount
Class A-4FL	Fixed Payer:	150,000,000.00	5.46800%	683,500.00
	Float Payer:	150,000,000.00	5.50000%	710,416.67
SWAP Contract				
	Amount Received	Amount Paid	Yield Maintenance Prepayment Premiums Paid	Shortfall Amount
Class A-4FL	26,916.67	0.00	0.00	0.00
	0.00	0.00	0.00	0.00

**Credit Suisse First Boston Mortgage Securities Corp.
Commercial Mortgage Pass-Through Certificates
Series 2006-C4**

Revised Date: 27-Mar-07
Payment Date: 17-Nov-06
Prior Payment: 17-Oct-06
Next Payment: 15-Dec-06
Record Date: 31-Oct-06

**ABN AMRO Acct: 724103.1
Asset-Backed Facts ~ 15 Month Historical Loan Status Summary**

Distribution Date	Delinquency Aging Categories										Special Event Categories (1)					
	Delinq 1 Month		Delinq 2 Months		Delinq 3+ Months		Foreclosure		REO		Modifications		Specially Serviced		Bankruptcy	
	#	Balance	#	Balance	#	Balance	#	Balance	#	Balance	#	Balance	#	Balance	#	Balance
11/17/2006	0	0.00	0	0.00	0	0	0	0.00	0	0.00	0	0.00	0	0.00	0	0.00
	0.00%	0.00%	0.00%	0.00%	0.00%	0.00%	0.00%	0.00%	0.00%	0.00%	0.00%	0.00%	0.00%	0.00%	0.00%	0.00%
10/17/2006	0	0.00	0	0.00	0	0	0	0.00	0	0.00	0	0.00	0	0.00	0	0.00
	0.00%	0.00%	0.00%	0.00%	0.00%	0.00%	0.00%	0.00%	0.00%	0.00%	0.00%	0.00%	0.00%	0.00%	0.00%	0.00%

(1) Note: Modification, Specially Serviced & Bankruptcy Totals are Included in the Appropriate Delinquency Aging Category

**Credit Suisse First Boston Mortgage Securities Corp.
Commercial Mortgage Pass-Through Certificates
Series 2006-C4**

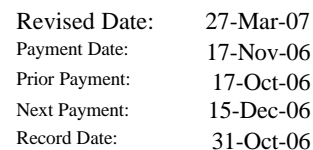
Revised Date: 27-Mar-07
Payment Date: 17-Nov-06
Prior Payment: 17-Oct-06
Next Payment: 15-Dec-06
Record Date: 31-Oct-06

ABN AMRO Acct: 724103.1

Delinquent Loan Detail

Disclosure Control #	Paid Thru Date	Current P&I Advance	Outstanding P&I Advances**	Out. Property Protection Advances	Loan Status Code (1)	Special Servicer Transfer Date	Foreclosure Date	Bankruptcy Date	REO Date
30	1-Oct-06	164,717.64	164,717.64	0.00	B				
49	1-Oct-06	97,176.39	97,176.39	0.00	B				
50	11-Oct-06	90,184.76	90,184.76	0.00	B				
61	11-Oct-06	78,250.89	78,250.89	0.00	B				
75	1-Oct-06	71,094.47	71,094.47	0.00	B				
79	11-Oct-06	54,813.17	54,813.17	0.00	B				
90	1-Oct-06	39,936.44	39,936.44	0.00	B				
91	11-Oct-06	42,247.83	42,247.83	0.00	B				
92	11-Oct-06	42,377.43	42,377.43	0.00	B				
94	1-Oct-06	39,790.22	39,790.22	0.00	B				
101	11-Oct-06	36,865.89	36,865.89	0.00	B				
103	11-Oct-06	34,052.29	34,052.29	0.00	B				
104	11-Oct-06	43,792.70	43,792.70	0.00	B	22-Feb-07			
106	11-Oct-06	34,269.21	34,269.21	0.00	B				
112	1-Oct-06	42,902.81	42,902.81	0.00	B				
126	1-Oct-06	32,531.90	32,531.90	0.00	B				
148	11-Oct-06	23,650.80	23,650.80	0.00	B				
164	1-Oct-06	27,721.69	27,721.69	0.00	B	5-Dec-06			
166	11-Oct-06	24,240.40	24,240.40	0.00	B				
177	11-Oct-06	18,192.69	18,192.69	0.00	B				
187	11-Oct-06	22,941.32	22,941.32	0.00	B				
194	1-Oct-06	21,804.61	21,804.61	0.00	B				
195	11-Oct-06	15,841.60	15,841.60	0.00	A				
212	1-Oct-06	17,713.49	17,713.49	0.00	A				
225	1-Oct-06	17,202.32	17,202.32	0.00	B				
227	1-Oct-06	6,477.25	6,477.25	0.00	B				
228	1-Oct-06	5,879.36	5,879.36	0.00	B				
A. In Grace Period		1. Delinq. 1 month		3. Delinquent 3 + months		5. Non Performing Matured Balloon		9. REO	
B. Late Payment but < 1 month delinq.		2. Delinq. 2 months		4. Performing Matured Balloon		7. Foreclosure			

** Outstanding P&I Advances include the current period P&I Advances and may include Servicer Advances.



Delinquent Loan Detail

**** Outstanding P&I Advances include the current period P&I Advances and may include Servicer Advances.**

***Credit Suisse First Boston Mortgage Securities Corp.
Commercial Mortgage Pass-Through Certificates
Series 2006-C4***

Revised Date: 27-Mar-07
Payment Date: 17-Nov-06
Prior Payment: 17-Oct-06
Next Payment: 15-Dec-06
Record Date: 31-Oct-06

ABN AMRO Acct: 724103.1

Asset-Backed Facts ~ 15 Month Historical Payoff/Loss Summary

Distribution Date	Ending Pool (1)		Payoffs (2)		Penalties		Appraisal Reduct. (2)		Liquidations (2)		Realized Losses (2)		Remaining Term		Curr Weighted Avg.	
	#	Balance	#	Balance	#	Amount	#	Balance	#	Balance	#	Amount	Life	Amort	Coupon	Remit
17-Nov-06	360	4,271,465,019	0	0	0	0	0	0	0	0	0	0	115	347	6.33%	6.30%
	100.00%	99.96%	0.00%	0.00%			0.00%	0.00%	0.00%	0.00%	0.00%	0.00%				
17-Oct-06	360	4,272,215,874	0	0	0	0	0	0	0	0	0	0	116	347	6.13%	6.10%
	100.00%	99.98%	0.00%	0.00%			0.00%	0.00%	0.00%	0.00%	0.00%	0.00%				

(1) Percentage based on pool as of cutoff. (2) Percentage based on pool as of beginning of period.

***Credit Suisse First Boston Mortgage Securities Corp.
Commercial Mortgage Pass-Through Certificates
Series 2006-C4***

Revised Date: 27-Mar-07
 Payment Date: 17-Nov-06
 Prior Payment: 17-Oct-06
 Next Payment: 15-Dec-06
 Record Date: 31-Oct-06

***ABN AMRO Acct: 724103.1
Historical Collateral Level Prepayment Report***

Disclosure Control #	Payoff Period	Initial Balance	Type	Payoff Amount	Penalty Amount	Prepayment Date	Maturity Date	Property Type	Geographic Location

Current
Cumulative

**Credit Suisse First Boston Mortgage Securities Corp.
Commercial Mortgage Pass-Through Certificates
Series 2006-C4**

Revised Date: 27-Mar-07
Payment Date: 17-Nov-06
Prior Payment: 17-Oct-06
Next Payment: 15-Dec-06
Record Date: 31-Oct-06

**ABN AMRO Acct: 724103.1
Mortgage Loan Characteristics**

Distribution of Principal Balances

Current Scheduled Balance	# of Loans	Scheduled Balance	% of Balance	Weighted Average		
				Term	Coupon	PFY DSCR
10,000 to 1,000,000	32	23,475,739	0.55%	124	6.46%	0.28
1,000,000 to 1,500,000	27	35,206,605	0.82%	114	6.37%	0.35
1,500,000 to 2,000,000	37	63,292,981	1.48%	119	6.30%	0.46
2,000,000 to 2,500,000	38	85,534,497	2.00%	114	6.36%	0.41
2,500,000 to 3,000,000	25	69,430,397	1.63%	125	6.32%	0.87
3,000,000 to 4,000,000	46	164,561,379	3.85%	116	6.26%	0.55
4,000,000 to 5,000,000	29	132,442,812	3.10%	114	6.37%	0.54
5,000,000 to 6,000,000	12	66,582,882	1.56%	115	6.00%	0.59
6,000,000 to 7,000,000	16	103,349,167	2.42%	119	6.14%	0.56
7,000,000 to 8,000,000	13	97,838,040	2.29%	113	6.15%	0.47
8,000,000 to 9,000,000	4	33,761,630	0.79%	116	6.26%	0.50
9,000,000 to 10,000,000	5	48,986,538	1.15%	116	6.20%	0.65
10,000,000 to 12,000,000	10	110,238,168	2.58%	117	6.26%	0.57
12,000,000 to 15,000,000	13	177,951,680	4.17%	113	6.19%	0.39
15,000,000 to 20,000,000	19	335,363,323	7.85%	118	6.12%	0.63
20,000,000 to 40,000,000	19	548,453,619	12.84%	110	6.07%	0.50
40,000,000 to 65,000,000	8	411,900,000	9.64%	107	6.11%	0.58
65,000,000 to 100,000,000	3	281,000,000	6.58%	116	6.42%	0.00
100,000,000 to 250,000,000	2	376,095,563	8.80%	113	5.95%	0.53
250,000,000 & Above	2	1,106,000,000	25.89%	117	6.04%	3.51
360		4,271,465,019	100.00%			

Average Schedule Balance 11,865,181
Maximum Schedule Balance 806,000,000
Minimum Schedule Balance 170,896

Distribution of Remaining Term (Fully Amortizing)

Fully Amortizing Mortgage Loans	# of Loans	Scheduled Balance	% of Balance	Weighted Average		
				Term	Coupon	PFY DSCR
0 to 150	1	170,896	0.00%	116	6.89%	0.00
151 to 300	6	25,108,014	0.59%	191	6.65%	0.00
301 to 450	0	0	0.00%	0	0.00%	0.00
451 to 600	0	0	0.00%	0	0.00%	0.00
601 & Above	0	0	0.00%	0	0.00%	0.00
7		25,278,910	0.59%			

Minimum Remaining Term 116
Maximum Remaining Term 236

Distribution of Mortgage Interest Rates

Current Mortgage Interest Rate	# of Loans	Scheduled Balance	% of Balance	Weighted Average		
				Term	Coupon	PFY DSCR
4.500% to 5.750%	19	492,498,714	11.53%	113	5.46%	0.32
5.751% to 6.000%	40	1,111,855,461	26.03%	117	5.82%	3.23
6.001% to 6.250%	105	983,970,071	23.04%	116	6.16%	0.45
6.251% to 6.500%	128	932,452,370	21.83%	116	6.35%	0.66
6.501% to 6.750%	46	365,108,660	8.55%	107	6.63%	0.55
6.751% to 7.000%	15	323,174,924	7.57%	116	6.76%	1.30
7.001% to 7.250%	5	57,078,292	1.34%	68	7.22%	0.27
7.251% to 7.500%	1	4,983,565	0.12%	115	7.31%	1.47
7.501% to 7.750%	0	0	0.00%	0	0.00%	0.00
7.751% & Above	1	342,963	0.01%	173	7.81%	0.00
360		4,271,465,019	100.00%			

Minimum Mortgage Interest Rate 4.680%
Maximum Mortgage Interest Rate 7.810%

Distribution of Remaining Term (Balloon)

Balloon Mortgage Loans	# of Loans	Scheduled Balance	% of Balance	Weighted Average		
				Term	Coupon	PFY DSCR
0 to 35	0	0	0.00%	0	0.00%	0.00
36 to 70	9	154,690,972	3.62%	56	6.44%	0.55
71 to 105	1	13,604,226	0.32%	81	6.31%	0.00
106 to 140	339	4,067,932,884	95.24%	116	6.12%	1.32
141 to 175	1	1,742,064	0.04%	175	5.99%	0.00
176 to 210	2	6,540,615	0.15%	176	6.24%	0.00
211 to 245	1	1,675,347	0.04%	232	6.11%	1.38
246 & Above	0	0	0.00%	0	0.00%	0.00
353		4,246,186,109	99.41%			

Minimum Remaining Term 55
Maximum Remaining Term 232

ABN AMRO Acct: 724103.1
Mortgage Loan Characteristics

Distribution of DSCR (PFY)

Debt Service Coverage Ratio	# of Loans	Scheduled Balance	% of Balance	WAMM	WAC	PFY DSCR
1.050 1.250	28	407,476,688	9.54%	116	6.30%	1.14
1.251 1.450	40	513,278,148	12.02%	115	6.57%	1.34
1.451 1.650	27	243,371,500	5.70%	116	5.97%	1.55
1.651 1.850	10	79,738,793	1.87%	116	6.27%	1.75
1.851 2.050	5	24,261,684	0.57%	116	6.40%	1.97
2.051 2.250	3	8,694,677	0.20%	115	6.30%	2.16
2.251 2.450	1	19,000,000	0.44%	116	5.72%	2.30
2.451 2.650	1	3,477,766	0.08%	115	6.37%	2.48
2.651 2.850	0	0	0.00%	0	0.00%	0.00
2.851 3.050	0	0	0.00%	0	0.00%	0.00
3.051 3.250	0	0	0.00%	0	0.00%	0.00
3.251 3.450	0	0	0.00%	0	0.00%	0.00
3.451 3.650	0	0	0.00%	0	0.00%	0.00
3.651 3.850	0	0	0.00%	0	0.00%	0.00
3.851 & Above	1	806,000,000	18.87%	118	5.77%	4.32
Unknown	244	2,166,165,763	50.71%	113	6.14%	0.00
	360	4,271,465,019	100.00%			

Maximum DSCR 4.320

Minimum DSCR 0.380

Distribution of DSCR (Cutoff)

Debt Service Coverage Ratio	# of Loans	Scheduled Balance	% of Balance	WAMM	WAC	PFY DSCR
1.050 1.250	0	0	0.00%	0	0.00%	0.00
1.251 1.450	0	0	0.00%	0	0.00%	0.00
1.451 1.650	0	0	0.00%	0	0.00%	0.00
1.651 1.850	0	0	0.00%	0	0.00%	0.00
1.851 2.050	0	0	0.00%	0	0.00%	0.00
2.051 2.250	0	0	0.00%	0	0.00%	0.00
2.251 2.450	0	0	0.00%	0	0.00%	0.00
2.451 2.650	0	0	0.00%	0	0.00%	0.00
2.651 2.850	0	0	0.00%	0	0.00%	0.00
2.851 3.050	0	0	0.00%	0	0.00%	0.00
3.051 3.250	0	0	0.00%	0	0.00%	0.00
3.251 3.450	0	0	0.00%	0	0.00%	0.00
3.451 & Above	0	0	0.00%	0	0.00%	0.00
Unknown	360	4,271,465,019	100.00%	115	6.13%	0.00
	360	4,271,465,019	100.00%			

Maximum DSCR 0.000

Minimum DSCR 0.000

Geographic Distribution

Geographic Location	# of Loans	Scheduled Balance	% of Balance	WAMM	WAC	PFY DSCR
Nebraska	75	1,610,659,012	37.71%	117	6.08%	2.53
Undefined	105	782,672,202	18.32%	115	6.19%	0.41
Multiple States	9	337,238,555	7.90%	103	5.95%	0.08
Florida	25	317,551,618	7.43%	116	6.30%	0.96
California	35	250,175,205	5.86%	114	6.16%	0.68
Michigan	21	161,526,255	3.78%	117	6.11%	0.46
Arkansas	10	118,563,570	2.78%	116	6.27%	0.39
Massachusetts	11	114,060,985	2.67%	116	6.07%	0.18
Illinois	8	104,236,393	2.44%	91	6.31%	0.83
Colorado	11	101,072,635	2.37%	114	6.32%	1.04
Ohio	14	87,574,787	2.05%	117	6.18%	1.05
Prince Edward Island	5	84,813,207	1.99%	117	5.68%	0.07
Indiana	8	68,704,086	1.61%	123	6.48%	0.66
Alabama	5	57,502,811	1.35%	116	6.16%	0.16
Washington	4	23,508,611	0.55%	116	6.16%	1.33
Wisconsin	4	20,910,978	0.49%	117	6.17%	0.41
Idaho	2	11,578,285	0.27%	116	6.42%	0.74
Utah	3	6,846,703	0.16%	116	6.16%	0.44
Oklahoma	3	6,433,332	0.15%	104	6.41%	0.63
Oregon	2	5,835,788	0.14%	117	6.39%	0.51
	360	4,271,465,019	100.00%			

**Credit Suisse First Boston Mortgage Securities Corp.
Commercial Mortgage Pass-Through Certificates
Series 2006-C4**

Revised Date: 27-Mar-07
Payment Date: 17-Nov-06
Prior Payment: 17-Oct-06
Next Payment: 15-Dec-06
Record Date: 31-Oct-06

**ABN AMRO Acct: 724103.1
Mortgage Loan Characteristics**

Distribution of Property Types

Property Types	# of Loans	Scheduled Balance	% of Balance	WAMM	WAC	PFY DSCR
Office	53	1,889,884,431	44.24%	115	6.11%	2.25
Retail	108	747,142,264	17.49%	116	5.97%	0.56
Mixed Use	124	564,762,316	13.22%	117	6.15%	0.46
Lodging	25	529,400,020	12.39%	113	6.46%	0.67
Various	9	337,238,555	7.90%	103	5.95%	0.08
Undefined	26	114,833,218	2.69%	125	6.34%	0.63
Industrial	15	88,204,215	2.06%	115	6.30%	0.60
	360	4,271,465,019	100.00%			

Distribution of Loan Seasoning

Number of Months	# of Loans	Scheduled Balance	% of Balance	WAMM	WAC	PFY DSCR
0 to 2	59	1,472,404,415	34.47%	117	5.95%	2.50
3 to 4	215	2,033,679,294	47.61%	112	6.36%	0.71
5 to 6	66	373,974,200	8.76%	118	6.13%	0.38
7 to 8	11	86,591,942	2.03%	112	5.90%	0.83
9 to 10	5	231,999,083	5.43%	110	5.63%	0.04
11 to 12	2	6,566,085	0.15%	108	5.93%	0.00
13 to 14	1	6,250,000	0.15%	107	5.90%	0.00
15 to 16	1	60,000,000	1.40%	139	4.97%	1.65
17 or More	0	0	0.00%	0	0.00%	0.00
	360	4,271,465,019	100.00%			

Distribution of Amortization Type

Amortization Type	# of Loans	Scheduled Balance	% of Balance	WAMM	WAC	PFY DSCR
Amortizing Balloon	212	744,531,256	17.43%	114	6.34%	0.61
ARD	7	179,610,091	4.20%	117	6.11%	0.52
Full Amortizing	7	25,278,910	0.59%	190	6.65%	0.00
IO Maturity Balloon	27	1,328,643,071	31.11%	115	5.89%	2.93
IO/Amortizing/Balloon	107	1,993,401,691	46.67%	114	6.21%	0.50
	360	4,271,465,019	100.00%			

Distribution of Year Loans Maturing

Year	# of Loans	Scheduled Balance	% of Balance	WAMM	WAC	PFY DSCR
2006	0	0	0.00%	0	0.00%	0.00
2007	0	0	0.00%	0	0.00%	0.00
2008	0	0	0.00%	0	0.00%	0.00
2009	0	0	0.00%	0	0.00%	0.00
2010	0	0	0.00%	0	0.00%	0.00
2011	8	147,241,057	3.45%	56	6.46%	0.51
2012	1	7,449,914	0.17%	69	6.09%	1.42
2013	1	13,604,226	0.32%	81	6.31%	0.00
2014	0	0	0.00%	0	0.00%	0.00
2015	4	33,312,836	0.78%	108	5.61%	0.12
2016	328	3,795,180,854	88.85%	116	6.14%	1.36
2017 & Greater	18	274,676,132	6.43%	131	5.91%	0.71
	360	4,271,465,019	100.00%			

**Credit Suisse First Boston Mortgage Securities Corp.
Commercial Mortgage Pass-Through Certificates
Series 2006-C4**

Revised Date: 27-Mar-07
Payment Date: 17-Nov-06
Prior Payment: 17-Oct-06
Next Payment: 15-Dec-06
Record Date: 31-Oct-06

ABN AMRO Acct: 724103.1

Loan Level Detail

Disclosure Control #	Group	Property Type	Maturity Date	PFY DSCR	Operating Statement Date	Geo. Location	Ending Principal Balance	Note Rate	Scheduled P&I	Prepayment Amount	Prepayment Date	Loan Status Code (1)
1	CS206C4A	Office	11-Sep-16	4.32	31-Dec-05	Ne	806,000,000	5.77%	4,004,701			
2	CS206C4A	Office	11-Jun-16	1.34	31-Dec-05	Ne	300,000,000	6.75%	1,744,834			
3	CS206C4B	Various	11-Jan-16	0.00		XX	195,095,563	5.56%	934,062			
4	CS206C4A	Lodging	11-Jul-16	1.11	31-Dec-05	Fl	181,000,000	6.37%	993,225			
5	CS206C4A	Lodging	11-Sep-16	0.00		Ne	100,000,000	6.35%	546,375			
6	CS206C4A	Lodging	11-Jun-16	0.00		Ne	100,000,000	6.64%	571,950			
7	CS206C4A	Retail	1-Jun-16	0.00		Al	36,907,000	5.97%	183,612			
8	CS206C4A	Retail	1-Jun-16	0.00		Ma	17,415,000	5.97%	86,640			
9	CS206C4A	Retail	1-Jun-16	0.00		Pe	10,613,000	5.97%	52,800			
10	CS206C4A	Retail	1-Jun-16	0.00		Fl	9,994,000	5.97%	49,720			
11	CS206C4A	Retail	1-Jun-16	0.00		Fl	7,517,000	5.97%	37,397			
12	CS206C4A	Office	11-Jun-16	0.00		Te	81,000,000	6.24%	435,523			
13	CS206C4A	Office	1-Sep-36	0.00		Vi	64,000,000	6.24%	343,902			
14	CS206C4B	Mixed Use	1-Oct-16	0.00		Pe	60,800,000	5.52%	288,793			B
15	CS206C4C	Retail	11-Jun-18	1.65	31-Dec-05	Ne	60,000,000	4.97%	256,577			
16	CS206C4A	Office	11-Jul-16	1.29	31-Dec-05	Co	48,750,000	6.43%	269,758			
17	CS206C4B	Various	11-Jul-11	0.00		XX	47,000,000	7.23%	292,752			
18	CS206C4B	Mixed Use	11-Jun-16	1.11	31-Dec-05	In	28,150,000	6.69%	162,046			
19	CS206C4B	Mixed Use	11-Jun-16	1.02	31-Dec-05	In	11,300,000	6.69%	65,049			
20	CS206C4B	Mixed Use	11-Jun-16	1.10	31-Dec-05	Ar	7,050,000	6.69%	40,584			
21	CS206C4A	Retail	1-Jul-36	0.00		Mi	46,000,000	6.05%	239,647			
22	CS206C4B	Mixed Use	11-Sep-16	0.92	31-Dec-05	Io	43,000,000	6.33%	234,386			
23	CS206C4A	Office	11-Jun-11	0.91	30-Dec-05	Il	42,350,000	6.57%	239,595			
* NOI and DSCR, if available and reportable under the terms of the trust agreement, are based on information obtained from the related borrower, and no other party to the agreement shall be held liable for the accuracy or methodology used to determine such figures.												
(1) Legend: A. In Grace Period 1. Delinquent 1 month 3. Delinquent 3+ months 5. Non Performing Matured Balloon 9. REO B. Late Payment but < 1 month delinq 2. Delinquent 2 months 4. Performing Matured Balloon 7. Foreclosure												

**Credit Suisse First Boston Mortgage Securities Corp.
Commercial Mortgage Pass-Through Certificates
Series 2006-C4**

Revised Date: 27-Mar-07
Payment Date: 17-Nov-06
Prior Payment: 17-Oct-06
Next Payment: 15-Dec-06
Record Date: 31-Oct-06

ABN AMRO Acct: 724103.1

Loan Level Detail

Disclosure Control #	Group	Property Type	Maturity Date	PFY DSCR	Operating Statement Date	Geo. Location	Ending Principal Balance	Note Rate	Scheduled P&I	Prepayment Amount	Prepayment Date	Loan Status Code (1)	
24	CS206C4A	Office	1-Sep-16	0.00		Ar	40,000,000	6.08%	209,422			B	
25	CS206C4B	Various	11-Jan-16	0.00		XX	39,874,381	5.98%	205,331				
26	CS206C4A	Office	1-Aug-16	0.00		Ne	18,800,000	6.21%	100,533				
27	CS206C4A	Industrial	1-Aug-16	0.00		No	14,100,000	6.21%	75,400				
28	CS206C4A	Industrial	1-Aug-16	0.00		Il	6,900,000	6.21%	36,898				
29	CS206C4A	Retail	1-Jul-16	0.00		Ma	37,200,000	6.11%	195,724				
30	CS206C4A	Office	1-Aug-16	0.00		Te	33,500,000	5.73%	165,295				
31	CS206C4A	Office	11-Jun-16	0.00		No	33,155,250	6.26%	178,725				
32	CS206C4A	Retail	1-Aug-16	0.00		Ca	33,000,000	5.67%	161,123				
33	CS206C4A	Office	11-Aug-16	1.17	31-Dec-05	Ke	32,000,000	6.14%	169,191				
34	CS206C4A	Office	1-Sep-36	1.11	31-Dec-05	Oh	26,800,000	6.24%	143,913				
35	CS206C4A	Retail	1-Jul-11	0.00		Ge	25,148,071	4.68%	98,077				
36	CS206C4A	Mixed Use	11-Jan-16	0.00		Ge	25,000,000	6.08%	130,889				
37	CS206C4A	Retail	1-Jul-16	1.50	31-Dec-05	Te	25,000,000	6.01%	129,382				
38	CS206C4A	Office	11-Aug-16	1.81	31-Dec-05	Ca	24,400,000	6.26%	131,526				
39	CS206C4A	Lodging	11-Jun-11	1.55	31-Dec-05	Ne	23,258,212	6.63%	159,905				
40	CS206C4A	Lodging	11-May-16	0.00		Mi	21,843,610	6.71%	151,445				
41	CS206C4A	Office	1-Jul-16	1.34	31-Dec-05	Ar	21,760,000	6.13%	114,863				
42	CS206C4A	Office	11-Jun-16	0.00		No	21,257,095	6.26%	114,588				
43	CS206C4A	Retail	11-Apr-16	1.47	31-Dec-05	Il	20,200,000	5.94%	103,323				
44	CS206C4A	Office	11-Dec-15	0.00		Mi	19,360,000	5.41%	90,191				
45	CS206C4A	Retail	1-Jul-36	2.30	31-Dec-05	Mi	19,000,000	5.72%	93,586				
46	CS206C4A	Mixed Use	1-Jun-16	1.45	31-Dec-05	Fl	18,924,000	6.27%	102,174				
* NOI and DSCR, if available and reportable under the terms of the trust agreement, are based on information obtained from the related borrower, and no other party to the agreement shall be held liable for the accuracy or methodology used to determine such figures.													
(1) Legend:	A. In Grace Period B. Late Payment but < 1 month delinq	1. Delinquent 1 month 2. Delinquent 2 months	3. Delinquent 3+ months 4. Performing Matured Balloon	5. Non Performing Matured Balloon 7. Foreclosure	9. REO								

**Credit Suisse First Boston Mortgage Securities Corp.
Commercial Mortgage Pass-Through Certificates
Series 2006-C4**

Revised Date: 27-Mar-07
Payment Date: 17-Nov-06
Prior Payment: 17-Oct-06
Next Payment: 15-Dec-06
Record Date: 31-Oct-06

ABN AMRO Acct: 724103.1

Loan Level Detail

Disclosure Control #	Group	Property Type	Maturity Date	PFY DSCR	Operating Statement Date	Geo. Location	Ending Principal Balance	Note Rate	Scheduled P&I	Prepayment Amount	Prepayment Date	Loan Status Code (1)
47	CS206C4A	Retail	1-Apr-16	1.66	31-Dec-05	Ca	18,636,391	6.24%	115,325			
48	CS206C4F	Mixed Use	1-Jul-16	0.00		Ne	18,500,000	6.17%	98,292			
49	CS206C4A	Retail	1-Sep-16	0.92	31-Dec-05	Ma	18,500,000	6.15%	97,973			B
50	CS206C4A	Various	11-Mar-16	1.17	31-Dec-05	XX	18,119,496	5.86%	91,433			B
51	CS206C4A		1-May-21	0.00		Te	17,998,952	6.60%	160,859			
52	CS206C4A	Office	11-Jul-16	0.00		Il	17,748,000	6.18%	94,449			
53	CS206C4A	Various	1-May-16	0.00		XX	17,482,518	6.09%	106,390			
54	CS206C4A	Retail	1-Sep-16	1.49	31-Dec-05	Co	17,269,743	6.20%	105,957			
55	CS206C4A	Office	1-Aug-16	1.56	31-Dec-05	Oh	17,200,000	6.11%	90,496			
56	CS206C4B	Mixed Use	1-Aug-16	0.00		Ge	16,956,872	6.21%	104,230			
57	CS206C4A	Office	11-Jul-16	0.00		Te	16,400,000	6.32%	89,252			
58	CS206C4A	Office	11-Jun-16	0.00		No	16,024,164	6.26%	86,379			
59	CS206C4A	Retail	11-Jul-16	0.00		Ar	16,000,000	6.34%	87,351			
60	CS206C4A	Retail	11-Jul-16	1.22	30-Dec-05	Fl	15,028,186	6.16%	92,055			
61	CS206C4A	Office	11-Jul-16	0.00		Ar	14,800,000	6.20%	79,016			B
62	CS206C4A	Office	11-Jul-16	1.44	31-Dec-05	So	14,501,000	6.34%	79,167			
63	CS206C4A		1-Jul-16	1.25	31-Dec-05	Ca	14,200,000	6.24%	76,301			
64	CS206C4B	Mixed Use	11-Jul-16	1.16	30-Dec-05	Ne	14,100,000	5.96%	72,364			
65	CS206C4B	Mixed Use	11-Jul-16	0.00		Te	13,604,727	6.23%	83,868			
66	CS206C4A	Retail	1-Aug-13	0.00		Ca	13,604,226	6.31%	84,504			
67	CS206C4A	Office	11-Jun-16	0.00		No	13,577,550	6.26%	73,191			
68	CS206C4A	Office	11-Jun-16	0.00		No	13,564,177	6.26%	73,118			
69	CS206C4A	Industrial	1-Aug-16	0.00		Ca	13,325,000	6.29%	72,173			
* NOI and DSCR, if available and reportable under the terms of the trust agreement, are based on information obtained from the related borrower, and no other party to the agreement shall be held liable for the accuracy or methodology used to determine such figures.												
(1) Legend: A. In Grace Period 1. Delinquent 1 month 3. Delinquent 3+ months 5. Non Performing Matured Balloon 9. REO B. Late Payment but < 1 month delinq 2. Delinquent 2 months 4. Performing Matured Balloon 7. Foreclosure												

**Credit Suisse First Boston Mortgage Securities Corp.
Commercial Mortgage Pass-Through Certificates
Series 2006-C4**

Revised Date: 27-Mar-07
Payment Date: 17-Nov-06
Prior Payment: 17-Oct-06
Next Payment: 15-Dec-06
Record Date: 31-Oct-06

ABN AMRO Acct: 724103.1

Loan Level Detail

Disclosure Control #	Group	Property Type	Maturity Date	PFY DSCR	Operating Statement Date	Geo. Location	Ending Principal Balance	Note Rate	Scheduled P&I	Prepayment Amount	Prepayment Date	Loan Status Code (1)
70	CS206C4A	Retail	11-Jul-16	1.04	30-Dec-05	Ca	13,200,000	6.02%	68,427			
71	CS206C4A	Retail	11-Aug-16	0.00		Ne	13,000,000	6.01%	67,279			
72	CS206C4A	Retail	11-Jul-16	0.00		In	12,375,000	6.14%	65,429			
73	CS206C4A	Various	11-Jul-16	0.00		XX	11,744,293	6.63%	80,636			
74	CS206C4A	Office	1-Jul-36	1.28	31-Dec-05	Ca	11,600,000	6.29%	62,830			
75	CS206C4A	Retail	1-Sep-16	0.00		Al	11,480,875	6.42%	72,084			B
76	CS206C4A	Mixed Use	1-Sep-16	0.00		Fl	11,250,000	5.78%	55,994			
77	CS206C4A		1-Sep-16	0.00		Wi	11,000,000	6.13%	58,065			
78	CS206C4B	Mixed Use	11-Aug-16	0.96	31-Dec-05	Il	10,650,000	6.18%	56,676			
79	CS206C4A	Office	11-Jul-16	1.15	31-Dec-05	Oh	10,300,000	6.24%	55,345			B
80	CS206C4A	Industrial	1-Aug-16	1.35	31-Dec-05	Mi	10,300,000	6.20%	54,991			
81	CS206C4A	Office	1-Sep-16	0.00		Ma	10,000,000	6.08%	52,390			
82	CS206C4A	Lodging	1-Jul-16	1.80	31-Dec-05	No	9,918,390	6.05%	71,949			
83	CS206C4A	Office	11-Jun-16	0.00		Fl	9,818,053	6.32%	61,097			
84	CS206C4A	Lodging	11-Jul-16	1.52	31-Dec-05	No	9,256,096	6.63%	63,552			
85	CS206C4A		1-Aug-16	0.00		Ma	8,977,386	6.25%	55,415			
86	CS206C4A	Lodging	11-Jun-16	2.00	31-Dec-05	Fl	8,446,682	6.44%	57,074			
87	CS206C4F	Mixed Use	1-Jul-16	0.00		Ne	8,237,042	5.92%	44,933			
88	CS206C4A	Lodging	11-Aug-16	0.00		Id	8,100,519	6.44%	51,004			
89	CS206C4A	Retail	1-Aug-16	0.00		Ma	8,000,000	5.90%	40,665			
90	CS206C4A	Office	1-May-16	0.00		In	7,850,000	5.98%	40,410			B
91	CS206C4A	Office	11-Jul-16	0.00		Mi	7,800,000	6.35%	42,651			B
92	CS206C4A	Office	11-Jul-16	1.18	31-Dec-05	Te	7,750,000	6.45%	43,045			B
* NOI and DSCR, if available and reportable under the terms of the trust agreement, are based on information obtained from the related borrower, and no other party to the agreement shall be held liable for the accuracy or methodology used to determine such figures.												
(1) Legend: A. In Grace Period 1. Delinquent 1 month 3. Delinquent 3+ months 5. Non Performing Matured Balloon 9. REO B. Late Payment but < 1 month delinq 2. Delinquent 2 months 4. Performing Matured Balloon 7. Foreclosure												

**Credit Suisse First Boston Mortgage Securities Corp.
Commercial Mortgage Pass-Through Certificates
Series 2006-C4**

Revised Date: 27-Mar-07
Payment Date: 17-Nov-06
Prior Payment: 17-Oct-06
Next Payment: 15-Dec-06
Record Date: 31-Oct-06

ABN AMRO Acct: 724103.1

Loan Level Detail

Disclosure Control #	Group	Property Type	Maturity Date	PFY DSCR	Operating Statement Date	Geo. Location	Ending Principal Balance	Note Rate	Scheduled P&I	Prepayment Amount	Prepayment Date	Loan Status Code (1)	
93	CS206C4A	Industrial	1-Aug-16	1.97	31-Dec-05	Vi	7,600,000	6.18%	40,445			B	
94	CS206C4B	Mixed Use	1-Aug-16	0.00		Ge	7,600,000	6.18%	40,445				
95	CS206C4D	Mixed Use	1-Jun-16	0.00		Ne	7,467,828	6.23%	46,081				
96	CS206C4A	Office	1-Aug-12	1.42	31-Dec-05	Io	7,449,914	6.09%	48,736				
97	CS206C4A	Retail	1-Aug-16	0.52	31-Dec-05	Ka	7,353,298	6.21%	45,199			B	
98	CS206C4A	Retail	1-Sep-16	0.00		Ca	7,300,000	5.61%	35,265				
99	CS206C4B	Mixed Use	1-Aug-16	0.00		Co	7,100,000	6.15%	37,600				
100	CS206C4A		1-Jul-16	1.52	31-Dec-05	Wa	7,000,000	5.90%	35,564				
101	CS206C4A	Office	11-Aug-16	0.00		Fl	6,950,000	6.20%	37,105			B	
102	CS206C4A	Industrial	1-Jul-16	0.00		Ca	6,675,000	6.51%	37,390				
103	CS206C4A	Retail	11-Aug-16	0.00		Ca	6,635,000	6.02%	34,395				
104	CS206C4B	Mixed Use	11-Aug-16	1.11	31-Dec-05	Co	6,575,082	6.34%	43,906				
105	CS206C4A		1-Aug-16	0.72	31-Dec-05	Wa	6,500,000	5.98%	33,471			B	
106	CS206C4A	Industrial	11-Aug-16	1.82	31-Dec-05	Ca	6,450,000	6.28%	34,880				
107	CS206C4D	Mixed Use	1-Jul-21	0.00		Ne	6,291,243	6.21%	35,590				
108	CS206C4B	Mixed Use	1-Jul-16	1.34	31-Dec-05	Fl	6,279,516	6.31%	39,036				
109	CS206C4B	Mixed Use	1-Oct-15	0.00		Pe	6,250,000	5.90%	31,753			B	
110	CS206C4A	Office	1-May-36	0.78	31-Dec-05	Te	6,240,000	6.19%	33,261				
111	CS206C4B	Mixed Use	11-Aug-16	0.00		Mi	6,226,000	5.98%	32,060				
112	CS206C4A	Lodging	1-Apr-16	1.59	30-Dec-05	Ar	6,172,806	6.75%	43,009				
113	CS206C4A	Retail	11-Jun-16	0.00		Ca	6,158,000	6.31%	33,460				
114	CS206C4A	Retail	1-Mar-16	0.00		Ma	6,046,519	5.15%	33,308				
115	CS206C4A	Retail	1-Jun-36	0.00		Ne	5,970,091	5.57%	34,331				
* NOI and DSCR, if available and reportable under the terms of the trust agreement, are based on information obtained from the related borrower, and no other party to the agreement shall be held liable for the accuracy or methodology used to determine such figures.													
(1) Legend:	A. In Grace Period B. Late Payment but < 1 month delinq	1. Delinquent 1 month 2. Delinquent 2 months	3. Delinquent 3+ months 4. Performing Matured Balloon	5. Non Performing Matured Balloon 7. Foreclosure	9. REO								

**Credit Suisse First Boston Mortgage Securities Corp.
Commercial Mortgage Pass-Through Certificates
Series 2006-C4**

Revised Date: 27-Mar-07
Payment Date: 17-Nov-06
Prior Payment: 17-Oct-06
Next Payment: 15-Dec-06
Record Date: 31-Oct-06

ABN AMRO Acct: 724103.1

Loan Level Detail

Disclosure Control #	Group	Property Type	Maturity Date	PFY DSCR	Operating Statement Date	Geo. Location	Ending Principal Balance	Note Rate	Scheduled P&I	Prepayment Amount	Prepayment Date	Loan Status Code (1)
116	CS206C4B	Mixed Use	11-May-16	1.48	31-Dec-05	Lo	5,961,854	6.03%	36,089			
117	CS206C4A	Office	11-Aug-16	0.00		Vi	5,905,831	6.33%	36,790			
118	CS206C4A	Lodging	11-Aug-16	1.68	31-Dec-05	Wa	5,746,181	6.44%	36,180			
119	CS206C4A	Retail	1-Jul-16	0.00		Te	5,750,000	6.12%	30,303			
120	CS206C4A	Retail	11-Jul-16	1.08	31-Dec-05	No	5,500,000	6.10%	28,890			
121	CS206C4B	Mixed Use	1-Feb-16	1.17	31-Dec-05	Oh	5,500,000	5.69%	26,948			
122	CS206C4A	Retail	1-May-16	0.00		Ka	5,360,000	5.62%	25,939			
123	CS206C4A		1-Jun-16	0.58	31-Dec-05	Ca	5,300,000	5.77%	26,334			
124	CS206C4A	Lodging	1-Jul-16	1.02	31-Dec-05	Oh	5,283,739	6.54%	33,639			
125	CS206C4B	Mixed Use	1-Oct-16	0.00		Oh	5,243,101	5.85%	33,346			
126	CS206C4A	Lodging	1-Nov-15	0.00		Fl	5,062,085	5.96%	33,056			B
127	CS206C4A	Retail	11-Jun-16	0.00		Ne	5,000,000	6.53%	28,115			
128	CS206C4A	Office	1-Jul-16	0.00		Ca	5,000,000	6.14%	26,436			
129	CS206C4A	Office	1-Aug-16	0.00		Ca	4,987,767	6.36%	31,144			
130	CS206C4A		11-Jun-16	1.47	31-Dec-05	Ne	4,983,565	7.31%	34,313			
131	CS206C4A	Lodging	11-Jul-16	1.70	31-Dec-05	Te	4,976,259	6.60%	34,073			
132	CS206C4A	Retail	11-Jun-16	0.00		Ca	4,979,639	6.45%	31,439			
133	CS206C4D	Mixed Use	1-Jun-16	0.00		Ne	4,978,552	6.23%	30,721			
134	CS206C4A	Retail	11-May-16	0.00		Ca	4,958,892	6.44%	31,300			
135	CS206C4E	Mixed Use	1-Jul-16	0.00		Ne	4,897,188	5.99%	25,157			
136	CS206C4A	Retail	11-Aug-16	0.00		Ca	4,860,000	6.42%	26,847			
137	CS206C4B	Mixed Use	1-Jul-16	0.00		Te	4,845,766	6.72%	31,425			
138	CS206C4A	Mixed Use	11-Jul-16	1.48	31-Dec-05	Ne	4,749,903	7.21%	34,355			
* NOI and DSCR, if available and reportable under the terms of the trust agreement, are based on information obtained from the related borrower, and no other party to the agreement shall be held liable for the accuracy or methodology used to determine such figures.												
(1) Legend: A. In Grace Period 1. Delinquent 1 month 3. Delinquent 3+ months 5. Non Performing Matured Balloon 9. REO B. Late Payment but < 1 month delinq 2. Delinquent 2 months 4. Performing Matured Balloon 7. Foreclosure												

**Credit Suisse First Boston Mortgage Securities Corp.
Commercial Mortgage Pass-Through Certificates
Series 2006-C4**

Revised Date: 27-Mar-07
Payment Date: 17-Nov-06
Prior Payment: 17-Oct-06
Next Payment: 15-Dec-06
Record Date: 31-Oct-06

ABN AMRO Acct: 724103.1

Loan Level Detail

Disclosure Control #	Group	Property Type	Maturity Date	PFY DSCR	Operating Statement Date	Geo. Location	Ending Principal Balance	Note Rate	Scheduled P&I	Prepayment Amount	Prepayment Date	Loan Status Code (1)
139	CS206C4A	Retail	11-Mar-16	1.32	31-Dec-05	Ne	4,635,000	5.96%	23,788			
140	CS206C4D	Mixed Use	1-Jul-16	0.00		Ne	4,500,000	6.07%	23,521			
141	CS206C4A	Industrial	11-Jul-16	1.35	31-Dec-05	Ca	4,485,981	6.48%	28,384			
142	CS206C4F	Mixed Use	1-Jul-16	0.00		Ne	4,484,098	5.97%	26,893			
143	CS206C4A	Retail	1-Apr-16	0.00		Ne	4,470,604	5.91%	26,720			
144	CS206C4A	Lodging	11-Jul-16	0.00		Ar	4,403,545	6.49%	29,850			
145	CS206C4A	Mixed Use	1-Jul-16	0.00		Te	4,400,000	6.21%	23,529			
146	CS206C4A	Office	1-Sep-11	0.00		Co	4,400,000	6.10%	23,112			
147	CS206C4A	Office	1-Aug-16	0.00		Ca	4,363,874	6.20%	26,796			
148	CS206C4A	Industrial	11-Sep-16	0.00		Te	4,370,000	6.33%	23,801			B
149	CS206C4B	Mixed Use	11-May-16	1.50	30-Dec-05	Wa	4,262,430	6.47%	26,987			
150	CS206C4A	Retail	1-Jun-16	0.00		Ge	4,128,795	6.41%	27,822			
151	CS206C4B	Mixed Use	11-Jul-16	1.10	30-Dec-05	Ca	4,108,541	6.05%	24,876			
152	CS206C4A	Retail	1-Sep-16	1.55	31-Dec-05	Fl	4,067,495	5.97%	24,353			
153	CS206C4A	Lodging	1-Aug-16	1.65	31-Dec-05	Fl	4,059,855	6.43%	27,324			
154	CS206C4A	Lodging	1-Aug-16	1.62	31-Dec-05	Fl	4,059,855	6.43%	27,324			
155	CS206C4A	Retail	1-Jul-16	1.40	31-Dec-05	Pe	4,025,207	6.57%	25,706			
156	CS206C4A	Retail	11-Jun-16	0.00		Fl	4,000,000	6.13%	21,114			
157	CS206C4A	Office	1-Aug-16	0.00		Co	4,000,000	6.08%	20,942			
158	CS206C4A	Office	1-Jul-16	2.22	31-Dec-05	So	4,000,000	6.02%	20,729			
159	CS206C4A	Retail	1-Aug-16	0.00		Wi	3,975,986	6.23%	29,191			
160	CS206C4A	Retail	11-Jul-16	0.00		Al	3,982,721	6.20%	24,499			
161	CS206C4A	Office	1-Jul-16	1.83	31-Dec-05	Vi	3,924,073	6.30%	27,686			
* NOI and DSCR, if available and reportable under the terms of the trust agreement, are based on information obtained from the related borrower, and no other party to the agreement shall be held liable for the accuracy or methodology used to determine such figures.												
(1) Legend: A. In Grace Period 1. Delinquent 1 month 3. Delinquent 3+ months 5. Non Performing Matured Balloon 9. REO B. Late Payment but < 1 month delinq 2. Delinquent 2 months 4. Performing Matured Balloon 7. Foreclosure												

**Credit Suisse First Boston Mortgage Securities Corp.
Commercial Mortgage Pass-Through Certificates
Series 2006-C4**

Revised Date: 27-Mar-07
Payment Date: 17-Nov-06
Prior Payment: 17-Oct-06
Next Payment: 15-Dec-06
Record Date: 31-Oct-06

ABN AMRO Acct: 724103.1

Loan Level Detail

Disclosure Control #	Group	Property Type	Maturity Date	PFY DSCR	Operating Statement Date	Geo. Location	Ending Principal Balance	Note Rate	Scheduled P&I	Prepayment Amount	Prepayment Date	Loan Status Code (1)
162	CS206C4A	Retail	1-Jul-16	0.00		Ne	3,920,000	6.28%	21,198			
163	CS206C4B	Mixed Use	11-May-16	0.00		Ca	3,900,000	6.13%	20,587			
164	CS206C4A	Lodging	1-Aug-16	1.95	31-Dec-05	Al	3,887,221	7.09%	27,789			B
165	CS206C4A	Retail	11-Jun-16	0.00		Ne	3,888,253	6.49%	24,650			
166	CS206C4A	Office	11-Jul-16	0.00		Ar	3,873,647	6.40%	24,307			B
167	CS206C4A	Lodging	1-Aug-16	0.00		Ge	3,835,691	6.43%	25,815			
168	CS206C4A		1-Aug-16	1.26	31-Dec-05	Te	2,246,502	6.35%	15,015			
169	CS206C4A		1-Aug-16	1.26	31-Dec-05	Te	1,585,253	6.35%	10,596			
170	CS206C4B	Mixed Use	11-Jun-16	1.25	31-Dec-05	Te	3,834,021	6.37%	24,006			
171	CS206C4B	Mixed Use	1-Aug-16	0.00		Ke	3,800,000	6.08%	19,895			
172	CS206C4A	Lodging	11-Aug-16	0.00		No	3,786,175	6.54%	25,753			
173	CS206C4A	Retail	11-Jul-16	1.28	30-Dec-05	Lo	3,781,000	6.28%	20,447			
174	CS206C4A	Industrial	1-Jul-16	0.00		Ca	3,780,000	6.28%	20,441			
175	CS206C4B	Mixed Use	11-Jan-16	0.00		Co	3,762,770	5.86%	22,442			
176	CS206C4A	Mixed Use	1-Aug-16	1.40	30-Dec-05	No	3,760,000	5.69%	18,423			
177	CS206C4A	Mixed Use	11-Mar-16	1.13	31-Dec-05	Ca	3,700,000	5.82%	18,543			B
178	CS206C4A	Lodging	1-Jul-16	0.00		Ar	3,683,617	6.96%	26,056			
179	CS206C4B	Mixed Use	1-May-16	1.13	31-Dec-05	Ok	3,592,062	6.33%	22,416			
180	CS206C4F	Mixed Use	1-Jul-16	0.00		Ne	3,594,346	5.92%	19,607			
181	CS206C4A		1-Aug-16	1.36	31-Dec-05	Ca	3,591,363	6.44%	22,613			
182	CS206C4A	Retail	1-Aug-16	0.00		Or	3,591,173	6.35%	22,403			
183	CS206C4A	Office	11-May-16	0.76	31-Dec-05	Mi	3,583,005	6.54%	22,849			
184	CS206C4A		1-Aug-16	0.00		Mi	3,491,206	6.25%	21,550			
* NOI and DSCR, if available and reportable under the terms of the trust agreement, are based on information obtained from the related borrower, and no other party to the agreement shall be held liable for the accuracy or methodology used to determine such figures.												
(1) Legend: A. In Grace Period 1. Delinquent 1 month 3. Delinquent 3+ months 5. Non Performing Matured Balloon 9. REO B. Late Payment but < 1 month delinq 2. Delinquent 2 months 4. Performing Matured Balloon 7. Foreclosure												

**Credit Suisse First Boston Mortgage Securities Corp.
Commercial Mortgage Pass-Through Certificates
Series 2006-C4**

Revised Date: 27-Mar-07
Payment Date: 17-Nov-06
Prior Payment: 17-Oct-06
Next Payment: 15-Dec-06
Record Date: 31-Oct-06

ABN AMRO Acct: 724103.1

Loan Level Detail

Disclosure Control #	Group	Property Type	Maturity Date	PFY DSCR	Operating Statement Date	Geo. Location	Ending Principal Balance	Note Rate	Scheduled P&I	Prepayment Amount	Prepayment Date	Loan Status Code (1)
185	CS206C4A	Office	11-Jul-16	0.00		Te	3,488,506	6.27%	21,596			
186	CS206C4A	Lodging	11-Jun-16	2.48	31-Dec-05	Id	3,477,766	6.37%	23,349			
187	CS206C4A	Various	11-May-16	1.32	30-Dec-05	XX	3,448,884	6.41%	23,268			B
188	CS206C4B	Mixed Use	11-Sep-16	0.00		Te	3,450,000	6.10%	18,122			
189	CS206C4A	Retail	11-Jun-16	1.51	31-Dec-05	Wi	3,434,992	6.17%	21,063			
190	CS206C4D	Mixed Use	1-Jul-16	0.00		Ne	3,400,000	6.09%	17,830			
191	CS206C4B	Mixed Use	11-Jun-16	1.50	31-Dec-05	Te	3,382,319	6.14%	20,692			
192	CS206C4A	Retail	1-Aug-16	0.00		Te	3,341,850	6.38%	20,917			
193	CS206C4A	Retail	11-Jul-16	1.40	31-Dec-05	Fl	3,318,360	6.26%	22,054			
194	CS206C4A	Lodging	1-Sep-16	0.00		Vi	3,291,619	6.41%	22,088			B
195	CS206C4A	Retail	11-Mar-16	0.00		No	3,205,000	5.80%	16,007			A
196	CS206C4D	Mixed Use	1-May-16	0.00		Ne	3,191,181	5.61%	16,745			
197	CS206C4A		11-Jul-16	0.00		Ge	3,140,187	6.48%	19,869			
198	CS206C4A	Lodging	1-Apr-16	0.00		Ge	3,122,318	6.49%	21,249			
199	CS206C4A	Office	11-Aug-16	0.00		Pe	3,125,000	6.23%	16,765			
200	CS206C4B	Mixed Use	11-Sep-16	0.00		Vi	3,092,869	6.61%	19,819			
201	CS206C4B	Mixed Use	11-Aug-16	1.35	31-Dec-05	Fl	3,062,237	6.37%	19,174			
202	CS206C4A	Office	1-Sep-16	1.54	31-Dec-05	Ca	3,044,963	6.45%	19,178			
203	CS206C4A	Retail	1-Aug-16	0.00		Oh	3,025,000	6.03%	15,702			
204	CS206C4B	Mixed Use	11-Jun-16	0.00		Te	3,000,000	6.24%	16,120			
205	CS206C4A		1-Apr-16	2.09	31-Dec-05	Co	3,000,000	6.59%	17,024			
206	CS206C4A	Office	11-Jun-16	1.00	31-Dec-05	Ut	2,984,288	6.11%	18,199			
207	CS206C4D	Mixed Use	1-May-16	0.00		Ne	2,983,534	5.91%	17,813			
* NOI and DSCR, if available and reportable under the terms of the trust agreement, are based on information obtained from the related borrower, and no other party to the agreement shall be held liable for the accuracy or methodology used to determine such figures.												
(1) Legend: A. In Grace Period 1. Delinquent 1 month 3. Delinquent 3+ months 5. Non Performing Matured Balloon 9. REO B. Late Payment but < 1 month delinq 2. Delinquent 2 months 4. Performing Matured Balloon 7. Foreclosure												

**Credit Suisse First Boston Mortgage Securities Corp.
Commercial Mortgage Pass-Through Certificates
Series 2006-C4**

Revised Date: 27-Mar-07
Payment Date: 17-Nov-06
Prior Payment: 17-Oct-06
Next Payment: 15-Dec-06
Record Date: 31-Oct-06

ABN AMRO Acct: 724103.1

Loan Level Detail

Disclosure Control #	Group	Property Type	Maturity Date	PFY DSCR	Operating Statement Date	Geo. Location	Ending Principal Balance	Note Rate	Scheduled P&I	Prepayment Amount	Prepayment Date	Loan Status Code (1)
208	CS206C4A	Retail	11-Jun-16	1.33	31-Dec-05	Oh	2,950,000	6.00%	15,242			A
209	CS206C4A	Industrial	11-Jul-16	1.36	31-Dec-05	Ca	2,924,696	6.41%	18,372			
210	CS206C4B	Mixed Use	11-Aug-16	1.09	31-Dec-05	Fl	2,900,000	6.40%	15,982			
211	CS206C4B	Mixed Use	1-May-16	0.38	31-Dec-05	Mi	2,885,555	6.32%	17,988			
212	CS206C4A	Retail	1-May-16	1.53	31-Dec-05	Te	2,885,415	6.28%	17,912			
213	CS206C4A		1-Aug-16	0.00		Co	2,793,233	6.41%	17,533			
214	CS206C4A	Retail	11-Jul-16	1.39	31-Dec-05	Te	2,789,912	6.77%	18,185			
215	CS206C4F	Mixed Use	1-Jun-16	0.00		Ne	2,786,043	5.57%	16,021			
216	CS206C4G	Mixed Use	1-Jun-26	0.00		Mi	2,771,108	6.49%	20,860			
217	CS206C4A	Retail	11-Jul-16	0.00		Ma	2,771,666	6.63%	17,810			
218	CS206C4A	Retail	1-Aug-16	1.70	31-Dec-05	Mi	2,750,000	6.16%	14,587			B
219	CS206C4A	Lodging	11-May-16	1.90	31-Dec-05	Io	2,727,781	6.01%	17,735			
220	CS206C4A	Retail	11-Jul-16	1.30	30-Dec-05	Ne	2,724,000	6.36%	14,918			
221	CS206C4A	Retail	11-Jul-26	0.00		In	2,707,061	6.85%	20,898			
222	CS206C4A	Retail	11-Dec-15	1.47	31-Dec-05	Ge	2,640,751	5.75%	15,581			
223	CS206C4A	Retail	11-Jul-16	1.24	31-Dec-05	Ma	2,617,130	6.63%	16,817			
224	CS206C4F	Mixed Use	1-Jun-16	0.00		Ne	2,594,776	6.03%	14,360			
225	CS206C4A	Retail	1-Aug-16	0.00		Vi	2,590,328	6.42%	17,426			
226	CS206C4B	Mixed Use	11-Jun-16	1.22	31-Dec-05	Il	2,590,000	6.57%	14,653			
227	CS206C4A	Retail	1-Sep-16	0.00		Fl	972,537	6.44%	6,544			
228	CS206C4A	Retail	1-Sep-16	0.00		So	882,764	6.44%	5,940			
229	CS206C4A	Retail	1-Sep-16	0.00		So	703,219	6.44%	4,732			
230	CS206C4A	Retail	11-Aug-16	1.64	30-Dec-05	Ne	2,544,120	6.60%	16,286			
* NOI and DSCR, if available and reportable under the terms of the trust agreement, are based on information obtained from the related borrower, and no other party to the agreement shall be held liable for the accuracy or methodology used to determine such figures.												
(1) Legend: A. In Grace Period 1. Delinquent 1 month 3. Delinquent 3+ months 5. Non Performing Matured Balloon 9. REO B. Late Payment but < 1 month delinq 2. Delinquent 2 months 4. Performing Matured Balloon 7. Foreclosure												

**Credit Suisse First Boston Mortgage Securities Corp.
Commercial Mortgage Pass-Through Certificates
Series 2006-C4**

Revised Date: 27-Mar-07
Payment Date: 17-Nov-06
Prior Payment: 17-Oct-06
Next Payment: 15-Dec-06
Record Date: 31-Oct-06

ABN AMRO Acct: 724103.1

Loan Level Detail

Disclosure Control #	Group	Property Type	Maturity Date	PFY DSCR	Operating Statement Date	Geo. Location	Ending Principal Balance	Note Rate	Scheduled P&I	Prepayment Amount	Prepayment Date	Loan Status Code (1)
231	CS206C4A		11-Aug-16	1.24	31-Dec-05	Ge	2,519,001	6.48%	15,927			B
232	CS206C4B	Mixed Use	11-Jul-16	1.32	31-Dec-05	Wi	2,500,000	6.27%	13,498			
233	CS206C4F	Mixed Use	1-May-16	0.00		Ne	2,494,059	6.00%	13,755			
234	CS206C4B	Mixed Use	11-Apr-16	1.13	31-Dec-05	Te	2,484,357	6.10%	15,150			
235	CS206C4A		1-Jul-16	0.00		In	2,472,056	6.37%	15,464			
236	CS206C4D	Mixed Use	1-Jul-16	0.00		Ne	2,471,363	6.08%	13,756			
237	CS206C4A	Retail	11-Jul-16	0.00		Te	2,442,655	6.63%	15,696			B
238	CS206C4A	Retail	11-Jul-16	0.00		Te	2,412,594	6.55%	15,376			
239	CS206C4D	Mixed Use	1-May-16	0.00		Ne	2,400,000	5.74%	11,863			
240	CS206C4B	Mixed Use	11-Aug-16	0.63	31-Dec-05	Ne	2,392,523	6.48%	15,138			
241	CS206C4A		1-Aug-16	0.00		Ma	2,362,388	6.49%	14,952			
242	CS206C4A	Retail	1-May-16	0.00		Ge	2,338,797	6.50%	14,854			
243	CS206C4A	Office	1-Jul-16	0.87	31-Dec-05	Mi	2,332,143	6.18%	14,301			
244	CS206C4A	Various	1-Aug-16	0.00		XX	2,295,021	6.85%	15,071			
245	CS206C4A	Retail	11-Jul-16	0.00		Ca	2,292,762	6.44%	14,447			
246	CS206C4A	Retail	1-Sep-16	0.00		Ca	2,246,232	6.39%	14,059			
247	CS206C4A	Office	1-Aug-16	1.32	31-Dec-05	Or	2,244,615	6.45%	14,148			B
248	CS206C4B	Mixed Use	11-Jul-16	0.92	30-Dec-05	Ge	2,197,449	6.10%	13,362			
249	CS206C4B	Mixed Use	1-Jul-16	0.00		Te	2,200,000	6.15%	11,658			
250	CS206C4A	Retail	11-Jun-16	0.00		Te	2,199,000	6.42%	12,157			
251	CS206C4A	Retail	1-Aug-16	0.00		Ne	2,194,446	6.23%	13,517			
252	CS206C4A	Retail	1-Jul-16	0.00		Fl	2,192,971	6.38%	13,732			B
253	CS206C4A		11-Aug-16	0.00		Oh	2,188,944	6.30%	14,581			
* NOI and DSCR, if available and reportable under the terms of the trust agreement, are based on information obtained from the related borrower, and no other party to the agreement shall be held liable for the accuracy or methodology used to determine such figures.												
(1) Legend: A. In Grace Period 1. Delinquent 1 month 3. Delinquent 3+ months 5. Non Performing Matured Balloon 9. REO B. Late Payment but < 1 month delinq 2. Delinquent 2 months 4. Performing Matured Balloon 7. Foreclosure												

**Credit Suisse First Boston Mortgage Securities Corp.
Commercial Mortgage Pass-Through Certificates
Series 2006-C4**

Revised Date: 27-Mar-07
Payment Date: 17-Nov-06
Prior Payment: 17-Oct-06
Next Payment: 15-Dec-06
Record Date: 31-Oct-06

ABN AMRO Acct: 724103.1

Loan Level Detail

Disclosure Control #	Group	Property Type	Maturity Date	PFY DSCR	Operating Statement Date	Geo. Location	Ending Principal Balance	Note Rate	Scheduled P&I	Prepayment Amount	Prepayment Date	Loan Status Code (1)
254	CS206C4B	Mixed Use	11-Jun-16	1.73	31-Dec-05	Oh	2,190,717	6.30%	13,617			
255	CS206C4A	Retail	11-May-16	1.59	31-Dec-05	Te	2,189,200	6.38%	13,732			
256	CS206C4A	Various	11-Jul-16	0.00		XX	2,178,399	6.60%	13,955			A
257	CS206C4A	Industrial	1-Aug-16	0.00		In	2,174,621	6.33%	13,529			
258	CS206C4A	Retail	11-Jun-16	1.36	31-Dec-05	Ge	2,173,283	6.53%	13,835			B
259	CS206C4A	Office	1-Sep-16	0.00		Mi	2,171,179	6.18%	13,293			
260	CS206C4A	Retail	11-Jul-16	1.36	31-Dec-05	Il	2,163,393	6.57%	13,816			
261	CS206C4A	Retail	1-Jul-16	0.00		Fl	2,145,965	6.29%	13,312			
262	CS206C4A	Industrial	11-Jul-16	1.03	31-Dec-05	Ge	2,120,916	6.81%	13,881			
263	CS206C4A	Industrial	1-Jul-11	0.00		Ca	2,120,000	6.52%	11,903			
264	CS206C4A	Retail	11-Aug-16	0.00		No	2,094,850	6.35%	13,067			
265	CS206C4A	Retail	11-Jul-16	1.17	31-Dec-05	Te	2,090,992	6.23%	12,903			
266	CS206C4A	Retail	1-Aug-16	0.00		Vi	2,050,106	6.47%	12,948			B
267	CS206C4B	Mixed Use	11-Jul-16	0.00		Oh	2,050,000	6.33%	11,174			
268	CS206C4A	Retail	11-Jul-16	0.00		Ka	2,020,000	6.58%	11,446			
269	CS206C4A	Office	1-Jul-16	0.78	31-Dec-05	Mi	1,993,284	6.18%	12,223			
270	CS206C4B	Mixed Use	1-Jun-16	0.00		No	1,991,320	6.18%	12,223			
271	CS206C4A		11-Mar-16	0.00		Ne	1,985,845	6.11%	12,133			
272	CS206C4A	Retail	11-Jun-16	0.00		Ut	1,939,715	6.08%	11,792			
273	CS206C4B	Mixed Use	1-May-16	0.00		Mi	1,935,459	6.38%	12,144			
274	CS206C4A	Retail	1-Aug-16	0.00		Ut	1,922,700	6.33%	12,827			
275	CS206C4D	Mixed Use	1-Jul-16	0.00		Ne	1,850,000	6.17%	9,829			
276	CS206C4B	Mixed Use	11-Jul-16	1.50	30-Dec-05	Co	1,825,693	6.76%	11,888			
* NOI and DSCR, if available and reportable under the terms of the trust agreement, are based on information obtained from the related borrower, and no other party to the agreement shall be held liable for the accuracy or methodology used to determine such figures.												
(1) Legend: A. In Grace Period 1. Delinquent 1 month 3. Delinquent 3+ months 5. Non Performing Matured Balloon 9. REO B. Late Payment but < 1 month delinq 2. Delinquent 2 months 4. Performing Matured Balloon 7. Foreclosure												

**Credit Suisse First Boston Mortgage Securities Corp.
Commercial Mortgage Pass-Through Certificates
Series 2006-C4**

Revised Date: 27-Mar-07
Payment Date: 17-Nov-06
Prior Payment: 17-Oct-06
Next Payment: 15-Dec-06
Record Date: 31-Oct-06

ABN AMRO Acct: 724103.1

Loan Level Detail

Disclosure Control #	Group	Property Type	Maturity Date	PFY DSCR	Operating Statement Date	Geo. Location	Ending Principal Balance	Note Rate	Scheduled P&I	Prepayment Amount	Prepayment Date	Loan Status Code (1)
277	CS206C4A	Office	11-Jul-16	0.00		Oh	1,757,053	6.39%	10,997			
278	CS206C4F	Mixed Use	1-Jul-16	0.00		Ne	1,747,493	6.14%	9,800			
279	CS206C4D	Mixed Use	1-Jul-16	0.00		Ne	1,744,008	6.10%	10,605			
280	CS206C4F	Mixed Use	1-Jun-21	0.00		Ne	1,742,064	5.99%	10,481			
281	CS206C4A	Retail	11-Apr-16	1.35	30-Dec-05	Te	1,740,022	6.50%	11,061			
282	CS206C4A	Retail	11-Jul-16	1.62	31-Dec-05	Mi	1,724,041	6.80%	11,272			
283	CS206C4A	Retail	1-Aug-16	0.00		Fl	1,715,934	6.50%	10,872			
284	CS206C4B	Mixed Use	11-Aug-16	0.00		Ka	1,700,000	6.33%	9,266			
285	CS206C4A	Mixed Use	1-Sep-11	0.00		Fl	1,695,918	6.72%	11,713			
286	CS206C4B	Mixed Use	1-Aug-16	0.00		Mi	1,695,770	6.29%	10,511			
287	CS206C4A		1-Jul-16	2.13	31-Dec-05	Ca	1,694,677	6.46%	10,700			
288	CS206C4A	Retail	11-Jun-16	1.28	31-Dec-05	Oh	1,691,614	6.36%	10,589			
289	CS206C4A	Retail	11-Mar-26	1.38	30-Dec-05	In	1,675,347	6.11%	12,287			
290	CS206C4A	Mixed Use	11-Aug-16	0.00		Ca	1,656,047	6.47%	10,460			
291	CS206C4D	Mixed Use	1-May-16	0.00		Ne	1,640,496	5.70%	9,577			
292	CS206C4A	Retail	11-Jul-16	1.19	31-Dec-05	Il	1,635,000	6.38%	8,983			
293	CS206C4D	Mixed Use	1-Aug-16	0.00		Ne	1,622,984	5.87%	8,794			
294	CS206C4B	Mixed Use	11-Jul-16	1.38	31-Dec-05	Ka	1,615,342	6.79%	10,550			
295	CS206C4F	Mixed Use	1-Jul-16	0.00		Ne	1,600,000	6.16%	8,487			
296	CS206C4B	Mixed Use	1-Sep-16	2.05	31-Dec-05	Ne	1,600,000	6.28%	8,647			
297	CS206C4A	Retail	1-Aug-16	0.00		Co	1,596,114	6.39%	9,998			
298	CS206C4B	Mixed Use	1-Aug-16	0.00		Ge	1,596,066	6.34%	9,945			
299	CS206C4A	Retail	11-Jul-16	0.00		Te	1,594,926	6.41%	10,019			
* NOI and DSCR, if available and reportable under the terms of the trust agreement, are based on information obtained from the related borrower, and no other party to the agreement shall be held liable for the accuracy or methodology used to determine such figures.												
(1) Legend: A. In Grace Period 1. Delinquent 1 month 3. Delinquent 3+ months 5. Non Performing Matured Balloon 9. REO B. Late Payment but < 1 month delinq 2. Delinquent 2 months 4. Performing Matured Balloon 7. Foreclosure												

**Credit Suisse First Boston Mortgage Securities Corp.
Commercial Mortgage Pass-Through Certificates
Series 2006-C4**

Revised Date: 27-Mar-07
Payment Date: 17-Nov-06
Prior Payment: 17-Oct-06
Next Payment: 15-Dec-06
Record Date: 31-Oct-06

ABN AMRO Acct: 724103.1

Loan Level Detail

Disclosure Control #	Group	Property Type	Maturity Date	PFY DSCR	Operating Statement Date	Geo. Location	Ending Principal Balance	Note Rate	Scheduled P&I	Prepayment Amount	Prepayment Date	Loan Status Code (1)
300	CS206C4B	Mixed Use	1-Jul-16	0.00		Fl	1,594,614	6.17%	9,768			
301	CS206C4A		1-Aug-16	1.40	31-Dec-05	Te	1,590,330	6.18%	11,630			
302	CS206C4A	Retail	1-Sep-16	0.00		Ok	1,572,414	6.48%	9,929			B
303	CS206C4A		11-Aug-16	0.00		Vi	1,521,439	6.55%	9,689			
304	CS206C4B	Mixed Use	11-Jan-16	0.00		Ne	1,504,000	5.83%	7,551			B
305	CS206C4A	Retail	1-Aug-16	0.00		Fl	1,496,357	6.39%	9,373			
306	CS206C4B	Mixed Use	1-Aug-16	0.00		Ge	1,496,312	6.34%	9,324			
307	CS206C4F	Mixed Use	1-Jul-16	0.00		Ne	1,492,220	6.13%	9,784			
308	CS206C4F	Mixed Use	1-Jul-16	0.00		Ne	1,448,089	6.33%	8,314			
309	CS206C4F	Mixed Use	1-Sep-16	0.00		Ne	1,397,462	6.04%	8,430			
310	CS206C4B	Mixed Use	11-Jul-16	1.32	31-Dec-05	Oh	1,394,620	6.69%	9,025			
311	CS206C4D	Mixed Use	1-Jun-16	0.00		Ne	1,393,431	5.84%	8,250			
312	CS206C4B	Mixed Use	11-Apr-16	0.00		Ne	1,391,537	6.25%	8,620			B
313	CS206C4F	Mixed Use	1-Jul-16	0.00		Ne	1,347,871	5.91%	7,343			
314	CS206C4A	Retail	11-May-16	0.00		Te	1,343,373	6.38%	8,427			
315	CS206C4A	Retail	11-Jul-16	1.32	31-Dec-05	Te	1,340,000	6.54%	7,546			
316	CS206C4D	Mixed Use	1-Jul-16	0.00		Ne	1,323,077	6.11%	7,392			
317	CS206C4A	Retail	1-Aug-16	0.00		No	1,316,667	6.23%	8,110			
318	CS206C4B	Mixed Use	11-Apr-16	1.58	31-Dec-05	Te	1,288,434	6.40%	8,107			
319	CS206C4A	Retail	11-Aug-16	0.00		Te	1,275,828	6.30%	7,923			
320	CS206C4A	Mixed Use	1-Aug-16	0.00		Mi	1,272,125	6.69%	8,219			B
321	CS206C4B	Mixed Use	1-Sep-11	0.00		Ok	1,268,857	6.56%	8,636			B
322	CS206C4A	Retail	1-Jul-16	0.00		Te	1,251,354	6.75%	8,141			
* NOI and DSCR, if available and reportable under the terms of the trust agreement, are based on information obtained from the related borrower, and no other party to the agreement shall be held liable for the accuracy or methodology used to determine such figures.												
(1) Legend: A. In Grace Period 1. Delinquent 1 month 3. Delinquent 3+ months 5. Non Performing Matured Balloon 9. REO B. Late Payment but < 1 month delinq 2. Delinquent 2 months 4. Performing Matured Balloon 7. Foreclosure												

**Credit Suisse First Boston Mortgage Securities Corp.
Commercial Mortgage Pass-Through Certificates
Series 2006-C4**

Revised Date: 27-Mar-07
Payment Date: 17-Nov-06
Prior Payment: 17-Oct-06
Next Payment: 15-Dec-06
Record Date: 31-Oct-06

ABN AMRO Acct: 724103.1

Loan Level Detail

Disclosure Control #	Group	Property Type	Maturity Date	PFY DSCR	Operating Statement Date	Geo. Location	Ending Principal Balance	Note Rate	Scheduled P&I	Prepayment Amount	Prepayment Date	Loan Status Code (1)
323	CS206C4A	Retail	11-Jun-16	1.16	31-Dec-05	Al	1,244,994	6.52%	7,917			B
324	CS206C4A	Retail	11-Aug-16	0.00		Vi	1,232,088	6.51%	7,814			
325	CS206C4A		11-Aug-16	1.29	31-Dec-05	Mi	1,196,657	6.91%	7,911			
326	CS206C4D	Mixed Use	1-Jul-16	0.00		Ne	1,196,166	6.38%	7,490			
327	CS206C4A	Retail	1-Jul-16	0.00		Ke	1,196,000	6.21%	7,357			
328	CS206C4B	Mixed Use	11-Jun-16	0.69	30-Dec-05	Mi	1,195,113	6.45%	7,545			
329	CS206C4B	Mixed Use	11-Apr-16	1.45	31-Dec-05	Ne	1,165,909	6.25%	7,222			B
330	CS206C4A	Retail	1-Jul-16	0.00		So	1,146,641	6.73%	7,444			
331	CS206C4B	Mixed Use	11-Jun-16	1.21	31-Dec-05	Ge	1,095,424	6.36%	6,852			
332	CS206C4B	Mixed Use	1-Aug-16	0.00		Ge	997,541	6.34%	6,216			
333	CS206C4F	Mixed Use	1-Jun-16	0.00		Ne	998,140	6.23%	5,663			
334	CS206C4F	Mixed Use	1-May-16	0.00		Ne	995,126	6.41%	6,262			
335	CS206C4B	Mixed Use	11-Jun-16	1.11	31-Dec-05	Ne	992,402	6.35%	6,659			
336	CS206C4B	Mixed Use	11-Aug-16	0.00		Ne	947,793	6.57%	6,048			
337	CS206C4D	Mixed Use	1-Jul-16	0.00		Ne	935,863	6.20%	5,751			
338	CS206C4B	Mixed Use	11-Apr-16	1.63	30-Dec-05	Ne	909,758	6.48%	5,771			
339	CS206C4F	Mixed Use	1-Jul-16	0.00		Ne	896,888	6.06%	5,431			
340	CS206C4A	Industrial	11-Aug-16	0.00		Vi	878,001	6.66%	5,655			
341	CS206C4F	Mixed Use	1-May-16	0.00		Ne	845,280	5.86%	5,020			
342	CS206C4A	Retail	11-Jul-16	0.00		Ar	819,955	6.38%	5,143			
343	CS206C4D	Mixed Use	1-Jul-16	0.00		Ne	800,000	6.26%	4,312			
344	CS206C4B	Mixed Use	11-Aug-16	0.00		Te	798,259	6.83%	5,231			B
345	CS206C4B	Mixed Use	1-Aug-16	0.00		Ge	798,000	6.27%	4,936			
* NOI and DSCR, if available and reportable under the terms of the trust agreement, are based on information obtained from the related borrower, and no other party to the agreement shall be held liable for the accuracy or methodology used to determine such figures.												
(1) Legend: A. In Grace Period 1. Delinquent 1 month 3. Delinquent 3+ months 5. Non Performing Matured Balloon 9. REO B. Late Payment but < 1 month delinq 2. Delinquent 2 months 4. Performing Matured Balloon 7. Foreclosure												

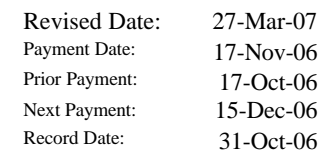
**Credit Suisse First Boston Mortgage Securities Corp.
Commercial Mortgage Pass-Through Certificates
Series 2006-C4**

Revised Date: 27-Mar-07
Payment Date: 17-Nov-06
Prior Payment: 17-Oct-06
Next Payment: 15-Dec-06
Record Date: 31-Oct-06

ABN AMRO Acct: 724103.1

Loan Level Detail

Disclosure Control #	Group	Property Type	Maturity Date	PFY DSCR	Operating Statement Date	Geo. Location	Ending Principal Balance	Note Rate	Scheduled P&I	Prepayment Amount	Prepayment Date	Loan Status Code (1)
346	CS206C4B	Mixed Use	11-Aug-16	1.41	31-Dec-05	Ne	748,326	6.73%	4,855			
347	CS206C4B	Mixed Use	1-Aug-16	0.00		Ge	748,156	6.34%	4,662			
348	CS206C4A		11-Jun-16	1.38	31-Dec-05	Te	747,450	7.18%	5,081			
349	CS206C4A		11-May-16	1.67	30-Dec-05	Ca	746,782	6.92%	4,950			
350	CS206C4A	Retail	11-Jun-16	0.00		Ne	745,253	6.39%	5,013			
351	CS206C4D	Mixed Use	1-Jun-26	0.00		Ne	693,717	7.12%	5,478			
352	CS206C4D	Mixed Use	1-Jun-16	0.00		Ne	622,294	6.19%	3,824			
353	CS206C4D	Mixed Use	1-Jun-26	0.00		Ne	594,213	6.59%	4,505			
354	CS206C4D	Mixed Use	1-Jul-16	0.00		Ne	500,000	6.37%	2,743			
355	CS206C4D	Mixed Use	1-Aug-16	0.00		Ne	498,744	6.25%	3,079			
356	CS206C4F	Mixed Use	1-Jun-16	0.00		Ne	497,632	5.80%	2,934			
357	CS206C4A	Retail	11-Jun-16	1.39	31-Dec-05	Te	398,414	6.56%	2,544			
358	CS206C4D	Mixed Use	1-Apr-21	0.00		Ne	342,963	7.81%	3,307			
359	CS206C4G	Mixed Use	1-Aug-21	0.00		Ca	249,372	6.92%	1,650			
360	CS206C4G	Mixed Use	1-Jul-16	0.00		Ma	170,896	6.89%	2,022			
							4,271,465,019		23,289,394	0		
* NOI and DSCR, if available and reportable under the terms of the trust agreement, are based on information obtained from the related borrower, and no other party to the agreement shall be held liable for the accuracy or methodology used to determine such figures.												
(1) Legend:	A. In Grace Period	1. Delinquent 1 month	3. Delinquent 3+ months			5. Non Performing Matured Balloon			9. REO			
	B. Late Payment but < 1 month delinq	2. Delinquent 2 months	4. Performing Matured Balloon			7. Foreclosure						



Specially Serviced (Part I) ~ Loan Detail (End of Period)

(1) Legend:	A. P&I Adv - in Grace Period	1. P&I Adv - delinquent 1 month	3. P&I Adv - delinquent 3+ months	5. Non Performing Mat. Balloon	9. REO
	B. P&I Adv - < one month delinq	2. P&I Adv - delinquent 2 months	4. Mat. Balloon/Assumed P&I	7. Foreclosure	

***Credit Suisse First Boston Mortgage Securities Corp.
Commercial Mortgage Pass-Through Certificates
Series 2006-C4***

Revised Date: 27-Mar-07
 Payment Date: 17-Nov-06
 Prior Payment: 17-Oct-06
 Next Payment: 15-Dec-06
 Record Date: 31-Oct-06

ABN AMRO Acct: 724103.1

Specially Serviced Loan Detail (Part II) ~ Servicer Comments (End of Period)

Disclosure Control #	Resolution Strategy	Comments
104	Other/TBD	
164	Other/TBD	

***Credit Suisse First Boston Mortgage Securities Corp.
Commercial Mortgage Pass-Through Certificates
Series 2006-C4***

Revised Date: 27-Mar-07
 Payment Date: 17-Nov-06
 Prior Payment: 17-Oct-06
 Next Payment: 15-Dec-06
 Record Date: 31-Oct-06

***ABN AMRO Acct: 724103.1
Modified Loan Detail***

Disclosure Control #	Ending Principal Balance	Modification Date	Cutoff Maturity Date	Modified Maturity Date	Modification Description

Modified Loan Detail includes loans whose terms, fees, penalties or payments have been waived or extended.

***Credit Suisse First Boston Mortgage Securities Corp.
Commercial Mortgage Pass-Through Certificates
Series 2006-C4***

Revised Date: 27-Mar-07
 Payment Date: 17-Nov-06
 Prior Payment: 17-Oct-06
 Next Payment: 15-Dec-06
 Record Date: 31-Oct-06

ABN AMRO Acct: 724103.1

Realized Loss Detail

Period	Disclosure Control #	Appraisal Date	Appraisal Value	Beginning Scheduled Balance	Gross Proceeds	Gross Proceeds as a % of Sched. Balance	Aggregate Liquidation Expenses *	Net Liquidation Proceeds	Net Proceeds as a % of Sched. Balance	Realized Loss

**Credit Suisse First Boston Mortgage Securities Corp.
Commercial Mortgage Pass-Through Certificates
Series 2006-C4**

Revised Date: 27-Mar-07
Payment Date: 17-Nov-06
Prior Payment: 17-Oct-06
Next Payment: 15-Dec-06
Record Date: 31-Oct-06

**ABN AMRO Acct: 724103.1
Bond/Collateral Realized Loss Reconciliation**

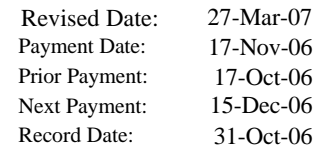
Prospectus ID	Period	Beginning Balance of the Loan at Liquidation	Aggregate Realized Loss on Loans	Prior Realized Loss Applied to Certificates	Amounts Covered by Overcollateralization and other Credit	Interest (Shortages)/ Excesses applied to Realized Losses	Modification Adjustments/Appraisal Reduction Adjustment	Additional (Recoveries)/ Expenses applied to Realized Losses	Current Realized Loss Applied to Certificates*	Recoveries of Realized Losses paid as Cash	(Recoveries)/ Realized Loss Applied to Certificate Interest
				A	B	C	D	E			

Cumulative

*In the Initial Period the Current Realized Loss Applied to Certificates will equal Aggregate Realized Loss on Loans - B - C - D + E instead of A - C - D + E

Description of Fields

A	Prior Realized Loss Applied to Certificates
B	Reduction to Realized Loss applied to bonds (could represent OC, insurance policies, reserve accounts, etc)
C	Amounts classified by the Master as interest adjustments from general collections on a loan with a Realized Loss
D	Adjustments that are based on principal haircut or future interest foregone due to modification
E	Realized Loss Adjustments, Supplemental Recoveries or Expenses on a previously liquidated loan



***Credit Suisse First Boston Mortgage Securities Corp.
Commercial Mortgage Pass-Through Certificates
Series 2006-C4***

Revised Date: 27-Mar-07
 Payment Date: 17-Nov-06
 Prior Payment: 17-Oct-06
 Next Payment: 15-Dec-06
 Record Date: 31-Oct-06

***ABN AMRO Acct: 724103.1
Material Breaches and Material Document Defect Detail***

Disclosure Control #	Ending Principal Balance	Material Breach Date	Material Breach and Material Document Defect Description



***Credit Suisse First Boston Mortgage Securities Corp.
Commercial Mortgage Pass-Through Certificates
Series 2006-C4***

Revised Date: 27-Mar-07
Payment Date: 17-Nov-06
Prior Payment: 17-Oct-06
Next Payment: 15-Dec-06
Record Date: 31-Oct-06

***ABN AMRO Acct: 724103.1
Updated NOI information 11 Madison Avenue***

Loan Name	NOI	NOI Start Date	NOI End Date	Normalized NOI *	Normalized NOI Start Date	Normalized NOI End Date
11 Madison Avenue	\$223,759,004	1/1/2006	9/30/2006	\$34,134,758	1/1/2006	9/30/2006

* As normalized pursuant to Commercial Mortgage Securities Association NOI Adjustment Worksheet