



135 S. LaSalle Street, Suite 1625
Chicago, IL 60603
USA

GE Commercial Mortgage Corporation
Commercial Mortgage Pass-Through Certificates
Series 2006-C1

Revised Date: 27-Mar-07
Payment Date: 12-Jun-06
Prior Payment: 10-May-06
Next Payment: 10-Jul-06
Record Date: 31-May-06

Administrator:

Daniel Laz 312.992.2191
daniel.laz@abnamro.com

ABN AMRO Acct: 723501.1
Reporting Package Table of Contents

Analyst:

Dennis Yoon 714.259.6209
dennis.yoon@abnamro.com

<div>Issue Id: GECM06C1</div> <div>Monthly Data File Name: GECM06C1_200606_3.ZIP</div>	<div>Statements to CertificateholdersPage 2-4</div> <div>Cash Reconciliation SummaryPage 5-7</div> <div>Shortfall Summary ReportPage 8</div> <div>Bond Interest ReconciliationPage 9-10</div> <div>Bond Interest ReconciliationPage 11-12</div> <div>Bond Principal ReconciliationPage 13-14</div> <div>Rating InformationPage 15-16</div> <div>Asset-Backed Facts ~ 15 Month Loan Status SummaryPage 17-19</div> <div>Delinquent Loan DetailPage 20</div> <div>Asset-Backed Facts ~ 15 Month Loan Payoff/Loss SummaryPage 21-23</div> <div>Historical Collateral PrepaymentPage 24</div> <div>Mortgage Loan CharacteristicsPage 25-33</div> <div>Loan Level DetailPage 34-40</div> <div>Appraisal Reduction DetailPage 41</div> <div>Specially Serviced (Part I) - Loan DetailPage 42</div> <div>Specially Serviced (Part II) - Servicer CommentsPage 43</div> <div>Modified Loan DetailPage 44</div> <div>Summary of Loan Maturity ExtensionsPage 45</div> <div>Realized Loss DetailPage 46</div> <div>Historical REO ReportPage 47</div> <div>Material Breaches DetailPage 48</div> <div>Defeased LoansPage 49</div>	<div>Closing Date: 23-Mar-2006</div> <div>First Payment Date: 10-Apr-2006</div> <div>Rated Final Payment Date: 10-Mar-2044</div> <div>Determination Date: 6-Jun-2006</div> <div>Trust Collection Period5/5/2006 - 6/6/2006</div>
<div>Parties to The Transaction</div> <div>Depositor: GE Commercial Mortgage Corporation</div> <div>Underwriter: Deutsche Bank Securities Inc./Banc of America Securities LLC</div> <div>Master Servicer: Wachovia Bank, National Association</div> <div>Special Servicer: LNR Partners, Inc.</div> <div>Rating Agency: Fitch, Inc./Standard & Poor's Ratings Services</div>		
<div>Information is available for this issue from the following sources</div> <div>LaSalle Web Sitewww.etrustee.net</div> <div>Servicer Web Sitewww.wachovia.com</div> <div>LaSalle Factor Line800.246.5761</div>		

GE Commercial Mortgage Corporation
Commercial Mortgage Pass-Through Certificates
Series 2006-C1

Revised Date: 27-Mar-07
 Payment Date: 12-Jun-06
 Prior Payment: 10-May-06
 Next Payment: 10-Jul-06
 Record Date: 31-May-06

WAC: 5.548697%
 WAMM: 110

Upper-Tier REMIC
ABN AMRO Acct: 723501.1

Class	Original Face Value (1)	Opening Balance	Principal Payment	Principal Adj. or Loss	Negative Amortization	Closing Balance	Interest Payment (2)	Interest Adjustment	Pass-Through Rate
CUSIP		Per \$ 1000	Per \$ 1000	Per \$ 1000	Per \$ 1000	Per \$ 1000	Per \$ 1000	Per \$ 1000	Next Rate(3)
A-1 36828QRU2	49,250,000.00	48,313,925.18 980.993404670	449,398.62 9.124845076	0.00 0.000000000	0.00 0.000000000	47,864,526.56 971.868559594	219,769.20 4.462318782	0.00 0.000000000	5.4585306052% 5.2795173824%
A-2 36828QRV0	54,350,000.00	54,350,000.00 1000.000000000	0.00 0.000000000	0.00 0.000000000	0.00 0.000000000	54,350,000.00 1000.000000000	249,943.45 4.598775529	0.00 0.000000000	5.5185306052% 5.3395173824%
A-3 36828QRW8	47,225,000.00	47,225,000.00 1000.000000000	0.00 0.000000000	0.00 0.000000000	0.00 0.000000000	47,225,000.00 1000.000000000	217,177.17 4.598775437	0.00 0.000000000	5.5185306052% 5.3395173824%
A-AB 36828QRX6	53,244,000.00	53,244,000.00 1000.000000000	0.00 0.000000000	0.00 0.000000000	0.00 0.000000000	53,244,000.00 1000.000000000	244,857.20 4.598775449	0.00 0.000000000	5.5185306052% 5.3395173824%
A-4 36828QRY4	620,130,000.00	620,130,000.00 1000.000000000	0.00 0.000000000	0.00 0.000000000	0.00 0.000000000	620,130,000.00 1000.000000000	2,851,838.65 4.598775499	0.00 0.000000000	5.5185306052% 5.3395173824%
A-1A 36828QRZ1	301,963,000.00	301,907,546.76 999.816357501	25,895.81 0.085758222	0.00 0.000000000	0.00 0.000000000	301,881,650.95 999.730599279	1,388,405.03 4.597930972	0.00 0.000000000	5.5185306052% 5.3395173824%
A-M 36828QSA5	160,880,000.00	160,880,000.00 1000.000000000	0.00 0.000000000	0.00 0.000000000	0.00 0.000000000	160,880,000.00 1000.000000000	739,851.00 4.598775485	0.00 0.000000000	5.5185306052% 5.3395173824%
A-J 36828QSB3	146,804,000.00	146,804,000.00 1000.000000000	0.00 0.000000000	0.00 0.000000000	0.00 0.000000000	146,804,000.00 1000.000000000	675,118.64 4.598775510	0.00 0.000000000	5.5185306052% 5.3395173824%
B 36828QSC1	36,198,000.00	36,198,000.00 1000.000000000	0.00 0.000000000	0.00 0.000000000	0.00 0.000000000	36,198,000.00 1000.000000000	166,466.48 4.598775623	0.00 0.000000000	5.5185306052% 5.3395173824%
C 36828QSD9	14,077,000.00	14,077,000.00 1000.000000000	0.00 0.000000000	0.00 0.000000000	0.00 0.000000000	14,077,000.00 1000.000000000	64,736.96 4.598775307	0.00 0.000000000	5.5185306052% 5.3395173824%
D 36828QSG2/U36984FF1	24,132,000.00	24,132,000.00 1000.000000000	0.00 0.000000000	0.00 0.000000000	0.00 0.000000000	24,132,000.00 1000.000000000	110,977.65 4.598775485	0.00 0.000000000	5.5185306052% 5.3395173824%
E 36828QSJ6/U36984FG9	14,077,000.00	14,077,000.00 1000.000000000	0.00 0.000000000	0.00 0.000000000	0.00 0.000000000	14,077,000.00 1000.000000000	64,736.96 4.598775307	0.00 0.000000000	5.5185306052% 5.3395173824%
F 36828QSL1/U36984FH7	14,077,000.00	14,077,000.00 1000.000000000	0.00 0.000000000	0.00 0.000000000	0.00 0.000000000	14,077,000.00 1000.000000000	64,736.96 4.598775307	0.00 0.000000000	5.5185306052% 5.3395173824%
G 36828QSN7/U36984FJ3	14,077,000.00	14,077,000.00 1000.000000000	0.00 0.000000000	0.00 0.000000000	0.00 0.000000000	14,077,000.00 1000.000000000	64,736.96 4.598775307	0.00 0.000000000	5.5185306052% 5.3395173824%
H 36828QSQ0/U36984FK0	14,077,000.00	14,077,000.00 1000.000000000	0.00 0.000000000	0.00 0.000000000	0.00 0.000000000	14,077,000.00 1000.000000000	64,736.96 4.598775307	0.00 0.000000000	5.5185306052% 5.3395173824%
J 36828QSS6/U36984FL8	6,033,000.00	6,033,000.00 1000.000000000	0.00 0.000000000	0.00 0.000000000	0.00 0.000000000	6,033,000.00 1000.000000000	26,489.90 4.390833748	0.00 0.000000000	5.2690000000% 5.2690000000%
K 36828QSU1/U36984FM6	6,033,000.00	6,033,000.00 1000.000000000	0.00 0.000000000	0.00 0.000000000	0.00 0.000000000	6,033,000.00 1000.000000000	26,489.90 4.390833748	0.00 0.000000000	5.2690000000% 5.2690000000%

Notes: (1) N denotes notional balance not included in total (2) Accrued Interest Plus/Minus Interest Adjustment Minus Deferred Interest equals Interest Payment (3) Estimated. * Denotes Controlling Class

GE Commercial Mortgage Corporation
Commercial Mortgage Pass-Through Certificates
Series 2006-C1

WAC: 5.548697%
WAMM: 110

Revised Date: 27-Mar-07
Payment Date: 12-Jun-06
Prior Payment: 10-May-06
Next Payment: 10-Jul-06
Record Date: 31-May-06

Upper-Tier REMIC
ABN AMRO Acct: 723501.1

Class	Original Face Value (1)	Opening Balance	Principal Payment	Principal Adj. or Loss	Negative Amortization	Closing Balance	Interest Payment (2)	Interest Adjustment	Pass-Through Rate
CUSIP		Per \$ 1000	Per \$ 1000	Per \$ 1000	Per \$ 1000	Per \$ 1000	Per \$ 1000	Per \$ 1000	Next Rate(3)
L 36828QSW7/U36984FN4	6,033,000.00	6,033,000.00 1000.000000000	0.00 0.000000000	0.00 0.000000000	0.00 0.000000000	6,033,000.00 1000.000000000	26,489.90 4.390833748	0.00 0.000000000	5.2690000000% 5.2690000000%
M 36828QSY3/U36984FP9	2,011,000.00	2,011,000.00 1000.000000000	0.00 0.000000000	0.00 0.000000000	0.00 0.000000000	2,011,000.00 1000.000000000	8,829.97 4.390835405	0.00 0.000000000	5.2690000000% 5.2690000000%
N 36828QTA4/U36984FQ7	4,022,000.00	4,022,000.00 1000.000000000	0.00 0.000000000	0.00 0.000000000	0.00 0.000000000	4,022,000.00 1000.000000000	17,659.93 4.390832919	0.00 0.000000000	5.2690000000% 5.2690000000%
O 36828QTC0/U36984FR5	2,011,000.00	2,011,000.00 1000.000000000	0.00 0.000000000	0.00 0.000000000	0.00 0.000000000	2,011,000.00 1000.000000000	8,829.97 4.390835405	0.00 0.000000000	5.2690000000% 5.2690000000%
P 36828QTE6/U36984FS3	18,099,743.00	18,099,743.00 1000.000000000	0.00 0.000000000	0.00 0.000000000	0.00 0.000000000	18,099,743.00 1000.000000000	79,472.95 4.390833063	0.00 0.000000000	5.2690000000% 5.2690000000%
X-W 36828QSE7/U36984FE4	1,608,803,743.00 N	1,607,812,214.94 999.383686131	0.00 0.000000000	0.00 0.000000000	0.00 0.000000000	1,607,336,920.51 999.088252687	11,615.63 0.007220042	0.00 0.000000000	0.0086693917% 0.0037277518%
R 9ABS20020	0.00	0.00 0.000000000	0.00 0.000000000	0.00 0.000000000	0.00 0.000000000	0.00 0.000000000	0.00 0.000000000	0.00 0.000000000	N/A
LR 9ABS20038	0.00	0.00 0.000000000	0.00 0.000000000	0.00 0.000000000	0.00 0.000000000	0.00 0.000000000	0.00 0.000000000	0.00 0.000000000	N/A
Total	1,608,803,743.00	1,607,812,214.94	475,294.43	0.00	0.00	1,607,336,920.51	7,393,967.42	0.00	

Total P&I Payment	7,869,261.85
-------------------	--------------

Notes: (1) N denotes notional balance not included in total (2) Accrued Interest Plus/Minus Interest Adjustment Minus Deferred Interest equals Interest Payment (3) Estimated. * Denotes Controlling Class



GE Commercial Mortgage Corporation
Commercial Mortgage Pass-Through Certificates
Series 2006-C1

Revised Date: 27-Mar-07
Payment Date: 12-Jun-06
Prior Payment: 10-May-06
Next Payment: 10-Jul-06
Record Date: 31-May-06

WAC: 5.548697%
WAMM: 110

Excess Interest Grantor Trust
ABN AMRO Acct: 723501.1

Class	Original Face Value (1)	Opening Balance Per \$ 1000	Principal Payment Per \$ 1000	Principal Adj. or Loss Per \$ 1000	Negative Amortization Per \$ 1000	Closing Balance Per \$ 1000	Interest Payment (2) Per \$ 1000	Interest Adjustment Per \$ 1000	Pass-Through Rate Next Rate(3)
S 9ABS20400	0.00	0.00 0.000000000	0.00 0.000000000	0.00 0.000000000	0.00 0.000000000	0.00 0.000000000	0.00 0.000000000	0.00 0.000000000	N/A
Total	0.00	0.00	0.00	0.00	0.00	0.00	0.00	0.00	

Total P&I Payment	0.00
-------------------	------

GE Commercial Mortgage Corporation
Commercial Mortgage Pass-Through Certificates
Series 2006-C1

Revised Date: 27-Mar-07
 Payment Date: 12-Jun-06
 Prior Payment: 10-May-06
 Next Payment: 10-Jul-06
 Record Date: 31-May-06

ABN AMRO Acct: 723501.1

Cash Reconciliation Summary

Interest Summary	
Current Scheduled Interest	6,866,702.26
Less Deferred Interest	0.00
Less PPIS Reducing Scheduled Int	0.00
Plus Gross Advance Interest	565,010.65
Less ASER Interest Adv Reduction	0.00
Less Other Interest Not Advanced	0.00
Less Other Adjustment	0.00
Total	7,431,712.91
Unscheduled Interest:	
Prepayment Penalties	0.00
Yield Maintenance Penalties	0.00
Other Interest Proceeds	0.00
Total	0.00

Less Fee Paid To Servicer	(35,896.49)
Less Fee Strips Paid by Servicer	0.00

Less Fees & Expenses Paid By/To Servicer	
Special Servicing Fees	0.00
Workout Fees	0.00
Liquidation Fees	0.00
Interest Due Serv on Advances	0.00
Non Recoverable Advances	0.00
Misc. Fees & Expenses	0.00
Total Unscheduled Fees & Expenses	0.00

Total Interest Due Trust	7,395,816.42
---------------------------------	---------------------

Less Fees & Expenses Paid By/To Trust	
Trustee Fee	(1,848.98)
Fee Strips	0.00
Misc. Fees	0.00
Interest Reserve Withholding	0.00
Plus Interest Reserve Deposit	0.00
Total	(1,848.98)

Total Interest Due Certs	7,393,967.43
---------------------------------	---------------------

Principal Summary	
Scheduled Principal:	
Current Scheduled Principal	422,166.51
Advanced Scheduled Principal	53,127.92
Scheduled Principal	475,294.43
Unscheduled Principal:	
Curtailments	0.00
Prepayments in Full	0.00
Liquidation Proceeds	0.00
Repurchase Proceeds	0.00
Other Principal Proceeds	0.00
Total Unscheduled Principal	0.00
Remittance Principal	475,294.43

Remittance P&I Due Trust	7,871,110.85
-------------------------------------	---------------------

Remittance P&I Due Certs	7,869,261.86
-------------------------------------	---------------------

Pool Balance Summary		
	Balance	Count
Beginning Pool	1,607,812,215.92	145
Scheduled Principal	475,294.43	0
Unscheduled Principal	0.00	0
Deferred Interest	0.00	
Liquidations	0.00	0
Repurchases	0.00	0
Ending Pool	1,607,336,921.49	145

Non-P&I Servicing Advance Summary	
	Amount
Prior Outstanding	0.00
Plus Current Period	0.00
Less Recovered	0.00
Less Non Recovered	0.00
Ending Outstanding	0.00

Servicing Fee Summary	
Current Servicing Fees	35,896.49
Plus Fees Advanced for PPIS	0.00
Less Reduction for PPIS	0.00
Plus Delinquent Servicing Fees	2,673.33
Total Servicing Fees	38,569.82

Cumulative Prepayment Consideration Received	
Prepayment Premiums	0.00
Yield Maintenance	0.00
Other Interest	0.00

PPIS Summary	
Gross PPIS	0.00
Reduced by PPiE	0.00
Reduced by Shortfalls in Fees	0.00
Reduced by Other Amounts	0.00
PPIS Reducing Scheduled Interest	0.00
PPIS Reducing Servicing Fee	0.00
PPIS Due Certificate	0.00

Advance Summary (Advance Made by Servicer)		
	Principal	Interest
Prior Outstanding	0.00	0.00
Plus Current Period	53,127.92	565,010.65
Less Recovered	0.00	0.00
Less Non Recovered	0.00	0.00
Ending Outstanding	53,127.92	565,010.65

GE Commercial Mortgage Corporation
Commercial Mortgage Pass-Through Certificates
Series 2006-C1

Revised Date: 27-Mar-07
 Payment Date: 12-Jun-06
 Prior Payment: 10-May-06
 Next Payment: 10-Jul-06
 Record Date: 31-May-06

ABN AMRO Acct: 723501.1

Cash Reconciliation Summary Loan Group 1

Interest Summary	
Current Scheduled Interest	5,443,650.26
Less Deferred Interest	0.00
Less PPIS Reducing Scheduled Int	0.00
Plus Gross Advance Interest	541,395.39
Less ASER Interest Adv Reduction	0.00
Less Other Interest Not Advanced	0.00
Less Other Adjustment	0.00
Total	5,985,045.65
Unscheduled Interest:	
Prepayment Penalties	0.00
Yield Maintenance Penalties	0.00
Other Interest Proceeds	0.00
Total	0.00

Less Fee Paid To Servicer	(29,638.58)
Less Fee Strips Paid by Servicer	0.00

Less Fees & Expenses Paid By/To Servicer	
Special Servicing Fees	0.00
Workout Fees	0.00
Liquidation Fees	0.00
Interest Due Serv on Advances	0.00
Non Recoverable Advances	0.00
Misc. Fees & Expenses	0.00
Total Unscheduled Fees & Expenses	0.00

Total Interest Due Trust	5,955,407.07
---------------------------------	---------------------

Less Fees & Expenses Paid By/To Trust	
Trustee Fee	(1,501.79)
Fee Strips	0.00
Misc. Fees	0.00
Interest Reserve Withholding	0.00
Plus Interest Reserve Deposit	0.00
Total	(1,501.79)

Total Interest Due Certs	5,953,905.28
---------------------------------	---------------------

Principal Summary	
Scheduled Principal:	
Current Scheduled Principal	401,271.94
Advanced Scheduled Principal	48,126.68
Scheduled Principal	449,398.62
Unscheduled Principal:	
Curtailments	0.00
Prepayments in Full	0.00
Liquidation Proceeds	0.00
Repurchase Proceeds	0.00
Other Principal Proceeds	0.00
Total Unscheduled Principal	0.00
Remittance Principal	449,398.62

Remittance P&I Due Trust	6,404,805.69
-------------------------------------	---------------------

Remittance P&I Due Certs	6,403,303.90
-------------------------------------	---------------------

Pool Balance Summary		
	Balance	Count
Beginning Pool	1,305,904,567.36	120
Scheduled Principal	449,398.62	0
Unscheduled Principal	0.00	0
Deferred Interest	0.00	
Liquidations	0.00	0
Repurchases	0.00	0
Ending Pool	1,305,455,168.74	120

Non-P&I Servicing Advance Summary	
	Amount
Prior Outstanding	0.00
Plus Current Period	0.00
Less Recovered	0.00
Less Non Recovered	0.00
Ending Outstanding	0.00

Servicing Fee Summary	
Current Servicing Fees	29,638.58
Plus Fees Advanced for PPIS	0.00
Less Reduction for PPIS	0.00
Plus Delinquent Servicing Fees	2,588.22
Total Servicing Fees	32,226.80

Cumulative Prepayment Consideration Received	
Prepayment Premiums	0.00
Yield Maintenance	0.00
Other Interest	0.00

PPIS Summary	
Gross PPIS	0.00
Reduced by PPiE	0.00
Reduced by Shortfalls in Fees	0.00
Reduced by Other Amounts	0.00
PPIS Reducing Scheduled Interest	0.00
PPIS Reducing Servicing Fee	0.00
PPIS Due Certificate	0.00

Advance Summary (Advance Made by Servicer)		
	Principal	Interest
Prior Outstanding	0.00	0.00
Plus Current Period	48,126.68	541,395.39
Less Recovered	0.00	0.00
Less Non Recovered	0.00	0.00
Ending Outstanding	48,126.68	541,395.39

GE Commercial Mortgage Corporation
Commercial Mortgage Pass-Through Certificates
Series 2006-C1

Revised Date: 27-Mar-07
 Payment Date: 12-Jun-06
 Prior Payment: 10-May-06
 Next Payment: 10-Jul-06
 Record Date: 31-May-06

ABN AMRO Acct: 723501.1

Cash Reconciliation Summary Loan Group 2

Interest Summary	
Current Scheduled Interest	1,423,052.00
Less Deferred Interest	0.00
Less PPIS Reducing Scheduled Int	0.00
Plus Gross Advance Interest	23,615.26
Less ASER Interest Adv Reduction	0.00
Less Other Interest Not Advanced	0.00
Less Other Adjustment	0.00
Total	1,446,667.26
Unscheduled Interest:	
Prepayment Penalties	0.00
Yield Maintenance Penalties	0.00
Other Interest Proceeds	0.00
Total	0.00

Less Fee Paid To Servicer	(6,257.91)
Less Fee Strips Paid by Servicer	0.00

Less Fees & Expenses Paid By/To Servicer	
Special Servicing Fees	0.00
Workout Fees	0.00
Liquidation Fees	0.00
Interest Due Serv on Advances	0.00
Non Recoverable Advances	0.00
Misc. Fees & Expenses	0.00
Total Unscheduled Fees & Expenses	0.00

Total Interest Due Trust	1,440,409.35
---------------------------------	---------------------

Less Fees & Expenses Paid By/To Trust	
Trustee Fee	(347.19)
Fee Strips	0.00
Misc. Fees	0.00
Interest Reserve Withholding	0.00
Plus Interest Reserve Deposit	0.00
Total	(347.19)

Total Interest Due Certs	1,440,062.15
---------------------------------	---------------------

Principal Summary	
Scheduled Principal:	
Current Scheduled Principal	20,894.57
Advanced Scheduled Principal	5,001.24
Scheduled Principal	25,895.81
Unscheduled Principal:	
Curtailments	0.00
Prepayments in Full	0.00
Liquidation Proceeds	0.00
Repurchase Proceeds	0.00
Other Principal Proceeds	0.00
Total Unscheduled Principal	0.00
Remittance Principal	25,895.81

Remittance P&I Due Trust	1,466,305.16
-------------------------------------	---------------------

Remittance P&I Due Certs	1,465,957.96
-------------------------------------	---------------------

Pool Balance Summary		
	Balance	Count
Beginning Pool	301,907,648.56	25
Scheduled Principal	25,895.81	0
Unscheduled Principal	0.00	0
Deferred Interest	0.00	
Liquidations	0.00	0
Repurchases	0.00	0
Ending Pool	301,881,752.75	25

Non-P&I Servicing Advance Summary	
	Amount
Prior Outstanding	0.00
Plus Current Period	0.00
Less Recovered	0.00
Less Non Recovered	0.00
Ending Outstanding	0.00

Servicing Fee Summary	
Current Servicing Fees	6,257.91
Plus Fees Advanced for PPIS	0.00
Less Reduction for PPIS	0.00
Plus Delinquent Servicing Fees	85.11
Total Servicing Fees	6,343.02

Cumulative Prepayment Consideration Received	
Prepayment Premiums	0.00
Yield Maintenance	0.00
Other Interest	0.00

PPIS Summary	
Gross PPIS	0.00
Reduced by PPiE	0.00
Reduced by Shortfalls in Fees	0.00
Reduced by Other Amounts	0.00
PPIS Reducing Scheduled Interest	0.00
PPIS Reducing Servicing Fee	0.00
PPIS Due Certificate	0.00

Advance Summary (Advance Made by Servicer)		
	Principal	Interest
Prior Outstanding	0.00	0.00
Plus Current Period	5,001.24	23,615.26
Less Recovered	0.00	0.00
Less Non Recovered	0.00	0.00
Ending Outstanding	5,001.24	23,615.26

GE Commercial Mortgage Corporation
Commercial Mortgage Pass-Through Certificates
Series 2006-C1

Revised Date: 27-Mar-07
Payment Date: 12-Jun-06
Prior Payment: 10-May-06
Next Payment: 10-Jul-06
Record Date: 31-May-06

ABN AMRO Acct: 723501.1
Interest Adjustments Summary

Shortfall Allocated to the Bonds:

Net Prepayment Int. Shortfalls Allocated to the Bonds	0.00
Special Servicing Fees	0.00
Workout Fees	0.00
Liquidation Fees	0.00
Legal Fees	0.00
Misc. Fees & Expenses Paid by/to Servicer	0.00
Interest Paid to Servicer on Outstanding Advances	0.00
ASER Interest Advance Reduction	0.00
Interest Not Advanced (Current Period)	0.00
Recoup of Prior Advances by Servicer	0.00
Servicing Fees Paid Servicer on Loans Not Advanced	0.00
Misc. Fees & Expenses Paid by Trust	0.00
Shortfall Due to Rate Modification	0.00
Other Interest Loss	0.00
Total Shortfall Allocated to the Bonds	0.00

Excess Allocated to the Bonds:

Other Interest Proceeds Due the Bonds	0.00
Prepayment Interest Excess Due the Bonds	0.00
Interest Income	0.00
Yield Maintenance Penalties Due the Bonds	0.00
Prepayment Penalties Due the Bonds	0.00
Recovered ASER Interest Due the Bonds	0.00
Recovered Interest Due the Bonds	0.00
ARD Excess Interest	0.00
Total Excess Allocated to the Bonds	0.00

Aggregate Interest Adjustment Allocated to the Bonds

Total Excess Allocated to the Bonds	0.00
Less Total Shortfall Allocated to the Bonds	0.00
Total Interest Adjustment to the Bonds	0.00

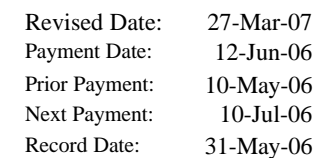
GE Commercial Mortgage Corporation
Commercial Mortgage Pass-Through Certificates
Series 2006-C1

Revised Date: 27-Mar-07
Payment Date: 12-Jun-06
Prior Payment: 10-May-06
Next Payment: 10-Jul-06
Record Date: 31-May-06

ABN AMRO Acct: 723501.1
Bond Interest Reconciliation Detail

Class	Accrual		Opening Balance	Pass-Through Rate	Accrued Certificate Interest	Total Interest Additions	Total Interest Deductions	Distributable Certificate Interest	Interest Payment Amount	Current Period Shortfall Recovery	Remaining Outstanding Interest Shortfalls	Credit Support	
	Method	Days										Original	Current (1)
A-1	30/360	30	48,313,925.18	5.458531%	219,769.20	0.00	0.00	219,769.20	219,769.20	0.00	0.00	30.00%	30.03%
A-2	30/360	30	54,350,000.00	5.518531%	249,943.45	0.00	0.00	249,943.45	249,943.45	0.00	0.00	30.00%	30.03%
A-3	30/360	30	47,225,000.00	5.518531%	217,177.17	0.00	0.00	217,177.17	217,177.17	0.00	0.00	30.00%	30.03%
A-AB	30/360	30	53,244,000.00	5.518531%	244,857.20	0.00	0.00	244,857.20	244,857.20	0.00	0.00	30.00%	30.03%
A-4	30/360	30	620,130,000.00	5.518531%	2,851,838.65	0.00	0.00	2,851,838.65	2,851,838.65	0.00	0.00	30.00%	30.03%
A-1A	30/360	30	301,907,546.76	5.518531%	1,388,405.03	0.00	0.00	1,388,405.03	1,388,405.03	0.00	0.00	30.00%	30.03%
A-M	30/360	30	160,880,000.00	5.518531%	739,851.00	0.00	0.00	739,851.00	739,851.00	0.00	0.00	20.00%	20.02%
A-J	30/360	30	146,804,000.00	5.518531%	675,118.64	0.00	0.00	675,118.64	675,118.64	0.00	0.00	10.88%	10.88%
B	30/360	30	36,198,000.00	5.518531%	166,466.48	0.00	0.00	166,466.48	166,466.48	0.00	0.00	8.63%	8.63%
C	30/360	30	14,077,000.00	5.518531%	64,736.96	0.00	0.00	64,736.96	64,736.96	0.00	0.00	7.75%	7.76%
D	30/360	30	24,132,000.00	5.518531%	110,977.65	0.00	0.00	110,977.65	110,977.65	0.00	0.00	6.25%	6.26%
E	30/360	30	14,077,000.00	5.518531%	64,736.96	0.00	0.00	64,736.96	64,736.96	0.00	0.00	5.38%	5.38%
F	30/360	30	14,077,000.00	5.518531%	64,736.96	0.00	0.00	64,736.96	64,736.96	0.00	0.00	4.50%	4.50%
G	30/360	30	14,077,000.00	5.518531%	64,736.96	0.00	0.00	64,736.96	64,736.96	0.00	0.00	3.63%	3.63%
H	30/360	30	14,077,000.00	5.518531%	64,736.96	0.00	0.00	64,736.96	64,736.96	0.00	0.00	2.75%	2.75%
J	30/360	30	6,033,000.00	5.269000%	26,489.90	0.00	0.00	26,489.90	26,489.90	0.00	0.00	2.38%	2.38%
K	30/360	30	6,033,000.00	5.269000%	26,489.90	0.00	0.00	26,489.90	26,489.90	0.00	0.00	2.00%	2.00%
L	30/360	30	6,033,000.00	5.269000%	26,489.90	0.00	0.00	26,489.90	26,489.90	0.00	0.00	1.63%	1.63%
M	30/360	30	2,011,000.00	5.269000%	8,829.97	0.00	0.00	8,829.97	8,829.97	0.00	0.00	1.50%	1.50%
N	30/360	30	4,022,000.00	5.269000%	17,659.93	0.00	0.00	17,659.93	17,659.93	0.00	0.00	1.25%	1.25%
O	30/360	30	2,011,000.00	5.269000%	8,829.97	0.00	0.00	8,829.97	8,829.97	0.00	0.00	1.13%	1.13%
P	30/360	30	18,099,743.00	5.269000%	79,472.95	0.00	0.00	79,472.95	79,472.95	0.00	0.00	0.00%	0.00%
X-W	30/360	30	1,607,812,214.94	0.008669%	11,615.63	0.00	0.00	11,615.63	11,615.63	0.00	0.00	NA	NA
R		30	0.00	0.000000%	0.00	0.00	0.00	0.00	0.00	0.00	0.00	NA	NA
LR		30	0.00	0.000000%	0.00	0.00	0.00	0.00	0.00	0.00	0.00	NA	NA

(1) Determined as follows: (A) the ending balance of all the classes less (B) the sum of (i) the ending balance of the class and (ii) the ending balance of all classes which are not subordinate to the class divided by (A).



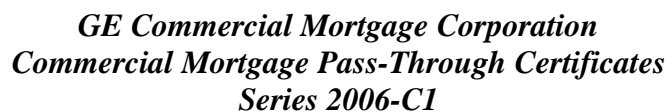
GE Commercial Mortgage Corporation
Commercial Mortgage Pass-Through Certificates
Series 2006-C1

Revised Date: 27-Mar-07
Payment Date: 12-Jun-06
Prior Payment: 10-May-06
Next Payment: 10-Jul-06
Record Date: 31-May-06

ABN AMRO Acct: 723501.1
Bond Interest Reconciliation Detail

Class	Prior Interest Due Date	Current Interest Due Date	Additions					Deductions			Distributable Certificate Interest	Interest Payment Amount
			Prior Interest Shortfall Due	Interest Accrual on Prior Shortfall	Prepayment Premiums	Yield Maintenance	Other Interest Proceeds (1)	Allocable PPIS	Deferred & Accretion Interest	Interest Loss Expense		
A-1	1-May-2006	1-Jun-2006	0.00	0.00	0.00	0.00	0.00	0.00	0.00	0.00	219,769.20	219,769.20
A-2	1-May-2006	1-Jun-2006	0.00	0.00	0.00	0.00	0.00	0.00	0.00	0.00	249,943.45	249,943.45
A-3	1-May-2006	1-Jun-2006	0.00	0.00	0.00	0.00	0.00	0.00	0.00	0.00	217,177.17	217,177.17
A-AB	1-May-2006	1-Jun-2006	0.00	0.00	0.00	0.00	0.00	0.00	0.00	0.00	244,857.20	244,857.20
A-4	1-May-2006	1-Jun-2006	0.00	0.00	0.00	0.00	0.00	0.00	0.00	0.00	2,851,838.65	2,851,838.65
A-1A	1-May-2006	1-Jun-2006	0.00	0.00	0.00	0.00	0.00	0.00	0.00	0.00	1,388,405.03	1,388,405.03
A-M	1-May-2006	1-Jun-2006	0.00	0.00	0.00	0.00	0.00	0.00	0.00	0.00	739,851.00	739,851.00
A-J	1-May-2006	1-Jun-2006	0.00	0.00	0.00	0.00	0.00	0.00	0.00	0.00	675,118.64	675,118.64
B	1-May-2006	1-Jun-2006	0.00	0.00	0.00	0.00	0.00	0.00	0.00	0.00	166,466.48	166,466.48
C	1-May-2006	1-Jun-2006	0.00	0.00	0.00	0.00	0.00	0.00	0.00	0.00	64,736.96	64,736.96
D	1-May-2006	1-Jun-2006	0.00	0.00	0.00	0.00	0.00	0.00	0.00	0.00	110,977.65	110,977.65
E	1-May-2006	1-Jun-2006	0.00	0.00	0.00	0.00	0.00	0.00	0.00	0.00	64,736.96	64,736.96
F	1-May-2006	1-Jun-2006	0.00	0.00	0.00	0.00	0.00	0.00	0.00	0.00	64,736.96	64,736.96
G	1-May-2006	1-Jun-2006	0.00	0.00	0.00	0.00	0.00	0.00	0.00	0.00	64,736.96	64,736.96
H	1-May-2006	1-Jun-2006	0.00	0.00	0.00	0.00	0.00	0.00	0.00	0.00	64,736.96	64,736.96
J	1-May-2006	1-Jun-2006	0.00	0.00	0.00	0.00	0.00	0.00	0.00	0.00	26,489.90	26,489.90
K	1-May-2006	1-Jun-2006	0.00	0.00	0.00	0.00	0.00	0.00	0.00	0.00	26,489.90	26,489.90
L	1-May-2006	1-Jun-2006	0.00	0.00	0.00	0.00	0.00	0.00	0.00	0.00	26,489.90	26,489.90
M	1-May-2006	1-Jun-2006	0.00	0.00	0.00	0.00	0.00	0.00	0.00	0.00	8,829.97	8,829.97
N	1-May-2006	1-Jun-2006	0.00	0.00	0.00	0.00	0.00	0.00	0.00	0.00	17,659.93	17,659.93
O	1-May-2006	1-Jun-2006	0.00	0.00	0.00	0.00	0.00	0.00	0.00	0.00	8,829.97	8,829.97
P	1-May-2006	1-Jun-2006	0.00	0.00	0.00	0.00	0.00	0.00	0.00	0.00	79,472.95	79,472.95
X-W	1-May-2006	1-Jun-2006	0.00	0.00	0.00	0.00	0.00	0.00	0.00	0.00	11,615.63	11,615.63
R	1-May-2006	1-Jun-2006	0.00	0.00	0.00	0.00	0.00	0.00	0.00	0.00	0.00	0.00
LR	1-May-2006	1-Jun-2006	0.00	0.00	0.00	0.00	0.00	0.00	0.00	0.00	0.00	0.00

(1) Other Interest Proceeds are additional interest amounts specifically allocated to the bond(s) and used in determining the Bondholder's Distributable Interest.



Revised Date:	27-Mar-07
Payment Date:	12-Jun-06
Prior Payment:	10-May-06
Next Payment:	10-Jul-06
Record Date:	31-May-06

[illegible]

(1) Other Interest Proceeds are additional interest amounts specifically allocated to the bond(s) and used in determining the Bondholder's Distributable Interest.

GE Commercial Mortgage Corporation
Commercial Mortgage Pass-Through Certificates
Series 2006-C1

Revised Date: 27-Mar-07
 Payment Date: 12-Jun-06
 Prior Payment: 10-May-06
 Next Payment: 10-Jul-06
 Record Date: 31-May-06

ABN AMRO Acct: 723501.1
Bond Principal Reconciliation

Class	Original Class Balance	Beginning Class Balance	Additions				Losses			Ending Class Balance	Rated Final Maturity	Credit Support	
			Scheduled Principal Payment	Unscheduled Principal Payment	Extra Principal Payment Amt	Prior Loss Reimburs.	Current Losses	Cumulative Losses	Interest on Losses			Original	Currentt
A-1	49,250,000.00	48,313,925.18	449,398.62	0.00	0.00	0.00	0.00	0.00	0.00	47,864,526.56	3/10/2044	30.00%	30.03%
A-2	54,350,000.00	54,350,000.00	0.00	0.00	0.00	0.00	0.00	0.00	0.00	54,350,000.00	3/10/2044	30.00%	30.03%
A-3	47,225,000.00	47,225,000.00	0.00	0.00	0.00	0.00	0.00	0.00	0.00	47,225,000.00	3/10/2044	30.00%	30.03%
A-AB	53,244,000.00	53,244,000.00	0.00	0.00	0.00	0.00	0.00	0.00	0.00	53,244,000.00	3/10/2044	30.00%	30.03%
A-4	620,130,000.00	620,130,000.00	0.00	0.00	0.00	0.00	0.00	0.00	0.00	620,130,000.00	3/10/2044	30.00%	30.03%
A-1A	301,963,000.00	301,907,546.76	25,895.81	0.00	0.00	0.00	0.00	0.00	0.00	301,881,650.95	3/10/2044	30.00%	30.03%
A-M	160,880,000.00	160,880,000.00	0.00	0.00	0.00	0.00	0.00	0.00	0.00	160,880,000.00	3/10/2044	20.00%	20.02%
A-J	146,804,000.00	146,804,000.00	0.00	0.00	0.00	0.00	0.00	0.00	0.00	146,804,000.00	3/10/2044	10.88%	10.88%
B	36,198,000.00	36,198,000.00	0.00	0.00	0.00	0.00	0.00	0.00	0.00	36,198,000.00	3/10/2044	8.63%	8.63%
C	14,077,000.00	14,077,000.00	0.00	0.00	0.00	0.00	0.00	0.00	0.00	14,077,000.00	3/10/2044	7.75%	7.76%
D	24,132,000.00	24,132,000.00	0.00	0.00	0.00	0.00	0.00	0.00	0.00	24,132,000.00	3/10/2044	6.25%	6.26%
E	14,077,000.00	14,077,000.00	0.00	0.00	0.00	0.00	0.00	0.00	0.00	14,077,000.00	3/10/2044	5.38%	5.38%
F	14,077,000.00	14,077,000.00	0.00	0.00	0.00	0.00	0.00	0.00	0.00	14,077,000.00	3/10/2044	4.50%	4.50%
G	14,077,000.00	14,077,000.00	0.00	0.00	0.00	0.00	0.00	0.00	0.00	14,077,000.00	3/10/2044	3.63%	3.63%
H	14,077,000.00	14,077,000.00	0.00	0.00	0.00	0.00	0.00	0.00	0.00	14,077,000.00	3/10/2044	2.75%	2.75%
J	6,033,000.00	6,033,000.00	0.00	0.00	0.00	0.00	0.00	0.00	0.00	6,033,000.00	3/10/2044	2.38%	2.38%
K	6,033,000.00	6,033,000.00	0.00	0.00	0.00	0.00	0.00	0.00	0.00	6,033,000.00	3/10/2044	2.00%	2.00%
L	6,033,000.00	6,033,000.00	0.00	0.00	0.00	0.00	0.00	0.00	0.00	6,033,000.00	3/10/2044	1.63%	1.63%
M	2,011,000.00	2,011,000.00	0.00	0.00	0.00	0.00	0.00	0.00	0.00	2,011,000.00	3/10/2044	1.50%	1.50%
N	4,022,000.00	4,022,000.00	0.00	0.00	0.00	0.00	0.00	0.00	0.00	4,022,000.00	3/10/2044	1.25%	1.25%
O	2,011,000.00	2,011,000.00	0.00	0.00	0.00	0.00	0.00	0.00	0.00	2,011,000.00	3/10/2044	1.13%	1.13%
P	18,099,743.00	18,099,743.00	0.00	0.00	0.00	0.00	0.00	0.00	0.00	18,099,743.00	3/10/2044	0.00%	0.00%
R	0.00	0.00	0.00	0.00	0.00	0.00	0.00	0.00	0.00	0.00	3/10/2044	NA	NA
LR	0.00	0.00	0.00	0.00	0.00	0.00	0.00	0.00	0.00	0.00	3/10/2044	NA	NA

Revised Date:	27-Mar-07
Payment Date:	12-Jun-06
Prior Payment:	10-May-06
Next Payment:	10-Jul-06
Record Date:	31-May-06

ABN AMRO Acct: 723501.1
Bond Principal Reconciliation

Class	Original Class Balance	Beginning Class Balance	Additions				Losses			Ending Class Balance	Rated Final Maturity	Credit Support	
			Scheduled Principal Payment	Unscheduled Principal Payment	Extra Principal Payment Amt	Prior Loss Reimburs.	Current Losses	Cumulative Losses	Interest on Losses			Original	Current
	1,608,803,743.00	1,607,812,214.94	475,294.43	0.00	0.00	0.00	0.00	0.00	0.00	1,607,336,920.51			

GE Commercial Mortgage Corporation
Commercial Mortgage Pass-Through Certificates
Series 2006-C1

Revised Date: 27-Mar-07
Payment Date: 12-Jun-06
Prior Payment: 10-May-06
Next Payment: 10-Jul-06
Record Date: 31-May-06

ABN AMRO Acct: 723501.1

Rating Information

		Original Ratings			Rating Change/Change Date(1)		
Class	CUSIP	Fitch	Moody's	S&P	Fitch	Moody's	S&P
A-1	36828QRU2	AAA	NR	AAA			
A-2	36828QRV0	AAA	NR	AAA			
A-3	36828QRW8	AAA	NR	AAA			
A-AB	36828QRX6	AAA	NR	AAA			
A-4	36828QRY4	AAA	NR	AAA			
A-1A	36828QRZ1	AAA	NR	AAA			
A-M	36828QSA5	AAA	NR	AAA			
A-J	36828QSB3	AAA	NR	AAA			
B	36828QSC1	AA	NR	AA			
C	36828QSD9	AA-	NR	AA-			
D	36828QSG2	A	NR	A			
E	36828QSJ6	A-	NR	A-			
F	36828QSL1	BBB+	NR	BBB+			
G	36828QSN7	BBB	NR	BBB			
H	36828QSQ0	BBB-	NR	BBB-			
J	36828QSS6	BB+	NR	BB+			
K	36828QSU1	BB	NR	BB			
L	36828QSW7	BB-	NR	BB-			
M	36828QSY3	B+	NR	B+			
N	36828QTA4	B	NR	B			
O	36828QTC0	B-	NR	B-			
P	36828QTE6	NR	NR	NR			

NR - Designates that the class was not rated by the rating agency.

(1) Changed ratings provided on this report are based on information provided by the applicable rating agency via electronic transmission. It shall be understood that this transmission will generally have been provided to LaSalle within 30 days of the payment date listed on this statement. Because ratings may have changed during the 30 day window, or may not be being provided by the rating agency in an electronic format and therefore not being updated on this report, LaSalle recommends that investors obtain current rating information directly from the rating agency.



Revised Date:	27-Mar-07
Payment Date:	12-Jun-06
Prior Payment:	10-May-06
Next Payment:	10-Jul-06
Record Date:	31-May-06

Rating Information

NR - Designates that the class was not rated by the rating agency.

27-Mar-2007 - 10:03 (2002-2040) © 2006 LaSalle Bank N.A.

GE Commercial Mortgage Corporation
Commercial Mortgage Pass-Through Certificates
Series 2006-C1

Revised Date: 27-Mar-07
 Payment Date: 12-Jun-06
 Prior Payment: 10-May-06
 Next Payment: 10-Jul-06
 Record Date: 31-May-06

ABN AMRO Acct: 723501.1
Asset-Backed Facts ~ 15 Month Historical Loan Status Summary

Distribution Date	Delinquency Aging Categories										Special Event Categories (1)					
	Delinq 1 Month		Delinq 2 Months		Delinq 3+ Months		Foreclosure		REO		Modifications		Specially Serviced		Bankruptcy	
	#	Balance	#	Balance	#	Balance	#	Balance	#	Balance	#	Balance	#	Balance	#	Balance
6/12/2006	0	0.00	0	0.00	0	0	0	0.00	0	0.00	0	0.00	0	0.00	0	0.00
	0.00%	0.00%	0.00%	0.00%	0.00%	0.00%	0.00%	0.00%	0.00%	0.00%	0.00%	0.00%	0.00%	0.00%	0.00%	0.00%
5/10/2006	0	0.00	0	0.00	0	0	0	0.00	0	0.00	0	0.00	0	0.00	0	0.00
	0.00%	0.00%	0.00%	0.00%	0.00%	0.00%	0.00%	0.00%	0.00%	0.00%	0.00%	0.00%	0.00%	0.00%	0.00%	0.00%
4/10/2006	0	0.00	0	0.00	0	0	0	0.00	0	0.00	0	0.00	0	0.00	0	0.00
	0.00%	0.00%	0.00%	0.00%	0.00%	0.00%	0.00%	0.00%	0.00%	0.00%	0.00%	0.00%	0.00%	0.00%	0.00%	0.00%

(1) Note: Modification, Specially Serviced & Bankruptcy Totals are Included in the Appropriate Delinquency Aging Category

GE Commercial Mortgage Corporation
Commercial Mortgage Pass-Through Certificates
Series 2006-C1

Revised Date: 27-Mar-07
 Payment Date: 12-Jun-06
 Prior Payment: 10-May-06
 Next Payment: 10-Jul-06
 Record Date: 31-May-06

ABN AMRO Acct: 723501.1
Asset-Backed Facts ~ 15 Month Historical Loan Status Summary
Loan Group 1

Distribution Date	Delinquency Aging Categories										Special Event Categories (1)					
	Delinq 1 Month		Delinq 2 Months		Delinq 3+ Months		Foreclosure		REO		Modifications		Specially Serviced		Bankruptcy	
	#	Balance	#	Balance	#	Balance	#	Balance	#	Balance	#	Balance	#	Balance	#	Balance
6/12/2006	0	0.00	0	0.00	0	0	0	0.00	0	0.00	0	0.00	0	0.00	0	0.00
	0.00%	0.00%	0.00%	0.00%	0.00%	0.00%	0.00%	0.00%	0.00%	0.00%	0.00%	0.00%	0.00%	0.00%	0.00%	0.00%
5/10/2006	0	0.00	0	0.00	0	0	0	0.00	0	0.00	0	0.00	0	0.00	0	0.00
	0.00%	0.00%	0.00%	0.00%	0.00%	0.00%	0.00%	0.00%	0.00%	0.00%	0.00%	0.00%	0.00%	0.00%	0.00%	0.00%
4/10/2006	0	0.00	0	0.00	0	0	0	0.00	0	0.00	0	0.00	0	0.00	0	0.00
	0.00%	0.00%	0.00%	0.00%	0.00%	0.00%	0.00%	0.00%	0.00%	0.00%	0.00%	0.00%	0.00%	0.00%	0.00%	0.00%

(1) Note: Modification, Specially Serviced & Bankruptcy Totals are Included in the Appropriate Delinquency Aging Category

GE Commercial Mortgage Corporation
Commercial Mortgage Pass-Through Certificates
Series 2006-C1

Revised Date: 27-Mar-07
 Payment Date: 12-Jun-06
 Prior Payment: 10-May-06
 Next Payment: 10-Jul-06
 Record Date: 31-May-06

ABN AMRO Acct: 723501.1
Asset-Backed Facts ~ 15 Month Historical Loan Status Summary
Loan Group 2

Distribution Date	Delinquency Aging Categories										Special Event Categories (1)					
	Delinq 1 Month		Delinq 2 Months		Delinq 3+ Months		Foreclosure		REO		Modifications		Specially Serviced		Bankruptcy	
	#	Balance	#	Balance	#	Balance	#	Balance	#	Balance	#	Balance	#	Balance	#	Balance
6/12/2006	0	0.00	0	0.00	0	0	0	0.00	0	0.00	0	0.00	0	0.00	0	0.00
	0.00%	0.00%	0.00%	0.00%	0.00%	0.00%	0.00%	0.00%	0.00%	0.00%	0.00%	0.00%	0.00%	0.00%	0.00%	0.00%
5/10/2006	0	0.00	0	0.00	0	0	0	0.00	0	0.00	0	0.00	0	0.00	0	0.00
	0.00%	0.00%	0.00%	0.00%	0.00%	0.00%	0.00%	0.00%	0.00%	0.00%	0.00%	0.00%	0.00%	0.00%	0.00%	0.00%
4/10/2006	0	0.00	0	0.00	0	0	0	0.00	0	0.00	0	0.00	0	0.00	0	0.00
	0.00%	0.00%	0.00%	0.00%	0.00%	0.00%	0.00%	0.00%	0.00%	0.00%	0.00%	0.00%	0.00%	0.00%	0.00%	0.00%

(1) Note: Modification, Specially Serviced & Bankruptcy Totals are Included in the Appropriate Delinquency Aging Category

GE Commercial Mortgage Corporation
Commercial Mortgage Pass-Through Certificates
Series 2006-C1

Revised Date: 27-Mar-07
 Payment Date: 12-Jun-06
 Prior Payment: 10-May-06
 Next Payment: 10-Jul-06
 Record Date: 31-May-06

ABN AMRO Acct: 723501.1

Delinquent Loan Detail

Disclosure Control #	Paid Thru Date	Current P&I Advance	Outstanding P&I Advances**	Out. Property Protection Advances	Loan Status Code (1)	Special Servicer Transfer Date	Foreclosure Date	Bankruptcy Date	REO Date
18	1-May-06	106,619.57	106,619.57	0.00	A				
26	1-May-06	66,611.42	66,611.42	0.00	A				
31	1-May-06	58,393.33	58,393.33	0.00	A				
36	1-May-06	48,712.56	48,712.56	0.00	A				
39	1-May-06	43,999.58	43,999.58	0.00	A				
42	1-May-06	43,950.00	43,950.00	0.00	A				
59	1-May-06	43,999.12	43,999.12	0.00	A				
68	1-May-06	33,020.63	33,020.63	0.00	A				
84	1-May-06	28,616.50	28,616.50	0.00	A				
88	1-May-06	29,532.06	29,532.06	0.00	A				
89	1-May-06	28,968.46	28,968.46	0.00	A				
94	1-May-06	27,074.95	27,074.95	0.00	A				
111	1-May-06	27,857.53	27,857.53	0.00	A				
124	1-May-06	15,212.44	15,212.44	0.00	A				
137	1-May-06	15,570.43	15,570.43	0.00	A				
Total		618,138.57	618,138.57						
A. In Grace Period		1. Delinq. 1 month		3. Delinquent 3 + months		5. Non Performing Matured Balloon		9. REO	
B. Late Payment but < 1 month delinq.		2. Delinq. 2 months		4. Performing Matured Balloon		7. Foreclosure			

** Outstanding P&I Advances include the current period P&I Advances and may include Servicer Advances.

GE Commercial Mortgage Corporation
Commercial Mortgage Pass-Through Certificates
Series 2006-C1

Revised Date: 27-Mar-07
 Payment Date: 12-Jun-06
 Prior Payment: 10-May-06
 Next Payment: 10-Jul-06
 Record Date: 31-May-06

ABN AMRO Acct: 723501.1
Asset-Backed Facts ~ 15 Month Historical Payoff/Loss Summary

Distribution Date	Ending Pool (1)		Payoffs (2)		Penalties		Appraisal Reduct. (2)		Liquidations (2)		Realized Losses (2)		Remaining Term		Curr Weighted Avg.	
	#	Balance	#	Balance	#	Amount	#	Balance	#	Balance	#	Amount	Life	Amort	Coupon	Remit
12-Jun-06	145	1,607,336,921	0	0	0	0	0	0	0	0	0	0	110	353	5.55%	5.52%
	100.00%	99.91%	0.00%	0.00%			0.00%	0.00%	0.00%	0.00%	0.00%	0.00%				
10-May-06	145	1,607,812,216	0	0	0	0	0	0	0	0	0	0	111	353	5.37%	5.34%
	100.00%	99.94%	0.00%	0.00%			0.00%	0.00%	0.00%	0.00%	0.00%	0.00%				
10-Apr-06	145	1,608,336,453	0	0	0	0	0	0	0	0	0	0	112	353	5.55%	5.52%
	100.00%	99.97%	0.00%	0.00%			0.00%	0.00%	0.00%	0.00%	0.00%	0.00%				

(1) Percentage based on pool as of cutoff. (2) Percentage based on pool as of beginning of period.

GE Commercial Mortgage Corporation
Commercial Mortgage Pass-Through Certificates
Series 2006-C1

Revised Date: 27-Mar-07
 Payment Date: 12-Jun-06
 Prior Payment: 10-May-06
 Next Payment: 10-Jul-06
 Record Date: 31-May-06

ABN AMRO Acct: 723501.1
Asset-Backed Facts ~ 15 Month Historical Payoff/Loss Summary
Loan Group 1

Distribution Date	Ending Pool (1)		Payoffs (2)		Penalties		Appraisal Reduct. (2)		Liquidations (2)		Realized Losses (2)		Remaining Term		Curr Weighted Avg.	
	#	Balance	#	Balance	#	Amount	#	Balance	#	Balance	#	Amount	Life	Amort	Coupon	Remit
12-Jun-06	120	1,305,455,169	0	0	0	0	0	0	0	0	0	0	111	351	5.50%	5.47%
	82.76%	81.14%	0.00%	0.00%			0.00%	0.00%	0.00%	0.00%	0.00%	0.00%				
10-May-06	120	1,305,904,567	0	0	0	0	0	0	0	0	0	0	112	352	5.32%	5.29%
	82.76%	81.17%	0.00%	0.00%			0.00%	0.00%	0.00%	0.00%	0.00%	0.00%				
10-Apr-06	120	1,306,398,986	0	0	0	0	0	0	0	0	0	0	113	352	5.50%	5.47%
	82.76%	81.20%	0.00%	0.00%			0.00%	0.00%	0.00%	0.00%	0.00%	0.00%				

(1) Percentage based on pool as of cutoff. (2) Percentage based on pool as of beginning of period.

GE Commercial Mortgage Corporation
Commercial Mortgage Pass-Through Certificates
Series 2006-C1

Revised Date: 27-Mar-07
 Payment Date: 12-Jun-06
 Prior Payment: 10-May-06
 Next Payment: 10-Jul-06
 Record Date: 31-May-06

ABN AMRO Acct: 723501.1
Asset-Backed Facts ~ 15 Month Historical Payoff/Loss Summary
Loan Group 2

Distribution Date	Ending Pool (1)		Payoffs (2)		Penalties		Appraisal Reduct. (2)		Liquidations (2)		Realized Losses (2)		Remaining Term		Curr Weighted Avg.	
	#	Balance	#	Balance	#	Amount	#	Balance	#	Balance	#	Amount	Life	Amort	Coupon	Remit
12-Jun-06	25 17.24%	301,881,753 18.76%	0 0.00%	0 0.00%	0 0.00%	0 0.00%	0 0.00%	0 0.00%	0 0.00%	0 0.00%	0 0.00%	0 0.00%	108	358	5.75%	5.72%
10-May-06	25 17.24%	301,907,649 18.77%	0 0.00%	0 0.00%	0 0.00%	0 0.00%	0 0.00%	0 0.00%	0 0.00%	0 0.00%	0 0.00%	0 0.00%	109	358	5.56%	5.54%
10-Apr-06	25 17.24%	301,937,468 18.77%	0 0.00%	0 0.00%	0 0.00%	0 0.00%	0 0.00%	0 0.00%	0 0.00%	0 0.00%	0 0.00%	0 0.00%	110	358	5.75%	5.72%

(1) Percentage based on pool as of cutoff. (2) Percentage based on pool as of beginning of period.

GE Commercial Mortgage Corporation
Commercial Mortgage Pass-Through Certificates
Series 2006-C1

Revised Date: 27-Mar-07
 Payment Date: 12-Jun-06
 Prior Payment: 10-May-06
 Next Payment: 10-Jul-06
 Record Date: 31-May-06

ABN AMRO Acct: 723501.1
Mortgage Loan Characteristics

Distribution of Principal Balances

Current Scheduled Balance	# of Loans	Scheduled Balance	% of Balance	Weighted Average		
				Term	Coupon	PFY DSCR
0 to 5,000,000	63	219,750,568	13.67%	113	5.54%	0.00
5,000,000 to 10,000,000	45	317,644,356	19.76%	109	5.58%	0.00
10,000,000 to 15,000,000	16	192,887,269	12.00%	116	5.55%	0.00
15,000,000 to 20,000,000	6	105,105,049	6.54%	116	5.54%	0.00
20,000,000 to 25,000,000	4	94,965,000	5.91%	115	5.53%	0.00
25,000,000 to 30,000,000	4	115,324,000	7.17%	100	5.47%	0.00
30,000,000 to 35,000,000	1	30,320,000	1.89%	117	5.79%	0.00
35,000,000 to 45,000,000	1	42,090,680	2.62%	115	5.50%	0.00
45,000,000 to 55,000,000	3	149,999,999	9.33%	96	5.26%	0.00
55,000,000 & Above	2	339,250,000	21.11%	113	4.82%	0.00
145 1,607,336,921 100.00%						

Average Schedule Balance 11,085,082
 Maximum Schedule Balance 190,000,000
 Minimum Schedule Balance 1,390,328

Distribution of Remaining Term (Fully Amortizing)

Fully Amortizing Mortgage Loans	# of Loans	Scheduled Balance	% of Balance	Weighted Average		
				Term	Coupon	PFY DSCR
0 to 60	0	0	0.00%	0	0.00%	0.00
61 to 120	0	0	0.00%	0	0.00%	0.00
121 to 180	0	0	0.00%	0	0.00%	0.00
181 to 240	0	0	0.00%	0	0.00%	0.00
241 & Above	0	0	0.00%	0	0.00%	0.00
0 0 0.00%						

Distribution of Mortgage Interest Rates

Current Mortgage Interest Rate	# of Loans	Scheduled Balance	% of Balance	Weighted Average		
				Term	Coupon	PFY DSCR
0.000% to 4.999%	1	190,000,000	11.82%	112	4.49%	0.00
5.000% to 5.399%	35	502,510,666	31.26%	110	5.23%	0.00
5.400% to 5.799%	96	846,833,286	52.69%	111	5.61%	0.00
5.800% to 5.999%	11	57,167,835	3.56%	105	5.87%	0.00
6.000% & Above	2	10,825,135	0.67%	76	6.10%	0.00
145 1,607,336,921 100.00%						

Minimum Mortgage Interest Rate 4.495%
 Maximum Mortgage Interest Rate 6.110%

Distribution of Remaining Term (Balloon)

Balloon Mortgage Loans	# of Loans	Scheduled Balance	% of Balance	Weighted Average		
				Term	Coupon	PFY DSCR
0 to 12	0	0	0.00%	0	0.00%	0.00
13 to 24	0	0	0.00%	0	0.00%	0.00
25 to 36	0	0	0.00%	0	0.00%	0.00
37 to 60	7	101,951,853	6.34%	54	5.47%	0.00
61 to 120	137	1,502,403,050	93.47%	114	5.36%	0.00
121 to 180	1	2,982,019	0.19%	174	5.77%	0.00
181 to 240	0	0	0.00%	0	0.00%	0.00
241 & Above	0	0	0.00%	0	0.00%	0.00
145 1,607,336,921 100.00%						

Minimum Remaining Term 52
 Maximum Remaining Term 174

GE Commercial Mortgage Corporation
Commercial Mortgage Pass-Through Certificates
Series 2006-C1

Revised Date: 27-Mar-07
Payment Date: 12-Jun-06
Prior Payment: 10-May-06
Next Payment: 10-Jul-06
Record Date: 31-May-06

ABN AMRO Acct: 723501.1
Mortgage Loan Characteristics

Distribution of DSCR (PFY)

Debt Service Coverage Ratio	# of Loans	Scheduled Balance	% of Balance	WAMM	WAC	PFY DSCR
Less than zero	0	0	0.00%	0	0.00%	0.00
0.001 1.190	0	0	0.00%	0	0.00%	0.00
1.200 1.240	0	0	0.00%	0	0.00%	0.00
1.250 1.290	0	0	0.00%	0	0.00%	0.00
1.300 1.390	0	0	0.00%	0	0.00%	0.00
1.400 1.440	0	0	0.00%	0	0.00%	0.00
1.450 1.490	0	0	0.00%	0	0.00%	0.00
1.500 1.540	0	0	0.00%	0	0.00%	0.00
1.550 1.590	0	0	0.00%	0	0.00%	0.00
1.600 1.640	0	0	0.00%	0	0.00%	0.00
1.650 1.690	0	0	0.00%	0	0.00%	0.00
1.700 & Above	0	0	0.00%	0	0.00%	0.00
Unknown	145	1,607,336,921	100.00%	110	5.37%	0.00
	145	1,607,336,921	100.00%			

Maximum DSCR 0.000
Minimum DSCR 0.000

Distribution of DSCR (Cutoff)

Debt Service Coverage Ratio	# of Loans	Scheduled Balance	% of Balance	WAMM	WAC	PFY DSCR
Less than zero	0	0	0.00%	0	0.00%	0.00
0.001 1.190	1	12,000,000	0.75%	117	5.68%	0.00
1.200 1.240	30	269,332,051	16.76%	113	5.63%	0.00
1.250 1.290	29	318,791,314	19.83%	114	5.50%	0.00
1.300 1.390	25	179,633,719	11.18%	112	5.56%	0.00
1.400 1.440	5	38,250,679	2.38%	113	5.63%	0.00
1.450 1.490	11	77,212,358	4.80%	115	5.60%	0.00
1.500 1.540	4	25,581,746	1.59%	102	5.52%	0.00
1.550 1.590	7	82,166,147	5.11%	115	5.31%	0.00
1.600 1.640	1	5,994,136	0.37%	114	5.44%	0.00
1.650 1.690	3	57,019,630	3.55%	115	5.47%	0.00
1.700 & Above	29	541,355,140	33.68%	104	5.03%	0.00
	145	1,607,336,921	100.00%			

Maximum DSCR 4.250
Minimum DSCR 1.190

Geographic Distribution

Geographic Location	# of Loans	Scheduled Balance	% of Balance	WAMM	WAC	PFY DSCR
New York	7	254,482,297	15.83%	113	4.80%	0.00
California	28	212,662,268	13.23%	113	5.51%	0.00
Multiple States	1	149,250,000	9.29%	114	5.24%	0.00
Florida	16	142,058,745	8.84%	101	5.41%	0.00
Georgia	14	106,930,644	6.65%	113	5.54%	0.00
Colorado	8	96,144,592	5.98%	80	5.42%	0.00
Virginia	4	87,853,411	5.47%	115	5.26%	0.00
Texas	11	75,642,544	4.71%	107	5.64%	0.00
New Jersey	4	75,281,306	4.68%	114	5.24%	0.00
Tennessee	4	73,560,000	4.58%	117	5.76%	0.00
South Carolina	6	61,250,000	3.81%	110	5.57%	0.00
North Carolina	6	59,075,373	3.68%	116	5.67%	0.00
Maryland	6	32,092,943	2.00%	113	5.57%	0.00
Washington	5	22,553,590	1.40%	116	5.53%	0.00
Hawaii	2	17,473,400	1.09%	116	5.70%	0.00
Ohio	2	15,500,000	0.96%	116	5.64%	0.00
Kentucky	2	14,457,031	0.90%	115	5.54%	0.00
Pennsylvania	2	13,968,455	0.87%	116	5.64%	0.00
New Mexico	1	12,200,000	0.76%	117	5.73%	0.00
Oregon	3	12,080,335	0.75%	78	5.61%	0.00
Nevada	2	11,747,222	0.73%	116	5.72%	0.00
Oklahoma	1	11,728,950	0.73%	117	5.36%	0.00
Illinois	2	10,304,128	0.64%	114	5.62%	0.00
Indiana	1	9,680,000	0.60%	114	5.32%	0.00
Missouri	1	8,800,000	0.55%	116	5.59%	0.00
Iowa	1	8,051,000	0.50%	115	5.66%	0.00
Arkansas	3	7,589,000	0.47%	115	5.68%	0.00
Michigan	1	3,204,500	0.20%	113	5.40%	0.00
Arizona	1	1,715,186	0.11%	113	5.53%	0.00
	145	1,607,336,921	100.00%			

GE Commercial Mortgage Corporation
Commercial Mortgage Pass-Through Certificates
Series 2006-C1

Revised Date: 27-Mar-07
 Payment Date: 12-Jun-06
 Prior Payment: 10-May-06
 Next Payment: 10-Jul-06
 Record Date: 31-May-06

ABN AMRO Acct: 723501.1
Mortgage Loan Characteristics

Distribution of Property Types

Property Types	# of Loans	Scheduled Balance	% of Balance	WAMM	WAC	PFY DSCR
Office	12	399,710,226	24.87%	106	4.96%	0.00
Multifamily	22	315,285,899	19.62%	109	5.56%	0.00
Retail	37	277,662,427	17.27%	115	5.55%	0.00
Self Storage	44	222,605,207	13.85%	113	5.55%	0.00
Other	1	149,250,000	9.29%	114	5.24%	0.00
Lodging	10	107,730,169	6.70%	109	5.51%	0.00
Manufactured Housing	13	67,548,949	4.20%	107	5.49%	0.00
Industrial	4	47,572,876	2.96%	113	5.42%	0.00
Mixed Use	2	19,971,168	1.24%	95	5.87%	0.00
	145	1,607,336,921	100.00%			

Distribution of Loan Seasoning

Number of Months	# of Loans	Scheduled Balance	% of Balance	WAMM	WAC	PFY DSCR
0 to 12	145	1,607,336,921	100.00%	110	5.37%	0.00
13 to 24	0	0	0.00%	0	0.00%	0.00
25 to 36	0	0	0.00%	0	0.00%	0.00
37 to 48	0	0	0.00%	0	0.00%	0.00
49 to 60	0	0	0.00%	0	0.00%	0.00
61 to 72	0	0	0.00%	0	0.00%	0.00
73 to 84	0	0	0.00%	0	0.00%	0.00
85 to 96	0	0	0.00%	0	0.00%	0.00
97 to 108	0	0	0.00%	0	0.00%	0.00
109 to 120	0	0	0.00%	0	0.00%	0.00
121 or More	0	0	0.00%	0	0.00%	0.00
	145	1,607,336,921	100.00%			

Distribution of Amortization Type

Amortization Type	# of Loans	Scheduled Balance	% of Balance	WAMM	WAC	PFY DSCR
Amortizing Balloon	59	477,982,155	29.74%	112	5.46%	0.00
IO Maturity Balloon	14	401,216,867	24.96%	107	4.95%	0.00
IO/Amortizing/Balloon	72	728,137,899	45.30%	110	5.55%	0.00
	145	1,607,336,921	100.00%			

Distribution of Year Loans Maturing

Year	# of Loans	Scheduled Balance	% of Balance	WAMM	WAC	PFY DSCR
2006	0	0	0.00%	0	0.00%	0.00
2007	0	0	0.00%	0	0.00%	0.00
2008	0	0	0.00%	0	0.00%	0.00
2009	0	0	0.00%	0	0.00%	0.00
2010	2	46,709,938	2.91%	52	5.42%	0.00
2011	5	55,241,915	3.44%	55	5.51%	0.00
2012	0	0	0.00%	0	0.00%	0.00
2013	4	24,863,663	1.55%	80	5.71%	0.00
2014	1	9,750,000	0.61%	93	5.26%	0.00
2015	41	594,510,572	36.99%	113	5.04%	0.00
2016	91	873,278,815	54.33%	116	5.57%	0.00
2017 & Greater	1	2,982,019	0.19%	174	5.77%	0.00
	145	1,607,336,921	100.00%			

GE Commercial Mortgage Corporation
Commercial Mortgage Pass-Through Certificates
Series 2006-C1

Revised Date: 27-Mar-07
 Payment Date: 12-Jun-06
 Prior Payment: 10-May-06
 Next Payment: 10-Jul-06
 Record Date: 31-May-06

ABN AMRO Acct: 723501.1
Mortgage Loan Characteristics
Loan Group 1

Distribution of Principal Balances

Current Scheduled Balance	# of Loans	Scheduled Balance	% of Balance	Weighted Average		
				Term	Coupon	PFY DSCR
0 to 5,000,000	57	201,340,543	15.42%	114	5.55%	0.00
5,000,000 to 10,000,000	36	253,156,258	19.39%	109	5.59%	0.00
10,000,000 to 15,000,000	12	143,758,319	11.01%	116	5.57%	0.00
15,000,000 to 20,000,000	5	90,105,049	6.90%	116	5.52%	0.00
20,000,000 to 25,000,000	3	70,725,000	5.42%	114	5.44%	0.00
25,000,000 to 30,000,000	2	57,120,000	4.38%	116	5.45%	0.00
30,000,000 to 35,000,000	0	0	0.00%	0	0.00%	0.00
35,000,000 to 45,000,000	0	0	0.00%	0	0.00%	0.00
45,000,000 to 55,000,000	3	149,999,999	11.49%	96	5.26%	0.00
55,000,000 & Above	2	339,250,000	25.99%	113	4.82%	0.00
120 1,305,455,169 100.00%						

Average Schedule Balance 10,878,793
 Maximum Schedule Balance 190,000,000
 Minimum Schedule Balance 1,390,328

Distribution of Remaining Term (Fully Amortizing)

Fully Amortizing Mortgage Loans	# of Loans	Scheduled Balance	% of Balance	Weighted Average		
				Term	Coupon	PFY DSCR
0 to 60	0	0	0.00%	0	0.00%	0.00
61 to 120	0	0	0.00%	0	0.00%	0.00
121 to 180	0	0	0.00%	0	0.00%	0.00
181 to 240	0	0	0.00%	0	0.00%	0.00
241 & Above	0	0	0.00%	0	0.00%	0.00
0 0 0.00%						

Distribution of Mortgage Interest Rates

Current Mortgage Interest Rate	# of Loans	Scheduled Balance	% of Balance	Weighted Average		
				Term	Coupon	PFY DSCR
0.000% to 4.999%	1	190,000,000	14.55%	112	4.49%	0.00
5.000% to 5.399%	28	437,640,233	33.52%	114	5.22%	0.00
5.400% to 5.799%	79	617,101,966	47.27%	110	5.60%	0.00
5.800% to 5.999%	10	49,887,835	3.82%	104	5.86%	0.00
6.000% & Above	2	10,825,135	0.83%	76	6.10%	0.00
120 1,305,455,169 100.00%						

Minimum Mortgage Interest Rate 4.495%
 Maximum Mortgage Interest Rate 6.110%

Distribution of Remaining Term (Balloon)

Balloon Mortgage Loans	# of Loans	Scheduled Balance	% of Balance	Weighted Average		
				Term	Coupon	PFY DSCR
0 to 12	0	0	0.00%	0	0.00%	0.00
13 to 24	0	0	0.00%	0	0.00%	0.00
25 to 36	0	0	0.00%	0	0.00%	0.00
37 to 60	4	62,927,915	4.82%	53	5.56%	0.00
61 to 120	115	1,239,545,236	94.95%	114	5.31%	0.00
121 to 180	1	2,982,019	0.23%	174	5.77%	0.00
181 to 240	0	0	0.00%	0	0.00%	0.00
241 & Above	0	0	0.00%	0	0.00%	0.00
120 1,305,455,169 100.00%						

Minimum Remaining Term 52
 Maximum Remaining Term 174

GE Commercial Mortgage Corporation
Commercial Mortgage Pass-Through Certificates
Series 2006-C1

Revised Date: 27-Mar-07
Payment Date: 12-Jun-06
Prior Payment: 10-May-06
Next Payment: 10-Jul-06
Record Date: 31-May-06

ABN AMRO Acct: 723501.1
Mortgage Loan Characteristics
Loan Group 1

Distribution of DSCR (PFY)

Debt Service Coverage Ratio	# of Loans	Scheduled Balance	% of Balance	WAMM	WAC	PFY DSCR
Less than zero	0	0	0.00%	0	0.00%	0.00
0.001 1.190	0	0	0.00%	0	0.00%	0.00
1.200 1.240	0	0	0.00%	0	0.00%	0.00
1.250 1.290	0	0	0.00%	0	0.00%	0.00
1.300 1.390	0	0	0.00%	0	0.00%	0.00
1.400 1.440	0	0	0.00%	0	0.00%	0.00
1.450 1.490	0	0	0.00%	0	0.00%	0.00
1.500 1.540	0	0	0.00%	0	0.00%	0.00
1.550 1.590	0	0	0.00%	0	0.00%	0.00
1.600 1.640	0	0	0.00%	0	0.00%	0.00
1.650 1.690	0	0	0.00%	0	0.00%	0.00
1.700 & Above	0	0	0.00%	0	0.00%	0.00
Unknown	120	1,305,455,169	100.00%	111	5.32%	0.00
	120	1,305,455,169	100.00%			

Maximum DSCR 0.000

Minimum DSCR 0.000

Distribution of DSCR (Cutoff)

Debt Service Coverage Ratio	# of Loans	Scheduled Balance	% of Balance	WAMM	WAC	PFY DSCR
Less than zero	0	0	0.00%	0	0.00%	0.00
0.001 1.190	1	12,000,000	0.92%	117	5.68%	0.00
1.200 1.240	24	214,330,143	16.42%	113	5.66%	0.00
1.250 1.290	22	200,440,007	15.35%	114	5.36%	0.00
1.300 1.390	22	161,843,781	12.40%	113	5.55%	0.00
1.400 1.440	4	29,895,797	2.29%	112	5.66%	0.00
1.450 1.490	11	77,212,358	5.91%	115	5.60%	0.00
1.500 1.540	4	25,581,746	1.96%	102	5.52%	0.00
1.550 1.590	7	82,166,147	6.29%	115	5.31%	0.00
1.600 1.640	1	5,994,136	0.46%	114	5.44%	0.00
1.650 1.690	1	3,200,000	0.25%	115	5.54%	0.00
1.700 & Above	23	492,791,053	37.75%	107	5.01%	0.00
	120	1,305,455,169	100.00%			

Maximum DSCR 4.250

Minimum DSCR 1.190

Geographic Distribution

Geographic Location	# of Loans	Scheduled Balance	% of Balance	WAMM	WAC	PFY DSCR
New York	6	247,202,297	18.94%	113	4.77%	0.00
California	26	167,587,924	12.84%	113	5.51%	0.00
Multiple States	1	149,250,000	11.43%	114	5.24%	0.00
Florida	14	104,869,745	8.03%	114	5.47%	0.00
Colorado	8	96,144,592	7.36%	80	5.42%	0.00
Georgia	12	91,798,854	7.03%	113	5.54%	0.00
Virginia	4	87,853,411	6.73%	115	5.26%	0.00
New Jersey	3	70,179,999	5.38%	114	5.23%	0.00
Texas	9	63,432,544	4.86%	113	5.64%	0.00
South Carolina	4	34,750,000	2.66%	106	5.61%	0.00
Maryland	6	32,092,943	2.46%	113	5.57%	0.00
Hawaii	2	17,473,400	1.34%	116	5.70%	0.00
North Carolina	3	15,744,136	1.21%	115	5.67%	0.00
Ohio	2	15,500,000	1.19%	116	5.64%	0.00
Kentucky	2	14,457,031	1.11%	115	5.54%	0.00
Pennsylvania	2	13,968,455	1.07%	116	5.64%	0.00
New Mexico	1	12,200,000	0.93%	117	5.73%	0.00
Nevada	2	11,747,222	0.90%	116	5.72%	0.00
Oregon	2	10,370,396	0.79%	82	5.65%	0.00
Indiana	1	9,680,000	0.74%	114	5.32%	0.00
Washington	3	9,053,590	0.69%	115	5.54%	0.00
Iowa	1	8,051,000	0.62%	115	5.66%	0.00
Arkansas	3	7,589,000	0.58%	115	5.68%	0.00
Illinois	1	7,254,128	0.56%	115	5.67%	0.00
Tennessee	1	4,000,000	0.31%	115	5.70%	0.00
Michigan	1	3,204,500	0.25%	113	5.40%	0.00
	120	1,305,455,169	100.00%			

GE Commercial Mortgage Corporation
Commercial Mortgage Pass-Through Certificates
Series 2006-C1

Revised Date: 27-Mar-07
 Payment Date: 12-Jun-06
 Prior Payment: 10-May-06
 Next Payment: 10-Jul-06
 Record Date: 31-May-06

ABN AMRO Acct: 723501.1
Mortgage Loan Characteristics
Loan Group 1

Distribution of Property Types

Property Types	# of Loans	Scheduled Balance	% of Balance	WAMM	WAC	PFY DSCR
Office	12	399,710,226	30.62%	106	4.96%	0.00
Retail	37	277,662,427	21.27%	115	5.55%	0.00
Self Storage	44	222,605,207	17.05%	113	5.55%	0.00
Other	1	149,250,000	11.43%	114	5.24%	0.00
Lodging	10	107,730,169	8.25%	109	5.51%	0.00
Manufactured Housing	8	50,815,161	3.89%	108	5.52%	0.00
Industrial	4	47,572,876	3.64%	113	5.42%	0.00
Multifamily	2	30,137,935	2.31%	115	5.37%	0.00
Mixed Use	2	19,971,168	1.53%	95	5.87%	0.00
	120	1,305,455,169	100.00%			

Distribution of Loan Seasoning

Number of Months	# of Loans	Scheduled Balance	% of Balance	WAMM	WAC	PFY DSCR
0 to 12	120	1,305,455,169	100.00%	111	5.32%	0.00
13 to 24	0	0	0.00%	0	0.00%	0.00
25 to 36	0	0	0.00%	0	0.00%	0.00
37 to 48	0	0	0.00%	0	0.00%	0.00
49 to 60	0	0	0.00%	0	0.00%	0.00
61 to 72	0	0	0.00%	0	0.00%	0.00
73 to 84	0	0	0.00%	0	0.00%	0.00
85 to 96	0	0	0.00%	0	0.00%	0.00
97 to 108	0	0	0.00%	0	0.00%	0.00
109 to 120	0	0	0.00%	0	0.00%	0.00
121 or More	0	0	0.00%	0	0.00%	0.00
	120	1,305,455,169	100.00%			

Distribution of Amortization Type

Amortization Type	# of Loans	Scheduled Balance	% of Balance	WAMM	WAC	PFY DSCR
Amortizing Balloon	53	451,340,270	34.57%	113	5.45%	0.00
IO Maturity Balloon	8	300,942,000	23.05%	112	4.79%	0.00
IO/Amortizing/Balloon	59	553,172,899	42.37%	109	5.51%	0.00
	120	1,305,455,169	100.00%			

Distribution of Year Loans Maturing

Year	# of Loans	Scheduled Balance	% of Balance	WAMM	WAC	PFY DSCR
2006	0	0	0.00%	0	0.00%	0.00
2007	0	0	0.00%	0	0.00%	0.00
2008	0	0	0.00%	0	0.00%	0.00
2009	0	0	0.00%	0	0.00%	0.00
2010	1	45,000,000	3.45%	52	5.42%	0.00
2011	3	17,927,915	1.37%	56	5.90%	0.00
2012	0	0	0.00%	0	0.00%	0.00
2013	3	21,880,000	1.68%	80	5.75%	0.00
2014	1	9,750,000	0.75%	93	5.26%	0.00
2015	37	572,935,385	43.89%	113	5.02%	0.00
2016	74	634,979,850	48.64%	116	5.56%	0.00
2017 & Greater	1	2,982,019	0.23%	174	5.77%	0.00
	120	1,305,455,169	100.00%			

GE Commercial Mortgage Corporation
Commercial Mortgage Pass-Through Certificates
Series 2006-C1

Revised Date: 27-Mar-07
 Payment Date: 12-Jun-06
 Prior Payment: 10-May-06
 Next Payment: 10-Jul-06
 Record Date: 31-May-06

ABN AMRO Acct: 723501.1
Mortgage Loan Characteristics
Loan Group 2

Distribution of Principal Balances

Current Scheduled Balance	# of Loans	Scheduled Balance	% of Balance	Weighted Average		
				Term	Coupon	PFY DSCR
0 to 5,000,000	6	18,410,025	6.10%	102	5.42%	0.00
5,000,000 to 10,000,000	9	64,488,098	21.36%	109	5.57%	0.00
10,000,000 to 15,000,000	4	49,128,950	16.27%	115	5.47%	0.00
15,000,000 to 20,000,000	1	15,000,000	4.97%	116	5.65%	0.00
20,000,000 to 25,000,000	1	24,240,000	8.03%	117	5.79%	0.00
25,000,000 to 30,000,000	2	58,204,000	19.28%	85	5.50%	0.00
30,000,000 to 35,000,000	1	30,320,000	10.04%	117	5.79%	0.00
35,000,000 to 45,000,000	1	42,090,680	13.94%	115	5.50%	0.00
45,000,000 to 55,000,000	0	0	0.00%	0	0.00%	0.00
55,000,000 & Above	0	0	0.00%	0	0.00%	0.00
25 301,881,753 100.00%						

Average Schedule Balance 12,075,270
 Maximum Schedule Balance 42,090,680
 Minimum Schedule Balance 1,709,938

Distribution of Remaining Term (Fully Amortizing)

Fully Amortizing Mortgage Loans	# of Loans	Scheduled Balance	% of Balance	Weighted Average		
				Term	Coupon	PFY DSCR
0 to 60	0	0	0.00%	0	0.00%	0.00
61 to 120	0	0	0.00%	0	0.00%	0.00
121 to 180	0	0	0.00%	0	0.00%	0.00
181 to 240	0	0	0.00%	0	0.00%	0.00
241 & Above	0	0	0.00%	0	0.00%	0.00
0 0 0.00%						

Distribution of Mortgage Interest Rates

Current Mortgage Interest Rate	# of Loans	Scheduled Balance	% of Balance	Weighted Average		
				Term	Coupon	PFY DSCR
0.000% to 4.999%	0	0	0.00%	0	0.00%	0.00
5.000% to 5.399%	7	64,870,433	21.49%	86	5.30%	0.00
5.400% to 5.799%	17	229,731,320	76.10%	113	5.63%	0.00
5.800% to 5.999%	1	7,280,000	2.41%	116	5.88%	0.00
6.000% & Above	0	0	0.00%	0	0.00%	0.00
25 301,881,753 100.00%						

Minimum Mortgage Interest Rate 5.220%
 Maximum Mortgage Interest Rate 5.880%

Distribution of Remaining Term (Balloon)

Balloon Mortgage Loans	# of Loans	Scheduled Balance	% of Balance	Weighted Average		
				Term	Coupon	PFY DSCR
0 to 12	0	0	0.00%	0	0.00%	0.00
13 to 24	0	0	0.00%	0	0.00%	0.00
25 to 36	0	0	0.00%	0	0.00%	0.00
37 to 60	3	39,023,938	12.93%	55	5.33%	0.00
61 to 120	22	262,857,814	87.07%	115	5.60%	0.00
121 to 180	0	0	0.00%	0	0.00%	0.00
181 to 240	0	0	0.00%	0	0.00%	0.00
241 & Above	0	0	0.00%	0	0.00%	0.00
25 301,881,753 100.00%						

Minimum Remaining Term 52
 Maximum Remaining Term 117

GE Commercial Mortgage Corporation
Commercial Mortgage Pass-Through Certificates
Series 2006-C1

Revised Date: 27-Mar-07
Payment Date: 12-Jun-06
Prior Payment: 10-May-06
Next Payment: 10-Jul-06
Record Date: 31-May-06

ABN AMRO Acct: 723501.1
Mortgage Loan Characteristics
Loan Group 2

Distribution of DSCR (PFY)

Debt Service Coverage Ratio	# of Loans	Scheduled Balance	% of Balance	WAMM	WAC	PFY DSCR
Less than zero	0	0	0.00%	0	0.00%	0.00
0.001 1.190	0	0	0.00%	0	0.00%	0.00
1.200 1.240	0	0	0.00%	0	0.00%	0.00
1.250 1.290	0	0	0.00%	0	0.00%	0.00
1.300 1.390	0	0	0.00%	0	0.00%	0.00
1.400 1.440	0	0	0.00%	0	0.00%	0.00
1.450 1.490	0	0	0.00%	0	0.00%	0.00
1.500 1.540	0	0	0.00%	0	0.00%	0.00
1.550 1.590	0	0	0.00%	0	0.00%	0.00
1.600 1.640	0	0	0.00%	0	0.00%	0.00
1.650 1.690	0	0	0.00%	0	0.00%	0.00
1.700 & Above	0	0	0.00%	0	0.00%	0.00
Unknown	25	301,881,753	100.00%	108	5.56%	0.00
	25	301,881,753	100.00%			

Maximum DSCR 0.000

Minimum DSCR 0.000

Distribution of DSCR (Cutoff)

Debt Service Coverage Ratio	# of Loans	Scheduled Balance	% of Balance	WAMM	WAC	PFY DSCR
Less than zero	0	0	0.00%	0	0.00%	0.00
0.001 1.190	0	0	0.00%	0	0.00%	0.00
1.200 1.240	6	55,001,908	18.22%	115	5.52%	0.00
1.250 1.290	7	118,351,307	39.20%	113	5.73%	0.00
1.300 1.390	3	17,789,938	5.89%	110	5.68%	0.00
1.400 1.440	1	8,354,882	2.77%	115	5.50%	0.00
1.450 1.490	0	0	0.00%	0	0.00%	0.00
1.500 1.540	0	0	0.00%	0	0.00%	0.00
1.550 1.590	0	0	0.00%	0	0.00%	0.00
1.600 1.640	0	0	0.00%	0	0.00%	0.00
1.650 1.690	2	53,819,630	17.83%	115	5.47%	0.00
1.700 & Above	6	48,564,087	16.09%	76	5.29%	0.00
	25	301,881,753	100.00%			

Maximum DSCR 2.340

Minimum DSCR 1.200

Geographic Distribution

Geographic Location	# of Loans	Scheduled Balance	% of Balance	WAMM	WAC	PFY DSCR
Tennessee	3	69,560,000	23.04%	117	5.76%	0.00
California	2	45,074,343	14.93%	113	5.50%	0.00
North Carolina	3	43,331,237	14.35%	117	5.68%	0.00
Florida	2	37,189,000	12.32%	67	5.25%	0.00
South Carolina	2	26,500,000	8.78%	115	5.50%	0.00
Georgia	2	15,131,791	5.01%	115	5.53%	0.00
Washington	2	13,500,000	4.47%	116	5.53%	0.00
Texas	2	12,210,000	4.04%	78	5.62%	0.00
Oklahoma	1	11,728,950	3.89%	117	5.36%	0.00
Missouri	1	8,800,000	2.92%	116	5.59%	0.00
New York	1	7,280,000	2.41%	116	5.88%	0.00
New Jersey	1	5,101,307	1.69%	117	5.39%	0.00
Illinois	1	3,050,000	1.01%	113	5.49%	0.00
Arizona	1	1,715,186	0.57%	113	5.53%	0.00
Oregon	1	1,709,938	0.57%	52	5.33%	0.00
	25	301,881,753	100.00%			

ABN AMRO Acct: 723501.1
Mortgage Loan Characteristics
Loan Group 2

Distribution of Property Types

[illegible]

Distribution of Loan Seasoning

Number of Months			# of Loans	Scheduled Balance	% of Balance	WAMM	WAC	PFY DSCR
0	to	12	25	301,881,753	100.00%	108	5.56%	0.00
13	to	24	0	0	0.00%	0	0.00%	0.00
25	to	36	0	0	0.00%	0	0.00%	0.00
37	to	48	0	0	0.00%	0	0.00%	0.00
49	to	60	0	0	0.00%	0	0.00%	0.00
61	to	72	0	0	0.00%	0	0.00%	0.00
73	to	84	0	0	0.00%	0	0.00%	0.00
85	to	96	0	0	0.00%	0	0.00%	0.00
97	to	108	0	0	0.00%	0	0.00%	0.00
109	to	120	0	0	0.00%	0	0.00%	0.00
121	or	More	0	0	0.00%	0	0.00%	0.00
			25	301,881,753	100.00%			

Distribution of Amortization Type

[illegible]

Distribution of Year Loans Maturing

Year	# of Loans	Scheduled Balance	% of Balance	WAMM	WAC	PFY DSCR
2006	0	0	0.00%	0	0.00%	0.00
2007	0	0	0.00%	0	0.00%	0.00
2008	0	0	0.00%	0	0.00%	0.00
2009	0	0	0.00%	0	0.00%	0.00
2010	1	1,709,938	0.57%	52	5.33%	0.00
2011	2	37,314,000	12.36%	55	5.33%	0.00
2012	0	0	0.00%	0	0.00%	0.00
2013	1	2,983,663	0.99%	79	5.43%	0.00
2014	0	0	0.00%	0	0.00%	0.00
2015	4	21,575,186	7.15%	114	5.46%	0.00
2016	17	238,298,965	78.94%	116	5.61%	0.00
2017 & Greater	0	0	0.00%	0	0.00%	0.00
	25	301,881,753	100.00%			

**GE Commercial Mortgage Corporation
Commercial Mortgage Pass-Through Certificates
Series 2006-C1**

Revised Date: 27-Mar-07
Payment Date: 12-Jun-06
Prior Payment: 10-May-06
Next Payment: 10-Jul-06
Record Date: 31-May-06

ABN AMRO Acct: 723501.1

Loan Level Detail

Disclosure Control #	Group	Property Type	Maturity Date	PFY DSCR	Operating Statement Date	Geo. Location	Ending Principal Balance	Note Rate	Scheduled P&I	Prepayment Amount	Prepayment Date	Loan Status Code (1)
1	GECM6C1A	Office	1-Oct-15	0.00		NY	190,000,000	4.49%	735,405			
2	GECM6C1A	Other	1-Dec-15	0.00		XX	149,250,000	5.24%	798,452			
3	GECM6C1B	Multifamily	1-Mar-16	0.00		TN	30,320,000	5.79%	151,170			
4	GECM6C1B	Multifamily	1-Mar-16	0.00		NC	28,290,000	5.80%	141,195			
5	GECM6C1B	Multifamily	1-Mar-16	0.00		TN	24,240,000	5.79%	120,857			
6	GECM6C1A	Office	1-Dec-15	0.00		NJ	54,999,999	5.17%	244,857			
7	GECM6C1A	Office	1-Jan-16	0.00		VA	50,000,000	5.22%	224,750			
8	GECM6C1A	Office	1-Oct-10	0.00		CO	45,000,000	5.42%	210,025			
9	GECM6C1B	Multifamily	1-Jan-16	0.00		CA	42,090,680	5.50%	199,346			
11	GECM6C1B	Multifamily	1-Jan-11	0.00		FL	29,914,000	5.22%	134,463			
12	GECM6C1A	Retail	1-Feb-16	0.00		GA	29,120,000	5.59%	140,172			
13	GECM6C1A	Lodging	1-Jan-16	0.00		VA	28,000,000	5.30%	127,789			
14	GECM6C1A	Industrial	1-Feb-16	0.00		TX	24,500,000	5.58%	117,701			
15	GECM6C1A	Retail	1-Jan-16	0.00		CA	24,225,000	5.57%	116,193			
16	GECM6C1A	Retail	1-Aug-15	0.00		CO	22,000,000	5.13%	97,185			
17	GECM6C1A	Multifamily	1-Jan-16	0.00		CA	19,887,935	5.28%	110,862			
18	GECM6C1A	Lodging	1-Mar-16	0.00		NY	18,446,801	5.68%	107,081			A
19	GECM6C1A	Retail	1-Jan-16	0.00		GA	17,906,143	5.65%	103,902			
20	GECM6C1A	Self Storage	1-Feb-16	0.00		FL	17,685,000	5.44%	82,905			
21	GECM6C1A	Retail	1-Feb-16	0.00		CA	16,179,170	5.57%	92,930			
22	GECM6C1B	Multifamily	1-Feb-16	0.00		TN	15,000,000	5.65%	72,953			
23	GECM6C1B	Multifamily	1-Jan-16	0.00		SC	14,500,000	5.53%	69,048			
24	GECM6C1A	Office	1-Jan-16	0.00		FL	14,200,000	5.77%	70,554			
* NOI and DSCR, if available and reportable under the terms of the trust agreement, are based on information obtained from the related borrower, and no other party to the agreement shall be held liable for the accuracy or methodology used to determine such figures.												
(1) Legend: A. In Grace Period 1. Delinquent 1 month 3. Delinquent 3+ months 5. Non Performing Matured Balloon 9. REO B. Late Payment but < 1 month delinq 2. Delinquent 2 months 4. Performing Matured Balloon 7. Foreclosure												

GE Commercial Mortgage Corporation
Commercial Mortgage Pass-Through Certificates
Series 2006-C1

Revised Date: 27-Mar-07
Payment Date: 12-Jun-06
Prior Payment: 10-May-06
Next Payment: 10-Jul-06
Record Date: 31-May-06

ABN AMRO Acct: 723501.1

Loan Level Detail

Disclosure Control #	Group	Property Type	Maturity Date	PFY DSCR	Operating Statement Date	Geo. Location	Ending Principal Balance	Note Rate	Scheduled P&I	Prepayment Amount	Prepayment Date	Loan Status Code (1)
25	GECM6C1A	Industrial	1-Jan-16	0.00		FL	13,900,000	5.04%	60,326			A
26	GECM6C1A	Office	1-Jan-16	0.00		TX	13,475,000	5.76%	66,836			
27	GECM6C1A	Mixed Use	1-Mar-16	0.00		OH	12,700,000	5.74%	62,784			
28	GECM6C1A	Self Storage	1-Mar-16	0.00		HI	12,573,400	5.69%	61,606			
29	GECM6C1A	Retail	1-Mar-16	0.00		NM	12,200,000	5.73%	60,165			A
30	GECM6C1B	Multifamily	1-Dec-15	0.00		SC	12,000,000	5.47%	56,523			
31	GECM6C1A	Retail	1-Mar-16	0.00		NY	12,000,000	5.68%	58,693			
32	GECM6C1B	Multifamily	1-Mar-16	0.00		OK	11,728,950	5.36%	54,166			
33	GECM6C1A	Lodging	1-Dec-15	0.00		FL	11,383,905	5.44%	70,148			A
34	GECM6C1A	Office	1-Feb-16	0.00		CA	10,951,014	5.45%	62,112			
35	GECM6C1B	Multifamily	1-Feb-16	0.00		NC	10,900,000	5.49%	51,483			
36	GECM6C1A	Multifamily	1-Feb-16	0.00		NY	10,250,000	5.55%	48,969			
37	GECM6C1A	Lodging	1-Jan-16	0.00		SC	10,125,000	5.56%	48,476			A
38	GECM6C1A	Self Storage	1-Feb-16	0.00		CA	10,000,000	5.43%	46,715			
39	GECM6C1A	Retail	1-Mar-14	0.00		GA	9,750,000	5.26%	44,162			
40	GECM6C1A	Manufactured Housing	1-Dec-15	0.00		IN	9,680,000	5.32%	44,316			
41	GECM6C1A	Lodging	1-Jan-13	0.00		SC	9,000,000	5.69%	44,098			A
42	GECM6C1A	Retail	1-Mar-16	0.00		PA	9,000,000	5.70%	44,175			
43	GECM6C1A	Retail	1-Jan-16	0.00		NY	8,855,496	5.86%	52,562			
44	GECM6C1B	Multifamily	1-Feb-16	0.00		MO	8,800,000	5.59%	42,375			
45	GECM6C1A	Self Storage	1-Feb-13	0.00		FL	8,780,000	5.87%	44,343			
46	GECM6C1A	Lodging	1-Jan-16	0.00		SC	8,525,000	5.56%	40,816			
47	GECM6C1B	Multifamily	1-Mar-16	0.00		WA	8,500,000	5.63%	41,208			
* NOI and DSCR, if available and reportable under the terms of the trust agreement, are based on information obtained from the related borrower, and no other party to the agreement shall be held liable for the accuracy or methodology used to determine such figures.												
(1) Legend:	A. In Grace Period B. Late Payment but < 1 month delinq	1. Delinquent 1 month 2. Delinquent 2 months	3. Delinquent 3+ months 4. Performing Matured Balloon	5. Non Performing Matured Balloon 7. Foreclosure	9. REO							

GE Commercial Mortgage Corporation
Commercial Mortgage Pass-Through Certificates
Series 2006-C1

Revised Date: 27-Mar-07
Payment Date: 12-Jun-06
Prior Payment: 10-May-06
Next Payment: 10-Jul-06
Record Date: 31-May-06

ABN AMRO Acct: 723501.1

Loan Level Detail

Disclosure Control #	Group	Property Type	Maturity Date	PFY DSCR	Operating Statement Date	Geo. Location	Ending Principal Balance	Note Rate	Scheduled P&I	Prepayment Amount	Prepayment Date	Loan Status Code (1)
48	GECM6C1B	Multifamily	1-Jan-16	0.00		GA	8,354,882	5.50%	47,694			
49	GECM6C1A	Self Storage	1-Dec-15	0.00		NJ	8,080,000	5.24%	36,459			
50	GECM6C1A	Manufactured Housing	1-Jan-16	0.00		IA	8,051,000	5.66%	39,240			
51	GECM6C1A	Retail	1-Jan-16	0.00		KY	7,957,031	5.50%	45,423			
52	GECM6C1A	Self Storage	1-Jan-16	0.00		Ca	7,927,027	5.72%	46,347			
53	GECM6C1A	Self Storage	1-Dec-15	0.00		CA	7,917,000	5.37%	36,610			
54	GECM6C1A	Manufactured Housing	1-Feb-16	0.00		NY	7,650,000	5.65%	37,219			
55	GECM6C1A	Retail	1-Jan-16	0.00		AR	3,093,000	5.68%	15,128			
56	GECM6C1A	Retail	1-Jan-16	0.00		AR	2,784,000	5.68%	13,617			
57	GECM6C1A	Retail	1-Jan-16	0.00		AR	1,712,000	5.68%	8,374			
58	GECM6C1B	Multifamily	1-Jan-11	0.00		TX	7,400,000	5.76%	36,698			
59	GECM6C1A	Mixed Use	1-Feb-11	0.00		CO	7,271,168	6.09%	44,181			A
60	GECM6C1B	Multifamily	1-Feb-16	0.00		NY	7,280,000	5.88%	36,861			
61	GECM6C1A	Self Storage	1-Jan-16	0.00		IL	7,254,128	5.67%	42,184			
62	GECM6C1B	Manufactured Housing	1-Jan-16	0.00		FL	7,275,000	5.35%	33,516			
63	GECM6C1A	Retail	1-Mar-16	0.00		SC	7,100,000	5.66%	34,605			
64	GECM6C1A	Manufactured Housing	1-Mar-16	0.00		NJ	7,100,000	5.69%	34,770			
65	GECM6C1A	Retail	1-Mar-16	0.00		CO	7,000,000	5.81%	34,991			
66	GECM6C1B	Multifamily	1-Jan-16	0.00		GA	6,776,908	5.57%	38,983			
67	GECM6C1A	Self Storage	1-Nov-15	0.00		CA	6,750,000	5.33%	30,981			
68	GECM6C1A	Retail	1-Mar-16	0.00		NV	6,750,000	5.71%	33,189			A
69	GECM6C1A	Retail	1-Mar-16	0.00		NC	6,550,000	5.93%	33,469			
70	GECM6C1A	Self Storage	1-Jan-16	0.00		KY	6,500,000	5.60%	31,344			
* NOI and DSCR, if available and reportable under the terms of the trust agreement, are based on information obtained from the related borrower, and no other party to the agreement shall be held liable for the accuracy or methodology used to determine such figures.												
(1) Legend: A. In Grace Period 1. Delinquent 1 month 3. Delinquent 3+ months 5. Non Performing Matured Balloon 9. REO B. Late Payment but < 1 month delinq 2. Delinquent 2 months 4. Performing Matured Balloon 7. Foreclosure												

GE Commercial Mortgage Corporation
Commercial Mortgage Pass-Through Certificates
Series 2006-C1

Revised Date: 27-Mar-07
Payment Date: 12-Jun-06
Prior Payment: 10-May-06
Next Payment: 10-Jul-06
Record Date: 31-May-06

ABN AMRO Acct: 723501.1

Loan Level Detail

Disclosure Control #	Group	Property Type	Maturity Date	PFY DSCR	Operating Statement Date	Geo. Location	Ending Principal Balance	Note Rate	Scheduled P&I	Prepayment Amount	Prepayment Date	Loan Status Code (1)
71	GECM6C1A	Retail	1-Feb-16	0.00		FL	6,300,000	5.67%	30,760			
72	GECM6C1A	Self Storage	1-Dec-15	0.00		MD	6,200,000	5.40%	28,830			
73	GECM6C1A	Lodging	1-Dec-15	0.00		NC	5,994,136	5.44%	36,936			
74	GECM6C1A	Self Storage	1-Jan-16	0.00		CA	5,919,037	5.66%	34,383			
75	GECM6C1A	Manufactured Housing	1-Nov-15	0.00		FL	5,900,000	5.24%	26,622			
76	GECM6C1A	Self Storage	1-Oct-15	0.00		MD	5,837,966	5.56%	33,648			
77	GECM6C1A	Lodging	1-Dec-15	0.00		FL	5,824,715	5.44%	35,892			
78	GECM6C1A	Self Storage	1-Oct-15	0.00		MD	5,700,000	5.67%	27,830			
79	GECM6C1A	Manufactured Housing	1-Jan-11	0.00		OR	5,670,396	5.67%	32,975			
80	GECM6C1A	Lodging	1-Dec-15	0.00		GA	5,444,261	5.44%	33,548			
81	GECM6C1A	Retail	1-Jan-16	0.00		MD	5,409,593	5.52%	37,703			
82	GECM6C1A	Office	1-Mar-16	0.00		VA	5,285,000	5.55%	25,258			
83	GECM6C1A	Self Storage	1-Dec-15	0.00		FL	5,150,428	5.24%	31,130			
84	GECM6C1B	Multifamily	1-Mar-16	0.00		NJ	5,101,307	5.39%	28,702			A
85	GECM6C1A	Industrial	1-Jan-16	0.00		MD	5,072,876	5.55%	29,117			
86	GECM6C1A	Self Storage	1-Jan-16	0.00		NV	4,997,222	5.73%	29,249			
87	GECM6C1B	Multifamily	1-Jan-16	0.00		WA	5,000,000	5.36%	23,078			
88	GECM6C1A	Lodging	1-Mar-11	0.00		CA	4,986,350	5.90%	29,657			A
89	GECM6C1A	Office	1-Apr-16	0.00		CA	4,990,247	5.71%	29,052			A
90	GECM6C1A	Self Storage	1-Feb-16	0.00		CA	4,978,470	5.63%	28,799			
91	GECM6C1A	Retail	1-Dec-15	0.00		PA	4,968,455	5.52%	28,452			
92	GECM6C1A	Self Storage	1-Jan-16	0.00		HI	4,900,000	5.73%	24,177			
93	GECM6C1B	Multifamily	1-Nov-15	0.00		TX	4,810,000	5.40%	22,367			
* NOI and DSCR, if available and reportable under the terms of the trust agreement, are based on information obtained from the related borrower, and no other party to the agreement shall be held liable for the accuracy or methodology used to determine such figures.												
(1) Legend: A. In Grace Period 1. Delinquent 1 month 3. Delinquent 3+ months 5. Non Performing Matured Balloon 9. REO B. Late Payment but < 1 month delinq 2. Delinquent 2 months 4. Performing Matured Balloon 7. Foreclosure												

GE Commercial Mortgage Corporation
Commercial Mortgage Pass-Through Certificates
Series 2006-C1

Revised Date: 27-Mar-07
Payment Date: 12-Jun-06
Prior Payment: 10-May-06
Next Payment: 10-Jul-06
Record Date: 31-May-06

ABN AMRO Acct: 723501.1

Loan Level Detail

Disclosure Control #	Group	Property Type	Maturity Date	PFY DSCR	Operating Statement Date	Geo. Location	Ending Principal Balance	Note Rate	Scheduled P&I	Prepayment Amount	Prepayment Date	Loan Status Code (1)
94	GECM6C1A	Office	1-Feb-16	0.00		GA	4,778,901	5.52%	27,314			A
95	GECM6C1A	Self Storage	1-Jan-16	0.00		TX	4,762,500	5.73%	23,491			
96	GECM6C1A	Retail	1-Dec-15	0.00		OR	4,700,000	5.63%	22,786			
97	GECM6C1A	Retail	1-Dec-15	0.00		TX	4,670,044	5.47%	26,598			
98	GECM6C1A	Self Storage	1-Dec-15	0.00		VA	4,568,411	5.10%	24,976			
99	GECM6C1A	Self Storage	1-Jan-16	0.00		CA	4,519,561	5.44%	27,809			
100	GECM6C1A	Self Storage	1-Jan-16	0.00		CO	4,500,000	5.32%	20,615			
101	GECM6C1A	Retail	1-Jan-16	0.00		GA	4,476,489	5.64%	25,947			
102	GECM6C1A	Self Storage	1-Dec-15	0.00		CA	4,300,000	5.14%	19,032			
103	GECM6C1A	Self Storage	1-Feb-16	0.00		FL	4,231,692	5.63%	24,473			
104	GECM6C1A	Retail	1-Jan-16	0.00		GA	4,178,230	5.68%	24,324			
105	GECM6C1B	Multifamily	1-Feb-16	0.00		NC	4,141,237	5.38%	19,185			
106	GECM6C1A	Industrial	1-Mar-13	0.00		TX	4,100,000	5.63%	19,877			
107	GECM6C1A	Office	1-Jan-16	0.00		TN	4,000,000	5.70%	19,633			
108	GECM6C1A	Retail	1-Mar-16	0.00		CA	3,988,072	5.52%	22,749			
109	GECM6C1A	Retail	1-Jan-16	0.00		CA	4,000,000	5.67%	19,520			
110	GECM6C1A	Retail	1-Jan-16	0.00		CA	3,978,642	5.53%	22,787			
111	GECM6C1A	Manufactured Housing	1-Feb-16	0.00		FL	3,963,764	5.68%	27,924			A
112	GECM6C1A	Retail	1-Jan-16	0.00		GA	3,876,957	5.01%	20,960			
113	GECM6C1A	Self Storage	1-Nov-15	0.00		MD	3,872,509	5.78%	22,834			
114	GECM6C1A	Self Storage	1-Dec-15	0.00		WA	3,699,623	5.14%	20,317			
115	GECM6C1A	Self Storage	1-Jan-16	0.00		GA	3,670,942	5.38%	22,457			
116	GECM6C1A	Self Storage	1-Dec-15	0.00		CO	3,600,000	5.25%	16,275			

* NOI and DSCR, if available and reportable under the terms of the trust agreement, are based on information obtained from the related borrower, and no other party to the agreement shall be held liable for the accuracy or methodology used to determine such figures.

(1) Legend: A. In Grace Period 1. Delinquent 1 month 3. Delinquent 3+ months 5. Non Performing Matured Balloon 9. REO
 B. Late Payment but < 1 month delinq 2. Delinquent 2 months 4. Performing Matured Balloon 7. Foreclosure

**GE Commercial Mortgage Corporation
Commercial Mortgage Pass-Through Certificates
Series 2006-C1**

Revised Date: 27-Mar-07
Payment Date: 12-Jun-06
Prior Payment: 10-May-06
Next Payment: 10-Jul-06
Record Date: 31-May-06

ABN AMRO Acct: 723501.1

Loan Level Detail

Disclosure Control #	Group	Property Type	Maturity Date	PFY DSCR	Operating Statement Date	Geo. Location	Ending Principal Balance	Note Rate	Scheduled P&I	Prepayment Amount	Prepayment Date	Loan Status Code (1)
117	GECM6C1A	Self Storage	1-Jan-16	0.00		TX	3,600,000	5.79%	17,949			
118	GECM6C1A	Self Storage	1-Feb-16	0.00		WA	3,553,967	6.11%	21,645			
119	GECM6C1A	Self Storage	1-Dec-15	0.00		CA	3,500,000	5.72%	17,239			
120	GECM6C1A	Retail	1-Jan-16	0.00		GA	3,466,864	5.66%	20,139			
121	GECM6C1A	Retail	1-Dec-15	0.00		CO	3,412,500	5.08%	14,937			
122	GECM6C1A	Self Storage	1-Feb-16	0.00		CO	3,360,924	5.80%	19,803			
123	GECM6C1A	Retail	1-Nov-15	0.00		MI	3,204,500	5.40%	14,901			
124	GECM6C1A	Self Storage	1-Jan-16	0.00		NC	3,200,000	5.54%	15,266			A
125	GECM6C1A	Retail	1-Dec-15	0.00		FL	3,177,894	5.07%	17,315			
126	GECM6C1A	Self Storage	1-Dec-15	0.00		GA	3,100,000	5.80%	15,483			
127	GECM6C1A	Retail	1-Nov-15	0.00		TX	3,100,000	5.11%	13,630			
128	GECM6C1A	Self Storage	1-Jan-16	0.00		CA	3,051,076	5.44%	18,773			
129	GECM6C1B	Manufactured Housing	1-Nov-15	0.00		IL	3,050,000	5.49%	14,419			
130	GECM6C1B	Manufactured Housing	1-Jan-13	0.00		CA	2,983,663	5.43%	16,902			
131	GECM6C1A	Retail	1-Dec-20	0.00		FL	2,982,019	5.77%	17,543			
132	GECM6C1A	Manufactured Housing	1-Dec-15	0.00		OH	2,800,000	5.17%	12,465			
133	GECM6C1A	Self Storage	1-Jan-16	0.00		CA	2,748,449	5.44%	16,911			
134	GECM6C1A	Self Storage	1-Jan-16	0.00		TX	2,675,000	5.91%	13,614			
135	GECM6C1A	Self Storage	1-Jan-16	0.00		TX	2,550,000	5.89%	12,933			
136	GECM6C1A	Self Storage	1-Oct-15	0.00		CA	2,478,216	5.34%	13,945			
137	GECM6C1A	Self Storage	1-Dec-15	0.00		CA	2,450,430	5.79%	15,611			A
138	GECM6C1A	Retail	1-Jan-16	0.00		CA	2,200,000	5.67%	10,736			
139	GECM6C1A	Self Storage	1-Mar-16	0.00		CA	2,193,746	5.73%	12,804			
* NOI and DSCR, if available and reportable under the terms of the trust agreement, are based on information obtained from the related borrower, and no other party to the agreement shall be held liable for the accuracy or methodology used to determine such figures.												
(1) Legend: A. In Grace Period 1. Delinquent 1 month 3. Delinquent 3+ months 5. Non Performing Matured Balloon 9. REO B. Late Payment but < 1 month delinq 2. Delinquent 2 months 4. Performing Matured Balloon 7. Foreclosure												

**GE Commercial Mortgage Corporation
Commercial Mortgage Pass-Through Certificates
Series 2006-C1**

Revised Date: 27-Mar-07
Payment Date: 12-Jun-06
Prior Payment: 10-May-06
Next Payment: 10-Jul-06
Record Date: 31-May-06

ABN AMRO Acct: 723501.1

Loan Level Detail

Disclosure Control #	Group	Property Type	Maturity Date	PFY DSCR	Operating Statement Date	Geo. Location	Ending Principal Balance	Note Rate	Scheduled P&I	Prepayment Amount	Prepayment Date	Loan Status Code (1)
140	GECM6C1A	Office	1-Dec-15	0.00		GA	2,030,065	5.89%	12,099			
141	GECM6C1A	Self Storage	1-Feb-16	0.00		Ca	2,000,000	5.62%	9,679			
142	GECM6C1A	Self Storage	1-Dec-15	0.00		WA	1,800,000	5.22%	8,091			
143	GECM6C1B	Manufactured Housing	1-Nov-15	0.00		AZ	1,715,186	5.53%	9,844			
144	GECM6C1B	Manufactured Housing	1-Oct-10	0.00		OR	1,709,938	5.33%	9,611			
145	GECM6C1A	Self Storage	1-Jan-16	0.00		CA	1,468,485	5.44%	9,036			
146	GECM6C1A	Retail	1-Dec-15	0.00		FL	1,390,328	5.07%	7,576			
							1,607,336,921		7,909,681	0		
* NOI and DSCR, if available and reportable under the terms of the trust agreement, are based on information obtained from the related borrower, and no other party to the agreement shall be held liable for the accuracy or methodology used to determine such figures.												
(1) Legend:	A. In Grace Period	1. Delinquent 1 month	3. Delinquent 3+ months				5. Non Performing Matured Balloon			9. REO		
	B. Late Payment but < 1 month delinq	2. Delinquent 2 months	4. Performing Matured Balloon				7. Foreclosure					

Revised Date:	27-Mar-07
Payment Date:	12-Jun-06
Prior Payment:	10-May-06
Next Payment:	10-Jul-06
Record Date:	31-May-06

ABN AMRO Acct: 723501.1

Disclosure Control#		Appraisal Red. Date	
Scheduled Balance	AR Amount	Current P&I Advance	ASER
Note Rate	Maturity Date	Remaining Term Life	
Property Type	Geographic Location	DSCR	Appraisal Value Date

GE Commercial Mortgage Corporation
Commercial Mortgage Pass-Through Certificates
Series 2006-C1

Revised Date: 27-Mar-07
 Payment Date: 12-Jun-06
 Prior Payment: 10-May-06
 Next Payment: 10-Jul-06
 Record Date: 31-May-06

ABN AMRO Acct: 723501.1
Specially Serviced (Part I) ~ Loan Detail (End of Period)

Disclosure Control #	Servicing Xfer Date	Loan Status Code(1)	Balance		Note Rate	Maturity Date	Remaining		Property Type	Geo. Location	NOI	DSCR	NOI Date
			Schedule	Actual			Life						
											Not Avail	Not Avail	Not Avail

(1) Legend: A. P&I Adv - in Grace Period 1. P&I Adv - delinquent 1 month 3. P&I Adv - delinquent 3+ months 5. Non Performing Mat. Balloon 9. REO
 B. P&I Adv - < one month delinq 2. P&I Adv - delinquent 2 months 4. Mat. Balloon/Assumed P&I 7. Foreclosure

***GE Commercial Mortgage Corporation
Commercial Mortgage Pass-Through Certificates
Series 2006-C1***

Revised Date: 27-Mar-07
 Payment Date: 12-Jun-06
 Prior Payment: 10-May-06
 Next Payment: 10-Jul-06
 Record Date: 31-May-06

ABN AMRO Acct: 723501.1

Specially Serviced Loan Detail (Part II) ~ Servicer Comments (End of Period)

Disclosure Control #	Resolution Strategy	Comments

**GE Commercial Mortgage Corporation
Commercial Mortgage Pass-Through Certificates
Series 2006-C1**

Revised Date: 27-Mar-07
 Payment Date: 12-Jun-06
 Prior Payment: 10-May-06
 Next Payment: 10-Jul-06
 Record Date: 31-May-06

**ABN AMRO Acct: 723501.1
Modified Loan Detail**

Disclosure Control #	Ending Principal Balance	Modification Date	Cutoff Maturity Date	Modified Maturity Date	Modification Description

Modified Loan Detail includes loans whose terms, fees, penalties or payments have been waived or extended.

*GE Commercial Mortgage Corporation
Commercial Mortgage Pass-Through Certificates
Series 2006-C1*

Revised Date: 27-Mar-07
Payment Date: 12-Jun-06
Prior Payment: 10-May-06
Next Payment: 10-Jul-06
Record Date: 31-May-06

***ABN AMRO Acct: 723501.1
Maturity Extension Summary***

Loans which have had their Maturity Dates extended

Number of Loans:	0
Stated Principal Balance outstanding:	0.00
Weighted Average Extension Period:	0

Loans in the process of having their Maturity Dates extended

Number of Loans:	0
Stated Principal Balance outstanding:	0.00
Weighted Average Extension Period:	0

Loans in the process of having their Maturity Dates further extended

Number of Loans:	0
Cutoff Principal Balance:	0.00
Weighted Average Extension Period:	0

Loans paid-off that did experience Maturity Date extensions

Number of Loans:	0
Cutoff Principal Balance:	0.00
Weighted Average Extension Period:	0

Loans paid-off that did not experience Maturity Date extensions

Number of Loans:	0
Cutoff Principal Balance:	0.00

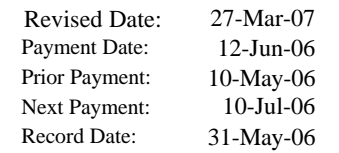
***GE Commercial Mortgage Corporation
Commercial Mortgage Pass-Through Certificates
Series 2006-C1***

Revised Date: 27-Mar-07
 Payment Date: 12-Jun-06
 Prior Payment: 10-May-06
 Next Payment: 10-Jul-06
 Record Date: 31-May-06

ABN AMRO Acct: 723501.1

Realized Loss Detail

Period	Disclosure Control #	Appraisal Date	Appraisal Value	Beginning Scheduled Balance	Gross Proceeds	Gross Proceeds as a % of Sched. Balance	Aggregate Liquidation Expenses *	Net Liquidation Proceeds	Net Proceeds as a % of Sched. Balance	Realized Loss
</										



***GE Commercial Mortgage Corporation
Commercial Mortgage Pass-Through Certificates
Series 2006-C1***

Revised Date: 27-Mar-07
 Payment Date: 12-Jun-06
 Prior Payment: 10-May-06
 Next Payment: 10-Jul-06
 Record Date: 31-May-06

***ABN AMRO Acct: 723501.1
Material Breaches and Material Document Defect Detail***

Disclosure Control #	Ending Principal Balance	Material Breach Date	Material Breach and Material Document Defect Description

*GE Commercial Mortgage Corporation
Commercial Mortgage Pass-Through Certificates
Series 2006-C1*

Revised Date: 27-Mar-07
Payment Date: 12-Jun-06
Prior Payment: 10-May-06
Next Payment: 10-Jul-06
Record Date: 31-May-06

*ABN AMRO Acct: 723501.1
Defeased Loans*

Disclosure
Control #



***GE Commercial Mortgage Corporation
Commercial Mortgage Pass-Through Certificates
Series 2006-C1***

Revised Date: 27-Mar-07
Payment Date: 12-Jun-06
Prior Payment: 10-May-06
Next Payment: 10-Jul-06
Record Date: 31-May-06

***ABN AMRO Acct: 723501.1
Updated NOI information 277 Park Avenue***

Loan Name	NOI	NOI Start Date	NOI End Date	Normalized NOI *	Normalized NOI Start Date	Normalized NOI End Date
277 Park Avenue	\$25,282,037	1/1/2006	3/31/2006	\$23,087,498	1/1/2006	3/31/2006

* As normalized pursuant to Commercial Mortgage Securities Association NOI Adjustment Worksheet