



Ticker: ADKSX

**Small-Cap Equity Management
June 2013**

For Professional Use Only



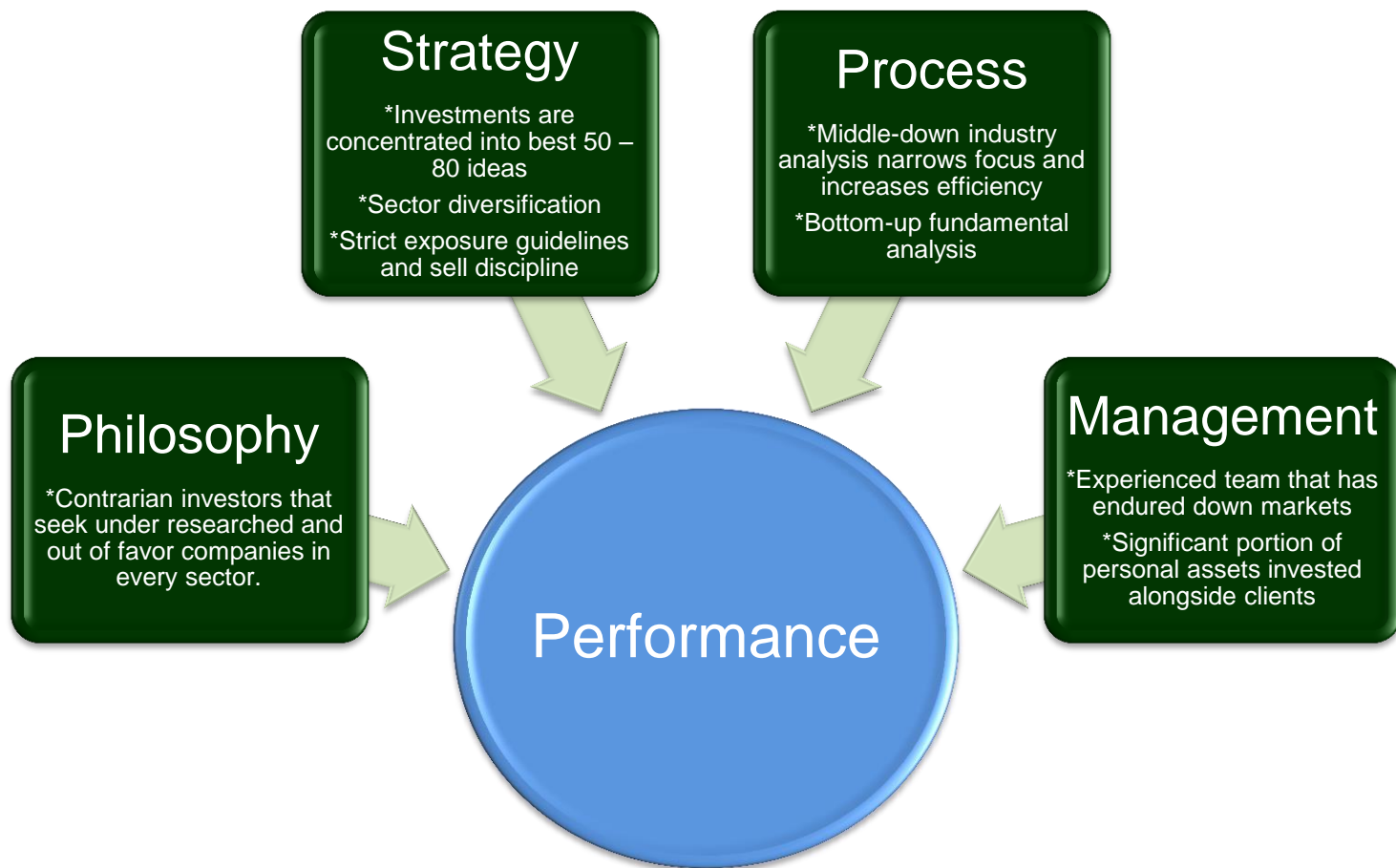
Fund Profile

Adirondack Research & Management is the advisor to the Adirondack Small Cap Fund (ADKSX).

- The firm, which is based in Albany, NY, launched the Fund on April 6, 2005 and has been managed since inception by Matt Reiner and Greg Roeder.
- Adirondack utilizes a contrarian investment philosophy, focusing on “out of favor” securities.
- Business plan continues to focus on the Independent Financial Advisor Channel looking for a no-load fund.
- Firm is committed to reducing the Fund’s expense ratio as assets increase.
- Targeted capacity for the Adirondack Small Cap Fund is \$700MM. Assets under management as of June 30, 2013 were \$134MM.

The Adirondack Small Cap Fund received the 2013 and 2011 Lipper Fund Award for best Small Cap Value Fund for the 3 year period ending 12/31/10 and the 5 year period ending 12/31/12, respectively.

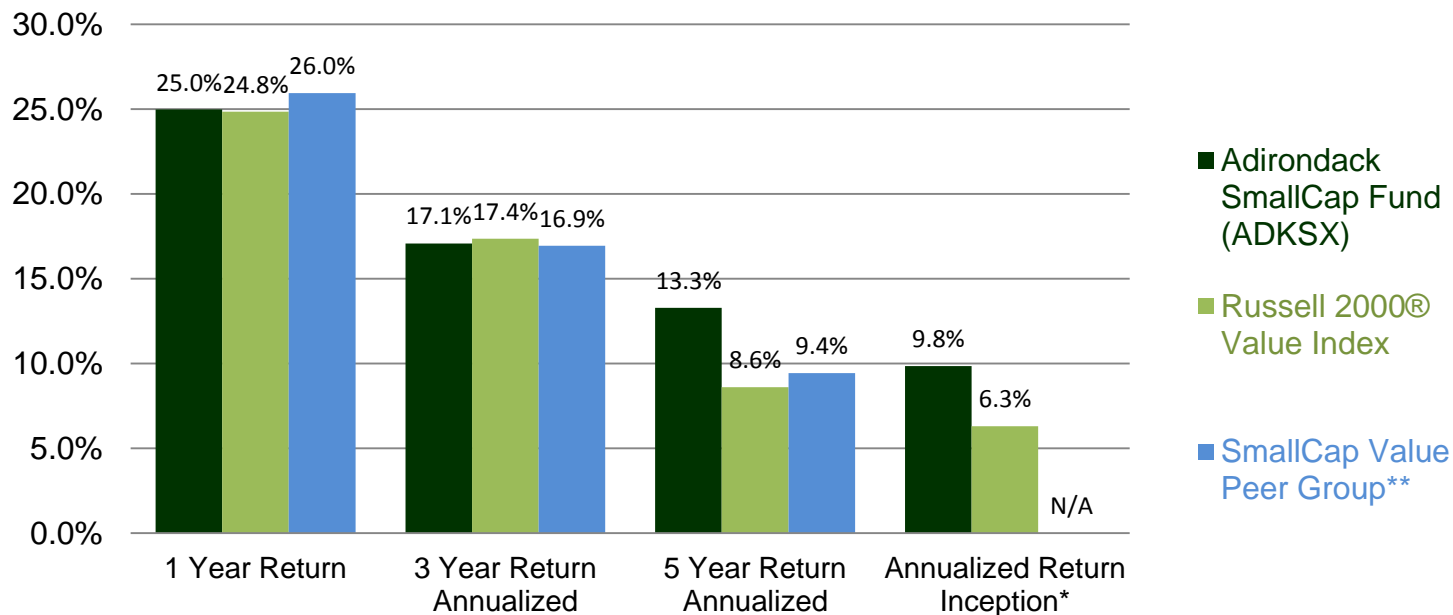
Adirondack Small Cap Fund (ADKSX)



Result: The Adirondack Small Cap Fund outperformed the Russell 2000® Value Index by nearly 470 bps (annualized) for the past 5 years (as of 6/30/13). (Source: Russell.com, company data)

Fund Performance Summary

As of June 30, 2013



*Inception date 4/6/2005

**According to Lipper Research

The Fund commenced operation on April 6, 2005. This data reflects past performance. Total return measures aggregate change. Past performance does not guarantee future results. Investment return and principal value will fluctuate so that shares, when redeemed, may be worth more or less than their original cost. Returns do not reflect the deduction of taxes that a shareholder would pay on distributions or redemptions.

Adirondack Investment Philosophy

Adirondack incorporates independent thinking, patience and strict value criteria to choose companies as investments in the Fund. Adirondack allocates capital to those companies that have the best chances of regaining investor support over a three to five year horizon.

Guiding principles of Adirondack's investment choices:

➤ **Companies that are out of favor**

- Little or no research coverage
- Turnaround situation
- Industry in transition, competition is exiting

➤ **Companies with solid financials**

- Improving cash flow
- Strengthening of balance sheet
- Self-funded which eliminates need to raise capital in the short term

➤ **Companies with motivated management**

- Clear and measurable plans to return to optimal operating performance
- Sensible buybacks and/or debt reduction
- Smart acquisitions
- Insider buying

Adirondack Investment Strategy

Adirondack uses a ‘middle-down’ research approach which identifies attractive industries for investment, eventually paring down to the companies in those industries that make attractive additions to the Fund.

➤ **Conviction**

- Investments are concentrated into best 50 to 80 ideas
- Long-term perspective should minimize annual turnover

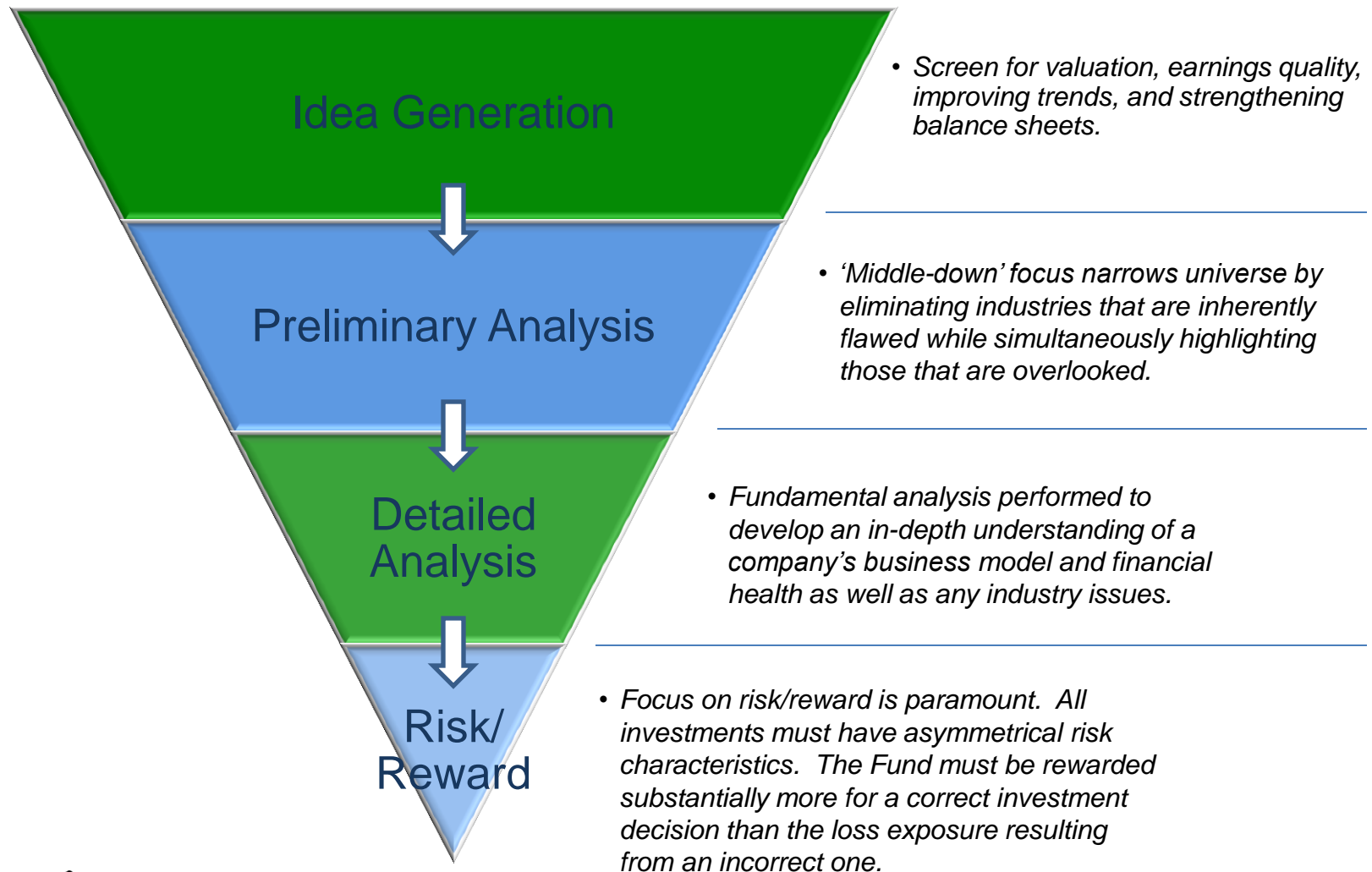
➤ **Analyze industries to narrow focus**

- To avoid those with structural problems
- To sidestep “the crowded trade”
- To identify industries in transition

➤ **Exposure guidelines and sell discipline**

- Reduces volatility
- Helps reinforce the risk management culture of the firm
- Review all sectors for value with the notion that the best additions to the portfolio often have little correlation with existing holdings

Process Overview – ‘Middle-Down, Bottom-Up’



Adirondack Management Team

Matthew P. Reiner, CFA - Co-Portfolio Manager/Principal

- Joined Adirondack in February 2005.
- 19 years Financial Services Industry experience. Includes 16 years in Investment Management (Adirondack, Paradigm Capital), 3 years in Equity Research (CL King & Associates).
- Graduate of University at Albany (1993, MBA) and SUNY Plattsburgh (1987, BS).
- Holder of the Chartered Financial Analyst (CFA®) designation since 1999.

Gregory A. Roeder, CFA - Co-Portfolio Manager/Principal

- Founded Adirondack in 2004.
- 27 years Financial Services Industry experience. Includes 13 years in Investment Management (Adirondack, Eddy & Wakefield), 3 years in Equity Research (CL King & Associates), and 10 years in Banking (KeyCorp).
- Graduate of Hofstra University (1994, MBA) and SUNY Plattsburgh (1985, BA).
- Holder of the Chartered Financial Analyst (CFA®) designation since 2002.

Steve Gonick - Chief Marketing Officer/Principal

- Joined Adirondack in July 2009.
- 25 years of Marketing experience with numerous Fortune 500 companies including US West, Bristol-Myers Squibb, and Johnson & Johnson.
- Graduate of Ithaca College (1985, BS).

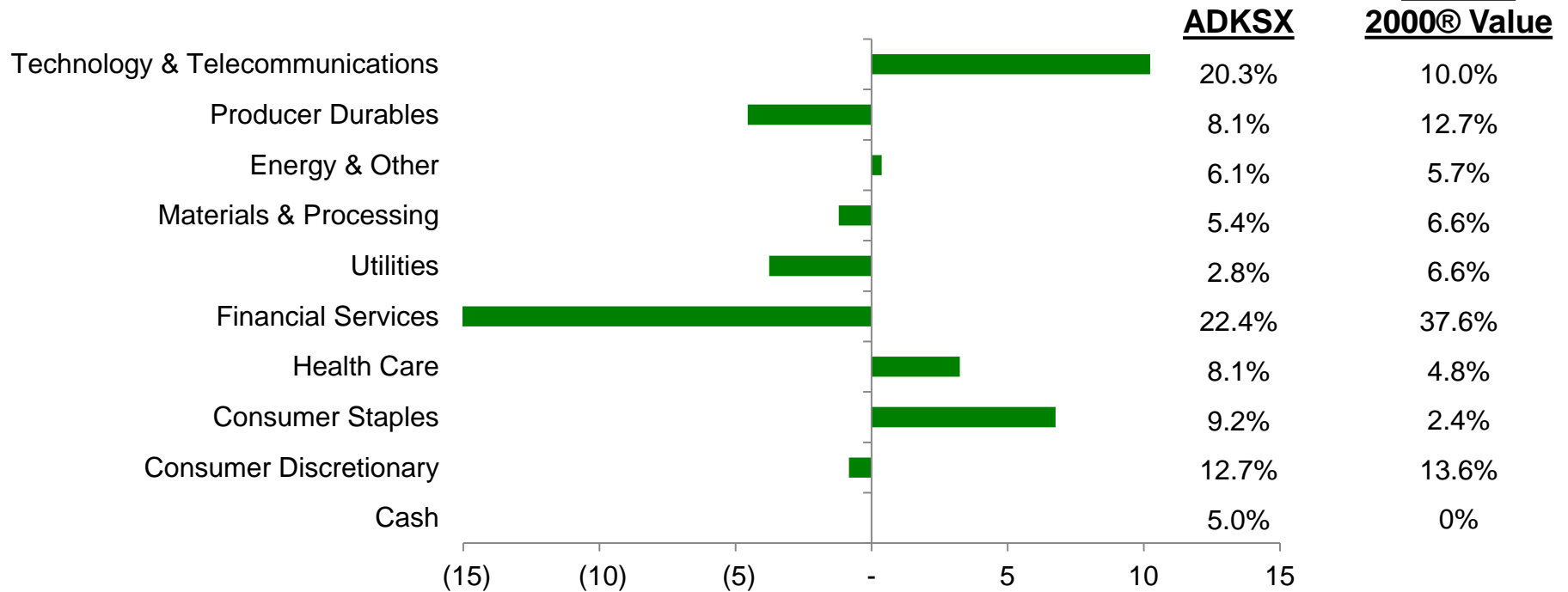
Fund Profile

Portfolio Statistics	Adirondack Small Cap	Russell 2000® Value Index
Price/Earnings (FY1)	14.6	15.4
Price/Book	1.16	1.46
Median Market Cap	\$674MM	\$531MM
Weighted Avg. Market Cap	\$1.3B	\$1.38B
R ² to Russell 2000 Value (daily)	0.86	1.00
Standard Deviation (% year)	8.2%	8.3%
Sharpe Ratio (5 year)	0.58	0.41
Number of Holdings	76	1392

As of 06/30/2013

Fund Profile: Sector Weightings – June 30, 2013

(Underweight)/Overweight
Against Benchmark



Fund Profile

Top Ten Holdings*

Dole Food Company, Inc	2.4%
CNO Financial Group, Inc.	2.4%
Genworth Financial Inc.	2.1%
FirstMerit Corp.	2.1%
Journal Communications, Inc.	2.0%
Trinity Biotech PLC. ADS.	2.0%
Brocade Communications Sys.	2.0%
CTS Corporation	1.9%
Global Power Equipment Group	1.9%
Owens & Minor Inc.	1.9%
Total % of portfolio	20.7%

Expenses

Gross Expense Ratio	1.51%
Net Expense Ratio*	1.48%
(includes waivers)	
12b-1 Distribution Fees	None
Sales Load	None
Redemption Fees	1.00%
(on shares held for less than 30 days)	

* The Advisor has contractually agreed to waive fees or reimburse the Fund to the extent necessary to maintain the Fund's total annual operating expenses at 1.48% until July 31, 2013, subject to termination by the Fund on 60 days' written notice

Investment Minimums

Regular Account	\$3,000
Automatic Reinvestment	\$50
IRA Account	\$1,000

*As of 06/30/2013

Fund Risk Control

The portfolio is concentrated in Adirondack's best ideas with diversification among the major industry sectors.

Stocks are ranked weighing potential price appreciation against a number of downside risk factors (e.g. share liquidity, competition, earnings volatility, financial leverage). The highest ranked names merit investment subject to the following constraints:

➤ **Portfolio limitations**

- Maximum position size of 5%
- Maximum sector exposure of 30%
- Maximum industry exposure of 10%

➤ **Weekly portfolio strategy meetings**

- Evaluate new information on current holdings
- Discuss potential new holdings
- Review sector/position weightings
- Compare performance of holdings versus industry

➤ **Sell discipline**

- Positions are typically sold when price targets are reached
- Reduce positions exceeding 5% of portfolio
- Sell when investment thesis changes

Investment Examples

What worked.....

Prestige Brands Holdings (PBH)



- ✓ After going public in 2005, Prestige Brands Holdings (PBH) trades in the high teens. Growth investors dominate the shareholder base as company expects 5 -7% revenue and 12-16% EPS growth annually.
- ✓ After several years of subpar revenue growth, the growth investors give up and the stock declines to the mid single digits. Adirondack sees a company generating significant free cash flow while using the proceeds to reduce debt.
- ✓ Additionally, the revenue drag from poorly performing brands was subsiding, better positioning the company for future top line growth.
- ✓ We exited the position after the price reached our target and the company re-leveraged the balance sheet, increasing the risk profile.

What didn't.....

Casella Waste Systems (CWST)

- ✓ Initiated in Q3 2011, built position at an average cost of \$5.92.
- ✓ Adirondack viewed Casella Waste Systems (CWST) as trading at a steep discount to waste management peers.
- ✓ Management outlined a number of operational changes that we believed could have boosted cash flow and reduce debt.
- ✓ Despite these changes, cash flow did not improve and the company faced some other setbacks.
- ✓ Sold approximately 1 year after initiation as we were concerned that the lack of progress on cash flow might hamper efforts to refinance debt.



Why Adirondack?

- **Focus** - Employee owned ARMI focuses on Small Cap stocks. Investment professionals invest alongside shareholders.
- **Research Intensive** - We look for companies in transition but with strong foundations for future growth. Key ingredients include a strong competitive position, improving trends, cash generation, sensible capital allocation, and strong management.
- **Concentrated Portfolio** - Ideas are culled from sources ranging from proprietary screens/valuation models to traditional sources such as trade journals, industry contacts, and personal observations. Our investments are concentrated in our best fifty to eighty ideas.
- **Low Turnover** - We are patient, however, we will sell when the original investment thesis no longer applies or the shares appreciate beyond our price target.

Contact Information

Adirondack Small Cap Fund (ADKSX)

2390 Western Avenue
Guilderland, New York 12084
(518) 690-0470

Matthew Reiner

Co-Portfolio Manager
mreiner@adirondackfunds.com

Gregory Roeder

Co-Portfolio Manager
groeder@adirondackfunds.com

Steve Gonick

Chief Marketing Officer
sgonick@adirondackfunds.com
518-256-3499

www.adirondackfunds.com