

Deutsche Bank
Deutsche Bank AG, London Branch

\$
Buffered Underlying Securities (BUyS) Linked to a Global Index Basket due June 20, 2011
General

- Buffered Underlying Securities (BUyS) Linked to a Global Index Basket due June 20, 2011 (the "**Securities**") are designed for investors who seek a return at maturity linked to the performance of a weighted basket of international indices. Investors should be willing to forgo coupon and dividend payments and, if the basket declines, be willing to lose up to 90% of their initial investment.
- Senior unsecured obligations of Deutsche Bank AG due on or about June 20*, 2011.
- Denominations of \$1,000.
- Minimum initial investment of \$1,000.
- The Securities are expected to price on or about June 15*, 2007 and are expected to settle on or about June 20*, 2007 (the "**Settlement Date**").

Key Terms

Issuer: Deutsche Bank AG, London Branch.
Rating: Moody's Investors Service Ltd has assigned a rating of Aa1 to notes, such as the Securities offered hereby, issued under Deutsche Bank AG's Global Notes Program, Series A.
Issue Price: 100% of the face amount.
Basket: The Securities are linked to a basket consisting of the Dow Jones EURO STOXX 50® Index, the Nikkei® 225 Index and the FTSE® 100 Index (each, a "**Basket Index**" and, collectively, the "**Basket Indices**").
Index Weightings: The Dow Jones EURO STOXX 50® Index Weighting is 50.00%, the Nikkei® 225 Index Weighting is 30.00% and the FTSE® 100 Index Weighting is 20.00% (each, an "**Index Weighting**" and, collectively, the "**Index Weightings**"), respectively, of the value of the Basket.
Participation Rate: 175.00%
Buffer Level: 10%
Payment at Maturity: The payment you will receive at maturity is based on the value of the Final Basket Level relative to the Initial Basket Level and the Buffer Level.

- If the Final Basket Level is greater than or equal to the Initial Basket Level, you will receive a cash payment per \$1,000 face amount that provides you with a return on your investment equal to the Basket Return *multiplied* by the Participation Rate. Accordingly, your payment at maturity per \$1,000 face amount will be calculated as follows:
$$\$1,000 + (\$1,000 \times \text{Basket Return} \times \text{Participation Rate})$$
- If the Final Basket Level declines from the Initial Basket Level, and such decline is equal to or less than the Buffer Level, you will receive a cash payment of \$1,000 per \$1,000 face amount of your Securities.
- If the Final Basket Level declines from the Initial Basket Level, and such decline is greater than the Buffer Level, **you will lose 1% of the face amount of your Securities for every 1% that the Basket declines beyond the Buffer Level.** Accordingly, in this case, if the Basket Return is less than -10%, your payment at maturity per \$1,000 face amount of your Securities will be calculated as follows:

$$\$1,000 + [\$1,000 \times (\text{Basket Return} + \text{Buffer Level})]$$

If the Final Basket Level declines from the Initial Basket Level by more than the Buffer Level of 10%, you could lose up to \$900 per \$1,000 face amount of Securities.

Basket Return:
$$\frac{\text{Final Basket Level} - \text{Initial Basket Level}}{\text{Initial Basket Level}}$$

Initial Basket Level: 100
Final Basket Level: The Basket closing level on the Final Valuation Date.
The Basket closing level will be calculated as follows:
$$100 \times [1 + (\text{EURO STOXX Return} \times 50.00\%) + (\text{Nikkei Return} \times 30.00\%) + (\text{FTSE Return} \times 20.00\%)]$$

The "**EURO STOXX Return**," the "**Nikkei Return**" and the "**FTSE Return**" are the performance of the respective Basket Index, expressed as a percentage, from the respective index closing level on the Trade Date to the respective index closing level on any trading day.
Trade Date: June 15*, 2007
Final Valuation Date: June 15*, 2011, subject to postponement in the event of a market disruption event and as described under "Description of Securities – Payment at Maturity" in the accompanying product supplement.
Maturity Date: June 20*, 2011, subject to postponement in the event of a market disruption event and as described under "Description of Securities – Payment at Maturity" in the accompanying product supplement.
CUSIP: 2515A0 DT 7
ISIN: US2515A0DT79
***Expected**

In the event that we make any change to the expected Trade Date and Settlement Date, the Final Valuation Date and Maturity Date will be changed so that the stated term of the Securities remains the same.

Investing in the Securities involves a number of risks. See "Risk Factors" in the accompanying product supplement and "Selected Risk Considerations" in this term sheet.

Deutsche Bank AG has filed a registration statement (including a prospectus) with the Securities and Exchange Commission, or SEC, for the offering to which this term sheet relates. Before you invest, you should read the prospectus in that registration statement and the other documents relating to this offering that Deutsche Bank AG has filed with the SEC for more complete information about Deutsche Bank AG and this offering. You may obtain these documents without cost by visiting EDGAR on the SEC website at www.sec.gov. Alternatively, Deutsche Bank AG, any agent or any dealer participating in this offering will arrange to send you the prospectus, prospectus supplement, product supplement and this term sheet if you so request by calling toll-free 1-800-311-4409.

You may revoke your offer to purchase the Securities at any time prior to the time at which we accept such offer by notifying the applicable agent. We reserve the right to change the terms of, or reject any offer to purchase, the Securities prior to their issuance. We will notify you in the event of any changes to the terms of the Securities, and you will be asked to accept such changes in connection with your purchase of any Securities. You may also choose to reject such changes, in which case we may reject your offer to purchase the Securities.

Neither the Securities and Exchange Commission nor any state securities commission has approved or disapproved of the Securities or passed upon the accuracy or the adequacy of this term sheet or the accompanying product supplement, prospectus supplement and prospectus. Any representation to the contrary is a criminal offense.

	Price to Public	Discounts and Commissions ⁽¹⁾	Proceeds to Us
Per Security	\$	\$0.00	\$
Total	\$	\$0.00	\$

⁽¹⁾ For more detailed information about discounts and commissions, please see "Supplemental Underwriting Information" on the last page of this term sheet.

The Securities are not bank deposits and are not insured by the Federal Deposit Insurance Corporation or any other governmental agency.

Deutsche Bank Securities

Deutsche Bank Trust Company Americas

ADDITIONAL TERMS SPECIFIC TO THE SECURITIES

- You should read this term sheet together with the prospectus dated October 10, 2006, as supplemented by the prospectus supplement dated November 13, 2006 relating to our Series A global notes of which these Securities are a part, and the more detailed information contained in product supplement Y dated June 1, 2007. You may access these documents on the SEC website at www.sec.gov as follows (or if such address has changed, by reviewing our filings for the relevant date on the SEC website):
 - Product supplement Y dated June 1, 2007:
<http://www.sec.gov/Archives/edgar/data/1159508/000119312507128080/d424b21.pdf>
 - Prospectus supplement dated November 13, 2006:
<http://www.sec.gov/Archives/edgar/data/1159508/000119312506233129/d424b3.htm>
 - Prospectus dated October 10, 2006:
<http://www.sec.gov/Archives/edgar/data/1159508/000095012306012432/u50845fv3asr.htm>
- Our Central Index Key, or CIK, on the SEC website is 0001159508. As used in this term sheet, “**we**,” “**us**” or “**our**” refers to Deutsche Bank AG, including, as the context requires, acting through one of its branches.
- This term sheet, together with the documents listed above, contains the terms of the Securities and supersedes all other prior or contemporaneous oral statements as well as any other written materials including preliminary or indicative pricing terms, correspondence, trade ideas, structures for implementation, sample structures, brochures or other educational materials of ours. You should carefully consider, among other things, the matters set forth in “Risk Factors” in the accompanying product supplement, as the Securities involve risks not associated with conventional debt securities. We urge you to consult your investment, legal, tax, accounting and other advisers before deciding to invest in the Securities.

What is the Payment Amount on the Securities at Maturity Assuming a Range of Performance for the Basket?

The table below illustrates the payment at maturity per \$1,000 security face amount for a hypothetical range of performance for the Basket from -100% to +100% and assumes a Participation Rate of 175%, an Initial Basket Level of 100 and a Buffer Level of 10%. The following results are based solely on the hypothetical example cited. You should consider carefully whether the Securities are suitable to your investment goals. The numbers appearing in the table below have been rounded for ease of analysis.

Final Basket Level	Basket Return (%)	Payment at Maturity (\$)	Return on Security (%)
200.00	100.00	2,750.00	175.00
190.00	90.00	2,575.00	157.50
180.00	80.00	2,400.00	140.00
170.00	70.00	2,225.00	122.50
160.00	60.00	2,050.00	105.00
150.00	50.00	1,875.00	87.50
140.00	40.00	1,700.00	70.00
130.00	30.00	1,525.00	52.50
120.00	20.00	1,350.00	35.00
110.00	10.00	1,175.00	17.50
105.00	5.00	1,087.50	8.75
100.00	0.00	1,000.00	0.00
95.00	-5.00	1,000.00	0.00
90.00	-10.00	1,000.00	0.00
80.00	-20.00	900.00	-10.00
70.00	-30.00	800.00	-20.00
60.00	-40.00	700.00	-30.00
50.00	-50.00	600.00	-40.00
40.00	-60.00	500.00	-50.00
30.00	-70.00	400.00	-60.00
20.00	-80.00	300.00	-70.00
10.00	-90.00	200.00	-80.00
0.00	-100.00	100.00	-90.00

Hypothetical Examples of Amounts Payable at Maturity

The following hypothetical examples illustrate how the payments at maturity set forth in the table above are calculated.

Example 1: The level of the Basket increases from the Initial Basket Level of 100 to the Final Basket Level of 110. Because the Final Basket Level of 110 is greater than the Initial Basket Level of 100, the investor receives a payment at maturity of \$1,175.00 per \$1,000 security face amount calculated as follows:

Payment at maturity per \$1,000 security face amount = \$1,000 + (\$1,000 × 10.00% × 175%) = \$1,175.00

Example 2: The level of the Basket declines from the Initial Basket Level of 100 to the Final Basket Level of 90. Because the decline in the Basket from the Initial Basket Level of 100 to the Final Basket Level of 90 does not exceed the Buffer Level of 10%, the investor receives a payment at maturity of \$1,000.00 per \$1,000 security face amount.

Payment at maturity per \$1,000 security face amount = \$1,000.00

Example 3: The level of the Basket declines from the Initial Basket Level of 100 to the Final Basket Level of 80. Because the decline in the Basket from the Initial Basket Level of 100 to the Final Basket Level of 80 exceeds the Buffer Level of 10%, the investor will receive a payment at maturity of \$900.00 per \$1,000 security face amount calculated as follows:

Payment at maturity per \$1,000 security face amount = $\$1,000 + [\$1,000 \times (-20\% + 10\%)] = \900.00

Example 4: The level of the Basket declines from the Initial Basket Level of 100 to the Final Basket Level of 0. Because the decline in the Basket from the Initial Basket Level of 100 to the Final Basket Level of 0 exceeds the Buffer Level of 10%, the investor will receive a payment at maturity of \$100.00 per \$1,000 security face amount calculated as follows:

Payment at maturity per \$1,000 security face amount = $\$1,000 + [\$1,000 \times (-100\% + 10\%)] = \100.00

Selected Purchase Considerations

- **UNCAPPED APPRECIATION POTENTIAL** — The Securities are not subject to a predetermined maximum gain and, accordingly, any return at maturity will be determined by the appreciation of the Basket. Because the Securities are our senior obligations, payment of any amount at maturity is subject to our ability to pay our obligations as they become due.
- **LIMITED PROTECTION AGAINST LOSS** — Payment at maturity of the face amount of your Securities is protected against a decline in the Final Basket Level, as compared to the Initial Basket Level, of up to 10%. If such decline is more than the Buffer Level of 10%, for every 1% decline beyond 10%, you will lose an amount equal to 1% of the face amount of your Securities. For example, a Basket Return of -30% will result in a loss of 20% of your initial investment.
- **RETURN LINKED TO THE PERFORMANCE OF A WEIGHTED BASKET OF INTERNATIONAL INDICES** — The return on the Securities, which may be positive or negative, is linked to a basket consisting of the Dow Jones EURO STOXX 50®, the Nikkei® 225 Index and the FTSE® 100 Index. The Dow Jones EURO STOXX 50® Index is intended to provide exposure to European large capitalization equity securities. The Nikkei® 225 Index is intended to measure the composite price performance of selected Japanese stocks. The FTSE® 100 Index measures the composite price performance of stocks of the largest 100 companies (determined on the basis of market capitalization) traded on the London Stock Exchange. For additional information about each Basket Index, see the information set forth under “The Dow Jones EURO STOXX 50® Index,” “The Nikkei® 225 Index” and “The FTSE® 100 Index” in this term sheet.
- **CERTAIN U.S. FEDERAL INCOME TAX CONSEQUENCES** — You should review carefully the section in the accompanying product supplement entitled “Certain U.S. Federal Income Tax Consequences.” Subject to the limitations described therein, although the tax consequences of an investment in the Securities are uncertain, we believe it is reasonable to treat the Securities as prepaid financial contracts for U.S.

federal income tax purposes. Assuming this treatment is respected, your gain or loss on the Securities should be long-term capital gain or loss if you hold the Securities for more than one year. If, however, the Internal Revenue Service (the “**IRS**”) were successful in asserting an alternative treatment for the Securities, the timing and/or character of income on the Securities might differ materially. We do not plan to request a ruling from the IRS, and no assurance can be given that the IRS or a court will agree with the tax treatment described in this term sheet and the accompanying product supplement.

Under current law, the United Kingdom will not impose withholding tax on payments made with respect to the Securities.

For a discussion of certain German tax considerations relating to the Securities, you may refer to the section in the accompanying prospectus supplement entitled “Taxation by Germany of Non-Resident Holders.”

We do not provide any advice on tax matters. You are urged to consult your own tax adviser regarding all aspects of the U.S. federal tax consequences of investing in the Securities, as well as any tax consequences arising under the laws of any state, local or non-U.S. taxing jurisdiction.

Selected Risk Considerations

An investment in the Securities involves significant risks. Investing in the Securities is not equivalent to investing directly in the Basket or in any of the component stocks underlying the Basket. These risks are explained in more detail in the “Risk Factors” section of the accompanying product supplement.

- **YOUR INVESTMENT IN THE SECURITIES MAY RESULT IN A LOSS** — The Securities do not guarantee any return of your initial investment in excess of \$100 per \$1,000 face amount of your Securities. The return on the Securities at maturity is linked to the performance of the Basket and will depend on whether, and the extent to which, the Basket Return is positive or negative. Your investment will be exposed to any decline in the Final Basket Level, as compared to the Initial Basket Level, beyond the 10% Buffer Level. **Accordingly, you could lose up to 90% of your initial investment in the Securities.**
- **WE ARE ONE OF THE COMPANIES THAT MAKE UP THE DOW JONES EURO STOXX 50® INDEX, BUT WE ARE NOT AFFILIATED WITH ANY OTHER COMPANY INCLUDED IN THE DOW JONES EURO STOXX 50® INDEX, THE NIKKEI® 225 INDEX OR THE FTSE® 100 INDEX** — We are one of the companies that make up the Dow Jones EURO STOXX 50® Index, but we are not affiliated with any of the other companies whose stock is included in the Dow Jones EURO STOXX 50® Index, the Nikkei® 225 Index or the FTSE® 100 Index. As a result, we will have no ability to control the actions of such other companies, including actions that could affect the value of the stocks underlying the Dow Jones EURO STOXX 50® Index, the Nikkei® 225 Index or the FTSE® 100 Index or your Securities. None of the money you pay us will go to the respective sponsors of the Dow Jones EURO STOXX 50® Index, the Nikkei® 225 Index or the FTSE® 100 Index (the “**Sponsors**”), or any of the other companies included in the Dow Jones EURO STOXX 50® Index, the Nikkei® 225 Index or the FTSE® 100 Index, and none of those companies will be involved in the offering of the Securities in any way. Neither those companies nor the Sponsors will have any obligation to consider your interests as a holder of the Securities in taking any corporate actions that might affect the value of your Securities.

- **THE BASKET RETURN FOR THE SECURITIES WILL NOT BE ADJUSTED FOR CHANGES IN EXCHANGE RATES RELATED TO THE U.S. DOLLAR THAT MIGHT AFFECT THE DOW JONES EURO STOXX 50® INDEX, THE NIKKEI® 225 INDEX OR THE FTSE® 100 INDEX** — Although the component stocks underlying the Dow Jones EURO STOXX 50® Index, the Nikkei® 225 Index and the FTSE® 100 Index are traded in currencies other than U.S. dollars, and the Securities are denominated in U.S. dollars, the amount payable on the Securities at maturity will not be adjusted for changes in the exchange rates between the U.S. dollar and each of the currencies in which the component stocks underlying the Dow Jones EURO STOXX 50® Index, the Nikkei® 225 Index and the FTSE® 100 Index are denominated. Changes in exchange rates, however, may reflect changes in various non-U.S. economies that in turn may affect the Basket Return for the Securities. The amount we pay in respect of the Securities at maturity, if any, will be determined solely as described in “Payment at Maturity” on the cover page of this term sheet.
- **THE BASKET INDICES ARE NOT EQUALLY WEIGHTED** — The Securities are linked to a Basket composed of more than one index, each of which has a different weight in determining the value of the Basket, depending on the Index Weightings specified in this term sheet. One consequence of such an unequal weighting of the Basket Indices is that the same percentage change in two of the Basket Indices may have a different effect on the Basket closing level.
- **CHANGES IN THE VALUE OF THE BASKET INDICES MAY OFFSET EACH OTHER** — Price movements in the Basket Indices may not correlate with each other. At a time when the value of some of the Basket Indices increases, the value of other Basket Indices may not increase as much or may decline. Therefore, in calculating the Final Basket Level, increases in the value of one or more of the Basket Indices may be moderated, or more than offset, by lesser increases or declines in the value of the other Basket Indices.
- **CERTAIN BUILT-IN COSTS ARE LIKELY TO ADVERSELY AFFECT THE VALUE OF THE SECURITIES PRIOR TO MATURITY** — While the payment at maturity described in this term sheet is based on the full face amount of your Securities, the original issue price of the Securities includes the agents’ commission and the cost of hedging our obligations under the Securities through one or more of our affiliates. As a result, the price, if any, at which Deutsche Bank AG or its affiliates will be willing to purchase Securities from you prior to maturity in secondary market transactions, if at all, will likely be lower than the original issue price, and any such sale prior to the Maturity Date could result in a substantial loss to you. The Securities are not designed to be short-term trading instruments. Accordingly, you should be willing and able to hold your Securities to maturity.
- **NO PERIODIC COUPON OR DIVIDEND PAYMENTS OR VOTING RIGHTS** — As a holder of the Securities, you will not receive periodic coupon payments, and you will not have voting rights or rights to receive cash dividends or other distributions or other rights that holders of the component stocks underlying the Basket Indices would have.
- **LACK OF LIQUIDITY** — The Securities will not be listed on any securities exchange. Deutsche Bank AG or its affiliates intend to offer to purchase the Securities in the secondary market but are not required to do so and may cease such market-making activities at any time. Even if there is a secondary market, it may not provide enough liquidity to allow you to trade or sell the Securities easily. Because other dealers are not likely to make a secondary market for the Securities, the price at which you may be able to trade your Securities is likely to depend on the price, if any, at which Deutsche Bank AG or its affiliates are willing to buy the Securities.

- **WE AND OUR AFFILIATES AND AGENTS MAY PUBLISH RESEARCH, EXPRESS OPINIONS OR PROVIDE RECOMMENDATIONS THAT ARE INCONSISTENT WITH INVESTING IN OR HOLDING THE SECURITIES. ANY SUCH RESEARCH, OPINIONS OR RECOMMENDATIONS COULD AFFECT THE LEVELS OF THE BASKET INDICES TO WHICH THE SECURITIES ARE LINKED OR THE MARKET VALUE OF THE SECURITIES** — Deutsche Bank AG, its affiliates and agents publish research from time to time on financial markets and other matters that may influence the value of the Securities, or express opinions or provide recommendations that are inconsistent with purchasing or holding the Securities. Deutsche Bank AG, its affiliates and agents may have published research or other opinions that are inconsistent with the investment view implicit in the Securities. Any research, opinions or recommendations expressed by Deutsche Bank AG, its affiliates or agents may not be consistent with each other and may be modified from time to time without notice. Investors should make their own independent investigation of the merits of investing in the Securities and the Basket Indices to which the Securities are linked.
- **POTENTIAL CONFLICTS** — We and our affiliates play a variety of roles in connection with the issuance of the Securities, including acting as calculation agent and hedging our obligations under the Securities. In performing these duties, the economic interests of the calculation agent and other affiliates of ours are potentially adverse to your interests as an investor in the Securities.
- **MANY ECONOMIC AND MARKET FACTORS WILL AFFECT THE VALUE OF THE SECURITIES** — In addition to the level of the Basket on any day, the value of the Securities will be affected by a number of complex and interrelated economic and market factors that may either offset or magnify each other, including:
 - the expected volatility of the Basket Indices;
 - the time to maturity of the Securities;
 - the market price and dividend rate on the component stocks underlying the Basket Indices;
 - interest and yield rates in the market generally and in the markets of the component stocks underlying the Basket Indices;
 - a variety of economic, financial, political, regulatory or judicial events;
 - the exchange rate and the volatility of the exchange rate of the U.S. dollar and the currencies in which the equity securities underlying the Basket Indices are denominated;
 - the composition of the Basket Indices and any changes to the component stocks underlying the Basket Indices;
 - supply and demand for the Securities; and
 - our creditworthiness, including actual or anticipated downgrades in our credit ratings.
- **THE U.S. FEDERAL INCOME TAX CONSEQUENCES OF AN INVESTMENT IN THE SECURITIES ARE UNCLEAR** — There is no direct legal authority regarding the proper U.S. tax treatment of the securities, and we do not plan to request a ruling from the IRS. Consequently, significant aspects of the tax treatment of the securities are uncertain and no assurance can be given that the IRS or a court will agree with the treatment described herein. If the IRS were successful in asserting an alternative treatment for the securities, the timing and character of income thereon might differ

materially from the description herein. You should consult your own tax adviser regarding the U.S. federal income tax consequences of an investment in the securities (including alternative treatments) as well as any tax consequences arising under the laws of any state, local or non-U.S. taxing jurisdiction. Please read carefully the section of the accompanying product supplement entitled "Certain U.S. Federal Income Tax Consequences."

The Dow Jones EURO STOXX 50® Index

We have derived all information contained in this term sheet regarding the Dow Jones EURO STOXX 50® Index ("**Dow Jones EURO STOXX 50® Index**"), including, without limitation, its make-up, method of calculation and changes in its components, from publicly available information. Such information reflects the policies of, and is subject to change by, STOXX Limited. The Dow Jones EURO STOXX 50® Index is calculated, maintained and published by STOXX Limited. We make no representation or warranty as to the accuracy or completeness of such information.

The Dow Jones EURO STOXX 50® Index was created by STOXX Limited, a joint venture between Deutsche Börse AG, Dow Jones & Company ("**Dow Jones**") and SWX Swiss Exchange. Publication of the Dow Jones EURO STOXX 50® Index began on February 26, 1998, based on an initial Dow Jones EURO STOXX 50® Index value of 1,000 at December 31, 1991. The Dow Jones EURO STOXX 50® Index is published in *The Wall Street Journal* and disseminated on the STOXX Limited website: <http://www.stoxx.com>, which sets forth, among other things, the country and industrial sector weightings of the securities included in the Dow Jones EURO STOXX 50® Index and updates these weightings at the end of each quarter. Information contained in the STOXX Limited website is not incorporated by reference in, and should not be considered a part of, this term sheet.

Dow Jones EURO STOXX 50® Index Composition and Maintenance

The Dow Jones EURO STOXX 50® Index is composed of 50 component stocks of market sector leaders from within the Dow Jones EURO STOXX® Index, which includes stocks selected from the Euro Zone. The component stocks have a high degree of liquidity and represent the largest companies across all market sectors defined by the Dow Jones Global Classification Standard.

The composition of the Dow Jones EURO STOXX 50® Index is reviewed annually, based on the closing stock data on the last trading day in August. The component stocks are announced on the first trading day in September. Changes to the component stocks are implemented on the third Friday in September and are effective the following trading day. Changes in the composition of the Dow Jones EURO STOXX 50® Index are made to ensure that the Dow Jones EURO STOXX 50® Index includes the 50 market sector leaders from within the Dow Jones EURO STOXX® Index. A current list of the issuers that comprise the Dow Jones EURO STOXX 50® Index is available on the STOXX Limited website: <http://www.stoxx.com>. Information contained in the STOXX Limited website is not incorporated by reference in, and should not be considered a part of, this term sheet.

The free float factors for each component stock used to calculate the Dow Jones EURO STOXX 50® Index, as described below, are reviewed, calculated and implemented on a quarterly basis and are fixed until the next quarterly review.

The Dow Jones EURO STOXX 50® Index is also reviewed on an ongoing basis. Corporate actions (including initial public offerings, mergers and takeovers, spin-offs, delistings and

bankruptcy) that affect the Dow Jones EURO STOXX 50® Index composition are immediately reviewed. Any changes are announced, implemented and effective in line with the type of corporate action and the magnitude of the effect.

Dow Jones EURO STOXX 50® Index Calculation

The Dow Jones EURO STOXX 50® Index is calculated with the “**Laspeyres formula**,” which measures the aggregate price changes in the component stocks against a fixed base quantity weight. The formula for calculating the Dow Jones EURO STOXX 50® Index value can be expressed as follows:

$$\text{Index} = \frac{\text{free float market capitalization of the Dow Jones EURO STOXX 50® Index}}{\text{adjusted base date market capitalization of the Dow Jones EURO STOXX 50® Index}} \times 1,000$$

The “**free float market capitalization of the Dow Jones EURO STOXX 50® Index**” is equal to the sum of the products of the closing price, market capitalization and free float factor for each component stock as of the time the Dow Jones EURO STOXX 50® Index is being calculated.

The Dow Jones EURO STOXX 50® Index is also subject to a divisor, which is adjusted to maintain the continuity of Dow Jones EURO STOXX 50® Index values despite changes due to corporate actions. The following is a summary of the adjustments to any component stock made for corporate actions and the effect of such adjustment on the divisor, where shareholders of the component stock will receive “B” number of shares for every “A” share held (where applicable).

<p>(1) <i>Split and reverse split:</i></p> <p>Adjusted price = closing price * A/B</p> <p>New number of shares = old number of shares * B/A</p> <p>Divisor: no change</p>	<p>(2) <i>Rights offering:</i></p> <p>Adjusted price = (closing price * A + subscription price * B) / (A + B)</p> <p>New number of shares = old number of shares * (A + B) / A</p> <p>Divisor: increases</p>
<p>(3) <i>Stock dividend:</i></p> <p>Adjusted price = closing price * A / (A + B)</p> <p>New number of shares = old number of shares * (A + B) / A</p> <p>Divisor: no change</p>	<p>(4) <i>Stock dividend of another company:</i></p> <p>Adjusted price = (closing price * A - price of other company * B) / A</p> <p>Divisor: decreases</p>
<p>(5) <i>Return of capital and share consideration:</i></p> <p>Adjusted price = (closing price - dividend announced by company * (1-withholding tax)) * A / B</p> <p>New number of shares = old number of shares * B / A</p> <p>Divisor: decreases</p>	<p>(6) <i>Repurchase shares / self tender:</i></p> <p>Adjusted price = ((price before tender * old number of shares) - (tender price * number of tendered shares)) / (old number of shares - number of tendered shares)</p> <p>New number of shares = old number of shares - number of tendered shares</p> <p>Divisor: decreases</p>
<p>(7) <i>Spin-off:</i></p> <p>Adjusted price = (closing price * A - price of spun-off shares * B) / A</p> <p>Divisor: decreases</p>	
<p>(8) <i>Combination stock distribution (dividend or split) and rights offering:</i></p> <p>For this corporate action, the following additional assumptions apply:</p> <p>Shareholders receive B new shares from the distribution and C new shares from the rights offering for every A shares held</p> <p>If A is not equal to one share, all the following “new number of shares” formulae need to be divided by A:</p>	
<p>— <i>If rights are applicable after stock distribution (one action applicable to other):</i></p> <p>Adjusted price = (closing price * A + subscription price * C * (1 + B / A)) / ((A + B) * (1 + C / A))</p> <p>New number of shares = old number of shares * ((A + B) * (1 + C / A)) / A</p> <p>Divisor: increases</p>	<p>— <i>If stock distribution is applicable after rights (one action applicable to other):</i></p> <p>Adjusted price = (closing price * A + subscription price * C) / ((A + C) * (1 + B / A))</p> <p>New number of shares = old number of shares * ((A + C) * (1 + B / A))</p> <p>Divisor: increases</p>
<p>— <i>Stock distribution and rights (neither action is applicable to the other):</i></p> <p>Adjusted price = (closing price * A + subscription price * C) / (A + B + C)</p> <p>New number of shares = old number of shares * (A + B + C) / A</p> <p>Divisor: increases</p>	

License Agreement with STOXX Limited

We have entered into an agreement with STOXX Limited providing us and certain of our affiliates or subsidiaries identified in that agreement with a non-exclusive license and, for a fee, with the right to use the Dow Jones EURO STOXX 50® Index, which is owned and published by STOXX Limited, in connection with certain securities, including the Securities offered hereby.

The securities are not sponsored, endorsed, sold or promoted by STOXX Limited (including its affiliates) (collectively referred to as “**STOXX Limited**”). STOXX Limited has not passed on the legality or suitability of, or the accuracy or adequacy of descriptions and disclosures relating to the securities. STOXX Limited makes no representation or warranty, express or implied to the owners of the securities or any member of the public regarding the advisability of investing in securities generally or in these Securities particularly, or the ability of the Dow Jones EURO STOXX 50® Index to track general stock market performance. STOXX Limited and Dow Jones have no relationship to Deutsche Bank AG other than the licensing of the Dow Jones EURO STOXX 50® Index and the related trademarks for use in connection with the securities, which index is determined, composed and calculated by STOXX Limited without regard to Deutsche Bank AG or the securities. STOXX Limited and Dow Jones have no obligation to take the needs of Deutsche Bank AG or the holders of the Securities into consideration in determining, composing or calculating the Dow Jones EURO STOXX 50® Index. STOXX Limited and Dow Jones are not responsible for and have not participated in the determination of the timing of, prices at, or quantities of the securities to be issued or in the determination or calculation of the equation by which the securities are to be converted into cash. STOXX Limited and Dow Jones have no liability in connection with the administration, marketing or trading of the securities.

STOXX LIMITED AND DOW JONES DO NOT GUARANTEE THE ACCURACY AND/OR THE COMPLETENESS OF THE DOW JONES EURO STOXX 50® INDEX OR ANY DATA INCLUDED THEREIN AND STOXX LIMITED AND DOW JONES SHALL HAVE NO LIABILITY FOR ANY ERRORS, OMISSIONS OR INTERRUPTIONS THEREIN. STOXX LIMITED AND DOW JONES MAKE NO WARRANTY, EXPRESS OR IMPLIED, AS TO RESULTS TO BE OBTAINED BY DEUTSCHE BANK AG, HOLDERS OF THE SECURITIES, OR ANY OTHER PERSON OR ENTITY IN CONNECTION WITH THE USE OF THE DOW JONES EURO STOXX 50® INDEX OR ANY DATA INCLUDED THEREIN. STOXX LIMITED AND DOW JONES MAKE NO EXPRESS OR IMPLIED WARRANTIES, AND EXPRESSLY DISCLAIM ALL WARRANTIES OF MERCHANTABILITY OR FITNESS FOR A PARTICULAR PURPOSE OR USE WITH RESPECT TO THE DOW JONES EURO STOXX 50® INDEX OR ANY DATA INCLUDED THEREIN. WITHOUT LIMITING ANY OF THE FOREGOING, IN NO EVENT SHALL STOXX LIMITED OR DOW JONES HAVE ANY LIABILITY FOR ANY LOST PROFITS OR SPECIAL, INCIDENTAL, PUNITIVE, INDIRECT, OR CONSEQUENTIAL DAMAGES, EVEN IF NOTIFIED OF THE POSSIBILITY THEREOF. THE LICENSING AGREEMENT BETWEEN DEUTSCHE BANK AG AND STOXX LIMITED AND DOW JONES ARE SOLELY FOR THEIR BENEFIT AND NOT FOR THE BENEFIT OF THE OWNERS OF THE SECURITIES OR ANY THIRD PARTIES.

“DOW JONES EURO STOXX 50®” AND “STOXX®” ARE SERVICE MARKS OF STOXX LIMITED AND DOW JONES AND HAVE BEEN LICENSED FOR CERTAIN PURPOSES BY DEUTSCHE BANK AG. THE SECURITIES ARE NOT SPONSORED, ENDORSED, SOLD OR PROMOTED BY STOXX LIMITED AND DOW JONES, AND STOXX LIMITED AND DOW JONES MAKES NO REPRESENTATION REGARDING THE ADVISABILITY OF INVESTING IN THE SECURITIES.

Discontinuation of the Dow Jones EURO STOXX 50® Index; Alteration of Method of Calculation

If STOXX Limited discontinues publication of the Dow Jones EURO STOXX 50® Index and STOXX Limited or another entity publishes a successor or substitute index that the calculation agent determines, in its sole discretion, to be comparable to the discontinued Dow Jones EURO STOXX 50® Index (such successor or substitute index being referred to herein as a “**Dow Jones EURO STOXX successor index**”), then any Dow Jones EURO STOXX 50® Index closing level will be determined by reference to the level of such Dow Jones EURO STOXX successor index at the close of trading on the relevant exchange or market for the Dow Jones EURO STOXX successor index on the Final Valuation Date or other relevant date.

Upon any selection by the calculation agent of a Dow Jones EURO STOXX successor index, the calculation agent will cause written notice thereof to be promptly furnished to the trustee, to us and to the holders of the Securities.

If STOXX Limited discontinues publication of the Dow Jones EURO STOXX 50® Index prior to, and such discontinuance is continuing on, the Final Valuation Date or other relevant date, and the calculation agent determines, in its sole discretion, that no Dow Jones EURO STOXX successor index is available at such time or the calculation agent has previously selected a Dow Jones EURO STOXX successor index and publication of such Dow Jones EURO STOXX successor index is discontinued prior to, and such discontinuation is continuing on, the Final Valuation Date or other relevant date, then the calculation agent will determine the Dow Jones EURO STOXX 50® Index closing level for such date. The Dow Jones EURO STOXX 50® Index closing level will be computed by the calculation agent in accordance with the formula for and method of calculating the Dow Jones EURO STOXX 50® Index or Dow Jones EURO STOXX successor index, as applicable, last in effect prior to such discontinuance, using the closing price (or, if trading in the relevant Securities has been materially suspended or materially limited, its good faith estimate of the closing price that would have prevailed but for such suspension or limitation) at the close of the principal trading session on such date of each security most recently comprising the Dow Jones EURO STOXX 50® Index or Dow Jones EURO STOXX successor index, as applicable. Notwithstanding these alternative arrangements, discontinuance of the publication of the Dow Jones EURO STOXX 50® Index or Dow Jones EURO STOXX successor index, as applicable, on the relevant exchange may adversely affect the value of the Securities.

If at any time the method of calculating the Dow Jones EURO STOXX 50® Index or a Dow Jones EURO STOXX successor index, or the level thereof, is changed in a material respect, or if the Dow Jones EURO STOXX 50® Index or a Dow Jones EURO STOXX successor index is in any other way modified so that the Dow Jones EURO STOXX 50® Index or such Dow Jones EURO STOXX successor index does not, in the opinion of the calculation agent, fairly represent the level of the Dow Jones EURO STOXX 50® Index or such Dow Jones EURO STOXX successor index had such changes or modifications not been made, then the calculation agent will, at the close of business in New York City on each date on which the EURO STOXX 50® Index closing level is to be determined, make such calculations and adjustments as, in the good faith judgment of the calculation agent, may be necessary in order to arrive at a level of a stock index comparable to the Dow Jones EURO STOXX 50® Index or such Dow Jones EURO STOXX successor index, as the case may be, as if such changes or modifications had not been made, and the calculation agent will calculate the Dow Jones EURO STOXX 50® Index closing level with reference to the Dow Jones EURO STOXX 50® Index or such Dow Jones EURO STOXX successor index, as adjusted. Accordingly, if the method of calculating the Dow Jones EURO STOXX 50® Index or a Dow Jones EURO STOXX successor index is modified so that the level of

the Dow Jones EURO STOXX 50® Index or such Dow Jones EURO STOXX successor index is a fraction of what it would have been if there had been no such modification (*e.g.*, due to a split in the Dow Jones EURO STOXX 50® Index or such Dow Jones EURO STOXX successor index), then the calculation agent will adjust the Dow Jones EURO STOXX 50® Index or such Dow Jones EURO STOXX successor index in order to arrive at a level of the Dow Jones EURO STOXX 50® Index or such Dow Jones EURO STOXX successor index as if there had been no such modification (*e.g.*, as if such split had not occurred).

The Nikkei® 225 Index

We have derived all information contained in this term sheet regarding the Nikkei® 225 Index, including, without limitation, its make-up, method of calculation and changes in its components, from publicly available information. Such information reflects the policies of, and is subject to change by Nikkei Inc. (known as Nihon Keizai Shimbun, Inc. prior to January 1, 2007). Nikkei Inc. has no obligation to continue to publish, and may discontinue publication of, the Nikkei® 225 Index.

The Nikkei® 225 Index is a stock index calculated, published and disseminated by Nikkei Inc. that measures the composite price performance of selected Japanese stocks. The Nikkei® 225 Index currently is based on 225 underlying stocks (the “**Nikkei Underlying Stocks**”) trading on the Tokyo Stock Exchange (“**TSE**”) representing a broad cross-section of Japanese industries. All 225 Nikkei Underlying Stocks are stocks listed in the First Section of the TSE. Stocks listed in the First Section of the TSE are among the most actively traded stocks on the TSE. Nikkei Inc. rules require that the 75 most liquid issues (one-third of the component count of the Nikkei® 225 Index) be included in the Nikkei® 225 Index.

The 225 companies included in the Nikkei® 225 Index are divided into six sector categories: Technology, Financials, Consumer Goods, Materials, Capital Goods/Others and Transportation and Utilities. These six sector categories are further divided into 36 industrial classifications as follows:

- Technology—Pharmaceuticals, Electrical Machinery, Automobiles, Precision Machinery, Telecommunications;
- Financials—Banks, Miscellaneous Finance, Securities, Insurance;
- Consumer Goods—Marine Products, Food, Retail, Services;
- Materials—Mining, Textiles, Paper and Pulp, Chemicals, Oil, Rubber, Ceramics, Steel, Nonferrous Metals, Trading House;
- Capital Goods/Others—Construction, Machinery, Shipbuilding, Transportation Equipment, Miscellaneous Manufacturing, Real Estate; and
- Transportation and Utilities—Railroads and Buses, Trucking, Shipping, Airlines, Warehousing, Electric Power, Gas.

The Nikkei® 225 Index is a modified, price-weighted index (*i.e.*, a Nikkei Underlying Stock’s weight in the index is based on its price per share rather than the total market capitalization of the issuer) that is calculated by (i) multiplying the per share price of each Nikkei Underlying Stock by the corresponding weighting factor for such Nikkei Underlying Stock (a “**Weight Factor**”), (ii) calculating the sum of all these products and (iii) dividing such sum by a divisor (the “**Divisor**”). The Divisor was initially set at 225 for the date of May 16, 1949 using historical numbers from May 16, 1949, the date on which the TSE was reopened. The Divisor was 23.154 as of October 1, 2003, and is subject to periodic adjustments as set forth below. Each Weight

Factor is computed by dividing ¥50 by the par value of the relevant Nikkei Underlying Stock, so that the share price of each Nikkei Underlying Stock when multiplied by its Weight Factor corresponds to a share price based on a uniform par value of ¥50. The stock prices used in the calculation of the Nikkei® 225 Index are those reported by a primary market for the Nikkei Underlying Stocks (currently the TSE). The level of the Nikkei® 225 Index is calculated once per minute during TSE trading hours.

In order to maintain continuity in the Nikkei® 225 Index in the event of certain changes due to non-market factors affecting the Nikkei Underlying Stocks, such as the addition or deletion of stocks, substitution of stocks, stock splits or distributions of assets to stockholders, the Divisor used in calculating the Nikkei® 225 Index is adjusted in a manner designed to prevent any instantaneous change or discontinuity in the level of the Nikkei® 225 Index. Thereafter, the Divisor remains at the new value until a further adjustment is necessary as the result of another change. As a result of such change affecting any Nikkei Underlying Stock, the Divisor is adjusted in such a way that the sum of all share prices immediately after such change multiplied by the applicable Weight Factor and divided by the new Divisor (*i.e.*, the level of the Nikkei® 225 Index immediately after such change) will be equal to the level of the Nikkei® 225 Index immediately prior to the change.

A Nikkei Underlying Stock may be deleted or added by Nikkei Inc. Any stock becoming ineligible for listing in the First Section of the TSE due to any of the following reasons will be deleted from the Nikkei Underlying Stocks: (i) bankruptcy of the issuer, (ii) merger of the issuer with, or acquisition of the issuer by, another company, (iii) delisting of such stock, (iv) transfer of such stock to the “Seiri-Post” because of excess debt of the issuer or because of any other reason or (v) transfer of such stock to the Second Section. In addition, a component stock transferred to the “Kanri-Post” (Posts for stocks under supervision) is in principle a candidate for deletion. Nikkei Underlying Stocks with relatively low liquidity, based on trading value and rate of price fluctuation over the past five years, may be deleted by Nikkei. Upon deletion of a stock from the Nikkei Underlying Stocks, Nikkei Inc. will select a replacement for such deleted Nikkei Underlying Stock in accordance with certain criteria. In an exceptional case, a newly listed stock in the First Section of the TSE that is recognized by Nikkei Inc. to be representative of a market may be added to the Nikkei Underlying Stocks. In such a case, an existing Underlying Stock with low trading volume and deemed not to be representative of a market will be deleted by Nikkei Inc.

A list of the issuers of the Nikkei Underlying Stocks constituting the Nikkei® 225 Index is available from the Nikkei Economic Electronic Databank System and from the Stock Market Indices Data Book published by Nikkei Inc. Nikkei Inc. may delete, add or substitute any stock underlying the Nikkei® 225 Index. Nikkei Inc. first calculated and published the Nikkei® 225 Index in 1970.

License Agreement with Nikkei Inc.

We have entered into an agreement with Nikkei Inc. providing us and certain of our affiliates or subsidiaries identified in that agreement with a non-exclusive license and, for a fee, with the right to use the Nikkei® 225 Index, which is owned and published by Nikkei Inc., in connection with certain securities, including the Securities offered hereby.

Our license agreement with Nikkei Inc. provides that Nikkei Inc. will assume no obligation or responsibility for use of the Nikkei® 225 Index by us or our affiliates and that all use and implementation relating to the license agreement shall be conducted exclusively at the risk of Deutsche Bank AG.

"NIKKEI® 225 INDEX" IS AN INTELLECTUAL PROPERTY OF NIKKEI INC. PRIOR TO JANUARY 1, 2007, NIKKEI INC. WAS KNOWN AS NIHON KEIZAI SHIMBUN, INC. "NIKKEI", "NIKKEI STOCK AVERAGE", AND "NIKKEI 225" ARE THE SERVICE MARKS OF NIKKEI INC. AND HAVE BEEN LICENSED FOR USE FOR CERTAIN PURPOSES BY DEUTSCHE BANK AG. NIKKEI INC. RESERVES ALL RIGHTS, INCLUDING COPYRIGHT, TO THE NIKKEI® 225 INDEX. NIKKEI DIGITAL MEDIA, INC., A WHOLLY OWNED SUBSIDIARY OF NIKKEI INC., CALCULATES AND DISSEMINATES THE NIKKEI® 225 INDEX UNDER EXCLUSIVE AGREEMENT WITH NIKKEI INC. NIKKEI INC. AND NIKKEI DIGITAL MEDIA, INC. ARE COLLECTIVELY REFERRED TO AS THE "INDEX SPONSOR."

THE SECURITIES ARE NOT IN ANY WAY SPONSORED, ENDORSED OR PROMOTED BY THE INDEX SPONSOR. THE INDEX SPONSOR DOES NOT MAKE ANY WARRANTY OR REPRESENTATION WHATSOEVER, EXPRESS OR IMPLIED, EITHER AS TO THE RESULTS TO BE OBTAINED AS TO THE USE OF THE NIKKEI® 225 INDEX OR THE FIGURE AS WHICH THE NIKKEI® 225 INDEX STANDS AT ANY PARTICULAR DAY OR OTHERWISE. NIKKEI® 225 INDEX IS COMPILED AND CALCULATED SOLELY BY THE INDEX SPONSOR. HOWEVER, THE INDEX SPONSOR SHALL NOT BE LIABLE TO ANY PERSON FOR ANY ERROR IN THE NIKKEI® 225 INDEX, AND THE INDEX SPONSOR SHALL NOT BE UNDER ANY OBLIGATION TO ADVISE ANY PERSON, INCLUDING A PURCHASER OR SELLER OF THE SECURITIES, OF ANY ERROR THEREIN.

IN ADDITION, THE INDEX SPONSOR GIVES NO ASSURANCE REGARDING ANY MODIFICATION OR CHANGE IN ANY METHODOLOGY USED IN CALCULATING THE NIKKEI® 225 INDEX AND IS UNDER NO OBLIGATION TO CONTINUE THE CALCULATION, PUBLICATION AND DISSEMINATION OF THE NIKKEI® 225 INDEX.

The Tokyo Stock Exchange

The TSE is one of the world's largest securities exchanges in terms of market capitalization. Trading hours are currently from 9:00 a.m. to 11:00 a.m. and from 12:30 p.m. to 3:00 p.m., Tokyo time, Monday through Friday.

Due to the time zone difference, on any normal trading day the TSE will close prior to the opening of business in New York City on the same calendar day. Therefore, the closing level of the Nikkei® 225 Index on a trading day will generally be available in the United States by the opening of business on the same calendar day.

The TSE has adopted certain measures, including daily price floors and ceilings on individual stocks, intended to prevent any extreme short-term price fluctuations resulting from order imbalances. In general, any stock listed on the TSE cannot be traded at a price lower than the applicable price floor or higher than the applicable price ceiling. These price floors and ceilings are expressed in absolute Japanese yen, rather than percentage limits based on the closing price of the stock on the previous trading day. In addition, when there is a major order imbalance in a listed stock, the TSE posts a "special bid quote" or a "special asked quote" for that stock at a specified higher or lower price level than the stock's last sale price in order to solicit counter-orders and balance supply and demand for the stock. Prospective investors should also be aware that the TSE may suspend the trading of individual stocks in certain limited and extraordinary circumstances, including, for example, unusual trading activity in that stock. As a result, changes in the Nikkei® 225 Index may be limited by price limitations or special quotes, or by suspension of trading, on individual stocks that make up the Nikkei® 225 Index, and these limitations, in turn, may adversely affect the value of the Securities.

Discontinuation of the Nikkei® 225 Index; Alteration of Method of Calculation

If Nikkei Inc. discontinues publication of the Nikkei® 225 Index, and Nikkei Inc. or another entity publishes a successor or substitute index that the calculation agent determines, in its sole discretion, to be comparable to the discontinued Nikkei® 225 Index (such successor or substitute index being referred to herein as a “**Nikkei successor index**”), then any Nikkei® 225 Index closing level will be determined by reference to the level of such Nikkei successor index at the close of trading on the TSE (2nd session) or the relevant exchange or market for the successor index on the Final Valuation Date or other relevant date.

Upon any selection by the calculation agent of a Nikkei successor index, the calculation agent will cause written notice thereof to be promptly furnished to the trustee, to us and to the holders of the Securities.

If Nikkei Inc. discontinues publication of the Nikkei® 225 Index prior to, and such discontinuance is continuing on, the Final Valuation Date or other relevant date, and the calculation agent determines, in its sole discretion, that no successor index is available at such time, or the calculation agent has previously selected a Nikkei successor index and publication of such Nikkei successor index is discontinued prior to and such discontinuation is continuing on the Final Valuation Date or other relevant date, then the calculation agent will determine the index closing level for the Nikkei® 225 Index for such date. The index closing level for the Nikkei® 225 Index will be computed by the calculation agent in accordance with the formula for and method of calculating the Nikkei® 225 Index or Nikkei successor index, as applicable, last in effect prior to such discontinuance, using the closing price (or, if trading in the relevant Securities has been materially suspended or materially limited, its good faith estimate of the closing price that would have prevailed but for such suspension or limitation) at the close of the principal trading session on such date of each security most recently comprising the Nikkei® 225 Index or Nikkei successor index, as applicable. Notwithstanding these alternative arrangements, discontinuation of the publication of the Nikkei® 225 Index or Nikkei successor index, as applicable, on the relevant exchange may adversely affect the value of the Securities.

If at any time the method of calculating the Nikkei® 225 Index or a Nikkei successor index, or the level thereof, is changed in a material respect, or if the Nikkei® 225 Index or a Nikkei successor index is in any other way modified so that the Nikkei® 225 Index or such Nikkei successor index does not, in the opinion of the calculation agent, fairly represent the level of the Nikkei® 225 Index or such Nikkei successor index had such changes or modifications not been made, then, from and after such time, the calculation agent will, at the close of business in New York City on each date on which the Nikkei® 225 Index closing level is to be determined, make such calculations and adjustments as, in the good faith judgment of the calculation agent, may be necessary in order to arrive at a level of a stock index comparable to the Nikkei® 225 Index or such Nikkei successor index, as the case may be, as if such changes or modifications had not been made, and the calculation agent will calculate the Nikkei® 225 Index closing level with reference to the Nikkei® 225 Index or such Nikkei successor index, as adjusted. Accordingly, if the method of calculating the Nikkei® 225 Index or a Nikkei successor index is modified so that the level of the Nikkei® 225 Index or such Nikkei successor index is a fraction of what it would have been if there had been no such modification (*e.g.*, due to a split in the Nikkei® 225 Index or such Nikkei successor index), then the calculation agent will adjust its calculation of the Nikkei® 225 Index or such Nikkei successor index in order to arrive at a level of the Nikkei® 225 Index or such Nikkei successor index as if there had been no such modification (*e.g.*, as if such split had not occurred).

The FTSE® 100 Index

We have derived all information contained in this term sheet regarding the FTSE® 100 Index, including, without limitation, its make-up, method of calculation and changes in its components, from publicly available information. Such information reflects the policies of, and is subject to change by, FTSE International Limited ("**FTSE**"). The FTSE® 100 Index was developed by FTSE and is calculated, maintained and published by FTSE. We make no representation or warranty as to the accuracy or completeness of such information.

The FTSE® 100 Index is an index calculated, published and disseminated by FTSE, a company owned equally by the London Stock Exchange (the "**LSE**") and The Financial Times Limited ("**FT**"), in association with the Institute and the Faculty of Actuaries. The FTSE® 100 Index measures the composite price performance of stocks of the largest 100 companies (determined on the basis of market capitalization) traded on the LSE. Publication of the FTSE® 100 Index began in February 1984.

The FTSE® 100 Index is calculated by (i) multiplying the per share price of each stock included in the FTSE® 100 Index by the number of outstanding shares, (ii) calculating the sum of all these products (such sum referred to hereinafter as the "**FTSE Aggregate Market Value**") as of the starting date of the FTSE® 100 Index, (iii) dividing the FTSE Aggregate Market Value by a divisor which represents the FTSE Aggregate Market Value on the base date of the FTSE® 100 Index and which can be adjusted to allow changes in the issued share capital of individual underlying stocks including the deletion and addition of stocks, the substitution of stocks, stock dividends and stock splits to be made without distorting the FTSE® 100 Index and (iv) multiplying the result by 1,000. Because of such capitalization weighting, movements in share prices of companies with relatively larger market capitalization will have a greater effect on the level of the entire FTSE® 100 than will movements in share prices of companies with relatively smaller market capitalization.

The 100 stocks included in the FTSE® 100 Index (the "**FTSE Underlying Stocks**") were selected from a reference group of stocks trading on the LSE which were selected by excluding certain stocks that have low liquidity based on public float, accuracy and reliability of prices, size and number of trading days. The FTSE Underlying Stocks were selected from this reference group by selecting 100 stocks with the largest market value. A list of the issuers of the FTSE Underlying Stocks is available from FTSE.

The FTSE® 100 Index is reviewed quarterly by an Index Steering Committee of the LSE in order to maintain continuity in the level. The FTSE Underlying Stocks may be replaced, if necessary, in accordance with deletion/addition rules which provide generally for the removal and replacement of a stock from the FTSE® 100 Index if such stock is delisted or its issuer is subject to a takeover offer that has been declared unconditional or it has ceased, in the opinion of the Index Steering Committee, to be a viable component of the FTSE® 100 Index. To maintain continuity, a stock will be added at the quarterly review if it has risen to 90th place or above and a stock will be deleted if at the quarterly review it has fallen to 111th place or below, in each case ranked on the basis of market capitalization.

License Agreement with FTSE

We have entered into an agreement with FTSE providing us and certain of our affiliates or subsidiaries identified in that agreement with a non-exclusive license and, for a fee, with the right to use the FTSE® 100 Index, which is owned and published by FTSE, in connection with certain securities, including the Securities.

The Securities are not sponsored, endorsed, sold or promoted by FTSE or by the LSE or by FT. Neither FTSE, the LSE nor FT makes any representation or warranty, express or implied, to the owners of the Securities or any member of the public regarding the advisability of investing in securities generally or in the Securities particularly, or the ability of the FTSE® 100 Index to track general stock market performance. FTSE, the LSE, and FT's only relationship to Deutsche Bank AG is the licensing of certain trademarks and trade names of FTSE, respectively, without regard to Deutsche Bank AG or the Securities. FTSE, the LSE and FT have no obligation to take the needs of Deutsche Bank AG or the holders of the Securities into consideration in determining, composing or calculating the FTSE® 100 Index. Neither FTSE nor the LSE nor FT is responsible for and has not participated in the determination of the timing, price or quantity of the Securities to be issued or in the determination or calculation of the amount due at maturity of the Securities. Neither FTSE nor the LSE nor FT has any obligation or liability in connection with the administration, marketing or trading of the Securities.

The Securities are not in any way sponsored, endorsed, sold or promoted by FTSE, the LSE or FT, and neither FTSE, the LSE nor FT makes any warranty or representation whatsoever, expressly or impliedly, either as to the results to be obtained from the use of the FTSE® 100 Index and/or the figure at which the said Index stands at any particular time on any particular day or otherwise. The FTSE® 100 Index is compiled and calculated by FTSE. However, neither FTSE, the LSE nor FT shall be liable (whether in negligence or otherwise) to any person for any error in the FTSE® 100 Index and neither FTSE nor the LSE nor FT shall be under any obligation to advise any person of any error therein.

"FTSE®", "FT-SE®" and "Footsie®" are trade marks of the London Stock Exchange Plc and The Financial Times Limited and are used by FTSE International Limited under license. **"All-World", "All-Share" and "All-Small"** are trade marks of FTSE International Limited."

Discontinuation of the FTSE® 100 Index; Alteration of Method of Calculation

If FTSE discontinues publication of the FTSE® 100 Index and FTSE or another entity publishes a successor or substitute index that the calculation agent determines, in its sole discretion, to be comparable to the discontinued FTSE® 100 Index (such index being referred to herein as a **"FTSE successor index"**), then the FTSE® 100 Index closing level will be determined by reference to the level of such FTSE successor index at the close of trading on the relevant exchange or market for the FTSE successor index on the Final Valuation Date or other relevant date.

Upon any selection by the calculation agent of a FTSE successor index, the calculation agent will cause written notice thereof to be promptly furnished to the trustee, to us and to the holders of the Securities.

If FTSE discontinues publication of the FTSE® 100 Index prior to, and such discontinuation is continuing on, the Final Valuation Date or other relevant date, and the calculation agent determines, in its sole discretion, that no FTSE successor index is available at such time, or the calculation agent has previously selected a FTSE successor index and publication of such FTSE successor index is discontinued prior to, and such discontinuation is continuing on, the Final Valuation Date or other relevant date, then the calculation agent will determine the FTSE® 100 Index closing level for such date. The FTSE® 100 Index closing level will be computed by the calculation agent in accordance with the formula for and method of calculating the FTSE® 100 Index or FTSE successor index, as applicable, last in effect prior to such discontinuation, using the closing price (or, if trading in the relevant securities has been materially suspended or materially limited, its good faith estimate of the closing price that would have prevailed but for

such suspension or limitation) at the close of the principal trading session on such date of each security most recently composing the FTSE® 100 Index or FTSE successor index, as applicable. Notwithstanding these alternative arrangements, discontinuation of the publication of the FTSE® 100 Index or FTSE successor index, as applicable, on the relevant exchange may adversely affect the value of the Securities.

If at any time the method of calculating the FTSE® 100 Index or a FTSE successor index, or the level thereof, is changed in a material respect, or if the FTSE® 100 Index or a FTSE successor index is in any other way modified so that the FTSE® 100 Index or such FTSE successor index does not, in the opinion of the calculation agent, fairly represent the level of the FTSE® 100 Index or such FTSE successor index had such changes or modifications not been made, then the calculation agent will, at the close of business in New York City on each date on which the FTSE® 100 Index closing level is to be determined, make such calculations and adjustments as, in the good faith judgment of the calculation agent, may be necessary in order to arrive at a level of a stock index comparable to the FTSE™ 100 Index or such FTSE successor index, as the case may be, as if such changes or modifications had not been made, and the calculation agent will calculate the FTSE® 100 Index closing level with reference to the FTSE® 100 Index or such FTSE successor index, as adjusted. Accordingly, if the method of calculating the FTSE® 100 Index or a FTSE successor index is modified so that the level of the FTSE® 100 Index or such FTSE successor index is a fraction of what it would have been if there had been no such modification (*e.g.*, due to a split in the FTSE® 100 Index or such FTSE successor index), then the calculation agent will adjust the FTSE® 100 Index or such FTSE successor index in order to arrive at a level of the FTSE® 100 Index or such FTSE successor index as if there had been no such modification (*e.g.*, as if such split had not occurred).

Market Disruption Events

Certain events may prevent the calculation agent from calculating the closing level of a Basket Index on the Final Valuation Date and, consequently, the Basket Return. These events may include disruptions or suspensions of trading on the markets as a whole. We refer to these events individually as a “market disruption event.”

With respect to a Basket Index, a “**market disruption event**” means:

- a suspension, absence or material limitation of trading of stocks then constituting 20% or more of the level of such Basket Index (or the relevant successor index) on the relevant exchanges (as defined below) for such securities for more than two hours of trading during, or during the one hour period preceding the close of, the principal trading session on such relevant exchange; or
- a breakdown or failure in the price and trade reporting systems of any relevant exchange as a result of which the reported trading prices for stocks then constituting 20% or more of the level of such Basket Index (or the relevant successor index) during the one hour preceding the close of the principal trading session on such relevant exchange are materially inaccurate; or
- a suspension, absence or material limitation of trading on any major securities market for trading in futures or options contracts related to such Basket Index (or the relevant successor index) for more than two hours of trading during, or during the one hour period preceding the close of, the principal trading session on such market; or
- a decision to permanently discontinue trading in the relevant futures or options contracts;

in each case, as determined by the calculation agent in its sole discretion; and

- a determination by the calculation agent in its sole discretion that the event described above materially interfered with our ability or the ability of any of our affiliates to adjust or unwind all or a material portion of any hedge with respect to the Securities.

For the purpose of determining whether a market disruption event exists at any time, if trading in a security included in any Basket Index is materially suspended or materially limited at that time, then the relevant percentage contribution of that security to the level of the disrupted Basket Index shall be based on a comparison of:

- the portion of the level of the disrupted Basket Index attributable to that security, relative to
- the overall level of the disrupted Basket Index,

in each case, immediately before that suspension or limitation.

For purposes of determining whether a market disruption event has occurred with respect to a Basket Index:

- a limitation on the hours or number of days of trading will not constitute a market disruption event if it results from an announced change in the regular business hours of the relevant exchange or market;
- limitations pursuant to the rules of any relevant exchange similar to NYSE Rule 80A (or any applicable rule or regulation enacted or promulgated by any other self-regulatory organization or any government agency of scope similar to NYSE Rule 80A as determined by the calculation agent) on trading during significant market fluctuations will constitute a suspension, absence or material limitation of trading;
- a suspension of trading in futures or options contracts on a Basket Index by the primary securities market trading in such contracts by reason of:
 - a price change exceeding limits set by such exchange or market;
 - an imbalance of orders relating to such contracts; or
 - a disparity in bid and ask quotes relating to such contracts

will, in each such case, constitute a suspension, absence or material limitation of trading in futures or options contracts related to that Basket Index; and

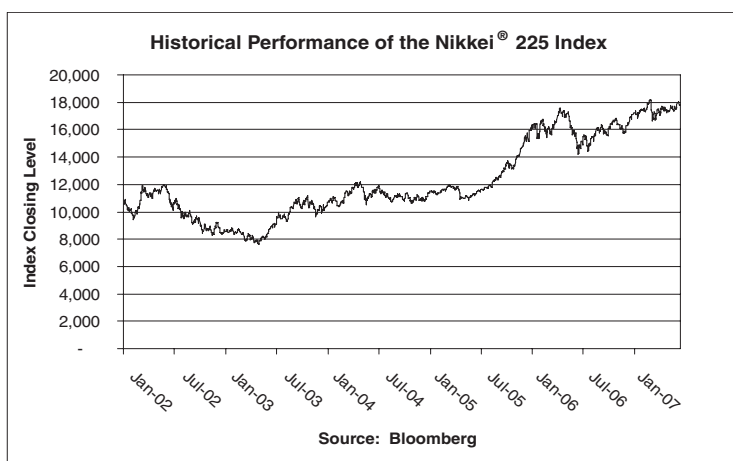
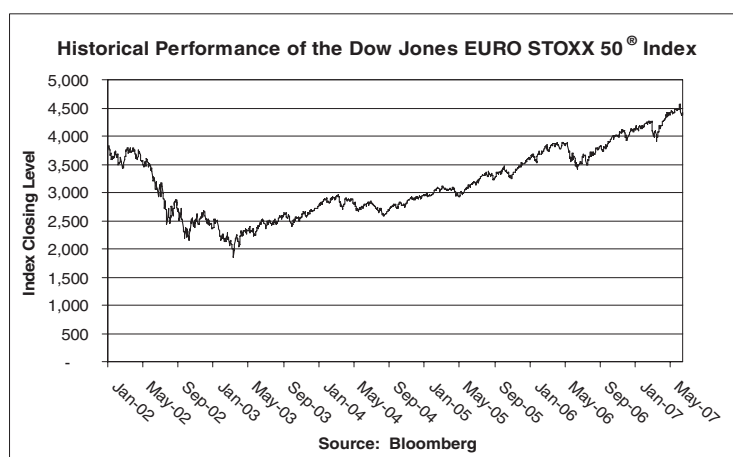
- a “suspension, absence or material limitation of trading” on any relevant exchange or on the primary market on which futures or options contracts related to the applicable Basket Index are traded will not include any time when such market is itself closed for trading under ordinary circumstances.

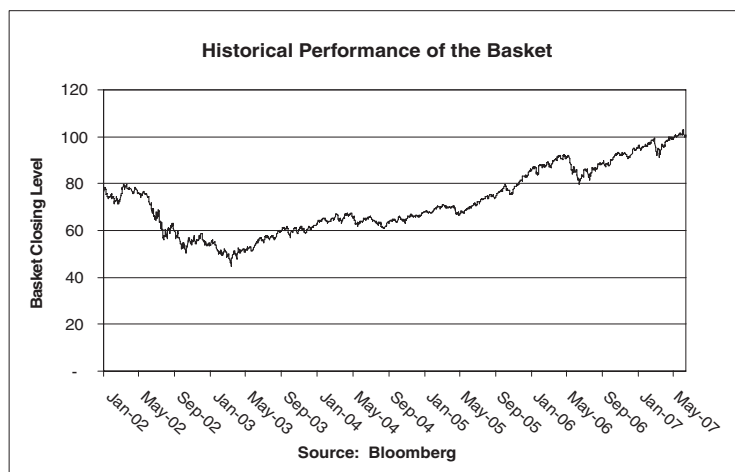
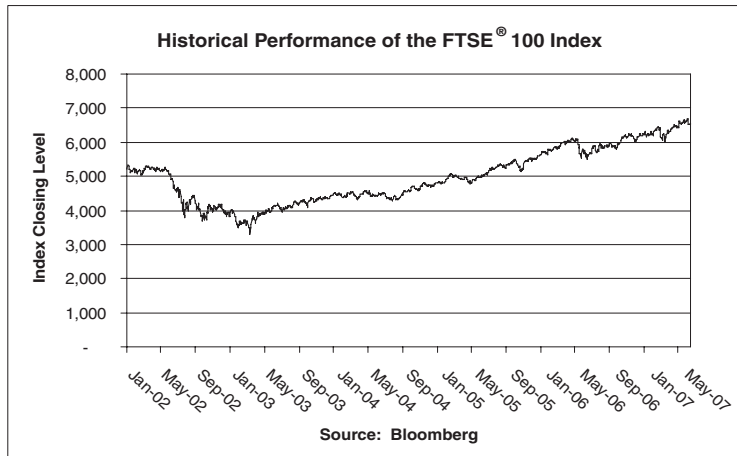
“Relevant exchange” means the primary exchange or market of trading for any security (or any combination thereof) then included in the relevant Basket Index or any successor index.

Historical Information

The following graphs show the historical performance of the Dow Jones EURO STOXX 50[®] Index, the Nikkei[®] 225 Index, the FTSE[®] 100 Index and the Basket as a whole from January 2, 2002 through June 13, 2007. The closing level of the Dow Jones EURO STOXX 50[®] Index on June 13, 2007 was 4401.68. The closing level of the Nikkei[®] 225 Index on June 13, 2007 was 17732.77. The closing level of the FTSE[®] 100 Index on June 13, 2007 was 6559.60.

We obtained the various Basket Index closing levels below from Bloomberg Financial Markets. We make no representation or warranty as to the accuracy or completeness of the information obtained from Bloomberg Financial Markets. **The historical levels of each Basket Index and of the Basket should not be taken as an indication of future performance, and no assurance can be given as to the closing level of any Basket Index on the Final Valuation Date. We cannot give you assurance that the performance of the Basket Indices will result in the return of your initial investment.**





Supplemental Underwriting Information

Deutsche Bank Securities Inc. and Deutsche Bank Trust Company Americas, acting as agents for Deutsche Bank AG, will not receive a commission in connection with the sale of the Securities. See “Underwriting” in the accompanying product supplement.