

UNITED STATES  
SECURITIES AND EXCHANGE COMMISSION  
Washington, D.C. 20549

OMB APPROVAL
OMB Number: 3235-0123
Expires: Oct. 31, 2023
Estimated average burden hours per response: 12
SEC FILE NUMBER
8-14299

ANNUAL REPORTS  
FORM X-17A-5  
PART III

FACING PAGE

Information Required Pursuant to Rules 17a-5, 17a-12, and 18a-7 under the Securities Exchange Act of 1934

FILING FOR THE PERIOD BEGINNING 07/01/22 AND ENDING 06/30/23  
MM/DD/YY MM/DD/YY

A. REGISTRANT IDENTIFICATION

NAME OF FIRM: Wilson-Davis & Company, Inc.

TYPE OF REGISTRANT (check all applicable boxes):

- ☒ Broker-dealer      ☐ Security-based swap dealer      ☐ Major security-based swap participant  
☐ Check here if respondent is also an OTC derivatives dealer

ADDRESS OF PRINCIPAL PLACE OF BUSINESS: (Do not use a P.O. box no.)

236 South Main Street

(No. and Street)

Salt Lake City

Utah

84101

(City)

(State)

(Zip Code)

PERSON TO CONTACT WITH REGARD TO THIS FILING

Lyle Davis

801532-1313

ldavis@wdco.com

(Name)

(Area Code – Telephone Number)

(Email Address)

B. ACCOUNTANT IDENTIFICATION

INDEPENDENT PUBLIC ACCOUNTANT whose reports are contained in this filing\*

Haynie & Company

(Name – if individual, state last, first, and middle name)

1785 West 2320 South

Salt Lake City

Utah

84119

(Address)

(City)

(State)

(Zip Code)

10/20/03

457

(Date of Registration with PCAOB)(if applicable)

(PCAOB Registration Number, if applicable)

FOR OFFICIAL USE ONLY

\* Claims for exemption from the requirement that the annual reports be covered by the reports of an independent public accountant must be supported by a statement of facts and circumstances relied on as the basis of the exemption. See 17 CFR 240.17a-5(e)(1)(ii), if applicable.

Persons who are to respond to the collection of information contained in this form are not required to respond unless the form displays a currently valid OMB control number.

**WILSON-DAVIS & COMPANY, INC.**

**FORM X-17A-5**

**WITH**

**REPORT OF INDEPENDENT REGISTERED PUBLIC ACCOUNTING FIRM**

**YEAR ENDED JUNE 30, 2023**

# **WILSON-DAVIS & COMPANY, INC.**


## **TABLE OF CONTENTS**


	<u>Page</u>
<u>Financial Report</u>	
Report of Independent Registered Public Accounting Firm	1-2
Oath or Affirmation to Financial Statements	3
Statement of Financial Condition	4
Statement of Income	5
Statement of Cash Flows	6-7
Statement of Changes in Stockholders' Equity	8
Statement of Changes in Liabilities Subordinated to Claims of General Creditors	9
Notes to Financial Statements	10-19
Schedule I - Computation of Net Capital	20
Schedule II - Reconciliation to Respondent's Unaudited Computation	21
Schedule III - Computation for Determination of Customer Account Reserve of Broker and Dealers Under Rule 15c3-3 of the Securities and Exchange Commission	22
Schedule IV - Reconciliation of Computation for Determination of Customer Account Reserve Requirements Under Rule 15c3-3	23
Schedule V - Computation for Determination of PAB Account Reserve of Broker and Dealers Under Rule 15c3-3 of the Securities and Exchange Commission	24
Schedule VI - Reconciliation of Computation for Determination of PAB Account Reserve Requirements Under Rule 15c3-3	25
Schedule VII - Information for Possession or Control Requirements Under Rule 15c3-3	26
<u>Compliance Report</u>	
Report of Independent Registered Public Accounting Firm	27
Compliance Report	28
<u>SIPC Report</u>	
Report of Independent Registered Public Accounting Firm on Applying Agreed-Upon Procedures	29-32



1785 West 2320 South  
Salt Lake City, UT 84119

 801-972-4800

 801-972-8941

 [www.HaynieCPAs.com](http://www.HaynieCPAs.com)

## REPORT OF INDEPENDENT REGISTERED PUBLIC ACCOUNTING FIRM

To the Board of Directors and Shareholders  
of Wilson-Davis & Company, Inc.

### Opinion on the Financial Statements

We have audited the accompanying statement of financial condition of Wilson-Davis & Company, Inc. as of June 30, 2023, the related statements of income, changes in stockholders' equity, changes in liabilities subordinated to claims of general creditors, and cash flows for the year then ended, and the related notes (collectively referred to as the "financial statements"). In our opinion, the financial statements present fairly, in all material respects, the financial position of Wilson-Davis & Company, Inc. as of June 30, 2023, and the results of its operations and its cash flows for the year then ended in conformity with accounting principles generally accepted in the United States of America.

### Basis for Opinion

These financial statements are the responsibility of Wilson-Davis & Company, Inc.'s management. Our responsibility is to express an opinion on Wilson-Davis & Company, Inc.'s financial statements based on our audit. We are a public accounting firm registered with the Public Company Accounting Oversight Board (United States) (PCAOB) and are required to be independent with respect to Wilson-Davis & Company, Inc. in accordance with the U.S. federal securities laws and the applicable rules and regulations of the Securities and Exchange Commission and the PCAOB.

We conducted our audit in accordance with the standards of the PCAOB. Those standards require that we plan and perform the audit to obtain reasonable assurance about whether the financial statements are free of material misstatement, whether due to error or fraud. Our audit included performing procedures to assess the risks of material misstatement of the financial statements, whether due to error or fraud, and performing procedures that respond to those risks. Such procedures included examining, on a test basis, evidence regarding the amounts and disclosures in the financial statements. Our audit also included evaluating the accounting principles used and significant estimates made by management, as well as evaluating the overall presentation of the financial statements. We believe that our audit provides a reasonable basis for our opinion.

### Auditor's Report on Supplemental Information

The Schedule I – Computation of Net Capital, Schedule II – Reconciliation to Respondent's Unaudited Computation, Schedule III – Computation for Determination of Customer Account Reserve Requirements of Broker and Dealers Under Rule 15c3-3 of the Securities and Exchange Commission, Schedule IV – Reconciliation of Computation for Determination of Customer Account Reserve Requirements Under Rule 15c3-3, Schedule V – Computation for Determination of PAB Account Reserve of Broker and Dealers Under Rule 15c3-3 of the Securities and Exchange Commission, Schedule VI – Reconciliation of Computation for Determination of PAB Account Reserve Requirements Under Rule 15c3-3, and Schedule VII – Information for Possession or Control Requirements Under Rule 15c3-3, (the Supplemental Information) has been subjected to audit procedures performed in conjunction with the audit of Wilson-Davis & Company, Inc.'s financial statements. The supplemental information is the responsibility of Wilson-Davis & Company, Inc.'s management. Our audit procedures included determining whether the supplemental information reconciles to the financial statements or the underlying accounting and other records, as applicable, and performing procedures to test the completeness and accuracy of the information presented in the supplemental information. In forming our opinion on the supplemental information, we evaluated whether the supplemental information, including its form and content, is presented in conformity with

17 C.F.R. §240.17a-5. In our opinion, the Supplemental Information is fairly stated, in all material respects, in relation to the financial statements as a whole.

*Haynie & Company*

Salt Lake City, Utah  
August 29, 2023

We have served as Wilson-Davis & Company, Inc.'s auditor since 2016.


## OATH OR AFFIRMATION

I, Lyle Davis, swear (or affirm) that, to the best of my knowledge and belief, the financial report pertaining to the firm of Wilson-Davis & Company, Inc., as of 6/30, 2023, is true and correct. I further swear (or affirm) that neither the company nor any partner, officer, director, or equivalent person, as the case may be, has any proprietary interest in any account classified solely as that of a customer.

Signature: \_\_\_\_\_

Title: \_\_\_\_\_

  
Notary Public



### This filing\*\* contains (check all applicable boxes):

- ☒ (a) Statement of financial condition.
- ☐ (b) Notes to consolidated statement of financial condition.
- ☒ (c) Statement of income (loss) or, if there is other comprehensive income in the period(s) presented, a statement of comprehensive income (as defined in § 210.1-02 of Regulation S-X).
- ☒ (d) Statement of cash flows.
- ☒ (e) Statement of changes in stockholders' or partners' or sole proprietor's equity.
- ☒ (f) Statement of changes in liabilities subordinated to claims of creditors.
- ☒ (g) Notes to consolidated financial statements.
- ☒ (h) Computation of net capital under 17 CFR 240.15c3-1 or 17 CFR 240.18a-1, as applicable.
- ☐ (i) Computation of tangible net worth under 17 CFR 240.18a-2.
- ☒ (j) Computation for determination of customer reserve requirements pursuant to Exhibit A to 17 CFR 240.15c3-3.
- ☐ (k) Computation for determination of security-based swap reserve requirements pursuant to Exhibit B to 17 CFR 240.15c3-3 or Exhibit A to 17 CFR 240.18a-4, as applicable.
- ☒ (l) Computation for Determination of PAB Requirements under Exhibit A to § 240.15c3-3.
- ☒ (m) Information relating to possession or control requirements for customers under 17 CFR 240.15c3-3.
- ☐ (n) Information relating to possession or control requirements for security-based swap customers under 17 CFR 240.15c3-3(p)(2) or 17 CFR 240.18a-4, as applicable.
- ☒ (o) Reconciliations, including appropriate explanations, of the FOCUS Report with computation of net capital or tangible net worth under 17 CFR 240.15c3-1, 17 CFR 240.18a-1, or 17 CFR 240.18a-2, as applicable, and the reserve requirements under 17 CFR 240.15c3-3 or 17 CFR 240.18a-4, as applicable, if material differences exist, or a statement that no material differences exist.
- ☐ (p) Summary of financial data for subsidiaries not consolidated in the statement of financial condition.
- ☒ (q) Oath or affirmation in accordance with 17 CFR 240.17a-5, 17 CFR 240.17a-12, or 17 CFR 240.18a-7, as applicable.
- ☒ (r) Compliance report in accordance with 17 CFR 240.17a-5 or 17 CFR 240.18a-7, as applicable.
- ☐ (s) Exemption report in accordance with 17 CFR 240.17a-5 or 17 CFR 240.18a-7, as applicable.
- ☐ (t) Independent public accountant's report based on an examination of the statement of financial condition.
- ☒ (u) Independent public accountant's report based on an examination of the financial report or financial statements under 17 CFR 240.17a-5, 17 CFR 240.18a-7, or 17 CFR 240.17a-12, as applicable.
- ☒ (v) Independent public accountant's report based on an examination of certain statements in the compliance report under 17 CFR 240.17a-5 or 17 CFR 240.18a-7, as applicable.
- ☐ (w) Independent public accountant's report based on a review of the exemption report under 17 CFR 240.17a-5 or 17 CFR 240.18a-7, as applicable.
- ☒ (x) Supplemental reports on applying agreed-upon procedures, in accordance with 17 CFR 240.15c3-1e or 17 CFR 240.17a-12, as applicable.
- ☒ (y) Report describing any material inadequacies found to exist or found to have existed since the date of the previous audit, or a statement that no material inadequacies exist, under 17 CFR 240.17a-12(k).
- ☐ (z) Other: \_\_\_\_\_

**\*\*To request confidential treatment of certain portions of this filing, see 17 CFR 240.17a-5(e)(3) or 17 CFR 240.18a-7(d)(2), as applicable.**



**WILSON-DAVIS & COMPANY, INC.**  
**STATEMENT OF FINANCIAL CONDITION**  
**JUNE 30, 2023**

**ASSETS**

**Assets:**

Cash and cash equivalents	\$ 9,094,381
Cash segregated in accordance with Federal regulations - customers	26,764,260
Cash segregated in accordance with Federal regulations - PAB	200,715
Receivables from broker dealers and clearing organization	782,515
Receivables from customers, net of allowance for doubtful accounts of \$10,000	195,689
Trading securities, at market value	3,598
Prepaid income tax	313,286
Commissions receivable	14,181
Cash deposits with clearing organization and other broker dealers	2,572,864
Property and equipment, at cost, less accumulated depreciation and amortization of \$341,741	34,307
Operating lease right-of-use asset	146,247
Other assets	466,165
<b>Total assets</b>	<b><u>\$ 40,588,208</u></b>

**LIABILITIES AND STOCKHOLDERS' EQUITY**

**Liabilities:**

Payables to customers	\$ 27,944,467
Accounts of and payables to officers and directors	679,775
Accounts payable and accrued expenses	793,596
Commissions, payroll and payroll taxes payable	207,934
Accrued contingent liability	100,000
Payables to broker dealers and clearing organization	19,648
Subordinated borrowings from officers and directors	650,000
Trading account deposit	100,000
Operating lease liability	155,720
Deferred tax liability	900
<b>Total liabilities</b>	<b><u>30,652,040</u></b>

**Stockholders' equity:**

Common stock, \$.10 par value, 1,000,000 shares authorized, 410,000 shares issued and outstanding	41,000
Additional paid-in capital	303,837
Retained earnings	9,591,331
<b>Total stockholders' equity</b>	<b><u>9,936,168</u></b>

<b>Total liabilities and stockholders' equity</b>	<b><u>\$ 40,588,208</u></b>
---	-----------------------------

The accompanying notes are an integral part  
of the financial statements.

**WILSON-DAVIS & COMPANY, INC.**  
**STATEMENT OF INCOME**  
**FOR THE YEAR ENDED JUNE 30, 2023**

**Revenues:**

Commissions	\$ 6,421,586
Vetting fees	1,217,100
Fees charged to customers	1,024,015
Clearing fees	413,870
Net (losses) on firm trading accounts	(5,302)
Interest income	1,492,655
Other	<u>18,150</u>
<b>Total revenues</b>	<b><u>10,582,074</u></b>

**Expenses:**

Compensation, payroll taxes and benefits	5,168,625
Data processing and clearing costs	2,385,826
Regulatory, professional fees and related expenses	1,525,785
Communications	595,195
Occupancy and equipment	250,562
Transfer fees	174,078
Bank charges	105,442
Interest	83,211
Bad debts	18,248
Other expense	<u>99,077</u>
<b>Total expenses</b>	<b><u>10,406,049</u></b>

**Income before income taxes**

176,025

Income tax expense

44,691

**Net income**

**\$ 131,334**

The accompanying notes are an integral part  
of the financial statements.



**WILSON-DAVIS & COMPANY, INC.**  
**STATEMENT OF CASH FLOWS**  
**FOR THE YEAR ENDED JUNE 30, 2023**

**Cash Flows from Operating Activities:**

Net income		\$ 131,334
Noncash revenue and expense adjustments:		
Depreciation and amortization expense	28,530	
Change in allowance for doubtful accounts	(60,000)	
Change in deferred income taxes	8,900	
Loss on disposal of fixed assets	7,266	
(Increase) decrease in assets:		
Receivables from broker dealers and clearing organization	97,461	
Receivables from customers	1,035,770	
Trading securities, at market value	22,940	
Commissions receivable	396	
Cash deposits with clearing organization and other broker dealers	(1,036,095)	
Income tax receivable	363,962	
Operating lease right-of-use asset	159,764	
Other assets	(45,130)	
Increase (decrease) in liabilities:		
Payables to customers	(21,653,562)	
Accounts of and payables to officers and directors	(1,251,494)	
Accounts payable and accrued expenses	(311,669)	
Commissions, payroll and payroll taxes payable	(60,919)	
Payables to broker dealers and clearing organization	(421,224)	
Operating lease liability	(163,288)	(23,278,392)
<b>Net cash (used for) operating activities</b>		<u>(23,147,058)</u>

**Cash Flows from Investing Activities:**

Cash paid for purchase of other investments	(2,109)	
<b>Net cash (used for) investing activities</b>		<u>(2,109)</u>

**Cash Flows from Financing Activities:**

Dividends paid	(41,000)	
<b>Net cash (used for) financing activities</b>		<u>(41,000)</u>

<b>Net (decrease) in cash and restricted cash</b>	(23,190,167)
---	--------------

Cash and restricted at beginning of year	<u>59,249,523</u>
--	-------------------

<b>Cash and restricted cash at end of year</b>	<u><u>\$ 36,059,356</u></u>
--	-----------------------------

Continued - next page

The accompanying notes are an integral part  
of the financial statements.

**WILSON-DAVIS & COMPANY, INC.**  
**STATEMENT OF CASH FLOWS**  
**FOR THE YEAR ENDED JUNE 30, 2023**

Continued -

**Supplemental disclosures of cash flow information:**

1. Cash paid for:

Interest	<u>\$ 83,211</u>
Income taxes	<u>\$ 277,957</u>

2. Schedule of Non-cash Transactions:

Fixed assets with a cost and accumulated depreciation of \$19,320 and \$19,151, respectively, were disposed of during the fiscal year ended June 30, 2023. No proceeds on disposal were received.

Idle assets with a cost of \$7,097 were disposed of during the fiscal year ended June 30, 2023. No proceeds on disposal were received.

The Company renewed a lease agreement for office space that increased the right-of-use asset and lease liability by \$25,372 during the fiscal year ended June 30, 2023.

The accompanying notes are an integral part  
of the financial statements.

**WILSON-DAVIS & COMPANY, INC.**  
**STATEMENT OF CHANGES IN STOCKHOLDERS' EQUITY**  
**FOR THE YEAR ENDED JUNE 30, 2023**

	<u>Common Stock</u>	<u>Additional Paid-in Capital</u>	<u>Retained Earnings</u>	<u>Total</u>
Balances - July 01, 2022	\$ 41,000	\$ 303,837	\$ 9,500,997	\$ 9,845,834
Increased by:				
Net income	--	--	131,334	131,334
Decreased by:				
Dividends paid	<u>--</u>	<u>--</u>	<u>(41,000)</u>	<u>(41,000)</u>
Balances - June 30, 2023	<u>\$ 41,000</u>	<u>\$ 303,837</u>	<u>\$ 9,591,331</u>	<u>\$ 9,936,168</u>

The accompanying notes are an integral part  
of the financial statements.

**WILSON-DAVIS & COMPANY, INC.**  
**STATEMENT OF CHANGES IN LIABILITIES SUBORDINATED TO**  
**CLAIMS OF GENERAL CREDITORS**  
**FOR THE YEAR ENDED JUNE 30, 2023**

Subordinated Borrowings; July 01, 2022	\$ 650,000
Issuance of new loan	--
Principal payments on loans	<u>--</u>
Subordinated Borrowings; June 30, 2023	<u><u>\$ 650,000</u></u>

The accompanying notes are an integral part  
of the financial statements.

**WILSON-DAVIS & COMPANY, INC.**  
**NOTES TO FINANCIAL STATEMENTS**  
**JUNE 30, 2023**

**1. SUMMARY OF SIGNIFICANT ACCOUNTING POLICIES**

**a. Nature of Business**

The Company is a securities broker and dealer, dealing in over-the-counter and listed securities. The Company is registered with the Securities and Exchange Commission (SEC) and is a member of the Financial Industry Regulatory Authority (FINRA).

Revenue is derived principally from trading in securities for its own account and for the accounts of customers for which a commission is received.

The Company has operations in Utah, Arizona, California, Colorado, Florida, New York, Oklahoma and Texas. Transactions for customers are principally in the states where the Company operates, however, some customers are located in other states in which the Company is registered. Principal trading activities are conducted with other broker dealers throughout the United States.

**b. Basis of Accounting**

Revenues and expenses are recorded on the accrual basis of accounting in accordance with accounting principals generally accepted in the United States.

**c. Revenue Recognition**

The Company recognizes revenue in accordance with ASC 606 using the modified retrospective method. This revenue recognition guidance requires that an entity recognize revenue to depict the transfer of promised goods or services to customers in an amount that reflects the consideration to which the entity expects to be entitled in exchange for those goods or services. The guidance requires an entity to follow a five-step model to (a) identify the contract(s) with a customer, (b) identify the performance obligations in the contract, (c) determine the transaction price, (d) allocate the transaction price to the performance obligations in the contract, and (e) recognize revenue when the entity satisfies a performance obligation.

The Company acts as an agent by selling securities to customers and collecting commissions. The Company recognizes commissions on a trade date basis, which is the day the transaction is executed. The Company believes that the performance obligation is satisfied on the trade date because that is when the security is selected, the price is determined, the trade is executed, and the risks and rewards of ownership have been transferred to/from the customer.

The Company also receives commissions on mutual funds purchased by customers. The Company believes that the performance obligation is not satisfied until the mutual funds are purchased by customers and recognizes the commission at that time.

The Company performs vetting services to customers who wish to convert restricted stock to eligible trading stock. In addition, the Company charges clearing fees to another broker-dealer that it clears trades for. The Company recognizes revenue as the related performance obligations are satisfied.

## Notes to Financial Statements - continued

### d. Cash and Cash Equivalents

Cash and cash equivalents consist of cash in the Company's bank accounts and any highly liquid investments with an initial maturity of three months or less.

### e. Trading Securities

Securities held in the Company's trading account and trading securities sold not yet purchased, consist primarily of over-the-counter securities and are valued based upon quoted market prices. The value of securities that are not readily marketable are estimated by management based upon quoted prices, the number of market makers, trading volume and number of shares held. Unrealized gains and losses are reflected in income in the financial statements.

### f. Property and Equipment

Property and equipment are stated at cost less accumulated depreciation. Depreciation on property and equipment is provided using accelerated and straight-line methods over expected useful lives of three to seven years.

### g. Leases

In February 2016, the FASB issued Accounting Standards Update (ASU) No. 2016-02, Leases. ASU 2016-02 requires a lessee to record a right-of-use asset and a corresponding lease liability on the statement of financial condition for all leases with terms longer than 12 months. Pursuant to this standard, the Company has recorded an operating lease right-of use ("ROU") asset and operating lease liability in the accompanying statement of financial condition as of June 30, 2023.

The Company leases office space under the terms of several operating leases. The determination of whether an arrangement is a lease is made at the lease's inception. Under ASC 842, a contract is (or contains) a lease if it conveys the right to control the use of an identified asset for a period of time in exchange for consideration. Control is defined under the standard as having both the right to obtain substantially all of the economic benefits from use of the asset and the right to direct the use of the asset. Management only reassesses its determination if the terms and conditions of the contract are changed.

ROU assets represent the Company's right to use an underlying asset for the lease term, and lease liabilities represent the Company's obligation to make lease payments. Operating lease ROU assets and liabilities are recognized at the lease commencement date based on the present value of lease payments over the lease term. The Company uses the implicit rate when it is readily determinable. Since the Company's leases do not provide implicit rates, to determine the present value of lease payments, management uses the Company's estimated incremental borrowing rate based on the information available at lease commencement.

### h. Income Taxes

The Company utilizes the asset and liability method to account for income taxes. The objective of this method is to establish deferred tax assets and liabilities for the temporary differences between net income for financial reporting basis and the tax basis of the Company's assets and liabilities at enacted tax rates expected to be in effect when such amounts are realized.

## Notes to Financial Statements - continued

Income tax expense or benefit is provided based upon the financial statement earnings of the Company. The allowance for doubtful accounts is deductible for financial statement purposes, but not for tax purposes. Depreciation expense is recognized in different periods for tax and financial accounting purposes due to the use of accelerated depreciation methods for income tax purposes. The tax effects of such differences are reported as deferred income taxes in the financial statements.

### i. Fair Value of Financial Instruments

FASB ASC 825-10 *Disclosures about Fair Value of Financial Instruments*, requires disclosure of fair value information about financial instruments, whether or not recognized in the balance sheet. FASB ASC 825-10 excludes certain financial instruments and all nonfinancial instruments from its disclosure requirements.

The fair value of financial instruments classified as current assets or liabilities, including cash and cash equivalents, receivables, accounts payable and accrued expenses approximate carrying value, principally because of the short maturity of those items.

### j. Management Estimates

The preparation of financial statements in conformity with generally accepted accounting principles and prevailing industry practices requires management to make estimates and assumptions regarding trading securities, depreciation and other matters that affect certain reported amounts and disclosures in the financial statements. Accordingly, actual results could differ from those estimates.

## 2. CASH AND RESTRICTED CASH

The following table provides a reconciliation of cash and restricted cash reported within the statement of financial condition with the total of the same such amounts presented in the statement of cash flows.

Cash and cash equivalents	\$ 9,094,381
Cash segregated in accordance with Federal regulations – customers	26,764,260
Cash segregated in accordance with Federal regulations – PAB	<u>200,715</u>
Total cash and restricted cash shown in the statement of cash flows	<u>\$ 36,059,356</u>

## 3. CASH SEGREGATED IN ACCORDANCE WITH FEDERAL REGULATIONS

The Company is required by Rule 15c3-3 of the Securities and Exchange Commission to maintain a cash reserve with respect to customers' transactions and credit balances, on a settlement date basis. Such a reserve is computed weekly using a formula provided by the rule and the reserve account must be separate from all other bank accounts of the Company. The required reserve as of June 30, 2023 was calculated to be \$27,111,239. The Company had \$26,764,260 cash on deposit in the reserve account, which was \$346,979 less than the amount required. On July 3, 2023 the Company deposited \$701,893 to the reserve account in accordance with the rule which resulted in an excess of \$354,914.

The Company is required by Rule 15c3-3 of the Securities and Exchange Commission to maintain a cash reserve with respect to broker-dealer transactions and credit balances. Such a reserve is computed weekly using a formula provided by the rule and the reserve account must be separate from all other bank accounts of the Company. The required reserve as of June 30, 2023 was calculated to be \$100,000. The Company had \$200,715 cash on deposit in the reserve account, which was \$100,715 more than the amount required.



## Notes to Financial Statements – continued

### 4. RECEIVABLES & PAYABLES WITH BROKER DEALERS AND CLEARING ORGANIZATION

At June 30, 2023, amounts receivable and payable with broker dealers and the clearing organization include:

	<u>Receivables</u>	<u>Payables</u>
Due from or to the clearing organization, net	\$ 501,240	\$ 5,153
Fails to deliver and receive	<u>281,275</u>	<u>14,495</u>
Totals	<u>\$ 782,515</u>	<u>\$ 19,648</u>

### 5. CUSTOMER RECEIVABLES AND PAYABLES

Accounts receivable from and payable to customers at June 30, 2023 include cash and margin accounts. Securities owned by customers are held as collateral for any unpaid amounts. Such collateral is not reflected in the financial statements. The Company provides an allowance for doubtful accounts, as needed, for accounts in which collection is uncertain. Management periodically evaluates each account on a case-by-case basis to determine impairment. Accounts that are deemed uncollectible are written off to bad debt expense. Bad debt expense net of bad debt recoveries and trading error adjustments for the year ended June 30, 2023 were \$18,248.

### 6. PROPERTY AND EQUIPMENT

Depreciation expense for the year ended June 30, 2023 was \$28,530. Property and equipment are summarized by major classifications as follows:

Equipment	\$ 150,202
Leasehold improvements	89,087
Software	85,042
Furniture and fixtures	<u>51,717</u>
	376,048
Less accumulated depreciation and amortization	<u>(341,741)</u>
	<u>\$ 34,307</u>

### 7. LINE OF CREDIT

On September 20, 2021 the Company obtained a \$10,000,000 revolving line of credit with its new bank. The interest rate is determined at the time of borrowing as agreed by the Company and the bank. The line of credit currently provides for interest at the bank's overnight rate plus 1.5% and is secured by the assets of the Company. In addition, the line of credit carries an interest rate of 0.5% on its unused portion. The interest cost was \$50,694 for the year ended June 30, 2023. The Company did not have an outstanding balance on the line of credit as of June 30, 2023. The line of credit contains certain loan covenants and advances on the line of credit are payable on demand. Management believes the Company was in compliance with applicable covenants as of June 30, 2023.

## Notes to Financial Statements – continued

### 8. SUBORDINATED LOAN AGREEMENTS

The Company has entered into six subordinated loan agreements totaling \$650,000, all of which is payable to current and former officers and directors of the Company. The agreements renew annually and provide for interest at 5% per annum. The Company anticipates that all notes will be renewed for additional one-year periods, unless circumstances or Company requirements change. The loan principal and interest are unsecured and subordinated in right of payment to all claims of present and future creditors of the Company.

The subordinated loan agreements have been approved by the Financial Industry Regulatory Authority (FINRA) and are available for computing net capital under the Securities and Exchange Commission's uniform net capital rule (see note 15). To the extent that the borrowings are required for compliance with the minimum net capital requirements, they may not be repaid.

### 9. INCOME TAXES

Income taxes are provided at statutory rates for the tax effects of transactions reported in the financial statements and consist of taxes which are due currently and for deferred taxes which relate to timing differences for the expense recognition of the allowance for doubtful accounts, depreciation and net operating loss carryforwards. Income tax expense computed at statutory rates consists of the following:

Federal income tax expense	\$ 28,468
State and local income and franchise taxes	7,323
Change in deferred taxes for current year timing differences	<u>8,900</u>
Income tax expense	<u>\$ 44,691</u>

The actual tax expense differs from the “expected” tax expense computed by applying the U.S. corporate rate of 21 percent as follows:

Computed “expected” federal tax expense	\$ 36,965
Computed “expected” state tax expense	8,801
Computed “expected” state tax deduction	(1,848)
Effect of non-taxable federal income	(481)
Impact of non-deductible expenses	878
Other	<u>376</u>
Income tax expense	<u>\$ 44,691</u>

In accordance with ASU No. 2015-17, “Income Taxes (Topic 740) – Balance Sheet Classification of Deferred Taxes”, the Company reports their deferred tax liabilities and deferred tax assets, together as a single noncurrent item on the balance sheet. Using the applicable combined Federal and state tax rate of 26%, the deferred tax assets and liabilities are as follows:

	<u>Amount</u>	<u>Rate</u>	<u>Tax</u>
<u>Deferred income tax asset</u>			
Allowance for doubtful accounts	\$ 10,000	26%	\$ 2,600
<u>Deferred income tax liability</u>			
Tax depreciation in excess of book depreciation	(\$ 13,300)	26%	<u>(3,500)</u>
Net deferred income tax liability			<u>\$ 900</u>

## Notes to Financial Statements – continued

The FASB has released accounting standards which require reporting entities to utilize different recognition thresholds and measurement requirements for uncertain tax positions than previously required. The Company has no uncertain tax positions that qualify for recognition or disclosure in the financial statements.

The Company files income tax returns in the U.S. federal jurisdiction and various state and local jurisdictions. The Company is no longer subject to U.S. federal, state and local income tax examinations by tax authorities for years before 2019.

### 10. LEASE COMMITMENTS

The Company has operating lease obligations for office space at its headquarters location and two branch offices. The various leases have the following characteristics:

The Company renewed a three-year operating lease for office space in February 2021, which will expire January 31, 2024. The terms of the agreement call for an annual 3% escalation in rents and one three-year renewal option at market rates.

The Company renewed an operating lease for office space in January 2023, which will expire on December 31, 2023. The terms of the agreement call for a fixed rent payment of \$2,163 per month.

The Company entered into a 63-month operating lease for office space in April 2020, which will expire May 31, 2025. The terms of the agreement call for specific annual escalation in rents and two five-year renewal options at market rates.

Rent expense under the three operating agreements totaling \$222,032 was charged to operations during the fiscal year ended June 30, 2023. The future minimum payments required by the office lease agreements in effect at June 30, 2023 are as follows:

<u>Year Ending June 30</u>	<u>Amount</u>
2024	\$ 118,606
2025	<u>42,528</u>
Total lease payments	161,134
Less interest factor	<u>(5,414)</u>
Total operating lease liability	155,720
Less operating lease liability - current portion	<u>115,952</u>
Operating lease liability - long-term portion	<u>\$ 39,768</u>

As disclosed in Note 1, the Company adopted ASU No. 2016-02, *Leases* (Topic 842), which requires leases with durations greater than 12 months to be recognized on the statement of financial condition. The Company uses its estimated cost of capital at lease commencement as its interest rate, as the operating leases do not provide readily determinable implicit interest rates.

## Notes to Financial Statements – continued

The following table presents the Company's lease-related assets and liabilities as of June 30, 2023:

Assets:		
Operating leases	Operating lease right-of-use asset	<u>\$ 146,247</u>
	Total	<u>\$ 146,247</u>
Liabilities:		
Operating leases	Operating lease liability - current portion	\$ 115,952
Operating leases	Operating lease liability - long-term portion	<u>39,768</u>
	Total	<u>\$ 155,720</u>
Weighted-average remaining term		1.29 years
Weighted-average discount rate		4.77%

### 11. RETIREMENT PLANS

The Company maintains a profit sharing and 401(k) retirement plan. All employees who meet certain age and length of service requirements are eligible to participate in the plan. Participants must work a minimum of 1,000 hours per year and become fully vested after six years of service. The plan allows employees to make elective deferrals and provides for discretionary contributions to be determined by the Board of Directors. No profit-sharing contribution was charged to operations for the year ended June 30, 2023.

### 12. RELATED PARTY TRANSACTIONS

#### a. Officer and director accounts

At June 30, 2023, the amounts due to officers and directors consisted of cash balances in security accounts plus accrued compensation totaling \$679,775. Amounts paid or received on these accounts occur in the normal course of business.

#### b. Subordinated borrowings

Six subordinated loan agreements totaling \$650,000 are with current and former officers and directors of the Company (see note 8). Interest expense associated with the subordinated borrowings totaled \$32,500 during the year ended June 30, 2023.

### 13. FAIR VALUE MEASUREMENT

FASB ASC 820 establishes a framework for measuring fair value. Fair value is the price that would be received to sell an asset or paid to transfer a liability in an orderly transaction between market participants at the measurement date. A fair measurement assumes that the transaction to sell the asset or transfer the liability occurs in the principal market for the asset or liability, or in the absence of a principal market, the most advantageous market.

The framework provides a fair value hierarchy that prioritizes the inputs to valuation techniques used to measure fair value. The hierarchy gives the highest priority to unadjusted quoted prices in active markets for identical assets or liabilities (level 1 measurements) and the lowest priority to unobservable inputs (level 3 measurements). The three levels of the fair value hierarchy are described as follows:

*Level 1:* Inputs to the valuation methodology are unadjusted quoted prices for identical assets or liabilities in active markets that the Company has the ability to access.

*Level 2:* Observable inputs other than quoted prices included in Level 1 which are observable for asset or liability either directly or indirectly. These inputs to the valuation methodology include:

- quoted prices for similar assets or liabilities in active markets;
- quoted prices for identical or similar assets or liabilities in inactive markets;
- inputs other than quoted prices that are observable for the asset or liability;
- inputs that are derived principally from or corroborated by observable market data by correlation or other means.

If the asset or liability has a specified (contractual) term, the Level 2 input must be observable for substantially the full term of the asset or liability.

*Level 3:* Unobservable inputs for the asset or liability to the extent relevant observable inputs are not available, representing the Company's own assumption about the assumptions a market participant would use in valuing the asset or liability, and would be based on the best information available.

The asset or liability's fair value measurement level within the fair value hierarchy is based on the lowest level of any input that is significant to the fair value measurement. Valuation techniques used need to maximize the use of observable inputs and minimize the use of unobservable inputs.

The following is a description of the valuation methodologies used for assets measured at fair value:

***Trading Securities*** - Valued at the bid price reported in the active market in which the individual securities are traded.

***Securities sold not yet purchased*** - Valued at the ask price reported in the active market in which the individual securities are traded.

The preceding methods described may produce a fair value calculation that may not be indicative of net realizable value or reflective of future fair values. Furthermore, although the Company believes its valuation methods are appropriate and consistent with other market participants, the use of different methodologies or assumptions to determine the fair value of certain financial instruments could result in a different fair value measurement at the reporting date.

## Notes to Financial Statements – continued

The following table sets forth by level, within the fair value hierarchy, the Company's assets and liabilities (if any) at fair value as of June 30, 2023:

<u>Assets</u>	<u>Level 1</u>	<u>Level 2</u>	<u>Level 3</u>	<u>Total</u>
Trading securities	\$ 3,598	\$ --	\$ --	\$ 3,598
Totals	\$ 3,598	\$ --	\$ --	\$ 3,598

### 14. RISK MANAGEMENT

Transactions involving financial instruments involve varying degrees of market, credit and operating risk. The Company monitors its exposure to risk on a daily basis.

#### Market Risk

Market risk is the potential change in value of the financial instrument caused by unfavorable changes in interest rates and equity prices. Management is responsible for reviewing trading positions, exposure limits, profits and losses, and trading strategies. In the normal course of business, the Company purchases, and makes markets in non-investment grade securities. These activities expose the Company to a higher degree of market risk than is associated with investing or trading in investment grade instruments.

#### Operating Risk

Operating risk focuses on the Company's ability to accumulate, process and communicate information necessary to conduct its daily operations. Deficiencies in technology, financial systems and controls and losses attributable to operational problems all pose potential operating risks. In order to mitigate these risks, the Company has established and maintains an internal control environment which incorporates various control mechanisms throughout the organization. In addition, the Company periodically monitors its technological needs and makes changes as deemed appropriate.

#### Credit Risk

The Company's transactions with customers and other broker dealers are recorded on a trade date basis and are collateralized by the underlying securities. The Company's exposure to credit risk associated with nonperformance by customers or contra brokers is impacted by volatile or illiquid trading markets. Should either the customers or other broker dealers fail to perform, the Company may be required to complete the transactions at prevailing market prices. The Company manages credit risk by monitoring net exposure to individual counterparties on a regular basis. Historically, reserve requirements arising from instruments with off-balance-sheet risk have not been material.

Receivables and payables with clearing and other broker dealers are generally collateralized by cash deposits. Additional cash deposits are requested when considered necessary by the clearing organization or contra broker dealer.

Customer transactions are primarily entered in cash accounts. The Company maintains a few customer margin accounts which exposes the company to credit and market risks. However, this risk is minimized by the Company requirement that margin accounts must maintain at least a 2:1 ratio of securities to margin obligations.

## Notes to Financial Statements – continued

Concentrations of credit risk that arise from financial instruments (whether on or off-balance sheet) exist for groups of counterparties when they have similar economic characteristics that would cause their ability to meet obligations to be similarly affected by economic, industry or geographic factors.

### **Concentration of Credit Risk**

The Company's cash is deposited at one financial institution. Cash accounts at banks are insured by the Federal Deposit Insurance Corporation (FDIC) for up to \$250,000. At June 30, 2023 the Company had approximately \$9,289,394 in excess of the FDIC limit.

## **15. NET CAPITAL REQUIREMENTS**

As a broker dealer, the Company is subject to the uniform net capital rule adopted and administered by the Securities and Exchange Commission. The rule requires maintenance of minimum net capital and prohibits a broker dealer from engaging in securities transactions at a time when its net capital falls below minimum requirements, as those terms are defined by the rule. Under the alternative method permitted by this rule, net capital shall not be less than the greater of \$250,000 or 2% of aggregate debit items arising from customer transactions, as defined. Also, the Company has a minimum requirement based upon the number of securities' markets that the Company maintains. At June 30, 2023 the Company's net capital was \$9,727,713 which was \$9,477,713 in excess of the minimum required.

## **16. COMMITMENTS AND CONTINGENCIES**

On February 27, 2018, an extended hearing panel of the Department of Enforcement of the Financial Industry Regulatory Authority, Inc., Office of Hearing Officers, issued its decision ordering fines aggregating \$1.47 million for violations of the applicable short sales and anti-money laundering rules. The Company appealed the decision to the National Adjudicatory Council (NAC). On December 19, 2019 the NAC issued its decision ordering that the fines be reduced by \$205,000 to an aggregate \$1.265 million. The Company made a timely appeal to the Securities and Exchange Commission (SEC) to hear the case. Pursuant to FINRA Rules, the Company's timely appeal of the decision to the SEC deferred the effectiveness of the findings and sanctions. Due to the disparity in the range of fines of similar cases, the Company believes that the final amount is not reasonably estimable. The Company has booked a contingent liability totaling \$100,000 which represents the estimated low end of the possible range of fines.

## **17. SUBSEQUENT EVENTS**

Management has evaluated subsequent events through August 29, 2023, the date which the financial statements were available to be issued and has determined there are no subsequent events to be reported.



**WILSON-DAVIS & COMPANY, INC.**  
**SUPPLEMENTARY INFORMATION**  
**FOR THE YEAR ENDED**  
**JUNE 30, 2023**

**WILSON-DAVIS & COMPANY, INC.**  
**SCHEDULE I**  
**COMPUTATION OF NET CAPITAL**  
**AS OF JUNE 30, 2023**

Total stockholders' equity		<u>\$ 9,936,168</u>
Deduct: equity not allowable for net capital		<u>--</u>
Add: allowance for doubtful accounts		<u>10,000</u>
Total stockholders' equity qualified for net capital		<u>9,946,168</u>
Liabilities subordinated to claims of general creditors allowable in computation of net capital		<u>650,000</u>
Total capital and allowable subordinated liabilities		<u>10,596,168</u>
Deductions and/or charges:		
Total non-allowable assets from Statement of Financial Condition	<u>\$ 850,772</u>	
Aged fails-to-deliver	<u>16,187</u>	
Aged fails-to-receive	<u>965</u>	
Total deductions and/or charges		<u>867,924</u>
Net capital before haircuts on securities positions		<u>9,728,244</u>
Haircuts on securities:		
Trading and investment securities:		
Stocks and warrants	<u>531</u>	
Money market funds	<u>--</u>	
Undue concentration	<u>--</u>	
Total haircuts		<u>531</u>
Net capital		<u>\$ 9,727,713</u>

See reconciliation to respondent's unaudited computation on page 21.

**WILSON-DAVIS & COMPANY, INC.**  
**SCHEDULE II**  
**RECONCILIATION TO RESPONDENT'S UNAUDITED COMPUTATION**  
**JUNE 30, 2023**

Net capital per respondent's unaudited computation	\$ 9,727,713
Net adjustments to stockholders' equity	--
(Increase) in non-allowable assets	--
(Increase) in aged fails to deliver and receive	--
(Increase) in securities haircuts	<u>--</u>
Net capital per audit	<u><u>\$ 9,727,713</u></u>

**WILSON-DAVIS & COMPANY, INC.**  
**SCHEDULE III**  
**COMPUTATION FOR DETERMINATION OF CUSTOMER ACCOUNT**  
**RESERVE OF BROKER AND DEALERS UNDER RULE 15c3-3 OF THE**  
**SECURITIES AND EXCHANGE COMMISSION**  
**AS OF JUNE 30, 2023**

**CREDIT BALANCES**

Free credit balances and other credit balances in customers' security accounts	\$ 27,208,437	
Monies payable against customers' securities loaned	52,000	
Customers' securities failed to receive	8,000	
Credit balances in firm accounts which are attributable to principal sales to customers	--	
Market value of securities which are in transfer in excess of 40 calendar days and have not been confirmed to be in transfer by the transfer agent or the issuer during the 40 days	3,826	
Other	<u>--</u>	
<b>TOTAL CREDITS</b>		<u>\$ 27,272,263</u>

**DEBIT BALANCES**

Debit balances in customers' cash and margin accounts excluding unsecured accounts and accounts doubtful of collection net of deductions pursuant to Note E, Exhibit A, Rule 15c3-3	166,004	
Failed to deliver of customers' securities not older than 30 calendar days	<u>--</u>	
Aggregate debit items		166,004
Less 3% (for alternative method only – see Rule 15c3-1 (f)(5)(i))		<u>(4,980)</u>
<b>TOTAL DEBITS</b>		<u>161,024</u>

**RESERVE COMPUTATION**

Excess of total debits over total credits	<u>--</u>
Excess of total credits over total debits	<u>27,111,239</u>
Amount held on deposit in "Reserve Bank Account(s)", at end of reporting period	<u>26,764,260</u>
Amount of deposit (or withdrawal)	<u>701,893</u>
New amount in Reserve Bank Account(s) after adding deposit or subtracting withdrawal	<u>\$ 27,466,153</u>
Date of deposit or withdrawal	<u>07/03/23</u>

See reconciliation to respondent's unaudited computation on page 23.

**WILSON-DAVIS & COMPANY, INC.**  
**SCHEDULE IV**  
**RECONCILIATION OF COMPUTATION FOR DETERMINATION**  
**OF CUSTOMER ACCOUNT RESERVE REQUIREMENTS UNDER RULE 15c3-3**  
**JUNE 30, 2023**

	<u>Debits</u>	<u>Credits</u>
Totals per respondent's unaudited computation	\$ 161,024	\$ 27,272,263
Increase in unconfirmed securities at transfer in excess of 40 days	--	--
(Decrease) in principal shorts to customers	--	--
Increase (decrease) in customer accounts	--	--
Increase in customer securities failed to deliver/receive	--	--
(Increase) in 3% of debit items (alternative method)	<u>--</u>	<u>--</u>
Totals per audit	<u>\$ 161,024</u>	<u>\$ 27,272,263</u>

Note:     The Company computes the determination of reserve requirements under Rule 15c3-3 on a settlement date basis.

**WILSON-DAVIS & COMPANY, INC.**  
**SCHEDULE V**  
**COMPUTATION FOR DETERMINATION OF PAB ACCOUNT**  
**RESERVE OF BROKER AND DEALERS UNDER RULE 15c3-3 OF THE**  
**SECURITIES AND EXCHANGE COMMISSION**  
**AS OF JUNE 30, 2023**

**CREDIT BALANCES**

Free credit balances and other credit balances in PAB security accounts	\$ 100,000	
PAB securities failed to receive	--	
Fair value of securities which are in transfer in excess of 40 calendar days and have not been confirmed to be in transfer by the transfer agent or the issuer during the 40 days	--	
<b>TOTAL CREDITS</b>		<u>\$ 100,000</u>

**DEBIT BALANCES**

Debit balances in PAB cash and margin accounts excluding unsecured accounts and accounts doubtful of collection net of deductions pursuant to Rule 15c3-3	--	
Failed to deliver of PAB securities not older than 30 calendar days (including debit balances in continuous net settlement accounts)	--	
<b>TOTAL DEBITS</b>		<u>--</u>

**RESERVE COMPUTATION**

Excess of total PAB debits over total credits	<u>--</u>
Excess of total PAB credits over total debits	<u>100,000</u>
Amount held on deposit in "Reserve Bank Account(s)", at end of reporting period	<u>200,715</u>
Amount of deposit (or withdrawal)	<u>(715)</u>
New amount in Reserve Bank Account(s) after adding deposit or subtracting withdrawal	<u>\$ 200,000</u>
Date of deposit or withdrawal	<u>7/3/23</u>

See reconciliation to respondent's unaudited computation on page 25.

**WILSON-DAVIS & COMPANY, INC.**  
**SCHEDULE VI**  
**RECONCILIATION OF COMPUTATION FOR DETERMINATION**  
**OF PAB ACCOUNT RESERVE REQUIREMENTS UNDER RULE 15c3-3**  
**JUNE 30, 2023**

	<u>Debits</u>	<u>Credits</u>
Totals per respondent's unaudited computation	\$       --	\$ 100,000
Increase in unconfirmed securities at transfer in excess of 40 days	--	--
Increase in PAB securities failed to deliver/receive	<u>          --</u>	<u>          --</u>
Totals per audit	<u>\$       --</u>	<u>\$ 100,000</u>



**WILSON-DAVIS & COMPANY, INC.**  
**SCHEDULE VII**  
**INFORMATION FOR POSSESSION OR CONTROL REQUIREMENTS UNDER RULE 15c3-3**  
**AS OF JUNE 30, 2023**

State the market valuation and the number of items of:

Customers' fully paid securities and excess margin securities not in the respondent's possession or control as of the report date (for which instructions to reduce to possession or control had been issued as of the report date) but for which the required action was not taken by respondent within the time frames specified under Rule 15c3-3.

\$ 3,825

Number of items


4


The system and procedures utilized in complying with the requirement to maintain physical possession or control of customers' fully paid and excess margin securities have been tested and are functioning in a manner adequate to fulfill the requirements of Rule 15c3-3.


Yes X No



1785 West 2320 South  
Salt Lake City, UT 84119

 801-972-4800

 801-972-8941

 [www.HaynieCPAs.com](http://www.HaynieCPAs.com)

## REPORT OF INDEPENDENT REGISTERED PUBLIC ACCOUNTING FIRM

To the Board of Directors and the Shareholders  
of Wilson-Davis & Company, Inc.

We have examined Wilson-Davis & Company, Inc.'s statements, included in the accompanying Compliance Report, that (a) Wilson-Davis & Company, Inc.'s internal control over compliance was effective during the most recent fiscal year ended June 30, 2023; (b) Wilson-Davis & Company, Inc.'s internal control over compliance was effective as of June 30, 2023; (c) Wilson-Davis & Company, Inc. was in compliance with 17 C.F.R. §§ 240.15c3-1 and 240.15c3-3(e) as of June 30, 2023; and (d) the information used to state that Wilson-Davis & Company, Inc. was in compliance with 17 C.F.R. §§ 240.15c3-1 and 240.15c3-3(e) was derived from Wilson-Davis & Company, Inc.'s books and records. Wilson-Davis & Company, Inc.'s management is responsible for establishing and maintaining a system of internal control over compliance that has the objective of providing Wilson-Davis & Company, Inc. with reasonable assurance that noncompliance with 17 C.F.R. § 240.15c3-1, 17 C.F.R. § 240.15c3-3, 17 C.F.R. § 240.17a-13, or Rule 2231, *Customer Account Statements*, of the Financial Industry Regulatory Authority (FINRA) that requires account statements to be sent to the customers of Wilson-Davis & Company, Inc. will be prevented or detected on a timely basis. Our responsibility is to express an opinion on Wilson-Davis & Company, Inc.'s statements based on our examination.

We conducted our examination in accordance with the standards of the Public Company Accounting Oversight Board (United States). Those standards require that we plan and perform the examination to obtain reasonable assurance about whether Wilson-Davis & Company, Inc.'s internal control over compliance was effective as of and during the most recent fiscal year ended June 30, 2023; Wilson-Davis & Company, Inc. complied with 17 C.F.R. §§ 240.15c3-1 and 240.15c3-3(e) as of June 30, 2023; and the information used to assert compliance with 17 C.F.R. §§ 240.15c3-1 and 240.15c3-3(e) as of June 30, 2023, was derived from Wilson-Davis & Company, Inc.'s books and records. Our examination includes testing and evaluating the design and operating effectiveness of internal control over compliance, testing and evaluating Wilson-Davis & Company, Inc.'s compliance with 17 C.F.R. §§ 240.15c3-1 and 240.15c3-3(e), determining whether the information used to assert compliance with 240.15c3-1 and 240.15c3-3(e) was derived from Wilson-Davis & Company, Inc.'s books and records, and performing such other procedures as we considered necessary in the circumstances. We believe that our examination provides a reasonable basis for our opinion.

In our opinion, Wilson-Davis & Company, Inc.'s statements referred to above are fairly stated, in all material respects.

*Haynie & Company*

Haynie & Company  
Salt Lake City, Utah  
August 29, 2023

## COMPLIANCE REPORT

U.S. Securities and Exchange Commission  
100 F Street, NE  
Washington, DC 20549

Wilson-Davis & Company, Inc. (the “Company”) is a registered broker-dealer subject to Rule 17a-5 promulgated by the Securities and Exchange Commission (17 C.F.R. §240.17a-5, “Reports to be made by certain brokers and dealers”). As required by 17 C.F.R. § 240.17a-5(d)(1) and (3), the Company states as follows:

- a. The Company has established and maintained Internal Control Over Compliance, as that term is defined in paragraph (d)(3)(ii) of Rule 17a-5.
- b. The Company’s Internal Control Over Compliance was effective during the most recent fiscal year ended June 30, 2023.
- c. The Company’s Internal Control Over Compliance was effective as of the end of the most recent fiscal year ended June 30, 2023.
- d. The Company was in compliance with 17 C.F.R. § 240.15c3-1 and 17 C.F.R. §240.15c3-3(e) as of the end of the most recent fiscal year ended June 30, 2023; and
- e. The information the Company used to state that the Company was in compliance with 17 C.F.R. §240.15c3-1 and 17 C.F.R. §240.15c3-3(e) was derived from the books and records of the Company.

I, Lyle W. Davis, swear (or affirm) that, to my best knowledge and belief, this Compliance Report is true and correct.



Lyle W. Davis  
Chairman  
Wilson-Davis & Company  
August 29, 2023

REPORT OF INDEPENDENT REGISTERED PUBLIC ACCOUNTING FIRM  
ON APPLYING AGREED UPON PROCEDURES

To the Board of Directors and Shareholders  
of Wilson-Davis & Company, Inc.

We have performed the procedures included in Rule 17a-5(e)(4) under the Securities Exchange Act of 1934 and in the Securities Investor Protection Corporation (SIPC) Series 600 Rules, which are enumerated below on the accompanying General Assessment Reconciliation (Form SIPC-7) for the year ended June 30, 2023. Management of Wilson-Davis & Company, Inc. (Company) is responsible for its Form SIPC-7 and for its compliance with the applicable instructions on Form SIPC-7.

Management of the Company has agreed to and acknowledged that the procedures performed are appropriate to meet the intended purpose of assisting you and SIPC in evaluating the Company's compliance with the applicable instructions on Form SIPC-7 for the year ended June 30, 2023. Additionally, SIPC has agreed to and acknowledged that the procedures performed are appropriate for their intended purpose. This report may not be suitable for any other purpose. The procedures performed may not address all the items of interest to a user of this report and may not meet the needs of all users of this report and, as such, users are responsible for determining whether the procedures performed are appropriate for their purposes. The sufficiency of these procedures is solely the responsibility of those parties specified in this report. Consequently, we make no representation regarding the sufficiency of the procedures described below either for the purpose for which this report has been requested or for any other purpose. The procedures we performed and our findings are as follows:

Compared the listed assessment payments in Form SIPC-7 with respective cash disbursement records entries, noting no differences;

Compared the Total Revenue amounts reported on the Annual Audited Report Form X-17A-5 Part III for the year ended June 30, 2023 with the Total Revenue amount reported in Form SIPC-7 for the year ended June 30, 2023, noting no differences;

Compared any adjustments reported in Form SIPC-7 with supporting schedules and working papers, noting no differences; and

Recalculated the arithmetical accuracy of the calculations reflected in Form SIPC-7 and in the related schedules and working papers supporting the adjustments, noting no differences.

We were engaged by the Company to perform this agreed upon procedures engagement and conducted our engagement in accordance with attestation standards established by the AICPA and in accordance with the standards of the Public Company Accounting Oversight Board (United States). We were not engaged to and did not conduct an examination or a review engagement, the objective of which would be the expression of an opinion or conclusion, respectively, on the Company's Form SIPC-7 and for its compliance with the applicable instructions on Form SIPC-7 for the year ended June 30, 2023. Accordingly, we do not express such an opinion or conclusion. Had we performed additional procedures, other matters might have come to our attention that would have been reported to you.

We are required to be independent of the Company and to meet our other ethical responsibilities in accordance with the relevant ethical requirements related to our agreed-upon procedures engagement.

This report is intended solely for the information and use of the Company and SIPC and is not intended to be and should not be used by anyone other than these specified parties.

*Haynie & Company*

Salt Lake City, Utah  
August 29, 2023

**SIPC-7**

(36-REV 12/18)

**SECURITIES INVESTOR PROTECTION CORPORATION**

Mail Code: 8967 P.O. Box 7247 Philadelphia, PA 19170-0001

**General Assessment Reconciliation****SIPC-7**

(36-REV 12/18)

For the fiscal year ended 06/30/2023

(Read carefully the instructions in your Working Copy before completing this Form)

**TO BE FILED BY ALL SIPC MEMBERS WITH FISCAL YEAR ENDINGS**

1. Name of Member, address, Designated Examining Authority, 1934 Act registration no. and month in which fiscal year ends for purposes of the audit requirement of SEC Rule 17a-5:

14299 FINRA JUN  
 WILSON-DAVIS & CO., INC.  
 236 SOUTH MAIN  
 SALT LAKE CITY, UTAH 84101

Note: If any of the information shown on the mailing label requires correction, please e-mail any corrections to form@sipc.org and so indicate on the form filed.

Name and telephone number of person to contact respecting this form.

WILLIAM WALKER 801-532-1313

2. A. General Assessment (item 2e from page 2) \$ 15,748
- B. Less payment made with SIPC-6 filed (exclude interest) ( 7,032 )  
01.24.23  
 Date Paid
- C. Less prior overpayment applied ( )
- D. Assessment balance due or (overpayment) 8,716
- E. Interest computed on late payment (see instruction E) for \_\_\_\_\_ days at 20% per annum \_\_\_\_\_
- F. Total assessment balance and interest due (or overpayment carried forward) \$ 8,716
- G. PAYMENT: ☒ the box ☐ Check mailed to P.O. Box ☐ Funds Wired ☐ ACH ☒ \$ 8,716  
 Total (must be same as F above)
- H. Overpayment carried forward \$( )

3. Subsidiaries (S) and predecessors (P) included in this form (give name and 1934 Act registration number):

The SIPC member submitting this form and the person by whom it is executed represent thereby that all information contained herein is true, correct and complete.

WILSON-DAVIS & CO., INC.

(Name of Corporation, Partnership or other organization)

*[Signature]*

(Authorized Signature)

(Title)

Dated the 28TH day of AUGUST, 20 23.

This form and the assessment payment is due 60 days after the end of the fiscal year. Retain the Working Copy of this form for a period of not less than 6 years, the latest 2 years in an easily accessible place.

**SIPC REVIEWER**

Dates: Postmarked Received Reviewed

Calculations Documentation

Forward Copy

Exceptions:

Disposition of exceptions:

Amounts for the fiscal period  
beginning 07.01.22  
and ending 06.30.23

\$ 10,582,074